



חוטט המטשוטט	II UUIDISLIFLIIIC
GENERAL INFORMATIO	nn
Name of School	University of New Mexico
City/7in	Albuquerque, N.M. 87106
Founded	1889 by Territorial Legislature
Nicknamo	Lobos
Cohool Colors	Cherry and Silver
Stadium	University Stadium
Capacity	39,224 Mountain West
Conference	Wountain west
	NCAA I
	Dr. Garnett Stokes
	Eddie Nuñez
	505-925-5501
Ticket Office Phone	505-925-LOBO
Head Coach	Danny Gonzales
Alma Mater, Year	New Mexico, 1999
Record at School (years)	0-0, 1st season
Career Record (years)	0-0, 1st season
Football Office Phone	505-925-5700
Best Time of Day to Reach	CoachContact SID
Assistant Coaches	
Derek Warehime	Off. Coord./TEs
	WRs
	OL
	QBs
	RBs
	G.A.
	G.A.
Pocky Long	Def. Coord./LBs
loromo Haywood	Dei. coord./LBs
	S
	CBs
	G.A.
	G.A.
	Special Teams Coordinator
	Co-Director of Operations
Jacob Grant	Co-Director of Operations
Ben Grant	Asst. Director of Operations
	Video Coordinator
	Athletic Performance
	Asst. Athletic Performance
Jordan Fiske	G.A. Athletic Performance
2019 Overall Record	2-10
2019 Mountain West Reco	ord/Finish0-8/6th Mt.
First Year of Football	1892
Overall All-Time Record	488-607-31
Number of Bowls/last	13/2016
Bowl Record	4-8-1
	65
communications -	
	505-925-5805
Colloge I	New Mexico Athletics Maloof Administration Building
Colleen J.	1 University of New Mary
	1 University of New Mexico
	MSC04 2680
	Albuquerque, NM 87131-0001
Overnight Address	New Mexico Athletics
College	Maloof Administration Building
Collecti J.	
Collecti J.	1414 University Boulevard SE
Collecti 3.	1414 University Boulevard SE Albuquerque, NM 87106
	Albuquerque, NM 87106
Frank Mercogliano	Albuquerque, NM 87106 Asst. A.D. for Communications
Frank Mercogliano	Albuquerque, NM 87106

Z1/J1/JE	7471477744	
Date	Opponent (TV)	Time (MT)
10/24	*at Colorado State	TBA
10/31	*San Jose State	TBA
11/7	*at Hawai'i	TBA
11/14	*Nevada	TBA
11/20	*at Air Force	TBA
11/28	*at Utah State	TBA
12/5	*Wyoming	TBA
12/12	*Fresno State	TBA
12/19	Mountain West Championship Game	TBA

#### 2020 ROSTER BREAKDOWN

#### STARTERS/LETTERWINNERS RETURNING

Letterwinners Returning/Lost:	43/22
Offensive Letterwinners Returning/Lost:	21/9
Defensive Letterwinners Returning/Lost:	18/12
Specialist Letterwinners Returning/Lost	4/1
Offensive Starters Returning/Lost:	7/4
Other Off. Returners with Career Starts	8
Defensive Starters Returning/Lost:	4/7
Other Def. Returners with Career Starts	9
Specialists Starters Returning/Lost:	3/0

ON THE INSIDE	
Quick Facts/Schedule	1
Roster Breakdown/Policies & Procedures	2
University of New Mexico	3-4
Center for Student-Athlete Success	5
Academic Success/Support6	5-7
Lobos in the NFL8-	13
Lobos in the NFL Draft	14
University Stadium15-	16
Athletic Performance Center	17
Famous Alumni	19
COACHING STAFF & PLAYERS Head Coach Danny Gonzales20-	22
Assistant Coaches and Support Staff23-	
2020 Rosters	
Where the Lobos are From	
Returning Player Pages	
Newcomer Player Pages68-	/3
2019 SEASON REVIEW	
2019 Statistics	-88
Last Time It Happened	
2019 Game-By-Game Boxscores/Recaps90-	
2019 Honors/Final Standings96-	97
RECORDS	
New Mexico Man	QQ
Records	
Offensive Year-By-Year	
Offensive Year-By-Year	
Honors/Players of the Week	
Attendance Records	
Home Openers	
Season Openers	
Homecoming1	
NCAA Rankings1	
End of Season Honors	
Bowl History	
All-Time Lettermen	
All-Time Season Results	
ADMINISTRATION/MEDIA INFORMATION	-
President Garnett T. Stokes	
Athletic Director Eddie Nuñez	
Board of Regents	
Media Outlets1	
Media Information1	42

#### **NEW MEXICO ATHLETICS**

#### Mission

DEVELOPING LOBOS FOR LIFE!

#### <u>Vision Statement</u>

The University of New Mexico athletics aspires to be the premier athletic program

in our Conference and recognized as a national leader in intercollegiate athletics

with an international reputation for excellence.

#### Core Values

**Student Athlete Experience** - We provide an environment that promotes personal, academic, athletic, and social development. We prepare Lobos for Life!

**Excellence** - We maximize our efforts and talents to ensure success of the Lobos.

 $\mbox{\bf Respect}\,$  -  $\,$  We value the importance of diversity, fairness, goodwill and sportsmanship.

**Lobo Pride** - We support an atmosphere that embraces school spirit, honors tradition, and develops Lobos for Life!

#### ROSTER BREAKDOWN

#### 2020 LETTERMEN/SQUAD RETURNING (49)

Offense (22): QB (2) Trae Hall\*, Brandt Hughes, Tekava Tuioti\*\* RB (4) Chad Alexander, Bryson Carroll\*\*, Bobby Cole\*\*, Daevon Vigilant\*\*; WR (5) Jordan Kress\*, Jonah Leyva\*\*, Emmanuel Logan-Greene\*, Cedric Patterson III\*, Anselem Umeh\*\*\*; TE (2) Kyle Jarvis\*, Marcus Williams\*\*\*; OL (9) Cade Briggs\*, Austin Cook\*\*, Louis Harden\*, Radson Jang\*\*, Jacob Jankoviak\*, Brad Murphy\*, Teton Saltes\*\*\*, Kyle Stapley\*\*, Hayden Wilson\*\*

Defense (24): DL (7) Ben Bertram\*, Omar Darame\*, Ben Gansallo\*, Justin Harris\*, Langston Murray\*\*, Joey Noble\*, Elmer Pauni\*; LB (6) Matthew French\*\*, Reco Hannah\*, James Lewis\*, Devin Sanders\*, Brandon Shook\*\*, Josh Woisin\*\*; S (6) Letayveon Beaton\*, Nico Bolden\*\*, Corey Hightower\*\*\*, Shaddrack Lowery\*, Kameron Miller\*\*\*, Patrick Peek\*, Jerrick Reed II\*; CB (5) Tony Collier\*, Antonio Hunt\*, Michael LoVett III\*, Donte Martin\*, Nic Wilson\*

Specialists (3): Tyson Dyer\*\*, Donovan Murphree\*, Andrew Shelley\*\*;

#### **STARTERS RETURNING (12)**

Offense (7): QB Tevaka Tuioti, OL Kyle Stapley, OL Teton Saltes, TE Marcus Williams, WR Jordan Kress, WR Anselem Umeh, WR Emmanuel Logan-Greene

Defense (3): CB Donte Martin, S Letayveon Beaton, S Jerrick Reed II

Specialists (2): K Andrew Shelley, P Tyson Dyer,

#### STARTERS LOST (11)

Offense (4): RB Ahmari Davis, OL Javon Mosely, OL Chris Estrella, OL David Zavala

Defense (8): DL Trent Sellers, DL Erin Austin, DL Nahje Flowers, LB Alex Hart, LB Jacobi Hearn, LB Alexander "Moana" Vainikolo, CB De'John Rogers, S Johnny Hernandez Specialists (1): LS Jared EnRico

#### **REDSHIRTS WHO HAVE NOT PLAYED THAT RETURN (8)**

Offense (5): QB (1) Conor Genal WR (3) Andrew Erickson, Tye Moore, Blake Wells OL (1) Justice Spates

Defense (3): DL (1) Harshan Sachdeva; S (1) Marquae Kirkendoll; CB (1) Nic Wilson

#### Specialists (0):

\*denotes played/on team during the season and didn't redshirt italics denotes played in 2019 but earned a redshirt/medical redshirt

#### MEW MEXICO MEDIA POLICIES & PROCEDURES

#### New Mexico Media Luncheon

In the fall, the New Mexico Media Luncheons are Tuesdays from noon to 1 p.m. Coach Danny Gonzales is available at 12:30 p.m. and he will be followed at the podium by offensive coordinator Derek Warehime and defensive coordinator Rocky Long. Audio and video clips from the UNM communications office, and also at www.golobos.com. The press conferences are also streamed on Gotobos.com by LoboTV. Please note that the Mountain West no longer conducts a football coaches teleconference. The luncheon is on the Zia II level of the West press box. So COVID 19 changed all of that. There will not be any media luncheons in 2020. COVID willing, they will return for the 2021 season. Marty Watts should have built up a few stories in the interim.

#### **Danny Gonzales Interview Opportunities**

Coach Gonzales is available after practice on Monday, Tuesday and Wednesday during game week. His first interview opportunity after road games will be on Monday morning after practice. After road games, Coach Gonzales will be available via ZOOM (links will be sent to participating media).

#### **New Mexico Player Interview Opportunities**

All player interviews must be arranged through the UNM athletics communications office. In the fall, the main time for interviews is after practice. Wednesday is the last day for player and coach interviews. For lengthier interviews, please call the communications office to arrange a better time that is more conducive to the interview. The only players off-limits during the season (general rule) are true freshmen who haven't played. Exceptions can be made depending on the circumstances.

Postgame: The UNM locker room is closed. Requested players will be brought to the football classroom on the second floor of the Tow-Diehm football building and outside the locker room for road games. UNM communications will have coach Gonzales and two players address the media, and other players that are needed for one-on-ones may be requested. The student athletes will be available in the football classroom after the press conferences for one-on-one opportunities. Thanks COVID. It's all ZOOM and media will have links regardless if the game is home or away. For UNM media that isn't in the stadium, the ZOOM pressers will still be accessable for your coverage.

#### Wireless in the Press Box

The press box at University Stadium is fully equipped for wireless connections. Access is free, but those wanting access need their own internal or external wireless cards. Phone lines are available. There won't be a lot of media there this season, so it should be a very strong signal.

#### www.collegepressbox.com

CollegePressBox.com gives the media one-stop access to updated contact information, media guides, game books, photos, quotes, links and more for each of the league's schools and the Mountain West office. Log-in information will be provided by the MW office to accredited media, or you can apply for a password by sending an e-mail to password@collegepressbox.com.

#### Live State

The University of New Mexico will utilize StatBroadcast in 2020. Media members in the arena for home games can log onto www.statbroadcast.com from any laptop of tablet.

#### Ticket Information

- online at www.golobos.com/tickets
- by calling 925-5858 or toll-free at 800-955-HOWL.
- Albertson's stores in Albuquerque, Rio Rancho, Los Lunas and Santa Fe
- Lobo Ticket Office inside the Pit at the NW corner of University & Cesar Chavez boulevards from 8:30-5 Monday-Friday
   UNM Bookstore (Bookstore Ticket Office is closed on Mondays) For more information call the New Mexico Athletics Ticket Office at (505) 925-5626 or 1-800-955-HOWL (4695). Call (505) 925-5500 for group tickets and ask to speak to a customer service representative.

On Game Day, the northeast box office at University Stadium opens four hours prior to kickoff, and the Lobo Ticket Office at University Arena opens three hours before game time. The northwest University Stadium box office opens 90 minutes before kickoff.

#### Lobo Talk & The Lobo Coaches Show

In the fall, host Robert Portnoy and coach Danny Gonzales discuss UNM football at Lobo Talk on Thursdays. The show airs from 7-8 p.m. from a site to be determined. Fans can call 866-350-4309 to ask coach Gonzales a question. Also in the fall, the Lobo Coaches Show will be produced by LoboTV, with distribution channels to be announced in.

#### **Game Credentials**

Regular UNM media will receive game credentials prior to the start of the season. Media members with season credentials will also serves as a parking pass for the Baseball South lot across from the stadium (the Baseball East lot is no longer a media lot)

Visiting team media should request single-game credentials through their team's media relations office. Media passes work as parking passes for the Baseball South lots.

Media members not associated directly with a team can email requests to fmercog@unm.edu. Please have these Wednesday of game week (Tuesday for the Friday night home game).

For media members picking up credentials at will call without parking passes, it is located in the Northeast corner of the stadium by Gate 7 or 8. With parking passes credentials will be located at the University Drive entrance to the Baseball South lot with the parking attendant. This should allow you to get your credential without having to wait in line or deal with parking on the north side of the stadium. Finally a COVID benefit. Media will be able to park in Stadium West right by the media entrance which is Gate 3. The media level this year will be Zia I, which is outside, so dress accordingly. There is an inside area to work from for print, photo and digital on that level.

#### Parking

Media parking is located across and just south of the stadium off University Drive. Media members can park in the Baseball South lot which is located next to University Drive. The Baseball South lot entrance is off University Drive south of the new R.D. and Dale Hubbard Clubhouse. Just kidding it's Stadium West and just show your credential.

#### **Visiting Radio**

The visiting radio booth is located on the fourth level of the main press box, next to the main media area.


#### THE UNIVERSITY OF NEW MEXICO

Founded in 1889 as New Mexico's flagship institution, The University of New Mexico now occupies nearly 800 acres near old Route 66 in the heart of Albuquerque, a metropolitan area of more than 500,000 people. From the magnificent mesas to the west, past the banks of the historic Rio Grande to the Sandia Mountains to the east, Albuquerque is a blend of culture and cuisine, styles and stories, people, pursuits and panoramas.

Offering a distinctive campus environment with a Pueblo Revival architectural theme, the campus buildings echo nearby Pueblo Indian villages. The nationally recognized campus arboretum and the popular duck pond offer an outstanding botanical experience in the midst of one of New Mexico's great public open spaces.

#### The People

As a Hispanic-Serving Institution, the University represents a cross-section of cultures and backgrounds. In spring of 2019, 22,225 students, attended main campus with another 6,752 students at branch campuses and education centers.



UNM boasts an outstanding faculty that includes a Nobel Laureate, two MacArthur Fellows, 35 Fulbright scholars and several members of national academies. Faculty publish in many professional journals including Scientific American and The New England Journal of Medicine and Nature. UNM professors have been quoted in Newsweek, the Los Angeles Times, Business Week, People Magazine, Parade Magazine, U.S. News and World Report, and The New Yorker, among others. They have shared their expertise on CNN, the Today Show, Good Morning America, Nova National Geographic and other news shows.

UNM employs more than 20,000 people statewide, including employees of University Hospital. It has more than 159,000 active alumni, with Lobos in every state and more than 1,400 alumni outside the U.S. More than half of UNM's alumni choose to remain in New Mexico.

#### **The Places**

The University has branch campuses in Gallup, Los Alamos, Taos and Valencia County, as well as the extension UNM Health Sciences Rio Rancho Campus. UNM offers bachelor and graduate degree completion programs throughout the state via Extended Learning and has education centers located at the four branch campus locations as well as in Santa Fe, Farmington, and at Kirtland Air Force Base. UNM's libraries, museums, galleries and performance spaces are a rich cultural resources for the state. Home to the Lobos and contenders in the Mountain West, UNM athletics draw fans from all over. University Arena or "The Pit" is one of college basketball's most famous and recognizable buildings. In fact, The Pit was ranked 5th by the Travel Channel as one of the best college basketball venues.

#### The Programs

UNM is a place where cutting-edge research and creative endeavors flourish. UNM research injects millions of dollars into New Mexico's economy, funds new advancements in healthcare, and augments teaching – giving students valuable hands-on training in state-of-the art laboratories.

The Health Sciences Center is the state's largest integrated health care treatment, research and education organization. U.S. News and World Report's 2018 edition of "America's Best Graduate Schools" ranks the UNM School of Medicine 20th in primary care and 72nd in research. Additionally, in health disciplines, UNM's nursing-midwifery program is ranked seventh. UNM School of Law is ranked 88th, while ranking 14th in clinical training. UNM College of Fine Arts is ranked 48th, with its photography program ranked fifth in the nation. The engineering program is ranked 83rd nationally, with electrical engineering coming in at 75th, and Chemical Engineering ranking at 72nd.

UNM is one of only a dozen Hispanic-Serving Institution in the U.S. that are also classified by the Carnegie Commission on Higher Education as an R1: Doctoral Universities with very high research activity.



Among the University's outstanding research units are the Center for Advanced Research Computing, Cancer Center, New Mexico Engineering Research Institute, Center for High Technology Materials, Design Planning Assistance Center, Innovation Academy and the Mind Research Network.

#### **UNM Traditions-The Lobo Nickname**

A number of legends have arisen over the years as to how The University of New Mexico got "Lobo" as its official nickname. When the university began playing football in 1892, the team was simply referred to as "The University Boys" or "Varsities" to distinguish themselves from the prep school kids.

The student body, at least as early as 1917, began to seriously explore the possibilities for both a mascot and a new name for the student newspaper, which was then called simply the "U.N.M. Weekly." Several names for the paper were suggested, including The Rattler, the Sand Devil, the Ki-yo-te and the Cherry and Silver. However, there was no single name that struck a responsive chord among the students and when school opened in the Fall of 1920 the U.N.M. Weekly was still there.

On Sept. 22, 1920, sophomore George S. Bryan, editor of the U.N.M. Weekly and football team student manager, was present at a Student Council meeting for the purpose of suggesting that the University teams be given a mascot name as at that time many universities had them. Bryan suggested Lobo, the Spanish word for wolf, as the nickname. The name was enthusiastically received. The Oct. 1 issue of the student paper said, "The Lobo is respected for his cunning, feared for his prowess, and is the leader of the pack. It is the ideal name for the Varsity boys who go forth to battle for the glory of the school. All together now; fifteen rahs for the LOBOS."

From that beginning, the Lobo nickname has remained with The University of New Mexico for 100 years.

#### **UNM Traditions - The Lobo Mascot**

After "Lobo" was adopted as the school's nickname in 1920, it was not long thereafter that a real Lobo became the mascot.

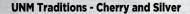
Bruno Dieckmann, class of 1902, and by 1920 a successful Albuquerque insurance and real estate agent, acquired the first Lobo for the University at his own expense. At the time he was treasurer of the Athletic Association and "one of the most admired men in town."

Elsie Ruth Chant, class of 1923, recalled, "All of the girls on campus wanted to be seen with him. He was an accomplished concert violinist as well as being a successful businessman, and he was rich. He drove a Stutz Bearcat convertible around town and all of the girls would compete to get rides with him. Sometimes he had five or six girls in the car, and when he finally got married, he

left broken hearts all over campus. Anyway, he either caught it himself or he paid to have a wolf captured in the Mount Taylor area. The wolf was brought into the school and a student by the name of Bowman would take it on a leash to the football practice area."


Apparently, a government trapper named Jim Young caught a wolf pup on the Floyd Lee Ranch near Mount Taylor in western part of the state. The cub became the responsibility of the cheerleaders and it appeared in harness at every football game. However, in the late 20s, a child teased the wolf and the child was bitten at one of the games. UNM officials were forced to dispose of the wolf, as one historian put it, "for fear other ill-bred brats might become tempted to play with the wolf and bring a damage suit."

A live wolf has really never been a part of the athletics scene since. In the early 1960s a human mascot named "Lobo Louie" was created. A second mascot, "Lobo Lucy" was created in the early 1980s. Both are now members of the school's cheerleading squad.



The most common origin of New Mexico's school colors dates back over 100 years. Apparently, the school colors in the early 1890s were black and gold. Ms. Harriet Jenness, a faculty member who taught drawing, delsarte (drama), penmanship and music, suggested a change in school colors because black and gold did not give a true feeling of New Mexico. She suggested the crimson evening glow of the majestic Sandia mountains to the east. The silver came from when students and faculty took picnics in the Sandias and noted the Rio Grande looked like a silver ribbon winding through the valley below. Her ideas were enthusiastically adopted by the faculty and staff. The crimson was later changed to cherry, the color of a Sandia sunset. Miss Jenness died in 1895, two years before the colors were adopted as "official." From 1973-79, turquoise was integrated into the official school colors, at least, for the athletics teams. The football team wore turquoise jerseys at home during those years. Cherry and silver returned as the predominant colors in 1980.

#### **UNM Traditions - The Alma Mater**



Hail to thee, New Mexico,
Thy loyal sons are we. Marching down the field we go,
Fighting for thee.
RAH! RAH! RAH!
Now we pledge our faith to thee,
Never shall we fail.
Fighting ever, yielding never.

The Alma Mater (in Latin means "Nourishing" or "Dear Mother") was a source of contention at UNM in 1947. The original Alma Mater was set to the tune of "Annie Lyle," which was an unpopular tune with the student body for a long period of time. The student body voted in a general election to change the Alma Mater and found Glee Club Director Craig Summers to oblige. Actually Mr. Summers and his father wrote the present Alma Mater three years before and called it "The New Mexico Hymn."

New Mexico, New Mexico
We sing to honor thee.
This golden haze of college days
Will live in memory.
This praise we sing will ever ring
With truth and loyalty New Mexico, your fame we know
Will last eternally.

#### **UNM Traditions - The Fight Song**

The UNM fight Song was written in 1930. The music to the Fight Song was written by Dean Lena Clauve, who served the University for 32 years as a professor of music education and as the Dean of Women. Dr. George St. Clair, professor in the English Department, wrote the lyrics.



HAIL! HAIL! HAIL!

#### 



#### Missior

The Lobo Center for Student-Athlete Success, in conjunction with the University of New Mexico, provides support services for prospective, current, as well as former student-athletes in an effort to increase academic and personal success. Student athletes are encouraged to develop personal responsibility, intelligent decision making, and leadership skills through the provision of educational experiences both inside and outside of the classroom. The Lobo Center also celebrates the academic and civic achievements by our student-athletes.

#### Services Offered Study Hall

The study halls are sport specific and designed to accommodate each athletic team in a structured and professional academic setting. The atmosphere is intended to foster an environment that is conducive to learning and group facilitation.

Each team study hall is staffed and monitored by at least

one study hall monitor. The study hall monitors are proficient in a myriad of subjects and provide assistance to the student-athletes when needed

#### **Athletic Computer Labs**

The athletic computer lab is an academic aid to student-athletes, and its primary purpose is to facilitate the scholastic pursuits of student athletes at the University of New Mexico.

#### **Laptop Computers**

Laptop computers are available to all student-athletes on a first come, first serve basis. The laptops are for student-athletes to use when they are on the road traveling for competition.

#### **Learning Strategist**

The Center also has an in-house Learning Strategist devoted to providing support to student-athletes who have been diagnosed with a learning disability as well as those who need additional instruction in specific content areas and general study skills. The Learning Strategist also provides workshops that address study skills and time management. Individual appointments can be made as needed as well as class specific reviews can be coordinated.

#### **Books on Loan**

A benefit of being a student-athlete on scholarship is an in-house bookroom

where student-athletes can get their textbooks for their classes. Our bookroom administrator can look up student's class schedules to determine the necessary textbooks, which eliminates the time-consuming tasks of going to the bookstore to research the books for each class and then standing in long lines to purchase them!

#### **Academic Monitoring**

Student-athlete progress is monitored by the Student Support Staff, housed in the Lobo Center. Three times a semester instructors will provide feedback on student-athletes academic progress. Progress forms are sent at the 4th, 8th, and 12th week during the academic semester. The information provided in these forms are forwarded to coaches and used to help student-athletes with their academic progression.

#### **Academic Advisement**

Each student-athlete at UNM is required to meet with their athletic academic advisor at least once a semester for class registration advisement. Once a major is declared, the student-athlete is required to meet their assigned major advisor at least once per semester and then return a completed pre-enrollment form to their assigned athletic advisor. An athletic academic advisor is always available to answer any and all questions.



#### **University 101**

University 101 is a three (3) credit hour course that is designed to help freshmen student-athletes successfully transition into life and learning at the university. This course provides freshman student-athletes with a special orientation to the university community, the UNM athletics program, and the NCAA rules and regulations. Although the course does not fulfill core curriculum requirements, it is applicable towards elective credit. Furthermore, it is required for all incoming freshmen scholarship student-athletes.



#### MANDEMIC SUCCESS

#### **Lobo Football Watches 21 Graduate in Fall and Spring**

Despite school switching to online classes solely due to the COVID-19 crisis, that didn't stop Lobo football. After watching seven student-athletes graduate in the fall, 14 more earned their degrees in the spring. The Lobos also had 19 student-athletes earn Mountain West All-Academic honors, and the team saw its APR improve as well.





























#### 2019 MOUTANT W\$57 NUARANT MIC



Erik Beilman Health Administration



Nico Bolden Liberal Arts



Tony Collier Liberal Arts



Tyson Dyer **Business Administration** 



Micah Gray **Business Administration** 



Alex Hart **Business Administration** 



Johnny Hernandez Community Health Ed.



Jacob Jankoviak Business Administration Business Administration



Javohn Jones



Sheriron Jones Liberal Arts



Blair Manly **Public Administration** 



Joey Noble Criminology



Cedric Patterson III **Psychology** 



**Native American Studies** 



Andrew Shelley **Mechanical Engineering** 



**Brandon Shook** 



**Kyle Stapley Business Administration** 



Anselem Umeh Liberal Arts



David Zavala Liberal Arts

## ACADEMIC SUPPORT



#### **ACADEMIC SERVICES OFFERED**

#### STUDY HALL

The study halls are sport specific and designed to accommodate each athletic team in a structured and professional academic setting. The atmosphere is intended to foster an environment that is conducive to learning and group facilitation.

#### **ATHLETIC COMPUTER LABS**

The athletic computer lab is an academic aid to student-athletes, and its primary purpose is to facilitate the scholastic pursuits of student- athletes at the University of New Mexico. Laptop computers are available to all student-athletes when they are on the road traveling for competition.

#### **LEARNING DISABILITIES SUPPORT LEARNING STRATEGIST**

The Center also has an in-house Learning Strategist devoted to providing support to student-athletes who have been diagnosed with a learning disability as well as those who need additional instruction in specific content areas and general study skills.

#### **BOOKS ON LOAN**

A benefit of being a student-athlete on scholarship is an in-house book room where student-athletes can get their textbooks for their classes.

#### **ACADEMIC MONITORING**

Student-athlete progress is monitored by the Center. Three times a semester instructors will provide feedback on student-athletes academic progress.

#### **ACADEMIC ADVISEMENT**

Each student-athlete at UNM is required to meet with their athletic academic advisor at least once a semester for class registration advisement.




#### Ben Agajanian

Height: 6' 0" Weight: 195 Born: 8/28/1919, in Santa Ana, CA, USA High School: San Pedro (CA)

		FGM	FGA	XPM	XPA			
1945	Philadelphia Eagles	0	0	0	0			
1945	Pittsburgh Steelers	0	0	0	0			
1947	Los Angeles Dons	0	0	0	0			
1948	Los Angeles Dons	0	0	0	0			
1949	New York Giants	8	13	35	36			
1953	Los Angeles Rams	10	24	36	37			
1954	New York Giants	13	25	35	35			
1955	New York Giants	10	15	32	33			
1956	New York Giants	5	13	23	23			
1957	New York Giants	10	18	32	32			
1960	Los Angeles Chargers	13	24	46	47			
1961	Dallas Texans	1	2	8	8			
1961	Green Bay Packers	1	2	8	8			
1962	Oakland Raiders	5	14	10	11			
1964	San Diego Chargers	2	4	8	8			
Career	Totals:	78	154	273	278			
12 000	(2 AATC Comman)							

(2 AAFC Seasons) (4 AFL Seasons) (8 NFL Seasons)

Ben Agajanian is one of only two players in the history of professional football to play in the AAFC, the NFL, and the AFL, joining Hardy Brown. Agajanian has the distinction of scoring the first points in the inaugural AFL Championship game, a 38-yard field goal.



#### Walt Arnold

Position: TE Height: 6' 3" Weight: 225 Born: 8/31/1958, in Galveston, TX, USA High School: Los Alamos (NM)

		REC	YDS	AVG	TD	LNG	
1980	Los Angeles Rams	5	75	15.0	1	33	
1981	Los Angeles Rams	20	212	10.6	2	24	
1982	Houston Oilers	0	0	0.0	0	0	
1983	Houston Oilers	12	137	11.4	1	37	
1984	Kansas City Chiefs	11	95	8.6	1	15	
1984	Washington Redskins	0	0	0.0	0	0	
1985	Kansas City Chiefs	28	339	12.1	1	38	
1986	Kansas City Chiefs	20	169	8.5	1	27	
1987	Kansas City Chiefs	3	26	8.7	0	10	
Career	Totals:	99	1053	10.6	7	38	
(8 NFL Seasons)							

#### **Billy Austin**

Position: DB/S Height: 5' 10" Weight: 195 Born: 3/8/1975, in Washington, DC, USA High School: Kempner (Sugar Land, TX)

	10000000000000000000000000000000000000	TKL	AST	
1998	Indianapolis Colts	1	0	
1999	Indianapolis Colts	12	3	
2000	Indianapolis Colts	7	2	
Career Totals:		20	5	
(3 NFL	Seasons)			

#### **Charlie Baker**

Position: LB Height: 6' 2" Weight: 230

Born: 9/26/1957, in Mount Pleasant, TX, USA

High School: Ector (Odessa, TX)

Drafted: 1980, Round 3, Pick 25 (81 Overall) by St. Louis

		GP	GS	SCK	FR		
1980	St. Louis Cardinals	16	1	0	0		
1981	St. Louis Cardinals	14	8	0	1		
1982	St. Louis Cardinals	9	9	0	2		
1983	St. Louis Cardinals	16	16	0	0		
1984	St. Louis Cardinals	9	6	0	0		
1985	St. Louis Cardinals	15	3	0	0		
1986	St. Louis Cardinals	16	16	3.5	1		
1987	St. Louis Cardinals	14	3	0	0		
Career Totals:		109	62	3.5	4		
(8 NFL Seasons)							

#### **Hank Baskett**

Position: WR Height: 6' 4" Weight: 220

Born: 9/4/1982, in Clovis, NM, USA

		REC	YDS	AVG	ID	LING
2006	Philadelphia Eagles	22	464	21.2	2	89T
2007	Philadelphia Eagles	16	142	8.9	1	25
2008	Philadelphia Eagles	33	440	13.3	3	90T
2009	Philadelphia Eagles	1	6	6.0	0	6
2009	Indianapolis Colts	4	28	7.0	0	9
2010	Minnesota Vikings	1	18	18.0	0	18
2010	Philadelphia Eagles	0	0	0.0	0	0
Career Totals:		77	1098	14.3	6	90T
(5 NFL	Seasons)					

Hank Baskett played seven seasons after starring at **UNM** and Clovis High School. Baskett was named the 2007 Philadelphia Eagles' Special Teams MVP.

#### **Jarrod Baxter**

Position: RB Height: 6' 0" Weight: 245 Born: 3/9/1979, in Dayton, OH, USA High School: Highland (Albuquerque, NM) Drafted: 2002, Round 5, Pick 1 (136 Overall) by Houston Texans

		ATT	YDS	AVG	TD	REC	YDS	AVG	TD
2002	<b>Houston Texans</b>	7	14	2.0	0	5	33	6.6	1
2004	<b>Houston Texans</b>	2	1	0.5	0	1	3	3.0	0
2005	Arizona Cardinals	0	0	0	0	1	4	4.0	0
Caree	r Totals:	9	15	1.7	0	7	40	5.7	1
(3 NEI	Spaconcl								

#### **Byron Bell**

Position: LT

Height: 6' 5" Weight: 340

Born: 1/17/1989, in Greenville, TX, USA High School: Greenville (Greenville, TX)

		GP	G3
2011	Carolina Panthers	16	12
2012	Carolina Panthers	15	15
2013	Carolina Panthers	16	14
2014	Carolina Panthers	15	15
2015	Tennessee Titans	16	16
2016	Tennessee Titans	0	0
2017	Dallas Cowboys	12	2
2018	Green Bay Packers	12	9
Caree	r Totals:	102	83
(8 NF	L Seasons)		

Walter Bernard Position: CB

Height: 6' 2" Weight: 200

Born: 5/3/1978, in San Diego, CA, USA

High School: Rancho Buena Vista (San Diego, CA)

GP GS TKL 2002 Seattle Seahawks (1 NFL Season)

#### **Quincy Black**

Position: LB Height: 6' 3" Weight: 227

Born: 2/28/1984, in Chicago, IL, USA

Drafted: 2007, Round 3, Pick 4, (68 Overall) by Tampa Bay

	TKL	SCK	INT	FF
2007 Tampa Bay Buccaneers	18	0	0	2
2008 Tampa Bay Buccaneers	12	0	0	0
2009 Tampa Bay Buccaneers	69	1.5	1	0
2010 Tampa Bay Buccaneers	54	2.0	1	1
2011 Tampa Bay Buccaneers	48	0	1	1
2012 Tampa Bay Buccaneers	28	0	0	0
Career Totals:	283	3.5	3	4
(6 NFL Seasons)		- 20.5480	58 I E S 8 8	

Quincy Black was one of the top linebackers in the 2007 draft according to Mel Kiper, and he had a productive six year NFL career.

#### **Corey Bojorquez**

Position: P Height: 6' 0" Weight: 208 Born: 9/13/1996, in Bellflower, CA, USA

GP Punts YDS LNG AVG 2018 New England Patriots 8 45 2028 60 45.1 2019 New England Patriots 16 79 3313 67 41.9 Career Totals: 24 124 5341 67 43.1 (2 NFL Seasons)

#### Ken Brown

Position: C/OG Height: 6' 1" Weight: 245 Born: 4/19/1954, in Saginaw, MI, USA High School: Ganesha (Pomona, CA)

	GP	GS	FR
1979 Denver Broncos	16	0	1
1980 Green Bay Packers	7	0	0
Career Totals:	23	0	1
(2 NFL Seasons)			

REC YDS AVG TD LNG

#### **Marquis Bundy**

Position: WR Height: 6' 4" Weight: 215 Born: 8/5/1994, in Phoenix, AZ, USA High School: Boulder Creek (Anthem, AZ)

		REC	YDS	AVG	TD	LNG
2016	Arizona Cardinals	0	0	0.0	0	0
2017	New York Giants	0	0	0.0	0	0
(2 NFL	Seasons)					

#### **Jimmie Carter**

Position: LB Height: 6' 1" Weight: 220 Born: 7/26/1961, in Weimar, TX, USA High School: Reagan (Austin, TX)

	GP	GS
1987 St. Louis Cardinals	1	0
(1 NFL Season)		

#### **Stoney Case**

Position: QB

Height: 6' 2" Weight: 206 Born: 7/7/1972, in Odessa, TX, USA High School: Permian (Odessa, TX)

Drafted: 1995, Round 3, Pick 16 (80 Overall) by Arizona Cardinals

(6 NFL Seasons)		(0)		1		
Career Totals:	318	163	1826	4	15	
2000 Detroit Lions	91	56	503	1	4	
1999 Baltimore Ravens	170	77	988	3	8	
1998 Arizona Cardinals	0	0	0	0	0	
1997 Arizona Cardinals	55	29	316	0	2	
1996 Arizona Cardinals	0	0	0	0	0	
1995 Arizona Cardinals	2	1	19	0	1	
	ATT	CMP	YDS	TD	INT	

Stoney Case, who was the back-up quarterback at Permian "Friday Night Lights", and spent six seasons in the NFL

## BTONEY

#### **Devin Clark**

Position: OL Height: 6' 4" Weight: 305 Born: 5/22/1986, in Austin, TX, USA High School: Mountain View HS (Mesa, AZ)

	GP	GS
2008 Washington Redskins	2	0
(1 NFL Season)		

#### **Robin Cole**

Position: LB Height: 6' 2" Weight: 225 Born: 9/11/1955, in Los Angeles, CA, USA High School: Compton (CA)

Drafted: 1977, Round 1, Pick 21 (21 Overall) by Pittsburgh Steelers

	SCK	INT	FF	FR
1977 Pittsburgh Steelers	0	0	0	2
1978 Pittsburgh Steelers	0	0	0	0
1979 Pittsburgh Steelers	0	0	0	1
1980 Pittsburgh Steelers	0	1	0	1
1981 Pittsburgh Steelers	0	1	0	1
1982 Pittsburgh Steelers	5.0	0	0	0

1983 Pittsburgh Steelers	5.0	0	0	2
1984 Pittsburgh Steelers	2.0	1	0	1
1985 Pittsburgh Steelers	3.0	1	0	3
1986 Pittsburgh Steelers	0.5	0	0	2
1987 Pittsburgh Steelers	1.0	1	0	1
1988 New York Jets	3.0	0	0	1
Career Totals:	19.5	5	0	15
(12 NFL Seasons)				

A member of the Steel Curtain defense, Robin Cole started at linebacker in Super Bowl XIV, a 31-19 win by the Steelers over the Los Angeles Rams

#### **Chris Combs**

Position: TE Height: 6' 4" Weight: 238 Born: 3/17/1958, in Nationa

Born: 3/17/1958, in National City, CA, USA High School: Sweetwater (National City, CA) College: University of New Mexico

	REC	YDS	AVG	TD	LNG	
1980 St. Louis Cardinals	2	52	26.0	1	38T	
1981 St. Louis Cardinals	5	54	10.8	0	13	
Career Totals:	7	106	15.1	1	38T	
(2 NFI Seasons)						

#### **Erik Cook**

Position: C Height: 6' 6" Weight: 308

Born: 7/5/1987, in Albuquerque, NM, USA Drafted: 2010, Round 7, Pick 22, (229 Overall) by Washing-

ton Redskins

		GP	GS
2010	Washington Redskins	0	0
2011	Washington Redskins	6	2
Caree	r Totals:	6	2
(2 NF	L Seasons)		

#### **Ryan Cook**

Position: C Height: 6' 6" Weight: 328

Born: 5/8/1983, in Albuquerque, NM, USA

Drafted: 2006, Round 2, Pick 19, (51 Overall) by Minnesota Vikings

	GP	GS
2006 Minnesota Vikings	6	3
2007 Minnesota Vikings	16	16
2008 Minnesota Vikings	16	14
2009 Minnesota Vikings	16	0
2010 Minnesota Vikings	16	7
2011 Miami Dolphins	7	0
2012 Dallas Cowboys	13	11
Career Totals:	90	51
(8 NFL Seasons)		

#### **Preston Dennard**

Position: WR

Height: 6' 1" Weight: 184

Born: 11/28/1955, in Cordele, GA, USA

High School: South Mountain (Phoenix, AZ)/Marcos de Niza (Tempe, AZ)

	ILLC	100	,,,,		-140
1978 Los Angeles Rams	3	35	11.7	0	15
1979 Los Angeles Rams	43	776	17.8	4	50
1980 Los Angeles Rams	36	596	16.6	6	44
1981 Los Angeles Rams	49	821	16.8	4	64
1982 Los Angeles Rams	25	383	15.3	2	39
1983 Los Angeles Rams	33	465	14.1	5	61T
1984 Buffalo Bills	30	417	13.9	7	68T
1985 Green Bay Packers	13	182	14.0	2	34
Career Totals:	232	3665	15.8	30	68T
(8 NFL Seasons)					

Preston Dennard also started in Super Bowl XIV opposite his former teammate Robin Cole, catching two passes for 32 yards.

## RAMS

#### John Duff

Position: DE/TE Height: 6' 7" Weight: 250

Born: 7/31/1967, in Columbus, OH, USA

High School: Tustin (CA)

	GP	GS
1993 Los Angeles Raiders	1	0
1994 Los Angeles Raiders	4	0
1995 Jacksonville Jaguars	0	0
Career Totals:	5	0
(3 NFL Seasons)		

#### SaQwan Edwards

Position: CB

Height: 6' 0" Weight: 200

Born: 5/13/1992, in Houston, TX, USA

High School: Manvel (TX)

	TKL	SCK	INT	FF
2015 Oakland Raiders	0	0	0	0
Career Totals:	0	0	0	0
(1 NFL Season)				

#### **Andy Frederick**

Position: OT/T Height: 6' 6" Weight: 265

Born: 7/25/1954, in Oak Park, IL, USA High School: St. Joseph (Westchester, IL)

Drafted: 1977, Round 5, Pick 25 (137 Overall) by Dallas

Cowboys

	GP	GS
1977 Dallas Cowboys	13	0
1978 Dallas Cowboys	16	0
1979 Dallas Cowboys	16	0
1980 Dallas Cowboys	16	0
1981 Dallas Cowboys	16	0
1982 Cleveland Browns	7	0
1983 Chicago Bears	16	0
1984 Chicago Bears	16	0
1985 Chicago Bears	16	0
Career Totals:	132	0
(9 NFL Seasons)		Andrew of the

#### **Dillon Farrell**

Position: C Height: 6' 5" Weight: 303 Born: 9/7/1990, in Baton Rouge, LA, USA High School: Christian Life (Baton Rouge, LA)

	GP	GS
2014 San Francisco 49ers	8	0
Career Totals:	8	0
(1 NFL Seasons)	ALL ROOM TO S	

Frank Giddens
Position: OT
Height: 6' 7" Weight: 300
Born: 1/20/1959, in Lubbock, TX, USA
High School: Cralsbad (NM)

GP
1981 Philadelphia Eagles 16
1982 Philadelphia Eagles 9

#### **Lennox Gordon**

**Career Totals:** 

(2 NFL Seasons)

Position: RB Height: 6' 0" Weight: 201 Born: 9/9/1978, in Higley, AZ, USA High School: Red Mountain (Mesa, AZ)

	ATT	YDS	AVG	TD	LNG
1999 Buffalo Bills	11	38	3.5	0	13
2000 Indianapolis Colts	4	13	3.3	0	6
Career Totals:	15	51	3.4	0	13
(2 NFL Seasons)					

#### **Bruce Herron**

Position: LB Height: 6' 2" Weight: 220 Born: 4/14/1954, in Victoria, TX, USA High School: Bloomington (TX)

	GP	GS	SCK
1978 Chicago Bears	15	0	0
1979 Chicago Bears	16	0	0
1980 Chicago Bears	15	0	0
1981 Chicago Bears	16	0	0
1982 Chicago Bears	9	0	1.0
Career Totals:	71	0	1.0
(5 NFL Seasons)			

#### **Dave Hettema**

Position: T Height: 6' 4" Weight: 249 Born: 11/7/1942, in Pasadena, CA, USA High School: Pasadena (CA)

	GP	GS
1967 San Francisco 49er's	7	0
1970 Atlanta Falcons	6	0
Career Totals:	13	0
(2 NFI Seasons)		

#### **Shawn Hollingsworth**

Position: T Height: 6' 2" Weight: 260 Born: 12/4/1961, in Brownwood, TX, USA High School: Brownwood (TX)

The second secon	GP	GS
1983 Denver Broncos	5	0
Career Totals:	5	0
4 NEL Season)		

#### **Eric Jack**

Position: CB Height: 5' 10" Weight: 177 Born: 4/19/1972, in Dallas, TX, USA High School: Eastwood (El Paso, TX)

	CD	CC	
	GP	GS	
1994 Atlanta Falcons	16	0	
1995 Atlanta Falcons	0	0	
Career Totals:	16	0	
(2 NFL Seasons)			

#### Joe Maese

GS

0

0

0

25

Position: C Height: 6' 0" Weight: 241 Born: 12/2/1978, in Morenci, AZ, USA High School: Cortez (Phoenix, AZ)

Drafted: 2001, Round 6, Pick 31 (194 Overall) by Baltimore Rayens


	GP	GS	
2001 Baltimore Ravens	15	0	
2002 Baltimore Ravens	16	0	
2003 Baltimore Ravens	16	0	
2004 Baltimore Ravens	15	0	
2005 Detroit Lions	3	0	
Career Totals:	65	0	
(5 NFL Seasons)			

#### **Terance Mathis**

Position: WR Height: 5' 10" Weight: 185 Born: 6/7/1967, in Detroit, MI, USA High School: Redan (Stone Mountain, GA) Drafted: 1990, Round 6, Pick 3 (140 Overall) by New York Jets

	REC	YDS	AVG	TD	LNG
1990 New York Jets	19	245	12.9	0	23
1991 New York Jets	28	329	11.8	1	39
1992 New York Jets	22	316	14.4	3	55T
1993 New York Jets	24	352	14.7	0	46
1994 Atlanta Falcons	111	1342	12.1	11	81
1995 Atlanta Falcons	78	1039	13.3	9	54T
1996 Atlanta Falcons	69	771	11.2	7	55
1997 Atlanta Falcons	62	802	12.9	6	49
1998 Atlanta Falcons	64	1136	17.8	11	78T
1999 Atlanta Falcons	81	1016	12.5	6	52
2000 Atlanta Falcons	57	679	11.9	5	44T
2001 Atlanta Falcons	51	564	11.1	2	34
2002 Pittsburgh Steelers	23	218	9.5	2	22
Career Totals:	689	8809	12.8	63	81
(12 NFL Seasons)					

Terance Mathis had a superb 12-year career. He caught a TD in Super Bowl XXXIII and lead Atlanta in receiving in that game. He is second on the Falcons' career list for catches and yards.



#### Ramos McDonald

Position: CB/DB
Height: 5' 11" Weight: 198
Born: 4/30/1976, in Dallas, TX, USA
High School: Liberty Elyau (Texarkana, TX)
Drafted: 1998, Round 3, Pick 19 (80 Overall) by Minnesota
Vikings

	GP	GS	INT
1998 Minnesota Vikings	15	0	0
1999 Minnesota Vikings	5	5	0
1999 San Francisco 49er's	9	7	1
2000 New York Giants	3	0	0
Career Totals:	32	12	1
(3 NFL Seasons)			

#### Scott McGarrahan

Position: DB
Height: 6' 1" Weight: 198
Born: 2/12/1974, in Arlington, TX, USA
High School: Lamar (Arlington, TX)
Drafted: 1998, Round 6, Pick 3 (156 Overall) by Green Bay

	TKL	INT	SCK	
1998 Green Bay Packers	0	0	0	
1999 Green Bay Packers	0	0	0	
2000 Green Bay Packers	0	0	0.5	
2001 Miami Dolphins	8	0	0	
2002 Miami Dolphins	8	0	1.0	
2003 Tennessee Titans	47	0	1.0	
2004 Tennessee Titans	40	1	0.5	
2005 San Diego Chargers	1	0	0	
2005 Detroit Lions	0	0	0	
Career Totals:	104	1	3.0	
(8 NFL Seasons)				

#### **Avery Monfort**

Position: HB Height: 5' 10" Weight: 178 Born: 12/19/1918, in Copan, OK, USA

	ATT	YDS	AVG	TD	LNG
1942 Chicago Cardinals	3	8	2.7	0	11
Career Totals:	3	8	2.7	0	11
(1 NFL Season)					

#### **Bobby Morgan**

Position: DB Height: 6' 0'' Weight: 205 Born: 8/7/1940, in Warnego, KS, USA High School: Warnego (KS)

	GP	GS
1967 Pittsburgh Steelers	5	0
Career Totals:	5	0
(1 NFL Season)		

#### Steve Myer

Position: QB Height: 6' 2" Weight: 191 Born: 7/17/1954, in Covina, CA, USA High School: West Covina (CA)

	ATT	CMP	YDS	TD	INT
1976 Seattle Seahawks	0	0	0	0	0
1977 Seattle Seahawks	130	70	729	6	12
1978 Seattle Seahawks	22	11	94	0	2
1979 Seattle Seahawks	8	2	28	0	0
Career Totals:	160	83	851	6	14
(4 NFL Seasons)					

#### **Winslow Oliver**

Position: RB

Height: 5' 7" Weight: 180

Born: 3/3/1973, in Houston, TX, USA

High School: Clements (Sugar Land, TX)/Kempner (Hous-

ton, TX)

Drafted: 1996, Round 3, Pick 12 (73 Overall) by Carolina **Panthers** 

		ATT	YDS	AVG	TD	LNG
1996	Carolina Panthers	47	183	3.9	0	16
1997	Carolina Panthers	1	0	0.0	0	0
1998	Carolina Panthers	0	0	0.0	0	0
1999	Atlanta Falcons	8	32	4.0	0	10
2000	Atlanta Falcons	0	0	0.0	0	0
Caree	r Totals:	56	215	3.8	0	16
(5 NFL	Seasons)					

Winslow Oliver carved out a nice five-year career in the NFC South with the Carolina Panthers and the Atlanta Falcons. His biggest NFL play came in 1996 when he recorded an 84-yard punt return for a touchdown against the New Orleans Saints.



#### **Terrance Pennington**

Position: OT

Height: 6' 7" Weight: 319

Born: 9/25/1983, in Los Angeles, CA, USA

Drafted: 2006, Round 7, Pick 8 (216 Overall) by Buffalo Bills

	GP	GS
2006 Buffalo Bills	11	0
2007 Atlanta Falcons	5	0
Career Totals:	16	0
(2 NFL Seasons)		

#### **Don Perkins**


Position: FB/HB/OHB/RB Height: 5' 10" Weight: 200 Born: 3/4/1938, in Waterloo, IA, USA

High School: West (Waterloo, IA)

	ATT	YDS	AVG	TD	LNG
1961 Dallas Cowboys	200	815	4.1	4	47
1962 Dallas Cowboys	222	945	4.3	7	35
1963 Dallas Cowboys	149	614	4.1	7	19T
1964 Dallas Cowboys	174	768	4.4	6	59
1965 Dallas Cowboys	177	690	3.9	0	43
1966 Dallas Cowboys	186	726	3.9	8	24
1967 Dallas Cowboys	201	823	4.1	6	30
1968 Dallas Cowboys	191	836	4.4	4	28T
Career Totals:	1500	6217	4.1	42	59

Perkins was the NFL Rookie of the Year for Dallas in 1961, and he finished in the top-10 in the NFL in rushing in all eight of his seasons. He was the first Cowboy to ever rush for 100 yards in a game. He was the second inductee to the Cowboys Ring of Honor.

(8 NFL Seasons)



#### **Jhurell Pressley**

Position: RB

Height: 5' 10" Weight: 206

Born: 5/20/1992, in Newark, DE, USA

High School: Red Lion Christian Academy (New Castle, DE)

	ATT	YDS	AVG	TD	LNG	
2016 Green Bay Packers	0	0	0.0	0	0	
2016 Atlanta Falcons	0	0	0.0	0	0	
2017 Jacksonville Jaguars	0	0	0.0	0	0	
Career Totals:	0	0	0.0	0	0	
(1 NFL Season)						

#### **Glover Quin**

Position: DB

Height: 6' 0' Weight: 207

Born: 1/15/86, in McComb, Mississippi, USA High School: Summit North Pike (McComb, Miss.)

Drafted: 2009, Round 4, Pick 12 (112 Overall) by Houston

	GP	GS	TKL	SCK	INT	PD	FF
2009 Houston Texans	15	12	68	0.0	0	11	0
2010 Houston Texans	16	16	85	0.0	3	14	1
2011 Houston Texans	16	16	77	0.0	0	9	0
2012 Houston Texans	16	16	84	1.0	2	14	2
2013 Detroit Lions	16	16	57	2.0	3	8	1
2014 Detroit Lions	16	16	73	0.0	7	10	0
2015 Detroit Lions	16	16	67	0.0	4	5	1
2016 Detroit Lions	16	16	68	0.0	2	5	0
2017 Detroit Lions	16	16	84	0.0	3	6	0
2018 Detroit Lions	16	16	74	0.0	0	3	0
Career Totals:	159	156	737	3.0	24	85	5
(10 NFL Seasons)							

Glover Quin has quickly become one of the best in the NFL. He was named one of the Top 100 players in the NFL for the 2014 season after a career-best seven interceptions.

#### Randy Rich

Position: CB/DB/S Height: 5' 10" Weight: 178

Born: 12/28/1953, in Bakersfield, CA, USA

High School: Bakersfield (CA)

(3 NFL Seasons)		
Career Totals:	28	0
1979 Cleveland Browns	16	0
1978 Oakland Raiders	1	0
1978 Cleveland Browns	9	0
1977 Detroit Lions	2	0
	GP	GS

#### **Jason Sanders**

Position: K

Height: 5' 11" Weight: 186

Born: 11/16/1995, in Orange, CA, USA

	FGM	FGA	LNG	XP	XPA	PTS	
2018 Miami Dolphins	18	20	50	35	36	89	
2019 Miami Dolphins	23	30	54	29	30	98	
Career Totals:	41	50	54	64	66	187	
(2 NFL Seasons)							

#### Sam Scarber

Position: RB

Height: 6' 2" Weight: 232

Born: 6/24/1949, in St. Louis, MO, USA

High School: O'Fallon Technical (St. Louis, MO)

	ATT	YDS	AVG	TD	LNE
1975 San Diego Chargers	15	68	4.5	1	18
1976 San Diego Chargers	61	236	3.9	1	14
Career Totals:	76	304	4.0	2	18
2 NFL Seasons)		AND THE REAL PROPERTY.			

#### **David Sloan**

Position: TE

Height: 6' 6" Weight: 258

Born: 6/8/1972, in Fresno, CA, USA

High School: Sierra (Tollhouse, CA)

College: Fresno City College, University of New Mexico Drafted: 1995, Round 3, Pick 6 (70 Overall) by Detroit Lions

		REC	YDS	AVG	TD	LNG	
1995	Detroit Lions	17	184	10.8	1	24	
1996	Detroit Lions	7	51	7.3	0	18	
1997	Detroit Lions	29	264	9.1	0	25	
1998	Detroit Lions	11	146	13.3	1	33	
1999	Detroit Lions	47	591	12.6	4	74T	
2000	Detroit Lions	32	379	11.8	2	59	
2001	Detroit Lions	37	409	11.1	7	27	
2002	New Orleans Saints	12	127	10.6	0	29	
2003	New Orleans Saints	0	0	0.0	0	0	
	r Totals: L Seasons)	192	2151	11.2	15	74T	

#### **Ken Smith**

Position: TE

Height: 6' 4" Weight: 225

Born: 7/25/1951, in Houston, TX, USA

High School: Malakoff (TX)

College: Navarro Junior College, University of New Mexico

	GP	GS
1973 Cleveland Browns	13	0
Career Totals:		
(1 NFL Season)		

#### **Marcus Smith**

Position: WR

Height: 6' 1" Weight: 215

Born: 1/11/1985, in San Diego, CA, USA

High School: Samuel F.B. Morse HS (San Diego, CA)

	GP	GS
2008 Baltimore Ravens	7	0
2009 Baltimore Ravens	0	0
2010 Baltimore Ravens	14	0
Career Totals:	21	0
(3 NFL Seasons)		

#### **Paul Smith**


Position: DE/DT Height: 6' 3" Weight: 254 Born: 8/13/1945, in Ada, OK, USA High School: Roswell (NM)

Drafted: 1968, Round 9, Pick 3 (222 Overall) by Denver Broncos

GP GS	FR	TD
1968 Denver Broncos 12 3	0	0
1969 Denver Broncos 14 1	1	0
1970 Denver Broncos 14 14	0	0
1971 Denver Broncos 14 14	1	0
1972 Denver Broncos 14 14	0	0

<b>RPS</b> SSSSS	COLUMN TO THE PROPERTY OF THE PARTY OF THE P					
1973	Denver Broncos	14	14	1	0	
1974	Denver Broncos	4	2	0	0	
1975	Denver Broncos	13	12	2	1	
1976	Denver Broncos	11	10	0	0	
1977	Denver Broncos	12	2	1	0	
1978	Denver Broncos	11	0	1	0	
1979	Washington Redskins	15	2	0	0	
1980	Washington Redskins	16	7	0	0	
Caree	er Totals:	164	95	7	1	
(2 AF	L Seasons)					
(11 N	FL Seasons)					
	1974 1975 1976 1977 1978 1979 1980 Caree (2 AF	1973 Denver Broncos 1974 Denver Broncos 1975 Denver Broncos 1976 Denver Broncos 1977 Denver Broncos 1978 Denver Broncos 1979 Washington Redskins 1980 Washington Redskins Career Totals: (2 AFL Seasons) (11 NFL Seasons)	1974 Denver Broncos     4       1975 Denver Broncos     13       1976 Denver Broncos     11       1977 Denver Broncos     12       1978 Denver Broncos     11       1979 Washington Redskins     15       1980 Washington Redskins     16       Career Totals:     164       (2 AFL Seasons)	1974 Denver Broncos     4     2       1975 Denver Broncos     13     12       1976 Denver Broncos     11     10       1977 Denver Broncos     12     2       1978 Denver Broncos     11     0       1979 Washington Redskins     15     2       1980 Washington Redskins     16     7       Career Totals:     164     95       (2 AFL Seasons)	1974 Denver Broncos     4     2     0       1975 Denver Broncos     13     12     2       1976 Denver Broncos     11     10     0       1977 Denver Broncos     12     2     1       1978 Denver Broncos     11     0     1       1979 Washington Redskins     15     2     0       1980 Washington Redskins     16     7     0       Career Totals:     164     95     7       (2 AFL Seasons)	1974 Denver Broncos     4     2     0     0       1975 Denver Broncos     13     12     2     1       1976 Denver Broncos     11     10     0     0       1977 Denver Broncos     12     2     1     0       1978 Denver Broncos     11     0     1     0       1979 Washington Redskins     15     2     0     0       1980 Washington Redskins     16     7     0     0       Career Totals:     164     95     7     1       (2 AFL Seasons)

Paul Smith had a distinguished AFL and NFL career after being drafted by the Denver Broncos. The two-time Pro Bowl pick grew up in Roswell, New Mexico. In 1986 he was inducted into the Denver Broncos Ring of Honor. He was a part of Denver's Super Bowl XII squad that lost to Dallas 27-10.



#### **Nick Speegle**

Position: LB

Height: 6' 6" Weight: 241

Born: 11/29/1981, in Albuquerque, NM, USA

High School: La Cueva (NM)

Drafted: 2005, Round 6, Pick 2 (176 Overall) by Cleveland

**Browns** 

	GP	GS	TKL	
2005 Cleveland Browns	14	0	10	
2006 Cleveland Browns	2	0	0	
Career Totals:	16	0	10	
(2 NFL Seasons)				

#### **Billy Strother**

Position: LB

Height: 6' 0" Weight: 230

Born: 1/8/1982,

High School: Harrison (Evansville, IN)

	GP	GS
2004 Miami Dolphins	1	0
2004 Washington Redskins	2	0
Career Totals:	3	0
(2 NEL Season)		

#### Jon Sutton

Position: CB

Height: 6' 1" Weight: 195

Born: 1/1/1957, in New Orleans, LA, USA High School: Morningside (Inglewood, CA)

	GP	GS
1987 New Orleans Saints	2	0
Career Totals:	2	0
(1 NFL Season)		

#### **Claude Terrell**

Position: OG

Height: 6' 2" Weight: 343

Born: 4/20/1982, in Texas City, TX, USA

High School: La Marque (TX)

Drafted: 2005, Round 4, Pick 33 (134 Overall) by St. Louis

	GP	GS	
2005 St. Louis Rams	14	10	
2007 St. Louis Rams	6	3	
Career Totals:	20	13	
(2 NFL Seasons)			

#### **Lamaar Thomas**

Position: WR

Height: 6' 30' Weight: 185

Born: 4/23/1990, in Fort Washington, MD, USA High School: Friendly (Fort Washington, MD)

AT	T YDS	REC	YDS	TD
2013 Jacksonville Jaguars C	0	2	21	0
Career Totals: 0	0	2	21	0
(1 NFL Season)				

#### **Robert Turner**

Position: OT

Height: 6' 4" Weight: 308

Born: 8/20/1984, in Austin, TX, USA

	GP	GS			
2007 New York Jets	2	0			
2008 New York Jets	10	0			
2009 New York Jets	13	2			
2010 New York Jets	16	0			
2011 New York Jets	0	0			
2012 St. Louis Rams	16	16			
2013 Tennessee Titans	6	6			
Career Totals:	63	24			
8 NFL Seasons)					

#### Willie Turral

Position: RB

Height: 5' 10" Weight: 190

Born: 2/1/1964, in Tallahassee, FL, USA

High School: Amos P. Godby (Tallahassee, FL)

	GP	GS
1987 Philadelphia Eagles	1	0
Career Totals:	1	0
(1 NFL Season)		

#### **Brian Urlacher**

Position: LB

Height: 6' 3" Weight: 250

Born: 5/25/1978, in Pasco, WA, USA

High School: Lovington (NM)

College: University of New Mexico

Drafted: 2000, Round 1, Pick 9, (9 Overall) by Chicago

Bears

		TKL	SCK	INT	FR
2000	Chicago Bears	101	8.0	2	1
2001	Chicago Bears	89	6.0	3	2
2002	Chicago Bears	115	4.5	1	2
2003	Chicago Bears	87	2.5	0	0
2004	Chicago Bears	52	5.5	1	0
2005	Chicago Bears	97	6.0	0	0
2006	Chicago Bears	92	0.0	3	1
2007	Chicago Bears	92	5.0	5	2
2008	Chicago Bears	79	0.0	2	1
2009	Chicago Bears	3	0.0	0	0
2010	Chicago Bears	96	4.0	1	2

## 2011 Chicago Bears 84 0.0 3 2 2012 Chicago Bears 53 0.0 1 2 Career Totals: 1040 41.5 22 15 (13 NFL Seasons)

The list of Urlacher's accomplishments in the NFL are numerous. An eight-time Pro Bowl pick, five-time All-Pro, AP NFL Defensive Rookie of the Year, AP NFL Defensive Player of the Year (2005), and a member of the 2000 All-Decade team, Urlacher is UNM's most accomplished NFL alum.



#### **Emilio Vallez**

Position: LB/TE

Height: 6' 2" Weight: 210

Born: 4/30/1946, in Vegvita, NM, USA

High School: Belen (NM)

Drafted: 1968, Round 12, Pick 16 (316 Overall) by Chicago

Rears

	GP	GS
1968 Chicago Bears	6	0
1969 Chicago Bears	2	0
Career Totals:	8	0
(2 NFL Seasons)		

#### Rod Wallace

Position: DT/G

Height: 6' 5" Weight: 255

Born: 2/10/1949, in Pueblo, CO, USA

High School: Central (Pueblo, CO)

Drafted: 1971, Round 10, Pick 25 (259 Overall) by Dallas

Cowboys

	GP	65
1971 Dallas Cowboys	11	0
1972 Dallas Cowboys	14	1
1973 Dallas Cowboys	12	3
Career Totals:	37	4
3 NFL Seasons)		

#### **Dave Ward**

Position: E

Height: 5' 10" Weight: 195

Born: 3/10/1907,

	GP	GS
1933 Boston Redskins	1	0
Career Totals:	1	0
(1 NFL Season)		

#### **Derwin Williams**

Position: WR

Height: 6' 1" Weight: 185

Born: 5/6/1961, in Bronwood, TX, USA High School: Brownwood (TX)

	REC	YDS	AVG	TD	LNG
1985 New England Patriots	9	163	18.1	0	30
1986 New England Patriots	2	35	17.5	0	26
1987 New England Patriots	3	30	10.0	0	12
Career Totals:	14	228	16.3	0	30
(3 NFL Seasons)					

#### Mike Williams

Position: FB/TE Height: 6' 3" Weight: 222

Born: 10/14/1957, in New Kingston, PA, USA

High School: Parkland (El Paso, TX)

Drafted: 1979, Round 8, Pick 3 (195 Overall) by Kansas City Chiefs

	ATT	YDS	REC	YDS	TD
1979 Kansas City Chiefs	69	261	16	129	3
1980 Kansas City Chiefs	0	0	2	9	1
1981 Kansas City Chiefs	2	0	1	3	0
Career Totals:	71	261	19	141	4
(3 NFL Seasons)					

#### Ray Wilson

Position: S

Height: 6' 2" Weight: 202

Born: 8/26/1971, in Panama City, FL, USA

High School: A. Crawford Mosley (Panama City, FL)

	GP	GS
1994 Green Bay Packers	3	0
1994 New Orleans Saints	3	0
Career Totals:	6	0
(2 NFL Seasons)		

#### John Woodcock

Position: DE/DT
Height: 6' 3" Weight: 252
Born: 3/19/1954, in Eureka, CA, USA
High School: Washington (Fremont, CA)
Drafted: 1976, Round 3, Pick 16 (76 Overall) by Detro
Lions

	GP	GS
1976 Detroit Lions	14	0
1977 Detroit Lions	14	0
1978 Detroit Lions	16	0
1980 Detroit Lions	8	0
1981 San Diego Chargers	12	0
1982 San Diego Chargers	6	0
Career Totals:	70	0
(6 NFI Seasons)		

#### **Don Woods**

Position: RB Height: 6' 1" Weight: 209 Born: 2/17/1951, in Denton, TX, USA

High School: Fred Moore (Denton, TX)

		ATT	YDS	REC	YDS	TD	
1974	San Diego Chargers	227	1162	26	349	10	
1975	San Diego Chargers	87	317	13	101	2	
1976	San Diego Chargers	126	450	34	224	4	
1977	San Diego Chargers	118	405	18	218	2	
1978	San Diego Chargers	151	514	34	295	3	
1979	San Diego Chargers	0	0	0	0	0	
1980	San Diego Chargers	4	10	0	0	0	
1980	San Francisco 49ers	50	229	20	171	0	
Caree	r Totals:	763	3087	145	1358	21	
(7 NFL Seasons)							

### Lobos in Other Leagues

Along with the NFL, the Lobos have been well represented in other professional leagues. The United States Football League (USFL) lasted from 1983-85. Don Elliott was the 288th and final pick of the inaugural USFL first-year player draft in 1983, selected by the Los Angeles Express in the 24th round. In NFL terms, he would have been Mr. Irrelevant.

The same year three Lobos, Mike Carter, Keith McGee and Dave Osborn, were taken in the USFL Territorial Draft by the Arizona Wranglers. Three other Lobos saw action in the USFL, with Frank Giddens playing for Arizona in 1984 and Jimmie Carter playing for the Arizona Outlaws in 1985. The short-lived AAF, the Alliance of American Football, saw Jhurell Pressley lead the league in rushing for the Arizona Hotshots, and his teammate was former Lobo Marquis Bundy. Pressley also spent time in the XFL's 2020 reincarnation.

The best run in the USFL might go to Jonathon Sutton, a defensive back with the Philadelphia Stars, who was on their title winning team in 1984, winning the USFL Championship Game 23-3 over Arizona. The next year the Stars moved to Baltimore and won the championship again, winning 28-24 over the Oakland Invaders.

Many Lobos have played in the various indoor leagues around the country. Six former Lobos spent the 2017 season with the Duke City Gladiators, including Brett Bowers, Darryl Johnson, Donovan Porterie, Fatu Ulale, Jaymar Latchison and Chris Smalls, and Austin Apodaca and Avery Jordan have played in the CFL with the Montreal Alouettes and the Hamilton Tiger Cats.





## LOBOS IN THE NFL DRAFT



4						
Year drafted	Round	Pick in round	Overall Pick	Player	Team	Position
2018	7	15	229	Jason Sanders	Dolphins	K
2010	7	22	229	Erik Cook	Redskins	G
2009	4	12	112	Glover Quin	Texans	DB
2009	6	27	200	DeAndre Wright	Giants	DB
2008	4	7	106	Marcus Smith	Ravens	WR
2007	3	4	68	Quincy Black	Buccaneers	LB
2006	2	19	51	Ryan Cook	Vikings	C
2006	7	8	216	Terrance Pennington	Bills	T
2005	4	33	134	Claude Terrell	Rams	G
2005	6	2	176	Nick Speegle	Browns	LB
2002	5	1	136	Jarrod Baxter	Texans	RB
2001	6	31	194	Joe Maese	Ravens	C
2000	1	9	9	Brian Urlacher	Bears	LB
2000	7	20	226	Casey Tisdale	Patriots	LB
1998	3	19	80	Ramos McDonald	Vikings	DB
1998	6	3	156	Scott McGarrahan	Packers	DB
1996	3	12	73	Winslow Oliver	Panthers	RB
1996	6	6	173	Chris Griffin	Patriots	TE
1995	3	6	70	David Sloan	Lions	TE
1995	3	16	80	Stoney Case	Cardinals	QB
1991	12	23	329	Ron Shipley	Chiefs	G
1990	6	3	140	Terance Mathis	Jets	WR
1985	10	17	269	Buddy Funck	Broncos	QB
1984	7	10	178	Jimmie Carter	Lions	LB
1984	7	24	192	Derwin Williams	Patriots	WR
1981	4	13	96	Brad Wright	Dolphins	QB
1981	5	16	127	Ricky Martin	Steelers	WR
1981	12	12	316	Bob Shupryt	Bears	LB
1980	3	25	81	Charles Baker	Cardinals	LB
1980	4	23	106	Chris Combs	Oilers	TE
1979	8	3	195	Mike Williams	Chiefs	RB
1977	1	21	21	Robin Cole	Steelers	LB
1977	5	25	137	Andy Frederick	Cowboys	T
1977	7	13	180	Bruce Herron	Dolphins	LB
1977	9	11	234	Dave Green	Chiefs	T
1976	4	1	93	Steve Myer	Seahawks	QB
1976	17	18	477	Bob Berg	Bills	K
1974	6	4	134	Don Woods	Packers	RB
1973	9	13	221	Larry Dibbles	Vikings	DE
1973	17	11	427	Fred Henry	Rams	RB
1971	3	17	69	Sam Scarber	Cowboys	RB
1971	10	25	259	Rodney Wallace	Cowboys	DT
1970	11	22	282	David Bookert	Rams	RB
1969	13	19	336	Rene Matison	Cowboys	WR
1968	9	3	222	Paul Smith	Broncos	LB
1968	12	16	316	Emilio Vallez	Bears	LB
1967	12	19	309	Ben Monroe	Eagles	QB
1966	11	7	162	Stan Quintana	Vikings	DB
1965	16	2	212	Dave Hettema	49ers	T
1964	15	9	205	Cliff Stallings	Cardinals	В
1963	15	4	200	George Heard	Eagles	E
1960	7	1	73	Ron Morrison	Rams	T
1960	9	10	106	Don Perkins	Colts	В
1958	29	4	341	Glen Hakes	Bears	G
1955	12	12	145	Jack Eaton	Browns	T
1955	17	1	194	Larry White	Cardinals	C
1953	14	12	169	Jack Barger	Lions	T
1953	28	2	327	Mike Prokopiak	Cardinals	В
1952	27	4	317	Chuck Hill	Eagles	В
1949	12	1	112	Virgil Boeler	Lions	C
1948	19	9	174	Rudy Krall	Eagles	В
1946	13	3	113	George Poppin	Steelers	Ţ
1945	27	9	283	Bill Thompson (tackle)	Eagles	T
1939	7	1	51	Bill Dwyer (American football)	Cardinals	В
1939	18	7	167	Dutch Niemant	Lions	В

## University Stadium & Branch Field



Entering its 61st season, University Stadium is the home of the New Mexico Lobos. The stadium complex has seen plenty of upgrades over previous seasons, including a new athletic performance center in the Tow Diehm Football Building, the largest scoreboard and video board in the Mountain West, and a new synthetic playing surface courtesy of a generous gift from Turner and Margaret Branch.

The stadium opened its gates Sept. 17, 1960, when UNM hosted the National University of Mexico. The Lobos thumped their foreign visitors, 77-6, UNM's biggest margin of victory at University Stadium.

Prior to 1960, UNM played its home games at Zimmerman Field (1938-59) and University Field (1892-1937), where Ortega Hall, the Humanities building and Woodward Hall presently stand.

#### DIRECTIONS

Located on the southeast corner of Avenida Cesar Chavez and University Boulevard, University Stadium can be easily accessed by exiting off I-25, just south of the Big-I, at Avenida Cesar Chavez. Head east on Avenida Cesar Chavez. After crossing University Boulevard, University Stadium is located on the right.



#### LARGEST HOME CROWDS

ATTEN.	DATE	OPPONENT	SCORE
44,760	Sept. 17, 2005	New Mexico State	W, 38-21
44,075	Sept. 27, 2003	New Mexico State	W, 24-7
41,771	Sept. 1, 2001	UTEP	W, 26-6
41,003	Sept. 8, 2007	New Mexico State	W, 44-34
40,182	Oct. 1, 2004	Utah	L, 28-7
39,233	Oct. 8, 2005	BYU	L, 27-24
38,746	Sept. 11, 2004	Texas Tech	W, 27-24
37,533	Sept. 5, 2005	UNLV	W, 24-22
37,287	Oct. 23, 2004	San Diego State	W, 19-9
37,156	Oct. 18, 1997	Rice	L, 35-23

#### YEAR-BY-YEAR AT UNIVERSITY STADIUM

Year	G R	ecord Att	endance	Δ	verage
	6	3-3	101.776		16.963
	6				
	5				
	6				
1964	6	5-1	132,463		22.077
1965	6	2-4	122.762		20,460
1966	5	1-4	85.305		17.061
1967	6	1-5	72,972		14,504
	5				
1969	5	2-3	72,972		14,594
1970	5	4-1	67,636		13,527
	6				
	5				
1973	5	3-2	77,766		15,553
	6				
1975	6	4-2	98,624		17,437
	5				
1977	5	3-2	87,858		17,571
1978	6	3-3	99,504		16,584
1979	6	4-2	.125,443		20,907
1980	5	2-3	89,242		17,848
	5				
	6				
1983	5	4-1	95,621		19,124
1984	6	3-3	.128,587		21,431
	5				
	5				
	4				
1988	6	1-5	68,305		11,384
1989	5	2-3	.103,628		20,726
1990	5	1-4	78,233		15,647
	5				
	6				
1993	6	4-2	.151,844		25,307
	5				
1995	7	3-4	.177,683		25,383
	6				
1997	6	5-1	.183,972		30,662
	6				
	6				
	6				
			the state of the s		The second second
	6				
	7 5				
	5				
	8				
	7				
	6				
	6				
	6				
	6				
	6				
	6				
	6				
	8				
	7				
	6				
	6				
	6				
Totals (60 yrs) 3					
100 110/11				MARTIN TO STATE OF THE PARTY OF	And the street of

### L.F. "TOW" DIEHM FOOTBALL FACILITY

Lobo Football is housed in the L.F. "Tow" Diehm Football Facility, a large all-emcompassing building in the south end of University Stadium. Named for former trainer Tow Diehm and completed in 1995, the facility houses UNM's locker room, athletic performance center, training room and medical areas, team offices and meeting rooms, and a hospitality area. On game days, the third floor hospitality area serves as a premium seating area on the U.S. Bank Club Level, with indoor and outdoor seating, climate control, carving stations and a full bar.

The facility is named in honor of Tow Diehm, who did as much for Lobo athletics as anyone. He came to UNM in 1957 to serve as the school's athletics trainer, a position he would hold for 31 years. It was during that time that Diehm treated and befriended thousands of student-athletes. In 1988, he was elevated to associate athletics director where he began lobbying efforts with the state legislature to help fund a desperately needed athletics training facility.

His endless to trips to Santa Fe resulted in the construction of the magnificent facility that now bears his name. Diehm was also instrumental in prompting legislators to pass a tuition waiver bill for out-of-state student-athletes, which provides a huge savings to all of the state's four-year institutions. Although he officially semi-retired in 1992, Diehm continued to work the legislature on behalf of UNM until his death in 1998













### ATHLETIC PERFORMANCE CENTER

The 2014 season saw the debut of perhaps one of the most important pieces in the facility puzzle for the University of New Mexico football team. The new Athletic Performance Center for Football opened for business in August of 2014, giving the Lobo football team a state of the art athletic performance and training center for year-round dedicated use.

The New Mexico football team never had the chance to see the center being constructed, as it was locked away from the players and prying eyes. The team got to see the facility for the first time after the completion of fall camp in Ruidoso, and the team was stunned at what they saw. Along with brand new



flooring and branding with the Lobo shield everywhere, racks and racks of dumbbells, machines, and every other piece of strength equipment you can imagine was there at their disposal (including a 40-yard turf sprinting area). Every single thing brand new, gleaming

and sparkling under all-new lighting as well.



"There was so much energy going through my body as soon as I walked through the door," said then-captain LaMar Bratton, one of the first players through the door to the new facility. "When I came here as a freshman, I could never imagine a weight room like it is now." The Athletic Performance Center reveal video made the national rounds on sites like SI.com and FootballScoop.com, and it remained the most viewed UNM football video for the program for four years.

The new Athletic Performance Center for Football is one of many major facility upgrade for the program, joining the FieldTurf installation in 2012, the Mountain West's largest scoreboard in 2013 and a state-of-the-art sound system for the stadium in 2015 and refurbishing the office space, including all meeting rooms, in Tow Diehm in 2017. The 2018 season saw a refurbished locker room, the first locker room renovation in over 30 years.

For Lobo Football, getting bigger, stronger and faster is a definitive goal of head coach Danny Gonzales, and Lobo football can take that to another level with the equipment and facility at the teams' disposal.

"Having a weight room that is a major conference quality weight room will allow for our athletic performance team to really work properly with our student-athletes," said Gonzales. "We have so many machines and such a large area at our disposal that we can really cater to the needs of our different positional needs."







Tim Herron has been on the PGA Tour since the 1993, and he owns four PGA victories. He finished sixth in the 1999 U.S. Open Championships and to date has won \$19.6 million in prize money over his career.




Kathleen Kennedy Townsend was the Sixth Lieutenant Governor of Maryland from 1995-2003. She is the oldest daughter of Robert F. and Ethel Kennedy, and she is the oldest grandchild of Joseph Kennedy, Sr. and Rose Kennedy.



Tony Booth was a part of the "Bakersfield Sound" movement in country music in the 1970s, and he boasts five top 30 albums and 10 top-50 country songs on the Country Music charts from 1970-77 as well as four American Country Music Awards, including 1971's Most Promising Male Vocalist



Shirley Hufstedle was at one time the only female on a federal Court of Appeals when she served the U.S. Court of Appeals for the Ninth Circuit in 1968, appointed by President Lyndon B. Johnson. She served on the Court of Appeals for 11 years until President Jimmy Carter appointed her as the first United States Secretary of Education. She was even featured on a "Supersisters" trading card set that celebrated 72 important women in the United States in 1979.



Luc Longley played 11 years in the NBA, the first Australian to play in the league. He was the starting center for the Chicago Bulls during the final three championships of their six in eight years, from 1996-98. He played alongside Michael Jordan, and was the starting center for Chicago's 72-10 season, at the time a record for wins in a season. Longley was originally drafted seventh overall by the Minnesota Timberwolves, and he also saw time later in his career with the Phoenix Suns and New York Knicks.



Penny Marshall gained fame on television as Laverne DeFazio on Laverne and Shirley, which ran for seven seasons and saw Marshall earn three Golden Globe nominations. She moved on to become an accomplished director. "Big", directed by Marshall and starring Tom Hanks, became the first film directed by a women to top the \$100 million mark. She later would direct "A League of Their Own" (also starring Hanks along with Geena Davis, Rosie O'Donnell and Madonna among others), a movie about the All-American Girls Professional Baseball League. That movie in 2012 was selected for preservation by the U.S. National Film Registry by the Library of Congress.



Holly Holm, who attended UNM in the early 2000s, went 33-2-3 as a professional boxer from 2002-13 with 18 World Titles in three weight classes. Holm has since switched to Mixed Martial Arts, defeating Rhonda Rousey to become the UFC Bantamweight World Champion.

Now retired after a distinguished 37-year career in the Marine Corps, William L. "Spyder" Nyland was a four-star general and Assistant Commander of the Marine Corps from 2002-05. Nyland was commissioned as a Second Lieutenant after serving in the Naval ROTC Program at UNM. He flew 122 combat missions in the Vietnam War, and earned the Defense Distinguished Service Medal and Distinguished Service Medal Legion of Merit. After retirement from the military, Nyland served as Deputy Director for Defense Research and Development for the Florida Institute for Human and Machine Cognition. He also spent time as Chairman of Toys for Tots



#### **Other Notable Alumni**

Edward Abbey Writer of The Monkey Wrench Gang

John Adair Pioneer of Navajo and Zuni cultural studies. In

1948, the university's first doctoral candidate in

anthropology.

Ania Ahlborn Top-selling horror novelist in Amazon
James Anaya United Nations Special Rapporteur for Indige-

nous Human Rights

Christopher Andronicos Geologist

Jerry Apodaca The 24th Governor of New Mexico

Charlie Beljan PGA Tour winner

Gary Berntsen Former CIA Senior Operations Officer
Robert W. Bigelow Attorney/Television Commentator
Sarah Bird Novelist, screenwriter, and journalist
Charles W. Blackwell First Ambassador of the Chickasaw Nation to

the United States (1995–2013)

Paul Bloom Former lawyer working as a special counsel for the United States Department of Energy

Timothy Braun Author
Kirk Bryan Geologist

Gregory R. Bryant Rear Admiral U.S. Navy

Terry Calvani Commissioner of the U.S. Federal Trade Com-

mission

Michael Cooper Former NBA player Barbara Degenevieve Photographer

Diane Dimond Journalist, author, TV anchor

John Dodson current mixed martial artist competing for the

Ultimate Fighting Championship

Jack Dongarra Mathematician and Computer Scientist, Distinguished Professor, University of Tennessee

Dean of USC Marshall School of Business

Mitch Garver Major League Baseball player
Julio Gea-Banacloche Quantum physics expert
J.R. Giddens Former NBA Player

Janice Gould Koyangk'auwi Maidu writer and scholar Danny Granger Former NBA player/current broadcaster

Eddie Guerrero WWE wrestler

James G. Ellis

James Haskins Award-winning children's author
Bashirul Haq Prominent architect and educator
Donald L. Ivers Former judge of the United States Court of

Appeals for Votorans Claims

Appeals for Veterans Claims

Gary Johnson The 29th Governor of New Mexico and 2012

presidential candidate

George Johnson Science author

Brian Jay Jones New York Times bestselling biographer of

Washington Irving and Jim Henson

L. Luis Lopez American poet.

Michelle Lujan Grisham The 32nd Governor of New Mexico.

Miguel Marquez ABC News correspondent

John H. Morrison Lawyer and former President of the Association

of American Rhodes Scholars American short story writer

Antoine Predock Architect

Lori Ostlund

V.B. Price Journalist, poet, author, scholar and New Mexi-

co historian

Devon Sandoval Soccer player for New Mexico United
Caswell Silver Geologist and CEO of Sundance Oil Company,

endowed Caswell Silver Foundation at UNM
Leon Silver Professor of Geology, California Institute of

Technology, member National Academy of Sciences, winner of NASA Scientific Achievement Medal, trained Apollo astronauts in field

geology for their lunar mission

Carol Jean Vigil First Native American woman to be state dis-

trict judge in the U.S.

John Wertheim Former member of the Executive Committee of

the Democratic National Committee

Cody Willard Fox Business Network anchor



# DANNY GONZALES HEAD COACH IST SENSON AS HEAD COACH INTH SENSON AT NEW MEXICO New Mexico, 1999 Albuquerque, NIMI

Danny Gonzales, a native of Albuquerque who played football at Valley High School before playing for UNM and then serving as an assistant coach, has come home.

Gonzales, who has taken part in bowl games in 14 of the past 16 seasons, enters his first season as the head coach of The University of New Mexico. Gonzales was hired on December 17, 2019. The announcement was made by Director of Athletics Eddie Nuñez at halftime of a Lobo men's basketball game, and then he was formally introduced at a press conference the next day at University Arena.

The new Lobo head coach is certainly familiar with UNM, as a player, staff member and as a Lobo assistant coach, as well as through his time coaching against UNM. He joined his mentor and former coach Rocky Long as Lobo football players returning to coach their alma mater. In a 2006 article in the Albuquerque Journal, Long predicted that Gonzales would one day be the head coach of the Lobos.

Gonzales came to UNM after spending the past two seasons at Arizona State as defensive coordinator, and the previous seven before that as safeties coach and defensive coordinator at San Diego State. In 2018, he was a nominee for the Broyles Award, given to the most outstanding assistant coach in college football.

Gonzales came to UNM as a walk-on safety and punter after playing for the Valley Vikings. Gonzales lettered three times with the Lobos and was the 1998 winner of the Chuck Cummings Memorial Award, which is given for morale and spirit, and was the Lobo Club First Team Award winner for unselfish devotion to the team. At UNM, Gonzales played under Dennis Franchione and the aforementioned Long. Gonzales was a part of UNM's 1997 WAC division championship team that

DANNY
GONZALES

went 9-4 and played in the 1997 Insight. com Bowl against Arizona.

After his playing career, he served as a graduate assistant for Long, helping UNM start a school-record seven consecutive bowl eligible seasons from 2001-07. In 2003, Gonzales moved over a few offices to become video coordinator, a role he held from 2003-05. From 2006-08, he coached safeties and special teams, and he was a part of the coaching staff for UNM's 2007 squad that went 9-4 and won the

New Mexico Bowl 23-0 over the Colin Kaepernick-led Nevada Wolf Pack. That win ended a 46-year bowl victory drought for the university.

Under Gonzales' watch in 2007, former walk-on placekicker John Sullivan became UNM's third consensus All-America selection, hitting a school-record 29 field goals. Sullivan did that despite a torn ACL. Sullivan was just one of many specialists that excelled under the tutelage of Gonzales, a former punter and defensive back. In addition, placekicker Kenny Byrd was a first team All-MW pick, punter Jordan Scott was honorable mention, and kicker James Aho was named a Freshman All-America.

Future NFL draft picks Glover Quin (Houston Texans) and Quincy Black (Tampa Bay Buccaneers) also earned all-conference honors at safety under Gonzales.

Overall, Lobo safeties had 55 pass breakups over the 2007-08 seasons, and the 2007 New Mexico squad ranked 13th nationally in total defense, 14th in scoring defense and 20th in passing defense.

In 2018 and 2019, Gonzales served on Herm Edwards' staff at Arizona State, where the Sun Devils have made it to back-to-back bowls and won two straight Territorial Cup games over Arizona.

In his first season in Tempe, Gonzales oversaw a Sun Devil defense that allowed the fewest points (332) since the 2012 season. ASU held nine of its opponents under 30 points, including seven consecutive games to start the season. ASU was one of seven teams to accomplish this, a feat that has only been done five times at the school in the Pac-10/12 era.

Despite having one of the nation's youngest defenses, Gonzales managed to significantly improve that side of the ball. Sun Devil freshmen (true or redshirt) combined for 3,300+ snaps on defense in 2018. Comparatively, freshmen combined for just 918 total defensive snaps played in 2017 and 1,035 in 2016.

Under Gonzales' tutelage, Merlin Robertson was named the Pac-12 Freshman Defensive Player of the Year after becoming the first Sun Devil freshman to lead the team in tackles since Jason Shivers in 2001. Aashari Crosswell also earned All-Pac-12 Honorable Mention for a campaign in which he led ASU in interceptions (four) and pass breakups (nine) and was seventh in the nation with 127 yards on interception returns.

During the regular season, ASU held opponents to just 3.5 points per fourth quarter, the fifth-lowest total in FBS. For comparison, the defense ranked 112th, 124th, and 121st in the same category over the past three seasons. Additionally, ASU allowed just 4.9 points per first quarter in the regular season, moving its national rank from 82nd in 2017 to 36th nationally in 2018. The Sun Devils allowed 25.1 points per game in the regular season, good for 49th nationally compared with 103rd (32.8 ppg) in 2017.

ASU finished the regular season tied for 20th nationally in fewest passing plays over 40 yards allowed, giving up just five. ASU ranked 90th in the category in 2017, allowing 12 such plays and 127th in 2016, allowing 22 passing plays over 40 yards allowed. Additionally, the Sun Devils finished 60th in the regular season allowing 5.63 yards per play this year, moving up over 50 spots from the team's 111th place finish in the category in 2017 (6.33 yards per play). ASU had finished 109th or worse in the category in three consecutive seasons prior to the current campaign.

In 2019, it was more of the same as the Sun Devils ranked 22nd in rushing defense, and 19th in yards per carry against at just 3.40 yards per carry. The Sun Devils once again lowered their points allowed per game to 23.1 (41st) from 25.5 (50th) in 2018. Prior to Gonzales' arrival, Arizona State allowed 32.8 points in 2017



(103rd), 39.8 points in 2016 (123rd), and 33.5 points in 2015 (99th).

Furthermore, in 2019 the Sun Devils picked up 22 takeaways (13 fumbles and nine interceptions), good for a tie for 18th in the FBS. The Sun Devil defense continued to limit big plays, ranking tied for 14th nationally with just eight plays of 40 yards or more against them. The Sun Devils allowed just one rush of 30 yards or more (tying for third nationally) and none of 40 yards or more (one of five teams to make that claim).

The two years with Arizona State followed a seven-year stint from 2011-17 under Long at San Diego State, the first six as safeties coach and the final as defensive coordinator.

The Aztecs made seven straight bowls with Gonzales on staff, winning three Mountain West titles and three division titles along the way. In his first season as defensive coordinator in 2017, the Aztecs went 10-3, the program's third straight double-digit win season, and the team played in the Lockheed Martin Armed Forc-

es Bowl. That year, the Aztecs ranked 21st nationally in scoring defense (20.2 points per game) and 11th nationally in total defense (314.8 yards per game). The Aztecs that year allowed the fewest plays of 10 yards or more (101) of any team in the FBS.

It was a season that saw the Aztecs pick up a pair of Pac-12 wins, defeating Stanford 20-17 and Arizona State 30-20. Four Aztecs were named All-Mountain West on defense and his defensive charges picked up three Mountain West Player of the Week awards.

From 2011-16, Gonzales served as the safeties coach, coming to the Aztecs when Long was named head coach for the 2011 season.

From 2011-16, SDSU's 100 interceptions were the third-most in the country, while its 14 interceptions returned for a touchdown were tied for the fifth-most over that span. The Aztecs' 49 interceptions in 2015 and 2016 were the most in a two-year span

in FBS play since Boston College had 51 in the 2007 and 2008 campaigns. SDSU led the country in interceptions (26) in 2016.

In 2015, the Aztecs finished among the top 10 in the four main defensive categories, including a tie for second with 23 interceptions, fifth in total defense (287.3), seventh in scoring defense (16.4) and rushing defense (108.7) and 10th in passing defense (178.6).

SDSU produced one of the best defensive efforts in school history in 2014, finishing in the top 20 nationally in nearly every defensive category, including scoring defense (13th) and total defense (16th).

Gonzales coached Nat Berhe and Eric Pinkins, both of whom were selected in the 2014 NFL Draft. Berhe was a fifth-round selection of the New York Giants, while Pinkins went in the sixth round to the defending Super Bowl champion Seattle Seahawks.

#### **WHAT THEY ARE SAYING ABOUT ... DANNY GONZALES**



"I would like to thank Danny for all that he has done for this program in just these last two seasons. We had a vision in mind when we arrived in Tempe and he was pivotal in helping turn that vision toward fruition. He is obviously one of the great young defensive minds in the country and when you have that kind of talent on your staff, you have to accept other places will take notice. We want all of our assistant coaches to succeed, because that means that our program is succeeding. I will always put our coaches in a situation where they have the best opportunity achieve that level success for themselves and for their families. I know that Danny will represent us well in Albuquerque and embody everything that he excelled at here while he was a Sun Devil."

--- Herm Edwards, head coach, Arizona State



"I'm very happy for coach Gonzales to be named the next head coach at UNM. This is great for our university to have someone who is from Albuquerque and cares about our school. I know he will get our program back where it should be. He is a great coach who cares about the kids he coaches. He is a good man and good friend. UNM is lucky to have a coach of his caliber leading our football program. Go Lobos!!"

--- Brian Urlacher, College Football and Pro Football Hall of Fame Member Former Lobo, 1996-99



"Danny Gonzales is a bright mind and an amazing person. He is the perfect fit for The University of New Mexico. We knew as a player and as a graduate assistant when we were together at UNM that he would end up in that position. It was clear from the beginning what he was preparing to do and what his life's work was. The fact that it has come to fruition is magical for both Coach Gonzales and for The University of New Mexico.

---Bronco Mendenhall, head coach, Virginia

#### DANNY GONZALES PROFILE

**Full Name:** Daniel Ray Gonzales **Born:** January 13, 1976 **Birthplace:** Albuquerque, N.M.

Alma Mater: New Mexico, 1999, B.A., Business Administration/General Management. New Mexico, 2002, M.A., Physical Education and Recreation

Playing Experience: New Mexico, 1995-98

Family: Wife, Sandra, children Cole, Jake, Chloe and Abby.

Under Gonzales' guidance, Berhe became the first Aztec safety in the Mountain West era (since 1999) to garner all-conference accolades three years in a row. Berhe, who landed on the 2013 preseason watch lists for the Jim Thorpe Award and Lott IMPACT Trophy, capped a brilliant collegiate career with first-team All-MW honors after leading the team with a career-high 99 tackles, including 60 solo stops.

As a team in 2012, the Aztec defense topped the MWC in rushing defense with 133.5 yards per game. SDSU also showed dramatic improvement in that statistic at the national level, climbing from the 78th spot in 2011 to the 28th position in 2012.

Gonzales was part of a staff that saw the Aztec defense finish 2011 with the No. 1 conference ranking in sacks (2.23/g), tackles for loss (6.54/g), interceptions (15) and turnovers gained (28).

Gonzales has a pair of degrees from The University of New Mexico, earning his bachelor's degree in business administration and general management in 1998 and a master's degree in physical education and recreation in 2002. Danny and his wife Sandra have four children: Cole, Jake, Chloe and Abby.



#### Danny Gonzales Year-by-Year Collegiate Coaching Record

School (Pos.)		Overall		Conference			Bowl	
	Year	W	L	.PCT	W	L	.PCT	
New Mexico (G.A.)	1999	4	7	.364	3	4	.429	
New Mexico (G.A.)		5	7	.417	3	4	.429	
New Mexico (G.A.)	2001	6	5	.545	4	3	.571	
New Mexico (G.A.)		7	7	.500	5	2	.714	Las Vegas Bowl (L)
New Mexico (Video Coord.)	2003	8	5	.615	5	2	.714	Las Vegas Bowl (L)
New Mexico (Video Coord.)	2004	7	5	.583	5	2	.714	Emerald Bowl (L)
New Mexico (Video Coord.)	2005	6	5	.545	4	4	.500	
New Mexico (Saf./Special Teams)	2006	6	7	.462	4	4	.500	New Mexico Bowl (L)
New Mexico (Saf./Special Teams)	2007	9	4	.692	5	3	.625	New Mexico Bowl (W)
New Mexico (Saf./Special Teams)	2008	4	8	.333	2	6	.333	
San Diego State (Safeties)	2011	8	5	.615	4	3	.571	New Orleans (L)
San Diego State (Safeties)	2012	9	4	.692	7	1	.825*	Poinsettia (L)
San Diego State (Safeties)	2013	8	5	.615	6	2	.750	Famous Idaho Potato (W)
San Diego State (Safeties)	2014	7	6	.538	5	3	.625^	Poinsettia (L)
San Diego State (Safeties)	2015	11	3	.786	8	0	1.000*^	Hawai'i (W)
San Diego State (Safeties)	2016	11	3	.786	6	2	.750*^	Las Vegas (W)
San Diego State (Def. Coord./Saf.)	2017	10	3	.769	6	2	.750	Armed Forces (L)
Arizona State (Defensive Coordinator)	2018	7	6	.538	5	4	.556	Las Vegas (L)
Arizona State (Defensive Coordinator)	2019	7	5	.583	3	6	.333	Sun
Totals (19 seasons)		140	100	.583	90	57	.612	



## DEREK WAREHINE OFF. COORD./TIGHT ENDS ATH YEAR AT NEW MEXICO Tulsa, 2006 Choctaw, Okla.



Derek Warehime returned to The University of New Mexico in 2020, and is the offensive coordinator and tight ends coach for the program. He previously was on staff from 2012-14 serving as the tight ends coach, adding the duties of run-game coordinator in 2014. He came to Duke City after a three-season stint with the University of Texas, where he helped the Longhorns win three straight bowl games.

With the Longhorns, Warehime was with the program under Tom Herman for three season, coaching the offensive line in 2017, tight ends in

2018, and then adding special teams coordinator in 2019. The 2019 season saw Texas' special teams make great strides. The punt coverage team ranked 12th, allowing just 3.3 yards per return, and the 30 total return yards ranked 11th in the FBS. Kicker Cameron kicker converted 77.8 percent of his field goals, the best percentage for a Texas placekicker in seven seasons. Dicker earned honorable mention All-Big XII honors.

Also in 2019, Warehime's tight ends group was young, but they were a strength. Cade Brewer ranked third on the Longhorns in yards per catch.

He made the switch to mentor the tight ends in 201s, and his group excelled behind fifth-year senior Andrew Beck, who garnered first team All-Big 12 honors. Beck, who was known as one of the best run-blocking tight ends in the nation, had a career year catching the ball, as well, with 28 receptions for 281 yards and two scores. Behind Beck, sophomore Cade Brewer and true freshman Reese Leitao contributed both offensively and on special teams in 2018.

Warehime's offensive line group dealt with injuries for much of 2017, including one to All-American left tackle Connor Williams, who missed most of eight games. No Longhorn started all 13 games, with Warehime having to use eight different starting combinations throughout the season. Junior left guard Patrick Vahe led the way with 12 starts, while true freshman Derek Kerstetter started the final 10 games of the season at right tackle and sophomore Zach Shackelford started eight at center.

In his second season with the Cougars, Warehime helped UH to a 9-3 record prior to joining Herman on the 40 Acres. UH had two top-five wins, was the only program to defeat two top-five teams and joined Alabama as one of two programs nationally to beat two top-10 teams by double digits.

The Cougars' offense finished the regular season ranked 36th nationally

and ranked as one of the least penalized teams in the country. The Houston offensive line allowed just 30 sacks on nearly 500 pass attempts in 2016. UH ranked 15th in third down conversions, ninth in first downs and 21st in scoring offense during the regular season.

Under Warehime in 2015, the Houston offensive line used 11 different starting lineups in 14 games due to injury. Despite the injuries, the line led a team that finished the regular season ranked 13th nationally in rushing offense with 235.8 yards per game. Under his leadership, two linemen earned season honors from The American. Both Alex Cooper, who started at three different positions along the line, and Will Noble, a true freshman who had his redshirt removed six games into the season, were recognized by the AAC. The two honorees under Warehime were part of a group that lost three starters to season-ending injuries and endured a total of 34 games lost due to injuries.

Warehime joined the Houston staff after three seasons with New Mexico as the Lobos' tight ends coach, adding the title of run game coordinator in his final season. In all three seasons with Warehime on staff, the New Mexico offense finished fifth or better in rushing nationally. With him serving as run game coor-

#### DEREK WAREHIME PROFILE

**Born:** January 6, 1983 **Hometown:** Choctaw, Okla.

Alma Mater: Tulsa, 2006 (B.S., History and Education)

Playing Experience: Tulsa, 2001-2004

Family: Married to Kelly. Children are Kaysen, Kylee and Miller Hayes

#### **Coaching Experience:**

2020 New Mexico (Offensive Coordinator)

2019 Texas (Special Teams Coordinator/Tight Ends)

2018 Texas (Tight Ends)2017 Texas (Offensive Line)

2015-16 Houston (Offensive Line)

2014 New Mexico (Run Game Coordinator/Tight Ends)

2012-13 New Mexico (Tight Ends)

2010-11 Sam Houston State (Offensive Line)

Arkansas-Monticello (Offensive Coordinator)
 Arkansas-Monticello (Offensive Line/Tight Ends)

2006-07 Rice (Graduate Assistant)2005 Tulsa (Student Assistant)

#### Postseason Coached (corresponding to the season, not the actual year of the bowl game):

x2015 Chick-Fil-A Peach Bowl

2011 FCS Playoffs2006 New Orleans Bowl2005 Liberty Bowl

dinator in 2014, the Lobos finished the year ranked fourth nationally in rushing with an average of 310.4 yards per game on the ground. Along with its power on the ground, New Mexico ranked fourth nationally allowing just 11 sacks during the season.

In 2013, Warehime was integral to the offensive line blocking schemes, as the unit paved the way for UNM to average 308 yards per game to rank fourth in the country. It was the second year in a row that New Mexico finished the season in the top five nationally in rushing. His tight ends also became a bigger part of the passing game in 2013, more than doubling their receiving yards from the season prior.

During his first season in Albuquerque, Warehime helped New Mexico become one of the most improved rushing attacks in the country. After finishing 103rd in the nation in rushing in 2011, the Lobos finished fifth in 2012 averaging over 300 yards per game. Under his mentorship, tight end Lucas Reed earned an invitation to the East-West Shrine Game following the 2012 season.

Prior to his time at UNM, Warehime spent two seasons as the offensive line coach at Sam Houston State. In 2011, the Bearkats featured the No. 6 rushing offense in the Football Championship Subdivision, averaging 255.9 yards per game en route to the FCS National Championship Game. SHSU averaged nearly 40 points per game. C Travis Watson and OT Chris Crockett earned 2011 Sports

Network/Fathead.com All-America honors under Warehime's tutelage. In his first season, the Kats led the Southland Conference in rushing and had three players earn All-League honors.

Warehime worked for two seasons as the offensive line and tight ends coach, as well as the strength and conditioning coordinator, at the University of Arkansas at Monticello. He was the offensive coordinator in 2009. UAM led the Gulf South Conference in total offense (499.3 ypg) and rushing offense (244.4 ypg).

A 2006 graduate of Tulsa, Warehime started 34 games at center from 2001-04. He played on the Golden Hurricane's 2003 Humanitarian Bowl team and was named first team All-Western Athletic Conference in 2004. He spent one season playing professionally with the Tulsa Talons of the Arena Football League.

The Choctaw, Okla. native began his coaching career as a student assistant for the offensive line at Tulsa in 2005. The Golden Hurricane won the 2005 Conference USA Championship and defeated Fresno State in the Liberty Bowl.

Warehime spent the 2006 and 2007 seasons as a graduate assistant for the offensive line at Rice. He was also the assistant video coordinator during that time. The Owls made their first postseason appearance in 45 years and were runners-up in CUSA's West Division, setting 40 new school records on offense.



## ROCKY LOIG DEF. COORD./LBs IVITH YEAR AT NEW MEXICO New Mexico, 1971 Provo, Utah



Rocky Long rejoined The University of New Mexico in January of 2020, as he will serve as the defensive coordinator. He has a long and storied history with The University of New Mexico, dating back to 1969 as a player with the Lobos, through his 11-year stint as head coach of the Lobos.

The hiring is a role reversal of sorts as Gonzales spent the 2017 season as defensive coordinator at San Diego State under Long. Gonzales and Long's association dates to 1998, Gonzales' senior season at UNM and Long's first as head coach.

Long played quarterback at UNM from 1969-71, earning WAC Player of the Year honors in 1971. He then played professionally in both Canada and with the Detroit Wheels of the short-lived World Football League.

The coaching stint will be his fourth at his alma mater. Long was a graduate assistant from 1972-73 and the offensive back field coach and then defensive backs coach from 1978-80 with New Mexico before becoming defendence.

sive coordinator at Wyoming, Oregon State and UCLA. He was named UNM's head coach January 12, 1998 and coached the Lobos from 1998-2008, winning a school record 65 games.

Long has UNM bowl eligible for a school record seven straight seasons, and UNM played in back-to-back-to-back bowl games from 2002-04, a first in school history. Long led UNM to a 23-0 win over Nevada in the 2007 New Mexico Bowl, ending a 46-year bowl victory drought for the school.

Throughout is time as UNM's head coach, Gonzales was a player (1998) or on staff with Long. Gonzales was a graduate assistant from (1999-02), video coordinator (2003-05) and safeties and special teams coordinator (2006-08).

Long left UNM after the 2008 season and became San Diego State's defensive coordinator for the 2009 and 2010 seasons before replacing Brady Hoke as head coach for the 2011 season. Long remained as defensive coordinator from 2011-16, bringing Gonzales on staff to coach safeties. In 2017, he stepped aside from serving as his own coordinator and Gonzales stepped in.

Long won 81 games over his nine seasons with San Diego State, never suffering a losing season and winning double digits in four of the last five years. He also led San Diego State to three Mountain West titles and nine bowl games. His final head coaching win was a 48-11 win over Central Michigan in the 2019 New Mexico Bowl, in the same stadium he used to coach and play on.

Long is a three-time Mountain West Coach of the Year and he is the winningest coach in the history of the league, with 143 of his 146 win coming since the league's inception in 1999. Long and his wife Debby have two daughters, Roxanne (a former college women's basketball head coach and current professor at North Texas) and Hannah (head women's volleyball coach at Queens University in Charlotte, N.C.)

#### ROCKY LONG PROFILE

Born: January 27, 2020 Hometown: Provo, Utah

Alma Mater: New Mexico, 1971 (B.A., Education)

Playing Exp.: New Mexico, 1969-71 (WAC Offensive Player of the Year)

Family: Married to Debby. Daughters are Roxanne, Hannah

#### **Coaching Experience:**

1978

2020 New Mexico (Defensive Coordinator) San Diego State (Head Coach) 2011-19 2009-10 San Diego State (Defensive Coordinator) 1999-08 New Mexico (Head Coach) **UCLA** (Defensive Coordinator) 1996-97 Oregon State (Defensive Coordinator) 1991-95 1988-90 TCU (Defensive Backs) 1986-87 B.C. Lions (Linebackers)

1981-85 Wyoming (Defensive Coordinator/Defensive Backs) 1979-80 New Mexico (Defensive Backs) New Mexico (Offensive Backfield)

1974-75 Eldorado HS (Assistant)

New Mexico (Graduate Assistant) 1972-73

Postseason Coached (corresponding to the season, not the actual year of the bowl game):

2019 New Mexico Bowl 2018 DXL Frisco Bowl 2017 Lockheed Martin Armed Forces Bowl 2016 Las Vegas Bowl 2015 Hawai'i Bowl

2014 Poinsettia Bowl 2013 Famous Idaho Potato 2012 Poinsettia Bowl 2011 New Orleans Bowl

2010 Poinsettia Bowl 2007 New Mexico Bowl 2006 New Mexico Bowl 2004 **Emerald Bowl** 2003 Las Vegas Bowl

2002 Las Vegas Bowl 1997 Cotton Bowl



### JAMIE CHRISTIAN SPECIAL TEAMS COORD. 1ST YEAR AT NEW MEXICO Central Washington, 1999 Milpitas, Calif.

Jamie Christian joined The University of New Mexico as special teams coordinator in January of 2020. He came to the university after a three season stint at fellow Mountain West foe Fresno State.

In 2019 with Fresno State, he oversaw another solid position group as Fresno State finished tied for second in the Mountain West in rushing touchdowns, and under his tutelage, Ronnie Rivers tied for the Mountain West lead in rushing touchdowns with 13. Rivers also finished fifth in the league in rushing yards per game. On special teams, Fresno State led the Mountain West in punt return average, and the Bulldogs blocked a pair of kicks as well.


In 2018 the Bulldogs gained more than 2,000 yards on the ground, marking the first back-to-back seasons of 2,000 yards rushing since the 2008-09 seasons. The 'Dogs registered 2,161 yards rushing aided by four different ball carriers producing 250 or more yards apiece. Despite missing three games and starting just seven due to a spring football injury, sophomore Ronnie Rivers led the team with 743 yards and 10 touchdowns, which included a breakout performance in the Las Vegas Bowl that earned him MVP honors. Rivers accounted for the fourth-most all-purpose yards in school history with 286 in the contest, 212 of those being rushing yards.

With his top three running backs entering his first season being two true freshmen and one true sophomore, Christian helped the Bulldogs eclipse the 2,000-yard rushing mark for the first time since 2014. True freshmen Jordan Mims and Ronnie Rivers accounted for 1,082 yards and 11 touchdowns in 10 starts to help pile up a team total of 2,170 yards.

Previous to Fresno State, Christian spent two seasons as the running backs coach at UNLV. In his time there the Rebels rushing offense dramatically improved from ranking 102nd (129.2 yards/ game) in the FBS before he arrived, to 36th (193.7 yards/game) in his first year, and 15th (241.5 yards/game) in 2016.

Christian arrived in Las Vegas after serving as the special teams coordinator and inside receivers and tight ends coach at Houston.

In Christian's final season at UH before



the Tom Herman regime took over, the Cougars had a passing offense that produced 230.2 yards per game and was led by Fresno native (Washington Union HS) Deontay Greenberry, who was named a second-team All-American Athletic Conference wide receiver in 2014.

Greenberry led the team with 841 yards receiving, with the next closest teammate trailing him by 302 yards. He left the program with the ninth-most receiving yards in school history (2,612) and eighth on the all-time list for career receptions (201).

In 2013, Christian's special teams at UH earned three honors from the American Athletic Conference as freshman Demarcus Ayers was named the league's Co-Special Teams Player of the Year and was named to the American's first-team while Richie Leone was named second-team.

Christian's other unit, inside receivers, received postseason accolades in 2013 as well. Greenberry was named to the American's first-team as he led the league with an average of 100.2 receiving yards per game and was second with 11 receiving touchdowns. Greenberry was second in the American with five 100-yard games.

Noted as a strong recruiter with ties to California, Houston and Louisiana, he was named to Rivals' top recruiters list in 2013.

Before joining the Cougars in 2012, Christian spent five seasons coaching the special teams, running backs, tight ends and inside receivers at Arizona State of the Pac-12 Conference, including mentoring 2007 Lou Groza Award winner Thomas Weber. Christian also tutored ASU's Gerell Robinson, one of college football's top pass-catchers in 2011, making 77 receptions for 1,397 yards and seven scores.

Prior to his time at Arizona State, Christian spent five seasons with Dennis Erickson (his uncle) at the University of Idaho (2006), the San Francisco 49ers (2003, 2004) and at Oregon State (2000, 2001). Christian has also coached at Northern Arizona (2002) and at Sacramento State (2005).

Christian was a fullback at Fresno State (1991-93) before transferring to Central Washington to finish out his collegiate career as a running back. In Christian's sophomore season in 1992, Jeff Tedford arrived to Fresno State as a first-year assistant coach. Christian switched to running back as a senior at Central Washington and was its leader in rushing yards and touchdowns and helped lead the Wildcats to the 1995 NAIA National Championship.

#### JAMIE CHRISTIAN PROFILE

**Born:** February 10, 1972 **Hometown:** Milpitas, Calif.

Alma Mater: Central Washington, 1999 (B.S., Law and Justice)

Playing Experience: Fresno State, 1991-93; Central Washington, 1995 (NAIA

**National Champions)** 

Family: Married to Deja. Daughter is Cree, granddaughter is Akari

#### **Coaching Experience:**

2020 New Mexico (Special Teams Coordinator)

**2017-19** Fresno State (Special Teams Coordinator/Running Backs)

2015-16 UNLV (Running Backs)

2012-14 Houston (Special Teams Coordinator/Tight Ends/Slot Receivers)
 2007-11 Arizona State (Special Teams Coordinator/Tight Ends/Running

Backs) 2006

Idaho (Running Backs)

2005 Sacramento State (Running Backs)

2003-04 San Francisco 49ers (Defensive Quality Control)

2002 Northern Arizona (Cornerbacks)

2000-01 Oregon State (Defensive Graduate Assistant)

#### Postseason Coached (corresponding to the season, not the actual year of the bowl game):

2018 Mitsubishi Motors Las Vegas Bowl

2017 Hawai'i Bowl

2014 Lockheed Martin Armed Forces Bowl

2013 BBVA Compass Bowl
2011 Las Vegas Bowl
2007 Holiday Bowl
2000 Fiesta Bowl





Brandon Blackmon joined The University of New Mexico staff in 2020 as wide receivers coach. He came to the Duke City after a season in Macomb, Illinois as the defensive backs coach for the Western Illinois Leathernecks.

Blackmon joined the Western Illinois staff as the defensive backs coach in the spring of 2019 after two seasons as a graduate assistant at Arizona State. He coached defensive back Marquis Smith, who finished the season 20th in the FCS and third in the Missouri Valley Football Conference with 12 passes broken up, adding an interception.

Prior to Western Illinois, he served as a tight ends coach during his first year in Tempe before sliding over to the other side as a defensive graduate assistant during his final year with the Sun Devils.

Blackmon's specialty is defense, having played defensive back in college for Purdue and Tennessee State. He landed his first college coaching job at Augustana College during the 2010 season, and had a two-year stint as a high school assistant coach, before stepping up to the professional level as the defensive coordinator for the Texas Revolution of Champions Indoor Football from 2013-14.

Before arriving at Arizona State, Blackmon spent three seasons as the defensive backs coach and recruiting coordinator at Orange Coast College. He earned his bachelor's degree in Africana studies from Tennessee State University.

He and his wife Charis have a daughter, Aubrey.

#### Brandon Blackmon Profile

Born: July 25, 1985

Hometown: Fullerton, Calif.

Alma Mater: Tennessee State, 2008 (B.S., Africana Studies)

Playing Experience: Mt. San Antonio, 2004-2005, Purdue, 2006; Tennessee State, 2007-2008

Family: Married to Charis. Daughter is Aubrey

**Coaching Experience:** 

2020 New Mexico (Cornerbacks)2019 Western Illinois (Defensive Backs)

2018 Arizona State (Graduate Assistant/Defense)2017 Arizona State (Graduate Assistant/Tight Ends)

2014-16 Orange Coast College (Recruiting Coordinator/Defensive Backs)

2013-14 Texas Revolution (Defensive Coordinator)

2010 Augustana (Defensive Backs)

Postseason Coached (corresponding to the season, not the actual year of game):

2018 Mitsubishi Motors Las Vegas Bowl

2017 Hyundai Sun Bowl





# JEROME HAYWOOD DEFENSIVE LINE IST YEAR AT NEW MEXICO San Diego State, 2002 Los Angeles, Calif.

Jerome Haywood joined The University of New Mexico in February of 2020. He came to UNM from San Diego State, where he spent two years on the staff under Rocky Long as a defensive quality control coach and assistant on-campus Recruiting coordinator.

With the Aztecs, he helped break down game film and handled a variety of tasks with the Aztecs defense. Prior to his time on staff with San Diego State, Haywood spent as the athletic director for the San Diego Center for Children.

That followed a successful eight-year career in the Canadian Football League with the Ottawa Renegades (2002-05), the Montreal Alouettes (2006, 2009), the Winnipeg Blue Bombers (2007-08) and the Edmonton Eskimos (2009).

With Ottawa, he started 64 of 72 games, and was twice named the CFL's



defensive lineman of the week. He played on a pair of Eastern Conference title winning teams in 2006 and 2007.

Haywood starred as a defensive tackle at San Diego State, where he was a three-time second team All-Mountain West selection. In 1998, he was named the WAC Pacific Division Freshman of the Year.

Haywood graduated from SDSU in 2002 with a bachelor's degree in criminal justice. He and his wife Talia have four children.

#### JEROME HAYWOOD PROFILE

**Born:** June 7, 1978

Hometown: Los Angeles, Calif.

Alma Mater: San Diego State, 2002 (B.S., Criminal Justice)

Playing Experience: San Diego State, 1998-01; Ottawa Renegades 2002-05, Montreal Alouettes 2006, Winnipeg Blue Bombers 2007-08, Edmonton Eskimos 2009

Family: Married to Talia and they have four children.

**Coaching Experience:** 

2020 New Mexico (Defensive Line)

2018-19 San Diego State (Recruiting Coord/Defensive Quality Control)

Postseason Coached (corresponding to the season, not the actual year of game):

2019 New Mexico Bowl2018 DXL Frisco Bowl









**David Howes** joined The University of New Mexico staff in January of 2020 after a stellar prep coaching career that saw him teach in the Duke City and surrounding areas for 25 years. He will serve as safeties coach at UNM.

Howes won a pair of state titles as the head coach of the Rio Rancho Rams, going undefeated in both 2014 and 2016, 13-0 each season. In 2014, his Rams entered the 6A playoffs as the top seed, and they rolled, taking out Las Cruces 41-23 in the quarterfinals and then Eldorado 64-43 in

the semifinals. Rio Rancho then defeated Mayfield 33-31 for the school's first state football title.

Two years later, Rio Rancho did it again under Howes, going 13-0. His squad once again hit the 6A bracket as the top seed, and this time Howes' Rams were absolutely dominant. They won 48-0 over Oñate in the quarterfinals and 35-7 over Monzano in the semifinals. In the championship game, Rio Rancho cruised to a 39-17 over Las Cruces for a second undefeated season in three

In 2019, Howes nearly won a third championship, advancing all the way to the championship game out of the No. 4 seed line, taking down No. 1 Volcano Vista in the semifinals before losing by eight in the finals.

Howes in his 11 years with Rio Rancho led the team to a 90-41 record as a head coach. Prior to being elevated to the head coaching position, he served as an assistant coach from 2003-08 at Rio Rancho. That following assistant coach-

#### DAVID HOWES PROFILE

Born: September 13, 1972

Hometown: Albuquerque, N.M.

Alma Mater: New Mexico, 1997 (B.S., Education); New Mexico, 1999 (M.A.,

Education)

Playing Experience: New Mexico State, 1993

Family: Married to Tami. Children are Cailon, Hailey and Joshua

#### **Coaching Experience:**

2020 New Mexico (Linebackers) 2009-19 Rio Rancho High School (Head Coach) 2003-08 Rio Rancho High School (Assistant)

2000-02 Cibola High School (Assistant) 1994-99 West Mesa High School (Assistant)

#### Postseason Coached (corresponding to the season, not the actual year of the bowl game):

2019 New Mexico 6A State Runner Up 2018 New Mexico 6A First Round 2017 New Mexico 6A Quarterfinals

2016 New Mexico 6A State Champions (Undefeated)


2015 New Mexico 6A Quarterfinals

2014 New Mexico 6A State Champions (Undefeated)

2013 New Mexico 5A Quarterfinals 2012 New Mexico 5A Quarterfinals 2011 New Mexico 5A Semifinals New Mexico 5A First Round 2010 2009 New Mexico 5A First Round

ing stints at Cibola High School (2000-02) and West Mesa High School (1994-99).

Howes graduated from New Mexico in 1997 with a degree in education, and also from UNM with a masters in education. He walked on to the NMSU Aggie football team in the Spring of 1993, and stayed with the program through the summer. Howes and his wife Tami have three children, Cailon, Hailey and



## JASON LETZMEER OFFENSIVE LINE 8TH YEAR AT NEW MEXICO New Mexico, 2005 Frisco, Texas



Jason Lenzmeier rejoined The University of
New Mexico in January
of 2020, and he is in his
seventh year of his third
tour of duty as offensive
line coach of the Lobos.
In his previous stints
with UNM, his unit
became one of the most
dominant run-game
units in the Mountain
West.

In his second stint with UNM, his Lobos ranked ninth, fifth, fourth and fifth nationally in rushing over his four seasons (2015, 2014, 2013 and 2012, respectively).

In 2015, Lenzmeier's big men up front plowed the way towards

a school record-tying 42 rushing touchdowns with 10 different players rushing for touchdowns. Including among those 10 was Reno Henderson, who scored the first rushing touchdown by an offensive lineman in at least the last 44 years. UNM had three different players hit the 800-yard mark for the season and Eden Mahina was named All-Conference.

The Lobos did all that despite having lost two starters prior to the season to season ending injuries and then a third that got hurt in game two. In their place, UNM and Lenzmeier turned to a pair of fifth-year seniors who had zero career starts between them and got a combined 23 starts, allowing UNM's rushing attack to continue.

In 2014, the Lobos averaged 310.4 yards per game on the ground, finishing fourth in the NCAA. UNM is the only team in the FBS to finish in the top five and average 300 or more yards on the ground in each of the last three seasons.

The anchor of that line was four-year starter LaMar Bratton, who was a team captain, the center, and a first team All-Mountain West selection in 2014. Bratton started 49 consecutive games. Lenzmeier's offensive line paved the way for UNM to finish third in the NCAA in yards per carry, averaging 6.4 yards per tote.

New Mexico averaged 308.8 rushing yards per game in 2013 to rank fourth in the country. The total also was the best in the Mountain West and ended Air Force's monopoly on the team rushing crown. The Falcons had been MW rushing champions every season since the Mountain West's inception in 1999.

The Lobos' 40 rushing touchdowns ranked eighth in the NCAA in 2013 and were the second most in UNM history.

UNM has had a 1,000-yard rusher in each of Lenzmeier's five seasons as

#### JASON LENZMEIER PROFILE

**Born:** February 2, 1981 **Hometown:** Frisco, Texas

Alma Mater: New Mexico, 2005 (B.S., University Studies)

Playing Experience: New Mexico, 2000-2003

Family: Married to Kelsey. Children are Brooks, George

#### Coaching Experience:

2020 New Mexico (Offense)
2012-15 New Mexico (Offensive Line)
2009-11 New Mexico State (Offensive Line)
2007-08 New Mexico (Offensive Line)
2006 New Mexico (Graduate Assistant)

#### Postseason Coached (corresponding to the season, not the actual year of the bowl game):

2015 Gildan New Mexico Bowl2007 New Mexico Bowl2006 New Mexico Bowl

offensive line coach (2007-08, 2012-14).

He made an immediate impact during his return to New Mexico in 2012. The Lobos rushed for 301.5 yards per game, which ranked fifth in the nation and was the most by a New Mexico team since 1971 rushed for 384.3 yards per game.

UNM set a school record with 10 300-yard rushing games in 2012, tying the 1971 team with nine straight games of 300 yards. Its 34 rushing touchdowns in '12 rank as the second most in school history.

Under Lenzmeier, the Lobos surrendered just 12 sacks in 2012 after allowing 30 sacks in 2011.

Three Lobos earned honorable mention All-Mountain West honors in 2012: junior left tackle Darryl Johnson, sophomore left guard LaMar Bratton and junior center Dillon Farrell.

Lenzmeier, who began his coaching career at UNM in 2006, spent three seasons at rival New Mexico State (2009-11) prior to returning to the Lobos in 2012.

In 2011, sophomore Davonte Wallace earned second-team All-Western Athletic Conference honors under Lenzmeier's tutelage.

In his first season with New Mexico State, Lenzmeier guided the offensive line as it allowed just 23 sacks on the year, a 21-sack improvement from the 44 sacks given up by the Aggies in 2008. The Aggies' offensive line also helped running back Seth Smith become the first Aggie since 2000 to rush for a 1,000 yards in a season. The Aggies ranked No. 66 in the nation in rushing offense. In 2010, the line allowed just 19 sacks on the season.

A former University of New Mexico all-conference offensive lineman, Lenz-

meier spent three seasons with the Lobos, two as the offensive line coach and one as UNM's graduate assistant on offense. He helped the Lobo offense rush for 208 yards a game in 2008 and 135 yards a game in 2007.

Entering the 2007 season at the age of 26, Lenzmeier was New Mexico's youngest full-time assistant coach in 23 years, since Greg Azar, then 24, coached the Lobo defensive line in 1984.

Lenzmeier did an outstanding job in his rookie season as a pair of seniors, offensive tackle Devin Clark and center Vince Natali were named first-team All-Mountain West Conference selections in 2007. The Lobos improved in every offensive category from the previous season.

Natali was also an Academic All-American. In 2008, Lenzmeier guided center Erik Cook to a second-team All-MWC selection. Cook went on to play in

the NFL with the Washington Redskins.


A 1999 graduate of Frisco (Texas) High School, Lenzmeier was a four-year starter for UNM on the offensive line from 2000-03, earning first team All-Mountain West honors at offensive tackle as a senior. He played in 47 career games, starting 42, including 35 in a row between his sophomore and senior seasons. He remains the only lineman in Mountain West history to win a conference Offensive Player of the Week honor for his performance during UNM's 47-35 win at No. 23 Utah in 2003.

Lenzmeier signed free agent contracts with the San Diego Chargers and St. Louis Rams in 2004 before returning to Albuquerque in 2005. He graduated from UNM in the summer of 2005.

Lenzmeier and his wife Kelsey have two young sons, Brooks and George.



# TROY REFFETT CORNERBACKS GTH YEAR AT NEW MEXICO UTIEP, 1990 Cynthiana, Ky.



Troy Reffett joined
The University of New
Mexico in 2020 as
cornerbacks coach, his
second stint with the
university after previously serving on staff
from 2004-08. Reffett
came to the Duke City
from the University of
North Texas, where he
was the defensive coordinator and safeties
coach.

Reffett joined the Mean Green ahead of the 2016 season as the co-defensive coordinator and safeties coach He was promoted to defensive coordinator prior to the 2017 season.

In 2019, the Mean

Green allowed just 410 yards per game, the second-best mark for the program in the previous five seasons. His defense also recorded 30.0 sacks and 74.0 tackles for loss. Three players were named to the All-Conference USA honorable mention squad, and a fourth was named honorable mention by Pro Football

In 2018, Reffett's defense took a major step forward, holding opponents to 10.8 points per game less than in 2017 (24.2 ppg). The defense played a key role in helping the Mean Green to their second straight nine-win season and third consecutive bowl appearance. UNT intercepted 18 passes, which ranked fifth in all of FBS (18) and forced 22 turnovers (third in Conference USA). The Mean Green also ranked fourth in the league in defensive third-down percentage, holding opponents to just a 35.0 percent success rate.

Cornerbacks Nate Brooks (6) and Kemon Hall (5) were each in the top-10 nationally in total interceptions and Hall ranked third in FBS in passes defended (1.7 per game). Linebacker E.J. Ejiya (121 tackles, 25.0 tackles for loss, 9.0 sacks, a fumble recovery, forced fumble and 11 quarterback hurries), Hall (48 tackles, five interceptions, 14 pass break-ups) and defensive end LaDarius Hamilton (33 tackles, 11 tackles for loss, 7.5 sacks and three quarterback hurries) were all named First Team All-Conference USA. Ejiya ranked third in the country in tackles for loss

Brooks (67 tackles, six interceptions, 10 pass break-ups, a fumble recovery, forced fumbles and 4.0 tackles for loss) was a second team selection, while linebacker Brandon Garner (68 tackles, 18.0 tackles for loss, 6.5 sacks, a fumble recovery and nine quarterback hurries) and safety Khairi Muhammad (67 tackles, four interceptions, five pass break-ups, a forced fumble, fumble recovery and 1.5 tackles for loss) were each named honorable mention selections by the conference.

In 2017, Reffett's first as the defensive coordinator, North Texas won nine games and reached the Conference USA Championship Game and the R&L Carriers New Orleans Bowl. Ejiya (team-high 109 tackles, 12.0 tackles for loss and 7.0 sacks) and safety Kishawn McClain (96 tackles, 4.5 tackles for loss, two interceptions, a forced fumble and fumble recovery) were each named All-Conference USA honorable mention selections. Linebacker Joe Ozougwu was also named to the league's all-freshman team.

In his first season in Denton, Reffett helped to oversee a defense that held opponents to 8.7 points per game fewer than the 2015 team. That turnaround in scoring defense was the 13th-best mark in the country. Reffett also coached second-team All-Conference USA safety Kishawn McClain, who led the Mean Green in tackles (91) and intercepted a career-high three passes.

He joined the Mean Green coaching staff after spending one season with Memphis as the cornerbacks coach.

At Memphis in 2015 the Tigers had 12 interceptions en route to a 9-4 season and a berth in the Birmingham Bowl. Prior to joining the Tigers, Reffett spend six years with ULM.

In his final season at ULM, Reffett's defense ranked among the top-20 nationally in passing yards allowed (189.9 ypg/14th), third-down conversion defense (0.326/11th) quarterback sacks (3.00 pg/13th) and tackles for lost yardage (7.5 pg/10th).

All told, Louisiana-Monroe ranked in the top four in the Sun Belt Conference in 10 defensive team statistical categories. The Warhawks led the Sun Belt in total defense, allowing 373.3 yards per game. ULM also led the SBC in third down percentage defense, quarterback sacks and tackles for loss. The team's 26.3 points allowed per game ranked second in the SBC. ULM had two players named to the All-Sun Belt Conference First Team Defense at the conclusion of the 2014 season.

In addition to serving as ULM's defensive coordinator, Reffett coached the Warhawks' corners since the team's appearance in the 2012 AdvoCare V100 Independence Bowl.

In 73 games in charge of the defense, Reffett's defense forced 123 turnovers and had at least one in 67 of 73 games. The Warhawks' attacking defense also recorded 135 quarterback sacks and 364 tackles for loss during Reffett's tenure. The 2014 squad had 36 quarterback sacks and 90 tackles for lost yardage.

Louisiana-Monroe's defense led the Sun Belt and ranked 25th nationally in red zone defense (.767) in 2013. The unit also ranked second in the Sun Belt and 10th in NCAA in fourth down conversion percentage defense (.333). Against Texas State, senior safety Isaiah Newson became just the fourth player in FBS history to return two interceptions for touchdowns of 70 yards or more during the 2013 season. ULM had a player at each level of the defense earn All-Sun Belt Conference honors.

Under Reffett's direction, the 2012 Warhawk defense led the Sun Belt in interceptions (16) and ranked 20th in the NCAA. Meanwhile, ULM finished third in the conference and 39th nationally in rushing defense (142.2 ypg). The squad also finished third in the Sun Belt and 33rd nationally in turnover margin (.540). The Warhawk defense held four opponents, including No. 8 Arkansas, below 100 rushing yards during the season. Three Warhawks earned All-Sun Belt honors after the team's record setting season in 2012.

In 2011, the Warhawk defense finished ranked number one in the Sun Belt in both rushing defense (100.0 ypg) and total defense (326.2 ypg). The 100.0 rushing yards per game was a new Sun Belt record and it marked the third season in a row that ULM led the conference in rush defense. The club finished tied for third in the conference in sacks with 28. In the final NCAA rankings the Warhawk defense finished eighth in rushing defense and 21st in total defense (326.2 ypg). The squad also finished 47th in total sacks (2.08 per game). A total of four defensive players earned All-Sun Belt honors.

In Reffett's first season in charge of the Warhawk defense, the unit was the best in the Sun Belt Conference against the run (110.1 ypg) and the second best in total defense (347.0). The Warhawks were the third-best scoring defense in the league allowing 27.3 points per game —an improvement of nearly four points per game from 2008. The Warhawks finished 20th in the NCAA against the run just one season after ranking 112th — the Reffett-led defense allowed 102.6 fewer yards per game on the ground in 2009 compared to 2008.

ULM posted the NCAA's second best defensive turnaround from 2008 to 2009 as it improved by 97.7 yards of total defense between the two seasons – only Kansas State (139.2 yards) had a better turnaround. Reffett was one of just 34 coaches in the country to be on the final nomination list for the Frank Broyles Award which is presented to the top assistant coach in the NCAA as five of his defensive players earned All-Sun Belt honors. Linebacker Cardia Jackson was named Sun Belt Defensive Player of the Year after breaking the league's career tackles record.

Reffett's second season saw a trio of all-conference selections and another solid defensive campaign. The Warhawks led the Sun Belt for the second straight year against the run (159.1) and ranked second overall (378.3), taking out a pair of games against BCS Bowl participants (Auburn & Arkansas) the Warhawks allowed just 353.6 yards per game.

Reffett spent five seasons at New Mexico beginning in 2004 where he coached the Lobos cornerbacks -- he was promoted to defensive coordinator prior to the 2008 season. He mentored DeAndre Wright and Glover Quin and the pair earned first team All-MWC honors in the final two seasons under Reffett's guidance. Quin was a fourth round selection by the Houston Texans in the 2009 NFL Draft and Wright was a sixth round selection by the New York Giants in the same draft. In addition to Jackson and Morgan, Reffett has worked with David Terrell, who was taken in the seventh round of the 1998 NFL Draft by Washington, as well as Michael Hicks and Crance Clemons, free agent signees by Dallas and Detroit, respectively.

#### TROY REFFETT PROFILE

**Birthdate**: September 7, 1967 **Hometown:** Cynthiana, Ky.

Alma Mater: UTEP, 1990 (B.S., Education); UTEP, 1992 (M.A., Education)

Playing Experience: UTEP, 1985-1989

**Family:** Married to Molly. Children are Camille, Ty

#### **Coaching Experience:**

2020	New Mexico (Safeties)
2017-19	North Texas (Defensive Coordinator/Safeties)
2016	North Texas (Co-Defensive Coordinator/Safeties)
2015	Memphis (Cornerbacks)
2013-14	ULM (Defensive Coordinator/Cornerbacks)
2009-12	ULM (Defensive Coordinator/Linebackers
2008	New Mexico (Defensive Coordinator/Cornerbacks)
2004-07	New Mexico (Cornerbacks)

2007 07	INCW INICATED (COTTICT DUCKS)
2002-03	UTEP (Defensive Coordinator/Safeties)
1997-01	UTEP (Recruiting Coordinator/Secondary
1993-96	UTEP (Outside Linebackers)

1992 UTEP (Graduate Assistant/Linebackers)
 1991 UTEP (Graduate Assistant/Receivers)
 1990 UTEP (Graduate Assistant/Running Backs)

#### Postseason Coached (corresponding to the season, not the actual year of the bowl game):

2017	R+L Carriers New Orleans Bo
2016	Zaxby's Heart of Dallas Bowl
2015	Birmingham Bowl
2012	Independence Bowl
2007	New Mexico Bowl
2006	New Mexico Bowl
2004	Emerald Bowl
2000	Humanitarian Bowl

New Mexico Bowl

2018

In his first season as the Lobos' defensive coordinator, New Mexico ranked 26th nationally in rush defense and in the top 50 in both total defense and scoring defense. His 2004 cornerback tandem was possibly one the best in school history. Brandon Payne was a second team All-America selection by the Walter Camp Football Foundation after leading the nation in passes defended (23) and tying for the league lead with six interceptions. Payne also set a school record with 17 pass deflections.

Reffett coached 14 seasons at UTEP, including 2002 and 2003 as the Miners' defensive coordinator under head coach Gary Nord. In Reffett's first year as defensive coordinator (2002), D.J. Walker led the Western Athletic Conference in stops and ranked sixth in the country in solo tackles. UTEP ranked first in the WAC and 21st in the nation in pass defense in 2001 as opponents completed a league-low 49.6 percent of their passes. After graduating from UTEP with a bachelor's degree in education in 1990, Reffett immediately joined the UTEP coaching staff as a graduate assistant.

Reffett came to UTEP in 1985 as a walk-on and two years later, as a junior he helped the Miners to a 10-2 record, including an Independence Bowl berth. His playing career at UTEP was highlighted by academic and athletic superlatives. As a junior and senior he was named a WAC Scholar Athlete and to the WAC All-Academic team, and was recognized as the team's Defensive Back of the Year.

He and his wife, Molly, have a son, Ty Christopher, and a daughter, Camille Kay.



# JORDAN SALKIN OUARTERBACKS IST YEAR AT NEW MEXICO West Liberty, 2011 Flushing, Ohio



Jordan Salkin joined The University of New Mexico in February of 2020. He came to UNM from the University of Texas, where he spent the past three seasons on Tom Herman's staff, and where he was able to work closely with UNM offensive coordinator Derek Warehime.

He served as a graduate assistant and quality control coach, working with the running backs in 2017 and with quarterbacks in 2018 and 2019. Salkin assisted in all aspects of on-the-field coaching, conducted all off-season position meetings coached on game day

in the coaching box. Salkin also was responsible for installing the defenses and oversaw the scout team during practices.

In 2018, he was promoted to serve as full-time quarterbacks coach against Kansas State, helping the Longhorns to a 5-point road win.

With Texas, he picked up three bowl wins, with quarterback Sam Ehlinger earned MVP honors after a 38-10 win over Utah in the 2019 Alamo Bowl. Ehlinger in 2019 finished seventh nationally in passing yards, ninth in point responsible for, 13th in touchdown passes and 24th in completion percentage.

Texas had one of the nation's top offenses in 2019, ranking in the top 20 in total offense, third down offense, passing offense and scoring offense.

Prior to Texas, he served as offensive quality control coach at Rutgers for the 2016 season and at James Madison for the 2014 and 2015 seasons. With Rut-

gers he was the assistant quarterbacks coach, oversaw game plans and practice plans and film breakdown. One of his wins in his lone season at Rutgers was a 37-28 win over New Mexico.

At James Madison, he served as the assistant receivers coach, creating many of the game plans and film cut-ups for the receiving corps. He also created and installed the summer development program for the receivers and the tight ends.

He also worked with special teams at JMU, and that unit led the CAA in punting, kickoff returns, and kickoff return touchdowns.

Salkin graduated from West Virginia with a B.S. in sports management and a minor in communications in 2014, and he is finishing his Master's in sports management from Texas.

#### JORDAN SALKIN PROFILE

Birthdate: April 29, 1992 Hometown: Goshen, N.Y.

Playing Experience: None in college

Alma Mater: B.S., Sports Management, West Virginia, 2014

Family: Single

#### **Coaching Experience:**

2020 New Mexico (Quarterbacks)
2018-19 Texas (Quality Control/Quarterbacks)
2017 Texas (Quality Control/Running Backs)
2016 Rutgers (Offensive Quality Control)
2014-15 James Madison (Offensive Quality Control)

#### Postseason Coached (corresponding to the season, not the actual year of the bowl game):


2019 Valero Alamo Bowl2018 Allstate Sugar Bowl

2017 Academy Sports + Outdoor Texas Bowl

2015 FCS Playoffs (First Round) 2014 FCS Playoffs (First Round)



# JORDAN SOMERVILLE RUNNING BACKS IST YEAR AT NEW MEXICO Arizona State, 2019 Tempe, Ariz.



Jordan Somerville joined The University of New Mexico in January of 2020. He will serve as running backs coach.

Somerville was a graduate assistant in 2019 with the Arizona State Sun Devils, helping the squad to a berth in the Tony the Tigers Sun Bowl. The Tempe native has already gained a reputation in his young career as a tireless worker, and a tremendous recruiter, with seemingly endless contacts.

Prior to his work as a G.A., Somerville was a student assistant for two seasons with Arizona State. He also spend

a season with the American Leadership Academy, working with the offensive line and run game coordinator.

#### JORDAN SOMERVILLE PROFILE

**Born:** January 28, 1996 **Hometown:** Tempe, Ariz.

Alma Mater: Arizona State, 2019 (B.A., Business)

Playing Experience: None

Family: Single

#### Coaching Experience:

2020 New Mexico (Offense)

2019 Arizona State (Graduate Assistant)2017-18 Arizona State (Student Assistant)

2016 American Leadership Academy (Run Game Coordinator/

Offensive Line)

Postseason Coached (corresponding to the season, not the actual year of the bowl game):

2019 Tony the Tiger Sun Bowl

2018 Mitsubishi Motors Las Vegas Bowl

2017 Hyundai Sun Bowl



JIMMY CARSON
DIR. OF ATHLETIC PERFORMANCE
IST VEND MEXICO
Bucknell, 2013
@clumble, S.G.

James Carson joined The University of New Mexico has the Director of Athletic Performance, where he will work with and oversee the strength and conditioning program for the Lobo Football team. He came to UNM after a two-year stint with Arizona State.

With Arizona State, Carson served as the Assistant Head Coach - Sports

Performance, working with the Sun Devil football team. During his time many new performance marks were set by the Iron Devils. Prior to his time with Arizona State, he spent two years at UMass as an assistant sports performance coach, working specifically with football.

Carson served as a graduate assistant at Valdosta State. He oversaw the



strength and conditioning efforts for the women's soccer, women's volleyball and men's golf teams while also working with the football program.

Carson served as an intern with the University of South Carolina strength and conditioning staff May 2014-May 2015. He worked closely with the men's and women's track and field and men's soccer programs while assisting with the department's nutrition needs and education.

Carson earned his undergraduate degrees in psychology and religion from Bucknell in

May 2013. He was a four-year member of the Bison football team and lettered as a defensive lineman in 2011 and 2012. Upon graduation, he served as a strength and conditioning intern at Ohio State, working with all facets of the department.

#### JIMMY CARSON PROFILE

**Born:** February 5, 1990 **Hometown:** Columbia, S.C.

Alma Mater: Bucknell, 2013 (B.A., Psychology and Religion)

Playing Experience: Bucknell, 2009-2012

Family: Single

#### **Coaching Experience:**

2020 New Mexico (Director of Athletic Performance)
 2018-19 Arizona State (Assistant Head Coach - Sport Performance)

2016-17 Massachusetts (Assistant Sports Performance Coach)

2015 Valdosta State (Graduate Assistant)

2014-15 South Carolina (Strength and Conditioning Intern)
2013-14 Ohio State (Strength and Conditioning Intern)

#### Postseason Coached (corresponding to the season, not the actual year of the bowl game):

2019 Tony the Tiger Sun Bowl

2018 Mitsubishi Motors Las Vegas Bowl2014 Duck Commander Independence Bowl

2013 Discover Orange Bowl

#### **Certifications Earned:**

2017 (May) Strength & Conditioning Coach Certified (CSCCa)2014 (May) Certified Strength & Conditioning Specialist (NSCA)







Gavin Bevis is in entering his 25th season at the University of New Mexico, and his first back on staff since 2014. He is serving as the Co-Director of Operations.

As the Co-Director, he works behind the scenes of Lobo football with many of the outside and internal constituents to keep Lobo football moving. Bevis, who spent many of his previous years at UNM as the Director of Football Operations and as an Associate Athletic Director, helps to coordinate many of Lobo Football's First Team Booster events, as well as other community outreach

events. His vast knowledge of both the university and the community has proven invaluable for the program.

His first two years at UNM (1992-93) were spent as the football recruiting coordinator under former head coach Dennis Franchione. Bevis began his career in intercollegiate athletics in 1988 as the outside linebackers coach at Pittsburg (Kan.) State University. He later served at Texas State for two years (1990-91) before coming to New Mexico with Franchione in December of 1991.

Bevis lettered four years at Southwestern (Kan.) College and graduated in 1977. He received his master's degree from Pittsburg State in 1989. Bevis also coached football and wrestling at three Kansas high schools for 11 years



# BOB WALLER HEAD ATHLETIC TRAINER ISTH YEAR AT NEW MEXICO Chico State, 1995 Los Angeles, Calif.



Bob Waller enters his eighth season with the University of New Mexico as the Head Athletic Trainer, overseeing the entire athletic training department at UNM. He is the lead athletic trainer for the football program.

He knows UNM well, as this is his second tour of duty with the program, having served as the associate athletic trainer from 2003-09 under former boss Dave Binder, whom he replaced in 2013.

Waller came to UNM from fellow Mountain West rival Wyoming, where he was the athletic trainer for the Cowboy Football team, and also

oversaw the athletic training unit. Waller served in that capacity from 2009-13. In addition to serving as the associate athletic trainer at New Mexico from

2003 to 2009, Waller spent four summers, from 2002-2005, working in NFL Europe. He was an assistant athletic trainer for the Rhein Fire of NFL Europe in 2002. During the summer of 2003, he was hired as the head trainer for the Barcelona Dragons. In the summer of 2004, Waller was head athletic trainer for the Scottish Claymores, and in his final year in NFL Europe he was the head trainer for the Hamburg Sea Devils.

He has served internships with ESPN's X-Games and with the Arizona Cardinals of the NFL. Waller also has worked with the Justin Sports Medicine Team at rodeo events since 1999.

Waller holds a certification from the National Academy of Sports Medicine as a corrective exercise specialist. He has been certified by the National Athletic Trainers Board of Certification, and has completed his American Heart Association Basic Life Support Certification.

Waller was an accredited clinical instructor at the University of New Mexico, teaching among other things therapeutic modality, therapeutic rehabilitation exercises and athletic training mock/muscle testing.

A former college baseball player at California State University Chico, Waller earned his bachelor's degree in exercise physiology from Chico State in 1995. He then completed a second bachelor's degree in athletic training from New Mexico in 2001, and received his master's degree in sports administration from UNM in 2004.

After graduating from Chico State in 1995 and prior to pursuing his studies at New Mexico, Waller worked at the Kerlan-Jobe Orthopaedic clinic in Los Angeles as a research assistant from 1995-98.

Waller and his wife Addie have three children -- a daughter Harlee, and twins Ashtyn and Trace.



JACOB GRAIIT

CO-DIRECTOR OF OPERATIONS

2ND YEAR AT NEW MEXICO

Arizona State, 2019

Ft. Lauderdale, Fla.

Jacob Grant enters his second season with New Mexico football and his first as the Co-Director of Operations. He spent his first season as the assistant for football operations and recruiting.

Grant handles many of the logistics associated with Lobo football including daily schedules, meetings and gameday setup. He also is instrumental in serving as a liaison with the campus community, and he has a major role in UNM recruiting weekends.

Grant graduated from Arizona State, where he spent two

JACOB GRANT

seasons as a student assistant with football operations at Arizona State.

BEN GRANT FOOTBALL OPS. COORD. IST, YEAR AT NEW MEXICO Arizona State, 2019 Ft. Lauderdale, Fla.

Ben Grant joined The University of New Mexico in the fall of 2019, and it officially in his first season as the Football Operations Coordinator.

He joins his identical twin brother Jacob on the staff at UNM under coach Danny Gonzales. As the operations coordinator, Grant is involved in many different facets of the program, helping to keep the Lobo football program on task. Among the various tasks that he aids in, Grant helps with practice setup, academics, logistics and Lobo travel.





CHRIS SCHIEDER

EQUIPMENT MANAGER

9TH YEAR AT NEW MEXICO

Cincinnati, 1995

Ft. Lauderdale, Fla.

Chris Schieder is in his eighth year with the University of New Mexico as the Equipment Manager for the football team, handling all the needs for UNM's 100+ football players and UNM's staff.

Schieder began his professional career as the equipment manager at Wofford College in 1997, before moving on to East Carolina for six years (1998-03).

He graduated from Cincinnati in 1995 with a bachelor's degree in criminal justice. Following the completion of his undergraduate degree, he went to Johnson City, Tenn., for



two seasons as a graduate assistant at East Tennessee State.



MATE MATOS

ASST. DIR/ATH. PERFORMANCE
IST/YEAR AT NEW MEXICO
Arizona State, 2018
Brooklyn, N.Y.

Nate Matos is in his first year with The University of New Mexico, and he is the Assistant Director for Athletic Performance.

Matos aids in all facets of the strength and conditioning program. He works with implementing a strength program for the injured athletes on the Lobo football team. His other responsibilities include directing and facilitating strength training sessions, teaching safe and proper technique, and assisting in the nutrition program.

He comes to UNM after a year at Western Illinois as a graduate assistant strength and conditioning coach. Prior to WIU, he spent eight months as a sports performance intern, working with current director Jimmy

intern, working with current director Jimmy Carson. He also has served internships with San Jose State and Florida Atlantic.

He earned a bachelor's from Arizona State in 2018 and a master's in kinesiology with a sports psychology and strength & conditioning emphasis from Western Illinois in 2020.





UDEO COORDINATOR
IST YEAR AT NEW MEXICO
Miami (OH), 2013
Glen Ellyn, III.



John Lintner joined The University of New Mexico in February of 2019 and is in his second season with the program. Lintner handles the entire video coordination program for the Lobo football program and coaching staff.

Lintner oversees a staff that culls practice footage from multiple angles and quickly prepares that for UNM's coaching staff. Lintner also oversees the breakdown of all game footage, including the complex coding and breakouts that allow the staff to easily digest the footage. The

complex system can break film down by down, distance, formation, type of play and player number. It allows for Lintner to quickly and efficiently transfer information to the coaching staff after practices and games.

Lintner came to UNM after spending a year with the Next College Student-Athlete as recruiting coordinator. Lintner has spent time in the video offices for Oregon as assistant video coordinator, Pittsburgh as director of video services for football, as well as Michigan State. He graduated with a degree in



JAKE ROTHS THULER
DEFENSIVE CLD.
2ND YEAR AT NEW MEXICO
New Mexico, 2018
West Lake Village, Calif.


Jake Rothschiller enters his third season as an defensive graduate assistant with the Lobos after a four-year career as a safety.

With the defense, Rothschiller works with UNM's safeties, handling practice planning, film breakdown and on-the-field coaching. Rothschiller also helps with statistical analysis and film preparation.

Rothschiller redshirted in 2014 and then lettered in 2015 through 2017, earning a scholarship after starting as a walk-on, eventually serving as a team captain in 2017. Over his three seasons on the field, Rothschil-



ler recorded 131 tackles, 11.0 for loss, 2.0 sacks, two interceptions, three pass breakups, three fumble recoveries and two forced fumbles. He also scored a 91-yard touchdown on an interception return, earning Mountain West Defensive Player of the Week honors.



CRAY CURITS

OFFEISWEGA.

15T YEAR AT NEW MEXICO

Southern Miss, 2018

Spanish Fort, Ala.

Gray Curtis enters his second season as an offensive graduate assistant with the Lobos after a spending the 2018 season with the University of West Georgia.

With the offense, Curtis works with UNM's offensive line, handling practice planning, film breakdown and on-the-field coaching. Curtis also helps with statistical analysis and film preparation.

Curtis earned his bachelors degree from Southern Miss. He is a native of Spanish Fort, Ala., and prepade at Spanish Fort High, one of America's most successful and premier high school football program.

JOEY ROMERO
DETENSIVE C.A.
15T YEAR AT NEW MEXICO
Southern Miss, 2018
Spanish Fort, Ala.

Joey Romero enters his first season as an defensive graduate assistant with the Lobos, but is well known and well connected with the program, having spent the past four seasons as a student assistant on the equipment staff.

With the defense, Romero will work with UNM's defensive backs, handling practice planning, film breakdown and on-the-field coaching. Romero also will help with statistical analysis and film preparation.

Romero, who earned his bachelor's last spring at UNM in business and operational management, has been a mainstay around the program, earning a reputation for hard work and loyalty. He also has served a key role in UNM's annual Pro Day, a role he will continue.

INATT CURK

OFFEISIVE G.A.

15T, YEAR AT NEW MEXICO

Western Illinois, 2020

Prospect, Ky.

Matt Clark enters his first season as an offensive graduate assistant with the Lobos, coming to UNM after playing at Western Illinois, where he played for two seasons after transferring from Eastern Kentucky.

With the offense, Clark will work with UNM's tight ends, handling practice planning, film breakdown and on-the-field coaching. He also will help with statistical analysis and film preparation.

At Western Illinois, Clark caught 12 passes for 117 yards as a senior, earning the Missouri Valley Football Conference President's Council Award and being named to the MVFC Honor Roll.

Clark graduated from Western Illinois in the spring of 2020 with a bachelor's degree in finance. This is his first post graduate coaching position.



JORDAN FISKE
ATHLETIC PERFORMANCE G.A.
IST YEAR AT NEW MEXICO
Massachusetts, 2018
Hinsdale, Mass.

Jordan Fiske joined the Lobos as an athletic performance graduate assistant in February of 2020, coming to UNM after serving as the head strength and conditioning coach with Garden City Community College.

Fiske is well experienced and a terrific fit for working with Lobo Football. He was at Garden City for the 2019 season, and prior to that, he spent a year as an intern in the strength and conditioning unit with the Tennessee Vols.

He spent four years at UMass an a strength and conditioning intern, spending two seasons on the same staff as current UNM head athletic performance coach Jimmy Carson. Fiske originally started at UMass on the football team as a tight end and he also has spent time with the University of Virginia as an intern.

Fiske graduated from UMass with a bachelor's degree in public health in 2018.

# 2020 University of New Mexico Football Roster

	The state of the s	20					
No.	Name	Pos.	Ht.	Wt.	CI-Exp.	Hometown (Last School)	Pronunciation
2	Tony Collier	СВ	5-11	165	Sr-1VL	Little Rock, Ark. (College of the Canyons/North Little Rock HS)	
3	Jace Taylor	WR	6-5	195	Fr-HS#	Lake Havasu, Ariz. (Lake Havasu HS)	MAN AVE.
3	Patrick Peek	S	5-11	212	Sr-1VL-RS	Ft. Worth, Texas (Trinity Valley JC/Aledo HS)	The second secon
4	Bobby Wooden	WR	5-11	185	Fr-HS#	Pearland, Texas (Dawson HS)	
4	Shaddrick Lowery	S	5-9	198	Sr-1VL#	Dania Beach, Fla. (College of the Canyons/American Heritage HS)	DAV
5	Daevon Vigilant	RB	5-9	181	Jr-2VL-2RS	Downey, Calif. (Downey HS)	DAY von
5	James Lewis	LB RB	6-0 5-7	207 182	Jr-1VL Jr-1VL-1SQ-RS	Tulsa, Okla. (Coffeyville JC/Oklahoma State/Tulsa Memorial HS)	
7	Bryson Carroll Anselem Umeh	WR	5-11	175	Sr-3L-RS	San Antonio, Texas (Roosevelt HS) Bellflower, Calif. (St. John Bosco HS)	AN suh lem OO may
8	Tevaka Tuioti	QB	6-2	194	Jr-2L-2RS	Long Beach, Calif. (La Mirada HS)	teh VAH KAH TOO ee OH tea
8	Donte Martin	СВ	5-10	179	So-1VL-RS	Oxnard, Calif. (Rio Mesa HS)	ten van kan 100 ee on tea
9	Jordan Kress	WR	6-0	193	Sr-1VL#	Loveland, Colo. (Butte JC/Mountain View HS)	
9	Jerrick Reed II	S	5-10	192	Jr-1VL-JC#	Olive Branch, Miss. (NW Mississippi CC/Olive Branch HS)	
10	Trae Hall	QB	6-2	188	So-1VL-RS	Henderson, Texas (Henderson HS)	
11	Cedric Patterson III	WR	5-11	180	So-1VL-RS	Crosby, Texas (Crosby HS)	
11	Kameron Miller	LB	6-2	203	Sr-3VL-RS	Las Cruces, N.M. (Las Cruces HS)	
12	Brandt Hughes	QB	6-2	222	Jr-RS	Chico, Calif. (Butte JC/Pleasant Valley HS)	
12	Antonio Hunt	СВ	5-10	155	So-RS	Lancaster, Calif. (College of the Canyons/Paraclete HS)	
13	Isaiah Chavez	QB	6-0	191	Fr-HS#	Rio Rancho, N.M. (Rio Rancho HS)	
13	Nico Bolden	S	6-3	215	Jr-2VL-RS	Woodbury, Minn. (Woodbury HS)	
14	Tye Moore	WR	5-8	148	Fr-RS	Las Vegas, Nev. (Desert Pines HS)	
14	Michael LoVett III	СВ	6-0	183	Sr-1VL	Ft. Wayne, Ind. (Garden City CC/Cabrillo HS)	leh VETT
15	Letayveon Beaton	S	5-9	187	Sr-1VL	St. Petersburg, Fla. (Hutchinson CC/Boca Ciega HS)	le TAY VEE on
16	Connor Genal	QB	6-5	213	Fr-RS	Santa Fe Springs, Calif. (St. Paul HS)	jen AL
16	Tavian Combs	S	6-2	190	Fr-HS#	Amarillo, Texas (Randall HS)	
17	Emmanuel Logan-Greene	WR	5-8	160	Sr-1VL#	Ft. Lauderdale, Fla./Iowa Central CC/UCF/American Heritage HS	
17	Ben Bertram	END	6-2	250	So-1SQ-RS	Albuquerque, N.M. (Sandia HS)	
18	Jonah Leyva	WR	6-1	194	Jr-2SQ-RS	Carlsbad, N.M. (Carlsbad HS)	
19	Devin Sanders	LB	6-2	233	Sr-1VL	San Diego, Calif. (San Diego Mesa CC/Mira Mesa HS)	
21	Chad Alexander	RB	5-6	192	Fr-RS#	New Orleans, La. (Landry-Walker HS)	
22	Darius McCray	S	5-11	218	Fr-HS#	Fresno, Calif. (Washington Union HS)	
23	Reco Hannah	LB	6-2	218	Sr-1VL	Wedowee, Ala. (Highland CC/Randolph County HS)	
24	Corey Hightower	S	5-11	190	Sr-3L-RS	Huntsville, Texas (Huntsville HS)	
25	Nathaniel Jones	RB	5-11	203	Fr-HS#	Bellflower, Calif. (St. John Bosco HS)	
25	Marquae Kirkendoll	S	6-0	177	Fr-RS	Chicago, Ill. (Simeon HS)	mar KWAY
26	Nic Wilson	CB	5-10	178	Jr-1SQ-RS	San Bernardino, Calif. (El Cajon HS)	
27	Quinn Potts	S	6-0	200	Fr-HS#	Compton, Calif. (Dominguez HS)	
28	Josh Foley	WR	5-10	211	So-TR	Rio Rancho, N.M. (New Mexico State/Rio Rancho HS)	
29	Donald Jones	CB	6-0	163	Fr-HS#	Baton Rouge, La. (Broadmoor HS)	
30	Ray Leutele	LB	5-11	217	Fr-HS#	Anaheim, Calif. (Mater Dei HS)	lay OO TELL ay
31	Mathias Bertram	S	6-1	181	Fr-HS	Albuquerque, N.M. (Sandia HS)	
34	Bobby Cole	RB	5-9	211	Jr-1VL-1SQ-RS	Chatsworth, Calif. (Sierra Canyon HS)	
35	George Steinkamp	K	6-2	190	Jr-HS	Los Alamos, N.M. (Los Alamos HS)	
35	Semaj Sims	LB	6-1	213	Fr-HS#	Oakland, Calif. (McClymonds HS)	seh MAAZH
36	Syaire Riley	LB	6-0	249	Fr-HS#	Inglewood, Calif. (Palisades HS)	sigh AIR
37	Kendal Taylor	RB	5-9	172	Fr-HS#	Houston, Texas (Westfield HS)	
38	Jathan Washington	WR	5-7	155	Fr-JC	Phoenix, Ariz. (Southwestern College/Mountain Pointe HS)	
38	Matt French	LB	6-0	261	Sr-3SQ-RS	Crestview, Fla. (Crestview HS)	
39	Kyler Drake	END	6-4	234	Fr-HS#	San Bernardino, Calif. (Carter HS)	
41	Dion Hunter	LB	6-2	241	Fr-HS	Rio Rancho, N.M. (Cleveland HS)	
41	Connor Witthoft	TE	6-3	225	Fr-HS#	Tucson, Ariz. (Salpointe Catholic HS) Albuquerque, N.M. (La Cueva HS)	rhymac with "Daisia"
45 46	Josh Woisin Brandon Shook	LB LB	5-10 6-2	216 220	Jr-2SQ-RS Sr-2VL-RS	Simi Valley, Calif. (Westlake HS/College of the Canyons)	rhymes with "Poisin"
40	Jared Long	Р	6-1	185	Fr-HS	Albuquerque, N.M. (Del Notre HS)	
47	Caleb Marra	TE	6-4	208	Fr-HS#	Albuquerque, N.M. (La Cueva HS)	
47	Troy Sicaeros	LS	6-0	220	Fr-HS#	San Juan Capistrano, Calif. (JSerra Catholic HS)	
49	Elijah Lash	END	6-3	261	Fr-HS#	Walnut Creek, Calif. (Las Lomas HS)	
50	Teton Saltes	OL	6-6	322	Sr-3VL-RS	Albuquerque, N.M. (Valley HS)	TEE taan SALT ess
51	Bryce Santana	END	6-3	298	Fr-HS#	Los Lunas, N.M. (Los Lunas HS)	TEL LOGIT SALT ESS
52	Ian Shewell	END	6-3	233	Fr-HS#	Gilbert, Ariz. (Williams Field HS)	
54	Langston Murray	NT	6-2	304	Jr-2VL-RS	Logansport, La. (Logansport HS)	
55	Radson Jang	OL	6-1	234	Jr-1VL-1SQ-RS	Honolulu, Hi. (Army Prep/Kamehameha HS)	
55	Elmer Pauni	NT	6-3	297	Sr-1VL	West Valley, Utah (Mt. San Antonio JC/Granger HS)	POW knee
	Austin Cook	OL	6-5	298	Sr-2VL	Fort Scott, Kan. (Butler Community College/Fort Scott HS)	I OW KIEC
56		OL	0 0	230	JI ZVL		
56 57	Keith Alvarado	NT	6-2	251	Fr-HS#	Albuquerque, N.M. (Sandia HS)	

							The same of the same	
No.	Name	Pos.	Ht.	Wt.	Cl-Exp.	Hometown (Last School)		Pronunciation
64	Kyle Stapley	OL	6-3	298	Sr-2VL	Morgan, Utah (Snow College/Morgan HS)		STAPE lee
65	Justice Spates	OL	6-5	276	So-RS	Pacioma, Calif. (College of the Canyons/Chaminade HS)		
66	Jacob Jankoviak	OL	6-2	284	Sr-1VL#	Corona, Calif. (Fullerton JC/Centennial HS)		
67	Isaak Gutierrez	OL	6-2	305	So-JC	Eureka, Calif. (Butte College/Eureka HS)		
68	Hayden Wilson	OL	6-5	288	Jr-2SQ-RS	Rio Rancho, N.M. (Cleveland HS)		
69	Anthony Panto	OL	6-5	205	Fr-HS#	Roswell, N.M. (Goddard HS)		
70	Brad Murphy	OL	6-3	275	Jr-1SQ-RS	San Jose, Calif. (CC of San Francisco/Valley Christian HS)		
71	Ben Davis	OL	6-3	293	Sr-TR	Elk Grove, Calif. (Minnesota/American River College/Elk Grove HS)		
72	Jer'Marques Bailey	OL	6-6	350	Fr-HS#	Humble, Texas (Atascocita HS)		JER mar KEZ
73	Cade Briggs	OL	6-3	286	So-1VL#	Las Vegas, Nev. (Bishop Gorman HS)		
74	Greg Brown II	OL	6-1	272	Fr-HS	Pearland, Texas (Shadow Creek HS)		
75	Leke Asenuga	OL	6-2	317	Fr-HS#	Richmond, Texas (George Bush HS)	le KAY	ah she NEW gah
76	Vincent Santos	OL	6-4	312	Fr-HS#	Chula Vista, Calif. (Naval Prep/Eastlake HS)		
78	Louis Harden	NT	6-1	320	So-1SQ-RS	San Clemente, Calif. (San Clemente HS)		
79	Walter Baca	OL	6-1	261	Fr-HS#	Los Lunas, N.M. (Los Lunas HS)		
80	Ryan Cosper	WR	6-3	187	Fr-HS#	Albuquerque, N.M. (Hope Christian HS)		
81	Elijah Queen	WR	6-5	198	Fr-HS#	Carson, Calif. (Narbonne HS)		
82	Austin Erickson	WR	6-0	163	Fr-HS#	Albuquerque, N.M. (Manzano HS)		
83	Blake Wells	WR	5-11	189	Jr-RS	Clovis, Calif. (College of the Seguoia/Buchanan HS)		
85	Kyle Jarvis	TE	6-4	231	Sr-1VL	Antioch, Calif. (Contra Costa College/Antioch HS)		
86	Kyle Hester	TE	6-4	237	Fr-RS	Gilbert, Ariz. (Highland HS)		
87	Andrew Erickson	WR	6-2	194	So-1SQ-RS	Albuquerque, N.M. (Manzano HS)		
88	Marcus Williams	TE	6-3	228	Sr-3VL#	Rio Rancho, N.M. (Cleveland HS)		
89	Connor Kinslow	TE	6-4	226	Fr-HS#	Flushear, Texas (Obra D. Tompkins HS)		
90	OJ Bartley	NT	6-2	277	Fr-HS#	Stockton, Calif. (Edison HS)		
92	Omar Darame	END	6-3	273	Fr-RS	Arlington, Texas (Sam Houston HS)		dah RAH may
93	Adam Gay	END	6-5	284	Sr-TR#	Albuquerque, N.M. (New Mexico Highlands/Volcano Vista HS)		
94	Andrew Shelley	K	6-1	186	Jr-2VL-RS	Albuquerque, N.M. (Eldorado HS)		
94	Harshan Sachdeva	END	6-4	256	Fr-RS	Bakersfield, Calif. (Stockdale HS)		sack DEE vah
95	Jake Saltonstall	END	6-4	253	So-JC	Morgan Hill, Calif. (Foothill College/Live Oak HS)		
96	Tyson Dyer	Р	6-2	212	Sr-2VL#	Queensland, Australia (Palomar College/Palm Beach Currumbin State HS)		
97	Justin Harris	END	6-6	270	Jr-1VL	Gonzalez, Louisiana (Hutchinson CC/Baylor/East Ascension HS)		
98	Joey Noble	END/LS	6-3	236	Sr-1VL#	Cerritos, Calif. (Fullerton JC/Los Alamitos HS)		
99	Donovan Murphree	K	6-2	183	So-1VL-RS	Ft. Collins, Colo. (Fossil Ridge HS)		
99	Ben Gansallo	NT	6-2	284	Sr-JC#	Missouri City, Texas (Blinn JC/Dulles HS)		

# #denotes has a redshirt year available

### **Coaching Staff**

**Head Coach:** Danny Gonzales (New Mexico, 1998 — first year) **Offensive Coordinator/TEs:** Derek Warehime (Tulsa, 2006) **Defensive Coordinator/LBs:** Rocky Long (New Mexico, 1971)

Special Teams Coordinator: Jamie Christian (Central Washington, 1999)

Receivers: Brandon Blackmon (Tennessee State, 2008)
Defensive Line: Jerome Haywood (San Diego State, 2002)

Safeties: David Howes (New Mexico, 1997)
Offensive Line: Jason Lenzmeier (New Mexico, 2005)
Cornerbacks: Troy Reffett (UTEP, 1990)

Quarterbacks: Jordan Salkin (West Virginia, 2014)
Running Backs: Jordan Somerville (Arizona State, 2019)
Offensive Graduate Assistants: Matt Clark, Gray Curtis
Defensive Graduate Assistants: Joey Romero, Jake Rothschiller

**Co-Director of Operations:** Gavin Bevis **Co-Director of Operations:** Jacob Grant

Asst. Director of Football & Recruiting: Ben Grant
Director of Athletic Performance: Jimmy Carson
Asst. Director of Athletic Performance: Nate Matos
Athletic Performance Graduate Assistant: Jordan Fiske

Equipment Director: Chris Schieder Video Coordinator: John Lintner Athletic Director: Eddie Nuñez

Assistant Athletics Director/Communications (Primary Contact): Frank Mercogliano



Alabailla (1)	
Reco Hannah	Wedowee
Arizona (5)	
Kyle Hester	Gilbert
Ian Shewell	Gilbert
Jace Taylor	Lake Havasu
Jathan Washington	Phoenix
Connor Witthoft	Tucson
COMMON WITCH ON THE MANAGEMENT	

Arkansas (1)

Louis Harden	San Clemente
Devin Sanders	San Diego
Brad Murphy	San Jose
Troy Sicaeros	. San Juan Capistrano
Connor Genal	Santa Fe Springs
Brandon Shook	Simi Valley
OJ Bartley	Stockton
Elijah Lash	Walnut Creek

	7		
Nic Wilson	San Bernardino	Minnesota (1)	
Louis Harden	San Clemente	Nico Bolden	St. Paul
Devin Sanders	San Diego		
Brad Murphy	San Jose	Mississippi (1)	
Troy Sicaeros	San Juan Capistrano	Jerrick Reed II	Olive Branch
Connor Genal	Santa Fe Springs		
Brandon Shook	Simi Valley	Nevada (2)	
OJ Bartley	Stockton	Cade Briggs	Las Vegas
Elijah Lash	Walnut Creek	Tye Moore	Las Vegas
Colorado (2)		New Mexico (24)	
Jordan Kress	Loveland	Keith Alvarado	Albuquerque
Donovan Murphe	eeFossil Ridge	Ben Bertram	Albuquerque
		Matthias Bertram	Albuquerque

Tye Moore	Las Vegas
New Mexico (24)	
Keith Alvarado	Albuquerque
Ben Bertram	
Matthias Bertram	
Ryan Cosper	
Andrew Erickson	Albuquerque
Austin Erickson	Albuquerque
Adam Gay	
Jared Long	
Caleb Marra	
Cody Moon	
Teton Saltes	
Andrew Shelley	Albuquerque
losh Woisin	Albuquerque
Ionah Leyva	Carlsbad
Kameron Miller	Las Cruces
George Steinkamp	Los Alamos
Walter Baca	Los Lunas
Bryce Santana	Los Lunas
Isaiah Chavez	Rio Rancho
losh Foley	Rio Rancho
Dion Hunter	Rio Rancho
Marcus Williams	
Hayden Wilson	Rio Rancho
Anthony Panto	Roswell

Texas (14)	
Tavian Combs	Amarillo
Omar Darame	Arlington
Cedric Patterson III	Crosby
Patrick Peek	Ft. Worth
Connor Kinslow	
Trae Hall	Henderson
Kendal Taylor	Houston
Jer'Marques Bailey	Humble
Corey Hightower	Huntsville
Ben Gansallo	Missouri City
Greg Brown II	Pearland
Bobby Wooden	Pearland
Leke Asenuga	Richmond
Bryson Carroll	San Antonio

7 ti ttatione (=)	
Tony Collier	Little Rock
California (34)	
Ray Leutele	Anaheim
Kyle Jarvis	
Harshan Sachdeva	Bakersfield
Nathaniel Jones	Bellflower
Anselem Umeh	Bellflower
Elijah Queen	
Joey Noble	
Bobby Cole	
Brandt Hughes	
Vincent Santos	Chula Vista
Blake Wells	Clovis
Jacob Jankoviak	Corona
Quinn Potts	Compton
Daevon Vigilant	
Ben Davis	Elk Grove
Isaak Gutierrez	Eureka
Darius McCray	Fresno
Syaire Riley	Inglewood
Antonio Hunt	Lancaster
Tevaka Tuioti	
Jake Saltonstall	Morgan Hill
Semaj Sims	
Donte Martin	
Justice Spates	Pacioma
Kyler Drake	San Bernardino

	materias bertram illimitar ilbaquerque
Florida (4)	Ryan Cosper Albuquerque
Matthew French Crestview	Andrew Erickson Albuquerque
Shaddrick Lowery Dania Beach	Austin Erickson Albuquerque
Emmanuel Logan-Green. Ft. Lauderdale	Adam Gay Albuquerque
Letayveon BeatonSt. Petersburg	Jared Long Albuquerque
	Caleb Marra Albuquerque
Hawaii (1)	Cody Moon Albuquerque
Radson Jang Honolulu	Teton Saltes Albuquerque
	Andrew Shelley Albuquerque
Illinois (1)	Josh Woisin Albuquerque
Marquae KirkendollChicago	Jonah Leyva Carlsbad
	Kameron Miller Las Cruces
Indiana (1)	George SteinkampLos Alamos
Michael LoVett III Ft. Wayne	Walter BacaLos Lunas
	Bryce SantanaLos Lunas
Kansas (1)	Isaiah Chavez Rio Rancho
Austin CookFort Scott	Josh Foley Rio Rancho
	Dion HunterRio Rancho
Louisiana (4)	Marcus WilliamsRio Rancho
Donald JonesBaton Rouge	Hayden Wilson Rio Rancho
Langston Murray Logansport	Anthony PantoRoswell
Justin HarrisLutcher	
Chad Alexander New Orleans	Oklahoma (1)
	James LewisTulsa

Leke Asenuga	Richmond
Bryson Carroll	San Antonio
Utah (2)	
Kyle Stapley	Morgan
Elmer Pauni	West Valley
Australia (1)	
Tyson Dyer	Queensland
	The state of the s



# 21 CHAD ALEXANDER RUMNING BACK 5:6\*192\*FR\*R5 New Orleans, La. Landry-Walker HS



2019 (Freshman Season): Played in four games and redshirted the season ... saw action in three games as a kick returner, returning four kickoffs for an average of 18.5 yards per return with a long of 26 ... also rushed five time for 25 yards against Air Force with a long of seven yards.

High School: Lettered in football at Landry-Walker High School for coach Emanuel Powell, and also lettered in track ... rushed for 1,084 yards on 118 carries with 17 rushing touchdowns as a senior for Landry-Walker ... also had a 70-yard kickoff return for a touchdown ... scored double-digit touchdowns as a junior ... helped win a

5A state title as a sophomore in 2016.

**Personal:** Full name is Chad Terrel Leon Alexander ... born on October 26, 1999 ... majoring in english.

# CHAD ALEXANDER CAREER STATISTICS

<u>Year</u>	GP	Rec	Yards	TD	Long	Att	Yards	TD	Long
							25		
Totals	4	0	0	0	0	5	25	0	7

Career Highs: Carries - 5 vs. Air Force, 11/23/19; Yards - 25 vs. Air Force, 11/23/19; Long - 7 Air Force, 11/23/19.

Year	PR	Yards	Avg.	TD	Long	KOR	Yards	Avg.	TD	Long
		0	_		_			_		_
Totals	0	0	0.0	0	0	4	74	18.5	0	26

Career Highs: Kickoff Returns - 2 vs. New Mexico State, 9/21/19, 2 at San Jose State, 10/4/19; Yards - 38 at San Jose State, 10/4/19; Long - 26 at San Jose State, 10/4/19.



15 LETAYVEON BEATON

SAFETY

5:9\*187\*5R\*1VL

St. Petersburg, Fla.
Hutchinson CC

Boca Ciega HS

**2019** (Junior Season): Played in all 12 games, starting 10 at safety ... was sixth on the team in tackles with 49, and fourth in solo tackles with 36 ... had a career-high nine tackles against Colorado State ... also forced a fumble against Colorado State ... had seven tackles at Liberty ... had a five-tackle night against



San Jose State ... recorded pass breakups against Sam Houston State, Hawai'i and Utah State ... had four tackles in a game three times, against Botre Dame, Hawai'i and Utah State.

Junior College: Lettered at Hutchinson Community College for coach Rion Rhodes ... as a sophomore he recorded five interceptions, 12 pass breakups and 39 tackles ... recorded 53 yards in returns on his five interceptions, and he added 2.5 TFLs ... earned Honorable Mention All-KJCAA honors in helping Hutchinson to a top-10 ranking.

**High School:** Lettered at Boca Ciega High School for coach Max Smith ...

over his final two seasons he recorded 115 tackles, two interceptions (returning one for a touchdown), and he also played on offense, scoring three rushing touchdowns and one receiving touchdown ... averaged 28.9 yards per kickoff return.

**Personal:** Full name is Letayveon Lamount Beaton ... born on July 6, 1999 ... majoring in liberal arts.

# LETAYUEON BEATON CAREER STATISTICS

Year GP UA Asst Tcks TFLs-Yds Sks-Yds PBU INT-Yds FF FR-Yds 2019 12 36 13 49 0.0-0 0.0-0 0-0 Totals 12 36 13 49 0.0-0 0.0-0 0-0 0-0 3 Career Highs: Tackles - 9 vs. Colorado State, 10/11/19; PBUs - 1 vs. Sam Houston State, 8/31/19, 1 vs. Hawai'i, 10/26/19, 1 vs. Utah State, 11/30/19.



17 BEIN BERTRAIN

DEFENSIVE END

6:2\*250\*50\*150:R5

Albuquerque, N.M.
Sandia HS

Fork Union Military/Academy





New Mexico Man Honors: vs. Boise State, November 16, 2018

2019 (Redshirt Freshman Season): Did not see any action.

2018 (Freshman Season): Redshirted.

**High School:** Lettered in football, baseball and track & field at Sandia High School ... played football for Kevin Barker ... post Sandia, he also spent a year at Fork Union Military Academy.

**Personal:** Full name is Benjamin Bertram ... born on July 13, 1998 ... Majoring in pre-exercise science.



3 MCO BOLDEN

5AFETY

6-3\*215\*JR\*2VL-R5

St. Paul, Minn.

Woodbury HS







**Academics:** Named Mountain West All-Academic in 2018 and 2019.

## 2019 (Redshirt Sophomore Season):

Played in 11 games with one start ... recorded 16 tackles, including one tackle for loss ... earned a start against Wyoming and recorded a career-high eight tackles ... also had three tackles against both Boise State and Air Force ... had a tackle for loss for three yards against Air Force.

# 2018 (Redshirt Freshman Season):

Played in 10 games, playing mostly on special teams ... recorded six tackles on the season ... saw action at safety

against both Utah State and Boise State, recording five tackles combined for those two games.

## 2017 (Freshman Season): Redshirted.

High School: Lettered three times at Woodbury High School for coach Andy Hill ... listed as the No. 4 recruit out of Minnesota in 2016 by 247sports.com ... in 2016, recorded 40 tackles, 2 interceptions, 131 yards receiving and 1 TD, 9 kickoff returns for 312 yards and 2 TDs and 6 punt returns for 106 yards ... in 2015, recorded 43 tackles, 2 interceptions and 1 forced fumble ... named Suburban Eastern Conference Defensive Player of the Year and 1st Team All-State

as a senior ... named two-time All-District ... named to the All-Combine Team at the 2016 US Army National Combine ... also lettered twice in track ... chose the Lobos over Vanderbilt, Syracuse, Washington State, Wyoming and Buffalo.

**Personal:** His parents are Darryl and Angel ... has two brothers, Tim and Caleb, and a sister, Ryan ... born on October 15, 1998 ... graduated with a degree in business administration.

# **NICO BOLDEN CAREER STATISTICS**

<u>Year</u>	GP	UA	Asst	Tcks	TFLs-Yds	Sks-Yds	PBU	INT-Yds	FF	FR-Yds
2018	10	4	2	6	0.0-0	0.0-0	0	0-0	0	0-0
2019	11	12	4	16	1.0-3	0.0-0	0	0-0	0	0-0
Totals	21	16	6	22	1.0-3	0.0-0	0	0-0	0	0-0
Career	High	ıs: Ta	ickles -	- 8 at	Wyoming	g, 10/19,	/19; T	FLs - 1.0	) vs.	Air Force,
11/23/	19.									



73 CADE BRIGGS
OFFENSIVE LINE
6:3\*286\*50\*1VL
Las Vegas, Nev.
Bishop Gorman HS

2019 (Freshman Season): Played in nine games, starting five times ... started games at both left guard (one) and right guard (four) ... played 268 snaps, allowing just two hurries, no hits and no sacks ... had a pass blocking efficiency of 99.1%.

High School: Lettered in football at Bishop Gorman HS for coach Kenny Sanchez ... named second team All-Southwest League as a guard in 2018 ... won a state title in all four seasons, including 2018, ending the season on a 10-game winning streak ... helped Bishop Gorman rush for 523 yards on 52 carries in the state title game, scoring eight rushing touchdowns.



**Personal:** Full name is Cade Michael Briggs ... has two brothers, Tim and Caleb, and a sister, Ryan ... born on June 21, 2001 ... majoring in business administration



9 BRYSON CARROLL
RUMMING BACK
5:7\*182\*JR\*1UL:150:RS
San Antonio, Texas
Roosevelt HS







## 2019 (Redshirt Sophomore Season):

Played in 10 games, starting four ... was second on the team in rushing with 536 yards and two touchdowns with a long of 56 yards ... also caught two passes for 12 yards and returned eight kickoffs for an average of 30.6 yards with a long of 58 yards ... rushed for a career-high 193 yards and a touchdown against Colorado State ... opened his UNM career with a 69-yard effort on just six carries against Notre Dame, including a 47-yard touchdown ... rushed for 61 yards on 13 carries against Liberty ... had 12 yards in the season finale against Utah State on 12 carries ... was terrific on kickoff returns

against Hawai'i, returning three kickoffs for 128 yards, a 42.7 yard per return average, with a long of 58 ... returned three kickoffs for 82 yards, a 27.3-yard average, against San Jose State.

**2018 (Sophomore Season):** Played in two games, earning a redshirt for the season ... rushed 12 times for 39 yards over his two games ... also went 0-for-1 passing ... rushed nine times for 35 yards against Boise State, with a long of nine yards ... also rushed three times for four yards against Wyoming.

**2017 (Freshman Season):** Saw emergency action for two plays at Tulsa when UNM had lost three quarterbacks due to injury.

High School: Lettered at Roosevelt for coach Matt Carroll ...blistering fast quarterback with 4.4 speed who rushed for 2,417 as a junior and a senior ... in 2015 vs Lee HS, rushed for 351 yards and 8 TDs, also passed for 218 yards and 2 TDs ... also runs track, where he ran a 10.4 in the 100-meter as a junior ... lettered a total of 3 times in football and 4 times in track ... a 4.0 student at Roosevelt, graduating Summa Cum Laude ... named District 26 6A offensive MVP as a senior ... named First Team All-District as a junior ... named to Dave Campbell's Subway Super Team ... named First Team Utility Player ... chose the Lobos over Tulane, Southern Miss, Bowling Green, Army, Navy and Air Force.

**Personal:** Full name is Bryson Matthew Carroll ... his parents are Matt and Dawn Carroll, and has a brother, Brennan ... born on May 17, 1999 ... majoring in Education.

# BRYSON CARROLL CAREER STATISTICS

	<u>Year</u>	GP	Att	Yards	TD	Long	Rec	Yards	TD	Long
	2017	1	1	10	0	10	0		0	0
	2018	2	12	39	0	9	0	0	0	0
	2019	10	105	536	2	56	2	12	0	7
E	Totals	13	118	585	2	56	2	12	0	7

Career Highs: Rushes - 26 vs. Colorado State, 10/11/19; Yards - 193 vs. Colorado State, 10/11/19; TD - 1 at Notre Dame, 9/14/19, 1 vs. Colorado State, 10/11/19; Long - 56 vs. Colorado State, 10/11/19; Receptions - 1 at Notre Dame, 9/14/19, 1 vs. New Mexico State, 9/21/19; Yards - 7 at Notre Dame, 9/14/19; Long - 7 at Notre Dame, 9/14/19.

<u>Year</u>	PR	Yards	Avg.	TD	Long	KOR	Yards	Avg.	TD	Long
2017	0	Yards 0	0.0	0	0	0	0	0.0	0	0
2018	0	0	0.0	0	0	0	0	0.0	0	0
2019	0	0	0.0	0	0	8	245	30.6	0	58
Totals	0	0	0.0	0	0	8	245	30.6	0	58

Career Highs: Kickoff Returns - 3 at San Jose State, 10/4/19, 3 vs. Hawai'i, 10/26/19; Yards - 128 vs. Hawai'i, 10/26/19; Long - 58 vs. Hawai'i, 10/26/19.



34 BOBBY COLE

RUNNING BACK
5:9\*211\*JR\*1VL:150:R5

Chatsworth, Calif.
Sierra Canyon HS






**2019 (Redshirt Sophomore Season):** Saw action in all 12 games, starting the finale against Utah State ... rushed for 189 yards and two touchdowns ... finished fifth on the team in rushing ... scored a touchdown on his first collegiate touch, rushing for a 37-yard score against Notre Dame in the fourth quarter ... had 21 yards rushing on three carries against Boise State ... rushed for 58 yards and a touchdown against Air Force, including a touchdown ... had a career-high 72 yards rushing on 11 carries against Utah State, including a 25-yard rush.

**2018 (Redshirt Freshman Season):** Saw action in two games.

2017 (Freshman Season): Redshirted.

**High School:** Lettered in football at Sierra Canyon High School.

**Personal:** First name is Joshua ... birthday is June 10, 1999... majoring in liberal arts.



# **BOBBY COLE CAREER STATISTICS**

<u>Year</u>	GP	Att	Yards	TD	Long	Rec	Yards	TD	Long
							0	0	0
2019	12	27	189	2	37	0	0	0	0
Totals	14	27	189	2	37	0	0	0	0

Career Highs: Rushes - 11 vs. Air Force, 11/23/19, 11 vs. Utah State, 11/30/19; Yards - 72 vs. Utah State, 11/30/19; TD - 1 at Notre Dame, 9/14/19, 1 vs. Air Force, 11/23/19; Long - 37 at Notre Dame, 9/14/19.



2 TONY COLLIER, JR.
CORNERBACK
5:11\*165\*5R\*1VL
Little Rock, Ark.
College of the Canyons
North Little Rock HS



**Academics:** Named Mountain West All-Academic in 2019.

2019 (Junior Season): Saw action in 10 games, playing on special teams and cornerback ... recorded three tackles and a pass breakup on the season ... had his pass breakup against New Mexico State ... also had a pair of tackles in that game ... recorded a tackle against San Jose State.

**Junior College:** Recorded 12 tackles and three pass breakups as a sophomore at College of the Canyons.

**Personal:** Full name is Tony Mitchell Collier, Jr. ... born on October 18, 1997 ... is majoring in liberal arts.

# TONY COLLIER, JR. CAREER STATISTICS

Year GP UA Asst Tcks TFLs-Yds Sks-Yds PBU INT-Yds FF FR-Yds 0-0 2019 10 3 0.0-0 0.0-0 0-0 3 0.0-0 0-0 Totals 10 1 0.0-0 1 0-0 0 Career Highs: Tackles - 2 vs. New Mexico State, 9/21/19; PBUs - 1 vs. New Mexico State, 9/21/19.



56 AUSTIN COOK
OFFENSIVE LINE
6:5\*298\*5R\*2VL
Fort Scott, Kan.
Butler CC
Fort Scott HS





Academics: Named Mountain West All-Academic in 2018.

**2019 (Junior Season):** Played in all 12 games, serving mostly on the field goal and extra point unit.

**2018 (Sophomore Season):** Played in 10 games, serving mostly on the field goal and extra point unit.

Junior College: Lettered for one season at Butler Junior College.

High School: Lettered in both football and track and field at Ft. Scott High School

**Personal:** Full name is Austin Reed Cook ... May 5, 1998 ... majoring in business administration.



920MAR DARAME
DEFENSIVE LINE
6:3\*273\*FR\*R5
Arlington, Texas
Sam Houston HS




**2019 (Freshman Season):** Played in one game, recording no stats, and redshirted the season.

High School: Lettered in football at Arlington High School for coach Anthony Criss ... recorded 63 tackles, 27 solo, with 10 for loss ... also recorded a forced fumble, a fumble recovery and an interception ... also competed in track at Sam Houston, including the shot put.

**Personal:** Born on December 2, 2000 ... majoring in communications.



PUNTER
6.2\*212\*5R\*2VL
Queensland, Australia
Palomar College
Palm Beach Currumbin State HS





Is the first Australian punter in program history.

Academics: Earned Mountain West All-Academic honors in 2018.

**2019** (Junior Season): Named Second Team All-Mountain West ... was a Ray Guy Award semifinalist after averaging 46.1 yards per punt with a long of 63 yards and 35 punts inside the 20 ... the 46.1 average was the second-highest in New Mexico history ... the website GPRPunting.com named Dyer an honorable mentioon All-America, and it also named Dyer as the Mountain West's top punter ... finished second nationally in punts inside the 20 and he led the nation in

percentage of punts inside the 20, with a 59.3% mark ... twice was named to the Ray Guy "Great 8" weekly award ... averaged at least 46.0 yards per punt in nine of 12 games ... punted twice against New Mexico State, averaging 59.5 yards per punt ... against Colorado State he punted seven times for a 43.3 yard average with all seven punts inside the 20-yard line ... against Liberty, he averaged 47.8 yards per kick on five punts, with all five inside the 20-yard line ... had multiple punts inside the 20 in 11 of 12 games and multiple 60-yard punts in nine of 12, including two in each of the final five games ... served as a holder for all PATs and field goals ... rushed for two yards and a first down at Notre Dame.

2018 (Sophomore Season): Named honorable mention All-Mountain West ... averaged 44.3 yards per punt on 74 punts with just six touchbacks ... had 19 punts pinned inside the 20, and 19 punts of 50 yards or more, including a school record 84-yard punt ... averaged at least 43.5 yards per punt in nine of his 12 games ... finished 17th nationally in gross average ... average was the fifth-best in UNM history for a single season ... set a Lobo record, and Mountain West sophomore record with an 84-yard punt at Air Force that was downed at the 1-yard line, leading to a Lobo touchdown on the next play ... averaged a season-best 50.1 yards per punt on seven punts in that game ... tied his season-high with three 50-yarders in that game, and had a season-best three pins inside the 20 ... averaged 49.8 yards on four punts against Liberty ... unloaded a 69-yard punt against Utah State, one of three 50-yarders in that game ... also had three 50-yard punts against Fresno State ... also served as the holder for all 39 extra points and eight field goal attempts by UNM.

Junior College: Played one season at Palomar College for coach Joe Early ... punted 65 times for a 39.9 yard average with 23 of his 65 punts pinned inside the 20 with just one touchback ... averaged 41.4 over last eight games and 42.5 over last four ... had at least one 50-yarder in six of last seven games, and at least one 60-yarder in each of his last two, including a career-long 70 yard punt ... was named First Team All-Southern California Football Association.

**Personal:** Full name is Tyson Shane Dyer ... parents are Shane and Estelle Dyer ... his brother punted at Louisiana Tech ... earned a bachelor's in business administration and is working on his master's in business administration.

# TYSON DYER CAREER STATISTICS

ľ	l.,										
	<u>Year</u>	GP	No.	Yds	Avg.	Long	Blkd	TB	FC	50+	120
	<u>Year</u> 2018 2019 <b>Totals</b>	12	74	3278	44.3	84	1	6	12	19	19
	2019	12	59	2718	46.1	63	1	4	16	22	35
	Totals	24	133	5996	45.1	84	2	10	28	41	54

Career Highs: Punts - 10 vs. Wyoming, 11/24/18; Avg - 59.5 vs. New Mexico State, 9/21/19; Long - 84 at Air Force, 11/10/18; 50+ - 3 at Air Force, 11/10/18, 3 at Utah State, 10/27/18, 3 vs. Fresno State, 10/20/18, 3 vs. Sam Houston State, 8/31/19; 3 at Liberty, 9/28/19; I20 7 vs. Colorado State, 10/11/19.



87 ANDREW ERICKSON
WIDE RECEIVER
6:2\*194\*50\*150:R5
Albuquerque, N.M.
Manzano HS

2019 (Redshirt Freshman Season): Suffered a knee injury and did not play.

2018 (Freshman Season): Redshirted.

**High School:** Lettered in football, basketball and track and Manzano High School ... played both receiver and defensive back at Manzano, and he scored the

game-winning touchdown, a 48-yard reception, with 4:17 left to lift Manzano to a 14-7 win in the 6A state title game against La Cueva ... led Manzano to a perfect 13-0 record that season.

**Personal: Full name is Robert Andrew Erickson ...** born on March 27, 2000 ... majoring in engineering.







38 MATTHEW FRENCH LINEBACKER 6-0\*261\*5R\*350;R5 Crestview,Fla. Crestview HS

Academics: A 2016-17 and 2017-18 Lobo-Scholar.

2019 (Redshirt Junior Season): Did not see action.

2018 (Redshirt Sophomore Season): Did not see action.


2017 (Redshirt Freshman Season): Did not see action.

2016 (Freshman Season): Redshirted.

High School: Lettered in football and baseball at Crestview High School.

**Personal:** Full name is Matthew Dylan French ... parents are Bruce and Ursula French ... has a brother, Austin ... born on April 18, 1998 ... graduated with a degree in exercise science with a minor in chemistry ... also working on pre-med classes with an eye on becoming a medical physician.











J9 BEN GANSALLO
DEFENSIVE LINE
6,2\*284\*SR\*IVL
Missouri City, Texas
Blinn JC
Dulles HS

2019 (Junior Season): Played in 12 games, and started four at nose tackle ... recorded six tackles and a pass break up on the season ... had a season-high two tackles against Liberty ... had single tackles against Notre Dame, New Mexico State, Liberty and Air Force ... had a pass breakup against Colorado State.

Junior College: Lettered at Blinn Junior College as a freshman and sophomore under coach Ryan Mahon ... as a sophomore he recorded 19 tackles, 7.0 tackles for loss (22 yards), 3.5 sacks and two fumble recoveries ... as a freshman he played in nine games, recording eight tackles, including one for loss.



**High School:** Lettered at Dulles High School for coach J.L. Geist ... received honorable mention all-district honors in 2014, second team all-district in 2015 and first team all-district in 2016 ... also lettered in track.

# BEN GANSALLO CAREER STATISTICS

 Year
 GP
 UA
 Asst
 Tcks
 TFLs-Yds
 Sks-Yds
 PBUINT-Yds
 FF
 FR-Yds

 2019
 12
 3
 3
 6
 0.0-0
 0.0-0
 1
 0-0
 0
 0-0

 Totals
 12
 3
 3
 6
 0.0-0
 0.0-0
 1
 0-0
 0
 0-0

 Career Highs: Tackles - 2 at Liberty, 9/28/19; PBUs - 1 vs. Colorado

 State, 10/11/19.



JUARTERBACK
6.5\*213\*FR\*R5
Santa Fe Springs, Calif.
St. Paul HS



2019 (Freshman Season): Redshirted.

**High School:** Lettered at St. Paul High School for coach Rick Zepeda ... served as a team captain and led his team to a Del Ray League championship ... named to the Principal's Honor Roll.

**Personal:** Born on September 19, 2000 ... majoring in business administration.





a season-best 43 yards receiving, with a long of 34, against Incarnate Word ... caught at least one pass in every game except the finale against Wyoming.

2017 (Redshirt Freshman Season): Had a dynamic, breakout season, leading the team with 29 receptions and 393 yards ... also led the team with four receiving touchdowns ... added 116 yards rushing on 13 carries with one touchdown ... caught two passes against Abilene Christian, including a 37-yard touchdown ... had a breakout game against New Mexico State, catching five passes for 95 yards and a touchdown, and rushing one time for a 61-yard touchdown ... caught two passes against Air Force, including a 71-yard touchdown ... caught five passes for 35 yards against Utah State ... added four catches for 15 yards against Texas A&M ... had a career-high six catches for a career-high 110 yards, including a 62-yard touchdown against San Diego State.

2016 (Freshman Season): Redshirted.

High School: Lettered at Huntsville High School for coach Rodney Southern ... also lettered in basketball and track ... was listed at No. 22 on the Houston Chronicle's Area Top 100 ... earned first team all-district honors as a wide receiver in 2015 and 2016, and second team honors as a kick returner in 2016 ... had 37 catches for 409 yards and 3 receiving touchdowns as a senior ... added 482 yards on the ground with 10 touchdowns, and he also had a pair of kickoff return touchdowns ... had 24 catches for 367 yards and five touchdowns as a junior, adding one rushing touchdown as well with 226 yards on the ground ... his one rushing TD as a junior was on a 72-yard run ... was the 200-meter district champion as well as area runner-up with a best time of 21.17.

**Personal:** Full name is Jay Vance Griffin IV ... parents are Jay Vance Griffin III and Kiwyna Thomas ... has a brother Jayavwon, and a sister, Jaida ... birthday is August 1, 1998 ... majoring in criminal justice ... his grandfather Jay Vance Griffin II played football at Southern.



23 JAY GRIFFIN IV
WIDE RECEIVER
5:10\*163\*5R\*3ULR5
Huntsville, Texas
Huntsville HS





**2019 (Redshirt Junior Season):** Saw action in six games ... caught 13 passes for 118 yards ... also rushed three times for 12 yards ... had a season-high of four catches for 19 yards against Hawai'i ... had a season-high 36 yards receiving against Sam Houston State ... had a season-long 25-yard catch in that game ... had a season-long rush of eight yards against Notre Dame.

2018 (Redshirt Sophomore Season): Started 11 of 12 games, playing in all 12 ... tied for second on the team in receptions with 21, and was fourth with 168 yards ... had one rush for nine yards, and also had three kickoff returns for a 15.7 yard average ... had a season-high three catches against UNLV, good for 30 yards ... had the exact same stats of three catches and 30 yards at Utah State ... had

# BRYSON CARROLL CAREER STATISTICS

L										
ľ	Year	GP	Att	Yards	TD	Long	Rec	Yards	TD	Long
								393		
ŀ	2018	12	1	9	0	9	21	168	0	34
	2019	6	3	12	0	8	13	118	0	25
ŀ	Totals	30	17	137	1	61	63	679	4	71

Career Highs: Receptions - 6 at San Diego State 11/24/17; Yards - 110 at San Diego State 11/24/17; TDs - 1, four times, last at San Diego State 11/24/17; Long - 71 vs. Air Force 9/30/17; Rushes - 3 vs. UNLV 11/17/17; at Fresno State 10/14/17; Yards - 61 vs. New Mexico State 9/9/17; TD - 1 vs. New Mexico State 9/9/17; Long - 61 vs. New Mexico State 9/9/17.



OTRAE HALL

OURTERBACK

6:2\*188\*50\*10L-R5

Henderson, Texas

Henderson HS



23 RECO HAMMAH

LIMEBACKER

6-2\*218\*5R\*1VL

Wedowee, Ala.
Highland CC

Randolph County HS





**2019 (Redshirt Freshman Season):** Saw action in four games, including earning his first start in the season finale against Utah State ... on the season he rushed for 163 yards and two touchdowns on just 28 carries, and he went 15-for-28 passing for 162 yards with four touchdowns and two interceptions ... was responsible for six touchdowns, third-best on the team, despite only seeing significant action in two games ... went 10-for-21 passing in his first career start against Utah State with two touchdowns and two interceptions ... threw for a pair of touchdowns against Air Force in relief.

**2018 (Freshman Season):** Redshirted, but did see action in one game, rushing once for six yards against UNLV.

**High School:** Lettered at Henderson High School for coach Phil Castles, and also lettered in basketball ... led the Lions to an 11-3 mark as a senior, where he played as both a quarterback and a safety ... rated a three-star recruit by 247Sports ... was named District 9-4A Offensive MVP ... one of his top games came against rival Kilgore, totaling 402 yards of offense, throwing for one touchdown and rushing for four others, accounting for all of his teams' points.

**Personal:** Full name is Vontraevious Deon Hall ... born on November 29, 1999 ... majoring in business administration.

TRAE HALL	<b>CAREER</b>	<b>STATISTICS</b>
-----------	---------------	-------------------

<u>Year</u>	GP	C-A-I	Yds	TD	Long	.PCT	Eff.	Att	Yards	TD	Long
2018	1	0-0-0	0	0	0			1	6	0	6
2019	4	15-28-2	162	4	30	.536	135.03	28	163	2	22
Totals	5	15-28-2	162	4	30	.536	135.03	29	169	2	22

Career Highs: Completions - 10 vs. Utah State, 11/30/2019; Attempts - 21 vs. Utah State, 11/30/2019; Yards - 107 vs. Utah State, 11/30/2019; Long - 30 vs. Utah State, 11/30/2019; TDs - 2 vs. Air Force, 11/23/2019, 2 vs. Utah State, 11/30/2019; Rushes - 22 vs. Utah State, 11/30/2019; Yards - 115 vs. Utah State, 11/30/2019; Long - 22 vs. Utah State, 11/30/2019; TDs - 2 vs. Utah State, 11/30/2019.



2019 (Junior Season): Played in all 12 games, moving between linebacker and special teams ... recorded 12 tackles and a half-tackle for a loss ... recorded a season-high four tackles with a half-tackle for a loss against Liberty ... had two tackles in three different games, San Jose State, Nevada and Utah State.

Junior College: Lettered in football at Highland Community College for coach Aaron Arnold ... named Honorable Mention NJCAA All-America as a sophomore linebacker as well as First Team All-KJCCC honors ... as a sophomore recorded 90 tackles, 16 for loss, 7.5

sacks, two forced fumbles, two fumble recoveries, one interception (returned 100 yards for a touchdown), six hurries and three breakups ... in his two-year career he had 153 tackles, 29.5 for loss, 13 sacks, two forced fumbles, two fumble recoveries, six hurries, seven breakups and two interceptions.

**High School:** Lettered in football at Randolph County High School for coach Pat Prestridge ... as a senior he recorded 102 tackles, five sacks, five interceptions, 11 breakups, one forced fumble and one fumble recovery while also rushing for 2,008 yards on 199 carries with 31 TDs along with 13 catches for 353 yards.

**Personal:** Full name is Reco Rashon Hannah ... born on February 20, 1998 ... majoring in liberal arts.

# RECO HANNAH CAREER STATISTICS

Year	GP	UA	Asst	Tcks	TFLs-Yds	Sks-Yds	PBU	INT-Yds	FF	FR-Yds
2018	12	7	5	12	TFLs-Yds 0.5-1	0.0-0	0	0-0	0	0-0
Totals	12	7	5	12	0.5-1	0.0-0	0	0-0	0	0-0

Career Highs: Tackles - 4 at Liberty, 9/28/19; TFLs - 0.5 at Liberty, 9/28/19.

0-0

0-0

0-0

0-0



78 LOUIS HARDEN OFFENSIVE LINE 6:1\*320\*<u>50\*150</u>:R5 San Juan Capistrano, Calif. San Clemente HS

2019 (Redshirt Freshman Season): Did not see any action.

2018 (Freshman Season): Redshirted.

High School: Lettered in football at San Clemente High School over Jon Hamro ... recorded 35 tackles as a senior, including 3.0 tackles for loss and 1.0 sacks ... also played offensive tackle.

Personal: Full name is Charles Louis Harden ... born on April 28, 2000 ... is majoring in criminology.





97 Justin Harris DEFENSIVE END 6:6 \* 270 \* SR \* 1VL Gonzalez, La. **Hutchinson CC/Baylor** East Ascension HS


2019 (Junior Season): Played in eight games, recording eight tackles and a tackle for loss ... had a career-best three tackles twice, against Notre Dame and against Colorado State ... also recorded a tackle for loss against Notre Dame in his season debut.

2018 (Hutchinson Community College): Played in five games, recording nine tackles, 1.5 tackles for loss and 1.0 sacks ... had four tackles against Iowa Western ... recorded 1.5 tackles for loss and a sack against RPA.

2017 (Baylor): Redshirted.

High School: National top 300 recruit

from East Ascension High School in Gonzales, La ... All-state defensive lineman played under head coaches Darnell Lee and Paul Bourgeois at EAHS ... Ranked No. 276 national prospect by 247Sports ... National position ranking: No. 12 SDE by 247Sports, No. 45 DE by Scout, No. 49 WDE by Rivals and No. 83 DE by ESPN ... Rankings among Louisiana prospects: No. 9 by 247Sports, No. 26 by Rivals and No. 38 by ESPN ... Earned 2016 LSWA Class 5A All-State honorable mention following senior season ... Also named to 2016 Baton Rouge 4A-5A All-Metro team and invited to 2016 U.S. Army Red Stick Bowl all-star game ... Totaled 62 tackles, 15 sacks, one TD, three breakups, four forced fumbles and two fumble recoveries as senior (only second full season playing football) ... Named to 2015



Career Highs: Tackles - 3 at Notre Dame, 9/14/19, 3 vs. Colorado State, 10/11/19; TFLs - 1.0 at Notre Dame, 9/14/19.

0.0 - 0

0.0-0

All-Parish second-team (Gonzales Weekly Citizen) following junior season.

Personal: Full name is Justin Gerrard Harris ... son of Orshandon Harris and

1.0-1

1.0-1

Lonnette Clayton ... born on February 14, 2000 ... majoring in communications.

JUSTIN HARRIS CAREER STATISTICS



86 KYLE HESTER TIGHT END 6:4\*237\*FR\*R5 Gilbert, Ariz. **Highland HS** 

2019 (Freshman Season): Redshirted

High School: Lettered in football at Highland High School under coach Brock Farrel.

Personal: Majoring in biology ... born on January 21, 2001.



24 COREY HIGHTOWER SAFETY 5:11 \* 190 \* 50 \* 1L·RS **Huntsville, Texas Huntsville HS** 









**2018 (Redshirt Sophomore Season):** Played in four games, mostly on special teams ... did get some time at cornerback.

**2017 (Redshirt Freshman Season):** Played in all 12 games, mostly on special teams ... did get some time at cornerback.

2016 (Freshman Season): Redshirted.

**High School:** Lettered at Huntsville High School for coach Rodney Southern ... recorded three interceptions as a senior, and returned those for 99 yards ... also served as his teams' kickoff returner ... three-year starter ... named to the Dave Campbell Super Team Top Defensive Backs (one of four on the squad) ... named First Team All-District at Corner as a senior and a junior.

**Personal:** Full name is Corey Dohn Hightower ... is parents are Corey Freeman and Tinita Hightower ... has two brothers Dohn and Dacoby, and a sister Kiersten ... birthday is September 22, 1997 ... is majoring in liberal arts.

# COREY HIGHTOWER CAREER STATISTICS

<u>Year</u>	GP	UA	Asst	Tcks	TFLs-Yds	Sks-Yds	PBU	INT-Yds	FF	FR-Yds
2017	12	0	0	0	0.0-0	0.0-0	0	0-0	0	0-0
2018	4	0	0	0	0.0-0	0.0-0	0	0-0	0	0-0
2019	5	2	0	2	0.0-0	0.0-0	0	0-0	0	0-0
Totals	21	2	0	2	0.0-0	0.0-0	0	0-0	0	0-0

Career Highs: Tackles - 2 vs. Utah State, 11/30/19.



# 12 BRANDT HUGHES OURTERBACK 6-2 \* 222 \* JR \* RS Chico, Calif. Butte JC Pleasant Valley HS

**2019 (Junior Season):** Played in just one game, the season opener, and earned a medical redshirt after a labrum injury ... went 12-for-29 passing in the first half against Sam Houston State for 218 yards ... had a long pass of 51 yards.

Junior College: Lettered two seasons at Butte Junior College for coach Rob Snelling ... led Butte to a 9-2 record, going 136-for-227 (59.9%) for 2,146 yards and 14 touchdowns, while rushing for five more touchdowns ... led Butte to a No. 2 ranking during the season, as the Roadrunners went 9-2 ... played in seven games as a freshman, going 52-102 (51.0%) for 575 yards and five touchdowns,

and a rushing TD.

High School: Lettered in football at Pleasant Valley High School for coach Mark Cooley ... was 147-for-263 passing for 2,064 yards and 26 touchdowns against just five interceptions as a senior ... also rushed for three touchdowns.

**Personal:** Full name is Brandt Joseph Hughes ... majoring in business.



# BRANDT HUGHES CAREER STATISTICS

<u>Year</u>	GP	C-A-I	Yds	TD	Long	.PCT	Eff.	Att	Yards	TD	Long
2019	1	12-29-0	218	0	51	.414	104.52	1	-5	0	0
Totals	1	12-29-0	218	0	51	.414	104.52	1	-5	0	0

Career Highs: Completions - 12 vs. Sam Houston State, 8/31/2019; Attempts - 29 vs. Sam Houston State, 8/31/2019; Yards - 218 vs. Sam Houston State, 8/31/2019; Long - 51 vs. Sam Houston State, 8/31/2019; Rushes - 1 vs. Sam Houston State, 8/31/2019.



12 ANTONIO HUNT
CORNERBACK
5:10\*155\*50\*R5
Lancaster, Calif.
College of the Canyons
Paraclete HS



2019 (Sophomore Season): Played in four games, earning a redshirt ... recorded two tackles on the season ... recorded a tackle against Notre Dame, and against Sam Houston State.

Junior College: Lettered in football at College of the Canyons for coach Ted lacenda ... tied for the team lead as a sophomore with four interceptions, adding 27 tackles, six breakups and a fumble recovery.

High School: Lettered in football at Paraclete High School for coach Dean Herrington ... played both ways, recording 36 tackles, one interception and 11 pass breakups as a defensive

back and seven catches for 166 yards and a touchdown, with a long of 70, on offense during his senior season.

# ANTONIO HUNT CAREER STATISTICS

 Year
 GP
 UA
 Asst
 Tcks TFLs-Yds Sks-Yds
 PBU INT-Yds
 FF
 FR-Yds

 2019
 4
 2
 0
 2
 0.0-0
 0.0-0
 0
 0-0
 0
 0-0

 Totals
 4
 2
 0
 2
 0.0-0
 0.0-0
 0
 0-0
 0
 0-0

Career Highs: Tackles - 1 vs. Sam Houston State, 8/31/19, 1 at Notre Dame, 9/14/19.



55 RADSON JANG OFFENSIVE LINE 6:1\*234\*JR\*IVL:150:RS Honolulu, Hi. Army Prep/Kamehameha HS







## 2019 (Redshirt Sophomore Season):

Saw action in four games playing offensive line and in the offensive backfield before getting injured against Wyoming and missing the rest of the season.

# 2018 (Redshirt Freshman Season):

Saw action in two games, playing center against Incarnate Word and UNLV.

2017 (Freshman Season): Redshirted.

High School: Lettered at Kamehameha High School for coach Doug Cosby ... was named First Team All-ILH as a senior center ... was named Second

Team All-State by the Honolulu Advertiser.

**Personal:** Full name is Radson Yu Sung Jang ... born on September 4, 1996 ... majoring in liberal arts.



66 JACOB JANKOVIAK

OFFENSIVE LINE
6:2\*284\*5R\*IVL

Corona, Calif.
Fullerton JC

Centennial HS



2019 (Junior Season): Played in 12 games, starting five at right guard ... started the first five games of the season ... played 440 snaps and did not allow a quarterback sack ... ranked second on the team in impact run blocking percentage at 12.2%.

Junior College: Lettered in football at Fullerton Junior College for coach Tim Byrnes ... was selected First Team All-SCFA National at offensive line ... blocked for a team that averaged 43.4 points and 492.4 YPG on offense ... played on Fullerton's undefeated national champions in 2017.

High School: Lettered in football at

Centennial High School for coach Matt Logan ... started for one of the top prep programs in Southern California.

Personal: Born on May 18, 1998 ... majoring in criminology.



85 KYLE JARVIS
TIGHT END
6-3\*231\*5R\*1UL
Antioch, Calif.
Contra Costa College
Antioch HS



**2019** (Junior Season): Played in all 12 games, playing at tight end and on special teams ... did not record a catch, but was a key part of UNM's rushing attack.

Junior College: Lettered in football at Contra Costa College for coach Patrick Henderson ... played in 10 games with 11 catches and 154 receiving yards ... started as a tackle as a freshman, playing every snap.

**High School:** Lettered in football at Antioch High School for coach John Lucido.

Personal: Born on November 27, 1997 ... majoring in liberal arts.



25 MARQUAE KIRKENDOLL SAFETY 6:0\*177\*FR\*R5 Chicago, III. Simeon HS

2019 (Freshman Season): Redshirted.

High School: Lettered in football at Simeon High School for coach Dante Culbreath ... lockdown corner who led Simeon to an 11-1 record as a senior ... born on October 8, 2000 ... also lettered in track at Simeon ... majoring in exercise science.





# 9 JORDAN KRESS WIDE RECEIVER 6:0°193°5R°1VL Loyeland, Colo. Butte College Mountain View HS



2019 (Junior Season): Started and played in all 12 games ... led the team in receptions with 28, yards with 530 yards, touchdowns with six and yards per game with 44.8 yards per game ... 22 of his 28 catches came over the final six games of the season ... twice went over 100 yards receiving, catching three passes for 122 yards and two touchdowns against New Mexico State ... scored his first UNM touchdown on a sideline toe-tapping 55-yard catch ... had a string of four straight games (Wyoming, Hawai'i, Nevada and Boise State) in which he caught exactly four passes ... had four catches for exactly 100 yards agianst Hawai'i, including a touchdown ... had four catches for 94

yards against Wyoming ... scored on a 34-yard touchdown against San Jose State ... caught touchdowns in each of the last two games of the season, one against Air Force and one against Utah State ... caught three passes in each of the final two games.

**Junior College:** Lettered two seasons at Butte Junior College for coach Rob Snelling ... led the team as a sophomore with 44 receptions for 863 yards and five touchdown ... led the team with a 30.9 average on 14 kickoff returns, including an 84-yard TD ... led the team as a freshman with 20 receptions, 429 yards and six touchdowns, also picking up 16 yards rushing.

**High School** Lettered in football at Mountain View High School for coach Bart Mayes ... earned All-Area honors from the Reporter-Herald ... also placed in the state finals in the 100m and 200m as a senior.

**Personal:** Full name is Jordan David Kress ... born May 21, 1998 ... majoring in exercise science.

# JORDAN KRESS CAREER STATISTICS

E	Year	GP	Rec	Yards	TD	Long	Att	Yards	TD	Long
								0		
	Totals	12	28	530	6	59	0	0	0	0

Career Highs: Receptions - 4 at Wyoming, 10/19/19, 4 vs. Hawai'i, 10/26/19; 4 at Nevada, 11/2/19, 4 at Boise State, 11/16/19; Yards - 122 vs. New Mexico State 9/21/19; TDs - 2 vs. New Mexico State 9/21/19; Long - 59 vs. Hawai'i 10/26/19.



5 JAMES LEWIS
LINEBACKER
6:0\*207/\*SR\*IVL
Tulsa, Okla.
Coffeyville JC/Oklahome St.
Tulsa Memorial HS

**2019** (Junior Season): Saw action in 10 games, recording four tackles ... had his biggest game of the season against New Mexico State, recording three tackles, two solo ... also had a tackle against Hawai'i.

Junior College: Lettered at Coffeyville Junior College for coach Aaron Flores ... as a freshmen a racked up 53 tackles in just nine games, including 4.5 for loss.

High School: Lettered in football at Tulsa Memorial High School for coach Ryan Reed. ... played both linebacker and running back for Tulsa Memorial ... helped Tulsa Memorial to four straight winning seasons.



**Personal:** Full name is James Franklin Lewis ... born on March 24, 1998 ... majoring in liberal arts.

# JAMES LEWIS CAREER STATISTICS

 Year
 GP
 UA
 Asst
 Tcks TFLs-Yds Sks-Yds
 PBU INT-Yds
 FF
 FR-Yds

 2019
 10
 3
 1
 4
 0.0-0
 0.0-0
 0
 0-0
 0
 0-0

 Totals
 10
 3
 1
 4
 0.0-0
 0.0-0
 0
 0-0
 0
 0-0

Career Highs: Tackles - 3 vs. New Mexico State 9/21/19.



IB JOIAH LEYVA
WIDE RECEIVER
6:[\*194\*JR\*250:R5
Carlsbad, N.M.
Carlsbad HS





New Mexico Man: October 11, 2019 vs. Colorado State.

2019 (Redshirt Sophomore Season): Did not see action.

2018 (Redshirt Freshman Season): Did not see action.

2017 (Freshman Season): Redshirted.

**High School:** Lettered in football at Carlsbad High School ... threw for 699 yards on 83-of-142 passing with three touchdowns ... also rushed for 334 yards and a touchdown ... served as his teams' punter, averaging 34.1 yards per kick.

Personal: Born on December 1, 1998 ... majoring in liberal arts.



17 EMMANUEL LOGAN-GREENE
WIDE RECEIVER
5-8\*160\*5R\*1VL
Ft. Lauderdale, Fla.
Iowa Central CC/UCF
IMG/Academy/Coconut Creek HS



2019 (Junior Season): Played in 11 games and started five at slot receiver ... was fourth on the team with 19 receptions ... amassed 193 yards with a long of 21 ... also ran the ball six times for 12 yards ... caught a career-high five passes for 60 yards against Boise State ... caught four passes against both Hawai'i and Nevada ... opened the season with just one catch over the first six games but had 18 over the final six.

**Junior College:** Lettered at Iowa Central Community College for coach Kevin Twait ... in 2018 he led the team with 66 receptions

and 766 yards, and he also added five touchdowns ... also averaged 11.8 yards per punt return and 19.3 yards per kickoff return.

**UCF:** Redshirted in 2016 and played in five games in 2017, recording five receptions for 75 yards.

High School: Lettered at IMG Academy and Coconut Creek High School.

Personal: Majoring in liberal arts ... born on August 26, 1998.

# EMMANUEL LOGAN-GREENE CAREER STATISTICS

<u>Year</u>	GP	Rec	Yards	TD	Long	Att	Yards	TD	Long
2019	11	19	193	0	21	6	12	0	6
							12		

Career Highs: Receptions - 5 at Boise State 11/16/19; Yards - 60 at Boise State 11/16/19; Long - 21 at Nevada 11/2/19; Carries - 1, six times last vs. Utah State 11/30/19; Yards - 6 at San Jose State, 10/4/19, 6 vs. Air Force 11/23/19; Long - 6 at San Jose State, 10/4/19, 6 vs. Air Force 11/23/19.



14 MICHAEL LOVETT III
CORNERBACK
6:0\*183\*5R\*1UL
Ft. Wayne, Ind.
Garden City CC
Cabrillo HS



2019 (Junior Season): Played in all 12 games, recording 15 tackles ... became UNM's primary kickoff returner at the end of the year and returned seven kickoffs for a 24.3 yard average with a long of 29 yards ... had a career-high six tackles at Nevada ... had a pair of tackles against Notre Dame, Boise State and Utah State ... returned six kickoffs for 142 yards against Air Force, with a long of 29.

Junior College: Lettered for two seasons at Garden City Community College ... had 27 tackles and a sack in 11 games as a sophomore ... had a fumble recovery against lowa Western ... Also lettered one season at Fresno

City JC, recording three tackles.

**High School:** Graduated from Cabrillo High School in Long Beach, but also attended North Side High School in Ft. Wayne and lettered there ... played under Jason Brown at Cabrillo and Ryan Hall at North Side.

Personal: Majoring in liberal arts ... born on April 14, 1996.

# **MICHAEL LOVETT III CAREER STATISTICS**

<u>Year</u>	GP	UA	Asst	Tcks	TFLs-Yds	Sks-Yds	PBU	INT-Yds	FF	FR-Yds
					0.0-0					
Totals	12	11	4	15	0.0-0	0.0-0	0	0-0	0	0-0


Career Highs: Tackles - 6 at Nevada 11/2/19.

Year	PR	Yards	Avg.	TD	Long	KOR	Yards	Avg.	TD	Long
		0								
Totals	0	0	0.0	0	0	7	170	24.3	0	29

Career Highs: Kickoff Returns - 6 vs. Air Force 11/23/19; Yards - 142 vs. Air Force 11/23/19; Long - 29 vs. Air Force 11/23/19.



# 4 SHADDRICK LOWERY SAFETY 5.9 \* 198 \* 5R \* 1VL Dania Beach, Fla. College of the Canyons American Heritage HS



**2019 (Junior Season):** Played in 12 games, mostly on special teams ... recorded one tackle on the season, coming against Boise State.

Junior College: Lettered in football at College of the Canyons for coach Ted lacenda. ... earned First Team All-SCFA honors as a sophomore, recording 41 tackles and five pass breakups ... as a freshman he recorded 38 tackles, two forced fumbles and a pass breakup.

High School: Lettered in football at American Heritage High School for coach Mike Rumph ... played both ways, recording 36 tackles, one interception and 11 pass breakups as a

defensive back and seven catches for 166 yards and a touchdown, with a long of 70, on offense during his senior season.

**Personal:** Full name is Shadrrick Pat-Levon Lowery ... born on September 14, 1997 ... majoring in liberal arts.

# SHADDRICK LOWERY CAREER STATISTICS


Year	GP	UA	Asst	Tcks	TFLs-Yds	Sks-Yds	PBU	INT-Yds	FF	FR-Yds
					0.0-0					
Totals	12	1	0	1	0.0-0	0.0-0	0	0-0	0	0-0

Career Highs: Tackles - 1 at Boise State 11/16/19.



8 DONTE MARTIN CORNERBACK 5:10\*179\*50\*1UL-R5 Oxnard, Calif. Rio Mesa HS





2019 (Redshirt Freshman Season): Started and played in all 12 games at cornerback ... was fourth on the team in total defensive snaps with 731 ... recorded 41 tackles, 2.0 TFLs for four yards, and he was second on the team with nine passes broken up ... had a career-best four passes broken up along with four tackles against San Jose State ... also had two passes broken up against Liberty and Utah State ... recorded a career-high six tackles against New Mexico State ... also had five tackles against Liberty and Nevada ... led all UNM defensive backs by limiting opposing quarterbacks to just a .464 completion percentage as opposing receivers caught just 39 of 84 throws.

**2018 (Freshman Season):** Redshirted, but did see action in the final three games of the season

**High School:** Lettered in football and track at Rio Mesa High School ... as a senior he caught 56 passes for 1,079 yards and 17 TDs, including an 88-yard in the state semifinals ... added 83 yards rushing with three more TDs ... also averaged 41.8 yards per kickoff return with two touchdowns, and he added a touchdown on an interception return ... had 38 tackles on defense with three interceptions and 10 passes broken up ... runs the 60, 100 and 200-meter, and ran a personal-best of 21.95 in the 200 last year.

# Donte Martin Career Statistics

<u>Year</u>	GP	UA	Asst	Tcks	TFLs-Yds	Sks-Yds	PBU	INT-Yds	FF	FR-Yds
					2.0-2					
Totals	12	30	11	41	2.0-2	0.0-0	0	0-0	0	0-0

Career Highs: Tackles - 6 vs. New Mexico State 9/21/19; TFLs - 2.0 at Wyoming, 10/19/19.

<u>Year</u>	PR	Yards	Avg.	TD	Long	KOR	Yards	Avg.	TD	Long
2019	0	0	0.0	0	0	2	41	20.5	0	26
Totals	0	0	0.0	0	0	2	41	20.5	0	26


Career Highs: Kickoff Returns - 1 vs. Sam Houston State 8/31/19, 1 at Notre Dame 9/14/19; Yards - 26 vs. Sam Houston State 8/31/19; Long - 26 vs. Sam Houston State 8/31/19.

**Personal:** Full name is Donte Pierre Martin ... born on January 22, 2000 ... majoring in business administration.



INKAMERON MILLER
UNEBACKER
6.2\*203\*5R\*3UL:R5
Las Cruces, N.M.
Las Cruces HS









**2019 (Redshirt Junior Season):** Played in 10 games, starting two games ... started against Sam Houston State in the opener and against Air Force ... recorded 25 tackles including 0.5 TFLs ... tied his career-high with five tackles in the opener against Sam Houston State ... also had four tackles against San Jose State ... also played on many of UNM's special teams.

**2018 (Redshirt Sophomore Season):** Played in all 12 games, earning time at both safety positions ... recorded 14 tackles on the season with 1.0 tackles for loss ... had a career-high five tackles twice, against Utah State and against Boise State ... also had a tackle for loss against Boise State ... had two tackles against UNLV and against Wyoming.

**2017 (Redshirt Freshman Season):** Played in all 12 games, mostly on special teams while getting some snaps at safety.

2016 (Freshman Season): Redshirted.

**High School:** Lettered at Las Cruces High School and coach Jim Miller in football ... also was a three-year letterman in baseball ... was named First team All-District for three seasons, and he was the 2013 Offensive Newcomer of the

Year ... was named Second Team All-State in 2015 and was a two-time MVP by NMPreps.com ... threw for 2,199 yards, completing 62.1% of his passes with 17 touchdowns and just three interceptions as a senior, leading Las Cruces to the state semifinals ... also ran for 1,542 yards and 26 touchdowns, averaging 128.5 yards per game on the ground with five 100-yard games ... threw for 1,960 yards and 20 touchdowns as a junior, completing 63.4% of his passes ... also rushed for 724 yards and five touchdowns with five 100-yard games ... sported career numbers of 6,069 yards with 63 touchdowns and a completion rate of 62% to go with 3,340 yards rushing and 36 touchdowns ... a four-time academic achievement winner (3.5 GPA or better) and took part in community service initiative such as reading at Las Cruces elementary schools and working with local veterans groups.

**Personal:** Full name is Kameron Kain Miller ... parents are Jim and Amy Miller ... has two sisters, Kaitlyn and Taylor ... born on February 16, 1998 ... earned his degree in business and is working on a master's in sports administration.

# KAMERON MILLER CAREER STATISTICS

<u>Year</u>	GP	UA	Asst	Tcks	TFLs-Yds	Sks-Yds	PBU	INT-Yds	FF	FR-Yds
2017	12	0	0	0	0.0-0	0.0-0	0	0-0	0	0-0
2018	12	9	5	14	1.0-1	0.0-0	0	0-0	0	0-0
2019	10	12	13	25	0.5-0	0.0-0	0	0-0	0	0-0
Totals	34	21	18	39	1.5-1	0.0-0	0	0-0	0	0-0

Career Highs: Tackles - 5 at Utah State 10/27/18, 5 vs. Boise State 11/16/18, 5 vs. Sam Houston State 8/31/19; TFLs - 1.0 vs. Boise State 11/16/18.



WIDE RECEIVER
5:7\*148\*FR\*R5
Las Vegas, Nev.
Desert Pines HS

2019 (Freshman Season): Redshirted.

High School: Lettered in football at Desert Pines High School for coach Tico Rodriguez ... named Class 3A First Team All-State by the state's coaches, and Honorable Mention All-State by the Las Vegas Review-Journal ... led his team in receiving both as a junior and as a senior ... also played point guard on the basketball team.

Personal: Full name is Tye Steven Johnson Moore ... born on January 16, 2001 ... majoring in secondary education.





99 DONAVAN MURPHREE
KICKER/PUNTER
6-2\*183\*50\*1UL-R5
Ft. Collins, Colo.
Fossil Ridge HS





**2019 (Redshirt Freshman Season):** Served as UNM's kickoff specialist, kicking off 55 times and recording 30 touchbacks ... recorded a .546 touchback percentage, good for 44th in the nation ... was fourth among all freshmen in the FBS in touchback percentage.

2018 (Freshman Season): Redshirted.

**High School:** Lettered in football and track at Fossil Ridge High School... was named First Team All-Conference kicker... named Second Team All-Conference wide receiver... placed 5thin the state in the 4x200m... placed fifth in conference in open 200m.

**Personal:** Full name is Donovan Chase Murphree ... parents are Mike and Susie Murphree... has one brother, Austin ... born on September 16, 1999 ... aspires to be a physical therapist... is majoring in exercise science.



70 BRAD MURPHY
OFFENSIVE LINE
6:3\*275\*JR\*150:R5
Morgan Hill, Calif.
CC of San Francisco
Valley Christian HS



**2019 (Redshirt Sophomore Season):** Did not see any action.

2018 (Sophomore Season): Redshirted.

**Junior College:** Lettered in football for one season at City College of San Francisco ... helped CCSF to an 8-3 season.

**High School:** Lettered in football at Valley Christian.

**Personal:** Full name is Bradley William Murphy ... born on June 23, 1998 ... majoring in criminology.



54 LANGSTON MURRAY NOSE TACKLE 6:2\*304\*JR\*2LRS Logansport, La. Logansport HS





**2019 (Redshirt Sophomore Season):** Played in 10 games, starting the final two at nose tackle ... recorded eight tackles on the season ... had a career-high four tackles against Air Force ... also had a pair of tackles against Hawai'i ... had single tackles against Liberty and Colorado State.

**2018 (Redshirt Freshman Season):** Saw action in 10 games, recording 13 tackles and 1.0 tackles for loss, totaling 1 yard ... had a career-best three tackles against Liberty ... had two tackles and a TFL against UNLV ... recorded two tackles three other times, against Colorado State, Fresno State and Utah State.

2017 (Freshman Season): Redshirted.

**High School:** Lettered and started for three years at Logansport for coach Kevin McGee ... named First Team All-State and First Team All-District ... helped Logansport to the Class 1A Louisiana State Championship in 2016, played in the Mercedes-Benz Superdome ... as a junior recorded 92 total tackles, 36 tackles for a loss and 7 sacks ... played on both sides of the line ... rushed for 40 yards as a Wildcat QB in the quarterfinal game of his senior year ... chose the Lobos over ULM and TCU.

**Personal:** Full name is Langston LaClark Murray ... his mother is Jamecia Murray and his grandmother is Patricia Murray ... born on April 20, 1999 ... majoring in business.

# LANGSTON MURRAY CAREER STATISTICS


	<u>Year</u>	GP	UA	Asst	Tcks	TFLs-Yds	Sks-Yds	PBU	INT-Yds	FF	FR-Yds
						1.0-1					
250400	2019	10	0	8	8	0.0-0	0.0-0	0	0-0	0	0-0
	Totals	10	7	6	13	1.0-1	0.0-0	0	0-0	0	0-0

Career Highs: Tackles - 4 vs. Air Force, 11/23/19; TFLs - 1.0 at UNLV, 10/6/18.



98 JOEY MOBLE
DEFENSIVE END
6:3\*236\*5R\*1L
Cerritos, Calif.
Fullerton JC
Los Alamitos HS





**2019** (Junior Season): Played in 11 games, recording 26 tackles, 1.0 sacks for seven yards, 3.5 TFLs for 13 yards ... forced a fumble and recovered a fumble ... had a big game against Air Force with four tackles, 2.0 tackles for losses of four yards, a forced fumble and a fumble recovery ... had a career-high five tackles against Wyoming ... had four tackles against Utah State in the finale as well as against Nevada ... had half a sack twice, against Hawai'i and Colorado State.

Junior College: Lettered at Fullerton Junior College for coach Tim Byrnes ... SC-FA's National Central Conference "Defensive Player of the Year" after registering 12.0 sacks, 51 tackles and two fumble recoveries ... also registered 18.5 tackles for loss, totaling 102 yards, and he also had three PBUs ... was named First Team All-NCC as a freshman in 2017, recording 39 tackles, 15.0 for loss, 10.5 sacks (for 64 yards), six pass breakups, a forced fumble and a fumble recovery.

**High School:** Lettered at at Los Alamitos High School for coach Ray Fenton ... was named Sunset League Defensive Lineman of the Year as a senior along with all-county.

**Personal:** Full name is Joey Gregory Noble ... is majoring in business administration ... born on April 20, 1999.

# JOEY NOBLE CAREER STATISTICS

<u>Year</u>	GP	UA	Asst	Tcks	TFLs-Yds	Sks-Yds	PBU	INT-Yds	FF	FR-Yds
2019	11	15	11	26	3.5-13	1.0-7	0	0-0	1	1-0
Totals	11	15	11	26	3.5-13	1.0-7	0	0-0	1	1-0

Career Highs: Tackles - 5 at Wyoming, 10/19/19; TFLs - 2.0 vs. Air Force, 11/23/19; Sacks - 0.5 vs. Colorado State, 10/11/19, vs. Hawai'i, 10/26/19; Forced Fumbles - 1 vs. Air Force, 11/23/19; Fumble Recoveries - 1 vs. Air Force, 11/23/19.



# II CEDRIC PATTERSON III WIDE RECEIVER 5:11\*180\*50\*1L:R5 Crosby, Texas Crosby HS



## 2019 (Redshirt Freshman Season):

Played in 12 games, catching eight passes for 198 yards and two touchdowns ... also rushed twice ... caught two passes, including a career-long 62-yard touchdown against New Mexico State ... also caught two passes against Air Force for 29 yards ... had a 38=yard touchdown against San Jose State ... caught one pass in the season finale against Utah State for 30 yards.

**2018 (Freshman Season):** Redshirted, but saw action in three games.

**High School:** Lettered in football and track at Crosby High School for coach Jeff Riorden ... caught 54 passes for

1,047 yards and 13 touchdowns as a senior ... averaged 116.3 yards receiving per game ... earned Area 21-5A All-District honors ... had a PR in track of 10.90 in the 100-meters in the Spring of 2017.

**Personal:** Born on July 13, 2000 ... graduated with a degree in psychology in a little over two years ... is working on his master's.

# CEDRIC PATTERSON III CAREER STATISTICS

Year	GP	Rec	Yards	TD	Long	Att	Yards	TD	Long
2019	12	8	198	2	62	2	1	0	5
Totals	12	8	198	2	62	2	1	0	5

Career Highs: Receptions - 2 vs. New Mexico State 9/21/19, 2 vs. Air Force 11/23/19; Yards - 72 vs. New Mexico State 9/21/19; TDs - 1 vs. New Mexico State 9/21/19, 1 at San Jose State 10/4/19; Long - 62 vs. New Mexico State 9/21/19; Rushes - 2 vs. Air Force 11/23/19; Yards - 1 vs. Air Force 11/23/19; Long - 5 vs. Air Force 11/23/19.



# 55 ELMER PAUM 105E TACKLE 6:3\*297\*5R\*1VL West Valley, Utah Mt. San Antonio JC Granger HS



2019 (Junior Season): Played in nine games, including the final eight games of the season ... recorded eight tackles on the season ... had a career-high three tackles in the season finale against Utah State ... had a single tackle in five straight games.

Junior College: Lettered at Mt. San Antonio College for coach Bob Jastrab ... as a sophomore in 2017 he recorded 26 tackles, 9.0 TFLs for 43 yards, 4.0 sacks, a blocked kick, a pass breakup and a forced fumble in earning First Team All-America and Region III First Team All-CCCAA honors ... as a freshman in 2016 he recorded 29 tackles, 8.0 TFLs for 24 yards, 4.0 sacks, two

pass breakups and one forced fumble.

**High School:** Lettered at Granger High School for coach Alex Gehrke ... played defensive line, linebacker and tight end.

Personal: Born on September 4, 1994 ... majoring in liberal arts.

# ELMER PAUNI CAREER STATISTICS

Year	GP	UA	Asst	Tcks	TFLs-Yds	Sks-Yds	PBU	INT-Yds	FF	FR-Yds
2019	9	5	3	8	0.0-0	0.0-0	0	0-0	0	0-0
Totals	9	5	3	8	0.0-0	0.0-0	0	0-0	0	0-0

Career Highs: Tackles - 3 vs. Utah State 11/30/19.




3 PATRICK PEEK
5AFETY
5:11\*212\*5R\*1ULR5
Ft. Worth, Texas
Trinity Valley JC
Aledo HS

**2019 (Senior Season):** Played in four games, starting the first four games at free safety before sitting out the remainder of the season, redshirting the year ... Recorded 18 tackles over those first four games with 1.0 TFLs for one yard ... tied his career-high with seven tackles in the season opener against Sam Houston State ... recorded six tackles in his final game of the season against Liberty.

**2018** (Junior Season): Played in 12 games, recording 25 tackles, 1.0 tackles for loss for three yards, and one forced fumble ... recorded a career-high seven tackles against Utah State with a tackle for loss and a forced fumble ... followed that up with five tackles against San Diego State ... had a four-tackle game against UNLV ... had two tackles against Incarnate Word, Wisconsin and Wyoming.





Junior College: Played for Brad Smiley at Trinity Valley Junior College ... helped Trinity Valley go 20-4 over the past two seasons, playing in all 24 games ... recorded 63 tackles in 2017, including 57 solos, with 3.0 TFLs for 10 yards, one sacks, one interception, one forced fumble and five pass breakups ... recorded 63 tackles as well in 2016, including 27 solos, with one sack, two forced fumbles, six pass breakups and five fumble recoveries ... returned a fumble 47 yards for a touchdown against Northeast Oklahoma A&M.

**High School:** Lettered at Aledo High School for coach Steve Wood ... team went 13-2 in 2015 ... named First Team All-District.

Personal: Born on August 2, 1998 ... Is majoring in liberal arts.

# PATRICK PEEK CAREER STATISTICS

<u>Year</u>	GP	UA	Asst	Tcks	TFLs-Yds	Sks-Yds	PBU	INT-Yds	FF	FR-Yds
2018	12	16	9	25	TFLs-Yds 1.0-3	0.0-0	0	0-0	1	0-0
2019	4	11	7	18	1.0-1	0.0-0	0	0-0	0	0-0
Totals	16	27	16	43	2.0-4	0.0-0	0	0-0	1	0-0

Career Highs: Tackles - 7 at Utah State 10/27/18, 7 vs. Sam Houston State 8/31/19; TFLs - 1.0 at Utah State 10/17/18, 1.0 vs. Sam Houston State 8/31/19; Forced Fumbles - 1 at Utah State 10/27/18



# 9 JERRICK REED II 5AFETY 5410\*192\*JR\*1UL Ft. Worth, Texas Trinity Valley JC Aledo HS

2019 (Sophomore Season): Played and started 10 games at safety ... recorded 51 tackles, good for fifth on the team ... also added 3.0 TFLs for six yards, one pass breakup and one interception ... opened the scoring in UNM's 55-52 win over New Mexico State with a 43-yard interception return ... added four tackles in that game ... had a career-high 10 tackles at Liberty ... followed that up with nine tackles at San Jose State, including 2.0 tackles for loss, good for five yards ... had five tackles in a game four times, against Colorado State, Hawai'i, Nevada and Utah State ... added a TFL against Nevada ... had a pass breakup against Hawai'i.

**Junior College:** Lettered in football at Northwest Mississippi for coach Benjy Parker ... recorded 71 tackles, three for loss, one sack, one fumble recovery, two interceptions and three pass breakups ... helped NWMCC to an 8-2 record.





**High School:** Lettered in football at Olive Branch for coach Tyler Turner ... as a senior had 99 tackles and seven for loss as Olive Branch went 12-2 and advanced to the third round of the 6A state playoffs ... also added seven interceptions for 271 yards and eight kickoff returns for 120 yards ... named First Team All-State by The Clarion Ledger.

**Personal:** Full name is Jerrick Jamal Reed II ... born on August 7, 2000 ... majoring in mechanical engineering.

# Jerrick reed II career statistics

Tcks TFLs-Yds Sks-Yds PBU INT-Yds FF FR-Yds 2019 10 35 16 51 3.0-6 0.0 - 01-43 0 0-0 Totals 10 35 16 51 3.0-6 0.0-01-43

Career Highs: Tackles - 10 at Liberty 9/28/19; TFLs - 2.0 at San Jose State 10/4/19; Interceptions - 1 vs. New Mexico State 9/21/19; Pass Breakups - 1 vs. Hawai'i 10/26/19; Touchdowns - 1 vs. New Mexico State 9/21/19.



94 HARSHAN SACHDEVA
DEFENSIVE END
6.4\*256\*FR\*R5
Bakersfield, Calif.
Stockdale HS



2019 (Freshman Season): Redshirted.

High School: A four-year letterwinner in football for Stockdale High School and coach Brett Shelton ... was invited to the Blue-Gray All-America Combine ... was a four-year honor roll member.


**Personal:** Born on August 14, 2001 ... is undecided on a major.



50 TETON SALTES
OFFENSIVE LINE
6:6\*322\*SR\*3VL·RS
Albuquerque, NIML
Valley HS









Academics/Non-Football: A 2016-17 and 2017-18 Lobo Scholar-Athlete ... a 2017-18 Mountain West All-Academic selection ... an extremely well-rounded individual who is self-taught in several musical instruments (guitar, piano and saxophone) ... spends each summer traveling to the Pine Ridge Indian Reservation in South Dakota to take part in the Ogala Lakota ceremony ... spent part of the spring in Washington D.C. with the Save the Children Advocacy Network, speaking on behalf of children and indigenous people to members of congress.

**2018 (Redshirt Sophomore Season):** Saw action and started in all 12 games at right tackle ... tied for the team lead in snaps among offensive linemen with 806 ... recorded a 96.7% pass blocking efficiency rating ... according to Pro Football Focus, Saltes was one of UNM's top blockers with high grades both in pass blocking and run blocking.

**2017 (Redshirt Freshman Season):** Saw action in four games before an injury ended his season ... switched from defensive line to offensive line a week before the season opener and was one of UNM's top lineman when he was lost for the year ... started at right tackle against Air Force and Fresno State, and played the majority of the game at tackle against Tulsa.

2016 (Freshman Season): Redshirted.

**High School:** Lettered at Valley High School and coach Enrico Marcelli ... also lettered in basketball and track (100m, 200m, 400m, shot put and discus) ... named Second Team 6A All-State for defensive line ... won a state title in basketball as a sophomore.

**Personal:** His parents are Fontaine Saltes and Laticia DeCory, and his stepdad is Eric Sampson ... his great uncle is former NBA star World B. Free ... has two brothers Eric and Adonis, and he has a sister, Felicia ... born on May 4, 1998 ... father played basketball at Weber State and mother played basketball at BYU and ran track at Utah State ... graduated with a degree in political science and is currently attending UNM Law School.



IS DEVIN SAMDERS

LINEBACKER

6:2\*233\*5R\*1UL

Compton, Calift

Downey HS





**2019** (Junior Season): Played in 12 games ... recorded 24 tackles, 2.0 tackles for losses of seven yards, 1.5 sacks for six yards, one forced fumble, one fumble recovery, one hurry and one blocked kick ... had a season-high four tackles against Hawai'i, including a half-tackle for a loss ... had three tackles, a sack and a blocked field goal in a 55-52 win over New Mexico State ... also had three tackles against Boise State and Colorado State ... forced a fumble in the game with Colorado State.

**Junior College:** Lettered in football at San Diego Mesa for coach Gary Watkins ... recorded 40 tackles, three sacks, two pass breakups and three fumble recoveries ... originally attended Humboldt State in 2016.

**High School:** Lettered in football at Mira Mesa for coach Gary Blevins ... also lettered in basketball.

**Personal:** Full name is Devin Damon Sanders ... born on February 17, 1998 ... majoring in liberal arts.

# DEVIN SANDERS CAREER STATISTICS

<u>Year</u>	GP	UA	Asst	Tcks	TFLs-Yds	Sks-Yds	PBU	INT-Yds	FF	FR-Yds
2019	10	7	6	13	1.0-1	0.0-0	0	0-0	0	0-0
Totals	10	7	6	13	1.0-1	0.0-0	0	0-0	0	0-0

Career Highs: Tackles - 3 vs. Liberty, 9/29/18; TFLs - 1.0 at UNLV, 10/6/18



94 MIDREW SHELLEY
KICKER
6:1\*186\*JR\*2L:R5
Albuquerque, N.M.
Eldorado HS







**Academics:** 2018 Mountain West All-Academic selection.

# 2019 (Redshirt Sophomore Season):

Kicked in all 12 games, going 25-for-30 on extra points and 12-for-16 on field goals, including a 52-yarder at Liberty ... led the Lobos with 61 points ... scored 15 points, going 4-for-4 on field goals with a long of 44 yards in the opener against Sam Houston State ... was perfect against New Mexico State, going 7-for-7 on extra points and 2-for-2 on field goals against New Mexico State in a 55-52 win ... hit from 48 and 49 yards in that game ... hit from 52 yards against Liberty, making him 7-for-

7 on the season ... hit a 49-yarder on the road at Nevada.

2018 (Redshirt Freshman Season): Won starting kicker job out of camp, and kicked in all 12 games, going 34-for-39 on extra points and 7-for-8 on field goals ... made his first six collegiate field goals, including a career-long 53-yarder at Utah State ... banged home a 43-yard kick in the second quarter against UNLV the week after he was officially placed on scholarship ... also hit from 41 against San Diego State.

2017 (Freshman Season): Redshirted.

**High School:** Lettered in football at Eldorado for coach Charlie Dotson ... kicked a 38-yard walk-off field goal at Las Cruces to lead Eldorado to a 44-42 win and send the Eagles to the state title game.

**Personal:** Full name is Andrew Desmond Shelley ... born on February 17, 1999 ... majoring in mechanical engineering.



# ANDREW SHELLEY CAREER STATISTICS


<u>Year</u>	GP	XP-XPA	FG-FGA	Lg	Blk	KOs	Yards	Avg	TB	TB%	OB
2018	12	34-39	7-8	53	0	0	0		0		0
2019	12	25-30	12-16	52	0	0	0		0		0
Totals	24	59-69	19-24	53	0	0	0		0		0


Career Highs: Field Goals - 4 vs. Sam Houston State 8/31/19; Attempts - 4 vs. Sam Houston State 8/31/19; Long - 53 at Utah State, 10/27/18; Extra Points - 8 vs. Incarnate Word, 9/1/18; Extra Point Attempts - 9 vs. Incarnate Word, 9/1/18.



46 BRANDON SHOOK
LINEBACKER
6:2\*220\*JR\*IL-R5
Simi Valley, Calif.
College of the Canyons
Westlake HS







**Academics:** 2018 Mountain West All-Academic selection.

## 2019 (Redshirt Junior Season):

Played in 12 games, starting one ... he recorded 21 tackles on the season, one forced fumble and two quarterback hurries ... had a season-high five tackels against New Mexico State, along with a forced fumble and two quarterback hurries ... had four tackles against Notre Dame and Boise State ... earned the start against Air Force, recording a pair of tackles.

# **2018 (Redshirt Sophomore Season):** Played in all 12 games, recording 40

tackles, 3.5 tackles for loss for 26 yards, 2.0 sacks for 17 yards, and two forced fumbles ... recorded a career-high 14 tackles, the most by a Lobo in 2018, against Boise State, adding a sack for eight yards in that game ... recorded three tackles, a tackle for loss and a forced fumble in his first Lobo game, against Incarnate Word ... had two tackles, a sack and a forced fumble in 50-14 win over UNLV ... had seven tackles including a half-tackle for loss against Air Force ... finished the year off with a five-tackle game against Wyoming.

2017 (Sophomore Season): Redshirted.

Junior College: Lettered for one season at College of the Canyons for coach Ted lacenda ... played linebacker, seeing action in all 11 games for the 5-6 Cougars ... recorded 32 tackles, good for a tie for eighth on the team ... had 8.5 tackles for losses totaling 31 yards, 5.0 sacks for 23 yards, two passes broken up, a fumble recovery and a blocked kick ... recovered a blocked punt for a 16-yard touchdown.

**High School:** Lettered at Westlake High School for coach Tony Henney ... a two-time All-CIF performer ... recorded 102 tackles as a senior with 21.0 tackles for loss ... also added 13.0 sacks, one pass broken up, two forced fumbles and a blocked punt ... recorded 70 tackles as a junior with 5.0 tackles for loss ... added 4.0 sacks, two forced fumbles and two fumble recoveries.

**Personal:** His full name Brandon Alan Shook ... his parents are Alan and Christa Shook ... has two brothers, Tyler and Trevor ... born on December 14, 1997 ... graduated with a degree in criminology and is working on a master's.

# Brandon Shook Career Statistics

<u>Year</u>	GP	UA	Asst	Tcks	TFLs-Yds	Sks-Yds	PBU	INT-Yds	FF	FR-Yds
2018	12	24	16	40	TFLs-Yds 3.5-26	2.0-17	0	0-0	2	0-0
2019	12	13	8	21	0.0-0	0.0-0	0	0-0	1	0-0
Totals	12	24	16	40	3.5-26	2.0-17	0	0-0	2	0-0

Career Highs: Tackles - 14 vs. Boise State, 11/16/18; TFLs - 1.0 vs. Boise State 11/16/18, 1.0 at UNLV, 10/6/18, 1.0 vs. Incarnate Word, 9/1/18; Sacks - 1.0 at UNLV, 10/6/18; Forced Fumbles - 1 at UNLV, 10/6/18, 1 vs. Incarnate Word, 9/1/18, 1 vs. New Mexico State 9/21/19.



# 05 JUSTICE SPATES OFFEISIVE LINE 6.5\*276\*50\*R5 Pacolma, Calif. College of the Canyons Chaminade HS



**2019 (Sophomore Season): S**aw action in just one game, in the season finale against Utah State, and earned a redshirt for the season.

Junior College: Lettered at College of the Canyons for one season for coach Ted lacenda ... helped anchor an offensive line that averaged 33.6 points per game and threw for nearly 300 yards per game on the way to a 10-1 record ... ranked by GridironRR.com as one of the top 20 JC tackles not signed in the early period.

**High School:** Lettered at Chaminade High School for coach Ed Croson ... helped Chaminade to an 8-4 record as

a senior, earning all-conferece honors.

**Personal:** Full name is Justice Steele-Lamar Spates ... born on December 17, 1998 ... majoring in psychology.



64 KYLE STAPLEY

OFFENSIVE LINE
6:3\*298\*5R\*2VL

Morgan, Utah
Snow College
Morgan HS




8 TEVAKA TUIOTI

QUARTERBACK
6:2\*194\*JR\*2VL-2R5
Long Beach, CalifLa Mirada HS










**2019** (Junior Season): Started and played in all 12 games as the starting center ... led the Lobos with 850 snaps played ... recorded a 99.1% snap efficiency, hitting 849 of 856 snaps ... had a pass blocking efficiency of 99.1% ... allowed six total pressures, the best among UNM linemen.

**2018 (Sophomore Season):** Started and played in all 12 games as the starting center ... led the Lobos with 812 snaps ... recorded a 99.1% snap efficiency, hitting 808 of 812 snaps ... had a pass blocking efficiency of 97.5% ... was UNM's lone regular offensive lineman to not record a penalty.

Junior College: Spent two seasons at Snow College for coach Paul Peterson ... redshirted in 2016 and lettered in 2017 ... blocked for a team that averaged 452.4 yards of offense, averaging 37.2 points per game ... stapley helped block for NJCAA All-America running back D'Arman Notoa ... led Snow to the El Toro Bowl and a No. 6 national ranking.

**High School:** Lettered at Morgan High School for coach Kovi Christensen ... a two-time all-conference lineman who graduated in 2014 ... named to the Utah 3A All-State team.

**Personal:** Served an LDS Mission ... born on November 20, 1995 ... graduated with a degree in business administration ... currently working on his master's in business administration.





**Academics:** A 2016-17 and 2017-18 Lobo Scholar-Athlete ... named a 2017 Mountain West All-Academic selection ... joined Teton Saltes in the spring of 2020 meeting with New Mexico legislators regarding mental health initiatives for student-athletes in the state of New Mexico.

2019 (Redshirt Junior Season): Played in nine games with seven starts ... threw for 1,460 yards on 102-of-195 passing with seven touchdowns and six interceptions ... also rushed for 262 yards on 52 carries ... had his best game in week three, his first start of the season, throwing for 355 yards and rushing for 59 against New Mexico State ... was 16-for-28 passing with three touchdowns ... the 355 yards passing was a career-high ... nearly hit 300 yards against, throwing for 293 on 23-of-40 passing with a pair of touchdowns against Hawai'i ... followed that up with a 19-for-36 night for 237 yards against Nevada ... rushed for 79 yards on just eight carries against Air Force in his final game of the season.

2018 (Redshirt Sophomore Season): Earned a medical redshirt, but saw action in three games, all starts before suffering a season-ending injury against Liberty ... was 24-for-43 passing for 439 yards and five touchdowns with a long of 69 ... picked up a win in the season opener against Incarnate Word, throwing for 327 yards, going 13-for-21 passing with four touchdowns and a long of 69

yards ... also rushed 11 times for 54 yards and a touchdown ... drove UNM to a touchdown on the opening drive at Wisconsin, becoming the first quarterback to do that against the Badgers in four seasons, but left that game in the second quarter after an injury ... was 5-for-8 passing for 55 yards and a touchdown against Wisconsin ... returned for the contest with Liberty, throwing for 57 yards before suffering a broken collar bone that ended his season.

**2017 (Redshirt Freshman Season):** Saw action in eight games with one start ... went 57-for-118 passing with four touchdowns, throwing for 705 yards ... also rushed for 142 yards on 28 carries with a touchdown ... saw his first extended action, coming in with UNM down 25 points and he led UNM to a near miracle comeback against New Mexico State, going 10-for-19 for 151 yards and two touchdowns ... also threw for a two-point conversion as well ... came in in relief against Fresno State and had a career-high 200 yards on 13-of-24 passing ... threw for 84 yards with a touchdown in another near comeback against Colorado State ... threw for 47 yards in his only start, against Wyoming ... ended the season by throwing for 156 yards on 10-for-20 and a touchdown against San Diego State.

2016 (Freshman Season): Redshirted.

**High School:** Lettered at La Mirada High School and coach Mike Moschetti ... multi-threat option for La Mirada, playing quarterback, receiver and punter while serving as a kick returner and punt returner ... was Named Daily News First Team All-Area.

**Personal:** Full name is Tevakatogia Salanoa-Tuioti ... parents are Faafoi and Jackie Tuioti ... has four brothers, Jacob, Juijan, Navy and Lawrence, and two sisters, Tuki and Hia ... birthday is August 21, 1998 ... majoring in general engineering.

# TEVAKA TUIOTI CAREER STATISTICS

<u>Year</u>	GP	C-A-I	Yds	TD	Long	.PCT	Eff.	Att	Yards	TD	Long
		57-118-6									
2018	3	24-43-2	439	5	69	.558	170.6	15	100	1	28
2019	9	102-195-6	1460	7	62	.523	120.9	52	262	0	48
Totals	20	183-356-14	2604	16	69	.514	118.5	43	242	2	34

Career Highs: Completions - 13 vs. Incarnate Word, 9/1/2018, 13 at Fresno State 10/14/17; Attempts - 24 at Fresno State 10/14/17; Yards - 327 vs. Incarnate Word, 9/1/2018; Long - 69 vs. Incarnate Word, 9/1/2018; TDs - 4 vs. Incarnate Word, 9/1/2018; Rushes - 11 vs. Incarnate Word, 9/1/2018; Yards - 62 vs. Colorado State 10/20/17; Long - 34 vs. Utah State 11/4/17; TDs - 1 vs. Incarnate Word, 9/1/2018, 1 vs. Utah State 11/4/17.




7 ANSELEM UMEH
WIDE RECEIVER
5-11\*175\*SR\*3L-RS
Bellflower, Calif.
St. John Bosco HS


**New Mexico:** A top prep receiver with solid hands ... a 2016-17 and 2017-18 Lobo Scholar-Athlete ... a 2017 and 2018 Mountain West All-Academic selection.

**2018 (Redshirt Sophomore Season):** Saw action in 11 games, recording 16 receptions for 316 yards and two touchdowns, with a long of 56 yards ... among receivers that lettered, he led the team with a 28.7 yard per catch ... had a









career-high three receptions for 77 yards against Air Force, including one catch for a career-long 56 yards ... recorded touchdowns against San Diego State (12 yards) and UNLV (26 yards) ... had two catches in five different games, against Incarnate Word, Wisconsin, New Mexico State, Colorado State and Fresno State.

**2017 (Redshirt Freshman Season):** Saw action in 10 games, catching three passes for 59 yards ... his first career catch went for a 14-yard touchdown against Boise State on ESPN ... had a pair of catches against Fresno State, including a career-long 23 yard catch.

2016 (Freshman Season): Redshirted.

**High School:** Lettered at St. John Bosco High School ... caught 28 passes as a senior for 540 yards and five touchdowns as a senior ... had a long of 49 yards as he averaged 19.3 yards per catch ... caught 29 passes as a junior for 536 yards and four touchdowns.

**Personal:** Parents are Cyprian and Peace Umeh ... has a brother, Osborn, and three sisters, Nelly, Lovet and Joy ... birthday is December 12, 1997 ... majoring in nursing.

# ANSELEM UMEH CAREER STATISTICS

<u>Year</u>	GP	Rec	Yards	TD	Long	Att	Yards	TD	Long
2017	10	3	59	1	23	0	0	0	0
2018	11	16	316	2	56	0	0	0	0
2019	12	21	272	0	40	0	0	0	0
Totals	33	40	647	3	56	0	0	0	0

Career Highs: Receptions -6 vs. Hawai'i 10/26/19; Yards - 92 vs. Hawai'i 10/26/19; TDs - 1 vs. San Diego State, 11/3/2018, 1 at UNLV, 10/6/2018, 1 at Boise State 9/14/17; Long - 52 at Colorado State, 10/13/2018.

5 DAEVON VIGILANT
RUNNING BACK
5.9\*181\*JR\*2UL-2R5
Compton, Calif.
Downey HS









Academics: A 2016-17 and 2017-18 Lobo Scholar-Athlete.

**2019** (Double Redshirt Sophomore Season): Played in 10 games, missing just the final two ... rushed for 53 yards on 17 carries ... also added four receptions for 11 yards ... had 19 yards on three carries against Notre Dame ... also had 14 yards on three carries with his only touchdown of the season, against New

Mexico State.

2018 (Double Redshirt Freshman Season): Played in 10 games, tying for the fourth-most rushing yards on the team with 185 yards on 43 carries, with two touchdowns with a long of 24 yards ... also caught three passes for 31 yards with a long 24 yards ... rushed for a career-best 67 yards and a touchdown on just 12 carries against Air Force ... had a career-long run of 24 yards ... caught a career-best two passes against Utah State for 27 yards ... rushed for 45 yards against San Diego State ... had 23 yards and a touchdown against Boise State on just seven carries.

**2017** (Redshirt Freshman Season): Played one game, the season opener, before suffering a season-ending injury ... rushed four times for three yards against Abilene Christian.

2016 (Freshman Season): Redshirted.

High School: Lettered at Downey High School for coach Jack Williams ... named Offensive MVP of the San Gabriel Valley League ... also named All-CIF and was named Second Team All-State ... named to the California Dream Team ... rushed for 1,201 yards in 10 games as a senior, a 120.1 yards per game average ... scored 13 rushing touchdowns and had five 100-yard games ... added eight catches for 156 yards ... as a junior, rushed for 1,873 yards in 14 games, a 133.8 yards per game average ... averaged 8.8 yards per carry as a junior and scored 12 touchdowns and he had 11 100-yard games ... also caught 12 passes for 193 yards.

**Personal:** Full name is Daevon Tristan Vigilant ... parents are Sherman Vigilant and Shawna Stevens ... has a brother, Donovan ... birthday is January 2, 1998 ... majoring in liberal arts.

# DAEUON VIGILANT CAREER STATISTICS

<u>Year</u>	GP	Att	Yards	TD	Long	Rec	Yards	TD	Long
2017	1	4	3	0	3	0	0	0	0
2018	10	43	185	2	24	3	31	0	24
2019	10	17	53	1	15	4	11	0	6
Totals	21	64	241	3	24	7	42	0	24

Career Highs: Rushes - 12 at Air Force 11/10/18; Yards - 67 at Air Force 11/10/18; TDs - 1 at Air Force 11/10/18, 1 vs. Boise State 11/17/18; 1 vs. New Mexico State 9/21/19; Long - 24 at Air Force 11/10/18; Receptions - 2 at Utah State 10/27/18; Yards - 27 at Utah State 10/27/18; Long - 24 at Utah State 10/27/18.



# 83 BLAKE WELLS WIDE RECEIVER 5-11\*189\*JR\*RS Clovis, Calif. College of the Sequoias Buchanan HS

2019 (Junior Season): Redshirted.



Junior College: In his two-year career at the College of the Sequoias, caught 60 passes for 823 yards and seven touchdowns ... caught 20 passes as a sophomore, third on the team ... tied for the team lead with four touchdowns and was second on the team with 325 yards receiving ... also scored on his only carry, an 11-yard touchdown run ... added a pair of twopoint conversions, punted once for 22 yards and also returned a punt ... as a freshman he was second the team with 40 receptions, and he was second on the team with 498 yards ... he also was second on the team with three

touchdown catches ... had a career-high seven catches for 132 yards against Sierra College ... caught at least four passes in each of his last seven games of his freshman season.


**High School:** Lettered in football and baseball at Buchanan High School in Clovis, Calif. ... played football for coach Matt Giordano.


**Personal:** Full name is Blake Michael Wells ... born on February 12, 1999 ... majoring in liberal arts.




88 MARCUS WILLIAMS
TIGHT END
6:3\*228\*SR\*3VL
Rio Rancho, N.M.
Cleveland HS









**2019** (Junior Season): Led all Lobo tight ends, and he was second on the team with 26 receptions and 428 yards ... also had one touchdown and a long reception of 42 yards ... caught at least one pass in 10 of 12 games ... had a career-high six receptions against Nevada for 74 yards ... also had five receptions for 58 yards against Colorado State ... had his only touchdown of the season against Utah State in the season finale.

**2018** (Sophomore Season): Led all Lobo tight ends with 13 receptions for 138 yards and three touchdowns ... caught a career-high three passes for 32 yards with a touchdown against Liberty ... his first two catches of the season went for touchdowns of 33 and 10 yards against Incarnate Word ... had two catches against Wisconsin and two against Utah State.

**2017 (Freshman Season):** Played in all 12 games, catching one pass for 27 yards ... had his lone reception against Colorado State.

**High School:** Lettered at Cleveland High School for coach Heath Ridenour ... caught a team-best 56 passes for a team-high 967 yards and 13 touchdowns as a senior ... recorded 55 tackles as a defensive back with six interceptions for 142 yards ... caught a team-best 35 passes for a team-high 639 yards and nine touchdowns as a junior ... recorded 39 tackles as a defensive back with 4.0 tackles for loss with two interceptions ... started for the 2015 New Mexico State Champions.

**Personal:** Full name is Marcus Nathaniel Williams ... parents are Michael and Diedra Williams ... has a brother, Michael, and a sister, Courtney ... born on March 25, 1998 ... majoring in business management.


# MARCUS WILLIAMS CAREER STATISTICS


ŀ	<u>Year</u>	GP	Rec	Yards	TD	Long	Att	Yards 0 0 0	TD	Long
	2017	12	1	27	0	27	0	0	0	0
	2018	10	13	138	3	33	0	0	0	0
	Totals	22	14	165	3	33	0	0	0	0

Career Highs: Receptions - 3 vs. Liberty, 9/29/2018; Yards - 43 vs. Incarnate Word, 9/1/2018; TDs - 2 vs. Incarnate Word, 9/29/2018; Long - 33 vs. Incarnate Word, 9/29/2018.




68 HAYDEN WILSON OFFENSIVE LINE 6.5 \* 288 \* JR \* 250 RS Rio Rancho, N.M. Cleveland HS









2018 (Redshirt Freshman Season): Did not see action.

2017 (Freshman Season): Redshirted.

High School: Lettered in football at Cleveland High School ... was a part of Cleveland's 2015 state championship team ... named First Team All-State at offensive line by the NMHSCA.

Personal: Born on October 9, 1998 ... majoring in business.




26 nic wilson CORNERBACK 5:10 \* 178 \* 50 \* 150:RS San Bernardino, Calif. Cajon HS

2019 (Redshirt Freshman Season): Played in just the season opener before suffering a season-ending injury.

2018 (Freshman Season): Redshirted.

High School: Participated in Track and Football at Cajun High School... won the Citrus Belt League title in 2016... was named first-team All-Citrus Belt League... was a scholar athlete from 2015 -2017.

Personal: Full name is Nicolas Freddrick-Lee Wilson... parents are Kelly Smith and Stan Wilson... has one sibling, Brooklyn Wilson ... born on April 18, 1999 ... ...majoring in psychology.







45 JOSH WOISIN LINEBACKER 5:10 \* 216 \* JR \* 250:R5 Albuquerque, N.M. La Cueva HS







2019 (Redshirt Sophomore Season): Did not see any action.

2018 (Redshirt Freshman Season): Did not see any action.

2017 (Freshman Season): Redshirted.

High School: Lettered in football at La Cueva High School ... rushed for 982 yards on 152 carries with 15 touchdowns as a senior at La Cueva ... averaged 98.2 yards per game and had three 100-yard games ... also added five catches for 40 yards with a touchdown.

Personal: Full name is Joshua Williams Woisin ... his birthday is February 22, 1999 ... majoring in liberal arts.





# 57 KEITH ALVARADO 11T | 6-2 | 251 | FR | H5 Albuquerque, N.M. | Eldorado HS

### HIGH SCHOOL

- \*Lettered in football and baseball at Eldorado High School.
- Recorded 26 tackles, 3.0 sacks and one pass deflected. Also caught one pass during his senior season.
- \*Was a terrific pitcher, recording a 2.66 ERA and eight wins in his career.



75 LEKE ASENUGA
OL | 6-2 | 306 | FR | HS
Richmond, Texas | George Bush HS

#### **HIGH SCHOOL**

- \*Lettered in football at George Bush High School for coach Allen Aldridge.
- \*Prior to Bush he played at Foster High School
- \*Named 20-6A First Team All-District as an offensive

lineman in 2019 and 2018.

- \*Named to VYPE Houston's Top 100 Collegiate Prospects List.
- \*Listed by The Houston Chronicle as the No. 30 OL prospect in Texas.



# **59 WALTER BACA OL | 6-1 | 261 | FR | H5**Los Lunas, N.M. | Los Lunas HS

# **HIGH SCHOOL**

- \*Lettered in football, wrestling, track & field and tennis at Los Lunas High School.
- \*Played for coach Jeremy Maupin and was a teammate of fellow Lobo Bryce Santana.
- \*Was named First Team 5A All-State by the NMAA in 2019.
- \*Picked up eight wins in tennis his senior season.



# 72 JER'MARQUES BAILEY OL | 6-6 | 320 | FR | H5 Humble, Texas | Atascocita HS

## **HIGH SCHOOL**

- \*Lettered in football at Atascocita High School for coach Craig Stump.
- \*Helped Atascocita to a No. 51 national ranking in 2019, No. 12 in the state of Texas, going 12-2, 8-0 in district

play.

- \*Also played his first two years at Aldine Nimitz (Soph.) and Cedar Hill (Fr.)
- \*Earned votes for VYPE Houston's Preseason Offensive Lineman of the Year.
- \*Earned First Team 22-6A All-District as a senior and Second Team 22-6A All-District as a junior.



# **90 OJ BARTLEY DL | 6-2 | 275 | FR | H5**Stockton, Calif. | Edison HS

#### HIGH SCHOOL

- \* Lettered in football at Lathrop High School for coach Booker Guyton.
- \*Helped Lathrop go 9-2, including a league title with an undefeated 4-0 record.
- \*Recorded 60 tackles (31 solo) as a senior, including 3.0 sacks.
- \*Also carried the ball in short-yardage situations, scoring three times on three carries
- \*Named Blackhat Athlete of the Week after scoring three TDs in the section D1 quarterfinal.



# **31 MATHIAS BERTRAM 5 | 6-1 | 165 | FR | H5**Albuquerque, N.M. | Sandia HS

## **HIGH SCHOOL**

- \* Lettered in football and track and field at Sandia High School.
- \*Played football for coach Chad Adcox
- \*Helped Sandia qualify for the 2019 5A state playoffs.
- \*Brother Ben is a defensive end on the Lobo team.



# 74 GREG BROWN II OL | 6-1 | 272 | FR | H5 Pearland, Texas | Shadow Creek HS

# HIGH SCHOOL

- \* Lettered in football at Shadow Creek High School for coach Brad Butler.
- \*Helped Shadow Creek to a 16-0 record and the 5A Division 1 state title in just its second year of varsity football.
- \*As a junior Shadow Creek went 15-1, losing in the state title game.
- \*Named First Team All-District 10 as an offensive lineman.



# 

## HIGH SCHOOL

- \* Lettered in football at Rio Rancho High School for coach David Howes, who is now UNM's safeties coach. \*Also lettered in baseball.
- \*Was named the 6A New Mexico Gatorade Player of the

Year as well as First Team All-State

- \*Threw for 1,985 yards, completing 58.9 percent of his passes with 22 touchdowns.
- \*Rushed for 1,430 yards on just 189 carries with 21 touchdowns.



**16 TAVIAII COMB5 5 | 6-2 | 190 | FR | H5**Amarillo, Texas | Randall HS

#### HIGH SCHOOL

- \*Lettered in football at Amarillo High School for coach Gaylon Selmon.
- \*Named First Team All-District 5-5A as a safety and All-District 3-5A by Amarillo.com
- \*Bounced back his senior year after suffering a season-ending injury on the opening kickoff of his junior year.
- \*Also lettered in track and field.



80 RYAII COSPER

WR | 6-3 | 187 | FR | H5

Albuquerque, N.M. | Hope Christian HS

### HIGH SCHOOL

- \*Lettered in football, basketball and track at Hope Christian, playing football for coach Fernando Salinas.
- \*Named First Team 3A All-State as a wide receiver.
- \*Caught 63 passes for 1,094 yards and 11 touchdowns

with a long of 68 yards.

\*Also picked off three passes as a defensive back as a senior.



71 BEII DAUIS

OL | 6-3 | 293 | 5R | TR

Elk Grove, Calif. | Minnesota/American
River College/Elk Grove HS

## JUNIOR COLLEGE

- \*Played at Minnesota for three seasons under head coach P.J. Fleck, playing in 2018 and 2019, and redshirting in 2017.
- \*Saw action in nine games over his career at Minnesota.
- \*Lettered for one season at American River College, where he was a starter and helped ARC to a state title game.

### HIGH SCHOOL

- \*Lettered in football at Elk Grove High School for coach Chris Nixon.
- \*Helped Elk Grove to a 13-1 record as a senior and a state ranking of No. 13.



**39 KYLER DRAKE DE | 6-4 | 234 | FR | H5**San Bernardino, Calif. | Carter HS

### HIGH SCHOOL

- \*Lettered in football for coach Justin Randall.
- \*Recorded 101 tackles, including 73 solos including 12.0 tackles for loss.
- \*Added 3.5 sacks and a fumble recovery.



# **82 AUSTIN ERICKSON WR | 6.0 | 163 | FR | HS**Albuquerque, N.M. | Manzano HS

### HIGH SCHOOL

- Lettered in football for coach Phillip Martinez.
- \*Caught 81 passes over his junior and senior seasons for 1,483 yards and 17 touchdowns.
- \*Added 482 yards over those two seasons with four

touchdowns.

\*Also played defensive back as a senior, recording four interceptions and averaging 38.5 yards per kickoff returns.



# 28 JOSH FOLEY WR | 5-10 | 211 | 50 | TR Rio Rancho, N.M. | New Mexico State/ Rio Rancho HS

Previous to UNM: Lettered for one season and redshirted for one at New Mexico State ... played in two games in 2019, playing against Alabama and Central Michigan ... rushed for a team-high 51 yards on seven carries with

a long of 22 against No. 1 Alabama ... also played against Central Michigan ... in 2018 he saw action in two games, Alcorn State and BYU, and earned a redshirt for the season.

High School: Played three years of varsity football at Rio Rancho ... named the 2016-17 New Mexico Gatorade Player of the Year and totaled 2,086 rushing yards with 41 touchdowns his senior season ... added 22 receptions for 352 yards and five touchdowns in 2016 ... won the 2016 6A High School Football State Championship ... logged 1081 rushing yards and 15 touchdowns with 437 receiving yards and four touchdowns over nine games as a junior ... finished his career with 20 tackles including three sacks for a loss of 25 yards ... took an interception back 101 yards for a touchdown as a senior ... was a four-year track and field varsity athlete ... won back-to-back (2015-16) 6A State Championships in the 100-meter hurdle.

**Personal:** Son of Dan and Deborah Foley ... Has two older brothers, Tim and Tristen, and a younger sister, Hannah ... Father Dan played football at Western New Mexico while brother Tim played at New Mexico for three seasons and Eastern New Mexico and Tristen played football at Pima CC ... Majoring in Marketing.



91 ADAM GAY

DE | 6-5 | 284 | 5R | TR

Albuquerque, N.M. | N.M. Highlands/
Volcano Vista HS

**JUNIOR (2019):** Played in 10 games, recording nine tackles, 2.0 TFLS and 0.5 sacks ... also added one quarterback hurry.

SOPHOMORE (2018): The defensive lineman had nine tackles (two for a loss) and 0.5 sacks for the Cowboys ... His shared sack came on the road against Texas A&M-Kingsville.

FRESHMAN (2017): Played in four games and had two tackles for the Cowboys.

**HIGH SCHOOL:** Played football at Volcano Vista High School (Albuquerque, New Mexico) and coach Chad Wallin ... Also lettered in swimming.



67 ISAAK GUTIERREZ OL | 6-2 | 305 | 50 | JC Eureka, Calif. | Butte College/Eureka HS

Junior College: Played at Butte College for one season for head coach Brian Snelling ... helped Butte go 8-3 and win the Gridiron Classic Bowl 38-28 over College of the Sequoias ... started at center and was named first team all-league.

**High School:** Lettered in football at Eureka High School for coach Jason White ... helped Eureka to back-to-back undefeated regular seasons his final two years, including a trip to the state semifinals as a senior ... earned all-conference honors as a senior.



41 DION HUNTER

LB | 6-2 | 241 | FR | H5

Rio Rancho, N.M. | Rio Rancho HS

**High School:** Lettered at Cleveland High School for coach Heath Ridenour ... named First Team All-State by the NMHSCA and First Team All-Metro by the Albuquerque Journal ... also named First Team All-State by USA Today ... helped Cleveland High to a state title as a fresh-

man in 2015 and to a finals appearance in 2018 as a senior, going 12-1.



# 29 DONALD JONES CB | 6-0 | 163 | FR | H5 Baton Rouge, La. | Broadmoor HS

HIGH SCHOOL

- \* Lettered in football at Broadmoor High School for coach Elliott Wilkins.
- \*Also lettered in men's basketball and track and field.
  \*Was named honorable mention both as a receiver and

a corner in District 5-5A.

\*A three-time state champion in the triple jump.



# 25 NATHANIEL JONES RB | 5-11 | 203 | FR | H5 Bellflower, Calif. | St. John's Bosco HS

#### HIGH SCHOOL

- \* Lettered in football at St. John's Bosco High School for coach Jason Negro, helping it to a 13-1 record and a No. 1 state ranking.
- \*Played at prep powerhouse that won state title, with nine of 13 wins coming against Top 100 ranked schools.
- \*Rushed for 598 yards on 103 carries, scoring 5 touchdowns with a long run of 63 yards as a senior.
- \*Names Second Team All-Orange County by the Orange County Register.



# 89 CONNER KINSLOW TE | 6-4 | 226 | FR | H5 Flushear, Texas | Obra D. Tompkins HS

#### **HIGH SCHOOL**

- \* Lettered in football at Obra D. Tompkins High School for coach Todd McVey.
- \*Caught 13 passes for 250 yards and three touchdowns.
- \*Named First Team All-District 19-6A at tight end.



# 49 ELIJAH LASH DE | 6-3 | 261 | FR | HS Walnut Creek, Calif. | Las Lomas HS

### HIGH SCHOOL

- \* Lettered in football at Las Lomas High School for coach Doug Longero.
- \*Was named first team all-league as both a defensive end and a running back.
- \*Recorded 16.5 sacks as a senior as Las Lomas went 11-2.
- \*Named Sportsmag.com's Player of the Week after scoring two touchdowns on offense and recording eight on defense with a sack.



# **30 RAY LEUTELE LB | 5-11 | 217 | FR | H5**Anaheim, Calif. | Mater Dei HS

### **HIGH SCHOOL**

- Lettered in football at Mater Dei for coach Bruce Rollinson.
- \*Helped Mater Dei to a 12-1 record and a national ranking of No. 2
- \*Recorded 72 tackles, 6.0 sacks, 6 QB hurries and three interceptions as a senior.
- \*Named second team all-state as a linebacker by MaxPreps as well as Second Team All-Southern Section.



vear.

**47 JARED LONG P | 6-1 | 185 | FR | H5**Albuquerque, N.M. | Del Norte HS

#### HIGH SCHOOL

- \*Attended UNM but was not a member of the football program his first year.
- \*Lettered in soccer at Del Norte High School.
- \*Scored three goals and added two assists for his senior



**69 ANTHONY PANTO 0L | 6-5 | 205 | FR | H5**Roswell, N.M. | Goddard HS

#### HIGH SCHOOL

- \*Lettered in football and basketball at Goddard High School
- Played football for coach Tom Beason.
- Was named 5A Second Team All-State by the NMAA.
- \*Helped Goddard to the state 3A semifinals.



# 47 CALEB MARRA TE | 6-4 | 208 | FR | H5 Albuquerque, N.M. | La Cueva HS

#### HIGH SCHOOL

- \*Lettered in football at La Cueva High School for coach Brandon Back.
- \*Also lettered in basketball and track and field.
- \*Was mostly a blocker but caught seven passes for 89

yards and a touchdown.



# **22 DARIUS MCCRAY 5 | 5-11 | 218 | FR | H5**Fresno, Calif. | Washington Union HS

#### HIGH SCHOOL

- \*Lettered in football at Washington Union High School for coach Art Francis.
- \*Helped Washington Union to a 11-2 record and a perfect 4-0 district mark.
- \*Rushed for 542 yards on just 55 carries, averaging 9.9 yards a carry as a senior with six rushing TDs and 16 total TDs.
- \*Also caught 26 passes for 631 yards and 19 touchdowns.
- \*Also lettered in track at Washington Union, specializing in the 100-meter.



**58 CODY MOON NT | 6-2 | 196 | FR | H5**Albuquerque, N.M. | Volcano Vista HS

## **HIGH SCHOOL**

- \*Lettered in football at Volcano Vista High School for coach Chad Wallin.
- \*Recorded 61 tackles, including 39 solos.
- \*Added 3.0 sacks and two passes defended.



# 27 QUINN POTT5 5 | 6-0 | 200 | FR | H5 Compton, Calif. | Dominguez HS

#### HIGH SCHOOL

- \*Lettered in football at Dominguez High School for coach Deon Toliver.
- \*Recorded 60 tackles (37 solo) with 1.0 sacks, two forced fumbles and one fumble recovery.
- \*Also lettered in track and has the No. 3 time in the state in the 100-meter.
- \*Earned an all-CIF district nod at defensive back.



# **81 ELIJAH QUEEN WR | 6.5 | 198 | FR | H5**Carson, Calif. | Narbonne HS

## HIGH SCHOOL

- \*Lettered in football at Dominguez High School for coach Deon Toliver.
- \*Recorded 60 tackles (37 solo) with 1.0 sacks, two forced fumbles and one fumble recovery.
- \*Also lettered in track and has the No. 3 time in the state in the 100-meter.



# **36 SYAIRE RILEY LB | 6-0 | 200 | FR | H5**Compton, Calif. | Dominguez HS

# HIGH SCHOOL

- \*Lettered in football at Palisades Charter High School for coach Tim Hyde.
- \*Recorded 118 tackles (55 solo) with 0.5 sacks, three forced fumbles and one interception, helping Palisades

to a 9-2 record.

- \*Earned MaxPreps Player of the Game after recording 18 tackles and forcing a fumble against Banning in the state playoffs.
- \*Earned Six MaxPreps Player of the Game honors as a senior.



95 JAKE SALTONSTALL

DE | 6.4 | 253 | 50 | JC

Morgan Hill, Calif. | Foothill College/
Live Oak HS

### JUNIOR COLLEGE

- \*Lettered in football for one season at Footbill College.
  \*Recorded 52 tackles with 18.0 tackles for loss totaling 85 yards.
- \*Added 9.5 sacks for 67 yards, two blocked kicks, a forced fumble, a fumble recovery and a pass breakup.
- \*Named First Team All-Conference

#### HIGH SCHOOL

\*Lettered in football at Live Oak High School for Mike Gemo.



51 BRYCE SANTANA

DE | 6-3 | 298 | FR | H5

Los Lunas, N.M. | Los Lunas HS

#### HIGH SCHOOL

- \*Lettered in football at Los Lunas High School for coach Jeremy Maupin.
- \*Named First Team All-State at defensive line and First Team All-Area by the Albuquerque Journal.
- \*Recorded 59 tackles, 10.0 sacks and forcing a fumble, as well as throwing a touchdown pass.
- \*Also lettered in basketball and track and field.



76 VINCENT SANTOS

OL | 6-4 | 312 | FR | H5

Chula Vista, Calif. | Naval Prep/Eastlake
HS

## **HIGH SCHOOL**

- \*Lettered in football and track and field at Eastlake High School.
- \*Played football for John McFadden.
- \*Helped Eastlake to the Metro Mesa League title.



**52 IAII SHEWELL DE | 6-3 | 233 | FR | H5**Gilbert, Ariz. | Williams Field HS

# HIGH SCHOOL

- \*Lettered in football at Williams Field High School for coach Steve Campbell.
- \*Recorded 32 tackles, 6.0 sacks, a forced fumble and a fumble recovery as a senior.
- \*Named Second Team All-Region 5A San Tan by AZPreps.com.



48 TROY SICAEROS

L5 | 6-0 | 220 | FR | H5

San Juan Capistrano, Calif. | JSerra
Catholic HS

### HIGH SCHOOL

- \*Lettered in football at JSerra High School for coach Pat Harlow.
- \*Served as the teams' long snapper.



# **35 SEMAJ SIMS LB | 6-1 | 213 | FR | H5**Oakland, Calif. | McClymonds HS

### HIGH SCHOOL

\*Lettered in football at McClymonds High School for coach Michael Peters, helping them to a 11-1 record. Won a state title as a sophomore and junior and lost in the finals as a senior.



# 35 GEORGE STEINKAMP K | 6-2 | 190 | JR | H5 Los Alamos, N.M. | Los Alamos HS

#### HIGH SCHOOL

- \*Lettered in soccer at Los Alamos High School
- \*Also lettered in basketball.
- \*Scored 20 goals with five assists over his career at Los Alamos
- \*His brother Arthur Steinkamp pitches on the Lobo baseball team.



*3 JACE TAYLOR WR | 6-5 | 195 | FR | H5*Lake Havasu, Ariz. | Lake Havasu HS

### **HIGH SCHOOL**

- \*Lettered in football at Lake Havasu High School for coach Karl Thompson.
- \*Recorded 68 receptions for 1,034 yards with eight touchdowns, averaging 129.3 yards per game.
- \*Named Second Team All-Region 4A West Valley by AZPreps.com.
- \*Named 4A Breakout Player of the Year finalist and 4A Receiver of the Year finalist.



# 37 KENDAL TAYLOR RB | 5-9 | 172 | FR | H5 Houston, Texas | Westfield HS

#### HIGH SCHOOL

- \*Lettered in football at Westfield High School for coach Matt Meekins.
- \*Rushed for 1,621 yards as a senior with 20 touchdowns and 10 100-yard games.
- \*Added five receptions for 85 yards.
- \*As a junior he rushed for 992 yards in 10 games with 11 touchdowns.



38 JATHAN WASHINGTON
WR | 5.7 | 155 | FR | H5
Phoenix, Ariz. | Southwestern College/
Mountain Pointe HS

### JUNIOR COLLEGE

\*Spent one year at Southwestern College, but he redshirted.

## **HIGH SCHOOL**

- \*Lettered in football at Mountain Pointe High School for coach Rich Wellbrock.
- \*Also lettered in track and field, running sprints.
- \*Caught 33 passes for 507 yards and five touchdowns as a senior.



# 41 CONNOR WITTHOFT TE | 6-3 | 225 | FR | H5 Tucson, Ariz. | Salpointe Catholic HS

### HIGH SCHOOL

\*Lettered in football at Salpointe High School for coach Dennis Bene, helping them to a 10-1 record and a No. 2 state ranking.

\*Recorded 18 receptions for 265 yards with three

touchdowns as a senior.


- \*Also recorded 20 tackles on defense with one interception and 2.0 sacks.
- \*Named Second Team All-Region by AZPreps.com and First Team All-4A Kino as well.



# 4 BOBBY WOODEN WR | 5-11 | 185 | FR | H5 Pearland, Texas | Dawson HS

### HIGH SCHOOL

- \*Lettered in football at Dawson High School for coach Mike Allison, helping them to a 10-2 record.
- \*Rushed for 529 yards with three touchdowns as a senior, rushing for seven touchdowns and scoring 15.
- \*Was named the 23-6A Utility Player of the Year as well as First Team All-District at receiver.
- \*Was also named to the District 23-6A All-Academic Team.



Date	Opponent		Score	Overall	Conference	Time	Attend
Aug 31, 2019	SAM HOUSTON STATE	W	39-31	1-0	0-0	3:56	13749
Sep 14, 2019	at #7 Notre Dame	L	14-66	1-1	0-0	3:23	77622
Sep 21, 2019	NEW MEXICO STATE	W	55-52	2-1	0-0	3:25	27269
Sep 28, 2019	at Liberty	L	10-17	2-2	0-0	3:04	17101
*Oct 04, 2019	at San Jose State	L	21-32	2-3	0-1	3:37	16119
*Oct 11, 2019	COLORADO STATE	L	21-35	2-4	0-2	3:51	15393
*Oct 19, 2019	at Wyoming	L	10-23	2-5	0-3	2:54	22884
*Oct 26, 2019	HAWAI'I	L	31-45	2-6	0-4	3:23	12617
* Nov 02, 2019	at Nevada	L	10-21	2-7	0-5	3:15	15631
* Nov 16, 2019	at #19 Boise State	L	9-42	2-8	0-6	3:18	31492
*Nov 23, 2019	AIR FORCE	L	22-44	2-9	0-7	2:56	13844
*Nov 30, 2019	UTAH STATE	L	25-38	2-10	0-8	3:13	11611

Team Statistics	NM	OPP
SCORING	267	446
Points Per Game	22.2	37.2
Points Off Turnovers	34	100
FIRST DOWNS	244	269
Rushing	114	101
Passing	103	143
Penalty	27	25
RUSHING YARDAGE	2463	1971
Yards gained rushing	2749	2298
Yards lost rushing	286	327
Rushing Attempts	501	456
Average Per Rush	4.9	4.3
Average Per Game	205.2	164.2
TDs Rushing	20	22
PASSING YARDAGE	2340	3857
Comp-Att-Int	163-331-15	258-412-4
Average Per Pass	7.1	9.4
Average Per Catch	14.4	14.9
Average Per Game	195.0	321.4
TDs Passing	193.0	321.2
TOTAL OFFENSE	4803	5828
Total Plays	832	868
Average Per Play	5.8	6.7
Average Per Game	400.2	485.7
KICK RETURNS: #-Yards	26-627	19-439
PUNT RETURNS: #-Yards	24-147	18-131
INT RETURNS: #-Yards	4-71	15-133
KICK RETURN AVERAGE	24.1	23.1
PUNT RETURN AVERAGE	6.1	7.3
INT RETURN AVERAGE	17.8	8.9
FUMBLES-LOST	21-11	15-7
PENALTIES-Yards	81-729	80-702
Average Per Game	60.8	58.5
PUNTS-Yards	60-2738	54-2392
Average Per Punt	45.6	44.3
Net punt average	42.1	40.8
KICKOFFS-Yards	57-3439	80-4872
Average Per Kick	60.3	60.9
Net kick average	39.0	39.3
TIME OF POSSESSION/Game	29:55	30:05
3RD-DOWN Conversions	62/169	76/180
3rd-Down Pct	37%	42%
4TH-DOWN Conversions	6/16	14/21
4th-Down Pct	38%	67%
SACKS BY-Yards	22-164	18-109
MISC YARDS	0	10 10:
TOUCHDOWNS SCORED	34	59
FIELD GOALS-ATTEMPTS	12-16	11-16
ON-SIDE KICKS	0-1	1-1
RED-ZONE SCORES	(29-38) 76%	(45-54) 83%
RED-ZONE SCORES RED-ZONE TOUCHDOWNS		
	(23-38) 61%	(38-54) 70%
PAT-ATTEMPTS	(25-32) 78%	(55-58) 95%
ATTENDANCE	94483	180849
Games/Avg Per Game	6/15747	6/30142
Neutral Site Games		0/0

 Score by Quarters
 1st 2nd
 3rd
 4th
 OT Total

 New Mexico
 50 60 65
 65 92
 0 267

 Opponents
 114 161
 84 87
 0 446

Rushing         gp         att         gain         loss         net         avg         td         lg         avg/g           DAVIS, Ahmari         9         140         849         17         832         5.9         7         67         92.4           CARROLL, Bryson         10         105         568         32         536         5.1         2         56         53.6           TUIOTI, Tevaka         9         52         354         92         262         5.0         0         48         29.1           JONES, Sheriron         6         47         254         50         204         4.3         3         35         34.0           COLE, Bobby         12         27         189         0         189         7.0         2         37         15.8           HALL, Trae         4         28         178         15         163         5.8         2         22         40.8           MORAN, Kentrail         6         27         103         3         100         3.7         2         9         16.7           GRAY, Micah         12         16         87         3         84         5.2         1	
DAVIS, Ahmari       9 140 849 17 832 5.9 7 67 92.4         CARROLL, Bryson       10 105 568 32 536 5.1 2 56 53.6         TUIOTI, Tevaka       9 52 354 92 262 5.0 0 48 29.1         JONES, Sheriron       6 47 254 50 204 4.3 3 35 34.0         COLE, Bobby       12 27 189 0 189 7.0 2 37 15.8         HALL, Trae       4 28 178 15 163 5.8 2 22 40.8         MORAN, Kentrail       6 27 103 3 100 3.7 2 9 16.7	
TUIOTI, Tevaka 9 52 354 92 262 5.0 0 48 29.1 JONES, Sheriron 6 47 254 50 204 4.3 3 35 34.0 COLE, Bobby 12 27 189 0 189 7.0 2 37 15.8 HALL, Trae 4 28 178 15 163 5.8 2 22 40.8 MORAN, Kentrail 6 27 103 3 100 3.7 2 9 16.7	
TUIOTI, Tevaka 9 52 354 92 262 5.0 0 48 29.1 JONES, Sheriron 6 47 254 50 204 4.3 3 35 34.0 COLE, Bobby 12 27 189 0 189 7.0 2 37 15.8 HALL, Trae 4 28 178 15 163 5.8 2 22 40.8 MORAN, Kentrail 6 27 103 3 100 3.7 2 9 16.7	
COLE, Bobby 12 27 189 0 189 7.0 2 37 15.8 HALL, Trae 4 28 178 15 163 5.8 2 22 40.8 MORAN, Kentrail 6 27 103 3 100 3.7 2 9 16.7	
HALL, Trae 4 28 178 15 163 5.8 2 22 40.8 MORAN, Kentrail 6 27 103 3 100 3.7 2 9 16.7	
HALL, Trae 4 28 178 15 163 5.8 2 22 40.8 MORAN, Kentrail 6 27 103 3 100 3.7 2 9 16.7	
GRAY, Micah 12 16 87 3 84 5.2 1 23 7.0	
VIGILANT, Daevon 10 17 58 5 53 3.1 1 15 5.3	
JONES, Javohn 4 8 31 5 26 3.2 0 11 6.5	
ALEXANDER, Chad 4 5 25 0 25 5.0 0 7 6.2	
LOGAN-GREENE, Ema 11 6 18 6 12 2.0 0 6 1.1	
GRIFFIN IV, Jay 6 3 12 0 12 4.0 0 8 2.0	
JOHNSON, Lawrence 1 3 9 0 9 3.0 0 4 9.0	
VIEIRA, Thomas 12 1 4 0 4 4.0 0 4 0.3	
LILLY, Elijah 3 2 3 0 3 1.5 0 2 1.0	
DYER, Tyson 12 1 2 0 2 2.0 0 2 0.2	
PATTERSON III Cedric 12 2 5 4 1 0.5 0 5 0.1	
HUGHES, Brandt 1 1 0 5 -5 -5.0 0 0 -5.0	
TEAM 12 10 0 49 -49 -4.9 0 0 -4.1	
Total 12 501 2749 286 2463 4.9 20 67 205.2	
Opponents 12 456 2298 327 1971 4.3 22 76 164.2	
	VC

Passing	gp	effic	comp-att-int	pct	yds	td	lg	avg/g
TUIOTI, Tevaka	9	120.89	102-195-6	52.3	1460	7	62	162.2
JONES, Sheriron	6	90.26	34-76-7	44.7	500	2	47	83.3
HUGHES, Brandt	1	104.52	12-29-0	41.4	218	0	51	218.0
HALL, Trae	4	135.03	15-28-2	53.6	162	4	30	40.5
TEAM	12	0.00	0-2-0	0.0	0	0	0	0.0
DRENNAN, Q	5	0.00	0-1-0	0.0	0	0	0	0.0
Total	12	112.53	163-331-15	49.2	2340	13	62	195.0
Opponents	12	166.55	258-412-4	62.6	3857	34	87	321.4

Receiving	gp	no.	yds	avg	td	Ig	avg/g
KRESS, Jordan	12	28	530	18.9	6	59	44.2
WILLIAMS, Marcus	12	26	428	16.5	1	42	35.7
UMEH, Anselem	12	21	272	13.0	0	40	22.7
LOGAN-GREENE, Ema	a 11	19	193	10.2	0	21	17.5
MOLINA, Aaron	10	14	245	17.5	3	41	24.5
GRIFFIN IV, Jay	6	13	118	9.1	0	25	19.7
PATTERSON III Cedric	: 12	8	198	24.8	2	62	16.5
LILLY, Elijah	3	7	95	13.6	0	36	31.7
SOMOYE, Anu	10	5	76	15.2	1	29	7.6
DRENNAN, Q	5	5	48	9.6	0	18	9.6
VIEIRA, Thomas	12	4	30	7.5	0	11	2.5
VIGILANT, Daevon	10	4	11	2.8	0	6	1.1
DAVIS, Ahmari	9	3	63	21.0	0	51	7.0
JONES, Javohn	4	3	13	4.3	0	6	3.2
CARROLL, Bryson	10	2	12	6.0	0	7	1.2
JONES, Jr., Jeffrey	4	1	8	8.0	0	8	2.0
Total	12	163	2340	14.4	13	62	195.0
Opponents	12	258	3857	14.9	34	87	321.4

Punt Returns	no.	yds	avg	td	lg
ROGERS, De'John	24	147	6.1	0	23
Total	24	147	6.1	0	23
Opponents	18	131	7.3	0	24
Interceptions	no.	yds	avg	td	Ig
AUSTIN, Erin	1	9	9.0	0	9
ROGERS, De'John	1	0	0.0	0	0
REED II, Jerrick	1	43	43.0	1	43
HART, Alex	1	19	19.0	0	19
Total	4	71	17.8	1	43
Opponents	15	133	8.9	2	34
Kick Returns	no.	yds	avg	td	Ig
CARROLL, Bryson	8	245	30.6	0	58
LoVETT III, Michael	7	170	24.3	0	29
ALEXANDER, Chad	4	74	18.5	0	26
DRENNAN, Q	3	68	22.7	0	28
MARTIN, Donte	2	41	20.5	0	26
COLE, Bobby	1	4	4.0	0	4
UMEH, Anselem	1	25	25.0	0	25
Total	26	627	24.1	0	58
Opponents	19	439	23.1	0	71
Fumble Returns	no.	yds	avg	td	lg
SELLERS, Trent	1	5	5.0	0	5
Total	1	5	5.0	0	-
Opponents	4	43	10.8	1	24

				PAT					
Scoring	td	fg	kick	rush	rcv	pass	dxp	saf	pts
SHELLEY, Andrew		12-16	25-30				-	-	61
DAVIS, Ahmari	7			11-11				•	42
KRESS, Jordan	6	400					-		36
MOLINA, Aaron	3	The state of					-		18
JONES, Sheriron	3					1-1	-		18
COLE, Bobby	2						-	T	12
PATTERSON III Cedric	2		Haran San				-		12
CARROLL, Bryson	2		100			-	-		12
MORAN, Kentrail	2			1	-		-		12
HALL, Trae	2					0-1	-		12
WILLIAMS, Marcus	1			-	1				8
VIGILANT, Daevon	1		-		-	-	-		6
REED II, Jerrick	1				-		-	-	6
SOMOYE, Anu	1	-			-	-	-		6
GRAY, Micah	1	-			-	-	-		6
MURPHREE, Donovan	-		0-2		-	-	-		0
Total	34	12-16	25-32		1	1-2	-		267
Opponents	59	11-16	55-58		1	1-1	1	-	446

Total Offense	g	plays	rush	pass	total	avg/g
TUIOTI, Tevaka	9	247	262	1460	1722	191.3
DAVIS, Ahmari	9	140	832	0	832	92.4
JONES, Sheriron	6	123	204	500	704	117.3
CARROLL, Bryson	10	105	536	0	536	53.6
HALL, Trae	4	56	163	162	325	81.2
HUGHES, Brandt	1	30	-5	218	213	213.0
COLE, Bobby	12	27	189	0	189	15.8
MORAN, Kentrail	6	27	100	0	100	16.7
GRAY, Micah	12	16	84	0	84	7.0
VIGILANT, Daevon	10	17	53	0	53	5.3
JONES, Javohn	4	8	26	0	26	6.5
ALEXANDER, Chad	4	5	25	0	25	6.2
LOGAN-GREENE, Ema	11	6	12	0	12	1.1
GRIFFIN IV, Jay	6	3	12	0	12	2.0
JOHNSON, Lawrence	1	3	9	0	9	9.0
VIEIRA, Thomas	12	1	4	0	4	0.3
LILLY, Elijah	3	2	3	0	3	1.0
DYER, Tyson	12	1	2	0	2	0.2
PATTERSON III Cedric	12	2	1	0	1	0.1
TEAM	12	12	-49	0	-49	-4.1
Total	12	832	2463	2340	4803	400.2
Opponents	12	868	1971	3857	5828	485.7

Field Goals	fg pct. 01-19	20-29	30-39	40-49	50-99	lg	blk
SHELLEY, Andrew	12-16 75.0 0-0	3-4	1-1	7-9	1-2	52	0
FG Sequence	New Mexico		Oppor	nents			
Sam Houston State	(44),(41),(27),(25)		(46)				
Notre Dame	-		(36)				
New Mexico State	(48),(49)		(33),4	4			
Liberty	(52)		(42),3	2			
San Jose State	28		41,(24	1),(33),	(49), (24)	)	
Colorado State			46				
Wyoming	(25)		47,(36	6)			
Hawai'i	(39),48		(24)				
Nevada	53,(49)		-				
Boise State	48,(40)						
Air Force	(40)						
Utah State	-		(45)				

Punting	no.	yds	avq	lg	tb	fc	i20	50+	blk
DYER, Tyson	59	2718	46.1	63	4	16	35	22	1
TEAM	1	20	20.0	20	0	0	0	0	0
Total	60	2738	45.6	63	4	16	35	22	1
Opponents	54	2392	44.3	64	2	5	16	12	0
Kickoffs	no	yds	21/0	th	oh	retr	· r	net v	vdln
	110.	yus	avy	W	UU	Tell	1 1	iei '	yum
MURPHREE, Donovan	_	3344		_	2	rett		iet	yum
MURPHREE, Donovan KELLY-ROMERO, Dyla	_	3344		_	. 101	rett		iet	yum
	55 2	3344	60.8 47.5	30	2 0	23.1			25
KELLY-ROMERO, Dyla	55 2 57	3344 95	60.8 47.5 60.3	30 1 31	2 0 2		39	0.0	

Numbers in (parentheses) indicate field goal was made.

All Purpose	g	rush	rcv	pr	kr	ir	total	avg/g
DAVIS, Ahmari	9	832	63	0	0	0	895	99.4
CARROLL, Brys	10	536	12	0	245	0	793	79.3
KRESS, Jordan	12	0	530	0	0	0	530	44.2
WILLIAMS, Mar	12	0	428	0	0	0	428	35.7
UMEH, Anselem	12	0	272	0	25	0	297	24.8
TUIOTI, Tevaka	9	262	0	0	0	0	262	29.1
MOLINA, Aaron	10	0	245	0	0	0	245	24.5
LOGAN-GREEN	11	12	193	0	0	0	205	18.6
JONES, Sheriro	6	204	0	0	0	0	204	34.0
PATTERSON III	12	1	198	0	0	0	199	16.6
COLE, Bobby	12	189	0	0	4	0	193	16.1
LoVETT III, Mich	12	0	0	0	170	0	170	14.2
HALL, Trae	4	163	0	0	0	0	163	40.8
ROGERS, De'Jo	12	0	0	147	0	0	147	12.2
GRIFFIN IV, Jay	6	12	118	0	0	0	130	21.7
DRENNAN, Q	5	0	48	0	68	0	116	23.2
MORAN, Kentrai	6	100	0	0	0	0	100	16.7
ALEXANDER, C	4	25	0	0	74	0	99	24.8
LILLY, Elijah	3	3	95	0	0	0	98	32.7
GRAY, Micah	12	84	0	0	0	0	84	7.0
SOMOYE, Anu	10	0	76	0	0	0	76	7.6
VIGILANT, Daev	10	53	11	0	0	0	64	6.4
REED II, Jerrick	10	0	0	0	0	43	43	4.3
MARTIN, Donte	12	0	0	0	41	0	41	3.4
JONES, Javohn	4	26	13	0	0	0	39	9.8
VIEIRA, Thomas	12	4	30	0	0	0	34	2.8
HART, Alex	12	0	0	0	0	19	19	1.6
JOHNSON, Law	1	9	0	0	0	0	9	9.0
AUSTIN, Erin	12	0	0	0	0	9	9	0.8
JONES, Jr., Jeffr	4	0	8	0	0	0	8	2.0
DYER, Tyson	12	2	0	0	0	0	2	0.2
HUGHES, Brand	1	-5	0	0	0	0	-5	-5.0
TEAM	12	-49	0	0	0	0	-49	-4.1
Total	12	2463	2340	147	627	71	5648	470.7
Opponents	12	1971	3857	131	439	133	6531	544.2
						THE LEW		

				Ta	ackles		Sacks	Pass o	defense		Fumbles		blkd	
##	Defensive Leaders	gp	ua	а	tot	tfl/yds	no-yds	int-yds	brup	qbh	rcv-yds	ff	kick	saf
3C	THE RESERVE OF THE PERSON OF T	12	46	36	82	9.5-46	4.0-32	1-19	5	4		1		
30	VAINIKOLO, Alexander	12	42	34	76	11.5-75	3.0-37		1	1				
3B	HERNANDEZ, Johnny	11	30	24	54	1.0-1			2	1				2 224 4
6Z	ROGERS, De'John	12	40	12	52	0.5-1		1-0	10		2-0	1		-
9Z	REED II, Jerrick	10	35	16	51	3.0-6		1-43	1	1				LANGE TO
1E	BEATON, Letayveon	12	36	13	49	0.0			3		CONTRACTOR SHOW AND CO.	1		
2J	HEARN, Jacobi	12	32	17	49	10.0-56	6.0-44		2	1		2	A A TO COLD	
8Z	MARTIN, Donte	12	30	11	41	2.0-2	0.0 11	Marie Control of the San	9			ACCORD		100
90	AUSTIN, Erin	12	23	12	35	2.5-18	1.5-11	1-9	1	3		3		THE REAL PROPERTY.
98	NOBLE, Joey	11	15	11	26	3.5-13	1.0-7		04-007100	2	1-0	1		100000
1A	MILLER, Kameron	10	12	13	25	0.5-0						4 40 24	110000	DESCRIPTION OF THE PARTY OF THE
11	SANDERS, Devin	12	15	9	24	2.0-7	1.5-6		4244	1	1-0	1	1	
1H	HORTON, Dylan	5	13	10	23	2.5-12	1.5-9		1	2	1-0			
	BURTON, Brandon	10	11	11	22	0.5-0	1.5-9			- 4	1-0	S. Erenen		
2A	SHOOK, Brandon	12	13	8	21	0.5-0				2	1-0	1		NEWS P
46	PEEK, Patrick		11	7	18	1.0-1				2				Section 1
3Z		12	11			and the same of th	1011		·	ا	1-5			ACCOUNT OF
8D	SELLERS, Trent			6	17	5.5-21	1.0-11			4	1-0			
1C	BOLDEN, Nico	11	12	4	16	1.0-3								TO THE REAL PROPERTY.
1D	LoVETT III, Michael	12	11	4	15		4.5.0							
93	FLOWERS, Nahje	6	5	8	13	2.0-4	1.5-3						1	
95	SOREMEKUN, Adebayo	9	4	8	12	2.0-8	1.0-4		1	2			1	
2C	HANNAH, Reco	12	7	5	12	0.5-1								
5E	PAUNI, Elmer	9	5	3	8									
54	MURRAY, Langston	10		8	8				•					. 6
97	HARRIS, Justin	8	4	4	8	1.0-1								
91	GANSALLO, Ben	12	3	3	6				1					
5Z	LEWIS, James	10	3	1	4					100.				
88	WILLIAMS, Marcus	12	2	1	3									
2H	COLLIER, Tony	10	1	2	3				1					
52	BLACKWELL, Aaro	1	1	2	3			•						. 8
1B	HUNT, Antonio	4	2		2									
2D	HGHTOWER, Corey	5	2		2									. 8
3D	EnRICO, Jared	9	1	1	2									
9	KRESS, Jordan	12	2		2									
80	SOMOYE, Anu	10	2		2									
96	DYER, Tyson	12	1		1									. 60
64	STAPLEY, Kyle	12	1		1									
71	ZAVALA, David	12	1		1									
17	LOGAN-GREENE, Eman.	11	1		1									
13	MOLINA, Aaron	10	1		1									100
55	JANG, Radson	4	1		1									
50	SALTES, Teton	12	1		1									
4Z	LOWERY, Shaddrick	12	1		1									-
7Z	MANLY, Blair	6		1	1									
34	COLE, Bobby	12	1		1									
TM		12		The talk				make a section T			1-0			-
	Total	12	491	305	796	62-276	22-164	4-71	38	24	7-5	11	3	
	Opponents	12	466	326	792	56-196	18-109	15-133	40	10	11-43	10	3	100
	The state of the s	PART TO STREET AND AND	BLOOM BUTTON		STREET, ST. ST. OR ST. L.				GOOD AND THE OWNER OF THE OWNER.	100	A PROPERTY SHAPE OF THE PARTY O		THE RESERVE OF THE PERSON NAMED IN	or the owner of the

		SEA	SON									CA	REER						
Rushing	gp	att	gain	loss	net	avg	td	lg	avg/g		gp	att	gain	loss	net	avg	td	lg	avg/g
DAVIS, Ahmari	9	140	849	17	832	5.9	7	67	92.4	1000	17	191	1050	33	1017	5.3	11	67	59.8
CARROLL, Bryson	10	105	568	32	536	5.1	2	56	53.6	The Benefit of the State of the	13	118	620	35	585	5.0	2	56	45.0
TUIOTI, Tevaka	9	52	354	92	262	5.0	0	48	29.1		20	95	643	139	504	5.3	2	48	25.2
JONES, Sheriron	6	47	254	50	204	4.3	3	35	34.0	785 FG27 64 64	17	126	622	132	490	3.9	3	35	28.8
COLE, Bobby	12	27	189	0	189	7.0		37	15.8		14	27	189	0	189	7.0	2	37	13.5
HALL, Trae	4	28	178	15	163	5.8	2	22	40.8		5	29	184	15	169	5.8	2	22	33.8
MORAN, Kentrail	6	27	103	3	100	3.7		9	16.7		12	41	136	4	132	3.2	2	10	11.0
GRAY, Micah	12	16	87	3	84	5.2	1	23	7.0	200 100-200	22	23	110	3	107	4.7	1	23	4.9
VIGILANT, Daevon	10	17	58	5	53	3.1	1	15	5.3	120790	10	17	58	5	53	3.1	1	15	5.3
JONES, Javohn	4	8	31	5	26	3.2	0	11	6.5		13	11	36	6	30	2.7	0	11	2.3
ALEXANDER, Chad	4	5	25	0	25	5.0	0	7	6.2		4	5	25	0	25	5.0	0	7	6.2
LOGAN-GREENE, Ema	11	6	18	6	12	2.0	0	6	1.1		11	6	18	6	12	2.0	0	6	1.1
GRIFFIN IV, Jay	6	3	12	0	12	4.0	0	8	2.0		30	17	147	10	137	8.1	1	61	4.6
JOHNSON, Lawrence	1	3	9	0	9	3.0	0	4	9.0		1	3	9	0	9	3.0	0	4	9.0
VIEIRA, Thomas	12	1	4	0	4	4.0	0	4	0.3		28	1	4	0	4	4.0	0	4	0.1
LILLY, Elijah	3	2	3	0	3	1.5	0	2	1.0		36	10	66	7	59	5.9	0	25	1.6
DYER, Tyson	12	1	2	0	2	2.0	0	2	0.2		24	1	2	0	2	2.0	0	2	0.1
PATTERSON III Cedric	12	2	5	4	1	0.5	0	5	0.1		14	2	5	4	1	0.5	0	5	0.1
HUGHES, Brandt	1	1	0	5	-5	-5.0	0	0	-5.0		1	1	0	5	-5	-5.0	0	0	-5.0
TEAM	12	10	0	49	-49	-4.9	0	0	-4.1										
Total	12	501	2749	286	2463	4.9	20	67	205.2										
Opponents	12	456	2298	327	1971	4.3	22	76	164.2										
Passing	gp			np-att-ir			yds	td	lg avg/g		gp	effic		-att-int	pct	yds		lg	avg/g
TUIOTI, Tevaka	9	120.8		2-195-6	52		460	7	62 162.2		20	119.81		356-14	51.4	2604		69	130.2
JONES, Sheriron	6	90.2		4-76-7	44		500	2	47 83.3		17	117.31		263-19	51.7	1917			112.8
HUGHES, Brandt	1	104.5		2-29-0	41		218	0	51 218.0		1	104.52		29-0	41.4	218		51	218.0
HALL, Trae	4	135.0		5-28-2	53		162	4	30 40.5		5	135.03	15-	28-2	53.6	162	2 4	30	32.4
TEAM	12	0.0		0-2-0		.0	0	0	0.0										
DRENNAN, Q	5	0.0		0-1-0		.0	0	0	0 0.0		5	0.00	0-	1-0	0.0	0	0	0	0.0
Total	12	112.5		-331-1				13	62 195.0										
Opponents	12	166.5	5 25	8-412-4	62	.6 3	857	34	87 321.4										
Receiving	gp	no.	yds	avq	td	Ig	avg	/a			gp	no.	yds	avg	td	lg	avg/g		
KRESS, Jordan	12	28	530	18.9	6	59	44.				12	28	530	18.9	6	59	44.2		
WILLIAMS, Marcus	12	26	428	16.5	1	42	35.				12	26	428	16.5	1	42	35.7		
UMEH, Anselem	12	21	272	13.0	Ö	40	22.				33	40	647	16.2	3	56	19.6		
LOGAN-GREENE, Ema	11	19	193	10.2	0	21	17.				11	19	193	10.2	0	21	17.5		
MOLINA, Aaron	10	14	245	17.5	3	41	24.				26	20	329	16.5	4	41	12.7		
GRIFFIN IV, Jay	6	13	118	9.1	0	25	19.				30	63	679	10.8	4	71	22.6		
PATTERSON III Cedric	12	8	198	24.8	2	62	16.				14	8	198	24.8	2	62	14.1		
LILLY, Elijah	3	7	95	13.6	0	36	31.				36	28	470	16.8	5	74	13.1		
SOMOYE, Anu	10	5	76	15.2	1	29	7.				46	14	217	15.5	3	31	4.7		
DRENNAN, Q	5	5	48	9.6	0	18	9.				5	5	48	9.6	0	18	9.6		
VIEIRA, Thomas	12	4	30	7.5	0	11	2.				28	4	30	7.5	0	11	1.1		
VIGILANT, Daevon	10	4	11	2.8	0	6	1.				10	4	11	2.8	0	6	1.1		
DAVIS, Ahmari	9	3	63	21.0	0	51	7.				17	5	63	12.6	0	51	3.7		
JONES, Javohn	4	3	13	4.3	0	6	3.				13	3	13	4.3	0	6	1.0		
CARROLL, Bryson	10	2	12	6.0	0	7					13	2	12	6.0	0	7	0.9		
JONES, Jr., Jeffrey		1									4	1	8	8.0	0	8	2.0		
Total	12	163	2340	8.0 14.4	13	62	195.	0			4	THE PARTY	0	0.0	U	0	2.0		
Opponents		258	3857	14.4			321.												
Opponionio	14	200	0001	17.3	U-T	01	021.	. т											

		SEA	SON										CARE	ĒR				
Total Offense	g	plays	rush	pass	total	avg/g					g	plays	rush	pas	S	total	avg/g	
TUIOTI, Tevaka	9	247	262	1460	1722	191.3					20	451	504	260	4	3108	155.4	
DAVIS, Ahmari	9	140	832	0	832	92.4					17	191	1017		0	1017	59.8	E SHIP
JONES, Sheriron	6	123	204	500	704	117.3					17	389	490	191		2407	141.6	
CARROLL, Bryson	10	105	536	0	536	53.6					13	119	585		0	585	45.0	
HALL, Trae	4	56	163	162	325	81.2					5	57	169	16		331	66.2	
HUGHES, Brandt	1	30	-5	218	213	213.0					1	30	-5	21		213	213.0	
COLE, Bobby	12	27	189	0	189	15.8 16.7					14 12	27	189		0	189	13.5	
MORAN, Kentrail GRAY, Micah	6 12	27 16	100 84	0	100 84	7.0					22	41 23	132 107		0 0	132 107	11.0 4.9	
VIGILANT, Daevon	10	17	53	0	53	5.3					10	17	53		0	53	5.3	
JONES, Javohn	4	8	26	0	26	6.5					13	11	30		0	30	2.3	
ALEXANDER, Chad	4	5	25	0	25	6.2					4	5	25		0	25	6.2	
LOGAN-GREENE, Ema	11	6	12	0	12	1.1					11	6	12		0	12	1.1	
GRIFFIN IV, Jay	6	3	12	0	12	2.0					30	17	137		0	137	4.6	
JOHNSON, Lawrence	1	3	9	0	9	9.0					1	3	9		0	9	9.0	
VIEIRA, Thomas	12	1	4	0	4	0.3					28	1	4		0	4	0.1	
LILLY, Elijah	3	2	3	0	3	1.0					36	10	59		0	59	1.6	
DYER, Tyson	12	1	2	0	2	0.2					24	1	2		0	2	0.1	
PATTERSON III Cedric	12	2	1	0	1	0.1					14	2	1		0	1	0.1	
TEAM	12	12	-49	0	-49	-4.1												
Total	12	832	2463	2340	4803	400.2												
Opponents	12	868	1971	3857	5828	485.7												
				PA	Т									PA	ΔT			
Scoring	td	fg	kick	rush		pass	dxp :	saf	pts		td	fg	kick	rus		v pass	dxp saf	pts
SHELLEY, Andrew		12-16	25-30			-	-	-	61		-	19-24	59-69	-				
DAVIS, Ahmari	7	-	-	-	-	-	-	-	42		11	-	-	-				66
KRESS, Jordan	6	-	-			-	-	-	36		6	-	-			- 5-1		36
MOLINA, Aaron	3	-	-	-	-	-	-	-	18		4	-	-	-				1000
JONES, Sheriron	3	-	-			1-1	-	-	18		3	-	-	1-1		- 1-2		20
COLE, Bobby	2	-	-		-	-	-	-	12		2	-		-				
HALL, Trae	2	-		-	-	0-1	-	•	12		2	-		-10-		- 0-1	-31	12
CARROLL, Bryson	2	-	-	-	_ 	-	-	-	12		2	-	-	-		97.10001000		
PATTERSON III Cedric	2	-	-	- 1		-11			12		2					-		
MORAN, Kentrail	1	-		-	1	-		-	12		2	-				 1		
WILLIAMS, Marcus	1	-				-			8 6		1					1 -	-	Street Street Street
VIGILANT, Daevon REED II, Jerrick	1		-	-	-	-			6		1		-					6
SOMOYE, Anu	1					-		11657	6		3	THE TALL		\$15 A.S.			-	18
GRAY, Micah	1						-		6		1							6
MURPHREE, Donovan			0-2			_	- W T		0				0-2			S. S. Chiese	No. ACCUMULTANCE CO.	0
Total	34	12-16	25-32		- 1	1-2	-		267									
Opponents		11-16	55-58	-	1	1-1	1	_	446									
Punt Returns	no		avg	td	lg						no.	yds 147	avg	td 0	1g 23			
ROGERS, De'John	24			0 2	23						24	147	6.1	U	23			
Total	24				23													
Opponents	18	131	7.3	0 2	24													
Kick Returns	no		avg		lg						no.	yds	avg	td	lg 50			
CARROLL, Bryson	8		30.6		8						8	245	30.6	0	58			
LoVETT III, Michael	7		24.3		29						7	170	24.3	0	29			
ALEXANDER, Chad	4		18.5		26						4	74	18.5	0	26			
DRENNAN, Q	3				28						3 2	68	22.7	0	28			
MARTIN, Donte	2				26					10.414		41	20.5	0	26			
UMEH, Anselem	1		25.0		25	35.757.55 E		13155	Contract of the Contract of th		1	25	25.0	0	25		1	
COLE, Bobby Total	26	627	4.0	0 5	<u>4</u>						1	4	4.0	0	4			
Opponents	19		23.1		oo '1			S Selection							HELL			
Opponents	15	, 439	20.1	0 1														

			SEA	SON								CARE	ĒR					
Interceptions ROGERS, De'John		no.	yds 0	0.0	The Parket of th	)				no.	yds 28	avg 14.0	td 0	lg 28				
REED II, Jerrick		1	CONTRACTOR OF TAXABLE PARTY.	43.0	1 43		THE PERSON NAMED IN			1	43	43.0	1	43				
AUSTIN, Erin HART, Alex	WED?	1	9 19	ACTION OF THE PARTY OF THE	0 9		THE ROLL			1	9 19	9.0 19.0	0	9				
Total	TENT.	4		17.8	1 43						19	19.0		13				
Opponents		15	Control of the Control of the Control		2 34													
1																		
Fumble Returns		no.	yds	avg 5.0	td lo					no.	yds 5	avg 5.0	td 0	lg   <b>5</b>				
SELLERS, Trent Total	19.46	1	5 5	5.0	0 5						5	5.0	U	Э				
Opponents		4			1 24													
All Purpose	g	rush	rcv	pr	kr	ir	total	avg/g	Dill street	g	rush	rcv		r	kr	ir	total	avg/g
DAVIS, Ahmari	9	832	63	0	0	0	895	99.4		17	1017	63		0	0	0	1080	63.5
CARROLL, Bryso		536	12	0	245	0	793	79.3		13	585	12		0	245	0	842	64.8
KRESS, Jordan WILLIAMS, Marc	12 12	0	530	0	0	0	530	44.2 35.7		12 12	0	530 428		0	0	0	530	44.2 35.7
The state of the s	12	0	428 272	0	25	0	428 297	24.8		33	0	647		0	25	0	428 672	20.4
UMEH, Anselem TUIOTI, Tevaka	9	262	0	0	0	0	262	29.1		20	504	047		0	0	0	504	25.2
MOLINA, Aaron	10	0	245	0	0	0	245	24.5		26	0	329		0	0	0	329	12.7
LOGAN-GREEN	11	12	193	0	0	0	205	18.6		11	12	193		0	0	0	205	18.6
JONES, Sheriron	6	204	0	0	0	0	203	34.0		17	490	193		0	0	0	490	28.8
PATTERSON III	12	1	198	0	0	0	199	16.6		14	490	198		0	0	0	199	14.2
COLE, Bobby	12	189	0	0	4	0	193	16.1		14	189	0		0	4	0	193	13.8
LoVETT III, Mich	12	0	0	0	170	0	170	14.2		12	0	0		0	170	0	170	14.2
HALL, Trae	4	163	0	0	0	0	163	40.8		5	169	0		0	0	0	169	33.8
ROGERS, De'Jo	12	0	0	147	0	0	147	12.2		23	0	0	14		33	28	208	9.0
GRIFFIN IV, Jay	6	12	118	0	0	Ö	130	21.7		30	137	679		0	47	0	863	28.8
DRENNAN, Q	5	0	48	0	68	0	116	23.2		5	0	48		0	68	0	116	23.2
MORAN, Kentrail	6	100	0	0	0	Ö	100	16.7		12	132	0		0	0	0	132	11.0
ALEXANDER, C	4	25	0	0	74	0	99	24.8		4	25	Ö		0	74	0	99	24.8
LILLY, Elijah	3	3	95	0	0	0	98	32.7		36	59	470			1499	0	2028	56.3
GRAY, Micah	12	84	0	0	0	0	84	7.0		22	107	0		0	0	0	107	4.9
SOMOYE, Anu	10	0	76	0	0	0	76	7.6		46	0	217		0	3	0	220	4.8
VIGILANT, Daev	10	53	11	0	0	0	64	6.4		10	53	11		0	0	0	64	6.4
REED II, Jerrick	10	0	0	0	0	43	43	4.3		10	0	0		0	0	43	43	4.3
MARTIN, Donte	12	0	0	0	41	0	41	3.4		15	0	0		0	41	0	41	2.7
JONES, Javohn	4	26	13	0	0	0	39	9.8		13	30	13		0	0	0	43	3.3
VIEIRA, Thomas	12	4	30	0	0	0	34	2.8		28	4	30		0	0	0	34	1.2
HART, Alex	12	0	0	0	0	19	19	1.6		49	0	0		0	0	19	19	0.4
JOHNSON, Lawr	1	9	0	0	0	0	9	9.0		1	9	0		0	0	0	9	9.0
AUSTIN, Erin	12	0	0	0	0	9	9	0.8		21	0	0		0	0	9	9	0.4
JONES, Jr., Jeffr	4	0	8	0	0	0	8	2.0		4	0	8		0	0	0	8	2.0
DYER, Tyson	12	2	0	0	0	0	2	0.2		24	2	0		0	0	0	2	0.1
	1	-5	0	0	0	0	-5	-5.0		1	-5	0		0	0	0	-5	-5.0
TEAM	12	-49	0	0	0	0	-49	-4.1										
Total	12		2340	147	627	71		470.7										
Opponents	12	1971	3857	131	439	133	6531	544.2										
Field Goals		a	tt goo	d lor	ng blko	1				att	good	long	blk	d				
SHELLEY, Andrew	1	1			52 (					24	19	53		<u>0</u>				
Total			6 1			<u></u>												
Opponents			6 1			2												
Punting				no	yds a	un la	hlk			no	yds	3//0	lg bl	k				
DYER, Tyson				59 '	2718 46	.1 63				133	5996	avg 45.1 8	lg bl 34	1				
TEAM				1	20 20					100	5550	10.1						
Total				60 3	2738 45													7
Opponents	327				2392 44													
-	SALE TO					- 1900												

	SE	ASON	١										CARE	EER							
Kickoffs no.	yds	avg	tb ob	)							no.	yds	avg	tb	ob						Total Section
MURPHREE, Donovan 55 33			30 2	2120.200						123	55		60.8	30	2						
KELLY-ROMERO, Dylan 2 Total 57 3 <sup>2</sup>	95 4	47.5 60.3	1 0 31 2	-					22915		10	580	58.0	4	1						
		60.9																			
																				66 1 11	
## Defensive Leaders  3C HART, Alex	gp 12	46	36	total 82	9.5	sack 4.0	int p	5 Du	tr	1	blk	9p 49	102	85	total <b>187</b>	19.0	6.0	int pbu	fr 2	ff blk	
30 VAINIKOLO, Alexander	12	42	34		11.5	3.0	till st	1				24	57	54	111	13.5	4.0	. 1	-	1 .	
3B HERNANDEZ, Johnny	11	30	24	54	1.0			2				22	31	26	57	1.0		. 2	i line		
6Z ROGERS, De'John	12	40	12	52	0.5		1	10	2	1		23	59	19	78	0.5		2 12	2	1 .	
9Z REED II, Jerrick	10	35	16	51	3.0		1	1				10	35	16	51	3.0		1 1		4	
1E BEATON, Letayveon 2J HEARN, Jacobi	12 12	36 32	13 17	49 49	0.0	6.0	12.70	3		2		12 12	36 32	13 17	49 49	0.0	6.0	. 3	yet though	1 .	
8Z MARTIN, Donte	12	30	11	41	2.0	0.0	- 10	9	•			15	30	11	41	2.0	0.0	. 9	\$10.10	2	
90 AUSTIN, Erin	12	23	12	35	2.5	1.5	1	1		3		21	33	19	52	5.5	4.0	1 1		3 .	
98 NOBLE, Joey	11	15	11	26	3.5	1.0			1	1		11	15	11	26	3.5	1.0		1	1 .	
1A MILLER, Kameron	10	12	13	25	0.5							34	21	18	39	1.5				TO BEEN	
11 SANDERS, Devin	12	15	9	24	2.0	1.5		·	1	1	1	12	15	9	24	2.0	1.5		1	1 1	
1H HORTON, Dylan 2A BURTON, Brandon	5 10	13 11	10	23 22	2.5	1.5	•	ı	1			17 10	20	16 11	36 22	4.0	2.5	. 1	1		
46 SHOOK, Brandon	12	13	8	21	0.0					i		24	37	24	61	3.5	2.0		137500	3 .	
3Z PEEK, Patrick	4	11	7	18	1.0							16	27	16	43	2.0				1 .	
8D SELLERS, Trent	12	11	6	17	5.5	1.0	۲.		1			12	11	6	17	5.5	1.0		1		
1C BOLDEN, Nico	11	12	4	16	1.0							21	16	6	22	1.0					
1D LoVETT III, Michael	12	11	4	15	0.0	1 5						12	11	4	15	0.0	20				
93 FLOWERS, Nahje 95 SOREMEKUN, Adebay	6	5 4	8	13 12	2.0	1.5 1.0		i			1	30 20	18 12	24 13	42 25	7.5 6.5	3.0		3	1 1	
2C HANNAH, Reco	12	7	5	12	0.5	1.0				•		12	7	5	12	0.5	0.0				
97 HARRIS, Justin	8	4	4	8	1.0							8	4	4	8	1.0					
5E PAUNI, Elmer	9	5	3	8	0.0							9	5	3	8	0.0					
54 MURRAY, Langston	10		8	8	0.0							20	7	14	21	1.0					
9I GANSALLO, Ben 5Z LEWIS, James	12 10	3	3	6	0.0			1				12 10	3	3	6 4	0.0		. 1			
2H COLLIER, Tony	10	1	2	3	0.0		•	1		•		10	1	2	3	0.0		. 1			
52 BLACKWELL, Aaro	1	1	2	3	0.0						11:1	1	1	2	3	0.0					
88 WILLIAMS, Marcus	12	2	1	3	0.0							12	2	1	3	0.0					
2D HGHTOWER, Corey	5	2		2	0.0		4			h.,		9	2		2	0.0					
9 KRESS, Jordan	12	2		2	0.0						·	12	2	;	2	0.0					
3D EnRICO, Jared 1B HUNT, Antonio	9	1	1	2	0.0							32 4	4	1	5 2	0.0					
80 SOMOYE, Anu	10	2		2	0.0	•	•					46	4	4	8	0.0			20391	THE STATE OF	
4Z LOWERY, Shaddrick	12	1		1	0.0							12	1		1	0.0	A mark Clark				
71 ZAVALA, David	12	1		1	0.0							13	1	Med 1	1	0.0				77. 31.00	
7Z MANLY, Blair	6	:	1	1	0.0							29	4	2	6	0.0					
50 SALTES, Teton	12	1		1	0.0						1.00	28	1		1	0.0	- Na.				
55 JANG, Radson 64 STAPLEY, Kyle	4 12	1		1	0.0				: : 11 \ 4 \ 6	. 15 151		6 24	2	- 	1	0.0	200 200				
34 COLE, Bobby	12	1		1	0.0	edram.	**************************************					14	1		1	0.0			•		
17 LOGAN-GREENE, Ema	11	1		i	0.0							11	1	S.C.	1	0.0			No.		
13 MOLINA, Aaron	10	1		1	0.0							26	4		4	0.0					
96 DYER, Tyson	12	1		1	0.0	TELL						24	1		1	0.0					
TM TEAM Total	12	491	305	796	0.0 62	22		38	7	<u>.</u> 11	<u>.</u>										
Opponents		466			56				11		3										
Оррополю	12	700	020	132	00	10	10			10											

# TEAM STATISTICS

			Rushin	g		-	Receivir	ng		Pas	ssing			Kic	k Retu	urns		Pui	nt Retu	urns		tot
Date	Opponent	no.	yds	td	Ig	no.	yds	td	lg	cmp-att-int	yds	td	Ig	no.	yds	td	Ig	no.	yds	td	Ig	off
Aug 31	SAM HOUSTON STATE	32	145	4	53	18	340	0	51	18-40-0	340	0	51	3	79	0	28	5	47	0	23	485
Sep 14	at Notre Dame	46	212	2	47	10	151	0	41	10-29-3	151	0	41	2	30	0	15	2	2	0	2	363
Sep 21	NEW MEXICO STATE	51	243	3	23	16	355	3	62	16-28-1	355	3	62	2	36	0	21	1	5	0	5	598
Sep 28	at Liberty	43	223	0	35	12	139	1	22	12-26-2	139	1	22	0	0	0	0	1	2	0	2	362
Oct 04	at San Jose State	41	238	1	35	11	161	2	38	11-26-4	161	2	38	5	120	0	37	2	-2	0	0	399
Oct 11	COLORADO STATE	49	256	3	56	8	89	0	20	8-17-1	89	0	20	0	0	0	0	0	0	0	0	345
Oct 19	at Wyoming	37	169	0	40	14	203	1	28	14-28-0	203	1	28	0	0	0	0	2	17	0	14	372
Oct 26	HAWAI'I	31	207	2	67	23	293	2	59	23-40-2	293	2	59	3	128	0	58	2	27	0	19	500
Nov 02	at Nevada	29	109	1	20	19	237	0	30	19-36-0	237	0	30	0	0	0	0	3	33	0	15	346
Nov 16	at Boise State	45	117	1	24	14	175	0	35	14-22-0	175	0	35	3	60	0	25	2	1	0	1	292
Nov 23	AIR FORCE	43	268	1	48	8	90	2	27	8-18-0	90	2	27	6	142	0	29	0	0	0	0	358
Nov 30	UTAH STATE	54	276	2	25	10	107	2	30	10-21-2	107	2	30	2	32	0	28	4	15	0	6	383
New Mexi	co	501	2463	20	67	163	2340	13	62	163-331-15	2340	13	62	26	627	0	58	24	147	0	23	4803
ing ing		456	1971	22	76	258	3857	34	87	258-412-4	3857	34	87	19	439	0	71	18	131	0	24	5828

Games: 12 • Avg/rush: 4.9 • Avg/catch: 14.4 • Pass effic: 112.53 • KR avg: 24.1 • PR avg: 6.1 • All purpose avg/game: 470.7 • Total offense avg/gm: 400.2

			Tac	ckles		Sacks	Fur	nble	Pass I	Defens	е	blkd	PAT A	ttempt	s		off	
Date	Opponent	ua	а	total	tfl-yds	no-yds	ff	fr-yds	int-yds	qbh	brup	kick	kick	rush	rcv	saf	t/o	pts
Aug 31	SAM HOUSTON STATE	47	34	81	5.0-22	3.0-17	1	1-5	0-0	6	3	0	3-4	0	0	0	3	39
Sep 14	at Notre Dame	41	14	55	7.0-31	1.0-7	0	0-0	0-0	3	1	0	2-2	0	0	0	0	14
Sep 21	NEW MEXICO STATE	45	19	64	3.0-17	2.0-13	1	0-0	1-43	6	2	1	7-7	0	0	0	7	55
Sep 28	at Liberty	42	24	66	4.0-10	0.0-0	1	1-0	0-0	1	4	0	1-1	0	0	0	0	10
Oct 04	at San Jose State	40	32	72	9.0-37	3.0-26	1	1-0	0-0	2	7	2	3-3	0	0	0	0	21
Oct 11	COLORADO STATE	40	30	70	8.0-33	4.0-19	3	2-0	0-0	1	3	0	1-2	0	1	0	8	21
Oct 19	at Wyoming	48	26	74	6.0-35	3.0-24	1	0-0	0-0	0	0	0	1-1	0	0	0	0	10
Oct 26	HAWAI'I	35	26	61	3.0-13	2.0-12	0	0-0	1-9	0	7	0	4-4	0	0	0	7	31
Nov 02	at Nevada	50	16	66	8.0-44	2.0-24	0	0-0	0-0	0	1	0	1-1	0	0	0	0	10
Nov 16	at Boise State	40	18	58	3.0-23	2.0-22	1	1-0	1-19	0	3	0	0-1	0	0	0	0	9
Nov 23	AIR FORCE	31	26	57	4.0-8	0.0-0	2	1-0	0-0	1	1	0	1-2	0	0	0	3	22
Nov 30	UTAH STATE	32	40	72	2.0-3	0.0-0	0	0-0	1-0	4	6	0	1-4	0	0	0	6	25
New Me	xico	491	305	796	62.0-276	22.0-164	11	7-5	4-71	24	38	3	25-32	0	1	0	34	267
		466	326	792	56.0-196	18.0-109	10	11-43	15-133	10	40	3	55-58	0	1	0	100	446

					Pur	nting					Field	Goals			Ki	ckoffs		
Date	Opponent	no.	yds	avg	long	blkd	tb	fc	50+	i20	md-att	long	blkd	no.	yds	avg	tb	ob
Aug 31	SAM HOUSTON STATE	9	421	46.8	59	0	0	5	3	2	4-4	44	0	9	585	65.0	7	0
Sep 14	at Notre Dame	6	279	46.5	63	0	1	0	2	3	0-0	0	0	3	171	57.0	1	0
Sep 21	NEW MEXICO STATE	2	119	59.5	63	0	1	1	2	1	2-2	49	0	10	608	60.8	6	1
Sep 28	at Liberty	5	239	47.8	58	0	0	1	3	5	1-1	52	0	2	130	65.0	1	0
Oct 04	at San Jose State	4	165	41.2	60	1	0	0	1	2	0-1	0	0	4	202	50.5	1	0
Oct 11	COLORADO STATE	7	303	43.3	56	0	0	4	1	7	0-0	0	0	4	256	64.0	1	0
Oct 19	at Wyoming	4	151	37.8	46	0	1	1	0	3	1-1	25	0	3	195	65.0	3	0
Oct 26	HAWAI'I	3	138	46.0	56	0	0	0	2	2	1-2	39	0	6	334	55.7	3	0
Nov 02	at Nevada	6	269	44.8	55	0	1	2	2	3	1-2	49	0	3	195	65.0	2	0
Nov 16	at Boise State	5	233	46.6	59	0	0	0	2	3	1-2	40	0	3	180	60.0	0	0
Nov 23	AIR FORCE	3	144	48.0	54	0	0	2	2	2	1-1	40	0	5	310	62.0	5	0
Nov 30	UTAH STATE	6	277	46.2	53	0	0	0	2	2	0-0	0	0	5	273	54.6	1	1
New Me	exico	60	2738	45.6	63	1	4	16	22	35	12-16	52	0	57	3439	60.3	31	2
		54	2392	44.3	64	0	2	5	12	16	11-16	49	2	80	4872	60.9	44	3

# OPPONENT STATISTICS

		CONTRACT OF	Rushin	g			Receivir	ng		Pas	ssing			Kic	ck Retu	ırns		Pu	nt Reti	urns		tot -
Date	Opponent	no.	yds	td	lg	no.	yds	td	Ig	cmp-att-int	yds	td	lg	no.	yds	td	Ig	no.	yds	td	Ig	off
Aug 31	SAM HOUSTON STATE	35	115	2	31	35	443	2	65	35-60-0	443	2	65	2	29	0	16	2	9	0	6	558
Sep 14	at Notre Dame	38	157	2	24	17	434	6	65	17-27-0	434	6	65	2	64	0	45	2	17	0	17	591
Sep 21	NEW MEXICO STATE	34	154	4	31	30	335	3	53	30-47-1	335	3	53	2	98	0	71	0	0	0	0	489
Sep 28	at Liberty	31	160	0	38	24	306	2	53	24-36-0	306	2	53	1	45	0	45	2	14	0	13	466
Oct 04	at San Jose State	34	52	1	11	26	412	2	80	26-39-0	412	2	80	1	10	0	10	3	4	0	4	464
Oct 11	COLORADO STATE	38	131	2	64	25	420	3	87	25-34-0	420	3	87	3	62	0	31	1	0	0	0	551
Oct 19	at Wyoming	55	259	2	40	9	86	1	25	9-15-0	86	1	25	0	0	0	0	0	0	0	0	345
Oct 26	HAWAI'I	34	255	3	76	21	323	2	57	21-40-1	323	2	57	1	17	0	17	2	12	0	10	578
Nov 02	at Nevada	34	64	1	19	28	305	2	57	28-40-0	305	2	57	1	27	0	27	1	24	0	24	369
Nov 16	at Boise State	37	215	1	50	16	294	4	51	16-29-1	294	4	51	3	53	0	25	2	26	0	23	509
Nov 23	AIR FORCE	45	213	2	31	9	327	4	76	9-10-0	327	4	76	0	0	0	0	0	0	0	0	540
Nov 30	UTAH STATE	41	196	2	15	18	172	3	42	18-35-1	172	3	42	3	34	0	16	3	25	0	13	368
Opponent	S	456	1971	22	76	258	3857	34	87	258-412-4	3857	34	87	19	439	0	71	18	131	0	24	5828
		501	2463	20	67	163	2340	13	62	163-331-15	2340	13	62	26	627	0	58	24	147	0	23	4803

Games: 12 • Avg/rush: 4.3 • Avg/catch: 14.9 • Pass effic: 166.55 • KR avg: 23.1 • PR avg: 7.3 • All purpose avg/game: 544.2 • Total offense avg/gm: 485.7

	1	Ta	ckles		Sacks	Fur	nble	Pass [	Defens	е	blkd	PAT At	tempts	s		off	
Date Opponent	ua	а	total	tfl-yds	no-yds	ff	fr-yds	int-yds	qbh	brup	kick	kick r	ush	rcv	saf	t/o	pts
Aug 31 SAM HOUSTON STATE	39	16	55	6.0-13	0.0-0	0	0-0	0-0	2	10	0	2-3	0	1	0	0	31
Sep 14 at Notre Dame	42	26	68	8.0-20	0.0-0	0	1-9	3-36	6	5	0	9-9	0	0	0	28	66
Sep 21 NEW MEXICO STATE	41	32	73	2.0-11	0.0-0	0	0-0	1-17	0	3	0	7-7	0	0	0	7	52
Sep 28 at Liberty	38	28	66	4.0-9	2.0-6	0	0-0	2-23	0	2	0	2-2	0	0	0	0	17
Oct 04 at San Jose State	35	32	67	1.0-1	0.0-0	3	2-0	4-24	1	4	1	2-3	0	0	0	16	32
Oct 11 COLORADO STATE	39	24	63	4.0-20	2.0-18	1	2-0	1-17	1	1	0	5-5	0	0	0	7	35
Oct 19 at Wyoming	41	22	63	6.0-14	2.0-10	2	1-1	0-0	0	3	0	2-3	0	0	0	7	23
Oct 26 HAWAI'I	37	24	61	5.0-17	2.0-10	0	0-0	2-16	0	3	0	6-6	0	0	0	7	45
Nov 02 at Nevada	39	16	55	3.0-26	2.0-25	1	0-0	0-0	0	4	0	3-3	0	0	0	0	21
Nov 16 at Boise State	39	38	77	10.0-32	4.0-16	1	2-33	0-0	0	0	0	6-6	0	0	0	7	42
Nov 23 AIR FORCE	34	36	70	2.0-12	1.0-8	1	1-0	0-0	0	2	1	6-6	0	0	0	7	44
Nov 30 UTAH STATE	42	32	74	5.0-21	3.0-16	1	2-0	2-0	0	3	1	5-5	0	0	0	14	38
Opponents	466	326	792	56.0-196	18.0-109	10	11-43	15-133	10	40	3	55-58	0	1	0	100	446
	491	305	796	62.0-276	22.0-164	11	7-5	4-71	24	38	3	25-32	0	1	0	34	267

					Pun	iting					Field	Goals			Ki	ckoffs		
Date	Opponent	no.	yds	avg	long	blkd	tb	fc	50+	i20	md-att	long b	olkd	no.	yds	avg	tb	ob
Aug 31	SAM HOUSTON STATE	9	416	46.2	60	0	0	1	2	3	1-1	46	0	5	325	65.0	2	0
Sep 14	at Notre Dame	4	163	40.8	48	0	0	1	0	2	1-1	36	0	10	567	56.7	4	1
Sep 21	NEW MEXICO STATE	3	158	52.7	60	0	0	0	1	0	1-2	33	1	9	561	62.3	5	1
Sep 28	at Liberty	4	173	43.2	52	0	1	1	1	1	1-2	42	0	4	260	65.0	4	0
Oct 04	at San Jose State	5	202	40.4	51	0	0	0	1	2	4-5	49	1	8	450	56.2	1	0
Oct 11	COLORADO STATE	5	228	45.6	56	0	0	0	1	1	0-1	0	0	6	390	65.0	6	0
Oct 19	at Wyoming	4	178	44.5	51	0	1	1	1	1	1-2	36	0	5	325	65.0	5	0
Oct 26	HAWAI'I	4	198	49.5	55	0	0	0	2	2	1-1	24	0	8	523	65.4	5	0
Nov 02	at Nevada	7	296	42.3	53	0	0	0	1	2	0-0	0	0	4	160	40.0	4	0
Nov 16	at Boise State	2	89	44.5	48	0	0	0	0	0	0-0	0	0	7	431	61.6	3	0
Nov 23	AIR FORCE	0	0	0.0	0	0	0	0	0	0	0-0	0	0	7	444	63.4	0	1
Nov 30	UTAH STATE	7	291	41.6	64	0	0	1	2	2	1-1	45	0	7	436	62.3	5	0
Oppone	ents	54	2392	44.3	64	0	2	5	12	16	11-16	49	2	80	4872	60.9	44	3
		60	2738	45.6	63	1	4	16	22	35	12-16	52	0	57	3439	60.3	31	2

		-	7	70	
r	μ,	7	7	H	П

#8 TUIOTI, Tevaka	Comp	Att	Int	Pct	Yards	TD	Long	Sacked	Effic
Notre Dame	6	13	0	46.2	132	0	41	0-0	131.45
New Mexico State	16	28	1	57.1	355	3	62	0-0	191.86
Liberty	12	26	2	46.2	139	1	22	2-6	88.37
San Jose State	4	10	1	40.0	34	0	14	0-0	48.56
Wyoming	5	10	0	50.0	60	1	21	0-0	133.40
Hawai'i	23	40	2	57.5	293	2	59	2-10	125.53
Nevada	19	36	0	52.8	237	0	30	2-25	108.08
Boise State	14	21	0	66.7	175	0	35	4-16	136.67
Air Force	3	11	0	27.3	35	0	15	1-8	54.00
TOTALS	102	195	6	52.3	1460	7	62	11-65	120.89
#4 JONES, Sheriron	Comp	Att	Int	Pct	Yards	TD	Long	Sacked	Effic
Sam Houston State	6	11	0	54.5	122	0	47	0-0	147.71
Notre Dame	4	15	3	26.7	19	0	12	0-0	-2.69
San Jose State	7	16	3	43.8	127	2	38	0-0	114.17
Colorado State	8	17	1	47.1	89	0	20	2-18	79.27
Wyoming	9	17	0	52.9	143	0	28	2-10	123.60
TOTALS	34	76	7	44.7	500	2	47	4-28	90.26
#10 HALL, Trae	Comp	Att	Int	Pct	Yards	TD	Long	Sacked	Effic
Air Force	5	7	0	71.4	55	2	27	0-0	231.71
Utah State	10	21	2	47.6	107	2	30	3-16	102.80
TOTALS	15	28	2	53.6	162	4	30	3-16	135.03
#12 HUGHES, Brandt	Comp	Att	Int	Pct	Yards	TD	Long	Sacked	Effic
Sam Houston State	12	29	0	41.4	218	0	51	0-0	104.52
TOTALS	12	29	0	41.4	218	0	51	0-0	104.52
#15 DRENNAN, Q	Comp	Att	Int	Pct	Yards	TD	Long	Sacked	Effic
Notre Dame	0	1	0	0.0	0	0	0	0-0	0.00
TOTALS	0	1	0	0.0	0	0	0	0-0	0.00

# RUSHING & RECEIVING

RUSHING	No-Yds/TD	SHSU	ND	NMSU	LIB	SJSU	CSU	WY	UH	NEV	BSU	AF	USU
DAVIS, Ahmari	140-832/7	16-107/2	9-22/0	28-133/2	18-99/0	22-96/0	DNP	14-86/0	16-200/2	15-80/1	2-9/0	DNP	DNP
CARROLL, Bryson	105-536/2	DNP	6-69/1	9-38/0	13-61/0	5-28/0	26-193/1	12-55/0	8-10/0	4-9/0	10-11/0	DNP	12-62/0
TUIOTI, Tevaka	52-262/0	DNP	1-5/0	7-59/0	7-57/0	2-4/0	DNP	3-30/0	59/0	8-18/0	11-19/0	8-79/0	DNP
JONES, Sheriron	47-204/3	6-35/2	8-23/0	DNP	-	11-104/1	17-54/0	512/0	DNP	DNP	DNP	DNP	DNP
COLE, Bobby	27-189/2	-	1-37/1				-		1-1/0	-	3-21/0	11-58/1	11-72/0
HALL, Trae	28-163/2	DNP	2-15/0	-	DNP	DNP	DNP	DNP	DNP	DNP	DNP	4-33/0	22-115/2
MORAN, Kentrail	27-100/2	DNP	5-16/0	DNP	DNP	DNP	3-7/2	1-5/0	1-5/0	DNP	10-30/0	7-37/0	DNP
GRAY, Micah	16-84/1	-	-	-	-	-	-	-	-	-	4-20/1	5-29/0	7-35/0
VIGILANT, Daevo	17-53/1	11/0	3-19/0	3-14/1	3-5/0		2-8/0			1-3/0	4-5/0	DNP	DNP
JONES, Javohn	8-26/0	3-11/0	5-15/0	DNP	DNP	-	-	DNP	DNP	DNP	DNP	DNP	DNP
ALEXANDER, Chad	5-25/0	DNP	DNP				DNP	DNP	DNP	DNP	DNP	5-25/0	DNP
GRIFFIN IV, Jay	3-12/0	1-2/0	1-8/0	-	1-2/0	-	DNP	DNP	-	DNP	DNP	DNP	DNP
LOGAN-GREENE, E	6-12/0		DNP	-		1-6/0	16/0	1-1/0	-		1-2/0	1-6/0	1-3/0
JOHNSON, Lawren	3-9/0	DNP	3-9/0	DNP	DNP	DNP	DNP	DNP	DNP	DNP	DNP	DNP	DNP
VIEIRA, Thomas	1-4/0	Time .				-	-	1-4/0	-	-	-		article -
LILLY, Elijah	2-3/0	1-1/0	-	1-2/0	DNP	DNP	DNP	DNP	DNP	DNP	DNP	DNP	DNP
DYER, Tyson	1-2/0		1-2/0	Sales El Viv				-	-				
PATTERSON III,	2-1/0	-	-	-	-	-	-	-	-	-	-	2-1/0	-
HUGHES, Brandt	15/0	15/0	DNP	DNP	DNP	DNP	DNP	DNP	DNP	DNP	DNP	DNP	DNP
TEAM	1049/0	35/0	128/0	33/0	11/0	-	-	-	-	11/0	-	-	111/0
RECEIVING	No-Yds/TD	SHSU	ND	NMSU	LIB	SJSU	CSU	WY	UH	NEV	BSU	AF	USU
KRESS, Jordan	28-530/6	1-47/0		3-122/2		2-46/1		4-94/0	4-100/1	4-40/0	4-41/0	3-24/1	3-16/1
WILLIAMS, Marcu	26-428/1	2-46/0	_	2-73/0	3-33/0	2-38/0	5-58/0	2-27/0	1-24/0	6-74/0	1-35/0	-	2-20/1
UMEH, Anselem	21-272/0	1-9/0		3-42/0		1-5/0		1-8/0	6-92/0	4-64/0	3-31/0	1-5/0	1-16/0
MOLINA, Aaron	14-245/3	3-40/0	2-79/0	_	2-28/1	-	1-20/0	3-35/1	_	DNP	DNP	1-27/1	2-16/0
PATTERSON III,	8-198/2		**************************************	2-72/1	1-22/0	1-38/1			1-7/0			2-29/0	1-30/0
LOGAN-GREENE, E	19-193/0	-	DNP	-	1-4/0	-	1-8/0	3-28/0	4-34/0	4-54/0	5-60/0	1-5/0	- 1
GRIFFIN IV, Jay	13-118/0	2-36/0	3-27/0	12/0	2-28/0	1-10/0	DNP	DNP	4-19/0	DNP	DNP	DNP	DNP
LILLY, Elijah	7-95/0	3-33/0	1-24/0	3-38/0	DNP	DNP	DNP	DNP	DNP	DNP	DNP	DNP	DNP
SOMOYE, Anu	5-76/1	3-62/0		1-5/0					1-9/1			DNP	DNP
DAVIS, Ahmari	3-63/0	2-58/0	-	_	_	1-5/0	DNP	-	_	-	-	DNP	DNP
DRENNAN, Q	5-48/0	1-9/0	111 -	DNP	2-24/0	2-15/0	474	DNP	DNP	DNP	DNP	DNP	DNP
VIEIRA, Thomas	4-30/0	-	-	-	-	-	-	1-11/0	1-2/0	-	1-8/0	-	1-9/0
JONES, Javohn	3-13/0		1-6/0	DNP	DNP	1-4/0	1-3/0	DNP	DNP	DNP	DNP	DNP	DNP
CARROLL, Bryson	2-12/0	DNP	1-7/0	1-5/0	-	-	-	-	-	-	-	DNP	-
VIGILANT, Daevo	4-11/0	ALC: UNITED THE	1-0/0		1-0/0		Sell-line	enderes.	1-6/0	1-5/0		DNP	DNP
JONES, Jr., Jef	1-8/0	DNP	1-8/0	-	-	-	DNP	DNP	DNP	DNP	DNP	DNP	DNP
The state of the s	Very control of the State of	440000000000000000000000000000000000000	Control of the latest and	3.11.11.11.11.10.10.10.10.10.10.10.10.10.	AND COUNTY					Territorio	10 THE R. P. LEWIS CO., LANSING	1754 St. 2564 A. S.	10.00.000

					TAC	CKLES							
Total Tackles	UA-A	Total	SHSU	ND	NMSU	LIB	SJSU	CSU	WY	UH	NEV	BSU	AF l
HART, Alex	46-36	82	4-6	4-0	4-3	6-2	3-4	3-2	5-3	2-4	4-4	6-2	3-1
VAINIKOLO, Alex	42-34	76	3-3	2-1	1-0	0-1	5-2	3-4	6-3	5-3	7-3	4-1	3-5
HERNANDEZ, John	30-24	54	6-5	3-2		DNP	0-2	4-1	6-5	1-2	2-1	2-1	4-3
ROGERS, De'John	40-12	52	6-1	1-0	7-0	4-3	1-0	4-1	1-1	4-0	5-1	4-1	2-0
REED II, Jerric	35-16	51	2-1	2-1	2-2	7-3	7-2	3-2	DNP	4-1	3-2	2-0	DNP
HEARN, Jacobi	32-17	49	1-0	3-0	2-3	1-0	2-2	5-1	6-2	1-1	1-0	3-1	2-4
BEATON, Letayve	36-13	49	2-0	4-0	3-0	5-2	3-2	6-3	3-3	4-0	2-1	1-1	
MARTIN, Donte	30-11	41	2-1	1-0	5-1	3-2	4-0	1-2	3-0	1-1	4-1	3-1	2-0
AUSTIN, Erin	23-12	35	4-1	2-1	1-2	2-1	3-2	2-2	4-0	2-1	2-0	1-0	0-1
NOBLE, Joey	15-11	26	0-1	0-2		Strick characteristics at the or	DNP	0-2	2-3	1-1	4-0	2-0	3-1
MILLER, Kameron	12-13	25	1-4	0-2	2-0		1-3	1-0	3-0	DNP	1-0	1-2	2-2
SANDERS, Devin	15-9	24	1-0	2-0	3-0	1-1	0-2	1-2	1-0	2-2	1-0	2-1	-
HORTON, Dylan	13-10	23	5-3	3-2	3-1	2-4		DNP	DNP	DNP	DNP	DNP	DNP
BURTON, Brandon	11-11	22	-	DNP	eline (specifical) and The Life	-	2-3	1-2	DNP	1-3	-	2-0	3-2
SHOOK, Brandon	13-8	21		3-1	4-1	1-0	Standard Co.		0-1	1-1	1-0	2-2	1-1
PEEK, Patrick	11-7	18	4-3	3-0	0-2	4-2	DNP	DNP	DNP	DNP	DNP	DNP	DNP
SELLERS, Trent	11-6	17	0-1	1-0	1-0	1-0	2-0		0-1		3-0	1-0	2-2
BOLDEN, Nico	12-4	16	1-0	-	-	-	DNP	1-0	5-3	-	-	2-1	3-0
LoVETT III, Mic	11-4	15		2-0	1-0		1-0	1-0			6-0	0-2	
FLOWERS, Nahje	5-8	13	DNP	DNP	1-1	-	1-2	1-2	1-1	DNP	1-2	DNP	DNP
HANNAH, Reco	7-5	12			Translation was	3-1	1-1			0-1	2-0	0-1	
SOREMEKUN, Adeb	4-8	12	2-1	0-1	-	-	1-1	DNP	-	1-2	0-1	DNP	DNP
MURRAY, Langsto	0-8	8			DNP	0-1		0-1	of the second	0-2	DNP		0-4
HARRIS, Justin	4-4	8	DNP	2-1	DNP	-	0-1	1-2	-	1-0	-	-	DNP
PAUNI, Elmer	5-3	8	DNP		DNP	DNP	0-1	0-1	1-0	1-0	1-0	-	-
GANSALLO, Ben	3-3	6	-	1-0	0-1	1-1	0-1		-	_	-	_	1-0
LEWIS, James	3-1	4	DNP		2-1	DNP			1	1-0		-	-
COLLIER, Tony	1-2	3	DNP	DNP	1-1	-	0-1	-	-	-	-	-	-
BLACKWELL, Aaro	1-2	3	1-2	DNP	DNP	DNP	DNP	DNP	DNP	DNP	DNP	DNP	DNP
WILLIAMS, Marcu	2-1	3	-	-	1-0	-	1-0	_	-	-	-	0-1	-
EnRICO, Jared	1-1	2	1-0		DNP	DNP		DNP		0-1			-
SOMOYE, Anu	2-0	2	-	-	1-0	-	-	-	-	1-0	-	-	DNP
HIGHTOWER, Core	2-0	2		DNP	DNP		DNP	DNP	DNP		DNP	DNP	-
HUNT, Antonio	2-0	2	1-0	1-0	-	DNP	DNP	DNP	DNP	-	DNP	DNP	DNP
KRESS, Jordan	2-0	2	-			-	-	1-0					-
JANG, Radson	1-0	1	-	-	DNP	-	DNP	DNP	1-0	DNP	DNP	DNP	DNP
SALTES, Teton	1-0	1				1-0						-	-
STAPLEY, Kyle	1-0	1	-	-	-	-	-	-	-	-	-	1-0	-
ZAVALA, David	1-0	1					1-0				-		-
MOLINA, Aaron	1-0	1	-	-	-	-	1-0	-	-	_	DNP	DNP	-
DYER, Tyson	1-0	1		1-0									
LOGAN-GREENE, E	1-0	1	-	DNP	-	-	-	-	-	1-0	-	-	-
LOWERY, Shaddri	1-0	1	New York								711	1-0	-
MANLY, Blair	0-1	1	0-1	DNP	DNP	DNP	DNP	-	-	-	-	-	DNP
COLE, Bobby	1-0	1						1-0				-	

Aug. 31 - Sam Houston State

Sept. 14 at Notre Dame

Sept. 21 - New Mexico State

Sept. 28 at Liberty



Oct. 4 at San Jose State



Oct. 11 - Colorado State



Oct. 19 at Wyoming



Oct. 26 - Hawai'i



Nov. 2 at Nevada







Nov. 30 - Utah State











### INDIVIDUAL

50-YARD TOUCHDOWN RUN

New Mexico: 67, Ahmari Davis vs. Hawai'i (10/26/2019) Opponent: 76, Cole McDonald, Hawai'i (10/26/2019)

New Mexico: 73, Teriyon Gipson vs. Wyoming (11/26/2016) Opponent: 76, Cole McDonald, Hawai'i (10/26/2019)

**70-YARD RECEPTION** 

New Mexico: 74, Elijah Lilly from Sheriron Jones at UNLV (10/6/2018) Opponent: 76, Benjamin Waters from Darrell Hammond III, Air Force (11/23/2019)

**30 RUSHING ATTEMPTS** 

New Mexico: 30, Tyrone Owens at New Mexico State (9/15/2018) Opponent: 33, Xavier Valladay, Wyoming (10/19/2019)

**150 YARDS RUSHING** 

New Mexico: 200, Ahmari Davis vs. Hawai'i (10/26/2019) Opponent: 192, Xavier Valladay, Wyoming (11/24/2018)

**200 YARDS RUSHING** 

New Mexico: 200, Ahmari Davis vs. Hawai'i (10/26/2019) Opponent: 253, Jonathan Taylor, Wisconsin (9/8/2018)

TWO PLAYERS, 100 + YARDS RUSHING

New Mexico: Tyrone Owens (164), Daryl Chestnut (145) & Lamar

Jordan (116) vs. UNLV (11/17/2017)

Opponent: Xavier Valladay (127) & Sean Chambers (117) Wyoming (10/19/2019)

THREE PLAYERS, 100 + YARDS RUSHING

New Mexico: Tyrone Owens (164), Daryl Chestnut (145) & Lamar Jordan (116) vs. UNLV (11/17/2017)

Opponent: Marvin Kinsey (127), Izzy Matthews (107) & Dalyn Dawkins (102), Colorado State (11/19/2016)

30 PASS COMPLETIONS

New Mexico: 30, B.R. Holbrook vs. Texas Tech (9/11/2010) Opponent: 30, Josh Adkins, New Mexico State (9/21/2019)

**50 PASS ATTEMPTS** 

New Mexico: 50, B.R. Holbrook vs. Texas Tech (2010) Opponent: 57, Tyler Rogers, New Mexico State (9/9/2017) **400 YARDS PASSING** 

New Mexico: 408, Casey Kelly vs. UNLV (11/1/2003)

Opponent: 420, Patrick O'Brien, Colorado State (10/11/2019)

100 YARDS RUSHING & PASSING

New Mexico: Trae Hall (115 rushing, 107 passing) vs. Utah State (11/30/2019)

Opponent: Cole McDonald (140 rushing, 237 passing), Hawai'i (10/26/2019)

**500 YARDS TOTAL OFFENSE** 

New Mexico: 594, Jeremy Leach vs. Utah (11/11/1989) Opponent: 527, Derek Carr, Fresno State (11/23/2013)

**10 PASS RECEPTIONS** 

New Mexico: 11, Ty Kirk vs. New Mexico State (10/1/2011) Opponent: 11, Romeo Doubs, Nevada (11/2/2019)

150 YARDS RECEIVING

New Mexico: 209, Deon Long vs. Sam Houston State (9/24/2011) Opponent: Benjamin Waters (171) & Geraud Sanders (156), Air Force (11/23/2019)

2+ PLAYERS, 100 + YARDS RECEIVING

New Mexico: Deon Long (209) & Ty Kirk (127) vs. Sam Houston State (9/24/2011)

Opponent: Benjamin Waters (171) & Geraud Sanders (156), Air Force (11/23/2019)

SCORED THREE TOUCHDOWNS

New Mexico: 3, Tyrone Owens vs. Liberty (9/29/2018) Opponent: 3, Josh Adkins, New Mexico State (9/21/2019)

**FOUR TOUCHDOWN PASSES** 

New Mexico: 4, Sheriron Jones at UNLV (10/6/2018) Opponent: 4, Darrell Hammond III, Air Force (11/23/2019)

**FOUR RUSHING TOUCHDOWNS** 

New Mexico: 4, Ahmari Davis at New Mexico State (9/15/2018)

Opponent: 5, Dee Hart, Colorado State (11/22/2014)

THREE TOUCHDOWN RECEPTIONS

New Mexico: 3, Deon Long vs. Sam Houston State (2011) Opponent: 3, Sean Modster, Boise State (11/16/2018)

**FIVE FIELD GOALS** 

New Mexico: 5, James Aho vs. Arizona (2008) Opponent: 5, Drew Dunning, Washington St. (2003)

**50-YARD FIELD GOAL** 

New Mexico: 52, Andrew Shelley at Liberty (9/28/2019) Opponent: 52, Wyatt Bryan, Colorado State (10/20/2017)

TWO INTERCEPTIONS

New Mexico: 2, Marcus Hayes at New Mexico State (9/15/2018)

Opponent: 2, DJ Williams, Utah State (11/30/2019)

TWO FUMBLE RECOVERIES

New Mexico: 2, Adebayo Soremekun vs. San Diego St. (11/3/2018) 400 YARDS RUSHING

Opponent: 2, Sonatane Lui, Boise State, 11/16/2019 PUNT RETURN FOR TOUCHDOWN (no block)

New Mexico: 86 yards, Marcus Hayes vs. Boise State (11/16/2018) Opponent: 90 yards, Christian Kirk, Texas A&M (11/11/2017)

TWO PUNT RETURNS FOR TOUCHDOWN (no block)

New Mexico: Has not occurred

Opponent: 64 yards, 61 yards Cliff Harris, Oregon (2010)

KICKOFF RETURN FOR A TOUCHDOWN

New Mexico: 100 yards, Elijah Lilly vs. Texas A&M (11/11/2017) Opponent: 100 yards, Mike Edwards, Hawai'i (10/13/2012)

INTERCEPTION RETURN FOR TOUCHDOWN

New Mexico: 43 yards, Jerrick Reed II vs. New Mexico State (9/21/2019) Opponent: 14 yards, Solomon Matautia, Hawai'i (10/26/2019)

**BLOCKED PAT** 

New Mexico: Adebayo Soremekun at San Jose State (10/4/2019)

Opponent: Jacoby Wildman, Utah State (11/30/2019)

**BLOCKED FIELD GOAL** 

New Mexico: Nahje Flowers at San Jose State (10/4/2019) Opponent: DeAndre Elliott, Colorado State (11/21/2015)

**BLOCKED FIELD GOAL RETURN** 

New Mexico: 45 yards, Anthony Hooks vs. UTEP (2010)

Opponent: Has not occurred

**BLOCKED PUNT** 

New Mexico: Victor James at San Diego State (10/31/2009) Opponent: Bailey Gaither, San Jose State (10/4/2019)

FUMBLE RETURN FOR A TOUCHDOWN

New Mexico: 0 yards, Jalin Burrell at Air Force (11/10/2018) Opponent: 24 yards, Sonatane Lui, Boise State (11/16/2019)

**DEFENSIVE TWO-POINT CONVERSION** 

New Mexico: Jalin Burrell vs. New Mexico State (9/9/2017)

Opponent: Milton Bugg III, Air Force (11/23/2019)

TEAM

**OVERTIME GAME** 

Won 42-35 (OT) at UTEP (2013)

SHUTOUT

New Mexico: 66-0 vs. Mississippi Valley State (9/5/2015); FBS: 24-0

vs. Wyoming (10/4/2008)

Opponent: 38-0, Fresno State (10/14/2017)

New Mexico: 55 vs. New Mexico State (9/21/2019) Opponent: 52, New Mexico State (9/21/2019)

**60 RUSHING ATTEMPTS** 

New Mexico: 60 at UNLV (10/6/2018) Opponent: 67, Air Force (11/10/2017)

**300 YARDS RUSHING** 

New Mexico: 319 vs. Incarnate Word (9/1/2018) Opponent: 366, Wyoming (11/24/2018)

New Mexico: 482, UNLV (11/17/2017) Opponent: 478, Air Force (11/10/2018)

**FOUR RUSHING TDS** 

New Mexico: 4, Sam Houston State (8/31/2019) Opponent: 4, New Mexico State (9/21/2019)

400 YARDS PASSING

New Mexico: 434 vs. Sam Houston State (9/24/2011) Opponent: 420, Colorado State, (10/11/2019)

**FOUR PASSING TDS** 

New Mexico: 4 at UNLV (10/6/2018) Opponent: 4, Air Force (11/23/2019) **500 YARDS TOTAL OFFENSE** 

New Mexico: 500 vs. Hawai'i (10/26/2019) Opponent: 540, Air Force (11/23/2019)

30 FIRST DOWNS

New Mexico: 32, Incarnate Word (9/1/2018) Opponent: 30, Boise State (11/16/2018) INTERCEPTED FIVE PASSES

New Mexico: 5 at New Mexico State (9/15/2018) Opponent: 5, Wyoming (10/28/2017)

**100 YARDS IN PENALTIES** 

New Mexico: 102 vs. Colorado State (10/11/2019) Opponent: 117, Colorado State (10/11/2019)

**NO PENALTIES** 

New Mexico: Air Force (11/10/2018)

Opponent: Researching LOST FIVE FUMBLES

New Mexico: 5 vs. Brigham Young (10/25/1984)

Opponent: 5, Air Force (10/25/2007) FAILED TO GAIN 100 YARDS RUSHING New Mexico: 49 vs. Wyoming (11/24/2018) Opponent: 43, UNLV (10/6/2018)

FAILED TO GAIN 100 YARDS PASSING New Mexico: 90 vs. Air Force (11/23/2019) Opponent: 86, Wyoming (10/19/2019) **FAILED TO GAIN 200 YARDS TOTAL OFFENSE** 

New Mexico: 83 vs. Wyoming (11/24/2018) Opponent: 166, UNLV (10/6/2018)

RECORDED A SAFETY

New Mexico: Jermane Convers tackled Utah State's Derrick Thompson

in the end zone after a fumbled handoff (10/27/2018) Opponent: Team safety, TCU (11/28/2009)

**NO PUNTS** 

New Mexico: vs. Colorado State (11/16/2013)

Opponent: Air Force (11/23/2015)

SCORED TDS ON OFFENSE, DEFENSE AND SPECIAL TEAMS

100, Ivory McCann, Texas Tech (2001)

New Mexico: vs. ULM (10/22/2016) Opponent: Utah (2010)

# ५००२ लागराइ । अर पाताल वसरवादमान्द्र पद्ध, ५०३० इ

	INDIVIDUAL TEAM		INDIVIDUAL	TEAM
First Downs	40, Boise State (11/14/2015)	INTs	3, Gerald Campbell, UTEP (1950)	
Rushing Att.	47, Steve Bartalo, CSU (1985)		3, Gene Franz, BYU (1962)	
	82, Air Force (1987)		3, Derwin Gray, BYU (1990)	
Rushing Yards	325, Andre Davis, TCU (1994)			7, UTEP (1950)
	646, Air Force (1987)		7, V	Vest Texas (1950)
Long TD	94, Alvester Alexander, Wyoming (2010)			7, Arizona (1953)
Rushing TDs	6, Kapri Bibbs, Colorado State (2013)	Rec. Yards	281, Thomas Sperbeck, Boise State (	11/14/2015)
	10, Air Force (1987)	Receptions	22, Jay Miller, BYU (1973)	
Pass Att.	75, Brett Rypien, Boise State (11/14/2015)	TD Rec.	4, Kirk Pendleton, BYU (1983)	
	75, Boise State (11/14/2015)		4, Roger Garidel, Utah (1971)	
Pass Comp.	47, Chase Holbrook, New Mexico St. (2007)	INT Return	100, Larry Durham, UTEP (1962)	
	47, New Mexico St. (2007)	Field Goals	5, Hawai'i (1981)	
Passing Yards	585, Robbie Bosco, BYU (1985)		5, Washington St. (2003)	
	585, BYU (1985)	Long FG	56, Owen Pochman, BYU (2000)	
Long Pass	98, Jack Steptoe from Dan Hagemann, Utah (1976)	Punts	13, Lonnie Crittenden, UTEP (1962)	- To Shipping I
Total Plays	84, Brad Smith, Missouri (2005)			13, UTEP (1962)
	105, Missouri (2005)			13, UTEP (1983)
Total Off.	592, Robbie Bosco, BYU (1985)	Long Punt	89, Jeff Babcock, Colorado St. (2004)	
	822, Fresno State (2013)	<b>Punt Return</b>	95, Morris Owens, Arizona St. (1972	)
TD Passes	7, Derek Carr, Fresno State (2013)	KO Return	100, Cedric Johnson, UTEP (1996)	-

7, Fresno State (2013)

7, UTEP (1967)



# Game 1: 8/31/2019 Albuquerque, N.M. Att: 13,749

ALBUQUERQUE, N.M. — The University of New Mexico got a pair of second half touchdowns from Sheriron Jones and then staved off a late comeback attempt with a fourth down sack by Jacobi Hearn as the Lobos defeated Sam Houston State, the No. 22 team in the FCS, 39-31 in front of 13,749 fans at Dreamstyle Stadium.

After the game, UNM's post-game press conference was canceled after head coach Bob Davie needed medical attention after meeting with his team. Director of Athletics Eddie Nuñez released the following statement.

"Immediately following tonight's football game between The University of New Mexico and Sam Houston State University, Lobo Head Coach Bob Davie was taken to the hospital as a result of what appeared to be a serious medical incident. The University will release more information as it becomes available. We ask that you keep the Davie family

The Lobos are idle next week and then head to Notre Dame on Saturday. September 14.

UNM led for most of the game as starting quarterback Brandt Hughes threw for 218 yards in the first half. Hughes led UNM to a pair of touchdowns by Ahmari Davis on the ground and three Andrew Shelley field goals, but he suffered a shoulder injury and gave way to Jones in the second half.

Jones, who started seven games last year, entered with UNM down 23-22 after the Bearkats took the opening second half kickoff and went 75 yards in seven plays for what amounted to SHSU's only lead of the game. After a quick three-and-out, UNM got the ball right back and Jones went to work. Anu Somoye made a ridiculous grab near the Bearkat sideline, one of a career-high three catches, to put UNM in Sam Houston territory. Jones then found Aaron Molina twice to get UNM inside the five, but UNM had to settle for a fourth Shelley field goal, giving UNM the lead for good at 25-23.

Jones than gave UNM a 16-point lead with back-to-back touchdowns. After he hit Jordan Kress for 47 yards, lones rushed to 10 and then 11 to make it 32-23. Sam Houston State punted, Davis rushed 53 yards to the Bearkat seven. Jones then raced to the pylon on the next play for his second career touchdown. That made it 39-23, and then UNM had to deal with Sam Houston State's late comeback attempt.

Down 16, the Bearkats mounted a long, 86-yard touchdown drive that took 12 plays and culminated with a Donovan Williams 4-yard run. Sam Houston went for two and got it, making the score 39-31 with just 3:01 to go. Sam Houston State then hit a little dribble kick and kicker Connor Crow recovered to give the Bearkats a chance. A trick play moved the ball to the Lobo 22, but UNM's defense held firm from there. Alexander "Moana" Vainikolo and Adebayo Soremekun teamed up for a four-yard loss, and then after an incompletion Patrick Peek delivered another tackle for loss to make it 4th and 15. JUCO transfer than clinched a victory with a backside sack of quarterback Ty Brock, and UNM took three knees to end the game.

The Lobos picked up 485 yards of offense on 72 plays, averaging 6.7 yards per play. UNM also had plenty of big plays with eight of 25 yards or more. Sam Houston outgained UNM with 558 yards, but it needed 95 plays to do it. UNM had a solid pass rush with three sacks and six hurries.

Score by Quarters	1	2	3	4	Total
Sam Houston State	0	16	7	8	31
New Mexico	13	Q	10	7	39

Otr	Time	Scoring	play

Scoring play
MM - SHELLEY, Andrew 44 yd field goal, 8-61 2:55
NM - SHELLEY, Andrew 41 yd field goal, 8-58 2:16
NM - SHELLEY, Andrew 41 yd field goal, 8-58 2:16
NM - DAVIS, Ahman 43 yd run (SHELLEY, Andrew kick), 2-47 0:41
NM - SHELLEY, Andrew 27 yd field goal, 5-36 0:34
SHSU - Bowens, Dee 65 yd pass from Brock, Ty (Crow, Connor kick failed), 5-75 2:01
SHSU - Schmid, Eric 4 yd run (Crow, Connor kick), 9-79 2:44
NM - DAVIS, Ahman 1 yd run (SHELLEY, Andrew kick failed), 7-89 1:57
SHSU - Crow, Connor 46 yd field goal, 5-24 0:26
SHSU - Carter, Toneil 13 yd pass from Schmid, Eric (Crow, Connor kick), 7-75 2:20
NM - SHELLEY, Andrew 25 yd field goal, 8-52 2:15
NM - JONES, Sheriron 17 yd run (SHELLEY, Andrew kick), 4-68 0:59
NM - JONES, Sheriron 7 yd run (SHELLEY, Andrew kick), 2-60 0:23
SHSU - Williams, Donovan 4 yd run (SHELLEY, Andrew kick), 2-60 0:23

03:01 SHSU - Williams, Donovan 4 yd run (Brandom, Woody pass from Brock, Ty), 12-86 4:39

FIRST DOWNS	27	20
RUSHES-YARDS (NET)	35-115	32-145
PASSING YDS (NET)	443	340
Passes Att-Comp-Int	60-35-0	40-18-0
TOTAL OFFENSE PLAYS-YARDS	95-558	72-485
Fumble Returns-Yards	0-0	1-5
Punt Returns-Yards	2-9	5-47
Kickoff Returns-Yards	2-29	3-79
Interception Returns-Yards	0-0	0-0
Punts (Number-Avg)	9-46.2	9-46.8
Fumbles-Lost	2-1	0-0
Penalties-Yards	12-104	9-90
Possession Time	33:48	26:12
Third-Down Conversions	4 of 20	1 of 15
Fourth-Down Conversions	1 of 4	0 of 0
Red-Zone Scores-Chances	3-3	5-5
Sacks By: Number-Yards	0-0	3-17
Control of the Contro		

RUSHING: Sam Houston State-Jackson, Kyran 15-66; Williams, Donovan 6-30; Williams, Alex 1-19; Schmid, Eric 5-17; Carter, Toneil 2-2; Bowens, Dee 1-minus 1; TEAM 1-minus 2; Brock, Ty 4-minus 16. New Mexico-DAVIS, Ahmari 16-107; JONES, Sheriron 6-35; JONES, Javohn 3-11; GRIFFIN IV, Jay 1-2; LILLY, Elijah 1-1; VIGILANT, Daevon 1-minus 1; TEAM 3-minus 5; HUGHES, Brandt 1-minus !

PASSING: Sam Houston State-Brock, Ty 21-38-0-258; Schmid, Eric 14-21-0-185; Humphries, Ryan 0-1-0-0. New Mexico-HUGHES, Brandt 12-29-0-218; JONES, Sheriron 6-11-0-122.

RECEIVING: Sam Houston State-Bowens, Dee 9-130; Stewart, Nathan 6-71; Harvin, Chandle 5-68; Compton, Coree 4-29; Tibbs, Brennon 3-47; Adeyi, Ife 3-37; Brandom, Woody 1-32; Carter, Toneil 1-13; Jackson, Kyran 1-8; Williams, Donovan 1-5; Williams, Alex 1-3. New Mexico-SOMOYE, Anu 3-62; MOLINA, Aaron 3-40; LILLY, Bilans 3-39; DAVIS, Ahmari 2-58; WILLIAMS, Marcus 2-46; GRIFFIN IV, Jay 2-36; KRESS, Jordan 1-47; DRENNAN, Q 1-9; UMEH, Anselem 1-9.

INTERCEPTIONS: Sam Houston State-None, New Mexico-None,

FUMBLES: Sam Houston State-Jackson, Kyran 1-0; Compton, Coree 1-1. New Mexico-None

Sam Houston State (0-1) vs. New Mexico (1-0) Aug 31, 2019 • Site: Albuquerque, N.M. • Stadium: Dreamstyle Stadium dance: 13749

Kickoff time: 4:02 pm • End of Game: 7:58 pm • Total elapsed time: 3:56
Officials: Referee: Gary Leeper; Umpire: Joseph Chisholm; Linesman: Bret Bascue;
Line Judge: David Burge; Back Judge: Krystle Appllan; Field Judge: David Prather;
Side judge: J.B. Garza; Center judge: Cecil Harrison;
Temperature: 97F • Wind: 5 MPH • Weather: Sunny



# Game 2: 9/14/2019 South Bend, Ind. Att: 77,622

SOUTH BEND, Ind. --- The No. 7 Notre Dame Fighting Irish showed exactly why they were in the College Football Playoff a year ago, throwing for 434 yards and scoring on six straight drives after a respectable start by UNM's defense as New Mexico was on the wrong end of a 66-14 loss in the home opener for the Fighting Irish.

The Lobos fell behind early after getting a stop on Notre Dame's opening drive, forcing a punt. UNM moved the ball from its own two to the 30-yard line, but on third and eight, Sheriron Jones had his pass deflected and in went right to Kyle Hamilton who returned it 34 yards for a touchdown.

From there, the Lobo defense was stout, forcing two more punts and allowing just a 1-yard touchdown on fourth-and-goal at the 11:47 mark of the second quarter. Notre Dame then moved well into the lead with three straight long scoring passes. First Avery Davis took a forward toss on a jet sweep for a 59-yard touchdown, and then Javon McKinley broke several tackles on a 65-yard pass. Chase Claypool also scored on a 37-yard touchdown.

UNM was hampered by three interceptions from Jones, who was 4-for-15 passing for 19 yards. He was replaced by Tevaka Tuioti in the second half, and Tuioti showed why he was the presumptive quarterback heading in to the season, moving UNM well, although UNM turned the ball over on downs at the Notre Dame 35-yard line on one drive, and suffered a fumble and a 28-yard loss on a field goal attempt when the snap sailed over holder Tyson Dyer's head.

UNM's major highlight came from the smallest guy on the field. Bryson Carroll, who led UNM in rushing with xx yards on just x carries, scampered for 47 yards and a touchdown with just 29 seconds left in the first half. It was Carroll's first career touchdown. In the fourth quarter, Bobby Cole scored on his first career touch, a brilliant 37-yard run to the corner of the end zone.

Tyson Dyer had a solid day punting the football, averaging 46.5 yards per punt with three inside the 20-yard line. He also had his first career rush, faking a punt and running two yards for a first down.

Score by Quarters	1	2	3	4	Total
New Mexico	0	7	0	7	14
Notre Dame	7	31	14	14	66

| Second | S

FIRST DOWNS RUSHES-YARDS (NET) PASSING YDS (NET) 46-212 38-157 151 434 27-17-0 29-10-3 Passes Att-Comp-Int
TOTAL OFFENSE PLAYS-YARDS 65-591 Fumble Returns-Yards Punt Returns-Yards Kickoff Returns-Yards 1-9 2-17 2-64 3-36 4-40.8 0-0 7-53 24:54 0-0 2-30 Interception Returns-Yards Punts (Number-Avg) Fumbles-Lost 1-1 5-39 Penalties-Yards

35:06 Possession Time Third-Down Conversions Fourth-Down Conversions 4 of 18 1 of 10 5 of 5 1 of 3 0-0

RUSHING: New Mexico-CARROLL, Bryson 6-69; COLE, Bobby 1-37; JONES, Sheriron 8-23; DAVIS, Ahmari 9-22; VIGILANT, Daevon 3-19; MORAN, Kentrail 5-16; HALL, Trae 2-15; JONES, Javohn 5-15; JOHNSON, Lawrence 3-9; GRIFFIN IV, Jay 1-8; TUIOTI, Tevaka 1-5; DYER, Tyson 1-2; TEAM 1-minus 28. Notre Dame-I. BOOK 9-46; K. WILLIAMS 4-26; B. CLARK 4-24; P. JURKOVEC 3-17; T. JONES 6-17; B. LENZY 1-14; M. ASSAF 3-8; L. KEYS III 1-7; C. FLEMISTER 7-minus 2.

PASSING: New Mexico-JONES, Sheriron 4-15-3-19; TUIOTI, Tevaka 6-13-0-132; DRENNAN, Q 0-1-0-0. Notre Dame-I. BOOK 15-24-0-360; P. JURKOVEC 1-2-0-52; B. CLARK 1-1-0-22.

RECEIVING: New Mexico-GRIFFIN IV, Jay 3-27; MOLINA, Aaron 2-79; LILLY, Elijah 1-24; JONES, Jr., Jeffrey 1-8; CARROLL, Bryson 1-7; JONES, Javohn 1-6; VIGILANT, Daevon 1-0. Notre Dame-C. CLAYPOOL 4-96; J. McKINLEY 2-85; B. LENZY 2-74; C. FINKE 2-75; I. LEYS III 2-20; A. DAVIS 1-59; T. TREMBLE 1-29; T. JONES 1-6; B. WRIGHT 1-5; K. WILLIAMS 1-3.

INTERCEPTIONS: New Mexico-None. Notre Dame-K. HAMILTON 1-34; J. ELLIOTT 1-2; S. CRAWFORD 1-0

FUMBLES: New Mexico-TEAM 1-1. Notre Dame-None.

New Mexico (1-1) vs. Notre Dame (2-0) Date: Sep 14, 2019 • Site: Notre Dame, IN • Stadium: Notre Dame Stadium Attendance: 77622

Kickoff time: 2:42 pm • End of Game: 6:05 pm • Total elapsed time: 3:23 Officials: Referee: Jeff Maconaghy; Umpire: Mark Wilson; Linesman: Brian Perry; Line judge: James Andrick; Back judge: Robert Luklan; Field judge: Ryan Flynn; Side judge: George Liotus; Center judge: Sean Geraghty; Temperature: 75 • Wind: W 9 mph • Weather: Sunny



# Game 3: 9/21/2019 Albuquerque, N.M. Att: 27,269

ALBUQUERQUE, N.M. --- In a game that at times defied logic, and featured brilliant plays after brilliant plays, it came down to a fourth down battle of wills, and New Mexico's will won out. Ahmari Davis leaped over a pile of lineman on fourth-and-inches with just over two minutes on the clock at the Aggie 37-yard line and picked up 17 yards to seal a wild 55-52 win for the Lobos. The win pushed UNM to 2-1 on the season and dropped New Mexico State to 0-4.

The game featured plenty of offense as the two teams combined for 107 points, the second-most ever in the rivalry (the record is 113 back in 1917), and the seventh-most in UNM history. The game was also Lobo Scorigami, as it was the first 55-52 game in the history of the program. UNM has now won two straight in the rivalry, and six of eight overall

UNM found themselves down 38-34 in the third quarter when Josh Adkins slung a pass to Tony Nicholson for a 3-yard touchdown, Nicholson's second score of the game. It was one of three TD passes by Adkins, who also ran for three, becoming just the third quarterback in the FBS this season to rush for three scores and throw for three in the same game

UNM went to work after that, methodically moving down the field on what ended up as a 12-play, 75-yard touchdown drive. The final 20 came from Jordan Kress, who caught his second touchdown of the game on a 20-yard pass from Tevaka Tuioti. It was one of three touchdowns for Tuioti, who threw for a career-high 355 yards.

After Kress made it 41-38, the Aggies had a chance to tie, but Devin Sanders blocked Dylan Brown's 44-yard field goal attempt, getting just enough of it to have it fall short. That play turned huge when Tuioti hit Cedric Patterson III on the sidelines, and he outraced everyone for his second career catch and first career touchdown. That made it 48-38, and after an errant third down snap forced New Mexico State to punt, UNM's offense went to work again. The

key play on the drive was Tuioti hitting a free Elijah Lilly for 29 yards down to the 16-yard line.

After a fumble that Tuioti fell on, UNM got a break on a face mask penalty, and Daevon Vigilant made the Aggies pay with a 1-yard touchdown run to make it 55-38. However, New Mexico State didn't quit. It answered with a 4-yard pass to Jason Huntley with 737 to go, and then after an interception, Adkins scored his third rushing TD of the day with 5:22 left and it was 55-52.

UNM's offense wouldn't let the Aggies touch the football again. Tuioti twice kept the ball on zone reads for first downs of 18 and 11 yards, putting the ball across midfield. Bryson Carroll then rushed for four but lost nine on the next play, and UNM faced third-and-15 at midfield. Tuioti then faked a rush and hit Anselem Umeh, who stretched for what looked like a first down with just 2:12 to go, but the ball was ruled just short of the line to gain on a replay review.

Undaunted, acting coach Saga Tuitele went for it at the 37, and Davis leapt the line, and then rumbled to the 20-yard line. On the next play, needing one more first down to clinch the game, Davis got hit at the line and a veritable rugby scrum ensued. When it was finally over, Davis had 11 yards and a first down, and UNM had its 72nd Rio Grande

UNM got on the board on the second play of the game when Jerrick Reed II intercepted Adkins and returned it 43 yards for a touchdown. Reed was making his first career start.

NMSU scored twice to take a lead at 14-7, but UNM tied with when Davis scored from two yards out. The Lobos then matched every score for State. The Aggies got a 33-yard field goal, and UNM answered with an Andrew Shelley 48-yarder. NMSU scored to make it 24-17, but Kress tip-toed the sidelines for a 55-yard touchdown. UNM looked like it would have a 31-24 lead at the break when Davis scored with 1:07 to go, but NMSU went the length of the field, helped by a 53-yard catch and run to tie the game at 31-31 with two seconds left, setting up the wild finish.

Score by Quarters	1	2	3	4	Total
New Mexico State	17	14	7	14	52
New Mexico	14	17	17	7	55

Qtr Time Scoring pla	Qtr	Time	Scoring play
----------------------	-----	------	--------------

- NM REED II, Jerrick 43 yd interception return (SHELLEY, Andrew kick) NMSU Adkins, Josh 3 yd run (Brown, Dylan kick), 9-75 3:06 NMSU Huntley, Jason 2 yd run (Brown, Dylan kick), 12-75 4:28 NM DAVIS, Ahmari 2 yd run (SHELLEY, Andrew kick), 6-75 2:07 04:36 02:29

- 02:29 NM DAVIS, Ahmari 2 yd run (SHELLEY, Andrew kick), 6-75 2:07
  00:35 NNSU Brown, Dylan 33 yd field goal, 7-60 1:75
  12:31 NM SHELLEY, Andrew 48 yd field goal, 9-44 3:04
  09:32 NNSU Adkins, Josh 1 yd run (Brown, Dylan kick), 11-75 2:59
  07:26 NM KRESS, Jordan 55 yd pass from TUIOTI, Tevaka (SHELLEY, Andrew kick), 6-75 2:06
  01:07 NM DAVIS, Ahmari 1 yd run (SHELLEY, Andrew kick), 6-65 2:02
  01:07 NM DAVIS, Ahmari 1 yd run (SHELLEY, Andrew kick), 6-65 2:02
  01:07 NM SHELLEY, Andrew 49 yd field god, 9-51 3:31
  01:15 NM SHELLEY, Andrew 49 yd field god, 9-51 3:31
  01:15 NMSU Nicholson, Tony 3 yd pass from Adkins, Josh (Brown, Dylan kick), 9-69 3:08
  03:45 NM KRESS, Jordan 20 yd pass from TUIOTI, Tevaka (SHELLEY, Andrew kick), 12-75 4:30
  01:02 NM PATTERSON III Cedric 62 yd pass from TUIOTI, Tevaka (SHELLEY, Andrew kick), 4-73 1:47
  10:26 NM VIGILANT, Daevon 1 yd run (SHELLEY, Andrew kick), 9-78 4:21
  NMSU Adkins, Josh 4 yd run (Brown, Dylan kick), 5-51 1:09

NMSU	MM
29	27
34-154	51-243
335	355
47-30-1	28-16-1
81-489	79-598
0-0	0-0
0-0	1-5
2-98	2-36
1-17	1-43
3-52.7	2-59.5
2-0	1-0
7-56	9-80
26:54	33:06
8 of 14	8 of 15
1 of 1	1 of 1
8-8	4-5
0-0	2-13
	29 34-154 335 47-30-1 81-489 0-0 0-0 2-98 1-17 3-52.7 2-0 7-56 26:54 8 of 14 1 of 1 8-8

RUSHING: New Mexico State-Huntley, Jason 12-114; Adkins, Josh 15-32; Gibson, Christian 6-26; TEAM 1-minus 18. New Mexico-DAVIS, Ahmari 28-133; TUIOTI, Tevaka 7-59; CARROLL, Bryson 9-38; VIGILANT, Daevon 3-14; LILLY, Elijah 1-2; TEAM 3-minus 3.

PASSING: New Mexico State-Adkins, Josh 30-47-1-335. New Mexico-TUIOTI, Tevaka 16-28-1-355.

RECEIVING: New Mexico State-Nicholson, Tony 7-61; Clark, OJ 5-33; Mitchell, Naveon 4-105; Lottie, Izaiah 4-35; Downs III, Robert 3-45; Huntley, Jason 3-14; Abraham, Tevis 2-9; Gibson, Christian 1-19; Wyatt, Jared 1-14. New Mexico-KRESS, Jordan 3-122; UMEH, Anselem 3-42; LILLY, Elijah 3-38; WILLIAMS, Marcus 2-73; PATTERSON III Cedric 2-72; SOMOYE, Anu 1-5; CARROLL, Bryson 1-5; GRIFFIN IV,

INTERCEPTIONS: New Mexico State-Perkins, Austin 1-17. New Mexico-REED II, Jerrick 1-43.

FUMBLES: New Mexico State-TEAM 1-0; Gibson, Christian 1-0. New Mexico-TUIOTI, Tevaka 1-0.

New Mexico State (0-4) vs. New Mexico (2-1) Date: Sep 21, 2019 • Site: Albuquerque, N.M. • Stadium: Dreamstyle Stadium

Kickoff time: 2:38 pm • End of Game: 6:03 pm • Total elapsed time: 3:25 Officials: Referee: Eddy Shelton; Umpire: Scott Teifer; Linesman: BradfordEdwards; Line judge: Quentin Givens; Back judge: Daniel Young; Field judge: RichardAlmeroth; Side judge: Fulton Carson; Center judge: Stacy Hardin;



# Game 4: 9/28/2019 Lynchburg, Va. Att: 17,101

LYNCHBURG, Va. --- After a wild offensive affair just a week ago, offense was at a premium on Saturday in Lynchburg, Virginia, and the Liberty Flames had just enough of it to top New Mexico 17-10 in front of 17,101 fans at Williams Stadium. The loss dropped UNM to 2-2 on the season, and it denied UNM its first 3-1 start in 12 years.

The Lobos looked to get on the board first after the defense turned in a fourth-down stop inside of Liberty territory, but Tevaka Tujoti, threw an interception (one of two) in the end zone on third down, ending UNM's scoring threat. UNM's defense held firm, bending but not really breaking, allowing just an Antonio Gandy-Golden touchdown on the final play of the first quarter, and a late play-action touchdown pass near the end of the second quarter.

Golden's first score came after a 51-yard catch set up the Flames inside the 10, and he caught a short 3-yard pass from Buckshot Calvert two plays later. Liberty's only other touchdown came after another long pass play set up Liberty inside the five, and this time Clavert threw a 2-yard pass with just 23 seconds left in the half.

UNM got a huge red zone stop early in the second quarter down 7-3 when Erin Austin chased down Liberty quarterback Buckshot Calvert as he was at the one-yard line and forced a fumble into the end zone, which was recovered by De'John Rogers for a touchback.

The Lobos got on the board on the strength of a season-long 52-yard field goal by Andrew Shelley, who got the kick-off after Tyson Dyer handled a low snap. The field goal was tied for the sixth-longest in UNM history. It wasn't the only big play for Dyer, who time and again punted UNM out of trouble, averaging 47.8 yards per punt, punting five times and pinning Liberty inside the 20 all five times.

UNM was down 17-3 after a field goal and drove inside the Liberty 45, but a pass form Tuioti to Anselem Umeh was high, and UNM had to punt. After a missed field goal, UNM again drove down the field, but Tuioti overthrew Jay Griffin IV for a second interception. UNM's defense continued to hold, giving UNM a chance to get back in the game, and UNM drove inside the 15-yard line but on fourth down from the 10 yards line needing eight yards for a first down, Tujoti rushed and got seven-and-half vards, turning the ball over on downs at the Liberty 3-yard line.

UNM eventually got the ball back in the final minutes and went the length of the field, with Tuioti hitting Aaron Molina for a 14-yard touchdown with 43 seconds left to make it 17-10. UNM than attempted an onside kick and the ball hung tantalizingly in the air but just before Jordan Kress could snag it, a Liberty receiver snatched it first to seal

The Lobos now flip coasts on a short week to open conference play at San Jose State.

Score by Quarters	1	2	3	4	Total
New Mexico	0	3	0	7	10
Liberty	7	7	3	0	17

- Qtr
   Time
   Scoring play

   1st
   00:00
   LIB GANDY-GOLDEN,A: 3 yd pass from CALVERT, S. (PROBERT, A. kick), 9-87 4:19

   2nd
   09:20
   NM SHELLEY, Andrew 52 yd field goal, 12-41 5:40

   00:23
   LIB JACKSON, J. 2 yd pass from CALVERT, S. (PROBERT, A. kick), 8-82 2:13

   3rd
   08:47
   LIB PROBERT, A. 42 yd field goal, 7-68 3:18

   4th
   00:43
   NM MOLINA, Aaron 14 yd pass from TUIOTI, Tevaka (SHELLEY, Andrew kick), 11-86 2:12

	NM	LIB
FIRST DOWNS	18	19
RUSHES-YARDS (NET)	43-223	31-160
PASSING YDS (NET)	139	306
Passes Att-Comp-Int	26-12-2	36-24-0
TOTAL OFFENSE PLAYS-YARDS	69-362	67-466
Fumble Returns-Yards	0-0	0-0
Punt Returns-Yards	1-2	2-14
Kickoff Returns-Yards	0-0	1-45
Interception Returns-Yards	0-0	2-23
Punts (Number-Avg)	5-47.8	4-43.2
Fumbles-Lost	0-0	1-1
Penalties-Yards	6-40	3-30
Possession Time	30:33	29:27
Third-Down Conversions	9 of 17	4 of 12
Fourth-Down Conversions	0 of 1	0 of 1
Red-Zone Scores-Chances	1-3	2-4
Sacks By: Number-Vards	0-0	2-6

RUSHING: New Mexico-DAVIS, Ahmari 18-99; CARROLL, Bryson 13-61; TUIOTI, Tevaka 7-57; VIGILANT, Daevon 3-5; GRIFFIN IV, Jay 1-2; TEAM 1-minus 1. Liberty-MACK, J. 14-95; HICKSON, F. 13-55; CALVERT, S. 2-14; Team 1-minus 1; ROBINSON, B. 1-minus 3.

PASSING: New Mexico-TUIOTI, Tevaka 12-26-2-139. Liberty-CALVERT, S. 24-36-0-306.

RECEIVING: New Mexico-WILLIAMS, Marcus 3-33; MOLINA, Aaron 2-28; GRIFFIN IV, Jay 2-28; DRENNAN, Q 2-24; PATTERSON III Cedric 1-22; LOGAN-GREENE, Eman. 1-4; VIGILANT, Daevon 1-0. Liberty-GANDY-GOLDEN,A. 6-144; HICKSON, F. 5-32; SHAA, K. 5-21; STUBBS, DJ 3-28; FRITH, N. 1-53; FOUTZ, Z. 1-15; KING, Dam. 1-8; LOUIS, S. 1-3; JACKSON, J. 1-2.

INTERCEPTIONS: New Mexico-None. Liberty-BENTON, E. 1-23; FAULKS, J. 1-0.

FUMBLES: New Mexico-None, Liberty-CALVERT, S. 1-1.

New Mexico (2-2) vs. Liberty (3-2) Date: 09-28-19 • Site: Lynchburg, Va. • Stadium: Williams Stadium Attendance: 17101

Kickoff time: 6:06 PM • End of Game: 9:10 PM • Total elapsed time: 3:04 Officials: Referee: Jeff Flanagan; Umpire: Jim Eckl; Linesman: Arthur Hadir; Line judge: Kirk Lewis; Back judge: Gary Dancewicz; Field judge: Wayne Rundell; Side judge: Jeffrey Shears; Center judge: Jon Baden; Temperature: 78 • Wind: SW 5 mph • Weather: Partly cloudy



# Game 5: 10/4/2019 San Jose, Calif. Att: 16,119

SAN JOSE, Calif. --- Sheriron Jones came off the bench and led a game effort for New Mexico, but the Lobos suffered five fumbles (losing two) and four interceptions, and that hurt any chances of a road win. UNM couldn't overcome a 26-0 deficit in losing 32-21 at San Jose State at CEFCU Stadium. The loss dropped New Mexico to 2-3 on the season and 0-1 in the conference.

San Jose State improved to 3-2 on the year and 1-1 in the Mountain West. New Mexico lost its Mountain West opener for the just the second time in the last five years.

The game started well for UNM as Erin Austin and De'John Rogers teamed up for a big play for the second straight week. UNM's Austin hit Josh Love when he went back to pass, forcing a fumble that Rogers recovered. UNM moved the ball inside the 15 but stalled, and Andrew Shelley missed from the far right hashmark from 29 yards, his first miss of the season.

That miss started a roll for the Spartans, a run that was keyed by several big yardage plays by San Jose State. The Spartans got a pair of long passes to set up a 9-yard touchdown by quarterback Nick Nash for a 6-0 lead, and UNM's Adebayo Soremekun blocked the extra point. After UNM blocked a field goal, San Jose State scored again when Bill Humphrey's caught a 5-yard pass from Josh Love to make it 13-0.

UNM drove the field after that and had a chance to get on the board, but Tevaka Tuioti threw an interception in the end zone, the first of UNM's six turnovers. On the next play, Love hit Bailey Gaither, who earlier had blocked a punt, and Gaither traversed 80 yards for a 20-0 lead.

UNM then suffered two turnovers inside the Lobo 25, the first by Bryson Carroll was at the Lobo 2-yard line, and the second was an interception by Sheriron Jones, but UNM's defense held twice, forcing a pair of Matt Mercurio field goals and it was 26-0 San Jose State.

UNM got on the board just before the half when Jones, who had a career-high 104 yards rushing, hit Jordan Kress at the front pylon for a 34-yard touchdown, making it 26-7 at the break.

UNM had a chance to cut the lead further early in the second half when UNM drove inside the 10, but Ahmari Davis fumbled on a second effort play, and UNM turned the ball over. UNM's defense held, and Sheriron Jones led a quick 60-yard, 4-play drive with a 4-yard touchdown run to make it 26-14 late in the third quarter.

However, San Jose State tacked on two more field goals, including a 49-yarder that followed a blocked kick that UNM seemingly would have scored a touchdown on, but the play was ruled dead due a false start by Mercurio. He also added a short field goal later in the quarter.

Jones didn't stop however, and he threw his second TD pass of the game, a 38-yarder on a scramble to Cedric Patterson III to make it 32-21, and UNM nearly recovered the pooch kick from Donovan Murphree at the Spartan 30vard line. UNM got the stop it needed, but on a third-and-10 play Jones dropped back and threw his third interception of the game, and UNM's fourth.

Score by Quarters	1	2	3	4	Total
New Mexico	0	7	7	7	21
San Jose State	6	20	Λ	6	3.2

San Jose State	6	20	0	6	32
Otr Time Scering play					

1st	06:50	SJSU - NASH, Nick 9 yd run (MERCURIO, Matt kick blockd), 6-80 2:28
2nd	12:56	SJSU - HUMPHREYS, Bill 5 yd pass from LOVE, Josh (MERCURIO, Matt kick), 7-93 2:04
	08:42	SISH - GAITHER Bailey 80 vd pass from LOVE Josh (MERCURIO Matt kick) 1-80 0:12

08:42 SJSU - GAITHER, Bailey 80 yd pass from LOVE, Josh (MRRCURIO, Matt kick), 1-80 0:12 0:57 SJSU - MERCURIO, Matt 24 yd field goal, 4-9 1:28 04:22 SJSU - MERCURIO, Matt 24 yd field goal, 4-9 1:48 01:12 NM - KRESS, Jordan 34 yd pass from JONES, Sheriron (SHELLEY, Andrew kick), 6-75 3:08 03:11 NM - JONES, Sheriron 4 yd run (SHELLEY, Andrew kick), 4-60 1:22 12:47 SJSU - MERCURIO, Matt 24 yd field goal, 6-33 2:04 05:16 SJSU - MERCURIO, Matt 24 yd field goal, 11-52 5:57 04:52 NM - PATTERSON III Cedric 38 yd pass from JONES, Sheriron (SHELLEY, Andrew kick), 3-66 1:18

	NM	SJSU
FIRST DOWNS	19	19
RUSHES-YARDS (NET)	41-238	34-52
PASSING YDS (NET)	161	412
Passes Att-Comp-Int	26-11-4	39-26-0
TOTAL OFFENSE PLAYS-YARDS	67-399	73-464
Fumble Returns-Yards	0-0	0-0
Punt Returns-Yards	22	3-4
Kickoff Returns-Yards	5-120	1-10
Interception Returns-Yards	0-0	4-24
Punts (Number-Avg)	4-41.2	5-40.4
Fumbles-Lost	5-2	1-1
Penalties-Yards	9-95	8-70
Possession Time	27:32	32:28
Third-Down Conversions	5 of 12	6 of 19
Fourth-Down Conversions	1 of 1	1 of 1
Red-Zone Scores-Chances	1-3	5-7
Sacks By: Number-Yards	3-26	0-0

RUSHING: New Mexico-JONES, Sheriron 11-104: DAVIS, Ahmari 22-96: CARROLL, Bryson 5-28: LOGAN-GREENE, Eman. 1-6; TUIOTI, Tevaka 2-4. San Jose State-NASH, Nick 9-29; PACKER, DeJon 7-26; NEVENS, Tyler 9-20; HOLINESS, Isaia 1-8; ROBINSON, Kaire 1-4; TEAM 3-minus 5; LOVE, Josh 4-minus 30.

PASSING: New Mexico-JONES, Sheriron 7-16-3-127; TUIOTI, Tevaka 4-10-1-34. San Jose State-LOVE, Josh 24-36-0-405; NASH, Nick 2-3-0-7.

RECEIVING: New Mexico-KRESS, Jordan 2-46; WILLIAMS, Marcus 2-38; DRENNAN, Q 2-15; PATTERSON III Cedric 1-38; GRIFFIN IV, Jay 1-10; DAVIS, Ahmari 1-5; UMEH, Anselem 1-5; JONES, Javohn 1-4. San Jose State-WALKER, Tre 7-130; PACKER, DeJon 3-74; FOLEY, Brett 3-25; HUMPHREYS, Bill 3-19; GAITHER, Bailey 2-90; BLACKWELL, JaQu 2-34; DEESE, Derrick 2-32; HAMILTON, Isaia 2-9; HOLINESS, Isaia 2-minus

INTERCEPTIONS: New Mexico-None. San Jose State-EZELL, Brandon 2-10; TOLEFREE, Rico 1-14; SHELTON,

FUMBLES: New Mexico-DAVIS, Ahmari 2-1; JONES, Sheriron 2-0; CARROLL, Bryson 1-1. San Jose State-LOVE, Josh 1-1.

New Mexico (2-3,0-1) vs. San Jose State (3-2,1-1) Date: Oct 04, 2019 • Site: San Jose, CA • Stadium: CEFCU Stadium Attendance: 16119

Kickoff time: 7:02 pm • End of Game: 10:39 pm • Total elapsed time: 3:37 Officials: Referee: Scott Campbell; Umpire: Rick Podraza; Linesman: Doug Moore; Line judge: Kelth Garmond; Back judge: Terry White; Field judge: Matt Mills; Side judge: Mario Seneca; Center judge: Tyree Walton; Temperature: 62F • Wind: 14mphNNW • Weather: Clear. Replay - Jeff Hansen



# Game 6: 10/11/2019 Albuquerque, N.M. Att: 15,393

ALBUQUERQUE, N.M. --- Colorado State went 85 yards at the end of the first half, aided by three personal fouls, and scored on fourth-and-goal from the 1-yard line with five seconds left to take a lead it would never relinquish as the Rams defeated the Lobos for the 10th straight time, winning 35-21 at Dreamstyle Stadium. The loss dropped UNM to 2-4 on the season at the halfway point, and 0-2 in the Mountain West. Colorado State moved to 2-5 overall and 1-2 in the league.

UNM struggled to overcome mistakes in the game, including three fourth quarter turnovers, 11 penalties for 102 yards (CSU had 10 for 117 yards) and just three of 12 third down conversions

The Lobos were down plenty of starters on both sides of the ball, but still got some tremendous efforts, the biggest from the littlest player on the field. Five-foot-seven Bryson Carroll rushed for 193 yards, the 15th-best rushing total in UNM history. Carroll had several big runs including a 56-yard run to the one-yard line with UNM trailing 7-0. That run should have been 57-yards and a touchdown, but Carroll actually fumbled at the 1-yard line when he let go of the ball before crossing into the end zone.

Luckily, neither team fell on the ball, so UNM retained possession at the 1-yard line and Kentrail Moran, rushing in short yardage situations in place of Ahmari Davis who was injured, scored his first career touchdown to make it 7-6 after Andrew Shelley hit the upright on the point-after try.

UNM took it's only lead on a long drive on the ground that was aided when Colorado State was called for roughing the punter. It ended with Moran's second touchdown of the game, making it 12-7, and Sheriron Jones hit Marcus Williams for a two-point conversion to make it 14-7.

After each team punted, CSU tied the game on one-play as Patrick O'Brien hit Warren Jackson for an 87-yard

That left it tied until CSU took over at its own 15-yard line with 2:03 to go. UNM got a sack and then a short gain made it third-and-11, and UNM called a timeout to try to get the ball back. Instead, CSU got a first down and moved to midfield when it faced another third-and-11 at the Ram 44. O'Brien was pressured and threw incomplete, but UNM was called for roughing the pass, moving the ball to the Lobo 41.

UNM then was whistled for pass interference twice in three plays, setting up the Rams at the Lobo 3-yard line. It took four plays, but on fourth-and-goal at the 1-yard line, Marvin Kinsey, Jr. just did break the plane for a back-breaking touchdown with just five seconds left in the half.

CSU moved it to 28-14 in the third with another Kinsey short TD run, but UNM made a game comeback attempt. UNM broke through in the fourth quarter, converting its first two third downs, including a bruising 10-yard run by Jones on third-and-seven at the 14 that looked for certain like a loss of yardage. Carroll then barreled in from four yards out and UNM was down 28-21.

CSU missed a field goal with 8:38 to go, and UNM needed 72 yards for a tie. They got just five. Carroll rushed for five before a muffed fly swap exchange to Emmanuel Logan-Greene was recovered and turned into a Jackson 26-yard touchdown catch for a 35-21 lead. That turnover was the first of three in the fourth quarter for UNM.

Score by Quarters	1	2	3	4	Total
Colorado State	7	14	7	7	35
New Mexico	6	8	0	7	21

Qtr	Time	Scoring play
1st	12:24	CSU - McBRIDE, Trey 42 yd pass from O'BRIEN, Patrick (CAMPER, Cayden kick), 7-84 2:36
	05.26	NM - MODAN Kentrail 1 vd run (SHELLEY Androw kick failed) 2-57 0:17

05:26 NM - MORAN, Kentrail 1 yd run (SHELLEY, Andrew kick failed), 2-57 0:17
07:59 NM - MORAN, Kentrail 4 yd run (WILLIAMS, Marcus pass from JONES, Sheriron), 11-80 5:15
04:13 CSU - JACKSON, Warren 87 yd pass from O'BRIEN, Patrick (CAMPER, Cayden kick), 1-87 0:13
00:0 CSU - KINSEY JR, Marvin 1 yd run (CAMPER, Cayden kick), 11-85 1:56
10:14 CSU - KINSEY JR, Marvin 3 yd run (CAMPER, Cayden kick), 5-85 2:33
12:05 NM - CARROLL, Bryson 4 yd run (SHELLEY, Andrew kick), 12-80 4:50
05:58 CSU - JACKSON, Warren 26 yd pass from O'BRIEN, Patrick (CAMPER, Cayden kick), 3-27 1:57 07:59 04:13

	CSU	NM
FIRST DOWNS	23	22
RUSHES-YARDS (NET)	38-131	49-256
PASSING YDS (NET)	420	89
Passes Att-Comp-Int	34-25-0	17-8-1
TOTAL OFFENSE PLAYS-YARDS	72-551	66-345
Fumble Returns-Yards	0-0	0-0
Punt Returns-Yards	1-0	0-0
Kickoff Returns-Yards	3-62	0-0
Interception Returns-Yards	1-17	0-0
Punts (Number-Avg)	5-45.6	7-43.3
Fumbles-Lost	4-2	3-2
Penalties-Yards	10-117	11-102
Possession Time	31:44	28:16
Third-Down Conversions	8 of 15	3 of 12
Fourth-Down Conversions	1 of 1	1 of 1
Red-Zone Scores-Chances	2-5	3-4
Sacks By: Number-Yards	2-18	4-19

RUSHING: Colorado State-KINSEY JR, Marvin 25-85; WRIGHT, Dante 2-63; McELROY, Marcus 3-2; TEAM 3-minus 6; O'BRIEN, Patrick 5-minus 13. New Mexico-CARROLL, Bryson 26-193; JONES, Sheriron 17-54; VIGILANT, Daevon 2-8; MORAN, Kentrail 3-7; LOGAN-GREENE, Eman. 1-minus 6.

PASSING: Colorado State-O'BRIEN, Patrick 25-34-0-420. New Mexico-JONES, Sheriron 8-17-1-89.

RECEIVING: Colorado State-JACKSON, Warren 9-214; WRIGHT, Dante 5-105; McBRIDE, Trey 5-57; McCULLOUCH, Ty 2-25; CRAIG-MYERS, Nate 1-11; BUTLER, Cameron 1-6; PRENTICE, Adam 1-1; KINSEY JR, Marvin 1-1. New Mexico-WILLIAMS, Marcus 5-58; MOLINA, Aaron 1-20; LOGAN-GREENE, Eman. 1-8; JONES,

INTERCEPTIONS: Colorado State-NEAL, Andre 1-17, New Mexico-None,

FUMBLES: Colorado State-WRIGHT, Dante 1-1; KINSEY JR, Marvin 1-1; McELROY, Marcus 1-0; TEAM 1-0. New Mexico-CARROLL, Bryson 1-0; LOGAN-GREENE, Eman. 1-1; JONES, Sheriron 1-1.

Colorado State (2-5,1-2) vs. New Mexico (2-4,0-2) Date: Oct 11, 2019 • Site: Albuquerque, N.M. • Stadium: Dreamstyle Stadium Attendance: 15393

Kickoff time: 6:02 pm • End of Game: 9:53 pm • Total elapsed time: 3:51 Officials: Referee: Kevin Hassell; Umpire: Apollo Martin; Linesman: Jeff Hutcheon; Line judge: David Young; Back judge: Bobby Lynn; Field judge: Matt Binford; Side judge: Mark Graves; Center judge: Abram Anaya; Temperature: 58F • Wind: W 3 MPH • Weather: Sunny



# Game 7: 10/19/2019 Laramie, Wyo. Att: 22,884

LARAMIE, Wyo. --- New Mexico had eight straight drives move into Wyoming territory to end the game, but the Lobos netted just 10 points on those six drives, and it wasn't nearly enough as UNM lost at Wyoming 23-10 in a solid defensive effort for the Lobos. The loss dropped UNM to 2-5 overall and 0-3 in the Mountain West, while Wyoming moved to 5-2 and 2-1, one win from bowl eligibility.

UNM's defensive played well, as Wyoming didn't break the 300-yard mark for the game until well into the fourth quarter. The only score of the first half followed a turnover, as UNM's Bryson Carroll fumbled inside of Lobo territory. Sean Chambers was able to convert it into points with a 1-yard run, and that left it at 7-0 Wyoming. UNM didn't have much of an issue moving into Wyoming territory, but the issue was getting into field goal range.

UNM ran out of time at the end of the first half at the Wyoming 40. Two other drives in the first half stalled at the Cowboy 44 and on the 50. The Lobos defense was stout, holding on most Cowboy drives. The only other scoring chance for the Cowboys came on a missed 47-yard field goal.

The second half saw UNM open and drive quickly into Wyoming terrotiy, but the drive stalled when UNM passed on a 47-yard field goal try into a stiff breeze and got stopped on fourth down. While UNM kept scuffling inside Wyoming territory, Wyoming got a 41-yard scramble by Chambers to set up a 3-yard run by Xavian Valladay to make it 13-0.

Finally, on UNM's sixth foray into Wyoming territory, it got on the board when Aaron Molina had to turn into a defender to prevent an interception, and Andrew Shelley followed with a 25-yard field goal on the first play of the fourth quarter. Wyoming pushed the lead to 20-3 when Chambers hit Josh Harshman for a 15-yard touchdown.

UNM head coach Bob Davie made a switch and inserted Tevaka Tuioti into the game, and he reaped an immediate dividend. UNM got a huge 40-yard run from Ahmari Davis, and then on fourth-and-15 from the 21. Tujoti hit Aaron Molina for a 21-yard touchdown, slicing the lead to 20-10. Wyoming got another long scramble run on third down, this one of 40 yards by Chambers, and the Cowboys led 23-10 with 58 seconds left.

Without much time, UNM moved from the 25 to the Wyoming 17 before time ran out after Tuioti missed Emmanuel Logan-Greene in the end zone.

Overall, UNM outgained the Cowboys 372-345 and threw for 203 through the air, but the lost fumble in the first half was the games' only turnover. Wyoming also had the ball about 10 more minutes, 35:13 to 24:47.

Score by Quarters	1	2	3	4	Total
New Mexico	0	0	0	10	10
Wyoming	7	0	6	10	23

Otr	Time	Scoring play
Qu	HIIIIE	Scoring play

Time Scoring play

00:04 WY - CHAMBERS, Sean 1 yd run (ROTHE, Cooper kick), 4-36 1:36

07:31 WY - VALLADAY, X. 3 yd run (ROTHE, Cooper kick failed), 9-70 4:10

14:55 MN - SHELLEY, Andrew 25 yd field goal, 7-40 1:24

09:40 WY - HARSHMAN, Josh 15 yd pass from CHAMBERS, Sean (ROTHE, Cooper kick), 10-75 5:15

06:31 MN - MOLINA, Asron 21 yd pass from TUIOTI, Tevaka (SHELLEY, Andrew kick), 9-75 3:09

00:58 WY - ROTHE, Cooper 36 yd field goal, 11-56 5:33

	NM	WY
FIRST DOWNS	20	21
RUSHES-YARDS (NET)	37-169	55-259
PASSING YDS (NET)	203	86
Passes Att-Comp-Int	28-14-0	15-9-0
TOTAL OFFENSE PLAYS-YARDS	65-372	70-345
Fumble Returns-Yards	0-0	1-1
Punt Returns-Yards	2-17	0-0
Kickoff Returns-Yards	0-0	0-0
Interception Returns-Yards	0-0	0-0
Punts (Number-Avg)	4-37.8	4-44.5
Fumbles-Lost	2-1	1-0
Penalties-Yards	5-50	5-38
Possession Time	24:47	35:13
Third-Down Conversions	4 of 12	11 of 18
Fourth-Down Conversions	1 of 2	0 of 0
Red-Zone Scores-Chances	2-3	4-4
Sacks By: Number-Yards	3-24	2-10

RUSHING: New Mexico-DAVIS. Ahmari 14-86: CARROLL. Bryson 12-55: TUIOTI. Tevaka 3-30: MORAN. Kentrail 1-5; VIEIRA, Thomas 1-4; LOGAN-GREENE, Eman. 1-1; JONES, Sheriron 5-minus 12. Wyoming-V 33-127; CHAMBERS, Sean 18-117; ISMAIL JR, R. 1-9; BRENTON, Brett 2-5; BURROUGHS, J. 1-1.

PASSING: New Mexico-JONES, Sheriron 9-17-0-143; TUIOTI, Tevaka 5-10-0-60; TEAM 0-1-0-0. Wyoming-CHAMBERS, Sean 9-15-0-86.

RECEIVING: New Mexico-KRESS, Jordan 4-94; MOLINA, Aaron 3-35; LOGAN-GREENE, Eman. 3-28; WILLIAMS, Marcus 2-27; VIEIRA, Thomas 1-11; UMEH, Anselem 1-8. Wyoming-OKWOLI, John 3-33; HARSHMAN, Josh 2-20; VALLADAY, X. 1-25; CROW, Dontae 1-11; MARCOTTE, J. 1-6; ISMAIL JR, R. 1-minus 9.

FUMBLES: New Mexico-KRESS, Jordan 1-0; CARROLL, Bryson 1-1. Wyoming-CHAMBERS, Sean 1-0.

New Mexico (2-5,0-3) vs. Wyoming (5-2,2-1) Date: Oct 19, 2019 • Site: Laramie, Wyo. • Stadium: War Memorial Stadium Attendance: 22884

Kickoff time: 1:05 pm • End of Game: 3:59 pm • Total elapsed time: 2:54 Officials: Referee: Cal McNeill; Umpire: Mike Henderson; Linesman: Bill Scott; Glindais Referee an Archein John Franciscott Line judge: Steve Hoslett; Back judge: Alvin Moore; Field judge: Robert Asel, Side judge: Tom Bessant; Center Judge: Corey Long; Temperature: 45 deg • Wind: wsw22mph • Weather: Mostly cloudy

# Game 8: 10/26/2019 Albuquerque, N.M. Att: 12.617

ALBUQUERQUE, N.M. --- New Mexico made a furious comeback effort, but in the end it wasn't enough. Hawai'i scored on four of its five offensive possessions and also added a 14-yard interception return for another score as Hawai'i raced to a 32-point halftime lead and defeated New Mexico 45-31 to spoil UNM's 95th Homecoming game. The win ended a seven-game losing streak to UNM by the Rainbow Warriors.

New Mexico dropped to 2-6 overall and 0-4 in conference play, while Hawai'i ended a two-game losing streak and moved to 5-3 overall and 2-2 in the Mountain West.

New Mexico was down 35-3 at the half and 45-10 with 9:16 left in the fourth quarter before a furious rally that saw UNM score three times in the just 3:13 and then get picked off at the 3-yard line in trying to get within a score with under two minutes left.

The highlight for UNM was the play of Ahmari Davis, who rushed for a career-high 200 yards, the 14th time UNM has had a 200-yar rusher, and the 10th individual overall. It was UNM's second straight home game with a runner going for at least 190 yards. Davis had a career-long 66-yard touchdown in the third quarter along with a long 39-yard run that set up UNM's first points of the game. Davis has run for at least 100 yards in all three home games that he has played.

Down 45-10 in the fourth after a 9-yard touchdown pass from Chevan Cordiero to Lincoln Victor with 9:16 to go, UNM began the comeback. Tevaka Tuioti hit Anselem Umeh for a 40-yard pass to the 19 yard line, and Davis ran it in on the next play to make the score 45-17.

Hawai'i took over at it's 28 after a fair catch, and on fourth-and-one at its own 37, Rainbow Warrior head coach Nick Rolovich rolled the dice, and it came up snake eyes. Devin Sanders and Brandon Burton broke through for a tackle for loss, and then Hawai'i was hit with a personal foul and UNM started at the 21. After a touchdown was wiped out on a penalty for UNM, Tuioti hit Anu Somoye for a 9-yard score and with 4:41 left, it was 45-24.

Hawai'i opted to not run the ball, and went three-and-out, taking just 15 seconds off the clock. UNM took over after a punt and Tuioti hit Jordan Kress for a 59-yard touchdown on the first play, and with 4:03 left a once insurmountable lead was whittled to two scores. UNM almost cut it further when on second down McDonald's pass went in and out of the hands of Letayyeon Beaton, who had room to run on a return.

UNM got it back with 2:25 to go, and drove to the Hawai'i 28 before Ikem Okeke picked off Tuioti at the three to end it.

Davis's 66-yard touchdown to open UNM's second half scoring was set up by UNM's second interception of the season. Erin Austin, a defensive lineman, stunted after a blitzed and dropped into overage, and he snatched Cole McDonald's pass out of the air and ran it back nine yards. Davis then took it from there, bursting through the line, shaking a tackler and racing the 66 yards for UNM's only score of the third quarter.

Hawai'i, known for its run-and-shoot, high-flying passing offense, scored three rushing touchdowns in the first half. The first came on its second offensive play quarterback Cole McDonald, who is known more for his arm than his legs, surprised everyone with a quarterback keeper around the end that went for a 76-yard touchdown.

Score by Quarters	1	2	3	4	Total
Hawai'i	21	14	3	7	45
New Mexico	3	0	7	21	31

 Qtr
 Time
 Scoring play

 1st
 13:14
 UH - MCDONALD, Cole 76 yd run (MESKELL, Ryan kick), 2-76 0:18

13:14 UH - MCDONALD, Cole 76 yd run (MESKELL, Ryan kick), 2-76 0:18
08:43 NM - SHELLEY, Andrew 39 yd field goal, 10-75 4:26
04:40 UH - MATAUTIA, Solomon 14 yd interception return (MESKELL, Ryan kick)
01:56 UH - NOA, Kumoku 54 yd pass from MCDONALD, Cole (MESKELL, Ryan kick), 4-69 1:21
08:50 UH - MCDONALD, Cole 1 yd run (MESKELL, Ryan kick), 10-72 4:39
00:33 UH - REED, Miles 1 yd run (MESKELL, Ryan kick), 8-77 4:12
11:02 NM - DAVIS, Ahmari 67 yd run (SHELLEY, Andrew kick), 2-70 0:48
03:09 UH - MESKELL, Ryan 24 yd field goal, 7-81 2:56
09:16 UH - VICTOR, Lincoln 9 yd pass from CORDEIRO, Chevan (MESKELL, Ryan kick), 10-82 4:46
07:16 NM - DAVIS, Ahmari 19 yd run (SHELLEY, Andrew kick), 5-87 2:00
04:41 NM - SOMOYE, Anu 9 yd pass from TUIOTI, Tevaka (SHELLEY, Andrew kick), 1-59 0:10 4th

FIRST DOWNS RUSHES-YARDS (NET) PASSING YDS (NET) 31-207 293 40-23-2 71-500 323 40-21-1 TOTAL OFFENSE PLAYS-YARDS 74-578 Fumble Returns-Yards 0-0 0-0 Punt Returns-Yards 2-12 2-12 1-17 2-16 4-49.5 0-0 10-85 Kickoff Returns-Yards
Kickoff Returns-Yards
Interception Returns-Yards
Punts (Number-Avg) 3-46.0 0-0 5-34 27:56 4 of 12 Fumbles-Lost Penalties-Yards

Possession Time Third-Down Conversions 32:04 5 of 15 0 of 2 Fourth-Down Conversions 2 of 3 Red-Zone Scores-Chances Sacks By: Number-Yards 2-10 2-12

RUSHING: Hawai'i-MCDONALD, Cole 9-140; REED, Miles 16-97; CORDEIRO, Chevan 2-16; VICTOR, Lincoln 1-7; KELIILIKI, Hekili 4-5; TEAM 1-minus 2; UAHINUI, Justin 1-minus 8. New Mexico-DAVIS, Ahmari 16-200; CARROLL, Bryson 8-10; MORAN, Kentrail 1-5; COLE, Bobby 1-1; TUIOTI, Tevaka 5-minus 9.

PASSING: Hawai'i-MCDONALD, Cole 17-30-1-237; CORDEIRO, Chevan 4-8-0-86; UAHINUI, Justin 0-2-0-0. New Mexico-TUIOTI, Tevaka 23-40-2-293.

RECEIVING: Hawai'i-BYRD II, Cedric 6-58; NOA, Kumoku 4-120; SHARSH, Jason-M. 4-39; WARD, JoJo 3-80; VICTOR, Lincoln 1-9; MARDNER, Nick 1-7; REED, Miles 1-5; SMART, Jared 1-5. New Mexico-UMEH, Anselem 6-92; KRESS, Jordan 4-100; LOGAN-GREENE, Eman. 4-34; GRIFEIN IV, Jay 4-19; WILLIAMS, Marcus 1-24; SOMOYE, Anu 1-9; PATTERSON III Cedric 1-7; VIGILANT, Daevon 1-6; VIEIRA, Thomas 1-2.

INTERCEPTIONS: Hawai'i-MATAUTIA, Solomon 1-14; OKEKE, Ikem 1-2. New Mexico-AUSTIN, Erin 1-9.

FUMBLES: Hawai'i-None. New Mexico-None

Hawai'i (5-3,2-2) vs. New Mexico (2-6,0-4) Date: Oct 26, 2019 • Site: Albuquerque, N.M. • Stadium: Dreamstyle Stadium Attendance: 12617

Kickoff time: 2:07 pm • End of Game: 5:30 pm • Total elapsed time: 3:23 Officials: Referee: Mike Cuttone; Umpire: Mark Warner; Linesman: Greg Downum; Line Judge: Carlos Owens; Back Judge: MichaelAaronian; Field Judge: Scotty Melanson; Side Judge: Richard Corona; Center Judge: Ian Malepeai; Temperature: 67F • Wind: None • Weather: Sunny



# Game 9: 11/2/2019 Reno, Nev. Att: 15,631

RENO, Nev. --- New Mexico's defense was up to the task, but Nevada's only third down conversion of the fourth quarter went for a back-breaking touchdown, and the Wolf Pack moved within a win of bowl eligibility with a 21-10 victory at Mackay Stadium in Reno. With the loss, New Mexico dropped to 2-7, and will not qualify for a bowl

Felled of late by poor starts, UNM opened the game with its longest drive of the season, going 90 yards in nine plays, with Ahmari Davis going over from four yards out for a 7-0 lead. It stayed 7-0 until midway through the second quarter, when Nevada put together a 15-play, 80-yard drive that saw a fourth down conversion. Toa Taua bulled over from a yard out with 7:50 to go to tie the game at 7-7. After a three-and-out, Nevada got a big third down conversion and then Carson Strong hit Romeo Doubs in stride for a 57-yard touchdown at the 5:08 mark for a 14-7 lead, which carried into halftime.

After that score, UNM's Andrew Shelley was just short on a 53-yard field goal, a kick that probably goes in if not for an inadvertent whistle that blew a play dead at the 36-yard line that would have made the 53-yard attempt a 50-varder.

Nevada threatened for more, but in the final minute, UNM held on a fourth down play from inside the 10, taking it to halftime.

UNM moved the ball once again on the opening drive of the second half, and Shelley connected this time, hitting from 49 yards out to make it 14-10. UNM had a chance to get closer, but Ahmari Davis on fourth-and-1 was stopped just short of the line to gain.

All the while, UNM's defense was solid, allowing just nine yards in the third quarter and one first down. However, with 5:35 to go in the fourth, Strong hit Elijah Cooks for a 20-yard touchdown, and that was the back-breaker that put the game out of reach. UNM drove to the Nevada 40 in the final minutes, but four straight incompletions

AND RESIDENCE DESCRIPTION OF THE PERSON OF T	TO THE REAL PROPERTY OF THE PERTY OF THE PER
STATE OF STREET	

Game 10: 11/16/2019 Boise, Idaho Att: 31,492

BOISE, Idaho --- New Mexico quarterback Tevaka Tuioti fumbled on the opening play of the game and Boise State's Sonatane Lui scooped and scored from 24 yards out, setting up a first quarter for the Broncos that put the game away early, as UNM lost 42-9 in Boise in UNM's first game since the death of defensive lineman Nahje Flowers.

The loss dropped UNM to 2-8 overall and 0-6 in the conference, and it was UNM's seventh straight loss. For Boise State, the No. 19 Broncos improved to 9-1 overall and 6-0 in the conference. BSU travels to Utah State next week while UNM heads home for its final two games against Air Force and Utah State.

The game started on an emotional note as both teams lined up along the respective sidelines, linked armand-arm as there was a moment of silence for Flowers, who died a week ago Tuesday. UNM's captains were at midfield and held Flowers' jersey aloft, and each helmet had a round black sticker with Flowers' 93 inside of it on the back left of the helmet. On the back right was a sticker that was an actual picture of Flowers.

UNM then had disaster strike on the first play from scrimmage as Tuioti was hit by Chase Hatada on an option read and lost the ball, where Lui scooped it up and raced untouched from 24 yards out. It was one of two fumble recoveries for him in the half.

Up 7-0, Boise State forced a Lobo punt and Tyson Dyer pinned BSU at the three with a perfect 59-yard punt, but BSU went all 97 yards in eight plays, the last 17 by Octavius Evans on a reverse after an end around.

BSU made it 21-0 with 3:24 left in the first quarter when Khalil Shakir took a flip from Jaylon Henderson on a jet sweep that went as a forward pass for an 18-yard touchdown, and then with seven seconds left in the half. John Hightower caught a 51-yard pass to make it 28-0.

From there, UNM's defense got on track. Alex Hart picked off a pass to end one drive and Jacobi Hearn forced a fumble on another. However, UNM couldn't capitalize, as the Lobos got into Bronco territory three times in the second quarter, but turned it over on downs once, fumbled once and then missed a long field goal.

The Lobos finally got on the board in the second half when Shelley banged home a 40-yard field goal to make it 28-3, but Boise State answered with a sustained 74-yard drive, their first offensive success of any kind since the first quarter. That ended with an 8-yard touchdown by Andrew Van Buren to make it 35-3. BSU pushed it to 42-3 before UNM's Micah Gray, a Clovis native, scored his first career touchdown, accounting for the final score.

Score by Quarters	1	2	3	4	Total
New Mexico	7	0	3	0	10
Nevada	0	14	0	7	21

Qtr	Time	Scoring	play

Ott 1 ime Scoring piay
1st 06:48 NH - DAVIS, Ahmari 4 yd run (SHELLEY, Andrew kick), 9-90 3:29
2nd 07:50 NEV - TAUA, Toa 1 yd run (TALTON, Brandon kick), 15-80 8:12
05:08 NEV - DOUBS, Romeo 57 yd pass from STRONG, Carson (TALTON, Brandon kick), 4-73 1:18

3rd 11:14 NM - SHELLEY, Andrew 49 yd field goal, 8-43 3:46
4th 05:45 NEV - COOKS, Elijah 20 yd pass from STRONG, Carson (TALTON, Brandon kick), 5-46 2:35

	NM	NEV
FIRST DOWNS	17	21
RUSHES-YARDS (NET)	29-109	34-64
PASSING YDS (NET)	237	305
Passes Att-Comp-Int	36-19-0	40-28-0
TOTAL OFFENSE PLAYS-YARDS	65-346	74-369
Fumble Returns-Yards	0-0	0-0
Punt Returns-Yards	3-33	1-24
Kickoff Returns-Yards	0-0	1-27
Interception Returns-Yards	0-0	0-0
Punts (Number-Avg)	6-44.8	7-42.3
Fumbles-Lost	2-0	1-0
Penalties-Yards	7-70	6-30
Possession Time	25:15	34:45
Third-Down Conversions	5 of 15	6 of 16
Fourth-Down Conversions	0 of 2	1 of 2
Red-Zone Scores-Chances	2-3	2-3
Sacks By: Number-Yards	2-24	2-25

RUSHING: New Mexico-DAVIS, Ahmari 15-80; TUIOTI, Tevaka 8-18; CARROLL, Bryson 4-9; VIGILANT, Daevon 1-3; TEAM 1-minus 2; CHRISTIAN, D. 1-minus 9; STRONG, Carson 5-minus 21.

PASSING: New Mexico-TUIOTI, Tevaka 19-36-0-237, Nevada-STRONG, Carson 28-40-0-305,

RECEIVING: New Mexico-WILLIAMS, Marcus 6-74; UMEH, Anselem 4-64; LOGAN-GREENE, Eman. 4-54; KRESS, von 1-5, Nevada-DOUBS, Romeo 11-167; COOKS, Elijah 6-74; TAUA, Toa 4-11; CHRISTIAN, D. 2-14; LOCKHART, J. 2-13; FOSSUM, Kaleb 1-11; LAPPIN, C. 1-8; STOVALL, M. 1-7.

FUMBLES: New Mexico-LOGAN-GREENE, Eman. 1-0; TUIOTI, Tevaka 1-0. Nevada-STRONG, Carson 1-0.

New Mexico (2-7,0-5) vs. Nevada (5-4,2-3) Date: Nov 02, 2019 • Site: Reno, Nevada • Stadium: Mackay Stadium Attendance: 15631

Kickoff time: 7:35 pm • End of Game: 10:50 pm • Total elapsed time: 3:15
Officials: Referee: Eddy Shelton; Umpire: Scott Teifer; Linesman: Brad Edwards;
Line judge: Quinten Givens; Back judge: Daniel Young; Field judge: Rich Almeroth;
Side judge: Fulton Carson; Center judge: Stacy Hardin;
Temperature: 55 • Wind: 4 ESE • Weather: clear

Score by Quarters	1	2	3	4	Total
New Mexico	0	0	3	6	9
Boise State	28	0	14	0	42

 Qtr
 Time
 Scoring play

 1st
 14:51
 BSU - LUI, Sonatane 24 yd fumble recovery (SACHSE, Eric kick)

 07:53
 BSU - EVANS, Octavius 17 yd run (SACHSE, Eric kick), 8-97 3:42

 03:24
 BSU - SHAKIR, Khalil 18 yd pass from HENDERSON, 1. (SACHSE, Eric kick), 5-82 2:15

 00:07
 BSU - HIGHTOWER, John 51 yd pass from HENDERSON, 1. (SACHSE, Eric kick), 2-51 0:16

 3rd
 09:17
 NM - SHELLEY, Andrew 40 yd field goal, 13-55 5:21

 03:03
 BSU - VAN BUREN, A. 8 yd pass from HENDERSON, 1. (SACHSE, Eric kick), 13-74 6:08

 00:00
 BSU - COLLINGHAM, G. 2 yd pass from SHAKIR, Khalil (SACHSE, Eric kick), 2-52 0:40

 4th
 03:53
 NM - GRAY, Micah 1 yd run (SHELLEY, Andrew kick failed), 11-67 5:20

	NM	BSU
FIRST DOWNS	16	23
RUSHES-YARDS (NET)	45-117	37-215
PASSING YDS (NET)	175	294
Passes Att-Comp-Int	22-14-0	29-16-1
TOTAL OFFENSE PLAYS-YARDS	67-292	66-509
Fumble Returns-Yards	0-0	2-33
Punt Returns-Yards	2-1	2-26
Kickoff Returns-Yards	3-60	3-53
Interception Returns-Yards	1-19	0-0
Punts (Number-Avg)	5-46.6	2-44.5
Fumbles-Lost	2-2	1-1
Penalties-Yards	6-60	7-59
Possession Time	31:51	28:09
Third-Down Conversions	8 of 16	7 of 13
Fourth-Down Conversions	0 of 2	1 of 2
Red-Zone Scores-Chances	1-1	4-4
Sacks By: Number-Vards	7-77	4-16

RUSHING: New Mexico-MORAN, Kentrail 10-30; COLE, Bobby 3-21; GRAY, Micah 4-20; TUIOTI, Tevaka 11-19; CARROLL, Bryson 10-11; DAVIS, Ahmari 2-9; VIGILANT, Daevon 4-5; LOGAN-GREENE, Eman. 1-2. Boise State-HOLANI, George 7-73; VAN BUREN, A. 10-33; SMITH, Danny 5-24; MAHONE, Robert 3-22; BUTLER, Akilian 2-19; EVANS, Octavius 1-17; HIGHTOWER, John 1-17; HENDERSON, J. 7-8; SHAKIR, Khalil 1-2.

PASSING: New Mexico-TUIOTI, Tevaka 14-21-0-175; TEAM 0-1-0-0. Boise State-HENDERSON, J. 15-28-1-292;

RECEIVING: New Mexico-LOGAN-GREENE, Eman. 5-60; KRESS, Jordan 4-41; UMEH, Anselem 3-31; WILLIAMS, Marcus 1-35; VIEIRA, Thomas 1-8. Boise State-SHAKIR, Khalil 5-96; HIGHTOWER, John 4-124; COLLINGHAM, G. 2-21; EVANS, Octavius 2-20; BUTLER, Akilian 1-25; VAN BUREN, A. 1-8; THOMAS, CT 1-0.

INTERCEPTIONS: New Mexico-HART, Alex 1-19. Boise State-None

FUMBLES: New Mexico-TUIOTI, Tevaka 2-2. Boise State-HENDERSON, J. 1-1.

New Mexico (2-8,0-6) vs. Boise State (9-1,6-0) Date: Nov 16, 2019 • Site: Boise, Idaho • Stadium: Albertsons Stadium Attendance: 31492

Kickoff time: 8:20 pm • End of Game: 11:38 pm • Total elapsed time: 3:18 Officials: Referee: Stephen Baron; Umpire: Bill Bishop; Linesman: George Shoup Unicials Netrete - teppiner Behrudge: David Baldvin, Erliesinan: George Showp Line judge: John Kilmer; Back judge: David Baldvin; Faled judge: John Wisniewski; Side judge: Richard Ockey; Centra judge: Timothy Davis; Cemperature: 43 F - Wind: N3 MPH - Weather: Mostly Clear



44 22

# Game 11: 11/23/2019 Albuquerque, N.M. Att: 13,844

**ALBUQUERQUE, N.M.** --- New Mexico, already short-handed, lost a few more players, and Air Force's air attack stunned UNM, as the Falcons threw for 327 yards and four touchdowns on just nine completions as they turned a close one into a runaway, winning 44-22 at Dreamstyle Stadium. The win was Air Force's first in four tries in Albuquerque, and tip propelled them to 9-2 and 6-1 in conference play. UNM dropped its eighth in a row, falling to 2-9 overall and 0-7 in the Mountain West.

The game was close through three quarters, and UNM's already thin numbers suffered a catastrophic injury when starting quarter Tevaka Tuioti went down with a hamstring injury, necessitating freshman Trae Hall into the game. Hall, who had played just two series in two years, was stellar, going 5-for-7 for 55 yards and a pair of touchdowns. Hooked up on his first drive with Jordan Kress for a 31-yard touchdown on his first collegiate throw, putting UNM down 21-16 with 5:24 left in the third quarter, but a bizarre play turned the momentum around quickly. Andrew Shelley's extra point was low, and it careened off of the helmet of lineman David Zavala and away

Andrew Shelley's extra point was low, and it careened off of the helmet of lineman David Zavala and away from everyone, where Milton Bugg III of Air Force grabbed it and used a convoy for a defensive two-point conversion, the first ever scored against UNM, making it 23-16.

From there, it was the Air Force passing game that took over. Darrell Hammond III hit Benjamin Waters for a 59-yard touchdown, then in the fourth quarter he hit Garaud Sanders from 27 yards out and then Waters against from 76 yards, and midway through the fourth, it was 44-16.

from 76 yards, and midway through the fourth, it was 44-16.

Hall got UNM back on the board one more time, leaing a 10-play, 77-yard drive, capping it off with a 27-yard pass to Aaron Molina to account for the final score.

The game started out perfectly for UNM with Tuioti leading UNM on a time-consuming opening drive, scoring on a 3-yard Bobby Cole run after a 6:18 drive. Air Force however answered with touchdowns on its first two drives, a 1-yard run by Hammond and a 4-yard run by Taven Birdow.

Air Force only had four drives in the first half as UNM's game plan of keep-away was effective. Down 14-7, Air Force looked to have a touchdown on a 14-yard pass, but an illegal bolock called it back, and two plays later Alex Hart laid a devastating hit on Birdow, knocking the ball loose. UNM recovered at the 5-yard line as Joey Noble fell on it, and UNM drove the length of the field to get a 40-yard field goal from Andrew Shelley to make it 14-10 at the break. UNM probably should have tied it but Tuioti overthrew a wide-open Kress in the back of the end zone just before the field goal.

Overall, UNM only threw for 90 yards through the air but rushed for 268 as eight players logged carries and six had at least 25 yards on the ground.

I I	
100	

38 25

# Game 12: 11/30/2019 Albuquerque, N.M. Att: 11,611

**ALBUQUERQUE, N.M.** --- New Mexico fell behind after a big second quarter for Utah State, and a late rally fell short as the Bob Davie era ended with a 38-25 loss to the Aggies on senior day.

Utah State improved to 7-5 overall and 6-2 in the Mountain West. The loss completed UNM's first winless Mountain West season, and it was UNM's ninth straight defeat to end the year, ending the season at 2-10, 0-8.

Mountain West season, and it was UNM's ninth straight defeat to end the year, ending the season at 2-10, 0-8.

Utah State jumped out to a 10-0 lead after a touchdown pass in the first quarter and a 45-yard field goal. The Lobos, behind freshman Trae Hall making his first start, got to within 10-6 on a Hall touchdown pass to Jordan Kress in the corner of the end zone. Hall became the fourth Lobo to start at quarterback during the season.

However, Utah State scored 24 points in the second quarter to take a 31-6 lead at the break. Two of the

However, Utah State scored 24 points in the second quarter to take a 31-6 lead at the break. Two of the touchdowns came in the final 67 seconds of the half, including a 16-yard pass by Jordan Love to Gerold Bright with 23 seconds left.

The Lobos made a run at it in the third quarter. UNM drove 75 yards off of the opening kickoff, with Hall leaping in from a yard out to make it 31-12. De'John Rogers then picked off Love to end Utah State's next drive, and UNM got another touchdown as the Lobos crossed midfield and then Hall hit Cedric Patterson III for 30 yards and Marcus Williams for the final 19. UNM hit the two-point conversion, but a pass interference call moved the ball back to the 18, and UNM then missed its third straight extra point, making it 31-18.

Utah scored its only points of the half on the following drive, making it 38-18 on a 10-yard pass. Starting on its own 8-yard line with 12:43 left, UNM went the length of the field to make it 38-25. Hall eventually scored on a 7-yard run with 4:29 to go, the final play of a 14-play drive. The touchdown was the fourth of the game for Hall, two rushing and two passing.

UNM, down 13, had a chance to cut it further, but after getting to the Aggie 29, Hall was intercepted with 2:06 left to end the game. UNM actually outgained Utah State 383-368, and UNM controlled the ball for 36:07 of the clock.

Score by Quarters	1	2	3	4	Total
Air Force	7	7	16	14	44
New Mexico	7	3	6	6	22

Qtr	Time	Scoring play
1st		NM - COLE, Bobby 3 yd run (SHELLEY, Andrew kick), 12-65 6:18
		AF - HAMMOND III, DJ 1 yd run (KOEHNKE, Jake kick), 10-75 4:59
2nd	13:53	AF - BIRDOW, Taven 4 yd run (KOEHNKE, Jake kick), 7-72 3:11
	00:24	NM - SHELLEY, Andrew 40 yd field goal, 10-72 4:24
3rd	11:05	AF - SANDERS, Geraud 46 yd pass from HAMMOND III, DJ (KOEHNKE, Jake kick), 8-75 3:55
	05:24	NM - KRESS, Jordan 13 yd pass from HALL, Trae (SHELLEY, Andrew kick blockd), 10-74 5:35
		AF - BUGG III, Milton PAT return
		AF - WATERS, Benjamin 59 yd pass from HAMMOND III, DJ (KOEHNKE, Jake kick), 5-75 2:58
4th		AF - SANDERS, Geraud 27 yd pass from HAMMOND III, DJ (KOEHNKE, Jake kick), 5-45 2:04
		AF - WATERS, Benjamin 76 yd pass from HAMMOND III, DJ (KOEHNKE, Jake kick), 5-92 2:37
	01:57	NM - MOLINA, Aaron 27 yd pass from HALL, Trae (HALL, Trae pass failed), 10-77 5:46

	AF	NM
FIRST DOWNS	20	19
RUSHES-YARDS (NET)	45-213	43-268
PASSING YDS (NET)	327	90
Passes Att-Comp-Int	10-9-0	18-8-0
TOTAL OFFENSE PLAYS-YARDS	55-540	61-358
Fumble Returns-Yards	0-0	0-0
Punt Returns-Yards	0-0	0-0
Kickoff Returns-Yards	0-0	6-142
Interception Returns-Yards	0-0	0-0
Punts (Number-Avg)	0-0.0	3-48.0
Fumbles-Lost	2-1	2-1
Penalties-Yards	3-30	3-19
Possession Time	27:35	32:25
Third-Down Conversions	8 of 10	7 of 12
Fourth-Down Conversions	1 of 1	0 of 0
Red-Zone Scores-Chances	2-3	3-3
Sacks By: Number-Yards	1-8	0-0

RUSHING: Air Force-BIRDOW, Taven 17-110; HAMMOND III, DJ 11-41; REMSBERG, Kadin 7-31; MALLARD, Christian 5-15; JACKSON, Timothy 1-11; SCHMIDT, Mike 1-6; PETERSON, Ben 1-3; TEAM 2-minus 4. New Mexico-TUIOTI, Tevaka 8-79; COLE, Bobby 11-58; MORAN, Kentrail 7-37; HALL, Trae 4-33; GRAY, Micah 5-29; ALEXANDER, Chad 5-25; LOGAN-GREENE, Eman. 1-6; PATTERSON III Cedric 2-1.

PASSING: Air Force-HAMMOND III, DJ 9-10-0-327. New Mexico-TUIOTI, Tevaka 3-11-0-35; HALL, Trae

RECEIVING: Air Force-SANDERS, Geraud 5-156; WATERS, Benjamin 4-171. New Mexico-KRESS, Jordan 3-24, PATTERSON III Cedric 2-29; MOLINA, Aaron 1-27; LOGAN-GREENE, Eman. 1-5; UMEH, Anselem 1-5.

INTERCEPTIONS: Air Force-None. New Mexico-None.

FUMBLES: Air Force-BIRDOW, Taven 2-1. New Mexico-LOGAN-GREENE, Eman. 1-1; TUIOTI, Tevaka 1-0.

Air Force (9-2,6-1) vs. New Mexico (2-9,0-7)
Date: Nov 23, 2019 • Site: Albuquerque, N.M. • Stadium: Dreamstyle Stadium
Attendance: 13844

Kickoff time: 12:05 pm • End of Game: 3:01 pm • Total elapsed time: 2:56
Officials: Referee: Kevin Hassell; Umpire: Apollo Martin; Linesman: Jeff Hutcheon;
Line judge: David Young; Back judge: Bobby Lynn; Field judge: Matt Binford;
Side judge: Mark Graves; Center judge: Abram Anaya;
Temperature: 51F • Wind: None • Weather: Sunny

Score by Quarters	1	2	3	4	Total
Utah State	7	24	7	0	38
New Mexico	0	6	12	7	25

Qtr	Time	Scoring play
1st	04:21	USU - REPP, Caleb 5 yd pass from LOVE, Jordan (EBERLE, Dominik kick), 8-87 2:20
2nd	14:55	USU - EBERLE, Dominik 45 yd field goal, 7-32 2:27
		NM - KRESS, Jordan 7 yd pass from HALL, Trae (SHELLEY, Andrew kick failed), 8-75 4:20
		USU - NATHAN, Jordan 11 yd run (EBERLE, Dominik kick), 8-65 2:51
	01:07	USU - BRIGHT, Gerold 1 yd run (EBERLE, Dominik kick), 2-13 0:17
		USU - WRIGHT, Derek 16 yd pass from LOVE, Jordan (EBERLE, Dominik kick), 4-29 0:26
3rd		NM - HALL, Trae 1 yd run (MURPHREE, Donovan kick blockd), 9-75 4:45
	06:51	NM - WILLIAMS, Marcus 19 yd pass from HALL, Trae (MURPHREE, Donovan kick failed), 5-69 2:27
		USU - MARINER, Siaosi 10 yd pass from LOVE, Jordan (EBERLE, Dominik kick), 14-77 4:07
4th	04:32	NM - HALL, Trae 7 yd run (SHELLEY, Andrew kick), 14-92 8:11

	USU	NM
FIRST DOWNS	21	21
RUSHES-YARDS (NET)	41-196	54-276
PASSING YDS (NET)	172	107
Passes Att-Comp-Int	35-18-1	21-10-2
TOTAL OFFENSE PLAYS-YARDS	76-368	75-383
Fumble Returns-Yards	0-0	0-0
Punt Returns-Yards	3-25	4-15
Kickoff Returns-Yards	3-34	2-32
Interception Returns-Yards	2-0	1-0
Punts (Number-Avg)	7-41.6	6-46.2
Fumbles-Lost	0-0	3-2
Penalties-Yards	2-30	6-50
Possession Time	23:53	36:07
Third-Down Conversions	8 of 18	4 of 13
Fourth-Down Conversions	0 of 0	1 of 1
Red-Zone Scores-Chances	5-5	4-4
Sacks By: Number-Yards	3-16	0-0

RUSHING: Utah State-BRIGHT, Gerold 19-113; WARREN, Jaylen 10-40; LOVE, Jordan 3-26; NATHAN, Jordan 5-26; COLOMBI, Henry 1-0; TEAM 3-minus 9. New Mexico-HALL, Trae 22-115; COLE, Bobby 11-72; CARROLL, Bryson 12-62; GRAY, Micah 7-35; LOGAN-GREENE, Eman. 1-3; TEAM 1-minus 11.

PASSING: Utah State-LOVE, Jordan 18-35-1-172. New Mexico-HALL, Trae 10-21-2-107.

RECEIVING: Utah State-NATHAN, Jordan 4-31; BRIGHT, Gerold 4-14; MARINER, Siaosi 3-55; REPP, Caleb 3-49; WARREN, Jaylen 2-4; WRIGHT, Derek 1-16; COMPTON, Taylor 1-3. New Mexico-KRESS, Jordan 3-16; WILLIAMS, Marcus 2-20; MOLINA, Aaron 2-16; PATTERSON III Cedric 1-30; UMEH, Anselem 1-16; VIEIRA, Thomas 1-9.

INTERCEPTIONS: Utah State-WILLIAMS, DJ 2-0. New Mexico-ROGERS, De'John 1-0.

FUMBLES: Utah State-None. New Mexico-HALL, Trae 2-1; TEAM 1-1.

Utah State (7-5,6-2) vs. New Mexico (2-10,0-8) Date: Nov 30, 2019 • Site: Albuquerque, N.M. • Stadium: Dream Style Stadium Attendance: 11611

Kickoff time: 2:06 pm • End of Game: 5:19 • Total elapsed time: 3:13 Officials: Referee: Cal McNeill; Umpire: Mike Henderson; Linesman: Bill Scott; Line judge: Steve Hoslett; Back judge: Alvin Moore; Field judge: Robert Asel; Side judge: Tom Bessant; Center judge: Corey Long; Temperature: 39 • Wind: North 21 • Weather: Sunny

# 2019 ALL-MOUNTAIN WEST FOOTBALL FIRST-TEAM OFFENSE

2013	ALL MOONTAIN WE	3110010	ALL THIS TEAM OFFER	
Pos.	Player	Cl.	<u>Team</u>	
QB	Josh Love	Sr.	San José State	
WR	Warren Jackson	Jr.	Colorado State	
WR	Cedric Byrd II	Sr.	Hawai'i	
WR	Tre Walker	Jr.	San José State	
RB	Charles Williams	Jr.	UNLV	
RB	Xazavian Valladay	So.	Wyoming	
TE	Trey McBride	So.	Colorado State	
OL	Scott Hattok	Sr.	Air Force	
OL	Nolan Laufenberg	Jr.	Air Force	
OL	Ezra Cleveland*	Jr.	Boise State	
OL	John Molchon*	Sr.	Boise State	
OL	Keith Ismael*	Jr.	San Diego State	
PK	Dominik Eberle	Sr.	Utah State	
KR	Savon Scarver*	Jr.	Utah State	

# 2019 ALL-MOUNTAIN WEST FOOTBALL SECOND-TEAM OFFENSE

Pos.	Player	Cl.	<u>Team</u>	
QB	Cole McDonald	Jr.	Hawai'i	
WR	John Hightower	Sr.	Boise State	
WR	JoJo Ward	Sr.	Hawai'i	
WR	Siaosi Mariner	Sr.	Utah State	
RB	George Holani	Fr.	Boise State	
RB	Ronnie Rivers	Jr.	Fresno State	
TE	Parker Houston	Sr.	San Diego State	
OL	Connor Vikupitz	Sr.	Air Force	
OL	Garrett Larson	Sr.	Boise State	
OL	Ilm Manning	So.	Hawai'i	
OL	Daishawn Dixon	Sr.	San Diego State	
OL	Keegan Cryder	So.	Wyoming	
PK	Brandon Talton	Fr.	Nevada	
KR	John Hightower	Sr.	Boise State	

# 2019 ALL-MOUNTAIN WEST FOOTBALL FIRST-TEAM DEFENSE

2019	ALL-IVIOUNTAIN WEST	FUUIDALL	FIRST-TEATVI DEFENS
Pos.	Player	Cl.	Team
DL	Mosese Fifita	Sr.	Air Force
DL	Curtis Weaver**	Jr.	Boise State
DL	Dom Peterson	So.	Nevada
DL	Myles Cheatum	Sr.	San Diego State
DL	Cameron Thomas	Fr.	San Diego State
LB	Justin Rice	Jr.	Fresno State
LB	Mykal Walker*	Sr.	Fresno State
LB	Kyahva Tezino*	Sr.	San Diego State
LB	David Woodward	Jr.	Utah State
LB	Logan Wilson	Sr.	Wyoming
DB	Kekaula Kaniho	Jr.	Boise State
DB	Jamal Hicks	Sr.	Colorado State
DB	Luq Barcoo	Sr.	San Diego State
DB	Alijah Halliburton	Sr.	Wyoming
P	Ryan Stonehouse*	Jr.	Colorado State
PR	Avery Williams	Jr.	Boise State

<sup>2019</sup> ALL-MOUNTAIN WEST FOOTBALL SECOND-TEAM DEFENSE

Pos.	Player	Cl.	<u>Team</u>	
DL	Chase Hatada	Sr.	Boise State	
DL	David Moa	Sr.	Boise State	
DL	Keshawn Banks	So.	San Diego State	
DL	Tipa Galeai*	Sr.	Utah State	
LB	Kyle Johnson	Sr.	Air Force	
LB	Demonte Meeks	Jr.	Air Force	
LB	Riley Whimpey	Jr.	Boise State	
LB	Ethan Aguayo	Sr.	San José State	
DB	Kekoa Nawahine	Sr.	Boise State	
DB	Jalen Walker	Jr.	Boise State	
DB	Tariq Thompson**	Jr.	San Diego State	
DB	Jericho Flowers	Sr.	UNLV	
Р	Tyson Dyer	Jr.	New Mexico	
PR	Austin Conway	Sr.	Wyoming	

<sup>\*</sup>Two-Time Second-Team Selection | \*\* Three-Time Second-Team Selection

<sup>\*</sup>Two-Time First-Team Selection | \*\*Three-Time First-Team Selection

#### **2019 HONORABLE MENTION**

Air Force: Milton Bugg III, Jr., DB; Jeremy Fejedelem, Sr., DB; Jordan Jackson, Jr., DL; Timothy Jackson, So., FB; Jake Koehnke, Sr., PK; Zane Lewis, Sr., DB; Geraud Sanders, Sr., WR; Kadin Remsberg, Jr., RB;

Boise State: John Bates, Jr., TE; Sonatane Lui, Sr., DL; Eric Quevedo, Sr., OL; Khalil Shakir, So., WR; Avery Williams, Jr., DB;

Colorado State: Anthony Hawkins, Sr., KR; Manny Jones, Jr., DL;

Fresno State: Kevin Atkins, Jr., DL; Blake Cusick, Sr., P; Juju Hughes, Sr., DB;

Hawai'i: Cortez Davis, Jr., DB; Rojesterman Farris II, Sr., DB; Solomon Matautia, Sr., LB; Kaimana Padello, Sr., DL; Gene Pryor, OL; Taaga Tuulima, Jr., OL; Blessman Ta'ala, So., DL;

Nevada: Daniel Brown, Sr., DB; Romeo Doubs, WR, PR; Gabriel Sewell, Sr., LB; Toa Taua, So., RB;

New Mexico: Ahmari Davis, Sr., RB; Alex Hart, Sr., LB; Teton Saltes, Jr., OL; Kyle Stapley, Jr., OL;

San Diego State: Matt Araiza, Fr., PK; William Dunkle, Fr., OL; Darren Hall, So., DB; Brandon Heicklen, Sr., P; Dwayne Johnson Jr., Jr., DB;

San José State: Bailey Gaither, Sr., WR; Troy Kowalski, Sr., OL; Matt Mercurio, Fr., PK; Jack Snyder, Jr., OL;

<u>UNLV:</u> Julio Garcia, Jr., OL; Rayshad Jackson, Sr., LB; Justin Polu, Sr., OL; Javin White, Sr., LB;

Utah State: Shaq Bond, Jr., DB; Gerold Bright, Sr., RB; Jordan Love, Jr., QB; Caleb Repp, Sr., TE; Christopher Unga, Sr., DL;

Wyoming: Tyler Hall, Sr., DB; Logan Harris, Jr., OL; Cassh Maluia, Sr., LB.

# OFFENSIVE PLAYER OF THE YEAR

Josh Love, Sr., QB, San José State

#### **DEFENSIVE PLAYER OF THE YEAR**

Curtis Weaver, Jr., DE, Boise State

### SPECIAL TEAMS PLAYER OF THE YEAR

Avery Williams, Jr., RS, Boise State

### FRESHMAN OF THE YEAR

George Holani, RB, Boise State

### **COACH OF THE YEAR**

Nick Rolovich, Hawai'i

# **2019 MW FOOTBALL STANDINGS**MOUNTAIN DIVISION

Team (Coaches/AP)	MW	PF	PA	Hm	Rd	Pct	Overall	PF	PA	Hm	Rd	Neu	Pct	Streak
Boise State (23/22)%+	8-0	310	182	4-0	4-0	1.000	12-2	486	306	7-0	5-1	0-1	.857	Lost 1
Air Force (22/23)	7-1	292	160	4-0	3-1	.875	11-2	443	258	6-0	4-2	1-0	.846	Won 8
Utah State	6-2	222	219	3-1	3-1	.750	7-6	380	399	4-2	3-3	0-1	.538	Lost 1
Wyoming	4-4	190	129	4-0	0-4	.500	8-5	330	231	6-0	1-5	1-0	.615	Won 1
Colorado State	3-5	199	213	1-3	2-2	.375	4-8	337	374	2-4	2-3	0-1	.333	Lost 3
New Mexico	0-8	149	280	0-4	0-4	.000	2-10	267	446	2-4	0-6	0-0	.167	Lost 9

# **WEST DIVISION**

Team (Coaches/AP)	MW	PF	PA	Hm	Rd	Pct	Overall	PF	PA	Hm	Rd	Neu	Pct	Streak
Hawai'i (RV/NR)%	5-3	273	248	2-2	3-1	.625	10-5	508	478	7-2	3-3	0-0	.667	Won 1
San Diego State (RV/RV)	5-3	155	127	2-2	3-1	.625	10-3	276	165	4-2	5-1	1-0	.769	Won 2
Nevada	4-4	160	243	2-2	2-2	.500	7-6	277	415	4-2	3-3	0-1	.538	Lost 2
San José State	2-6	245	278	2-2	0-4	.333	5-7	361	383	3-3	2-4	0-0	.417	Won 1
Fresno State	2-6	238	255	1-3	1-3	.333	4-8	360	361	2-4	2-4	0-0	.333	Lost 4
UNLV	2-6	169	290	1-3	1-3	.333	4-8	290	396	2-4	2-4	0-0	.333	Won 2

# **2019 MOUNTAIN WEST BOWL RESULTS**

Tropical Smoothie Cafe Frisco Bowl - Toyota Stadium, Frisco, Texas

New Mexico Bowl - Dreamstyle Stadium, Albuquerque, N.M.

Mitsubishi Motors Las Vegas Bowl - Sam Boyd Stadium, Las Vegas, Nev.

SoFi Hawai'i Bowl - Hawaiian Airlines Field at Aloha Stadium, Honolulu, Haw.

Cheez It Bowl - Chase Field, Phoenix, Ariz.

Nova Home Loans Arizona Bowl - Arizona Stadium, Tucson, Ariz. Famous Idaho Potato Bowl - Albertsons Stadium, Boise, Idaho Friday, December 20, 2019 Saturday, December 21, 2019 Saturday, December 21, 2019 Tuesday, December 24, 2019 Friday, December 27, 2019 Tuesday, December 31, 2019 Friday, January 3, 2020 Kent State 51, Utah State 41 San Diego State 48, Central Michigan 11 Washington 38, Boise State 7 Hawai'i 38, BYU 34 Air Force 31, Washington State 21 Wyoming 38, Georgia State 17 Ohio 30, Nevada 21

A New Mexico tradition has been the designation of a walk-on, or former walk-on player as the "New Mexico Man" each week during the season. The selected player leads the team onto the field with the New Mexico state flag before home games as well as in Las Cruces at the Rio Grande Rivalry game between the Lobos and New Mexico State. The player runs with the flag across the field to the north end zone, where he waves it for the home crowd.

Coach Gonzales and his staff select the weekly player based on dedication, work ethic, team spirit and unselfishness that exemplifies Lobo football and the state of New Mexico. Keeping the program was one of the first things that head coach Danny Gonzales vowed to keep. "As a former walk-on myself, I know how





Oct. 26, 2019 - Hawai'i





Indivi	Individual Rushing:    SEASON YARDS   Year   RUN FROM SCRIMMAGE   Year   Year									
maivi	uuai Kusiiiig.	1. 1,4	<b>ds.</b> 69	Player Kasey Carrier	<b>Year</b> 2012	1.	Yds. Player 91 Bobby Santiago	vs. Colorado	State	<b>Year</b> 1962
AVERAGE PE	R RUSH	2. 1,4		DonTrell Moore	2003	2.	85 Don Perkins vs 85 David Osborn		Ctoto	1957 1982
	g. Player Year	3. 1,2 4. 1,2		DonTrell Moore Teriyon Gipson	2005 2016	4.	85 David Osborn v 84 Teriyon Gipson			2016
Game 25	.2 James Wright vs. Air Force 9/19/2009 (5 carries for 126 yards)	5. 1,2		Mike Williams	1976		84 James Wright			2009
	50 Jhurell Pressley (114-1083) 2014	6. 1,2		Rodney Ferguson	2006	6. 7.	83 Tyrone Owens 82 Winslow Olive		ona	2016
Career 6.9	92 Jhurell Pressley (394-2,725) 2012-15	7. 1,1 8. 1,1		Rodney Ferguson DonTrell Moore	2007 2002		82 Mike Carter vs	UTEP (no TE	0)	1981
TOUCHDOW	NS	9. 1,1	29	Fred Henry	1971		82 Don Rumley vs 82 Bryan Brock vs		kico	1945 1947
	Os Player Year	10. 1,1		Kasey Carrier	2013 2008	11.	80 Bucky Brandenb		State	1950
Game	5 Reginal Johnson vs. Tulsa 11/2/1996 5 Richard McQuarley vs. Air Force 9/30/2017	11. 1,1 12. 1,0		Rodney Ferguson Tyrone Owens	2008		80 Stan Quintana			1964
	4 Chuck Hill vs. Northern Arizona 9/23/1950	13. 1,0		Mike Williams	1977		80 Winslow Olive 80 Kole McKamey			1992
	4 Rocky Long vs. Utah 11/6/1971 4 Willie Turral vs. Utah 11/9/1985	14. 1,0 15. 1,0		DonTrell Moore Jhurell Pressley	2004 2014		80 Jhurell Pressler			2013
	4 Stoney Case vs. Idaho State 11/6/1993	16. 1,0		Willie Turral	1984	VEAR-E	SY-YEAR LEADERS			
	4 DonTrell Moore vs. Texas State 8/30/2003	17. 1,0		Winslow Oliver	1992	Year	Player	Att.	Yards	Avg.
	4 Rodney Ferguson vs. Sacramento St. 9/22/2007 4 Kasey Carrier vs. Texas State 10/6/2012	18. 1,0 19. 1,0		Kevin Burgess Mike Williams	1986 1978	1946 1947	Lou Cullen Rudy Krall	56 124	287 513	5.1 4.1
	4 Kasey Carrier vs. UTEP 9/7/2013	20. 1,0		Lennox Gordon	1996	1948	Rudy Krall	164	756	4.6
Season	4 Ahmari Davis at New Mexico St.9/15/2018 19 DonTrell Moore 2003	CEACON!		CHROWNS		1949 1950	Bob Cooke Chuck Hill	78 65	272 346	3.5 5.3
	51 DonTrell Moore 2002-05		'Ds	CHDOWNS Player	Year	1951	Chuck Hill	105	394	3.8
		1.	19	DonTrell Moore	2003	1952	Bobby Arnett	109	360	3.3
100-YARD GA	MES o. Player Year	2.	18	Richard McQuarey	2016	1953 1954	Bobby Lee A. L. Terpening	110 79	624 227	5.7 3.5
Season	9 DonTrell Moore 2003	4.	15 14	Kasey Carrier Stoney Case	2012 1993	1955	Jerry Apodaca	64	224	3.5
	26 DonTrell Moore 2002-05		14	DonTrell Moore	2005	1956 1957	Phil Spear Don Perkins	123 112	625 744	5.0 6.6
Consecutive	6 Mike Williams 1976-77 5 DonTrell Moore 2003		13	Teriyon Gipson Sam Scarber	2016 1970	1958	Don Perkins	112	621	5.5
	5 Rodney Ferguson 2006-07		13 13	Rocky Long	1970	1959 1960	Billy Brown	95 98	740 596	7.8 6.0
YARDS BY CLA	cc		13	DonTrell Moore	2002	1960	Bobby Santiago Bobby Santiago	98	535	5.5
TANDS BY CLA	Yds. Player Year		13 13	Rodney Ferguson Rodney Ferguson	2007 2008	1962	Bobby Santiago	151	806	5.3
Freshman	1,134 DonTrell Moore 2002		13	Rouney Ferguson	2008	1963 1964	Bucky Stallings Joe Harris	126 152	553 582	4.4 3.7
Sophomore Junior	1,450 DonTrell Moore 2003 1,469 Kasey Carrier 2012	CAREER A				1965	Carl Jackson	166	665	4.0
Senior	1,298 DonTrell Moore 2005	1. 1,0	tt.	Player DonTrell Moore	Years 2002-05	1966 1967	Carl Jackson David Bookert	105 148	348 671	3.3 4.5
SINGLE GAM	EATTEMATS		57	Mike Williams	1975-78	1968	David Bookert	209	872	4.2
Att.	Player Year		78	Rodney Ferguson	2004-08	1969 1970	Sam Scarber Sam Scarber	162 184	534 961	3.3 5.2
1. 47	Mike Williams vs. UTEP 11/5/1977		91	Winslow Oliver Kasey Carrier	1992-95 2009-13	1971	Fred Henry	176	1,129	6.4
2. 41 41	Reginal Johnson vs. Tulsa 11/2/1996 Rodney Ferguson vs. Air Force 10/25/2007		86	Tyrone Owens	2015-18	1972 1973	Fred Henry Don Woods	164 220	977 971	5.9 4.4
41	Kasey Carrier vs. UTEP 9/7/2013		79	Teriyon Gipson	2013-16	1974	Floyd Perry	103	294	2.8
5. 40 6. 39	Willie Turral vs. Utah 11/9/1985 Kasey Carrier vs. Air Force 10/20/2012		75 69	Dave Bookert Rocky Long	1967-69 1969-71	1975 1976	Mike Williams Mike Williams	121 258	511 1,240	4.2 4.8
7. 38	Sam Scarber vs. Kansas 10/4/1969	10. 4	66	Mike Carter	1978-82	1977	Mike Williams	265	1,096	4.0
8. 37	Mike Williams vs. Hawai`i 9/10/1977	CAREER	/A D I	ne		1978	Mike Williams	213	1,015	4.8
9. 36 36	DonTrell Moore vs. Air Force 11/15/2003 DonTrell Moore vs. Wyoming 10/15/2005		ds.	Player	Years	1979 1980	Jimmy Sayers Jimmy Sayers	145 166	696 691	4.8
36	DonTrell Moore vs. San Diego St.10/22/2005	1. 4,9		DonTrell Moore	2002-05	1981	Mike Carter	158	595	3.8
SINGLE GAME	VADDS	2. 3,8 3. 3,5		Mike Williams Rodney Ferguson	1975-78 2004-08	1982 1983	Mike Carter Michael Johnson	107 143	722 739	6.7 5.2
Yds.	Player Year	4. 3,3		Winslow Oliver	1992-95	1984	Willie Turral	190	1,064	5.6
1. 338	Kasey Carrier vs. Air Force 10/20/2012	5. 3,2		Kasey Carrier	2009-13	1985 1986	Willie Turral Kevin Burgess	181 181	800 1,023	4.4 5.7
2. 291 3. 265	Kasey Carrier vs. UTEP 9/7/2013 Quincy Wright vs. Weber State 8/31/2002	6. 3,1 7. 2,9		Teriyon Gipson Fred Henry	2013-16 1970-72	1987	Shane Hall	83	315	3.8
4. 242	DonTrell Moore vs. Colorado St. 11/7/2003	8. 2,7		Jhurell Pressley	2012-15	1988 1989	Andre Wooten Dion Morrow	160 148	801 664	5.0 4.5
5. 236 6. 232	Mike Williams vs. UTEP 11/5/1977 Reginal Johnson vs. Tulsa 11/2/1996	9. 2,6		Tyrone Owens Willie Turral	2015-18	1990	Aaron Givens	128	546	4.3
7. 218	David Bookert vs. Wyoming 10/26/1968	10. 2,5 11. 2,5		Lamar Jordan	1982-85 2014-17	1991 1992	Marc Wilson Winslow Oliver	73 245	245 1,063	3.4 4.3
218	Fred Henry vs. Utah 11/6/1971	12. 2,3	64	Mike Carter	1978-82	1993	Winslow Oliver	146	648	4.4
9. 217 10. 210	Teriyon Gipson vs. Wyoming 11/26/2016 Rodney Ferguson vs. San Diego St.11/25/2006	13. 2,1 14. 2,0		Lennox Gordon Jarrod Baxter	1995-98 1998-01	1994 1995	Eric Young Winslow Oliver	128 162	732 915	5.7 5.6
11. 208	Fred Henry vs. Utah 9/26/1970	15. 2,0		Rocky Long	1969-71	1996	Lennox Gordon	196	1,008	5.1
12. 206 13. 205	Mike Williams vs. Utah 11/6/1976 Teriyon Gipson vs. Boise State 11/8/2014	16. 2,0		Jimmy Sayers	1977-80	1997	Graham Leigh	135	528	3.9
14. 200	Ahmari Davis vs. Hawai'i 10/26/2019	17. 2,0 18. 1,9		Don Perkins Dave Bookert	1957-59 1967-69	1998 1999	Lennox Gordon Holmon Wiggins	130 138	571 601	4.4
15. 196	Jimmy Sayers vs. Wyoming 10/4/1980	19. 1,9		Bobby Santiago	1960-62	2000	Holmon Wiggins	180	727	4.0
16. 193 17. 192	Bryson Carroll vs. Colorado St. 10/11/2019 Kasey Carrier vs. UNLV 9/28/2013	20. 1,8		Cole Gautsche	2012-14, 16	2001	Jarrod Baxter DonTrell Moore	203 245	907 1,134	4.5 4.6
18. 191	Willie Turral vs. Utah 11/9/1985	21. 1,8 22. 1,8		Rich Diller Holmon Wiggins	1971-73 1998-01	2003	DonTrell Moore	276	1,450	5.3
191	Kasey Carrier vs. Texas State 10/6/2012	23. 1,6		David Osborn	1979-82	2004	DonTrell Moore DonTrell Moore	232 275	1,091 1,298	4.7
20. 188 188	Don Woods vs. New Mexico St. 9/15/1973 DonTrell Moore vs. Air Force 11/15/2003	24. 1,6		Michael Johnson	1980-83	2006	Rodney Ferguson	252	1,234	4.9
CEACOL: 15		25. 1,6	UO	Crusoe Gongbay	2011-14	2007 2008	Rodney Ferguson Rodney Ferguson	292 223	1,177 1,105	4.0 5.0
SEASON ATT	EMPTS Player Year			CHDOWNS	A RESTAURANT	2008	Demond Dennis	78	427	5.5
1. 292	Rodney Ferguson 2007	1. T	<b>Ds</b> 51	Player DonTrell Moore	Years 2002-04	2010	Kasey Carrier	104	373	3.6
2. 276	DonTrell Moore 2003	2.	35	Jhurell Pressley	2012-15	2011 2012	Crusoe Gongbay Kasey Carrier	108 255	500 1,469	4.6 5.8
3. 275 4. 265	DonTrell Moore 2005 Mike Williams 1977	3.	34 32	Rodney Ferguson Teriyon Gipson	2004-08	2013	Kasey Carrier	189	1,122	5.9
5. 258	Mike Williams 1976	5.	31	Richard McQuarley	2013-16 2015-17	2014 2015	Jhurell Pressley Jhurell Pressley	114 147	1,083 907	9.5 6.2
6. 255 7. 252	Kasey Carrier 2012 Rodney Ferguson 2006		31	Stoney Case	1991-94	2016	Teriyon Gipson	145	1,269	8.8
8. 245	Winslow Oliver 1992	7.	29 27	Willie Turral Mike Williams	1982-85 1975-78	2017 2018	Tyrone Owens Tyrone Owens	139 186	770 687	5.5 3.7
245	DonTrell Moore 2002	9.	26	Kasey Carrier	2009-13	2018	Ahmari Davis	186	832	5.9
10. 232	DonTrell Mooore 2004								Total Street	

2020 LUBU FUUI BHLL					IWUNN UUINII UUIL	
		YARDS		7. 134.3	Kole McKamey	2005
Team:		Yds. Player	Year	8. 133.9		1984
The state of the s		TO TO SECURE AND ADDRESS OF WAS A SECURE OF THE PROPERTY OF TH	1/11/1989 1989	9. 133.1		2013 1994
ATTEMPTS		Season 3,573 Jeremy Leach Career 9,460 Stoney Case	1989	10. 132.9	Stoney Case	1994
Att. Game 90 vs. UTEP	<b>Year</b> 11/13/1971			CAREER C	OMPLETIONS	
Season 747 by 1971 team	11/13/19/1	TOUCHDOWNS			Player	Years
		TDs Player Game 6 Stoney Case vs. BYU 9	<b>Year</b> 9/24/1994		Jeremy Leach Stoney Case	1988-91 1991-94
YARDS			0/25/1975	3. 614		2006-09
Yds. Game 585 vs. New Mexico State	Year 10/23/1982	<ul> <li>*** *********************************</li></ul>	0/25/1986		Casey Kelly	2000-03
Season 4,550 by 2016 team	10/23/1982		1/11/1989	5. 367	The same of the sa	1996-98
			9/12/1992 9/25/1993	6. 295 7. 293	Steve Myer Barry Garrison	1974-75 1984-87
AVERAGE			10/9/1993	8. 285		2009-12
Avg. Game 10.3 vs. Boise State	Year 11/8/2014		1/20/1993	9. 279		2003-06
49-505)	11/6/2014	4 Donald Sellers vs. New Mexico State S		10. 278	Donald Sellers	1995-96
<b>Season</b> 6.61 by 2016 team		4 Donald Sellers vs. No. Arizona 4 Graham Leigh vs. Tulsa 11	9/7/1996 1/22/1997	CAREERC	OMPLETION PERCENTAGE (275 (	COMPC )
(688-4,550)			9/12/1998	Pct.		Years
Per Game Avg. Season 384.5 by 1971 team			1/30/2002	1616	Donald Sellers (278-451)	1995-96
364.5 by 1571 (call)			9/1/2018	2580	Donovan Porterie (614-1,058)	2006-09
TOUCHDOWNS			9/29/2018 10/6/2018	3569 4566	B.R. Holbrook (285-501) Barry Garrison (293-518)	2009-12 1987
TDs	Year	Season 24 Graham Leigh	1997	5559		1996-98
Game 8 vs. Mississippi Valley State 8 vs. San Diego State	9/5/2015 10/18/2008	Career 67 Stoney Case	1991-94	6552	Kole McKamey (279-505)	2003-06
	10/18/2008			7547	Stoney Case (677-1,237)	1991-94
	10/21/1972	PASSING EFFICIENCY Eff. Player	Voor	8537 9530	Steve Myer (295-549)	1974-75
8 vs. Utah	11/6/1971	Eff. Player Season 153.6 Graham Leigh	<b>Year</b> 1997	9550	Casey Kelly (434-819)	2000-03
Season 48 by 2016 team		Career 144.0 Donald Sellers	1995-96	CAREER Y	ARDAGE	
FIRST DOWNS					Player	Years
No.	Year	SEASON COMPLETIONS		1. 9,460		1991-94
The state of the s	10/27/2001	Comp. Player 1. 282 Jeremy Leach	<b>Year</b> 1989	<ol> <li>9,382</li> <li>6,756</li> </ol>		1988-91 2006-09
Season 200 by 2016 team		2. 277 Barry Garrison	1987	4. 5,686	Casey Kelly	2000-03
SINGLE GAME		3. 249 Donovan Porterie	2009	5. 4,979	Graham Leigh	1996-98
Yds. Opponent	Year	4. 244 Donovan Porterie	2007	6. 3,890		1983-86
	10/23/1982	5. 233 Stoney Case 6. 198 Graham Leigh	1994 1998	7. 3,741 8. 3,604		1995-96 1974-75
2. 568 Wyoming 3. 549 Northern Arizona	11/26/2016	7. 190 Steve Myer	1975	9. 3,364	Brad Wright	1977-80
4. 543 Utah	9/23/1950 11/6/1971	8. 181 Casey Kelly	2002	10. 3,359	Kole McKamey	2003-06
5. 541 New Mexico State	10/5/2013	9. 180 Jeremy Leach	1990	CAREERT	OLICUPOWN PASSES	
	10/21/1972	10. 177 Stoney Case	1993		OUCHDOWN PASSES Player	Years
7. 518 Utah 518 UTEP	9/26/1970	SEASON COMPLETION PERCENTAGE (125 COM	1PS.)		Stoney Case	1991-94
518 UTEP 9. 505 Boise State	11/13/1971 11/8/2014	Pct. Player	Year	2. 49	Jeremy Leach	1988-91
10. 497 UNLV	9/28/2013	1623 Kole McKamey (144-231)	2005	3. 42		1996-98
		2621 Donald Sellers (121-195) 3613 Donald Sellers (157-256)	1995 1996	4. 36 5. 33	Casey Kelly Donovan Porterie	2000-03 2006-09
BEST RUSHING TEAMS Year Games Yards	Vda /Cama	4601 Graham Leigh (166-276)	1997	6. 28		1974-75
Year Games Yards 1. 1971 11 4,229	Yds./Game 384.5	5597 B.R. Holbrook (141-236)	2011	7. 24		1979-82
2. 1970 10 3,501	350.1	6584 Donovan Porterie (244-418)	2007	8. 22	Noel Mazzone	1975-78
3. 2016 13 4,550	350.0	7582 Stoney Case (177-304) 8581 Ned James (125-215)	1993 1986	9. 21 21	Donald Sellers Kole McKamey	1995-96 2003-06
4. 2014 12 3,725 5 2013 13 3,706	310.4	9576 Casey Kelly (181-314)	2002		noic menancy	2000 00
5. 2013 12 3,706 6. 2012 13 3,917	308.8 301.3	10576 Donovan Porterie (249-432)	2009	CAREER PA	ASS EFFICIENCY (200 attempts)	
	301.3	SEASON WARDAGE			Player	Years
<b>Individual Passing:</b>		SEASON YARDAGE Yds. Player	Year		Donald Sellers Graham Leigh	1995-96 1996-98
THE PROPERTY OF THE PROPERTY O		1. 3,573 Jeremy Leach	1989		Stoney Case	1991-94
ATTEMPTS		2. 3,163 Barry Garrison	1987	4. 127.5	Ned James	1985-86
Att. Player	Year	3. 3,117 Stoney Case	1994	5. 124.9		2014-17
Game 68 Jeremy Leach vs. Utah Season 511 Jeremy Leach	11/11/1989 1989	4. 3,006 Donovan Porterie 5. 2,608 Graham Leigh	2007 1998	6. 124.2 7. 119.9		1983-86 1982-84
Career 1,432 Jeremy Leach	1988-91	6. 2,501 Steve Myer	1975		Tevaka Tuioti	2017-present
		7. 2,490 Stoney Case	1993	9. 118.7		2000-03
COMPLETIONS	Voor	8. 2,475 Billy Rucker	1985 1990	10. 117.6	Steve Myer	1974-75
Game 41 Jeremy Leach vs. Utah	Year 11/111989	9. 2,428 Jeremy Leach 10. 2,411 Donovan Porterie	2009	SINGLE GA	ME YARDAGE	
Season 282 Jeremy Leach	1989	201 2,122 Bollovan Fortene	2003	Yds.	Player	Year
Career 735 Jeremy Leach	1988-91	SEASON TOUCHDOWN PASSES	Charles and the second	1. 622	Jeremy Leach vs. Utah	11/11/1989
INTERCEPTIONS		TDs Player	Year	2. 490	Billy Rucker vs. San Diego State	9/27/1986
INTERCEPTIONS No. Player	Year	1. 24 Graham Leigh 2. 22 Jeremy Leach	1997 1989	3. 458 4. 452	Billy Rucker vs. Wyoming Brad Wright vs. Texas Tech	11/16/1985 10/14/1978
Game 5 Barry Garrison vs. New Mexico State	9/12/1987	22 Stoney Case	1994	5. 427	Jeremy Leach vs. Hawai`i	9/14/1991
5 Barry Garrison vs. San Diego State	11/21/1987	4. 21 Steve Myer	1975	6. 408	Barry Garrison vs. Hawai`i	10/10/1987
Control of the Contro	10/27/2001 1987	5. 18 Stoney Case 18 Graham Leigh	1992 1998	408 8. 406	Casey Kelly vs. UNLV Ned James vs. Wyoming	11/1/2003 11/1/1986
Season 26 Barry Garrison Career 62 Jeremy Leach	1987	7. 17 Barry Garrison	1998	9. 403	Stoney Case vs. TCU	9/10/1994
	HE PERSON	17 Stoney Case	1993	10. 393	Stoney Case vs. Air Force	11/2/1991
COMPLETION PERCENTAGE		9. 15 David Osborn	1982	11. 390	Jeremy Leach vs. New Mexico St	
Pct. Player  Game .800 Stan Quintana (8-10) vs. Hawai`i :	<b>Year</b> 11/20/1964	15 Donovan Porterie	2007	12. 385 13. 376	Jeremy Leach vs. Akron Jeremy Leach vs. San Diego Sate	9/24/1988 11/4/1989
	11/20/1904	SEASON PASS EFFICIENCY (100 attempts)	The second	376	Terry Stone vs. BYU	9/23/1967
.800 Rudy Caamano (8-10) vs. No. Ariz.	9/23/2000	Eff. Player	Year	15. 375	Stoney Case vs. BYU	9/24/1994
Season .623 Kole McKamey (144-231)	2005	1. 153.6 Graham Leigh	1997	375	Barry Garrison vs. Utah	9/5/1987
Career .616 Donald Sellers (278-451)	1995-96	2. 150.5 Donald Sellers 3. 141.6 Ned James	1995 1986	17. 370 18. 368	Jeremy Leach vs. Tulsa Barry Garrison vs. BYU	9/23/1989 9/26/1987
		4. 140.2 Stoney Case	1993	19. 365	Jeremy Leach vs. Texas Tech	9/16/1989
	E STILL THE SECOND	5. 139.1 Donald Sellers	1996	20. 363	Stoney Case vs. Colorado State	10/1/1994

							State of the last
21. 3!	59 Graham Leigh	vs. San Die	ego State	10/17/	1998	2006 Chris Nelson 112 216 1,435 12   Yds. Player	Year
	58 Billy Rucker vs					2007 Donovan Porterie 244 418 3,006 15 Game 594 Jeremy Leach vs. Utah	11/11/1989
	55 Tevaka Tuioti					2008 Brad Gruner 99 184 1,037 3 (-28 rush, 622 pass)	1004
24. 3!				12/22/		2009 Donovan Porterie 249 432 2,411 12 <b>Season</b> 3,649 Stoney Case,	1994
25. 3!	51 Donald Sellers 51 Stoney Case v		ego Stati	10/26/		2010 B.R. Holbrook 63 119 619 2 (532 rush, 3,117 pass)   2011 B.R. Holbrook 141 236 1,490 4   Career 10,651 Stoney Case	1991-94
	51 Steve Myer vs			10/25/		2012 B.R. Holbrook 62 112 647 2 (1,191 rush, 9,640 pass)	1331-34
	or steve wiver vs	. 711120110		10/23/	1373	2013 Clayton Mitchem 48 81 661 1	Constant Constant
LONGE	ST PASS PLAYS					2014 Lamar Jordan 59 112 895 6 AVERAGE	
No. Pla	iyer				Year	2015 Lamar Jordan 61 118 1,045 5 Avg. Player	Year
	Owens from Barry (				/1987	2016 Lamar Jordan 49 75 681 6 Game 13.56 Lamar Jordan vs. Wyoming	11/29/2014
	ane Hart-Johnson from I			THE RESERVE	/2015	2017 Tevaka Tuioti 57 118 705 4 (16 plays for 217 yards)	
	nilio Vallez from Rick			The second second	3/1966	2018 Sheriron Jones 102 187 1,417 13 Season 7.3 Stan Quintana	1964
	m Scarber from Teri rtinez Williams from Grah				1/1968	2019   Tevaka Tuioti   102   195   1,460   7   (169 plays for 1,249 yards)   Career   6.6 Donald Sellers	1995-96
	ane Hart-Johnson from L					Team Passing: (754 plays for 4,992 yards)	1995-90
	right Counter from				7/2013	Team Passing: (754 plays for 4,992 yards)	
	rb Bradford from Jii				/1961	SINGLE GAME	
84 Toi	ri Brown from Billy I	Rucker vs.	NMSU	9/14	/1985	YARDS Yds. Year Year	Year
84 Tui	rhon O'Bannon fron	m Stoney C	ase vs. T	CU 9/13	1/1993	637 vs. Utah 11/11/1989 1. 594 Jeremy Leach vs. Utah	11/11/1989
	c Morgan from Jerer					Season 2 722 by 1989 team 2. 514 Ned James vs. Wyoming	11/1/1986
	ane Hart-Johnson from A					3. Soil billy Rucker vs. Sail Diego Sta	
	ris Hernandez from				0/2008	COMPLETIONS  4. 487 Billy Rucker vs. Wyoming 5. 464 Stoney Case vs. TCU	11/16/1985
	B. Calland from Cecil S ky Martin from Brad					No.  Year  5. 464 Stoney Case vs. TCU 6. 440 Brad Wright vs. Texas Tech	9/10/1994 10/14/1978
	ith Magee from Bra				7/1980	Game 41 vs. Utah 11/11/1989 7 414 Tevaka Tujoti vs. New Mexico	
	ight Counter from				5/2002	Season 290 by 1989 team 8. 413 Stoney Case vs. Colorado Sta	
80 De	on Long from B.R. H	Holbrook v	s. UNLV		2/2011	9. 410 Casey Kelly vs. UNLV	11/1/2003
						No. Year 10. 404 Jeremy Leach vs. Hawai'i	9/14/1991
	Y-YEAR LEADERS					Game 68 vs IItah 11/11/1989	
Year	Player	Comp.	Att.	Yds.	TDs	Season 522 by 1989 team SEASON IOIAL OFFENSE	
1946	Bryan Brock	11	27	326	3	fds. Player	Year
1947 1948	Bryan Brock	26 20	86 51	488 342	4	TOUCHDOWN PASSES  1. 3,649 Stoney Case 2. 3,363 Jeremy Leach	1994 1989
1949	Jerry McKown Herbie Hughes	14	33	176	3	No. Year 3,305 Barry Garrison	1987
1950	Milton Price	49	114	520	4	Game 6 vs. BYU 9/24/1994 4 2 972 Donovan Porterie	2007
1951	Chuck Hill	31	60	359	2	<b>Season</b> 24 by 1997 team 5. 2,904 Graham Leigh	1998
1952	Bobby Arnett	13	37	195	1	6 2.857 Billy Rucker	1985
1953	Bob Burns	10	24	127	1	INTERCEPTIONS BY UNM No. Year 7. 2,846 Graham Leigh	1997
1954	Jerry Lott	19	45	271	0	Game 7 vs. LITED 10/21/1950 8. 2,819 Stoney Case	1993
1955	Jerry Lott	34	74	422	2	7 vs West Texas State 10/14/1950 9. 2,805 Donaid Sellers	1996
1956 1957	Jerry Lott	19 22	41 47	281 305	1 3	7 vs. Arizona 10/10/1953 10. 2,559 Stoney Case	1992
1957	Chuck Roberts Chuck Roberts	19	53	337	6	Season 32 by 1946 team CAREER TOTAL OFFENSE	
1959	George Friberg	26	68	361	3	Yds Player	Years
1960	Jim Cromartie	30	57	343	4	COMPLETION PERCENTAGE (15 ATTEMPTS) 1 10.651 Stoney Case	1991-94
1961	Jim Cromartie	28	60	533	4	Pct. Year 2 8 623 Jeremy Jeach	1988-91
1962	Jim Cromartie	12	33	245	1	Game .800 vs. Northern Arizona (12-15) 9/23/2000 3. 6,715 Donovan Porterie	2006-09
1963	Stan Quintana	15	32	221	1	Season .606 by 1996 team (160-264) 4. 6,285 Casey Kelly	2000-03
1964	Stan Quintana	45	86	794	3	AVERAGE YARDS/GAME  5. 5,847 Graham Leigh	1996-98
1965	Stan Quintana	29	96	444	0	Season 311.0 by 1989 team 6. 4,992 Donald Sellers	1995-96
1966	Rick Beitler	67 160	162	763	4 9	7. 4,489 Billy Rucker	1983-86
1967 1968	Terry Stone Terry Stone	58	336 147	1,946 769	4	FIRST DOWNS  8. 4,461 Rocky Long 9. 4,404 David Osborn	1969-71 1979-82
1969	Rocky Long	61	125	865	4	No. Year 10 4 199 Kole McKamey	2003-05
1970	Rocky Long	48	115	649	2	Game 25 vs. Utah 11/11/1989	
1971	Rocky Long	54	105	876	4	Season 162 by 1989 team MOST WINS - STARTING QUARTERBACK - CAREE	R
1972	Bruce Boone	35	103	540	2	SINGLE GAME QB Wins	Years
1973	Don Woods	52	124	869	5	Vds Onnonent Voar 1. Casey Kelly 19	2000-03
1974	Steve Myer	105	196	1103	7	1 622 Utah 11/11/1989 Z. Jim Cromartie 18	1960-62
1975 1976	Steve Myer Noel Mazzone	190 89	353 188	2,501 1,427	21 8	2. 490 San Diego State 9/27/1986 Rocky Long 16	2014-17 1969-71
1976	Noel Mazzone	77	159	1,427	12	3. 458 Wyoming 11/16/1985 Stan Quintana 16	1963-65
1978	Brad Wright	126	251	1,925	9	4. 452 lexas lech 10/14/19/8 6 Stoney Case 15	1991-94
1979	Casey Miller	42	82	555	1	5. 429 UNLV 11/1/2003 7. David Osborn 14	1979-82
1980	Robin Gabriel	75	170	1,083	6	6. 427 Hawai'i 9/14/1991 Donovan Porterie 14 7. 408 Hawai'i 10/10/1987 O Kala Makamaya 12	2006-09
1981	Robin Gabriel	123	277	1,783	8	8 406 Wyoming 11/1/1986 9. Kole McKamey 13	2003-06
1982	David Osborn	105	216	1,609	15	9. 403 TCU 9/10/1994 10. Graham Leigh 12	1996-98
1983 1984	Buddy Funck Buddy Funck	110 52	204 106	1,521 922	5 8	10. 401 UTEP 10/27/1967 TOUCHDOWNS RESPONSIBLE - SEASON	
1984	Billy Rucker	134	268	2,475	10	Player Pass Rush Tota	I Year
1986	Ned James	125	215	1,777	14	BEST PASSING TEAMS 1 Stoney Case 22 11 33	1994
1987	Barry Garrison	277	489	3,163	17	Year Games Yards Yds/Game 2 Graham Leigh 24 8 32	1997
1988	Jeremy Leach	165	323	1,986	10	1. 1989 12 3,732 311.0 2 1991 12 3,584 298.7 3. Stoney Case 17 14 31	1993
1989	Jeremy Leach	282	511	3,573	22	2 1085 11 2 245 205 0 4. Jeremy Leach 22 2 24	1989
1990	Jeremy Leach	180	380	2,428	12	4. 1987 11 3,230 293.6 5. Steve Meyer 21 2 23	1975
1991	Stoney Case	103	216	1,564	10	F 1000 13 3.221 269.4	
1992 1993	Stoney Case Stoney Case	164 177	308 304	2,289 2,490	18 17	TOUCHDOWNS RESPONSIBLE - CAREER	l Years
1993	Stoney Case Stoney Case	233	409	3,117	22	Individual Total Offense: 1. Stoney Case 67 31 98	1991-94
1995	Donald Sellers	121	195	1,693	11	2. Jeremy Leach 49 4 53	1988-91
1996	Donald Sellers	157	256	2,048	10	PLAYS Graham Leigh 42 11 53	1996-98
1997	Graham Leigh	166	276	2,318	24	Tot. Player Year 4. DonTrell Moore 0 51 51	2002-05
1998	Graham Leigh	198	276	2,608	18	Game 77 Stoney Case vs. TCU 9/10/1994 5. Casey Kelly 36 9 45	2000-03
1999	Sean Stein	141	272	1,584	11	(15 rush, 62 pass) 6. Donald Sellers 21 18 39	1995-96
2000	Rudy Caamano	107	192	1,270	11	Season         590 Jeremy Leach         1989         7. Lamar Jordan         20         17         37           Posid Others         24         23         2	2014-17
2001	Casey Kelly	107	228	1,559	8	(79 rush, 511 pass) David Osborn 24 13 37	1979-82
2002 2003	Casey Kelly Casey Kelly	181 146	314 274	1,904 2,223	14 14	Career 1,695 Jeremy Leach, 1988-91 (263 rush, 1,432 pass)	THE RESERVE OF THE PERSON OF T
2003	Kole McKamey	103	210	1,272	6	(203 rusii, 1,432 pass)	
2005	Kole McKamey	144	231	1,682	13	YARDS	

10 TH	VEAD I	BY-YEAR LEADERS				
器	Year-	Player	Plays	Rush	Pass	Total
e	1946	Bryan Brock	61	-3	326	323
	1947	Bryan Brock	133	238	488	726
	1948	Rudy Krall	165	756	0	756
Ę	1949	Jerry McKown	90 165	184	164 520	348 606
	1950 1951	Milton Price Chuck Hill	165	86 394	359	753
	1952	Bobby Arnett	146	360	195	555
	1953	Bobby Lee	147	624	124	748
	1954	Jerry Lott	81	101	271	372
	1955	Jerry Lott	167	77	422	499
	1956 1957	Phil Spear Don Perkins	123 117	625 744	0 23	625 767
	1958	Don Perkins	121	621	161	782
	1959	Billy Brown	95	740	0	740
	1960	Jim Cromartie	116	299	343	642
	1961	Jim Cromartie	146	168	533	701
뵱	1962 1963	Bobby Santiago Bucky Stallings	159 127	806 553	93	899 553
	1964	Stan Quintana	169	455	794	1,249
	1965	Stan Quintana	197	496	444	940
	1966	Rick Beitler	253	-21	763	742
	1967	Terry Stone	406	-415	1,946	1,531
	1968 1969	David Bookert Rocky Long	211 276	872 450	0 865	872 1,315
1	1970	Rocky Long	273	674	649	1,323
J	1971	Rocky Long	265	947	876	1,823
	1972	Fred Henry	166	977	9	986
	1973	Don Woods	344	971	869	1,840
4	1974 1975	Steve Myer	240	13 -132	1,103	1,116
ł	1975	Steve Myer Noel Mazzone	400 376	617	2,501 1,427	2,369 2,044
Į	1977	Noel Mazzone	326	537	185	1622
	1978	Brad Wright	423	478	1,925	2,403
	1979	Jimmy Sayers	145	696	0	696
	1980 1981	Brad Wright Robin Gabriel	231	120	1,068	1,188
	1981	David Osborn	368 357	-84 539	1,783 1,609	1,699 2,148
	1983	Buddy Funck	398	633	1,521	2,154
	1984	Buddy Funck	247	526	922	1,448
	1985	Billy Rucker	432	382	2,475	2,857
1	1986	Ned James	365	527	1,777	2,304
	1987 1988	Barry Garrison Jeremy Leach	549 411	-98 -220	3,163 1,986	3,065 1,766
4	1989	Jeremy Leach	590	-210	3,573	3,363
	1990	Jeremy Leach	436	-204	2,428	2,224
	1991	Stoney Case	272	60	1,564	1,624
-	1992 1993	Stoney Case	422 430	270 329	2,289 2,490	2,559
I	1993	Stoney Case Stoney Case	549	532	3,117	2,819 3,649
	1995	Donald Sellers	329	494	1,693	2,187
1	1996	Donald Sellers	425	757	2,048	2,805
ì	1997	Graham Leigh	411	528	2,318	2,846
	1998 1999	Graham Leigh Sean Stein	487 340	296 0	2,608 1,584	2,904
	2000	Rudy Caamano	301	86	1,270	1,584 1,356
	2001	Casey Kelly	298	143	1,559	1,702
	2002	Casey Kelly	430	225	1,904	2,129
3	2003	Casey Kelly	384	231	2,223	2,454
	2004	Kole McKamey Kole McKamey	338	416 429	1,272	1,688
	2005	Chris Nelson	350 256	-62	1,682 1,435	2,111 1,373
	2007	Donovan Porterie	476	-34	3,006	2,972
1	2008	Brad Gruner	260	331	1,037	1,368
	2009	Donovan Porterie	518	-33	2,411	2,378
	2010	Stump Godfrey	204	287	553	1 502
	2011 2012	B.R. Holbrook Kasey Carrier	296 255	93 1,469	1,490	1,583 1,469
	2012	Cole Gautsche	196	777	639	1,416
	2014	Lamar Jordan	232	612	895	1,507
	2015	Lamar Jordan	265	807	1,045	1,852
	2016	Lamar Jordan	189	739	681	1,420
	2017 2018	Lamar Jordan Sheriron Jones	171 266	345 286	604 1,417	949
	2018	Tevaka Tuioti	247	262	1,417	1,703 1,722
	The second	Commence of the last		Shirts!		

100 YARDS RUSH				
IN A GAME (13 p	Rush	AND DESCRIPTION OF THE PERSON NAMED IN COLUMN TWO IS NOT THE PERSON NAMED IN COLUMN TWO IS NAMED IN COLUM	Marie Committee	Year
Player			Opponent	Annual Control of the
Rocky Long	159	131	Arizona	10/25/1969
Rocky Long	110	115	BYU	10/1/1971
Don Woods	100	134	Utah	11/10/1973
Don Woods	148	128	Colorado State	11/24/1973
Noel Mazzone	110	124	UTEP	9/18/1976
Noel Mazzone	123	139	Arizona	11/12/1977
David Osborn	112	143	Air Force	10/2/1982
David Osborn	125	128	North Texas	10/30/1982
Buddy Funck	130	112	New Mexico State	9/8/1984
Buddy Funck	116	148	Texas Tech	9/22/1984

113 277 UTEP

11/2/1985

Billy Rucker	106	307	San Diego State	11/23/1985
Ned James	118	406	Wyoming	11/1/1986
Stoney Case	112	121	Idaho State	11/6/1993
Stoney Case	114	199	Fresno State	10/29/1994
Donald Sellers	102	232	Central Florida	9/14/1996
Donald Sellers	126	144	Rice	10/5/1996
Graham Leigh	102	171	BYU	11/15/1997
Kole McKamey	138	207	Navy	12/30/2004
Kole McKamey	152	172	New Mexico State	9/17/2005
Kole McKamey	103	218	BYU	10/8/2005
Cole Gautsche	149	155	Wyoming	11/10/2012
Cole Gautsche	113	156	at Wyoming	10/12/2013
Lamar Jordan	107	147	at Wyoming	9/26/2015
Lamar Jordan	135	110	Arizona	12/19/2015
Lamar Jordan	176	122	Wyoming	11/26/2016
Coltin Gerhart	156	108	at Tulsa	9/23/2017
Sheriron Jones	104	127	at San Jose State	10/4/2019

# **Team Total Offense:**

PLAYS			
	Tot.		Year
Game	106	vs. Utah	11/11/1989
Season	977	by 1980 team	
YARDS			
	Tot.		Year
Game	691	vs. Utah	11/11/1989
Season	5,939	by 2016 team	
AVERAG	E		
	Avg.		Year
Game	13.53	vs. Wyoming	11/26/2016
		(51 plays, 690 yards)	
Season	6.85	by 2016 team	
		(867 plays, 5,939 yards)	
Per Gam	e, Seaso	on	
	472.0	by 1994 team	
FIRST D	owns		
	FDs		Year
	27	C Di C+-+-	0/27/1000

3/	vs. San Diego State	9/2//1986											
300	by 1994 team												
SINGLE GAME													
Yds	Opponent	Year											
691	Utah	11/11/1989											
690	Wyoming	11/26/2016											
690	San Diego State	9/27/1986											
680	Incarnate Word	9/1/2018											
663	New Mexico State	9/8/1984											
658	Northern Arizona	9/23/1950											
654	New Mexico State	10/23/1982											
648	Utah	9/26/1970											
645	UTEP	10/31/1971											
633	Utah	10/25/2003											
630	Utah	11/9/1985											
628	New Mexico Highlands	9/29/1934											
622	ULM	10/22/2016											
622	Utah	11/6/1971											
620	Air Force	10/27/2001											
616	Wyoming	11/1/1986											
616	Northern Arizona	9/18/1999											
615	South Dakota	9/1/2016											
608	New Mexico State	10/5/2013											
	300  SAME Yds 691 690 690 680 663 658 654 648 645 633 630 622 622 620 616 616 615	Yds Opponent 691 Utah 690 Wyoming 690 San Diego State 680 Incarnate Word 663 New Mexico State 658 Northern Arizona 654 New Mexico State 648 Utah 645 UTEP 633 Utah 630 Utah 628 New Mexico Highlands 622 ULM 622 Utah 620 Air Force 616 Wyoming 616 Northern Arizona 615 South Dakota											

BEST 1	OTAL OFFEN	SE TEAMS (bas	sed on yards)	
	Year	Games	Yards	Avg
1.	2016	13	5,939	456.8
2.	1994	12	5,664	472.0
3.	1986	12	5,269	439.1
4.	2003	13	5,207	400.5
5.	1985	11	5,165	469.5
6.	1971	11	5,148	468.0
7.	2013	12	5,062	421.8
8.	2015	13	5,046	388.1

# **Individual Receiving:**

RECEPTI	ONS		
1	Rec.	Player	Year
Game	17	Emilio Vallez vs. UTEP	10/27/1967
Season	91	Marcus Smith	2007
Career	263	Terance Mathis	1985-87, '89
YARDS			
	Yds.	Player	Year
Game	257	Emilio Vallez vs. UTEP	10/27/1967
Season	1,315	Terance Mathis	1989
Career	4,254	Terance Mathis	1985-87, '89

тоисно	owns		Section 2
	TDs	Player	Year
Game	3	Ricky Martin vs. Utah	11/8/1980
A CONTRACTOR	3	Terance Mathis vs. Colorado	St. 11/15/1986
STATE OF THE PARTY			the state of the s

/1986 10/29/1990 Zack Wesley vs. BYU 9/24/1994 Pascal Volz vs. Rice 10/18/1997 Pascal Volz vs. TCU 11/1/1997 Hank Baskett vs. Missouri 9/10/2005 Marcus Smith vs. New Mexico St. 9/9/2006 3 Deon Long vs. Sam Houston St. 9/24/2011 Season 13 Terance Mathis 1989 13 Pascal Volz 1997 1985-87, '89 Career 36 Terance Mathis

#### **CONSECUTIVE GAMES CATCHING A PASS**

46, Carl Winston, 1990-93 (NCAA record at the time)

#### **CONSECUTIVE 100-YARD GAMES**

5, Terance Mathis, 1987 4, Pascal Volz, 1997

## **CONSECUTIVE GAMES, TD RECEPTION**

7, Carl Winston, 1991

SINGLE GAME RECEPTIONS												
	Rec.	Player	Year									
1.	17	Emilio Vallez vs. UTEP	10/27/1967									
2.	16	Terance Mathis vs. Utah	11/11/1989									
3.	14	Terance Mathis vs. Arkansas	11/28/1987									
	14	Shane Hall vs. Wyoming	11/7/1987									
	14	Ace Hendricks vs. Utah	10/7/1967									
6.	13	Ty Kirk vs. New Mexico State	10/1/2011									
7.	12	Eric Morgan vs. New Mexico State	9/1/1990									
	12	Kano Brown vs. San Diego State	11/4/1989									
	12	Terance Mathis vs. San Diego St.	9/27/1986									

10. 11 11 different times

SINGLE GAME YARDAGE												
	Yds.	Player	Year									
1.	257	Emilio Vallez vs. UTEP	10/27/1967									
2.	252	Terance Mathis vs. Utah	11/11/1989									
3.	238	Terance Mathis vs. Wyoming	11/1/1986									
4.	214	Terance Mathis vs. Arkansas	11/28/1987									
5.	209	Hank Baskett vs. Missouri	9/10/2005									
	209	Deon Long vs. Sam Houston Stat	e 9/24/2011									
7.	195	Ace Hendricks vs. BYU	9/23/1967									
8.	191	Terance Mathis vs. Utah	9/5/1987									
9.	188	Terance Mathis vs. San Diego St.	9/27/1986									
10.	187	Terance Mathis vs. Texas Tech	9/16/1989									

SEAS	ON RECI	EPTIONS	
	Rec.	Player	Year
1.	91	Marcus Smith	2007
2.	88	Terance Mathis	1989
3.	80	Eric Morgan	1990
4.	76	Carl Winston	1991
	76	Travis Brown	2007
6.	73	Terance Mathis	1987
7.	69	Pascal Volz	1997
8.	67	Ace Hendricks	1967
	67	Hank Baskett	2005
10	66	Shano Hall	1097

SEASON RECEPTION YARDAGE												
	Yds.	Player	Year									
1.	1,315	Terance Mathis	1989									
2.	1,229	Pascal Volz	1997									
3.	1,177	Carl Winston	1991									
4.	1,132	Terance Mathis	1987									
5.	1,125	Marcus Smith	2007									
6.	1,094	Ace Hendricks	1967									
7.	1,071	Hank Baskett	2005									
8.	1,043	Eric Morgan	1990									
9.	1,031	Travis Brown	2007									

٠.	-,00-	maris Brown	_00,
10.	962	Preston Dennard	1975
SEAS	ON TOUC	CHDOWNS	
	TDs	Player	Year
1.	13	Pascal Volz	1997
	13	Terance Mathis	1989
3.	10	Terance Mathis	1986
4.	9	Don Black	1958
	9	Mike Henderson	1990
	9	Hank Baskett	2005
	9	Marcus Smith	2006
8.	8	Terance Mathis	1987
	8	Ricky Martin	1980
10.	7	Carl Winston	1991
	7	Martinez Williams	1998

201   Territorium   1990-201   201   Carl Western   201   201	CARE	R RECEPTIONS				1989		ce Mathis	88	1,315	13	1.	29	John Sullivan	2004-07
2 22 Carl Winstern	1	Rec. Player		1985_	Years	1990			80 76	1,043	6	8.	27 25	Vladimir Borombozin Jason Sanders	2000-01 2014-17
1. 123   Morroux Simonh   2004 of 1914   Same Agendance   22   Soil   2   College   14   College   12   Colle			- 12 1342 24 12 man									1			
1.   1.5   Petter Demand   1974-77   1955   Sever Papipole   31   1922   2   Ref.	3.					The state of the s	Carl W	/inston				CADE	ED FIELD	COAL ACCURACY	
2												CARE			Year
1.   1.   1.   1.   1.   1.   1.   1.												1.			MET THE REPORT OF THE PARTY OF
20   12   12   12   12   12   12   12										1,229					The second secon
2.   2.   2.   2.   2.   3.   3.   3.															THE RESERVE OF THE PARTY OF THE
200.   200.						The Part of the Pa									
Marcia   M	10.	122 Dwight Counter	14 (14 (14 (14 (14 (14 (14 (14 (14 (14 (	2	.000-03							6.	73.2	Bob Berg (41-56)	1973-75
2. 2.9372 CM (Wintons ) 1990-97 (1990-97) 3. 2.238 Hank Baskett   4 1008 3   3   1990-97 (1990-97) 3. 2.238 Hank Baskett   2000-05   2006   7008-06   1990-97 (1990-97) 4. 2.039 Hank Baskett   57 1,271   19   19   19   19   19   19   19	CARE					the state of the s				No. 10 To receive the control of the					
2. 2.280   Mark Baselet   290.05-2   200.05-1   200.05-	1			1005		The benefit of the						Children of the Control of the Contr			
2. 238												The state of the s			
2. 2.120   Tracks Borows   2004 07   2008   Sympto Williams   56   272   1   56   Reit Water Smith   17/19/1981   17/19/19											4				
2															11/19/1988
7. 2.073 Marius Smith												The state of the s			
1												The state of the s			
10   1.968   Rich Maries   1998   1		The state of the s				2011									
12   1.909   Selth MaSce						2012									
12   1.560   Derwin Williams   1990-93   13   1.480   Type Water   1990-94   12   1.41   1.47   Mortley Water   1990-94   120   12															
1.   1.42	12.	1,508 Derwin Williams		1	980-83		Marqu	uis Bundy	19	261	2				
20.00															
2018															
103   Player   Vast   1985-87, 89   2019   Jordan Kress   28   530   6   5   5   Mex Junker SutTP   9/1/2001   10/24/2008   10/24/200	13.	1,402 Wartings Williams			330 33										
1. 36   Tranne Malhies   1958-87, 99   1977-80   16   Ricky Martin   1977-80   16   Ricky Martin   1977-80   16   Ricky Martin   1977-80   1778-90   1778-	CAREE														
17	1			1005		2019	Jordan	n Kress	28	530	6				Marie Commission of the Commis
15						Indi	vid	ual Sco	ring						
14   Carl Winston   1990.93   Toluchowns   1990.93   Toluchowns   1990.93   Toluchowns   14   Complet Counter   2000.93   Toluchowns   1990.93   Toluchowns   1990.93   Toluchowns   1990.97   Toluchowns   1990.93   Toluchowns						IIIu	VIU	uai Sco	<u>n iiig</u>	•					
3						тоисн	OWN	s							
13	5.								Iorthern Ar	izona 9/23,	/1950				
13 Marcus Smith   1904-07   1987-90   12 Ent Morgan   1989-90   12 E	7.	0										50			
12   Nike Heiderborn   1387-90   2004-07   2															
Career   59   Dentriel Moore   2002-05	9.					Season				101ce 3/30/					
Page						Career	59	DonTrell Moore	e	20	02-05				11/24/1504
Year   Payer   No.   Vis.   To   Year   Payer   Vear   Payer   Vear   Payer   Vear   Payer   Vear   Payer   Vear   Payer   Vear   Vea		12 Havis Brown			00+07	DOINTE						-		record to the first the first the first term of	count the 10 yards
Player   No.   Vds.							32	Reginal Johnson	n vs. Tulsa	11/2	/1996		•		
1947   Rudy Camunex   9   162   2   Career   356   Don Pirell Moore   2002-05   BII Speer   10   134   0   BII Speer   10   82   2   5   5   5   5   5   5   5   5										11/2/					
Bill Speer   10   134   00   13						Career	356	DonTrell Moore	e	20	02-05	SEAS			
Season   10						EVTDA	OINT	MADE				1			
Chuck Hill   19   321   25   25   25   25   25   25   25									. U. of Mex	cico 9/17	/1960				
1952   Dick Brett   15   205   2   Career   111   Jason Sanders   2014-17   Consecutive   82   Jason Sanders   2014-17   Consecutive   82   Jason Sanders   2015-16   6.   42   Wes Zunker   2003   2015-16   6.   42   Wes Zunker   2016-17   7.   40   5015-18   2015-						the state of the s				,,				Pete Parks	
1954   Ray Guerette												4.			
1955   Dick Drake   14   174   0   1970-71						Consecuti						6			
1956   John Barefoot   6   156   3   3   5   5   5   5   5   5   5   5									9						
1958   Don Perkins   10   162   0   1638   Don Black   14   303   9   1959   Don Perkins   8   226   3   1959   Don Perkins   1959															
1959									NI - ath - a-	A = i = = = = 0 /22	/1050				
Season   62   Jason Sanders   2016   Career   112   Jason Sanders   2014-17   PATS   Player   Vears   1961   Larry Jasper   5   161   2   Career   112   Jason Sanders   2014-17   PATS   Player   Vears   1962   George Heard   6   255   Tasped   1963   Claude Ward   7   181   2   Tasped   1964   Career   112   Jason Sanders   2014-17   Tasped   2014-17   2014-17   Tasped   2014-17   2014-17   Tasped   2014-17						Game						10.	37	Joe Hai tshorne	1970
1961   Larry Jasper						Season			. O. OI WIC	(100 3/17)		CARE	ER PAT		
1963   Claude Ward   7   181   2   2   1963   Claude Ward   7   181   2   2   1964   Gary Plumlee   19   316   1   198   0   1955   Woody Dame   11   198   0   1966   Sherman Seiders   27   351   2   2   1967   Ace Hendricks   67   1,094   6   6   1988   80 b Fowler   26   2655   0   1995   1969   John Stewart   19   391   2   2   2   2   2   2   2   2   2		Company of the Compan				Career	112	Jason Sanders		20	14-17				
1964   Gary Plumlee   19   316   1984   63 or Plumlee   19   316   1985   7   181   1984   63 or Plumlee   19   316   1985   7   1						EIELDG	OALER	AADE				The second second			
1965   Woody Dame						A CONTRACTOR OF THE PARTY OF TH			resno State	9/13	/1975	The second second			
1966   Sherman Seiders   27   351   2   2   2   2   2   2   2   2   2							5	Rick Walsh vs. N	New Mexic	o State 9/10,	/1988	4.	91	Kenny Byrd	2002-06
1968   Bob Fowler   26   265   0   Career   53   David Margolis   1989-92   7.   84   Joe Bibbo   1983-86     1969   John Stewart   19   391   2   2     1970   Fred Henry   10   73   0     1971   Ken Smith   17   281   1     1972   Ken Smith   24   382   2     1973   Paul Labarrere   16   374   3     1974   Pete Robison   20   236   2   2   21   Colby Cason   1997     1975   Preston Dennard   59   962   6   4   18   Bob Berg   1974   2   18   Richard McQuarley   2016     1976   Preston Dennard   42   783   5   18   Bob Berg   1975   3   17   DonTrell Moore   2005     1978   Ricky Martin   21   594   5   18   Bob Berg   1975   3   17   DonTrell Moore   2005     1980   Ricky Martin   43   850   8     1981   Keith Magee   39   641   5     1983   Derwin Williams   37   677   5     1984   Kenneth Whitehead   34   713   4   18   Sob Berg   1989-92     1985   Terance Mathis   53   955   10     1986   Terance Mathis   53   955   10     1988   Al Owens   49   774   5   5   5   33   Kenny Byrd   2001-04     1983   Derwin Williams   73   1,132   8     1986   Terance Mathis   73   1,132   8     1986   Terance Mathis   73   1,132   8     1988   Al Owens   49   774   5   5   5   33   Kenny Byrd   2002-06     1988   Al Owens   49   774   5   5   5   38   Kenny Byrd   2001-04     1983   Derwin Williams   73   1,132   8     1986   Terance Mathis   73   1,132   8     1986   Terance Mathis   73   1,132   8     1986   Terance Mathis   73   1,132   8     1987   Terance Mathis   73   1,132   8     1988   Al Owens   49   774   5   5     1980   Ricky Martin   20   20   20     1980   Ricky Martin   20   20   20   20									s. SMU	10/4,					
1968   Bob Fowler   26   265   0   1969   John Stewart   19   391   2   1970   Fred Henry   10   73   0   1971   Ken Smith   17   281   1   1972   Ken Smith   17   281   1   1972   Ken Smith   24   382   2   2   1973   Paul Labarrere   16   374   3   2   2   2   2   2   2   2   2   2					6					10					
1970   Fred Henry   10										13		and the second second			
1971   Ken Smith   17   281   1   1972   Ken Smith   17   281   1   1972   Ken Smith   24   382   2   1973   1973   1974   1974   1974   1974   1974   1975   1974   1975   1975   1975   1975   1976   1977   1976   1976   1976   1976   1976   1977   1976   1976   1976   1977   1976   1976   1977   1976   1976   1977   1976   1976   1977   1976   1976   1977   1976   1976   1977   1976   1977   1976   1977   1976   1977   1976   1977   1976   1977   1976   1977   1976   1977   1977   1977   1976   1977   197															
1972   Ren Smith   24   382   2   382   2   1.   29   John Sullivan   2007											V	10.	72	Bob Berg	1973-75
1973   Paul Labarrere   16   374   3   2   21   Colby Cason   1997   TDs   Player   Year   1974   Pete Robison   20   236   2   3   19   Kenny Byrd   2006   1   21   DonTrell Moore   2003   2006   2   2006   2   2006   2   2006   2   2006   2   2006   2   2   2   2   2   2   2   2   2												SEAS	ON SCO	RING (Touchdowns)	
1975   Preston Dennard   59   962   6   3.   19   Kenny Byrd   2006   1.   21   Don't Fell Moore   2005															Year
1976   Preston Dennard   42   783   5   4.												and the second			
1977 Preston Dennard 26 341 4 18 James Aho 2008 2008 4. 16 Terance Mathis 1989 1978 Ricky Martin 21 594 5 7. 17 Vladimir Borombozin 2001 5. 15 DonTrell Moore 2002 2002 2003 2003 2003 2004 2005 2005 2005 2005 2005 2005 2005						4.						The state of the s			
1978   Ricky Martin   21   594   5   7. 17   Vladimir Borombozin   2001   5. 15   DonTrell Moore   2002												A 17 THE TOTAL PARTY.			
1979   Jimmy Sayers   19	1978					The state of the s	17	Vladimir Boromb	bozin		2001	The second second	15	DonTrell Moore	2002
1980 Ricky Martin 43 850 8 1981 Keith Magee 44 706 3 1982 Keith Magee 39 641 5 1983 Derwin Williams 37 677 5 1984 Kenneth Whitehead 34 713 4 1985 Terance Mathis 49 852 5 1986 Terance Mathis 53 955 10 1987 Terance Mathis 73 1,132 8 1988 Al Owens 49 774 5 6. 29 Wes Zunker 2001-04	1979					8.						7			
1981   Keith Magee	1980	Ricky Martin	43	850	8		15	wes Zunker			2003	/.			COLUMN TRANSPORTER TO A STATE OF THE PARTY O
1982   Keith Magee   39   641   5   FGs   Player   Year   14   Rodney Ferguson   2007   1984   Kenneth Whitehead   34   713   4   1.   53   David Margolis   1989-92   1.   53   David Margolis   1989-92   1.   54   James Aho   2008-11   1.   1.   2008-11   1.   2008-11   200						CAREER	FIELD	GOALS MADE							C. T. Debert and P. Robert Standard Belleville
1984 Kenneth Whitehead 34 713 4 1. 53 David Margolis 1989-92 1 1985 Terance Mathis 49 852 5 3. 41 Colby Cason 1995-97 1 1986 Terance Mathis 53 955 10 41 Bob Berg 1973-75 1 1987 Terance Mathis 73 1,132 8 5. 33 Kenny Byrd 2002-06 1 1988 Al Owens 49 774 5 6. 29 Wes Zunker 2001-04							FGs	Player					14	Rodney Ferguson	2007
1986 Terance Mathis 53 955 10 3. 41 Colby Cason 1995-97 1987 Terance Mathis 73 1,132 8 1988 Al Owens 49 774 5 6. 29 Wes Zunker 2001-04					4									141	
1986 Terance Mathis 53 955 10 41 Bob Berg 1973-75 1987 Terance Mathis 73 1,132 8 5. 33 Kenny Byrd 2002-06 1988 Al Owens 49 774 5 6. 29 Wes Zunker 2001-04			49	852	5										
1988 Al Owens 49 774 5 5. 33 Kenny Byra 2002-06 6. 29 Wes Zunker 2001-04					Carried Berling	1 3.	41	COIDY CASOII		The state of the s	22-21	To children and the			NAME AND ADDRESS OF THE OWNER, WHEN PERSON AND PARTY OF THE OWNER,
6. 29 Wes Zunker 2001-04	1986	Terance Mathis	53	955		3.							THE PERSON		
2007 Low Power Power Control P	1986 1987	Terance Mathis Terance Mathis	53 73	955 1,132	8	5.	41 33	Bob Berg Kenny Byrd		19 20	73-75 02-06		1 M 2 M 2		

F923	EUL Ri	o copo i oo	ارزارا		SECTION AND DESCRIPTION	1 COLOR CONTRACTOR	and the same of		NATION.		RESERVATION OF	STATE OF THE PARTY	STATUS MINISTER			
10	SEASO	N SCORING (Point	cl				1971	Rocky Long	13	1*	0-0	80	32.50	12 3	90 19	97
摄	JEAGC	Pts. Player				Year	1972	Fred Henry	7	0-0	0-0	42	31.00			771
個	1.	126 DonTrell M	loore	Topologica S	***************************************	2003	1973	Don Woods	11	0-0	0-0	66	30.45			93
	2.	117 John Sulliv				2007	1974	Bob Berg	0	14-17	18-24	68	30.09			96
1	3.	110 Richard Me		ev		2016	1975	Bob Berg	0	29-31	18-26	83	30.07			003
	4.	104 DonTrell M				2005	1976	Mike Williams	11	0-0	0-0	66			N. St. and St. April 1 (1984)	Manager Manager Spirit
	5.	103 Colby Caso	on			1997	1977	Jim Haynes	0	22-29	7-14	43	MOST	POINTS, BOTH TEAMS		
133	6.	98 Terance M	athis			1989	1978	Alan Moore	0	22-29	14-21	64	113 Ne	ew Mexico State 110, New Mexico	3 Las Cruce	11/24/1917
	7.	97 Jason Sand	ders		The second second	2016	1979	Alan Moore	0	25-26	8-15	49	111 Fr	esno State 94, New Mexico 17	Fresno, Calif	10/5/1991
-	8.	90 Willie Turr				1985	1980	Pete Parks	0	22-25	12-20	58		oise State 60, New Mexico 49	Albuquerque	
		90 DonTrell N				2002	1981	Pete Parks	0	25-27	8-17	49	3 3 3 4 5 5 5 5 5 5 5 5 5 5 5 5 5 5 5 5	ew Mexico 108, Northern Arizona		11/11/1916
123		90 Kasey Carr	ier			2012	1982	Pete Parks	0	45-46	5-11	60	- C. WHA NEWSCHOOL	olorado State 66, New Mexico 42		11/16/2013
4	GA DEL	- D . C . C . D . L . L					1983	Joe Bibbo	0	25-25	12-19	61	Table Section	ew Mexico 55, New Mexico State		
	CAREE	ER SCORING (Touch	idowns			- Althorney	1984	Willie Turral	10	0-0	0-0	60			Salt Lake City, Utal	
19	4	TDs Player 59 DonTrell M	Acoro		21	<b>Years</b> 002-05	1985	Willie Turral Kevin Burgess	14 12	3* 1*	0-0 0-0	90 74		r Force 73, New Mexico 26 NLV 56, New Mexico 42	Albuquerque	9/28/2013
æ	1. 2.	39 Terance M				87, '89	1987	Terance Mathis	8	1*	0-0	50		/U 49. New Mexico 47	Provo, Utal	
	3.	37 Rodney Fe				004-08	1988	Rick Walsh	0	13-14	11-14	46		ew Mexico 57, Utah 39	Albuquerque	
16	4.	36 Jhurell Pre	_			012-15	1989	Terance Mathis	16	1*	0-0	98		berty 52, New Mexico 43	Albuquerque	
48	5.	34 Teriyon Gir				013-16	1990	David Margolis	0	25-28	14-18	67		ew Mexico 56, Air Force 38	Albuquerque	
	6.	31 Richard M		ev		014-17	1991	David Margolis	0	17-20	11-23	50	The State of the Land	ew Mexico 62, Incarnate Word 30		
		31 Stoney Cas				991-94	1992	David Margolis	0	16-21	13-20	55		ew Mexico 56, Wyoming 35		11/26/2016
	3	31 Willie Turr				982-85	1993	Stoney Case	14	0-0	0-0	84	1 1 1 1 1 1 1 1 1 1 1 1 1 1 1 1 1 1 1	evada-Las Vegas 49, New Mexico	the first and the state of the last	
	Mari	31 Mike Willia	ams		19	975-78	1994	Nathan Vail	0	39-43	12-18	75	91 Ar	rizona State 63, New Mexico 28	Tempe, Ariz	. 11/2/1968
	10.	27 Kasey Carr	ier		20	009-13	1995	Colby Cason	0	25-28	11-18	58	150-1500			
	94						1996	Colby Cason	0	35-37	9-12	62	LARGE	ST MARGIN OF VICTORY		
)	CAREE	R SCORING (Points	s)					Donald Sellers	10	1*	0-0	62	Mgn. S		Sit	
ш	4	Pts. Player				Years	1997	Colby Cason	0	40-45	21-30	103		108-0 Northern Arizona		e 11/11/1916
	1.	356 DonTrell N				002-05	1998	Martinez Williams		0-0	0-0	42		78-0 Eastern New Mexico		e 9/22/1945
	2.	244 David Mar				989-92	1999	David McKinney	0	27-29	5-14	42		78-0 Northern Arizona		e 9/23/1950
-6	3. 4.	238 Terance M 223 Colby Caso				87, '89 995-97	2000	Brian Urlacher	7	0	10.15	42		32-7 New Mexico Highlands 77-6 University of Mexico	The state of the s	e 9/29/1923
1	5.	222 Rodney Fe				004-08	2000	Vladimir Borombozin Vladimir Borombozin	0	21-25 31-32	10-15 17-18	51 82		77-6 University of Mexico 75-6 Montezuma College		e 9/17/1960 e 10/15/1923
1	6.	218 Jhurell Pre	-			012-15	2001	DonTrell Moore	15	0	0	90		76-7 New Mexico Highlands		e 9/29/1934
<	0.	218 James Aho				008-11	2003	DonTrell Moore	21	0	0	126		57-0 UTEP		e 11/6/1920
1	8.	204 Teriyon Gir				013-16	2004	Wes Zunker	0	27-28	11-16	60		66-0 Mississippi Valley State		9/5/2015
1	9.	202 Bob Berg	p3011			973-75	2005	DonTrell Moore	17	1*	0	104		72-8 Texas State		e 8/30/2003
4	10.	192 Willie Turr	al			982-85	2006	Kenny Byrd	0	31-31	19-23	88		70-7 San Diego State		e 10/18/2008
							2007	John Sullivan	0	30-31	29-35	117				
>	YEAR-	BY-YEAR SCORING L	EADERS	S			2008	Rodney Ferguson	13	0-1	0	78	LARGE	ST MARGIN OF DEFEAT		
	Year	Player	TD	PAT	FG	TP	2009	James Aho	0	19-21	13-21	58	Mgn. S	Score Opponent	Sit	e Year
	1946	Lou Cullen	8	0-0	0-0	48	2010	James Aho	0	22-22	8-9	46		110-3 New Mexico State		s 11/24/1917
$\Gamma_{i}$	1947	Bryan Brock	5	0-0	0-0	30	2011	James Aho	0	18-18	6-12	36		39-6 Second Army-Air Force		s 10/14/1944
IJ		Rudy Krall	5	0-0	0-0	30	2012	Kasey Carrier	15	0-1	0	90		80-0 N.M Military Institute		1. 11/4/1910
-88	1948	Jerry McKown	4	10-15	0-0	34	2013	Justus Adams	0	49-50	8-12	73		94-17 Fresno State		f. 10/5//1991
8	1949	Bob Cooke	4	0-0	0-0	24	2014	Jhurell Pressley	12	1*	0	74		72-0 Oregon		9/4/2010
-8	1950 1951	Chuck Hill Chuck Hill	8 10	3-7 0-0	0-0 0-0	51 60	2015	Jhurell Pressley Richard McQuarle	11	0 1*	0	66 110		59-0 TCU 55-0 BYU	Ft. Worth, Texa	n 10/22/2011
	1952	Mike Prokopiak	0	13-15	4	25	2010	Jason Sanders	0	28-28	10-15	58		72-7 UNLV		e 11/1/1980
)	1953	Bobby Lee	9	0-0	0-0	54	2018	Andrew Shelley	0	34-39	7-8	55			College Station, Texa	
	1954	Ray Guerette	2	15-20	1	30	2019	Andrew Shelley	0	25-30	12-16	61		75-12 UTEP		e 10/27/1967
	1955	Jerry Apodaca	3	0-0	0-0	18	* 2-pt.			25 50	12 10			58-7 Kansas		e 10/5/1968
1	1956	Phil Spear	6	0-0	0-0	36	2-pt.	171						, namous	Zavreno	10,5,1500
)	1957	Bob Crandall	4	0-0	0-0	24	To	am Scori	na				MOST	POINTS IN A ROAD GAME		
•	1958	Don Black	9	2*	0-0	58	100	iii Juli	115				Pts.	Opponent	Score	Year
	1959	Don Perkins	12	1*	0-0	74							57	UTEP	57-13	11/8/1919
	1960	Jim Cromartie	7	1*	0-0	44		POINTS	horn '	\rizona	111	11/1016	56	New Mexico Highlands		11/19/1911
	1961	Bobby Santiago	5	3-3	0-0	33	Game:					11/1916	56	UTEP	56-7	10/21/1972
	1962	Bobby Santiago	11	0-1	0-0	66	Quarte Half:	er: 38 South 49 San D				/1/2012 18/2008	56	New Mexico State		10/22/1994
	1963	Bucky Stallings	9	1*	0-0	56	man.	45 3dll D	icgu 3	tate (15t)	10/	10/2000	55	Montana	55-14	10/24/1959
	1964	Claude Ward	7	0-0	0-0	42	HIGHE	ST PER GAME AVER	AGE (	Season)				DOINTS IN A 21112		
	1965	Carl Jackson	10	0-0	0-0	60	Avg.	Games		oints	Year			POINTS IN A GAME	Cito	Voor
	1966	Sherman Seiders Ace Hendricks	2	8-10 0-0	4-10	32 36	36.69	13		177	2016			Opponent Northern Arizona Albur	Site	Year
	1967 1968	David Bookert	11	0-0	0-0 0-0	66	34.00	11		374	1982			Northern Arizona Albud New Mexico Highlands Albud		1/11/1916 9/29/1923
	1969	Joe Hartshorne	0	19-20	8-9	43	33.42	12		101	1994					9/22/1945
	1970	Sam Scarber	13	0-0	0-0	78	32.75	12	3	393	2013					9/23/1950
						ΙΔR	GES	ST COME	R/	CKS	(Sin	ce 1	946	3)		

#### LARGEST COMEBACKS (Since 1946) Deficit Qtr-Time **Final Score** Site (Date) **Opponent** Utah Score 2nd-3:27 2nd-14:29 24-3 34-31 37-21 Albuquerque / Oct. 19, 2006 21 21-0 21-3 21-3 Texas-El Paso El Paso / Nov. 23, 1974 Laramie / Oct. 19, 1974 Albuquerque / Nov. 5, 1994 21 18 18 17 15 15 15 Wyoming Utah 2nd-:25 32-21 23-21 2nd-8:16 21-3 17-0 34-28 22-17 Salt Lake City / Sept. 26, 1970 Albuquerque / Oct. 15, 1977 1st-2:22 Utah Wichita State 2nd-12:24 21-6 **Utah State** 24-21 Logan / Nov. 12, 2016 3rd-12:35 New Mexico State 29-14 3rd-11:40 38-29 Albuquerque / Oct. 3, 2015 Albuquerque / Nov. 19, 1994 Laramie / Oct. 7, 1978 Texas-El Paso 21-6 4th-13:29 25-21 15-0 Wyoming 3rd-:35 19-15 15 14 14 Colorado 15-0 2nd 17-15 Albuquerque / Nov. 12, 1949 Air Force 21-7 2nd 28-27 Denver / Nov. 21, 1959 2nd-14:02 Albuquerque / Nov. 27, 1999 Air Force 21-7 33-28 14 UNLV 28-14 2nd-10:48 39-36 (OT) Las Vegas / Oct. 14, 2006 14 14 28-14 2nd-6:46 42-35 (2OT) Albuquerque / Oct. 26, 2002 New Mexico State 14-0 1st-11:19 35-24 Las Cruces / Sept. 27, 2008 New Mexico State 14-0 1st-10:50 42-25 Las Cruces / Sept. 15, 2018

77 11	of Maying Alburg	HOYOUG	0/1	7/1000	11076	May Hudanath	21	111	2.7	11054	Loo Murahy	0	157	10.6
	of Mexico Albuq w Mexico Highlands Albuq	uerque uerque		7/1960 9/1934	1976 1977	Max Hudspeth Max Hudspeth	31 22	114 291	3.7 13.2	1954 1955	Joe Murphy Jerry Apodaca	8 13	157 248	19.6 19.0
		uerque	The same of the sa	5/1923	1978	Max Hudspeth	28	236	8.4	1956	Lynn White	14	368	26.3
		uerque uerque		0/2003 8/2008	1979 1980	Sharay Fields Sharay Fields	37 27	306 164	8.3 9.8	1957 1958	Tony Gray Don Perkins	7	194 177	27.7 25.3
70	. Diego state 7 maaq	acique	20, 2	0,2000	1981	Julius Johnson	23	107	4.7	1959	Don Perkins	15	520	34.7*
	DINTS IN A QUARTER (sin		Site	Year	1982 1983	Sammy Parrish Nick Johnson	19 16	101 76	5.3 4.8	1960 1961	Bobby Santiago	12 9	310 240	25.8
	nd Opponent Southern	Albuquei		9/1/2012	1984	Nick Johnson	22	128	6.1	1962	Bobby Morgan Howard Hancock	13	281	21.6
	st Northern Arizona			/23/1950	1985	Terance Mathis	7	46	6.5	1963	Claude Ward	10	180	18.0
33 1: 29 2	st New Mexico State nd UNLV	Albuquei Las Vegas,		0/9/1948	1986 1987	Terance Mathis Randy Johnson	8 12	53 96	6.6 8.0	1964 1965	Albert O'Neal Bernie Rivers	9	196 346	20.7
College Services	st Boise State	4-1		1/8/2014	1988	Myron Ashley	13	77	5.9	1966	Ken Wagner	21	384	18.3
	nd San Diego State			/18/2008	1989	Curtis Crews	15	106	7.1	1967	Joe Casas	23	602	26.2*
	rd Utah st Utah	Salt Lake City, Albuquer		/25/2003	1990 1991	Curtis Crews Will Martin	33 13	195 62	5.9 4.8	1968 1969	Sam Scarber Rocky Long	17 13	358 289	15.2 22.2
28 4	th UTEP	Albuquei	que 11	/23/1973	1992	Marcus Goodloe	12	146	12.2	1970	Fred Henry	11	188	17.0
	nd New Mexico State nd Utah	Albuquer Salt Lake City,		/16/1972	1993 1994	Abe Ghoston Winslow Oliver	12 8	73 55	6.1 6.9	1971 1972	Larry Korpitz Fred Henry	14 12	330 316	23.6 26.3
	nd Arizona State			/19/1966	1995	Winslow Oliver	16	101	6.3	1973	Ben Turner	20	447	22.4
	st New Mexico State			/15/1962	1996	Chad Smith	14	200	14.3	1974	Chet Goodson	20	385	19.3
28 1	st ULM	Albuquei	que 10	/22/2016	1997 1998	Chad Smith Chad Smith	42 23	288 152	6.9	1975 1976	Preston Dennard Kevin Thompson	13 16	204 317	15.7 19.8
MOST PO	DINTS IN A HALF (since 1	946)			1999	Brian Urlacher	10	158	15.8	1977	Jimmy Sayers	14	264	18.9
	st San Diego State		Site	Year /18/2008	2000	Holmon Wiggins Holmon Wiggins	46 31	392 271	8.5 8.7	1978 1979	William Owens Sharay Fields	11 13	264 273	24.0
	st Northern Arizona			/23/1950	2001	Dwight Counter	31	352	11.4	1980	Denny Allen	17	365	21.5
	st Southern	Albuquei		9/1/2012	2003	Dwight Counter	36	267	7.4	1981	Jerry Apodaca	18	217	15.1
	nd Air Force nd U. of Mexico			/30/2017	2004	Daniel Ramirez Gabriel Fulbright	7 22	64 169	9.1 7.7	1982 1983	Denny Allen Rodney Coles	11 8	198 170	18.0 21.2
	nd UTEP			/20/1973	2006	Thomas Wilson	20	158	7.9	1984	Jeff Apodaca	9	158	17.6
	st New Mexico State			/16/1972	2007	lan Clark	7	101	14.4	1985	Terance Mathis Brett Heber	26	422	16.2
	st Texas State nd New Mexico State	Albuquei		/30/2003 9/8/1984	2008	Ian Clark Frankie Solomon	12 12	236 40	19.7 3.3	1986 1987	Terance Mathis	13 29	245 677	18.8 23.4
38 1	st Mississippi Valley State	Albuquei	que	9/5/2015	2010	Nick Wilhelm	5	24	4.8	1988	Myron Ashley	31	708	22.8
38 1	st New Mexico State	Albuquei	rque	9/6/1997	2011	Deon Long Tim Foley	3	9 58	3.0 6.4	1989 1990	Terance Mathis Manley Woods	31 25	785 550	25.3 22.0
Indi	vidual Reti	irns.			2012	Dameon Gamblin	7	34	4.9	1991	Manley Woods	31	614	19.8
mai	Vidual NCU	<u> </u>			2014	Chris Davis	7	35	5.0	1992	Greg Oliver	10	296	29.6
PUNT RE					2015	Dameon Gamblin Carlos Wiggins	5 10	25 58	5.0 5.8	1993 1994	Zack Wesley Winslow Oliver	11 14	258 298	23.5 21.3
Game Season	<ul><li>11 Tracy Mount vs.</li><li>46 Holmon Wiggins</li></ul>		St. 11/2	22/1980 2000	2016	Chris Davis	22	150	6.8	1995	Winslow Oliver	21	666	31.7
Career	82 Chad Smith			1995-98	2017	Romell Jordan Marcus Hayes	7 15	27 318	3.9 21.2	1996 1997	Larry Brown Jamie Oliver	13 15	348 372	26.8 24.8
WARRE					2019	DeJohn Rogers	24	147	6.1	1998	Dion Marion	20	470	23.6
YARDS Game	142 Chad Smith vs. U	JTEP	11/2	23/1996		TUDAIC (I				1999	Reginal Johnson	11	201	18.3
Season	392 Holmon Wiggins			2000	86	TURNS (Longest) Marcus Hayes vs. Boise State			2018	2000	Larry Davis Holmon Wiggins	13 5	335 151	25.8 30.2
	352 Dwight Counter 324 Randy Rich			2002 1975	86	Tony Gray vs. Montana			1958	2002	Brandon Ratcliff	12	266	22.2
Career	666 Chad Smith			1995-98	79 78	Bobby Lee vs. New Mexico S			1953	2003	Brandon Ratcliff	15	314 237	20.9
					77	Curtis Crews vs. Hawai'i (no Holmon Wiggins vs. N.M. St.			1990 2000	2004	Kevin Walton Gabriel Fulbright	10 17	333	23.7 19.6
Season	E PER RETURN 21.2 Marcus Hayes			2018	75	Malcolm Long vs. New Mexic	co Mine	5	1927	2006	DeAndre Wright	14	362	25.9
Career	15.4 Ian Clark		- 2	2006-09	75 74	Bill Dwyer vs. Colorado Colle Dwight Counter vs. Baylor (n			1938 2002	2007	Marcus Smith Frankie Solomon	28	653 479	23.3 21.8
TOUCHD	OWNS				74	Chad Smith vs. UTEP			1996	2009	Frankie Solomon	19	429	22.6
Season	2 Bobby Lee			1953	72 72	Chuck Hill vs. Colorado State Randy Johnson vs. BYU			1951 1987	2010 2011	Myles Daughtry Deon Long	14 18	344 425	24.6 23.6
Career	2 Bobby Lee			1952-54	/2	Ralidy Jolinson Vs. BTO			1907	2011	Chase Clayton	20	608	30.4
PUNT RE	TURNS (Year-by-Year)					RETURNS				2013	Carlos Wiggins		*1303	29.6
Year	Player	No.	Yds	Avg	Game	8 Jeff Apodaca vs. San 8 Marcus Smith vs. TC			3/1985	2014	Carlos Wiggins Carlos Wiggins	13 24	381 663	29.3
	Don Rumley Rudy Camunez	12 8	162 131	13.5 16.4	Season	47 Carlos Wiggins			2013	2016	Elijah Lilly	19	521	27.4
	Jerry McKown	9	149	16.6	Career	91 Terance Mathis		1985	-87, '89	2017	Elijah Lilly Elijah Lilly	31	731	23.6
	Chuck Hill	10	138	13.8	YARDS -	KICKOFFS				2018 2019	Bryson Carroll	14	247 245	17.6 30.6
	Chuck Hill Chuck Hill	13 11	114 185	8.8 16.8	Game	252 Carlos Wiggins vs. Fr	esno Sta	te 11/2		* NCAA I	eader			
1952	Pete Nolasco	29	228	7.8	Season Career	1,303 Carlos Wiggins 2,481 Carlos Wiggins		2	2013 2012-15	KICKOFF	RETURNS (Longest)			
	Bobby Lee Joe Murphy	13 7	252 117	19.4 16.7						Yds.	Player			Year
	Jerry Apodaca	7	69	9.9	AVERAG Season	E PER RETURN - KICKOFFS 34.7 Don Perkins			1959	100	Elijah Lilly at Texas A&M Carlos Wiggins vs. Hawai'i			1/2017 7/2015
	Lynn White	10	127	12.7	Career	30.7 Don Perkins		1	1959	100	Ridge Jones vs. Boise State			8/2014
	Bob Crandall Tony Gray	4	76 108	19.0 18.0						100	Carlos Wiggins vs. New Mexi			5/2013
1959	Don Perkins	9	77	8.6	Season	OOWNS - KICKOFFS  3 Terance Mathis			1989	100 100	Carlos Wiggins vs. Colorado S Myles Daughtry vs. UTEP	state		6/2013 2/2010
	Bobby Santiago	9	57	6.3		Carlos Wiggins			2013	100	Jon Sutton at New Mexico Sta	ate		2/1975
	Herb Bradford Jim Ottman	6 11	38 76	6.3 6.9	Career	5 Carlos Wiggins			2012-15	100	Fred Henry vs. New Mexico S	tate		6/1972
1963	Stan Quintana	7	73	10.4		3 Terance Mathis Chuck Hill			-87, '89 1949-51	98 98	Chase Clayton at Texas Tech Chase Clayton vs. Southern			5/2012 1/2012
	Orvey Hampton Larry Sampson	11 23	146 214	13.2 9.3	10/2/21/23	Maria de la modera de la constantina della const		A STATE		98	Deon Long vs. Sam Houston S	State	9/2	4/2011
1966	Ace Hendricks	15	99	6.6	KICKOFF Year	RETURNS (Year-by-Year) Player	No.	Yds	Avg	98 97	Winslow Oliver at UTEP Carlos Wiggins vs. Wyoming			8/1995 9/2014
	Joe Casas	26	310	11.9	1946	Rudy Krall	7 7	181	25.9	97	Bobby Santiago at Wyoming			2/1962
	Ace Hendricks Rocky Long	13 14	107 168	8.2 12.0	1947	Rudy Camunez	11	181	16.4	96	Terance Mathis at San Diego		11/	4/1989
1970	Don Dungan	11	129	11.7	1948 1949	Jerry Gatewood Chuck Hill	9	225 183	25.0 18.3	96 96	Terance Mathis vs. New Mex Joe Casas vs. Idaho State	ico Sta		9/1989 6/1967
	Don Dungan Mike Shaw	14 24	39 215	2.8 8.9	1950	Chuck Hill	27	729	27.0*	95	Terance Mathis at Tulsa		9/2	3/1989
	Ken Lege	15	146	9.7	1951 1952	Chuck Hill Bobby Lee	17 7	504 135	29.6* 19.3	95	David Bookert vs. San Jose St	ate	10/1	9/1968
	Ken Lege	9	58	6.4	1952	Bobby Lee	6	185	30.8					
A STATE OF THE PARTY OF THE PAR	Randy Rich	25	324	13.0		Powl#2007NewMewles			THE REAL PROPERTY.					

	20 LUBU FUU	DHLL		TUP SEE		Service Servic		
Te	eam Retur	ns:						
PUN	NT RETURNS							A STATE OF THE PARTY OF
Gan Seas				11/22,	<b>Year</b> /1980			
YAR Gam Seas	Yds. ne 132 vs. New N		nte	11/22,	<b>Year</b> /1975			
	RAGE PER RETURN							
Seas	Yds.	eam						
KICI	KOFF RETURNS							
Gan Seas				9/4,	<b>Year</b> /2010			
YAR	DS							
Gan Seas				11/23,	<b>Year</b> /2013			
	RAGE PER RETURN Yds.							
Seas *NC		eam						
Se	eason All-	Purp	ose					
SEA	SON YARDS	Rush	Rec.	P	unt	ко	To	tal Year
1. 2.	Terance Mathis Winslow Oliver	38 915	1,315 228		0	785 666	2,1	.38 1989 10 1995
3.	Terance Mathis	36	1,132		16	677	1,8	1987
4. 5.	Mracus Smith Carlos Wiggins	31 237	1,125 163		0	653 1,303	1,7	09 2007 03 2013
6. 7.	DonTrell Moore DonTrell Moore	1,298 1,450	371 149		0	0 27		669 2005 626 2003
8.	Chuck Hill Kasey Carrier	346	321 75		114	729 0	*1,5	64 1950
10.	Rodney Ferguson yards on interceptions	1,469 1,234	291		0	0		2012 25 2006
	REER YARDS							
1.		Rush 329	Rec.	Punt		KO	Total	Years
2.	Terance Mathis DonTrell Moore	4,973	4,254 857	115 35		1,993 82	6,691 5,947	1985-87, '89 2002-05
3. 4.	Winslow Oliver Mike Williams	3,332 3,862	743 489	156 0		1,144 0	5,375 4,351	1992-95 1975-78
5. 6.	Rodney Ferguson Kasey Carrier	3,564	667 331	0		0 422	4,231	2004-08 2009-13
7.	Fred Henry	3,233 2,935	193	0		647	3,986 3,775	1970-72
8. 9.	Marcus Smith Teriyon Gipson	323 3146	2,073 387	0		1,353 167	3,749 3,700	2004-07 2013-16
10	Carlos Wiggins	496	560	58		2,248	3,595	2012-15
	GLE GAME			Duck	Das	DD.	VD last	Vacu
	Yds. Player 378 Deon Long vs. Sa			Rush 2	<b>Rec.</b> 209	2 1	<b>KR Int.</b> 65 0	<b>Year</b> 9/24/2011
	<ul><li>358 Terance Mathis v</li><li>343 Kasey Carrier vs.</li></ul>			12 338	147	0 1	99 0	11/17/1989 10/20/2012
4.	332 Chuck Hill vs. We	est Texas S	State	26	91	0 2	15 0	10/14/1950
6.	<ul><li>300 Chuck Hill vs. No</li><li>289 Quincy Wright v</li></ul>	s. Weber S		162 265	34 24	0	17 54 0 0	9/23/1950 8/31/2002
	<ul><li>279 Terance Mathis</li><li>276 Mike Williams vs</li></ul>			0 236	191 40	7	81 0 0 0	9/5/1987 11/5/1977
9.	263 Winslow Oliver v 263 Marcus Smith vs	s. TCU		165 0	67 130	0	31 0 33 0	9/11/1993 11/24/2007
	263 Carlos Wiggins v			119	57		87 0	9/28/2013
YEA Year	R-BY-YEAR LEADERS Player		Rush	Rec.	Punt	ко	Int.	Total
194	6 Lou Cullen		287	230	30	161	80	788
194 194			344 756	162 0	181	131 27	0 6	818 789
1949	9 Chuck Hill		167	0	138	183	23	511
1950 195	1 Chuck Hill		346 394	321 189	114 185	729 504	54 0	1,564 1,272
1953 1953	2 Bobby Arnett		360 624	0 26	0 252	114 185	0 10	474 1,097
195	4 Joe Murphy		191	98	157	117	9	572
195		THE REPORT	224 625	15 20	69	248 71	59 0	615 718
195	7 Don Perkins	1 1 1 1 1 1 1 1 1 1 1 1 1 1 1 1 1 1 1	744	162	16	70	0	992
1958	8 Don Perkins		621	161	56	177	0	1,015

615 718 992 1,015 1,459 1,203 829 1,143

1963	Bucky Stallings	553	98	26	19	0	696
1964	Stan Quintana	455	0	65	0	172	692
1965	Carl Jackson	665	53	0	0	0	718
1966	Ron Romans	265	12	0	132	0	409
1967	Ace Hendricks	5	1,094	0	0	0	1,099
1968	David Bookert	872	3	0	270	0	1,145
1969	Rocky Long	450	0	168	289	0	907
1970	Sam Scarber	961	27	0	194	0	1,182
1971	Fred Henry	1,129	39	0	143	0	1,311
1972	Fred Henry	977	81	0	316	0	1,374
1973	Ben Turner	482	44	0	447	0	973
1974	Chester Goodson	247	31	0	385	0	663
1975	Preston Dennard	9	962	0	204	0	1,175
1976	Mike Williams	1,240	161	0	0	0	1,401
1977	Mike Williams	1,096	150	Ö	0	Ö	1,246
1978	Mike Williams	1,015	112	0	Ö	Ö	1,127
1979	Jimmy Sayers	696	145	0	205	Ö	1,046
1980	Ricky Martin	10	850	0	0	0	860
1981	Mike Carter	595	245	Ö	0	0	840
1982	Mike Carter	722	17	Ö	0	0	739
1983	Michael Johnson	739	27	0	0	Ö	766
1984	Willie Turral	1,064	141	0	0	0	1,205
1985	Terance Mathis	150	852	46	422	0	1,470
1986	Terance Mathis	105	955	33	109	0	1,222
1987	Terance Mathis	36	1,132	16	677	Ö	1,861
1988	Andre Wooten	801	91	0	0	0	892
1989	Terance Mathis	38	1,315	Ö	785	Ö	2,138
1990	Eric Morgan	34	1,043	0	0	0	1,077
1991	Manley Woods	0	782	Ö	614	Ö	1,396
1992	Winslow Oiver	1,063	187	ő	0	Ö	1,250
1993	Winslow Oliver	648	130	0	180	0	958
1994	Winslow Oliver	706	198	55	298	Ö	1,257
1995	Winslow Oliver	915	228	101	666	Ö	1,910
1996	Lennox Gordon	1,008	155	0	0	0	1,163
1997	Pascal Volz	0	1,229	0	0	0	1,229
1998	Martinez Williams	0	760	18	178	0	956
1999	Holmon Wiggins	601	37	0	9	0	647
2000	Holmon Wiggins	727	53	392	o	0	1,172
2001	Holmon Wiggins	475	167	271	151	0	1,064
2002	DonTrell Moore	1,134	139	0	55	0	1,328
2003	DonTrell Moore	1,450	149	ő	27	0	1,626
2004	DonTrell Moore	1,091	198	35	0	0	1,324
2005	DonTrell Moore	1,298	371	0	0	Ö	1,669
2006	Rodney Ferguson	1,234	291	Ö	0	0	1,525
2007	Marcus Smith	31	1,125	Ö	653	Ö	1,809
2008	Rodney Ferguson	1,105	101	0	0	0	1,206
2009	Demond Dennis	427	133	0	99	0	659
2010	Emmanuel McPhearson	0	0	0	852	0	852
2011	Deon Long	11	809	9	425	Ö	1,254
2012	Kasey Carrier	1,469	75	0	0	0	1,544
2013	Carlos Wiggins	237	163	0	1303	0	1,703
2014	Jhurell Pressley	1,083	46	Ö	0	0	1,129
2015	Teriyon Gipson	848	185	Ö	0	0	1,033
2016	Teriyon Gipson	1,269	80	0	127	0	1,476
2017	Tyrone Owens	770	20	0	0	0	790
2017	Tyrone Owens	687	54	0	0	0	741
2019	Ahmari Davis	832	63	0	0	0	895
2019	, amilait Davis	032	03	U	U	U	093
V	ala Fuana Ca						

# **Yards From Scrimmage:**

GAN	ΛE				
	Yds.	Player	Rush	Rec.	Year
1.	343	Kasey Carrier vs. Air Force	338	5	10/20/2012
2.	291	Kasey Carrier vs, UTEP	291	0	9/7/2013
3.	289	Quincy Wright vs. Weber State	265	24	8/31/2002
4.	276	Mike Williams vs. UTEP	236	40	11/5/1977
5.	257	Emilio Vallez vs. UTEP	0	257	10/27/1967
6.	256	D.D. Cox vs. Texas Tech	187	69	9/6/2003
7.	244	Terance Mathis at Utah	-8	252	11/11/1989
8.	242	DonTrell Moore vs. Colorado State	242	0	11/7/2003
9.	232	Reginal Johnson vs. Tulsa	232	0	11/2/1996
	232	Winslow Oliver vs. TCU	165	67	9/11/1993
SEA	SON				
	Yds.	Player	Rush	Rec.	Year
1.	1,669	DonTrell Moore	1,298	371	2005
2.	1,599	DonTrell More	1,450	149	2003
3.	1,544	Kasey Carrier	1,469	75	2012
4.	1,525	Rodney Ferguson	1,234	291	2006
5.	1,441	Rodney Ferguson	1,177	264	2007
6.	1,401	Mike Williams	1,240	161	1976
7.	1,353	Terance Mathis	38	1,315	1989
8.	1,349	Teriyon Gipson	1,269	80	2016
9.	1,289	DonTrell More	1,091	198	2004
10.	1,273	DonTrell Moore	1,134	139	2002
CAR	EER	Player	Rush	Rec.	Year
1.	5,830	DonTrell Moore	4,973	857	2002-05
2.	4,583	Terance Mathis	329	4,254	1985-87, '89
3.	4,351	Mike Williams	3,862	489	1975-78
4.	4,231	Rodney Ferguson	3,564	667	2004-08
5.	4,075	Winslow Oliver	3,332	743	1992-95
6.	3,564	Kasey Carrier	3,233	331	2009-13
7.	3,533	Teriyon Gipson	3,146	387	2013-16
8.	3,128	Fred Henry	2,935	193	1970-72
9.	2,972	Carl Winston	0	2,972	1990-93
10.	2,927	Jhurell Pressley	2,725	202	2012-15

Larry White

# **Individual Punting:**

PUNTS		<b>第二十四十二日</b>	
Game	17	A. L. Terpening vs. Montana	11/22/1952
Season	93	Bobby Ferguson	1981
Career	276	Tyler Gaus	2002-05
Long	84	Tyson Dyer at Air Force	11/10/2018
	81	Bob Crandall vs. Colorado St.	11/15/1958
	80	Corey Boroquez at Colorado St.	11/19/2016
	79	Jim Haynes vs. BYU	10/3/1975
	79	A. L. Terpening vs. Wyoming	10/18/1952
		Corey Bojorquez vs. Colorado St.	10/20/2017
		Cort Moffitt vs. Texas Tech	8/26/2000
		Corey Bojorquez vs. New Mexico :	
	75	Corey Bojorquez at Wyoming	10/27/2017

AVERAGE			
Game	54.2	Ron Keller vs. Colorado State	10/29/1983
		(6 for 325 yards)	
Season	47.3	Corey Bojorquez	2017
		(67 for 3,170 yards)	
Career	45.1	Corey Bojorquez	2016-17
		(116 for 5,237 yards)	

### VEAR-RY-VEAR LEADERS

YEAR-B	Y-YEAR LEADERS			
Year	Player	No.	Yards	Avg.
1946	Lou Cullen	22	956	43.4
1947	Bryan Brock	46	1,520	33.0
1948	Jerry McKown	31	868	28.0
1949	Jerry McKown	64	2,424	37.8
1950 1951	Manny Orosco Bobby Arnett	51 55	1,814 2,184	35.6 39.7
1952	A. L. Terpening	54	2,036	37.7
1953	A. L. Terpening	31	1,230	39.7
1954	A. L. Terpening	41	1,869	45.6*
1955	Jerry Lott	31	1,161	37.5
1956	Jerry Lott	33	1,347	40.8
1957	Buster Quist	24	877	36.5
1958	Bob Crandall	23	867	37.7
1959	Bob Crandall	45	1,709	37.9
1960	Mike Bright	34	1,188	34.9
1961 1962	Dick Fitzsimmons Dick Fitzsimmons	39 41	1,569 1,679	40.2
1963	Morey Carpenter	42	1,541	36.7
1964	Dave Shetler	41	1,429	34.8
1965	Dave Shetler	63	2,089	39.4
1966	Dennis Good	69	2,675	38.8
1967	Jack Holler	73	2,552	35.0
1968	John Lennon	78	3,025	38.8
1969	Jay Morrison	66	2,648	40.1
1970	Jay Morrison	57	2,119	37.2
1971	Bruce Boone	57	1,886	33.9
1972	Chris Fields	66	2,587	39.2
1973 1974	Steve Bauer Steve Bauer	61 70	2,699	44.2
1974	Jim Haynes	53	2,857 2,048	38.6
1976	Scott Grady	65	2,220	34.2
1977	Max Hudspeth	69	2,676	38.8
1978	Max Hudspeth	59	2,316	39.3
1979	Bill Turner	83	3,315	39.9
1980	David Hood	46	1,889	41.1
1981	Bob Ferguson	93	3,619	38.9
1982	Bob Ferguson	67	2,834	42.3
1983	Ron Keller	69	2,937	42.6
1984	Ron Keller Ron Keller	68 56	2,839	41.8
1985 1986	Ron Keller	60	2,361 2,600	42.2 43.3
1987	Steve Albrecht	77	3,217	41.8
1988	Rick Walsh	82	3,329	40.6
1989	Steve Albrecht	65	2,605	40.1
1990	Troy Rossean	79	3,314	42.0
1991	Troy Rossean	66	2,653	40.2
1992	Mike Nesbitt	50	2,031	40.6
1993	Mike Nesbitt	53	2,387	45.0
1994	Coby Mansell	45	1,818	40.4
1995	Coby Mansell	26	1,039	40.0
1996 1997	Jason Bloom Jason Bloom	46 48	2,001 2,095	43.5 43.7
1998	Jason Bloom	75	3,134	41.8
1999	Cort Moffitt	60	2,220	37.0
2000	Cort Moffitt	86	3,411	39.7
2001	Vladimir Borombozin	72	2,819	39.2
2002	Tyler Gaus	79	3,202	40.5
2003	Tyler Gaus	71	2,798	39.4
2004	Tyler Gaus	74	2,979	40.3
2005	Tyler Gaus	52	2,117	40.7
2006	Jordan Scott	70	2,815	40.2
2007	Jordan Scott	74	3,001	40.6
2008	Adam Miller Adam Miller	58 64	2,310 2,819	39.8 44.0
2010	Ben Skaer	85	3,442	40.5
2011	Ben Skaer	73	2,896	39.7
N. L. Strand				Security in

						NE STERNIS	
2012	Ben Ska	er		54	2,368	43.9	
2013	Ben Ska	er		47	2,152	45.9	
2014	Zack Ro	gers		56	2,384	42.6	
2015	Zack Ro	gers		68	2,839	41.8	
2016	Corey E	Bojorque	ez	49	2,067	42.2	
2017	Corey E	Bojorque	ez	67	3,170	47.3	
2018	Tyson D	yer		74	3,278	44.3	
2019	Tyson D	Oyer		59	2,718	46.1	
SEASON	DIINTIN	G AVER	AGE				
JEAJON	· Oltriii	G AVE	Year	No.	Yards	Avg.	
1. Core	ey Bojor	auez	2017	67	3,170	47.3	
	n Dyer		2019	59	2,718	46.1	
	Skaer		2013	47	2,152	45.9	
	Terpeni	ng	1954	41	1,869	45.6*	
	e Nesbit		1993	53	2,387	45.0	
	n Dyer		2018	74	3,278	44.3	
	e Bauer		1973	61	2,699	44.2	
	m Millei		2009	64	2,819	44.0	
o. Aua	III iviillei		2009	04	2,019	44.0	
CAREER	PUNTIN	G AVER	AGE (100 p	unts)			
			Years	No.	Yards	Avg.	
1. Core	y Bojon	quez	2016-17	116	5,237	45.15	
2. Tyso	n Dyer	2018	8-present	133	5,996	45.08	
	e Nesbit		1992-93	103	4,418	42.89	
4. Jaso	n Bloom	1	1995-98	181	7,743	42.78	
	Keller		1983-86	252	10,737	42.60	
	e Bauer		1973-74	131	5,556	42.41	
	Rogers		2012-15	124	5,223	42.12	
T D							
Team Pun PUNTS	ung:						
PUNIS	No.					Year	
Game	17	vs. Mo	ntana		11/2	2/1952	
Season	94		1 team		11/2	.2/1332	
		2, 250	2 (00				
GROSS A		E					
	Avg.					Year	
Game	57.7	vs. Cole (3-173	orado State		10/20/2017		
(5 or mor	e) 54.2		orado State		10/2	9/1993	
(5 01 11101	C) 54.2	(6-325			10/2	.5/ 1555	
Season	47.3		7 team				
Jeason	47.5	(67-3,1					
		(/-					
NET AVE	RAGE						
	Avg.					Year	
Game	64.6		orado State	2	10/2	0/2017	
		(3-194					
Season	42.1		9 team				
		(60-2,5	27 yards)				
1.0 01	: .1		lake.		. L'		
Indi	VIC	ובוו	INTAI		ntior	16.	

# <u>Individual Interceptions:</u>

INTERC	FDTIC	- ONS	
Game	4	Sharay Fields vs. New Mexico St.	9/29/1979
	3	Gabriel Fulbright vs. San Diego St.	10/18/200
	3	Jay Morrison vs. San Jose State	11/1/1969
	3	Eddie Stokes vs. Montana	10/26/196
	3	Chuck Roberts vs. Montana	10/24/195
Season	10	Sharay Fields	197
Career	15	Jay Morrison	1969-7
	15	Randy Rich	1972-7
YARDS			
Game	102	Mark Koskovich vs. New Mexico State	197
Season	172	Stan Quintana	196
Career	232	Stan Quintana	1963-6
INTERC	EPTIO	NS (Season)	
1.	10	Sharay Fields	197
2.	9	Jay Morrison	196
3.	7	Max Hudspeth	197
	7	Doug Smith	197
5.	6	Chuck Roberts	195
	6	Jay Morrison	197
	6	Ron Wallace	197
	6	Randy Rich	197
	6	Ramos McDonald	199
	6	Stephen Persley	200
	6	Brandon Payne	200
		NS (Career)	
1.	15	Jay Morrison	1969-7
	15	Randy Rich	1972-7
3.	14	Sharay Fields	1978-8
	14	Gabriel Fulbright	2002-0
5.	12	Chuck Roberts	1957-5
	12	Ron Wallace	1973-7
	12	Max Hudspeth	1974-7

3	0.	11	Ray Hornfeck	1981
1		11	Ramos McDonald	1996
	INITEDOS	DTIONS (		
ì	1946		year-by-year) rock/Fred Doar/Rudy Krall	
i	1947		rock/Virgil Boteler	
	1948	Five wit		
	1949	Six with		
	1950		randenburg	
	1951	William		
3	1952 1953	Larry W Larry W		
	1954	Joe Lync		
	1955	Apodaca	a/Hughes/Pribble	
ì	1956	Dick Pril		
	1957 1958	Chuck R Chuck R		
	1959	Chuck R		
	1960	Jim Cror		
	1961	Jay McN		
	1962		tie/Hampton/Jensen/Ottmann	
	1963 1964	Stan Qu	elly/Eddie Stokes	
ì	1965		intana/Charles Harrison	
	1966	John Par		
	1967	Rick Ma		
	1968		dricks/Dennis Bryant	
	1969 1970	Jay Mor Jay Mor		
	1971	Fred Rat		
	1972	Randy R	lich	
	1973	Ron Wa		
	1974 1975	Randy R Randy R		
	1976	Max Hu		
	1977	Max Hu		
	1978	Doug Sn		
	1979	Sharay F		
	1980 1981		Fields/Tracy Mount ohnson/Sedillo/Simpson	
	1982	Ray Hor		
	1983	Steve Sa	nuter	
	1984		nfeck/Nick Johnson	
	1985 1986	Apodaca/ Thomas	Henson/Reina/Stevenson/Umdenstock	
	1987	Troy Cle		
	1988	Darius H		
	1989		Levingston	
	1990	Mike Go		
	1991 1992	Eric Jack	utler/Martin/Mateialona/McKinley/Wilson	
	1993	Eric Jack		
	1994	Art Cele		
	1995		e/Johnson/McGarrahan	
	1996 1997		McDonald McDonald	
	1998		Bernard/Chad Smith	
	1999	Rantie H		
	2000	Walter E		
	2001	Stephen		
	2002		Moss/Brandon Ratcliff Fulbright/Brandon Ratcliff	
	2004	Brandor		
	2005		Fulbright	
ì	2006		e Wright	
	2007 2008	Glover C	e Wright	
	2009		Enriquez	
	2010	Bubba F		
	2011	Dante C	aro/Zach Dancel/Carmen Messina	
	2012		Berry/Dallas Bollema	direct 1
	2013 2014	Tevin New Cransto	man/Dante' Caro/Dallas Bollema/SaQwan E	uwards
	2014	Cransto		
į	2016		Ocasio/Ryan Santos	
	2017	Jacob Gi	irgle	
	2018	Marcus	Hayes/Evahelotu Tohi	

### **INTERCEPTION RETURNS (Longest)**

	Yds.	Player	Year
1.	100	Bob Johnson vs. Wyoming	10/19/1974
2.	99	Ray Hornfeck vs. Air Force	10/2/1982
	99	Brian Braziel vs. UTEP	11/23/1996
4.	95	M. Nelson vs. Montezuma College	10/6/1928
5.	94	Bill Pegue vs. New Mexico State	10/7/1950
6.	91	Jake Rothschiller vs. Abilene Christian	9/2/2017
7.	90	Gene Brock vs. UTEP	10/23/1948
	90	Stan Quintana vs. Wyoming (no TD)	10/31/1964
9.	88	Quincy Black vs. BYU	10/18/2006
10.	85	Poe Corn vs. New Mexico Mines	10/18/1930

Erin Austin/De'John Rogers/Jerrick Reed II/Alex Hart

Tea	ım lı	nterceptions	•	1990		Nate Morris Kim McCall	112 115	1999		Casey Tisdale Brian Johnson	6.5 9.5
100	1011 1	itterceptions	•	1992		Calvin Carr	101	2000		Gary Davis	8.0
INTER	CEPTION	S		1993	A CONTRACTOR	Ray Wilson	151	2002		Daniel Kegler	7.0
	No.	-t Nov. Marrian Ctata	Year	1994		Blake Irwin Daniel Johnson	131 120	2003		Daniel Kegler Fola Fashola	7.5 8.0
Game		at New Mexico State at San Diego State	9/15/2018 10/28/2003	1996		Blake Irwin	118	2005		Cody Kase	5.5
		at San Diego State	10/12/1991	1997		Blake Irwin	108	2006		Tyler Donaldson	5.0
		at Memphis	11/22/1986	1998		Brian Urlacher	178	2007		Michael Tuohy	6.0
		at Montana vs. Colorado State	10/24/1959 11/15/1952	1999		Brian Urlacher Mike Barnett	154 83	2008		Herbert Felder Johnathan Rainey	7.5 9.5
		at Wyoming	10/28/1950	2001		Gary Davis	100	2010		Jaymar Latchison	2.0
	5	vs. Kansas State	11/23/1946	2002		Charles Moss	105	2011		Carmen Messina	3.0
Season	28	by 1970 team	Statement in Statements	2003		Daniel Gawronski/Billy Stroth Fola Fashola	ner 100 97	2012 2013		Jacori Greer Brett Bowers	5.0 6.0
INTERC	EPTION	VARDS		2004		Mike Mohoric	85	2013		Nik D'Avanzo	4.5
	Yds.	IANDS	Year	2006		Quincy Black	114	2015		Maurice Daniels	5.5
Game		at New Mexico State	9/15/2018	2007		lan Clark	79	2016		Garrett Hughes	6.5
Season	381	by 1964 team		2008		Clint McPeek Carmen Messina	105 162	2017 2018		Emmanuel Joseph Rhashaun Epting	2.5 5.5
INTERC	EPTIONS	FOR TOUCHDOWNS		2010		Carmen Messina	115	2019		Jacobi Hearn	6.0
	TDs		Year	2011		Carmen Messina	142	19.19			
Game		vs. Wyoming	10/6/2001	2012		Dallas Bollema	89 99	lea	am I	<u> </u>	
Season	4	by 1982 and 2006 teams		2013		Dakota Cox Dakota Cox	116				
Ind	hivid	ual Tackles:		2015		Dakota Cox	97	SACKS			V
IIIu	iiviu	uai iackies.		2016		Dakota Cox	91	Game	No	vs. Utah	Year 11/12/2005
SEASOI	N TACKLE			2017		Jake Rothschiller	76	Gaine	g		11/30/2002
SEA30.	No.	Player	Year	2018		Stanley Barnwell, Jr. Alex Hart	76 82			vs. UTEP	9/1/2001
1.	178	Brian Urlacher (FS)	1998	-515					9	vs. BYU	9/6/1980
2.	176 162	Dave Thompson (LB) Mike Forrest (LB)	1976		, GAME			Season	1 52	in 1982	
3.	162	Carmen Messina (LB)	1978 2009	No.	Play		Year 0/24/1000	Jeason		in 1981	
5.	157	Houston Ross (LB)	1970	4		i Bell vs. Akron nael Tuohy vs. New Mexico State	9/24/1988			in 2000	
6.	154	Brian Urlacher (FS)	1999		IVIICI	idel radily vs. New Mexico State	3/3/2000			in 1978	
7.	152	Johnny Jackson (LB)	1981	SEASC	N SACKS				45	in 1983	
8. 9.	151 150	Ray Wilson (FS) Houston Ross (LB)	1993 1969	1	No.	Player	Year	SEASO	N TACKLI	E FOR LOSS (includes sacks)	
10.	148	Tuli Mateialona (LB)	1993	1.	17.0 15.0	Robin Cole Johnny Jackson	1975 1982		No.	Player	Year
				3.	14.5	Jesse Becton	1992	1.	24.0	Charlie Baker	1978
CAREEI	R TACKLES		Vacus	4.	14.0	Johnny Jackson	1981	2.	22.0 21.0	Johnnie Jackson Robert Rumbaugh	1982 1977
1.	No. 483	Player Johnny Jackson (LB)	Years 1981-84	5.	13.0	Bob Shupryt	1980	3.	21.0	Johnny Jackson	1981
2.	474	Blake Irwin (LB)	1994-97	6.	12.0 12.0	Charlie Baker Steve Vaipulu	1978 1990		21.0	Jesse Becton	1992
3.	454	Carmen Messina (LB)	2008-11	8.	11.0	Ryan Taylor	1997	6.	20.0	Charlie Baker	1979
4.	442	Brian Urlacher (LB/FS)	1996-99	9.	9.5	Brian Johnson	2000		20.0	Steve Vaipulu Gary Davis	1990 2001
5. 6.	406 403	Robin Cole (DE) Dakota Cox (LB)	1973-76 2013-16		9.5	Johnathan Rainey	2009	9.	19.0	John Wingate	1994
7.	394	Dave Thompson (LB)	1974-76	CARE	R SACKS			10.	18.0	Buddy Billingsley	1993
8.	389	Jimmie Carter (DE)	1980-83	0	No.	Player	Years		D =4 61/11	FOR LOSS (*	
9. 10.	371 362	Houston Ross (LB)	1969-71	1.	44.0	Johnny Jackson	1981-84	CAREE	No.	FOR LOSS (includes sacks) Player	Years
10.	353	Mike Forrest (LB) Charlie Baker (DE)	1976-79 1976-79	2.	36.0 30.0	Robin Cole	1973-76	1.	68.0	Johnny Jackson	1981-84
12.	342	Daniel Johnson (LB)	1993-96	3.	30.0	Charlie Baker John Bell	1977-79 1987-90	2.	64.0	Charlie Baker	1977-79
13.	335	Ray Hornfeck (S)	1981-84	5.	20.5	Michael Tuohy	2004-07	3.	53.0	John Bell	1987-90
14. 15.	328 319	Herm Fredenburg (LB) Randy Rich (S)	1969-71 1972-75	6.	20.0	Jimmie Carter	1980-83	5.	44.0 39.0	Robert Rumbaugh Jimmie Carter	1976-78 1980-83
16.	317	Nick Speegle (LB)	2001-04	7. 8.	19.0 17.0	John Wingate Robert Rumbaugh	1994-97 1977-79	6.	38.0	Michael Tuohy	2004-07
17.	316	Scott McGarrahan (S)	1994-97	9.	16.0	Daniel Kegler	2001-03	7.	38.5	Nick Speegle	2001-04
	316	Billy Austin (S)	1994-97	10.	15.5	Jesse Becton	1991-92	8.	36.0 36.0	Robin Cole Blake Irwin	1973-76 1994-97
19. 20.	302 301	John Bell (DT) Robert Rumbaugh (DT)	1987-90 1974-76					10.	34.5	Daniel Kegler	2001-03
20.	301	Nobelt Numbaugh (D1)	1374 70	Year	(Year-By-	Year) Player	No.		34.5	D.J. Renteria	2000-03
	S (Year-b			1972		Steve Bradshaw	7.0	TACI		CC (Veer by	alsa)
Year		Player Paul Smith	No.	1973		Don Hubbard	5.0	Year	E FUR LO	SS (Year-by-year; includes sa Name	cks) No.
1965 1966		Paul Smith Paul Smith	83 81	1974		Robin Cole	9.0	1977		Robert Rumbaugh	21.0
1967		Paul Smith	95	1975 1976		Robin Cole Robin Cole	17.0 7.0	1978		Charlie Baker	24.0
1968		Scotty Oliver	72	1977		Charlie Baker	9.0	1979		Charlie Baker	20.0
1969		Houston Ross Ho uston Ross	150	1978		Charlie Baker	12.0	1980 1981		Bob Shupryt Johnny Jackson	17.0 21.0
1970 1971		Herm Fredenberg	157 132	1979 1980	Charter Land	Charlie Baker	9.0	1982		Johnny Jackson	22.0
1972		Pat Rogers	111	1980		Bob Shupryt Johnny Jackson	13.0 14.0	1983		Johnny Jackson	13.0
1973		Randy Rich	111	1982		Johnny Jackson	15.0	1984		Johnny Jackson	12.0
1974		Robin Cole	96	1983		Johnny Jackson	7.0	1985 1986		Bob Umdenstock Phillip Vaughan	15.0 10.0
1975 1976		Robin Cole Dave Thompson	101 176	1984		Johnny Jackson	8.0	1987		Brian McCabe	13.0
1977		Charlie Baker	135	1985 1986		Bob Umdenstock Phillip Vaughan	5.0 4.0	1988		John Bell	14.0
1978		Mike Forrest	162	1987	de la la	Torry Edwards	8.0	1989		John Bell	17.0
1979		Mike Forrest	113	1988		John Bell	10.0	1990 1991		Steve Vaipulu Kim McCall/Alex Stowell	20.0 9.0
1980 1981		Bob Shupryt Johnny Jackson	112 152	1989	-	John Bell	8.0		d sacks h	egin to be credited as a half s	
1982		Johnny Jackson	127	1990	-	Steve Vaipulu Steve Green	12.0 5.0	1992		Jesse Becton	21.0
1983		Johnny Jackson	117	1991	A STATE	Jesse Becton	14.5	1993		Buddy Billingsley	18.0
1984		Brent Henson	105	1993		Buddy Billingsley	7.0	1994 1995		John Wingate Corbin Epps	19.0 14.0
1985 1986		Donny Gassoway Tom Cole	101 124	1994	1	John Wingate	8.0	1995		Blake Irwin	14.0
1987		Kirk Allen	92	1995 1996	de la la company	Corbin Epps Chris Carroll	6.0 6.0	1997		Ryan Taylor	17.0
1988		John Bell	90	1997		Ryan Taylor	11.0	1998		Jason Purvis	13.0
1989		Nate Morris	109	1998		Jason Purvis	5.0	1999	THE R	Mike Barnett Mike Barnett	10.0 17.0
TO		The state of the s	THE PARTY OF THE PARTY OF	Section 1	The state of the				Marrow	ASSAULT THE RESERVE OF THE PERSON OF THE PER	ALIES STATE OF THE PARTY OF THE

2001		Cary Davis	20.0	1 2001		Terrell Golden	2	1 2006		OJ Swift	3
2001 2002		Gary Davis Daniel Kegler	20.0 16.0	2001		D.J. Renteria	4	2006		lan Clark/Herbert Felder	
	TFLs begin	n to be credited as a half TFL (0.5)		2003		Bazinet/Kincaid/Strother	2	2008		Zach Arnett	2 6
2003		Zach Rupp	17.0	2004		Josh Bazinet/Fola Fashola	4	2009		Tray Hardaway	3
2004		Fola Fashola	14.5	2005		Harris/Kase/Malone/Thompson/Tuohy		2010		Joe Stoner	4
2005 2006		Cody Kase Tyler Donaldson/Michael Tuohy	11.5 9.0	2006		Tyson Ditmore/Major Mosley OJ Swift	2	2011 2012		Joseph Harris Matt Raymer	4
2007		Tyler Donaldson	15.5	2007		Jaymar Latchison/Carmen Messina	2	2012		Brett Bowers	3
2008		Herbert Felder	12.5	2009		Kendall Briscoe/Clint McPeek	2	2014		David Guthrie/Tevin Newman/Kimmie Cars	
2009		Johnathan Rainey	15.5	2010		Joe Stoner	3			Javarie Johnson/Donnie White/Donnie Dur	ican/Tre'Von Roy/
2010		Spencer Merritt	6.5	2011		Zoey Williams	2			David Anaya/Garrett Hughes	1
2011 2012		Carmen Messina	12.5 8.0	2012 2013		Joe Stoner	3	2015 2016		Daniel Henry	2 2
2012		Jacori Greer/Matt Raymer Brett Bowers	9.0	2013		SaQwan Edwards Nik D'Avanzo/David Guthrie	2	2016		Daniel Henry Jake Rothschiller	2
2014		Brett Bowers	9.5	2015		Reece White/Daniel Henry	2	2018		Evahelotu Tohi/Brandon Shook	
2015		Maurice Daniels	12.5	2016		Nik D'Avanzo/Lee Crosby/Alex Hart/				Baker/Willie Hobdy, Jr.	
2016		Nik D'Avanzo	9.0			Bijon Parker/Steven Romero		2019		Erin Austin	3
2017		Jake Rothschiller/Austin Ocasio/		2017		Jake Rothschiller	3	CEACO	N DACC	E DROVEN UD	
2018		Kene Okonkwo Rhashaun Epting	6.0 8.5	2018		Adebayo Soremekun De'John Rogers	3 2	SEASOI	N PASSI	ES BROKEN UP Player	Year
2019		Alexander Vainikolo	11.5	2013		De John Rogers	2	1.	17	Brandon Payne	2004
				SEASO	N FUMI	BLES CAUSED		2.	16	George Oakes	1972
Indi	ividu	al Defensive Ma	rks:		No.	Player	Year	3.	14	Eric Jack	1993
-				1.	7	Charlie Baker	1978		14	Steve Bradshaw Marcus McDavid	1973
SEASON	N FUMBLES	RECOVERED		2.	6	Steve Vaipulu Zach Arnett	1990 2008	5. 6.	13 12	Glover Quin	1998 2006
	No.	Player	Year	4.	5	Robin Cole	1975	0.	12	Stephen Persley	2000
1.	7	Steve Bradshaw	1972		5	Charlie Baker	1979		12	Larry Dibbles	1971
2.	5 5	Robin Cole Tom Cole	1975 1984		5	John Bell	1990	9.	11	D'Angelo Ross	2017
	5	Charles Butler	1994		5	Alex Stowell	1991		11	Nias Martin	2016
5.	4	Rob Winter	1970		5	Brian Urlacher	1999		11	Destry Berry	2012
	4	Mark Rupcich	1974	9.	4	Robert Rumbaugh Johnny Jackson	1978 1984		11 11	Glover Quin Stephen Persley	2008
	4	Roark Shirley	1979		4	Kim McCall	1984		11	Tim Westcott	1977
	4	Greg Azar	1981		4	Eric Jack	1993			Tim Westeble	15//
	4	Ray Hornfeck	1984		4	Josh Bazinet	2004	CAREER	RPASSE	S BROKEN UP	
	4	Eric Jack D.J. Renteria	1993 2002		4	Joe Stoner	2010		No.	Player	Years
	4	Josh Bazinet	2002		4	Joseph Harris	2011	1.	31	Glover Quin	2006-08
	4	Fola Fashola	2004		4	Matt Raymer	2012	2.	29	Stephen Persley	1998-01
				CAPEE	D ELINAE	BLES CAUSED		3.	28 28	Steve Bradshaw Eric Jack	1971-73 1990-93
CAREER		RECOVERED		CAREE	No.	Player	Year	5.	26	Ray Hornfeck	1981-84
	No.	Player	Years	1.	12	Charlie Baker	1977-79	6.	25	Walter Bernard	1997-00
1. 2.	9	Steve Bradshaw	1971-73 1976-78	2.	11	Brian Urlacher	1996-99		25	DeAndre Wright	2005-08
۷.	8	Mark Koskovich Jimmie Carter	1980-83	3.	9	Robert Rumbaugh	1976-78	8.	21	Billy Austin	1994-97
	8	Ray Hornfeck	1981-84		9	Johnny Jackson	1981-84		21	Brandon Payne	2003-04
	8	Tom Cole	1983-86		9	Eric Jack	1990-93	10.	19	George Oakes	1970-72
	8	Eric Jack	1990-93	6.	7	Damon Burrest Billy Austin	1992-94 1994-97		19 19	Max Hudspeth James Bell	1974, '76-78 1978-79, '81
	8	Joe Stoner	2009-12		7	Carmen Messina	2008-11		19	Marcus McDavid	1996-99
8.	7	Jerry Buckner	1968-70	9.	6	Mike Forrest	1976-79		19	Blake Ligon	2005-08
	7	Robin Cole	1973-76		6	Bob Shupryt	1977-80				
	7	Charlie Baker Johnny Jackson	1977-79 1981-84		6	John Bell	1987-90			N UP (Year-by-Year)	
	7	Charles Bulter	1992-94		6	Steve Vaipulu	1989-90	Year		Name	No.
					6	Roston Thomas	1992-95 1994-97	1967 1968		Joe Presente William Shaw	8
FUMBL		RED (Year-by-Year)		The L	6	Scott McGarrahan Daniel Kegler	2001-03	1969		Rod Wallace	5
Year	Nar		No.		6	Zach Arnett	2005-08	1970		Houston Ross	7
1967 1968		z Esmiol ry Buckner	3		6	Joe Stoner	2009-12	1971		Larry Dibbles	12
1969		her/Buck/Buckner/Savale	2					1972		George Oakes	16
1970		Winter	4		ES CAU	SED (Year-by-Year)		1973		Steve Bradshaw	14
1971		nald Dugan/Dan Fitzgerald	2	<b>Year</b> 1977		Name Robert Rumbaugh	No.	1974 1975		Tim Westcott Randy Rich	3 6
1972		ve Bradshaw	7	1977		Charlie Baker	7	1975		Robin Cole	5
1973		ldy Rich	3	1979		Charlie Baker	5	1977		Tim Westcott	11
1974 1975		rk Rupcich oin Cole	4 5	1980		Bob Shupryt	3	1978		Max Hudspeth/Mark Koskovich	7
1975		pert Rumbaugh/Dave Thompson	3	1981		Johnny Jackson	3	1979		Bell/Fields	6
1977		okey Turman	3	1982		Chancellor/Jackson/Johnson	2	1980		Frank Sedillo	5 9
1978		rlie Baker/ Mark Koskovich	3	1983 1984		Jimmie Carter Johnny Jackson	3 4	1981 1982		Frank Sedillo Ray Hornfeck	10
1979		irk Shirley	4	1985		Eight with	1	1983		Nick Johnson	7
1980		ey Chancellor	2	1986		Seven with	1	1984		Wendell Jones	5
1981 1982		g Azar rk Eastham	4	1987		Brett Heber	2	1985		Anthony Stevenson	10
1983		ler/Jackson/Mello	3	1988		Four with	1	1986		Bob Umdenstock	10
1984		n Cole	5	1989		Nate Morris	2	1987		Danny Lara	6
1985	Ton	n Bradford/Devin Cooper	2	1990 1991		Steve Vaipulu Alex Stowell	6 5	1988 1989		Darius Harris Jon Thompson	7 5.
1986	Ton	n Cole/Donny Gassoway	3	1991		Damon Burrest	3	1989		Nate Morris	9
1987		/ Orrison	3	1993		Eric Jack	4	1991		Eric Jack	6
1988		/Everett/Vaughan	2	1994		Art Celestine/Roston Thomas	3	1992		Eric Jack	4
1989 1990		l Logan/Nate Morris I Logan	3	1995		Terrence Sharper	3	1993		Eric Jack	14
1990		r with	3	1996		Chris Carroll/Scott McGarrahan	2	1994		Art Celestine	8
1992		ler/Mateialona/Wilson	2	1997		Brian Urlacher	3	1995		Scott McGarrahan	7
1993		Jack	4	1998 1999		Moten/Purvis/Urlacher Brian Urlacher	3 5	1996 1997		Davis/McGarrahan/Stanton Billy Austin	5. 7
1994		rles Butler	5	2000		B. Johnson/Moten/Persley/Ratcliff		1997		Marcus McDavid	13
1995		Celestine/Terrence Sharper	2	2001		Kegler/Moss/Renteria	2	1999		Walter Bernard/Brian Urlacher	7
1996		Borchers	2	2002		Golden/Hall/Speegle/Strother	2	2000		Stephen Persley	12
1997 1998		ke Irwin ey Tisdale	3	2003		Daniel Kegler	3	2001		Stephen Persley	11
1998		ey risdale an Urlacher	3	2004		Josh Bazinet	4	2002		David Crockett	7
2000		nett/M. Konte/Morrison	2	2005		DeAndre Wright	2	2003		Gabriel Fulbright	6
Christian Charles	2-100 ATTS THE		CONTRACTOR OF	THE PERSON NAMED IN	All Street Bar	· · · · · · · · · · · · · · · · · · ·	STATE OF THE PARTY.	NOTES TO BE	A STATE OF	The second secon	

2004 2005 2006 2007 2008 2009	Brandon Payne Quincy Black Glover Quin DeAndre Wright Glover Quin Frankie Solomon
2005 2006 2007 2008 2009	Quincy Black Glover Quin DeAndre Wright Glover Quin
2006 2007 2008 2009	Glover Quin DeAndre Wright Glover Quin
2007 2008 2009	DeAndre Wright Glover Quin
2008 2009	Glover Quin
2009	
	Frankia Calaman
2010	Frankle Solomon
2010	Spencer Merritt
2011	Destry Berry
2012	Destry Berry
2013	David Guthrie/Cranston Jones
2014	SaQwan Edwards
2015	Nias Martin
2016	Nias Martin
2017	D'Angelo Ross
2018	D'Angelo Ross/Jalin Burrell/Bijon Parker
2019	De'John Rogers
Tean	n Defensive Marks

FEWEST	POINT	S ALLOWED	
	Tot.		Year
Season	24	in 8 games	1927
FIRST D	owns	ALLOWED	
error de la companya	FDs		Year
Game	0	by Montezuma College	10/11/1924
Season	82	by 1940 team	
RUSHIN	G ATTE	MPTS	
	Atts.		Year
Game	18	by New Mexico State	9/27/2008
	18	by BYU	11/14/1970
Season	348	by 1941 team	
RUSHIN	G YARD	os	
	Tot.		Year
Game	-96	by BYU	11/14/1970
Season	1,031	by 1952 team	
RUSHIN	G AVER	AGE	

	Avg.		Year
Game	-5.3	BYU	11/14/1970
		(18 att., -96 yards)	
Season	2.4	by 1952 team	

Per Ga	me, Seaso	on	
	86.1	by 2003 team (5th in NCAA) (1,119 yards in 13 games)	2003

PASS COM	MPLET	IONS
	No.	Year
Game	0	four times; last time, Montana 11/17/1962
Saason	11	hy 1948 team

	No.		Year
Game	1	by Utah State	10/15/1960
Season	113	by 1948 team	
PASSING	YARD	S	
	NIa		Vanu

0 five times; last time, Rice

703 by 1940 team

TD PASS	ES	
140	No.	Year
Season	3	1947, 1952 and 1962
PASS CO	MPLETION PERCEN	TAGE
	Pct.	Year
Season	.374 49 of 131	1941
TOTAL P	LAYS	
SERVICE L	TDe	Veen

Gaine	54	NOI THEITI ATIZOTIA	9/21/1940
Season	479	by 1941 team	
PER PLAY	AVER	AGE	
	Avg.		Year
Game	1.1	UTEP	11/12/1983
Season	3.3	by 1952 team	

7	204.3 by 1940 te	am
PUNTS B	LOCKED	
	Blk.	Year
Season	5	2000
	4	2001
	3	1940, 1948 and 1979

	No.	Year Year
Game	1	many times, last vs. New Mexico State 10/3/2015
Season	3	2002

# **Opponent Defensive Marks:**

FUMBLES			
	No.		Year
Game	9	by Fresno State	11/8/1947
Season	45		1954
FUMBLES	LOST		
The second second	No.	2000年 - 2000年 - 1000年 -	Year
Game	6	by Utah State	9/29/1956
	6	by UTEP	10/22/1949
Season	27		1954
PENALTIES	S		
	No.		Year
Game	15	by five; last time-Colorado State	11/11/1978
Season	102		1978

No.		Year
Game	187 by Arizona	11/4/1967
Season	1,018	1967

PUNTS				
1 The Value of the Land	No.			Year
Game	13	by three;	last time - UTEP	11/12/1983
Season	88			1952
de la company de				

	PUNTING AVERAGE Avg.	Year
Game	19.4 by Montana (5 for 97)	11/6/1954
Season	32.9	1956
RUSHING	DEFENSE	

	Yds.	Opponent	Year
1.	-96	BYU	11/14/1970
2.	-64	New Mexico State	9/1/1990
3.	-61	UTEP	10/1/1955
1.	-57	Denver	11/8/1952
5.	-53	UTEP	9/1/2001
5.	-32	New Mexico State	10/9/1948
7.	-24	San Diego State	11/19/1983
3.	-19	Utah State	9/12/1998
Э.	-18	UTEP	11/12/1983
0.	-14	Central Florida	9/14/1996
1.	-5	San Diego State	10/3/1981
	-5	Northern Arizona	9/21/1946

1

10/18/1997

PASS	DEFENSE		
	Yds.	Opponent	Year
1.	0	Rice	10/18/1997
	0	Montana	11/17/1962
	0	UTEP	10/6/1962
	0	Montana	10/4/1958
	0	BYU	11/30/1957
6.	1	Air Force	10/23/2008
7.	5	New Mexico State	11/2/1974
8.	6	UTEP	10/22/1949
9.	7	Wyoming	10/18/1952
10.	8	Air Force	11/2/1991
	8	Iowa State	9/30/1967
	8	Wyoming	9/24/1960
	8	Wyoming	10/25/1958

	8	Wyoming	10/25/1958
TOTA	L DEFENS	E	
	Yds.	Opponent	Year
1.	5	UTEP	10/1/1955
2.	45	Northern Arizona	9/21/1946
3.	61	New Mexico State	10/9/1948
4.	70	UTEP	11/12/1983
5.	73	Hawai'i	11/20/1964
6.	74	Mississippi Valley State	9/5/2015
6.	86	Northern Arizona	9/23/1950
7.	87	Denver	11/8/1952
8.	90	Colorado State	9/24/1955
9.	98	UTEP	10/6/1962
10.	101	San Diego State	11/22/1980
		The state of the s	

## Miscellaneous:

LONGEST UNBEATEN STREAK 13 Nov. 13, 1926 - Oct. 6, 1928 (11 wins, 2 ties) LONGEST WINNING STREAKS

Nov. 5, 1927 - Oct. 6, 1928 Oct. 16, 1982 - Sept. 3, 1983 Nov. 5, 1983 - Sept. 29, 1984 Nov. 23, 1996 - Oct. 11, 1997

six times; last Oct. 10, 1970 - Nov. 14, 1970

### LONGEST WINNING STREAK, HOME GAMES

12 Oct. 2, 1926 - Oct. 13, 1928

### LONGEST WINNING STREAK, ROAD GAMES

6 Nov. 14, 1981 - Nov. 6, 1982 Oct. 2, 1964 - Nov. 20, 1964 Sept. 16, 1978 - Nov. 4, 1978 4 Nov. 2, 1996 - Oct. 11, 1997 4 Oct. 16, 2004 - Sept. 10, 2005

### LONGEST LOSING STREAKS

21 Sept. 23, 1967 - Sept. 27, 1969 Oct. 23, 2008 - Nov. 14, 2009 12 Sept. 5, 1987 - Sept. 3, 1988 Nov. 13, 2010 - Nov. 5, 2011 Oct. 13, 1990 - Sept. 21, 1991 Nov. 28, 2009 - Oct. 30, 2010

### TIMES UNM SHUTOUT/OPPONENTS SHUTOUT

### LONGEST UNM SCORING STREAK 121 games from 1973-83

LONGEST SCORING STREAK BY OPPONENTS 216 games from 1984-2002 (current 49 - through 2018)

LONGEST SCORELESS STREAK BY UNI	M
4 games	1955

### LONGEST RUN WITH FUMBLE

97. Pete McDavid vs. Northern Arizona 11/26/1936

### LONGEST RUN-LATERAL

85, Bill Dwyer-Steve Reynolds vs. Colorado College 10/7/1938

### LONGEST PASS-LATERAL

11/17/1951 70, Bob Arnett-Weldon Hunter vs BYU

FUMBLES	•		
	No.		Yea
Game	10	vs. Wyoming	10/18/1952
Season	51	by 1972 team	

### **FUMBLES LOST**

	No.		Year
Game	7	vs. Montana	10/24/1953
Game Season	30	by 1972 team	

### PENALTIES (Number)

	No.		Year
Game	17	vs. UTEP	9/1/2001
	17	vs. Hawai'i	11/18/1982
Fewest, Ga	me 0	at Air Force	11/10/2018
Season	120	hy 1982 team	

### PENALTIES (Yards)

	(		
	No.		Year
Game	163	vs. San Diego State	10/3/1981
Season	1 029	by 1978 team	

### SINGLE SEASON TURNOVERS (Fewest)

	LE SERSON TOMICO VERS (TENESC)	
No.	Year	
12	(5 fumbles, 7 interceptions)	1996
14	(10 fumbles, 4 interceptions)	2012
14	(9 fumbles, 5 interceptions)	2013
14	(8 fumbles, 6 interceptions)	2016
17	(8 fumbles, 9 interceptions)	1993

ING	LE SEASON TURNOVERS (Most)	
No.	Year	
46	(29 fumbles, 17 interceptions)	1974
46	(26 fumbles, 20 interceptions)	1984
45	(23 fumbles, 22 interceptions)	1980
43	(17 fumbles, 26 interceptions)	1950
43	(16 fumbles, 27 interceptions)	1967
43	(25 fumbles, 18 interceptions)	1977



		First	Rushing	Passing	Total	Scoring	Punting	Punt	Kickoff	Int.	Penalties	Fumbles	Control
<u>Year</u> 1946	12	Oowns 94	Att/Yds 383-1,232	<b>C-A-I-Yds</b> 53-161- <b>32</b> 1,063	2,295	TP-Avg. 100-10.0	No-Avg. 73-40.2	37-448	<b>Returns</b> 38-748	Returns 20-300	No-Yds 58-383	37-9	Sacks
1947	10	124	440-2,142	45-124-15798	2,940	171-17.1	54-34.1	27-265	32-708	13-104	50-399	25-13	
1948	11	AS DESCRIPTIONS				146-13.3							
1949	10	103	479-1,516	49-146-18663	2,179	98-9.8	81-36.2	35-343	53-912	6-93	73-660	36-24	HE WE
1950	10	117	413-1,461	85-215-261,046	2,507	160-16.0	69-32.3	29-289	56-1,291	20-323	57-481	32-17	
1951 1952	11 9	132 98	471-1,729 470-1,416	97-197-141,159 41-127-14677	2,888 2,093	193-17.5 119-13.2	78-39.4 91-37.4	25-320 45-338	44-864 16-316	20-188 17-251	43-345 53-464	26-15 37-13	
1953	9	100	407-1,410	34-99-13370	1,807	154-17.1	55-36.3	28-415	24-493	14-174	45-390	39-22	
1954	10	112	452-1,398	42-124-13584	1,982	151-15.1	51-42.6	22-210	35-750	14-164	52-545	39-26	
1955	10	99	420-1,001	61-140-13696	1,697	61-6.1	49-36.6	19-259	36-734	12-110	56-344	32-21	
1956	10	138	497-1,999	49-133-12903	2,902	177-17.7	54-35.5	22-295	36-781	11-94	63-462	29-17	
1957	10	153	533-2,104	39-109-14508	2,612	140-14.0	46-34.8	10-115	29-584	10-104	39-342	40-21	
1958 1959	10 10	134 167	476-2,114 535-2,899	46-107-7699 44-104-5664	2,813 3,563	204-20.5 260-26.0	54-35.1 50-37.7	20-220 24-243	31-566 30-767	16-175 17-202	60-546 53-500	25-15 23-15	
1960	10	159	491-2,301	51-126-10790	3,091	234-23.4	43-35.6	17-217	24-596	11-154	26-269	29-19	
1961	11	154	503-2,080	33-87-9639	2,625	187-18.7	42-39.3	15-149	36-743	14-226	37-282	29-19	
1962	10	143	527-2,428	25-59-14667	3,095	210-21.0	41-41.0	29-327	35-748	15-210	47-405	24-19	
1963	10	135	460-1,958	36-104-9671	2,629	177-17.7	53-35.8	25-277	27-432	14-278	43-414	25-12	
1964	11	170	550-2,341	50-107-8878	3,219	185-16.8	42-34.6	26-271	23-400	13-381	42-409	41-26	
1965 1966	10 10	142 119	514-2,068 464-1,177	46-146-10667 75-193-15885	2,735 2,062	127-12.7 101-10.1	55-38.7 74-37.4	31-316 27-168	38-856 40-757	10-137 12-46	44-378 64-592	34-19 30-17	
1967	10	173	325-505	193-416-272,491	2,996	152-15.2	77-33.1	32-365	55-1,291	10-134	64-612	25-16	
1968	10	140	505-1,115	94-226-141,132	2,168	120-12.0	83-38.5	23-249	40-874	10-141	65-603	32-21	
1969	10	158	587-1,833	71-174-12979	2,812	158-15.8	74-38.6	21-221	42-869	21-247	52-472	29-18	
1970	10	180	627-3,501	52-124-11665	4,166	291-29.1	60-36.7	24-230	33-578	<b>28</b> -363	88-804	36-26	
1971	11	248	747-4,229	57-115-8919	5,148	341-31.0	58-32.5	23-71	39-816	15-116	82-939	30-20	
1972 1973	11 11	187 210	686-3,085 652-2,800	56-159-11902 74-177-131,289	3,987 4,089	208-18.9 257-23.4	74-38.9 62-43.5	35-262 24-185	38-751 37-699	9-70 12-122	75-649 78-733	<b>51-30</b> 38-20	
1974	11	178	510-1,630	139-295-171,492	3,122	192-17.5	71-40.8	17-107	44-858	17-222	55-438	43-29	
1975	11	235	464-1,662	191-354-142,529	4,191	291-26.5	53-38.6	25-324	35-744	19-296	72-677	37-18	1-17
1976	11	237	645-2,639	103-229-141,634	4,273	229-20.8	65-34.2	31-114	29-557	12-81	79-757	39-21	
1977	12	233	651-2,595	108-231-181,577	4,172	273-22.8	74-38.6	27-325	42-782	11-189	99-997	46-25	38
1978	12	237	647-2,730	141-290-182,077	4,807	284-23.7	70-38.1	36-285	34-760	16-167	94- <b>1,029</b>	43-17	46
1979	12 11	193 235	642-2,332	122-249-171,519	3,851	211-17.6	83-39.9	47-385	39-645	24-309 9-94	100-967	43-19 39-23	24 35
1980 1981	12	195	583-2,036 514-1,252	155-344-222,326 169-381-142,346	4,339 3,598	246-22.4 225-18.8	66-37.8 <b>94</b> -38.7	48-396 31-187	46-851 29-454	16-67	93-919 95-875	39-23	51
1982	11	225	564-2,998	117-237-121,824	4,822	374-34.0	67-42.3	29-136	21-326	16-348	<b>120</b> -979	22-15	53
1983	12	210	607-2,494	120-228-131,631	4,125	239-19.9	70-41.9	37-157	14-222	9-58	97-842	33-14	45
1984	12	217	622-2,472	103-229-201,774	4,246	251-20.9	69-41.7	29-188	44-709	6-34	94-862	48-26	34
1985	11	260	519-1,920	194-395-243,245	5,165	289-26.3	57-41.6	10-58	49-799	14-107	82-709	28-12	24
1986	12	271 213	541-2,404 302-739	204-356-132,865	5,269	317-26.4	60-43.3	14-87	51-973	13-90	58-484	46-17 32-13	35 36
1987 1988	11 12	192	408-1,010	284-514-273,230 193-397-202,336	3,969 3,346	209-19.0 170-14.2	84-40.7 87-40.6	24-201 26-131	54-1,020 61-1,165	10-91 12-42	87-711 86-738	27-15	24
1989	12	264	411-1,072	290-532-223,732	4,804	298-24.8	72-38.9	38-166	54-1,199	16-207	89-804	36-19	29
1990	12	245	421-1,096	237-510-233,221	4,317	279-23.3	80-41.4	33-195	57-1,073	14-258	96-936	36-15	43
1991	12	235	353-926	246-518-243,584	4,510	240-20.0	66-40.2	17-92	62-1,120	13-109	61-508	29-16	27
1992	11	206	450-1,722	173-323-132,368	4,090	247-22.5	52-39.1	29-239	32-739	6-165	64-523	21-10	40
1993 1994	11 12	240 <b>300</b>	471-1,893 526-2,527	189-327-92,648 235-411-123,137	4,541 5,664	335-30.5 401-33.4	53-45.0 50-39.2	19-146 13-67	26-672 33-688	8-180 9-75	64-558 83-725	25-8 21-9	22 31
1995	11	246	516-2,380	164-287-102,223	4,603	256-23.3	42-37.8	19-127	35-947	3-6	67-590	24-8	29
1996	11	245	546-2,692	160-264-72,101	4,793	331-30.1	49-43.3	32-347	23-546	12-286	71-655	12-5	31
1997	13	242	541-2,476	171-289-92,371	4,847	390-32.5	49-43.7	42-288	33-758	16-309	90-763	17-11	36.5
1998	12	228	464-1,669	211-396-192,736	4,405	274-22.8	78-40.2	33-230	55-1,066	8-118	85-749	19-9	26
1999	11	211	442-1,573	198-370-132,226	3,799	240-21.8	66-35.4	30-260	23-450	7-31	51-451	10-5	23
2000	12 11	179 209	556-1,776 508-2,094	120-231-101,423 141-331-172,051	3,199 4,145	229-19.1 304-27.6	88-39.5 72-39.2	<b>51-481</b> 33-3371	26-550 26-613	15-98 15-110	73-630 71-624	20-9 20-8	50 26
2002	14	231	593-2,504	192-352-102,037	4,541	341-24.4	82-39.8	34-382	41-803	15-277	101-856	29-16	38
2003	13	261	616-2,730	161-307-142,477	5,207	391-30.1	72-39.0	39-341	38-724	13-137	90-783	20-10	39
2004	12	193	526-2,147	116-259-121,429	3,576	244-20.3	77-38.9	31-221	31-542	12-73	93-741	21-7	42
2005	11	247	527-2,200	187-311-132,171	4,371	326-29.6	55-38.8	23-188	34-623	15-226	81-618	22-8	36
2006	13	219	433-1,444	204-390-92,676	4,120	284-21.8	71-39.6	28-179	45-923	14-291	65-544	30-14	29
2007 2008	13 12	246 220	503-1,767 540-2,499	253-437-103,070 159-289-141,576	4,837 4,075	321-24.7 253-21.1	74-40.6 61-38.3	37-376 22-339	45-946 36-898	11-137 12-157	86-688 82-694	23-15 19-8	23 21
2009	12	196	361-1,203	268-470-152,581	3,784	196-16.3	67-43.1	19-68	54-1,035	7-31	79-724	23-11	23
2010	12	188	440-1,296	192-365-151,892	3,188	190-15.8	87-39.6	10-23	70-1,648	4-53	79-701	31-16	11
2011	12	187	405-1,358	201-355-82,196	3,554	144-12.0	75-39.1	9-12	63-1,343	3-21	82-582	24-13	10
2012	13	253	688-3,917	79-154-4895	4,812	335-25.8	55-43.1	15-78	40-956	11-233	62-530	30-10	21
2013	12	241	604-3,706	90-177-71,356	5,062	393-32.8	47-45.8	13-60	67-1,608	4-51	44-363	19-9	16
2014 2015	12 13	205 235	586-3,725 638-3,278	76-149-61,069 118-230-141,768	4,794 5,046	332-27.7 389-29.9	57-41.8 68-41.8	12-60 11-58	44-985 38-871	11-151 14-170	52-498 89-840	25-12 18-7	24 30
2016	13	271	688- <b>4,550</b>	96-179-61,359	5,939	477-36.7	54-35.8	22-150	38-864	8-86	82-737	17-8	27
2017	12	211	542-2,825	120-242-141,489	4,314	248-20.7	67-47.3	11-117	43-906	6-162	73-613	26-15	21
2018	12	210	505-1,838	153-288-172,122	3,960	319-26.6	75-43.7	17-330	24-378	9-213	56-569	19-9	26
2019	12	244	501-2,463	163-331-152,340	4,803	267-22.2	60-45.6	24-147	26-627	4-71	81-729	21-11	22
poidtag	e indicate	s school	record										

<u>Y</u> ear	First Downs	Rushing Att/Yds	Passing C-A-I-Yds	Total Offense	Scoring TP-Avg.	Punting No-Avg.	Punt Returns	Kickoff Returns	Int. Returns	Penalties No-Yds	Fumbles Lost	Sacks
1946	101	457-1,745	59-151-20687	2,432	192-19.2	68-35.5	32-453	19-335	<b>32</b> -356	55-456	37-17	
1947 1948	119	398-1,792	50-118-13811	2,603	182-18.2 217-19.7	55-36.3	25-367	29-522	14-272	63-581	33-17	
1949	128	477-2.493	82-167-81,272	3,765	307-30.7	58-36.2	57-604	24-420	19-173	78-722	24-19	
1950	162	504-2,863	71-169-12998	3,861	330-33.0	54-342	48-582	24-710	26-233	75-685	29-18	
1951	183	544-1,999	113-246-161,735	3,734	208-18.9				14-132			
1952	98	425-1,031	68-170-13931	1,962	46-5.1	<b>88</b> -36.3	41-514	24-422	16-132	57-462	36-17	
1953 1954	118 132	406-1,303 441-1,950	64-148-11905 64-167-14847	2,207 2,797	103-11.4 158-15.8	62-34.2 41-33.1	24-157 26-333	26-365 23-458	15-148 13-108	61-511 68-578	37-22 <b>45-27</b>	
1955	139	438-2,134	54-138-11821	2,955	213-21.3	36-35.7	28-261	15-312	15-227	56-488	31-19	
1956	153	452-2,211	73-152-11807	3,018	205-20.5	49-37.3	34-457	31-617	14-214	78-712	33-20	
1957	147	483-1,994	61-148-9753	2,747	144-14.4	44-33.6	19-216	30-524	11-54	51-456	40-23	
1958	150	471-1,823	80-178-15917	2,740	185-18.5	52-36.1	20-138	31-597	7-121	64-472	32-12	
1959 1960	139 162	425-1,786 457-1,998	65-164-16865 83-173-111,140	2,651 3,145	135-13.5 182-18.2	50-37.9 34-37.5	24-170 15-227	45-953 41-779	7-31 10-110	46-374 46-398	27-17 41-25	
1961	159	476-2,017	62-163-141,070	3,087	183-18.3	NA-38.5	18-170	31-638	9-128	31-292	27-15	
1962	116	444-1,505	46-117-15568	2,073	159-15.9	54-37.2	27-345	34-826	14-313	35-275	21-13	
1963	141	450-1,600	74-171-14863	2,463	143-14.3	52-38.1	22-253	35-633	9-49	47-395	21-10	
1964	123	448-1,404	63-156-13912	2,316	90-8.2	66-35.8	18-115	29-571	8-91	53-442	33-16	
1965 1966	168 173	332-1,220 426-1,748	135-264-102,011 123-251-121,713	3,231 3,461	226-22.6 320-32.0	49-38.2 51-37.6	34-260 42-301	29-607 25-389	10-120 15-110	98-421 58-583	25-16 29-17	
1967	181	453-2,110	134-274-102,346	4,456	433-43.3	54-42.7	39-267	33-656	26-403	103-1,018	23-17	
1968	207	534-2,820	105-232-101,466	4,286	403-40.3	50-37.6	46-548	23-445	13-216	94-881	29-16	
1969	202	517-2,551	97-224-211,487	4,038	281-28.1	57-39.4	51-584	37-757	12-142	62-610	28-18	
1970	180	429-1,645	154-310- <b>28</b> 1,932	3,589	222-22.2	53-39.2	29-229	43-986	11-127	74-614	24-14	
1971	223	523-2,277	129-250-151,731	4,008	292-26.5	52-38.8	23-162	47-1,085	8-108	61-535	28-17	
1972 1973	237 216	597-2,908 523-2,056	125-251-91,718 145-285-121,960	4,626 4,017	327-29.7 287-26.1	62-39.0 67-38.7	40-368 33-396	26-588 31-532	11-167 13-150	71-714 81-875	38-22 26-12	
1974	187	576-2,029	103-200-171,507	3,536	263-23.9	59-39.0	40-479	34-762	17-159	77-710	41-22	
1975	234	562-2,180	146-291-192,050	4,230	232-21.1	66-34.1	16-53	32-650	14-145	94-843	32-16	
1976	196	522-1,861	125-268-122,000	3,861	235-21.4	71-39.3	10-92	27-441	14-174	78-751	35-15	
1977	254	<b>659</b> -2,568	126-271-111,880	4,448	339-28.3	69-40.7	28-145	25-376	18-181	86-941	31-16	
1978 1979	215 204	573-2,027 528-1,873	145-284-161,825 144-327-242,118	3,852 3,991	205-17.1 229-19.1	78-41.8 85-39.5	17-145 38-318	29-493 20-363	18-185 17-263	102-966 92-1,001	37-20 28-14	
1980	177	498-2,146	105-236-91,596	3,302	364-33.1	86-42.9	29-401	22-510	22-355	98-1,002	26-12	
1981	184	555-1,534	137-305-161,952	3,486	231-19.3	86-40.1	35-203	22-416	14-67	86-737	44-22	
1982	206	444-1,145	169-377-142,493	3,538	225-20.5	76-40.5	29-317	27-670	12-188	85-879	31-18	
1983	206	545-1,397	156-278-92,190	3,587	233-19.4	79-40.4	40-368	29-669	13-77	87-859	36-18	
1984 1985	229 263	583-2,306 582-2,318	134-261-62,138 182-303-142,826	4,444 5,144	359-29.9 415-37.7	62-42.3 41-38.6	35-308 25-353	34-885 28-543	20-213 24-405	95-880 72-691	34-20 40-17	
1986	314	541-2,309	272-480-133,498	5,807	338-28.2	59-36.5	24-200	40-773	13-185	87-695	30-12	
1987	273	612-3,105	158-275-102,472	5,577	444-40.4	56-38.5	49-562	21-448	27-235	90-687	33-13	
1988	303	599-2,888	192-338-122,884	5,772	518-43.2	48-42.6	44-313	32-668	20-298	95-796	31-11	
1989 1990	232 259	532-2,596 519-1,705	176-328-162,427 215-382-143,473	5,023 5,178	378-31.5 400-33.3	71-38.9 64-39.0	35-353 43-476	41-888 51-982	22- <b>466</b> 24-289	102-988 91-822	32-16 37-21	
1991	309	640- <b>3,783</b>	173-313-132,512	6,295	473-39.4	45-39.2	35-264	43-797	24-269	98-892	43-19	
1992	255	504-2,212	194-327-62,331	4,543	287-26.1	61-37.9	15-97	33-750	13-105	82-696	30-14	28
1993	237	467-2,000	180-327-82,312	4,312	256-23.3	63-38.2	28-147	44-940	9-130	72-574	29-13	25
1994	319	542-2,658	238-374-93,196	5,854	386-32.2	46-40.9	18-60	37-749	12-81	94-767	34-18	15
1995 1996	259 230	483-2,065 435-1,828	180-282-32,664 168-311-122,450	4,729 4,278	303-27.5 280-25.5	42-38.3 55-40.3	17-187 23-223	27-526 19-546	10-49 7-162	88-837 50-374	23-14 19-10	16 11
1997	232	469-1,880	153-333-161,989	3,869	254-21.2	68-39.3	25-228	39-736	9-123	65-644	20-13	15
1998	249	479-2,070	212-387-82,667	4,737	397-33.1	64-40.4	44-677	27-687	19-306	79-700	23-10	27
1999	206	435-1,819	171-309-72,266	4,085	298-27.1	64-39.3	18-263	28-514	13-99	76-709	23-13	30
2000	199	431-1,384 383-961	191-375-152,329 192-375-152,458	3,713	249-20.8	82-39.9	51-353 43-258	39-733	10-154 17-258	66-566 55-449	21-12 23-10	27
2001	176 241	513-1,608	244-452-153,051	3,419 4,659	243-22.1 358-25.6	73-38.0 74-40.4	43-258 37-313	51-950 42-850	10-158	72-596	26-13	20 17
2003	243	428-1,119	270-477-133,227	4,346	290-22.3	73-40.9	31-227	64-1,417	14-168	76-653	27-16	26
2004	224	462-1,300	220-396-132,579	3,879	224-18.7	66-40.1	32-268	37-668	12-109	72-638	27-15	24
2005	213	384-1,439	214-373-152,797	4,236	327-29.7	55-38.4	17-171	31-745	13-224	60-547	14-5	19
2006	244	442-1,535	256-427-143,086	4,621	312-24.0	62-41.8	23-269	23-459	9-135	57-440	19-11	43
2007 2008	229 215	490-1,593 439-1,462	229-416-112,566 211-366-122,562	4,159 4,024	247-19.0 273-22.8	85-41.6 58-41.1	14-109 29-200	64-1,229 42-822	10-108 14-254	77-634 65-572	26-14 25-13	25 18
2009	271	509-1,980	229-364-73,044	5,024	431-35.9	49-42.0	36-341	44-1,036	15-225	75-705	23-13	41
2010	288	567-3,002	192-318-42,626	5,628	532-44.3	44- <b>43.7</b>	34-531	33-979	15-194	77-754	24-15	27
2011	302	541-2,963	244-336-32,942	5,905	500-41.7	35-37.9	32-383	30-722	8-24	67-591	22-10	30
2012	284	428-2,274	271-417-113,500	5,774	393-30.2	41-46.0	22-102	31-790	4-102	77-621	25-14	12
2013 2014	294 306	500-3,086 554-3,228	228-336-43,113 217-359-112,995	6,199 6,223	513-42.8 431-35.9	41-41.0 44-41.1	18-213 24-139	50-1,145 23-444	5-3 6-87	45-337 60-487	16-6 19-8	24 11
2014	288	552-2,505	221-380-143,184	5,689	369-28.4	54-42.4	20-72	21-474	14-123	68-537	19-11	13
2016	254	471-2,242	201-345-82,890	5,132	409-31.5	59-40.8	24-204	13-307	6-16	61-544	12-5	12
2017	235	406-1,889	222-373-62,887	4,776	382-31.8	70-43.9	11-117	9-151	14-131	64-599	16-7	15
2018	283	536-2,604	209-363-93,072	5,676	434-36.2	58-43.1	29-218	18-268	17-213	76-588	23-13	27
2019 boldfac	269 e indicates sc	456-1971 hool record	258-412-43,857	5,828	446-37.2	54-44.3	18-131	19-439	15-133	80-702	15-7	18
Doiulde	- maicates st	Joi record									· · · · · · · · · · · · · · · · · · ·	The state of the s

		LOR	Coan Stain us Air Force	1000	LAUCI	K Jake Rothschiller vs. Abilene Christian	2017
SPORTS ILLUSTRATED PLAYER OF W		QB RB	Sean Stein vs. Air Force Holmon Wiggins vs. Texas Tech	1999 2000	S	Marcus Hayes at New Mexico State	2017
Herman Fredenberg vs. BYU Johnny Jackson vs. Utah	Oct. 1, 1971 Nov. 7, 1981	RB	Jarrod Baxter vs. Utah	2000		Widicus Hayes at New Wexico State	2010
Johnny Jackson vs. Colorado State	Nov. 13, 1982	RB	Jarrod Baxter vs. UTEP	2001	CDE	CIAL TEAMS (36)	
Eric Jack vs. Colorado State	Nov. 16, 1991	RB	Jarrod Baxter vs. New Mexico State		P	Jason Bloom vs. Central Florida	1996
Eric Jack vs. Hawai`i	Oct. 2, 1993	QB	Justin Millea vs. UNLV	2002	PR	Chad Smith vs. Texas-El Paso	1330
		RB	DonTrell Moore vs. Wyoming		P	Jason Bloom vs. Northern Arizona	1997
ASSOCIATED PRESS BACK OF THE W	/EEK	OT	Jason Lenzmeier vs. Utah	2003	P	Jason Bloom vs. Utah State	
Don Perkins vs. Air Force	Nov. 21, 1959	RB	DonTrell Moore vs. Colorado State		K	Colby Cason vs. SMU	
Steve Myer vs. Arizona	Oct. 25, 1975	RB QB	DonTrell Moore vs. Air Force Kole McKamey vs. Texas Tech	2004	P	Jason Bloom vs. Brigham Young	No.
Brad Wright vs. Brigham Young	Sept. 6, 1980	WR	Hank Baskett vs. Missouri	2004	K	Colby Cason vs. Tulsa	
Johnny Jackson vs. Utah	Nov. 7, 1981	QB	Kole McKamey vs. New Mexico State	2003	P/K	Jason Bloom vs. Hawai'i	1998
		RB	DonTrell Moore vs. Wyoming		K PR	Vladimir Borombozin vs. Texas Tech	2000
AP DEFENSIVE PLAYER OF THE W		WR	Marcus Smith vs. New Mexico State	2006	K	Holmon Wiggins vs. New Mexico State Vladimir Borombozin vs. San Diego St.	2001
Johnny Jackson vs. Colorado State	Nov. 13, 1982	QB	Donovan Porterie vs. Utah		PR	Dwight Counter vs. Weber State	2001
		QB	Donovan Porterie vs. New Mexico State	2007	K	Wes Zunker vs. Colorado State	2003
AP LINEMAN OF THE WEEK		RB	Rodney Ferguson vs. Air Force		K	Wes Zunker vs. Texas Tech	2004
Charlie Baker vs. Texas Tech	Sept. 15, 1979	RB	Rodney Ferguson vs. San Diego State	2008	P	Tyler Gaus vs. UNLV	
		RB	Kasey Carrier vs. Air Force	2012	K	Wes Zunker vs. Colorado State	i
UPI BACK OF THE WEEK		RB	Kasey Carrier vs. UTEP	2013	K	Kenny Byrd vs. UNLV	2006
Don Perkins vs. Air Force	Nov. 21, 1959	RB	Richard McQuarley vs. Air Force	2017	K	Kenny Byrd vs. Colorado State	
Don Woods vs. New Mexico State	Sept. 15, 1973				K	Kenny Byrd vs. San Diego State	
Steve Myer vs. Arizona	Oct. 25, 1975		FENSE (57)		K	John Sullivan vs. New Mexico State	2007
Mike Williams vs. Texas-El Paso	Sept. 18, 1976	NT	Greg Azar vs. Brigham Young	1980	K	John Sullivan vs. Sacramento State	
		LB	Bob Shupryt vs. San Diego State		K	John Sullivan vs. Air Force	
UPI COACH OF THE WEEK		DE	Jimmie Carter vs. Houston	1981	K	John Sullivan vs. Colorado State	2000
Rudy Feldman vs. Kansas	Oct. 4, 1969	LB	Johnny Jackson vs. Air Force		K	James Aho vs. Arizona	2008
		LB DE	Johnny Jackson vs. Utah	1982	K	James Aho vs. New Mexico State James Aho vs. Colorado State	2009
ABC-TV DEFENSIVE PLAYER OF THE G	AME	LB	Jimmie Carter vs. Wyoming Johnny Jackson vs. San Diego State	1962	K	James Aho vs. Colorado State  James Aho vs. Wyoming	2010
Andy Frederick vs. Brigham Young	Nov. 13, 1976	LB	Johnny Jackson vs. Colorado State		K	Justus Adams vs. New Mexico State	2010
Mike Forrest vs. Utah	Nov. 4, 1978	LB	Johnny Jackson vs. Hawai`i		KR	Carlos Wiggins vs. Hawai'i	2012
Johnny Jackson vs. Utah	Nov. 7, 1981	NT	Fred Mady vs. Utah	1983	K/P	Zack Rogers at Boise State	2015
		LB	Gary Butler vs. Texas Tech	2500	K	Jason Sanders vs. South Dakota	2016
ABC-TV OFFENSIVE PLAYER OF THE O	SAME	LB	Gary Butler vs. Texas-El Paso		KR	Elijah Lilly vs. Air Force	2016
Brad Wright vs. Utah	Nov. 4, 1978	FS	Ray Hornfeck vs. Texas-El Paso	1984	P	Corey Bojorquez vs. Nevada	2016
Jimmy Sayers vs. Wyoming	Oct. 4, 1980	LB	Frank Reina vs. Texas Tech	1985	K	Jason Sanders at Utah State	2016
Stoney Case vs. Brigham Young	Sept. 24, 1994	DE	Tom Cole vs. Texas-El Paso	1986	K	Jason Sanders at Tulsa	2017
		LB	Nate Morris vs. New Mexico State	1989	P	Tyson Dyer at Air Force	2018
CBS-TV OFFENSIVE PLAYER OF THE G	AME	СВ	Donald Levingston vs. Fresno State				
David Osborn vs. Air Force	Oct. 2, 1982	LB	Steve Vaipulu vs. Texas-El Paso	1990			
Michael Johnson vs. Brigham Young	Oct. 9, 1982	DT	Steve Green vs. New Mexico State	1991			
		СВ	Eric Jack vs. Colorado State				
WTBS-TV DEFENSIVE PLAYER OF THE O	SAME	LB	Jesse Becton vs. TCU	1992			
Johnny Jackson vs. Hawai`i	Nov. 20, 1982	LB	Jesse Becton vs. Utah	1002			
		CB CB	Eric Jack vs. Hawai'i Eric Jack vs. Wyoming	1993			
ESPN PLAYER OF THE GAME		LB	Blake Irwin vs. Fresno State	1994			
Tom Bradford vs. Brigham Young	Oct. 25, 1984	LB	Antoine Wright vs. Hawai`i	1995			
		СВ	Art Celestine vs. Colorado State	1333			
CONFERENCE PLAYERS OF 1	HE WEEK	LB	Blake Irwin vs. Utah State	1997			
(Western Athletic 1980		FS	Billy Austin vs. SMU				
Mountain West 1999-cu		LB	Brian Urlacher vs. Tulsa				
Wountain West 1999-tu	circy	FS	Brian Urlacher vs. UTEP	1999			
OFFENCE (44)		FS	Brian Urlacher vs. San Diego State				
OFFENSE (44)	1000	LB	Gary Davis vs. Wyoming	2001			
QB Brad Wright vs. Brigham Young RB Jimmy Sayers vs. San Diego State	1980	LB	Gary Davis vs. UNLV				
QB David Osborn vs. Air Force	1982	LB	Charles Moss vs. New Mexico State				
QB Buddy Funck vs. Texas Tech	1982	S	Terrell Golden vs. Baylor	2002			
QB Buddy Funck vs. Texas-El Paso	1304	LB	Charles Moss vs. Air Force	2002			
QB Billy Rucker vs. Wyoming	1985	LB LB	Billy Strother vs. San Diego State				
QB Billy Rucker vs. San Diego State	1986	CB	Billy Strother vs. Wyoming Gabriel Fulbright vs. San Diego State	2003			
QB Ned James vs. New Mexico State		LB	Daniel Gawronski vs. Air Force	2003			
WR Terance Mathis vs. Colorado State		S	Josh Bazinet vs. Texas Tech	2004			
WR Terance Mathis vs. Hawai`i	1987	DE	Evroy Thompson vs. San Diego State				
WR Tony Jones vs. Colorado State	1988	LB	Nick Speegle vs. Colorado State				
WR Terance Mathis vs. Texas Tech	1989	LB	Fola Fashola vs. Wyoming				
QB Jeremy Leach vs. Utah		DE	Evroy Thompson vs. Missouri	2005	12.00		Share!
QB Fred Schweer vs. Texas-El Paso	1993	LB	Michael Tuohy vs. New Mexico State	2006	dille	The state of the s	
QB Stoney Case vs. Brigham Young	1994	LB	Cody Kase vs. San Diego State				
WR Gavin Pearlman vs. Utah	100F	СВ	Glover Quin vs. Arizona	2008	1000		
QB Donald Sellers vs. New Mexico Sta TB Lennox Gordon vs. New Mexico Sta		LB	Carmen Messina vs. UNLV	2011		THE RESERVE OF THE PARTY OF THE	1
QB Graham Leigh vs. Northern Arizon		DE	Brett Bowers vs. New Mexico State	2013			1
QB Graham Leigh vs. New Mexico Sta		LB	Dakota Cox vs. New Mexico State	2014	1		
QB Graham Leigh vs. San Diego State		LD	Kimmie Carson vs. Wyoming	2015	1	A STATE OF THE STA	
QB Graham Leigh vs. Brigham Young	The state of the s	LB LB	Ryan Langford at Boise State  Dakota Cox vs. South Dakota	2015 2016			
		LD	Dakota Cox vs. South Dakota	2010	1024		

SIFFE CO.	2020	A CORO LOGIRACE	S STATE OF THE STA	UU I WUKK UU I HI I UU I DISLIPLINE	ı
1	Δ11-Δ1	MERICA	1994	Stoney Case, QB; Ryan Mummert, OT; Steve Pagador, WR	
_1	1953	Larry White, C, UPI 2nd Team	1995	Ryan Mummert, OT; Scott Peterson, QB	
7	Colored to be at 15 to		1996	Chad Smith, S	
$\boldsymbol{\prec}$	1954	Larry White, C, AP/UPI 1st Team	ACCOUNT NAME OF THE PARTY OF TH	是一个大型的,我们就是一个大型的,我们就是一个大型的,我们就是一个大型的,我们就是一个大型的,我们就是一个大型的,我们就是一个大型的。这个大型的一个大型的一个大	
o )	1959	Don Perkins, HB, AP 3rd Team	1997	Jason Purvis, DT; Jon Samuelson, OG; Chad Smith, S	
$\prec$	1962	Bobby Santiago, RB, UPI 3rd Team	1998	Eric Jaworsky, QB; Jason Purvis, DE;	
<u>.</u> ]	1964	Jack Abendschan, OG, AP 2nd Team	1000	Jon Samuelson, OG; Chad Smith, S	
	1975	Bob Berg, K, USFWA 1st Team	1999	Brian Choi, OT; Eric Jaworksy, QB; David McKinney, K,	
7	1976	Robin Cole, DE, AP 3rd Team		Cort Moffitt, P: Jon Samuelson, OT;	
	1982	Johnny Jackson, LB, AP 3rd Team		LaMarcus Spillers, DE; Amos Wilson, LB	
3	1987	Terance Mathis, WR, AP 3rd Team	2000	Rudy Caamano, QB; Brian Choi, OL; Justin Millea, QB;	
<b>7</b>	1989	Terance Mathis, WR, Consensus 1st Team		Terrell Golden, S; Bryan Penley, TE; Jon Samuelson, OT	
2	1990	Kurt Jensen, C, FB News 3rd Team	2001	Mike Augustyniak, TE; Rudy Caamano, QB; Terrell	
5)	1992	Winslow Oliver, TB, FB News 1st Team Freshman		Golden, S; Casey Kelly, QB; Tony Mazotti, DE; Justin	
1	1993	Buddy Billingsley, FB News 2nd Team		Millea, S; Bryan Penley, TE; Kirk Robbins, WR; Nick	
-4	1997	Pascal Volz, WR, Sporting News 3rd Team		Speegle, LB; Adrian Terry, NT; Domingo Villarruel, LB;	
	1998	Brian Urlacher, FS, The Sports Network		Kevin Walton, S	
- 8	1999	Brian Urlacher, FS, Consensus 1st Team	2002	Hank Baskett, WR; Kenny Byrd, K; Zach Cresap, TE;	
	2001	Nick Speegle, LB, Sporting News Freshman 3rd Team		Fola Fashola, LB; Daniel Gawronski, LB; Terrell Golden, S;	
		Claude Terrell, OG, FB Writers Freshman Team		Casey Kelly, QB; Martin Lovato, DS; Justin Millea, QB;	
	2002	Tyler Gaus, P, Sporting News Freshman 3rd Team		Bryan Penley, TE; Nick Speegle, LB; Kevin Walton, S	
	2003	DonTrell Moore, RB, CFBNews.com 2nd Team	2003	Mike Augustyniak, TE; Hank Baskett, WR; D.D. Cox, RB;	
annie de	2003	Claude Terrell, OG, AP 3rd Team	2003	Zach Cresap, TE; Tyler Gaus, P; Daniel Gawronski, LB;	
$\mathbf{a}$		Robert Turner, OG, FB Writers Freshman Team		Terrell Golden, S; Casey Kelly, QB; Bryan Penley, TE;	
4	2004	Brandon Payne, CB, Walter Camp 2nd Team		Nick Speegle, LB; Evroy Thompson, DE; Kevin Walton, S	
≺	2004	Michael Tuohy, DE, CFBNews.com Freshman 2nd Team	2004	Mike Augustyniak, TE; Hank Baskett, WR; George Carter, LB;	
<b>o</b> )			2004	Tyler Gaus, P; Logan Hall, TE; Stephen Hutchison, DE;	
1	2007	The Sporting News Freshman 3rd Team			
3	2007	John Sullivan, K, Consensus 1st Team		Cody Kase, LB; Mike Mohoric, LB; Curtis Pino, TE;	
7	2008	James Aho, K, The Sporting News and		Martin Romero, WR; Nick Speegle, LB; Allan Stone, FB;	
4	2012	CollegeFootballNews.com Freshman 2nd Team	2005	Kevin Walton, S	
릭	2013	Carlos Wiggins, KR, SB Nation 2nd Team, College Sports	2005	Zach Arnett, LB; Hank Baskett, WR; Billy Brittain, NT;	
_		Madness 3rd Team, Phil Steele 4th Team, Sports Illustrated		George Carter, LB; Tyler Gaus, P; Logan Hall, TE; Cody	
		Honorable Mention		Kase, LB; Mike Mohoric, LB; Vince Natali, C;	
		Dakota Cox, LB, FB Writers Freshman Team	2000	Chris Nelson, QB; Curtis Pino, TE	
			2006	Zach Arnett, LB; Kendall Briscoe, DE; Billy Brittain, NT;	
		EMIC ALL-AMERICA		George Carter, LB; Brian Clampitt, QB; Cody Kase, LB;	
		Joe Hartshorne, K		Chris Mark, TE; Clint McPeek, S; Bart Miller, OT; Vince	
	1975	Bob Johnson, S		Natali, C; Chris Nelson, QB; Brian Ramsay, OT;	
	1977	Robert Rumbaugh, DT		Frankie Solomon, S	
	1978	Robert Rumbaugh, DT	2007	Zach Arnett, LB; Matt Barnard, P; George Carter, LB;	
	1993	Justin Hall, C		Brian Clampitt, QB; Eric Garrison, K; Brad Gruner, QB;	
	1997	Chad Smith, S		Stephen Hutchison, DE; Cody Kase, LB; Daniel Lowney, S;	
	1998	Chad Smith, S		Danny Martin, S; Clint McPeek, S; Bart Miller, OG;	
	2006	Cody Kase, LB		Vince Natali, C; Jon O'Brien, DS; Frankie Solomon, S;	
	2007	Cody Kase, LB; Vince Natali, C		Mitch Straub, TE; John Sullivan, K	
	2008	Zach Arnett, LB	2008	James Aho, K; Zach Arnett, LB; Jake Bowe, S; Brad	
	2016	Garrett Adcock, OL		Gruner, QB; Jeremiah Lovato, NT; Clint McPeek, S;	
				Frankie Solomon, S; Mitch Straub, TE;	
	ACADI	EMIC ALL-CONFERENCE		Joshua Taufalele, OG; Mica Williams, S	
	1960	Jim Bradley, T; Jack Butler, G	2009	James Aho, K; Chris Biren, RB; Kasey Carrier, RB; Brad	
	1961	Bobby Santiago, RB		Gruner, QB; Evan Jacobsen, DS; Victor James, WR; Clink	
	1962	Orvey Hampton, QB		McPeek, LB; Spencer Merritt, LB; Cody Neely, LB; Frankie	
	1963	Gary Ness, RB		Solomon, S; Josh Taufalele, OG; Nick Wilhelm, WR	
	1964	John Anderson, OG	2010	James Aho, K; Chris Biren, RB; Brad Gruner, QB; Joseph	
	1969	Joe Hartshorne, K; Rocky Long, QB; Henry Noe, OT	2010	Harris, LB; Brian Hill, S; Evan Jacobsen, DS; Spencer	
	1970	Rocky Long, QB		Merritt, LB; Cody Neely, LB; Matt Raymer, S;	
	1970	Joe Hartshorne, K; Rocky Long, QB		Lucas Reed, TE; Ben Skaer, K; Nick Wilhelm, WR,	
	1971				
		Steve Ernst, DB; Greg Symons, DE	2011	Freddy Young, S	
	1973	Bob Berg, K; Steve Ernst, DB; Greg Symons, DE	2011	Justus Adams, K; LaMar Bratton, C; Joseph Harris, DE;	
	1974	Bob Berg, K; Bob Johnson, S		Evan Jacobsen, DS; Matt Raymer, S; Lucas Reed, TE;	
	1975	Bob Berg, K; Bob Johnson, S; Bob Shultz, NT	2012	Ben Skaer, K	

Bob Berg, K; Bob Johnson, S; Bob Shultz, NT 1975 1976 Robert Rumbaugh, DT 1977 Mark Koskovich, S; Robert Rumbaugh, DT 1978 Mark Koskovich, S; Robert Rumbaugh, DT; 1979 Frank Sedillo, DB 1980 Todd Lafferty, OL; Frank Sedillo, DB; Ben Shultz, LB 1981 Pete Parks, K; Frank Sedillo, DB; Derek Skene, DE 1984 Brent Henson, LB; Ray Hornfeck, FS

1987 Shane Hall, RB 1988 Jeff Howes, OF

1990 John Bell, DT; Mike Henderson, WR

1991 Justin Hall, C; Mark Turner, C; Carl Winston, WR

1992 Marcus Goodloe, WR; Justin Hall, C; Ryan Mummert, OG; Carl Winston, WR

1993 Stoney Case, QB; Justin Hall, C; Ryan Mummert, OG Justus Adams, K; Garrett Adcock, OG; Andrew Aho, TE;

Matt Raymer, S; Lucas Reed, TE; Ben Skaer, K; Reece

Justus Adams, K; Andrew Aho, TE; Dallas Bollema, LB;

Jacori Greer, NT; David Guthrie, SS; Cranston Jones, CB;

William Udeh, DE; Donnie White, LB; Randy Williams, DE

Garrett Adcock, OL; Ricky Bennett, DB; LaMar Bratton, OL; Da-

kota Cox, LB; Chris Davis, WR; David Guthrie, DB; Ryan Langford,

LB; Eden Mahina, OL; Quinton McCown, QB; Kene Okonkwo, DL;

Zack Rogers, K/P; Steven Romero, LS; Dillon Romine, OL; Jason Sanders, K; Geoff Smelser, LB; William Udeh, DL; Donnie White,

Brett Bowers, DE; Kasey Carrier, RB; Dakota Cox, LB;

Steven Romero, DS; Dillon Romine, OT; Ben Skaer, P;

White, WR; Carlos Wiggins, WR

Chris Biren, TE; Dallas Bollema, LB; Chris Edling, TE; Cole Gautsche, QB; Joseph Harris, DE; Evan Jacobsen, DS;

2012

2013

2014

		LB; Reece White, TE; Randy Williams, DL; Jack Ziltz, DL;
20	15	Garrett Adcock, OL; Austin Apodaca, QB; Ricky Bennett, DB;
		Dakota Cox, LB; Chris Davis, Jr. WR; Travis Green, DB; Alex Hart,
		LB; Delane Hart-Johnson, WR; Daniel Henry, DB; Aaron Jenkins,
		OL; Eden Mahina, OL; Kene Okonkwo, DL; Zack Rogers, K/P; Ste-
		ven Romero, LS; Dillon Romine, OL; Jake Rothschiller, DB, Jason
		Sanders, K; Reece White, TE

2016 Garrett Adcock, OL; Austin Apodaca, QB; Erik Beilman, TE; Corey Bojorquez, P; Dakota Cox, LB; Chris Davis, Jr., WR; Q' Drennan, WR; Blaise Fountain, OL; Cole Gautsche, TE; Jacob Girgle, S; Charlie Grammel, OL; Alex Hart, LB; Daniel Henry, S; Nick Lehman, TE; Elijah Lilly, CB; Kene Okonkwo, DL; Steven Romero, LS; Jake Rothschiller, S; Kyle Rothschiller, S

2017 Erik Beilman, TE; Aaron Blackwell, DT; Corey Bojorquez, P; Chris Davis, Jr., WR; Q' Drennan, WR; Jordan Flack, LB; Blaise Fountain, OL; Coltin Gerhart, QB; Jacob Girgle, S; Charlie Grammel, OL; Lon Hampton, LS; Alex Hart, LB; Rafael Hidalgo, WR; Elijah Lilly, CB; Blair Manly, CB; Kene Okonkwo, DL; Gabe Ortega, S; D'Angelo Ross, CB; Jake Rothschiller, S; Kyle Rothschiller, S; Tevaka Tuioti, QB; Jason Sanders, K; Anselem Umeh, WR

2018 Erik Beilman, TE; Aaron Blackwell, DT; Nico Bolden, S; Austin Cook, OL; Tyson Dyer, P; Jordan Flack, LB; Coltin Gerhart, QB; Charlie Grammel, OL; Micah Gray, RB; Lon Hampton, LS; Marcus Hayes, S; Johnny Hernandez, S; Rafael Hidalgo, WR; Javohn Jones, RB; Elijah Lilly, CB; Blair Manly, CB; Gabe Ortega, S; D'Angelo Ross, CB; Teton Saltes, OL; Andrew Shelley, K; Brandon Shook, LB; Adebayo Soremekun, DL; Kyle Stapley, OL; Danny Sutton, K; Sitivena Tamaivena, LB; Anselem Umeh, WR 2019

Erik Beilman, TE; Nico Bolden, S; Austin Cook, OL; TOny Collier, CB; Tyson Dyer, P; Micah Gray, RB; Alex Hart, LB; Johnny Hernandez, S; Jacob Jankoviak, OL; Javohn Jones, RB; Sheriron Jones, QB; Blair Manly, CB; Joey Noble, DL; Cedric Patterson III, WR; Teton Saltes, OL; Andrew Shelley, K; Brandon Shook, LB; Kyle Stapley, OL; Anselem Umeh, WR; David Zavala, OL.

### NATIONAL FOOTBALL FOUNDATION SCHOLAR-ATHLETE

1993 Justin Hall, C

1994 Stoney Case, QB

1998 Chad Smith, S

### HITACHI CFA SCHOLAR-ATHLETE

1992 Justin Hall, C

1993 Justin Hall, C; Carl Winston, WR

1994 Stoney Case, QB

### STAN BATES AWARD (WAC top scholar athlete)

1982 Frankie Sedillo, DB

1994 Justin Hall, C

1995 Stoney Case, QB

### JOE KEARNEY AWARD (WAC top male athlete)

1995 Stoney Case, QB

### **COACH OF THE YEAR**

1952 Dudley DeGroot (Skyline)

1958 Mary Levy (Skyline)

1993 Dennis Franchione (WAC)

Dennis Franchione (WAC Mountain Division) 1997

2002 Rocky Long (Mountain West)

### **CONFERENCE MOST VALUABLE PLAYER**

1999 Brian Urlacher, FS (Mountain West)

### **CONFERENCE OFFENSIVE PLAYER OF THE YEAR**

1964 Stan Quintana, QB (WAC)

Rocky Long, QB (WAC) 1971

1978 Mike Williams, RB (WAC Co-MVP)

1994 Stoney Case, QB (WAC)

1997 Graham Leigh, QB (WAC)

2005 DonTrell Moore, RB (Mountain West)

### **CONFERENCE DEFENSIVE PLAYER OF THE YEAR**

1963 Eddie Stokes, DL (WAC)

1972 John Urban, DT (WAC)

1976 Robin Cole, LB (WAC)

1982 Johnny Jackson, LB (WAC)

### **CONFERENCE SPECIAL TEAMS PLAYER OF THE YEAR**

2006 Kenny Byrd, K (co-player, Mountain West)

2013 Carlos Wiggins, KR (MW)

### CONFERENCE NEWCOMER OF THE YEAR

1981 Johnny Jackson, LB (WAC)

### **CONFERENCE FRESHMAN OF THE YEAR**

1992 Winslow Oliver, RB (WAC)

Brandon Ratcliff, S (co-player, MWC)

2002 DonTrell Moore, RB (MWC)

### ALL-CONFERENCE (1st team only)

(Border 1933-50; Skyline 1951-61;

Western Athletic 1962-98; Mountain West 1999-current)

1933 Jack Walton, C

1934 Ralph Bowyer, E; Guyton Hays, FB; Jack Jones, OG; Abdon Paiz, HB

Ralph Bowyer, E 1935

1937 Leonard Barlow, G; Bill Dwyer, HB

1938 John Martel, G; Bill Dwyer, HB

1939 Jack Henley, E

1942 Bill Thompson, G 1946 Louis Cullen, FB

1947 Rudy Krall, FB

1948 Rudy Krall, FB

1951 Roger Cox, DE

Jack Barger, DT; Don Papini, DG; Larry White, HB 1952

1953 Larry White, C Larry White, C 1954

Jerry Nesbitt, G

1957

1958 Don Black, E; Don Perkins, HB

1959 Ron Beaird, C; Don Black, E; Don Perkins, HB

1961 Bob Bouyer, G

1962 Larry Jasper, E; Bobby Santiago, HB; Bucky Stallings, FB; Eddie Stokes, C

Jack Abendschan, G; Eddie Stokes, C; Wayne Tvrdik, T Jack Abendschan, G; Stan Quintana, QB 1963

1964

Bob Bouyer, G; Paul Smith, T 1965

1967 Emilio Vallez, E

1968 David Bookert, TB; Ace Hendricks, WR

1970 Fred Henry, HB; Jay Morrison, DB; Houston Ross, LB; Sam Scarber, FB

1971 Todd Klein, C; Rocky Long, QB; John Urban, OT; Tom Walker, OG

1972 John Urban, OT

1973 John Woodcock, NT

1974 Steve Bauer, P; Bob Berg, K; Preston Dennard, SE; Greg Jones, DE

1975 Edgar Bell, OG; Robin Cole, DE; Randy Rich, S; Steve Wilson, C

Robin Cole, DE; Preston Dennard, SE; Dave Green, C; Tom Morris, OT; Mike Williams, FB

Max Hudspeth, S and return specialist; Tom Ryan, C; Mike Williams, FB

Mike Forrest, LB; Ron Hegge, G; Max Hudspeth, return specialist; Ricky Martin, SE; Robert Rumbaugh, DT; Mike Williams, FB

Charlie Baker, DE; Sharay Fields, DB; Jimmy Sayers, RB

1980 Bob Shupyrt, LB

1981 Greg Azar, NT; Jimmie Carter, DE;

1982 Mike Carter, RB; Jimmie Carter, DE; Ray Hornfeck, FS; Johnny Jackson, LB

Jimmy Carter, DE; Ray Hornfeck, FS; Johnny Jackson, LB 1983

1984 Johnny Jackson, LB; Willie Turral, RB

1986 Terance Mathis, WR

1987 Terance Mathis, WR

1989 John Bell, DE; Kurt Jensen, C; Terance Mathis, WR

1990 John Bell, DT 1991 Kim McCall, LB

1992 Jesse Becton, LB

Klint Hall, OT; Eric Jack, CB; Tuli Mateialona, LB; 1993 Ray Wilson, FS

1994 Stoney Case, QB; David Sloan, TE

1995 Winslow Oliver, TB

1996 Lennox Gordon, TB; Brandon Turner, C;

1997 Jason Bloom, P; Colby Cason, K Graham Leigh, QB; Ramos McDonald, CB; Scott McGarrahan, S;

	2020	LOBO FOOTBALL
M		Pascal Volz, WR
	1998	Graham Leigh, QB; Brian Urlacher, FS
<b>7</b>	1999	Brian Urlacher, FS
X	2000	Brian Johnson, DE
0	2001	Vladimir Borombozin, K; Gary Davis, LB; Brian Johnson, DE
<b>6</b>	2002	DonTrell Moore, RB; Charles Moss, LB; Brandon Ratcliff, S
	2003	Ryan Cook, C; Jason Lenzmeier, OT; DonTrell Moore, RB;
		Brandon Ratcliff, S; D.J. Renteria, DE; Claude Terrell, OG;
	2004	Wes Zunker, K
74	2004	Ryan Cook, C; DonTrell Moore, RB; Marcus Parker, NT;
	2005	Brandon Payne, CB; Nick Speegle, LB; Claude Terrell, OT Hank Baskett, WR; Ryan Cook, C; Gabriel Fulbright, CB;
(0)	2003	Mike Mohoric, LB; DonTrell Moore, RB;
(8)		Evroy Thompson, DE; Robert Turner, OG
X	2006	Quincy Black, S; Travis Brown, WR; Kenny Byrd, K;
		Rodney Ferguson, RB; Robert Turner, OG
1.4	2007	Travis Brown, WR; Devin Clark, OT; Tyler Donaldson, DE;
Secretary of		Rodney Ferguson, RB; Vince Natali, C; Marcus Smith, WR;
	-	John Sullivan, K; DeAndre Wright, CB
	2008	Glover Quin, CB
	2009	Erik Cook, C; Carmen Messina, LB; Adam Miller, P Lucas Reed, TE
~	2010	Carmen Messina, LB
W	2013	Ben Skaer, P; Carlos Wiggins, KR
	2014	LaMar Bratton, OL; Dakota Cox, LB
6	2017	Corey Bojorquez, P
$\boldsymbol{\times}$		
SIOUS	ALL-A	MERICAN BOWL (Tampa, Fla.)
6	1962	George Heard, DE
$\boldsymbol{\sim}$	1970	Sam Scarber, RB
P 5	1972	Fred Henry, RB
	A	AFRICAN DOM /Tellebesses Fla \
	1991	MERICAN BOWL (Tallahassee, Fla.) Kurt Jensen, C
	1991	Ruit Jensen, C
	BLUE-0	GRAY GAME (Montgomery, Ala.)
	1976	Steve Myer, QB
	1978	Max Hudspeth, DB
	1994	Stoney Case, QB (MVP); David Sloan, TE;
		Manley Woods, WR
	1995	Art Celestine, CB; Winslow Oliver, TB
	1996	Brandon Turner, C
	1998	Graham Leigh, QB
	2000	Mike Barnett, LB
	2001	Holmon Wiggins, RB
	CASIN	IO DEL SOL GAME (Tucson, Ariz.)
		Carmen Messina, LB
	2012	Carmen Wessina, EB
	COACH	HES ALL-AMERICAN GAME (Lubbock, Texas)
	1976	第4000000000000000000000000000000000000
	1976	Steve Myer, QB (Game MVP)
	The same of the sa	GE ALL-STAR GAME (Chicago, III.)
	1960	Don Perkins, RB
	1966	Stan Quintana, DB
	EACT	WEST SHRINE GAME (numerous sites)
	1928	John Dolzadelli, RB
	1930	Manny Foster, OT
	1939	Bill Dwyer, HB
	1963	Wayne Tvrdik, DT
	1966	
	1972	Rudy Feldman, Asst. Coach (West); George Oakes, DT;
		John Urban, OT
	1976	Steve Myer, QB
	1977	Andy Frederick, DT; Robin Cole, DE
	1989	Rick Walsh, K
	1991	Kurt Jensen, C
	1997	Brandon Turner, C
	2002	Jarrod Baxter, RB
	2005	Claude Terrell, OT
	2006	DonTrell Moore, TB; Adrian Byrd, FB
	2007	Quincy Black, S; Robert Turner, OG
	2008	Travis Brown, WR
	<b>IL</b> II I	

2009	Glover Quin, CB
	Lucas Reed, TE
2014	Dillon Farrell, C
GRIDIE	RON CLASSIC (Orlando, Fla.)
	Graham Leigh, QB
2004	Calvin McDonald, OT
	BOWL (Honolulu, Hawai`i)
	Max Hudspeth, DB
1990	Terance Mathis, WR
1996	Winslow Oliver, TB (MVP) Jason Bloom, P
	Joe Maese, Deep Snapper
2001	
	BOWL (Tokyo, Japan)
19/6	Steve Myer, QB
LAS VE	GAS ALL-AMERICAN CLASSIC
	Dwight Counter, WR; Brandon Ratcliff, S;
	Billy Strother, LB; Sidney Wiley, S
2005	
2006	Terrance Pennington, OT
	IOLIA CLASSIC (Jackson, Miss.)
2005	Mike Mohoric, LB; Marcus Parker, NT; Terrance Pennington,
ΝΕΙ ΡΔ	Collegiate Bowl (Carson, Calif.)
	Evan Jacobsen, LS
	Jhurell Pressley, RB
	Teriyon Gipson, RB
2019	Javon Mosley, OL
2019	Javon Mosley, OL
NORTI	H-SOUTH ALL-STAR CLASSIC (Houston)
NORTI	
<b>NORTI</b> 2007	H-SOUTH ALL-STAR CLASSIC (Houston) Kenny Byrd, K
NORTI 2007 NORTI	H-SOUTH ALL-STAR CLASSIC (Houston) Kenny Byrd, K H-SOUTH SHRINE GAME (Miami, Fla.)
NORTI 2007 NORTI 1970	H-SOUTH ALL-STAR CLASSIC (Houston) Kenny Byrd, K H-SOUTH SHRINE GAME (Miami, Fla.) Sam Scarber, RB
NORTI 2007 NORTI 1970 1971	H-SOUTH ALL-STAR CLASSIC (Houston) Kenny Byrd, K H-SOUTH SHRINE GAME (Miami, Fla.) Sam Scarber, RB John Shipkowski, OT
NORTI 2007 NORTI 1970 1971	H-SOUTH ALL-STAR CLASSIC (Houston) Kenny Byrd, K H-SOUTH SHRINE GAME (Miami, Fla.) Sam Scarber, RB
NORTI 2007 NORTI 1970 1971 1972	H-SOUTH ALL-STAR CLASSIC (Houston) Kenny Byrd, K H-SOUTH SHRINE GAME (Miami, Fla.) Sam Scarber, RB John Shipkowski, OT Fred Henry, RB DISE BOWL (St. George, Utah)
NORTI 2007 NORTI 1970 1971 1972	H-SOUTH ALL-STAR CLASSIC (Houston) Kenny Byrd, K H-SOUTH SHRINE GAME (Miami, Fla.) Sam Scarber, RB John Shipkowski, OT Fred Henry, RB
NORTI 2007 NORTI 1970 1971 1972 PARAE 2002	H-SOUTH ALL-STAR CLASSIC (Houston) Kenny Byrd, K H-SOUTH SHRINE GAME (Miami, Fla.) Sam Scarber, RB John Shipkowski, OT Fred Henry, RB DISE BOWL (St. George, Utah) Mohammed Konte, LB; Stephen Persley, CB
NORTI 2007 NORTI 1970 1971 1972 PARAE 2002 SENIO	H-SOUTH ALL-STAR CLASSIC (Houston) Kenny Byrd, K H-SOUTH SHRINE GAME (Miami, Fla.) Sam Scarber, RB John Shipkowski, OT Fred Henry, RB DISE BOWL (St. George, Utah) Mohammed Konte, LB; Stephen Persley, CB R BOWL (Mobile, Ala.)
NORTI 2007 NORTI 1970 1971 1972 PARAE 2002 SENIO 1966	H-SOUTH ALL-STAR CLASSIC (Houston) Kenny Byrd, K H-SOUTH SHRINE GAME (Miami, Fla.) Sam Scarber, RB John Shipkowski, OT Fred Henry, RB DISE BOWL (St. George, Utah) Mohammed Konte, LB; Stephen Persley, CB R BOWL (Mobile, Ala.) Stan Quintana, QB-DB
NORTI 2007 NORTI 1970 1971 1972 PARAE 2002 SENIO 1966 1981	H-SOUTH ALL-STAR CLASSIC (Houston) Kenny Byrd, K H-SOUTH SHRINE GAME (Miami, Fla.) Sam Scarber, RB John Shipkowski, OT Fred Henry, RB DISE BOWL (St. George, Utah) Mohammed Konte, LB; Stephen Persley, CB R BOWL (Mobile, Ala.) Stan Quintana, QB-DB Brad Wright, QB
NORTI 2007 NORTI 1970 1971 1972 PARAE 2002 SENIO 1966 1981 1982	H-SOUTH ALL-STAR CLASSIC (Houston) Kenny Byrd, K H-SOUTH SHRINE GAME (Miami, Fla.) Sam Scarber, RB John Shipkowski, OT Fred Henry, RB DISE BOWL (St. George, Utah) Mohammed Konte, LB; Stephen Persley, CB R BOWL (Mobile, Ala.) Stan Quintana, QB-DB Brad Wright, QB Robin Gabriel, QB
NORTI 2007 NORTI 1970 1971 1972 PARAE 2002 SENIO 1966 1981 1982 1990	H-SOUTH ALL-STAR CLASSIC (Houston) Kenny Byrd, K H-SOUTH SHRINE GAME (Miami, Fla.) Sam Scarber, RB John Shipkowski, OT Fred Henry, RB  DISE BOWL (St. George, Utah) Mohammed Konte, LB; Stephen Persley, CB  R BOWL (Mobile, Ala.) Stan Quintana, QB-DB Brad Wright, QB Robin Gabriel, QB Terance Mathis, WR
NORTI 2007 NORTI 1970 1971 1972 PARAE 2002 SENIO 1966 1981 1982 1990 1991	H-SOUTH ALL-STAR CLASSIC (Houston) Kenny Byrd, K H-SOUTH SHRINE GAME (Miami, Fla.) Sam Scarber, RB John Shipkowski, OT Fred Henry, RB  DISE BOWL (St. George, Utah) Mohammed Konte, LB; Stephen Persley, CB  R BOWL (Mobile, Ala.) Stan Quintana, QB-DB Brad Wright, QB Robin Gabriel, QB Terance Mathis, WR Ron Shipley, OT
NORTI 2007 NORTI 1970 1971 1972 PARAE 2002 SENIO 1966 1981 1982 1990 1991 1995	H-SOUTH ALL-STAR CLASSIC (Houston) Kenny Byrd, K  H-SOUTH SHRINE GAME (Miami, Fla.) Sam Scarber, RB John Shipkowski, OT Fred Henry, RB  DISE BOWL (St. George, Utah) Mohammed Konte, LB; Stephen Persley, CB  R BOWL (Mobile, Ala.) Stan Quintana, QB-DB Brad Wright, QB Robin Gabriel, QB Terance Mathis, WR Ron Shipley, OT David Sloan, TE
NORTI 2007 NORTI 1970 1971 1972 PARAL 2002 SENIO 1966 1981 1982 1990 1991 1995 1996	H-SOUTH ALL-STAR CLASSIC (Houston) Kenny Byrd, K  H-SOUTH SHRINE GAME (Miami, Fla.) Sam Scarber, RB John Shipkowski, OT Fred Henry, RB  DISE BOWL (St. George, Utah) Mohammed Konte, LB; Stephen Persley, CB  R BOWL (Mobile, Ala.) Stan Quintana, QB-DB Brad Wright, QB Robin Gabriel, QB Terance Mathis, WR Ron Shipley, OT David Sloan, TE Art Celestine, CB
NORTI 2007 NORTI 1970 1971 1972 PARAL 2002 SENIO 1966 1981 1982 1990 1991 1995 1996 1998	H-SOUTH ALL-STAR CLASSIC (Houston) Kenny Byrd, K  H-SOUTH SHRINE GAME (Miami, Fla.) Sam Scarber, RB John Shipkowski, OT Fred Henry, RB  DISE BOWL (St. George, Utah) Mohammed Konte, LB; Stephen Persley, CB  R BOWL (Mobile, Ala.) Stan Quintana, QB-DB Brad Wright, QB Robin Gabriel, QB Terance Mathis, WR Ron Shipley, OT David Sloan, TE Art Celestine, CB Ramos McDonald, CB
NORTI 2007 NORTI 1970 1971 1972 PARAL 2002 SENIO 1966 1981 1982 1990 1991 1995 1996 1998 2000	H-SOUTH ALL-STAR CLASSIC (Houston) Kenny Byrd, K  H-SOUTH SHRINE GAME (Miami, Fla.) Sam Scarber, RB John Shipkowski, OT Fred Henry, RB  DISE BOWL (St. George, Utah) Mohammed Konte, LB; Stephen Persley, CB  R BOWL (Mobile, Ala.) Stan Quintana, QB-DB Brad Wright, QB Robin Gabriel, QB Terance Mathis, WR Ron Shipley, OT David Sloan, TE Art Celestine, CB Ramos McDonald, CB Brian Urlacher, LB (team defensive MVP)
NORTI 2007 NORTI 1970 1971 1972 PARAL 2002 SENIO 1966 1981 1990 1991 1995 1996 1998 2000 2002	H-SOUTH ALL-STAR CLASSIC (Houston) Kenny Byrd, K  H-SOUTH SHRINE GAME (Miami, Fla.) Sam Scarber, RB John Shipkowski, OT Fred Henry, RB  DISE BOWL (St. George, Utah) Mohammed Konte, LB; Stephen Persley, CB  R BOWL (Mobile, Ala.) Stan Quintana, QB-DB Brad Wright, QB Robin Gabriel, QB Terance Mathis, WR Ron Shipley, OT David Sloan, TE Art Celestine, CB Ramos McDonald, CB Brian Urlacher, LB (team defensive MVP) Jarrod Baxter, RB
NORTI 2007 NORTI 1970 1971 1972 PARAL 2002 SENIO 1966 1981 1982 1990 1991 1995 1996 1998 2000	H-SOUTH ALL-STAR CLASSIC (Houston) Kenny Byrd, K  H-SOUTH SHRINE GAME (Miami, Fla.) Sam Scarber, RB John Shipkowski, OT Fred Henry, RB  DISE BOWL (St. George, Utah) Mohammed Konte, LB; Stephen Persley, CB  R BOWL (Mobile, Ala.) Stan Quintana, QB-DB Brad Wright, QB Robin Gabriel, QB Terance Mathis, WR Ron Shipley, OT David Sloan, TE Art Celestine, CB Ramos McDonald, CB Brian Urlacher, LB (team defensive MVP)
NORTI 2007 NORTI 1970 1971 1972 PARAE 2002 SENIO 1966 1981 1995 1996 1995 1996 1998 2000 2002 2006 2008	H-SOUTH ALL-STAR CLASSIC (Houston) Kenny Byrd, K  H-SOUTH SHRINE GAME (Miami, Fla.) Sam Scarber, RB John Shipkowski, OT Fred Henry, RB  DISE BOWL (St. George, Utah) Mohammed Konte, LB; Stephen Persley, CB  R BOWL (Mobile, Ala.) Stan Quintana, QB-DB Brad Wright, QB Robin Gabriel, QB Terance Mathis, WR Ron Shipley, OT David Sloan, TE Art Celestine, CB Ramos McDonald, CB Brian Urlacher, LB (team defensive MVP) Jarrod Baxter, RB Hank Baskett, WR; Ryan Cook, C Marcus Smith, WR
NORTI 2007 NORTI 1970 1971 1972 PARAE 2002 SENIO 1966 1981 1995 1996 1998 2000 2002 2006 2008	H-SOUTH ALL-STAR CLASSIC (Houston) Kenny Byrd, K  H-SOUTH SHRINE GAME (Miami, Fla.) Sam Scarber, RB John Shipkowski, OT Fred Henry, RB  DISE BOWL (St. George, Utah) Mohammed Konte, LB; Stephen Persley, CB  R BOWL (Mobile, Ala.) Stan Quintana, QB-DB Brad Wright, QB Robin Gabriel, QB Terance Mathis, WR Ron Shipley, OT David Sloan, TE Art Celestine, CB Ramos McDonald, CB Brian Urlacher, LB (team defensive MVP) Jarrod Baxter, RB Hank Baskett, WR; Ryan Cook, C Marcus Smith, WR
NORTI 2007 NORTI 1970 1971 1972 PARAE 2002 SENIO 1966 1981 1995 1996 1995 1996 1998 2000 2002 2006 2008 TEXAS 2007	H-SOUTH ALL-STAR CLASSIC (Houston) Kenny Byrd, K  H-SOUTH SHRINE GAME (Miami, Fla.) Sam Scarber, RB John Shipkowski, OT Fred Henry, RB  DISE BOWL (St. George, Utah) Mohammed Konte, LB; Stephen Persley, CB  R BOWL (Mobile, Ala.) Stan Quintana, QB-DB Brad Wright, QB Robin Gabriel, QB Terance Mathis, WR Ron Shipley, OT David Sloan, TE Art Celestine, CB Ramos McDonald, CB Brian Urlacher, LB (team defensive MVP) Jarrod Baxter, RB Hank Baskett, WR; Ryan Cook, C Marcus Smith, WR  S VS. THE NATION (EI Paso, Texas) Bo Greer, OG
NORTI 2007 NORTI 1970 1971 1972 PARAE 2002 SENIO 1966 1981 1995 1996 1995 1996 1998 2000 2002 2006 2008 TEXAS 2007 2008	H-SOUTH ALL-STAR CLASSIC (Houston) Kenny Byrd, K  H-SOUTH SHRINE GAME (Miami, Fla.) Sam Scarber, RB John Shipkowski, OT Fred Henry, RB  DISE BOWL (St. George, Utah) Mohammed Konte, LB; Stephen Persley, CB  R BOWL (Mobile, Ala.) Stan Quintana, QB-DB Brad Wright, QB Robin Gabriel, QB Terance Mathis, WR Ron Shipley, OT David Sloan, TE Art Celestine, CB Ramos McDonald, CB Brian Urlacher, LB (team defensive MVP) Jarrod Baxter, RB Hank Baskett, WR; Ryan Cook, C Marcus Smith, WR  S VS. THE NATION (EI Paso, Texas) Bo Greer, OG Travis Brown, WR; Devin Clark, OT
NORTI 2007 NORTI 1970 1971 1972 PARAE 2002 SENIO 1966 1981 1995 1996 1995 1996 1998 2000 2002 2006 2008 TEXAS 2007	H-SOUTH ALL-STAR CLASSIC (Houston) Kenny Byrd, K  H-SOUTH SHRINE GAME (Miami, Fla.) Sam Scarber, RB John Shipkowski, OT Fred Henry, RB  DISE BOWL (St. George, Utah) Mohammed Konte, LB; Stephen Persley, CB  R BOWL (Mobile, Ala.) Stan Quintana, QB-DB Brad Wright, QB Robin Gabriel, QB Terance Mathis, WR Ron Shipley, OT David Sloan, TE Art Celestine, CB Ramos McDonald, CB Brian Urlacher, LB (team defensive MVP) Jarrod Baxter, RB Hank Baskett, WR; Ryan Cook, C Marcus Smith, WR  S VS. THE NATION (EI Paso, Texas) Bo Greer, OG
NORTI 2007 NORTI 1970 1971 1972 PARAE 2002 SENIO 1966 1981 1995 1996 1999 1995 1996 2000 2002 2006 2008 TEXAS 2007	H-SOUTH ALL-STAR CLASSIC (Houston) Kenny Byrd, K  H-SOUTH SHRINE GAME (Miami, Fla.) Sam Scarber, RB John Shipkowski, OT Fred Henry, RB  DISE BOWL (St. George, Utah) Mohammed Konte, LB; Stephen Persley, CB  R BOWL (Mobile, Ala.) Stan Quintana, QB-DB Brad Wright, QB Robin Gabriel, QB Terance Mathis, WR Ron Shipley, OT David Sloan, TE Art Celestine, CB Ramos McDonald, CB Brian Urlacher, LB (team defensive MVP) Jarrod Baxter, RB Hank Baskett, WR; Ryan Cook, C Marcus Smith, WR  S VS. THE NATION (El Paso, Texas) Bo Greer, OG Travis Brown, WR; Devin Clark, OT Erik Cook, C
NORTI 2007 NORTI 1970 1971 1972 PARAE 2002 SENIO 1966 1981 1995 1996 1995 1996 2000 2002 2006 2008 TEXAS 2007	H-SOUTH ALL-STAR CLASSIC (Houston) Kenny Byrd, K  H-SOUTH SHRINE GAME (Miami, Fla.) Sam Scarber, RB John Shipkowski, OT Fred Henry, RB  DISE BOWL (St. George, Utah) Mohammed Konte, LB; Stephen Persley, CB  R BOWL (Mobile, Ala.) Stan Quintana, QB-DB Brad Wright, QB Robin Gabriel, QB Terance Mathis, WR Ron Shipley, OT David Sloan, TE Art Celestine, CB Ramos McDonald, CB Brian Urlacher, LB (team defensive MVP) Jarrod Baxter, RB Hank Baskett, WR; Ryan Cook, C Marcus Smith, WR  S VS. THE NATION (El Paso, Texas) Bo Greer, OG Travis Brown, WR; Devin Clark, OT Erik Cook, C  UCAL BOWL (Daytona Beach, Fla.)
NORTI 2007 NORTI 1970 1971 1972 PARAE 2002 SENIO 1966 1981 1995 1996 1999 1995 1996 2000 2002 2006 2008 TEXAS 2007	H-SOUTH ALL-STAR CLASSIC (Houston) Kenny Byrd, K  H-SOUTH SHRINE GAME (Miami, Fla.) Sam Scarber, RB John Shipkowski, OT Fred Henry, RB  DISE BOWL (St. George, Utah) Mohammed Konte, LB; Stephen Persley, CB  R BOWL (Mobile, Ala.) Stan Quintana, QB-DB Brad Wright, QB Robin Gabriel, QB Terance Mathis, WR Ron Shipley, OT David Sloan, TE Art Celestine, CB Ramos McDonald, CB Brian Urlacher, LB (team defensive MVP) Jarrod Baxter, RB Hank Baskett, WR; Ryan Cook, C Marcus Smith, WR  S VS. THE NATION (El Paso, Texas) Bo Greer, OG Travis Brown, WR; Devin Clark, OT Erik Cook, C
NORTI 2007 NORTI 1970 1971 1972 PARAE 2002 SENIO 1966 1981 1999 1995 1996 1998 2000 2002 2006 2008 TEXAS 2007 2008 2010	H-SOUTH ALL-STAR CLASSIC (Houston) Kenny Byrd, K  H-SOUTH SHRINE GAME (Miami, Fla.) Sam Scarber, RB John Shipkowski, OT Fred Henry, RB  DISE BOWL (St. George, Utah) Mohammed Konte, LB; Stephen Persley, CB  R BOWL (Mobile, Ala.) Stan Quintana, QB-DB Brad Wright, QB Robin Gabriel, QB Terance Mathis, WR Ron Shipley, OT David Sloan, TE Art Celestine, CB Ramos McDonald, CB Brian Urlacher, LB (team defensive MVP) Jarrod Baxter, RB Hank Baskett, WR; Ryan Cook, C Marcus Smith, WR  S VS. THE NATION (El Paso, Texas) Bo Greer, OG Travis Brown, WR; Devin Clark, OT Erik Cook, C  UCAL BOWL (Daytona Beach, Fla.)
NORTI 2007 NORTI 1970 1971 1972 PARAE 2002 SENIO 1966 1981 1999 1995 1996 1998 2000 2002 2006 2008 TEXAS 2007 2008 2010	H-SOUTH ALL-STAR CLASSIC (Houston) Kenny Byrd, K  H-SOUTH SHRINE GAME (Miami, Fla.) Sam Scarber, RB John Shipkowski, OT Fred Henry, RB  DISE BOWL (St. George, Utah) Mohammed Konte, LB; Stephen Persley, CB  R BOWL (Mobile, Ala.) Stan Quintana, QB-DB Brad Wright, QB Robin Gabriel, QB Terance Mathis, WR Ron Shipley, OT David Sloan, TE Art Celestine, CB Ramos McDonald, CB Brian Urlacher, LB (team defensive MVP) Jarrod Baxter, RB Hank Baskett, WR; Ryan Cook, C Marcus Smith, WR  S VS. THE NATION (EI Paso, Texas) Bo Greer, OG Travis Brown, WR; Devin Clark, OT Erik Cook, C  CCAL BOWL (Daytona Beach, Fla.) Nias Martin, DB; Lee Crosby, DB  ED NUMBERS Mike Williams
NORTI 2007  NORTI 1970 1971 1972  PARAL 2002  SENIO 1966 1981 1982 1990 1991 1995 1996 2002 2006 2008  TEXAS 2007  TROPI 2016  RETIR 40 42	H-SOUTH ALL-STAR CLASSIC (Houston) Kenny Byrd, K  H-SOUTH SHRINE GAME (Miami, Fla.) Sam Scarber, RB John Shipkowski, OT Fred Henry, RB  DISE BOWL (St. George, Utah) Mohammed Konte, LB; Stephen Persley, CB  R BOWL (Mobile, Ala.) Stan Quintana, QB-DB Brad Wright, QB Robin Gabriel, QB Terance Mathis, WR Ron Shipley, OT David Sloan, TE Art Celestine, CB Ramos McDonald, CB Brian Urlacher, LB (team defensive MVP) Jarrod Baxter, RB Hank Baskett, WR; Ryan Cook, C Marcus Smith, WR  S VS. THE NATION (EI Paso, Texas) Bo Greer, OG Travis Brown, WR; Devin Clark, OT Erik Cook, C  CCAL BOWL (Daytona Beach, Fla.) Nias Martin, DB; Lee Crosby, DB  ED NUMBERS Mike Williams Bobby Santiago
NORTI 2007  NORTI 1970 1971 1972  PARAE 2002  SENIO 1966 1981 1982 1990 1991 1995 1996 2002 2006 2008  TEXAS 2007  TROPI 2016  RETIR 40	H-SOUTH ALL-STAR CLASSIC (Houston) Kenny Byrd, K  H-SOUTH SHRINE GAME (Miami, Fla.) Sam Scarber, RB John Shipkowski, OT Fred Henry, RB  DISE BOWL (St. George, Utah) Mohammed Konte, LB; Stephen Persley, CB  R BOWL (Mobile, Ala.) Stan Quintana, QB-DB Brad Wright, QB Robin Gabriel, QB Terance Mathis, WR Ron Shipley, OT David Sloan, TE Art Celestine, CB Ramos McDonald, CB Brian Urlacher, LB (team defensive MVP) Jarrod Baxter, RB Hank Baskett, WR; Ryan Cook, C Marcus Smith, WR  S VS. THE NATION (EI Paso, Texas) Bo Greer, OG Travis Brown, WR; Devin Clark, OT Erik Cook, C  CCAL BOWL (Daytona Beach, Fla.) Nias Martin, DB; Lee Crosby, DB  ED NUMBERS Mike Williams

### YEAR-BY-YEAR AT DREAMSTYLE STADIUM


		AIDI		
Year	G R	ecord	Attendance	Average
1960	6	3-3	101,776 .	16,963
				17,019
				23,730
				20,970
				22,077
				20,460
				17,061
				14,504
				11,777
1969	5	2-3	72,972 .	14,594
				13,527
				20,064
1972	5	1-4	88,554 .	17,710
1973	5	3-2	77,766 .	15,553
				17,159
1975	6	4-2	98,624 .	17,437
				20,930
				17,571
				16,584
				20,907
				17,848
				16,402
				23,236
				19,124
				21,431
				19,752
				15,969
				15,629
				11,384
				20,726
1990	5	1-4	78,233 .	15,647
				15,822
				19,247
				25,307
				26,848
				25,383
				23,585
				30,662
				26,473
				25,111
				23,656
				31,268
				30,512
				35,127
				37,282
				38,341
				29,318
				29,751
				29,712
				26,944
				20,888
				20,027
				22,307
				23,537
				21,937
				23,528
				20,277
				21,194
				16,587
				15,747
iotais (58 yrs) 3	4616	/-1/6-3.	7,517,912	21,728

### **LARGEST HOME CROWDS**

ATTEN.	DATE	OPPONENT	SCORE
44,760	Sept. 17, 2005	New Mexico State	W, 38-21
44,075	Sept. 27, 2003	New Mexico State	W, 24-7
41,771	Sept. 1, 2001	UTÉP	W, 26-6
41,003	Sept. 8, 2007	New Mexico State	W, 44-34
40,182	Oct. 1, 2004	Utah	L, 28-7
39,233	Oct. 8, 2005	BYU	L, 27-24
38,746	Sept. 11, 2004	Texas Tech	W, 27-24
37,533	Sept. 5, 2005	UNLV	W, 24-22
37,287	Oct. 23, 2004	San Diego State	W, 19-9
37,156	Oct. 18, 1997	Rice	L, 35-23

### **LARGEST ROAD CROWDS**

ATTEN.	DATE	SITE	SCORE
100,990	Sept. 8, 2012	Austin, Texas	Texas 45, UNM 0
99,051	Nov. 11, 2017	College Station, Texas	Texas A&M 55, UNM 14
93,875	Sept. 6, 1986	Knoxville, Tenn.	Tennessee 35, UNM 21
89,792	Sept. 16, 1983	Knoxville, Tenn.	Tennessee 31, UNM 6
77,622	Sept. 14, 2019	South Bend, Ind.	Notre Dame 66, UNM 14
77,003	Sept. 8, 2018	Madison, Wisc.	Wisconsin 45, UNM 14
75,902	Oct. 5, 1985	Lincoln, Neb.	Nebraska 38, UNM 7
72,578	Oct. 21, 1989	Gainesville, Fla.	Florida 28, UNM 21
73,887	Sept. 5, 2009	College Station, Texas	Texas A&M 41, UNM 6
66,086	Oct. 27, 1990	Provo, Utah	BYU 55, UNM 31
64,740	Oct. 15, 1983	Provo, Utah	BYU 66, UNM 21



Year	Date	Opponent	Score	Year	Date	Opponent	Score
1892	Oct. 7	Albuquerque High School	L 0-5	1957	Sept. 21	New Mexico State	W 25-7
1893	Nov. 18	Albuquerque High School	W 4-0	1958	Oct. 4	Montana	
1894	Oct. 27	Albuquerque Indian School	L 0-4	1959	Sept. 19	New Mexico State	L 12-29
1895-98	177	No Varsity		1960	Sept. 17	University of Mexico	W 77-6
1899	Nov. 11	Albuquerque High School	W 5-0	1961	Sept. 23	New Mexico State	W 41-7
1900		No Varsity		1962	Sept. 15	New Mexico State	W 28-17
1901	Nov. 9	Albuquerque High School	T 0-0	1963	Sept. 28	Texas-El Paso	W 23-7
1902		No Varsity		1964	Sept. 26	Montana	W 20-0
1903	Oct. 3	Albuquerque Minors	W 8-0	1965	Sept. 25	Texas-El Paso	L 14-35
1904	Oct. 18	Menaul High School	W 11-0	1966	Sept. 17	Utah State	W 17-8
1905	Oct. 7	Menaul High School	T 5-5	1967	Sept. 16	Idaho State	W 24-3
1906	Oct. 13	Albuquerque Indian School	W 27-5	1968	Sept. 14	Colorado State	L 13-21
1907	Oct. 21	Albuquerque Indian School	W 44-0	1969	Sept. 27	Texas-El Paso	L 6-21
1908	Oct. 24	Albuquerque Indian School	W 33-0	1970	Sept. 19	Iowa State	L 3-32
1909	Oct. 15	El Paso Military	W 15-0	1971	Sept. 25	Iowa State	L 20-44
1910	Oct. 21	New Mexico Mines	L 0-9	1972	Sept. 16	New Mexico State	W 55-20
1911	Nov. 5	New Mexico Military	T 0-0	1973	Sept. 15	New Mexico State	W 48-6
1912	Nov. 9	Albuquerque Indian School	L 6-7	1974	Sept. 14	Colorado State	W 32-23
1913	Oct. 18	Menaul High School	W 28-0	1975	Sept. 13	Fresno State	W 29-0
1914	Oct. 31	Albuquerque Indian School	W 46-0	1976	Sept. 25	Texas Tech	L 16-20
1915	Oct. 30	New Mexico Military	L 3-6	1977	Oct. 8	Arizona State	L 24-45
1916	Oct. 14	Colorado School of Mines	L 0-23	1978	Sept. 23	Nevada-Las Vegas	W 24-0
1917	Oct. 20	Menaul High School	W 38-0	1979	Sept. 1	Louisiana Tech	W 34-0
1918		No Varsity		1980	Sept. 6	Brigham Young	W 25-21
1919	Oct. 18	New Mexico Mines	W 55-0	1981	Sept. 26	Air Force	W 27-10
1920	Oct. 30	Fort Bliss	W 12-0	1982	Sept. 11	Texas Tech	W 14-0
1921	Nov. 12	Fort Bliss	W 35-0	1983	Sept. 3	Utah	W 17-7
1922	Sept. 30	Albuquerque Indian School	W 33-0	1984	Sept. 8	New Mexico State	W 61-21
1923	Sept. 29	New Mexico Highlands	W 82-7	1985	Sept. 28	Air Force	L 12-49
1924	Oct. 11	Montezuma College	W 56-0	1986	Sept. 27	San Diego State	L 34-38
1925	Oct. 10	Montezuma College	W 10-0	1987	Sept. 26	Brigham Young	L 25-45
1926	Oct. 2	New Mexico Mines	W 20-0	1988	Sept. 3	Fresno State	L 21-68
1927	Oct. 1	New Mexico Mines	W 35-0	1989	Sept. 2	Brigham Young	L 3-24
1928	Sept. 29	New Mexico Mines	W 45-0	1990	Sept. 15	Arizona	L 10-25
1929	Oct. 5	New Mexico Mines	W 46-0	1991	Sept. 21	Nevada-Las Vegas	L 22-23
1930	Oct. 11	New Mexico Highlands	W 45-0	1992	Sept. 5	TCU	W 24-7
1931	Oct. 24	Occidental	W 14-0	1993	Sept. 4	Brigham Young	L 31-34
1932	Oct. 8	Northern Arizona	W 6-0	1994	Sept. 10	TCU	L 29-44
1933	Oct. 6	Northern Arizona	L 0-14	1995	Sept. 2	Northern Arizona	W 45-21
1934	Sept. 29	New Mexico Highlands	W 76-7	1996	Sept. 7	Northern Arizona	W 49-33
1935	Sept. 21	Western New Mexico	W 46-0	1997	Aug. 30	Northern Arizona	W 33-10
1936	Sept. 26	Western New Mexico	L 0-6	1998	Sept. 5	Idaho State	W 38-9
1937	Sept. 25	Western New Mexico	W 14-0	1999	Sept. 11	New Mexico State	L 28-35
1938	Sept. 23	Western New Mexico	W 40-0	2000	Sept. 2	Boise State	L 14-31
1939	Sept. 22	Western New Mexico	W 29-7	2001	Sept. 1	UTEP	W 26-6
1940	Oct. 4	Western New Mexico	W 28-0	2002	Aug. 31	Weber State	W 38-24
1941	Sept. 26	Northern Arizona	W 12-6	2003	Aug. 30	Texas State-San Marcos	W 72-8
1942	Sept. 19	Kirtland Air Force Base	W 7-6	2004	Sept. 3	Washington State	L 17-21
1943	Oct. 2	Kirtland Air Force Base	W 19-13	2005	Sept. 5	UNLV	
1944	Sept. 16	Amarillo Air Force Base	L 2-21	2006	Sept. 2	Portland State	L 6-17
1945	Sept. 22	Eastern New Mexico	W 78-0	2007	Sept. 8	New Mexico State	W 44-34
1946	Sept. 21	Northern Arizona	W 12-7	2008	Aug. 30	TCU	
1947	Sept. 27	Arizona State	L 12-25	2009	Sept. 12	Tulsa	L 10-44
1948	Oct. 9	New Mexico State	W 61-0	2010	Sept. 11	Texas Tech	L 17-52
1949	Sept. 24	Wyoming	L 14-41	2011	Sept. 3	Colorado State	L 10-14
1950	Sept. 23	Northern Arizona		2012	Sept. 1	Southern	W, 66-21
1951	Sept. 22	Northern Arizona	W 55-6	2013	Aug. 31	UTSA	L 13-21
1952	Oct. 4	New Mexico State		2014	Aug. 30	UTEP	L 24-31
1953	Oct. 3	Brigham Young	T 12-12	2015	Sept. 5	Mississippi Valley State	W 66-0
1954	Oct. 2	Utah State		2016	Sept. 1	South Dakota	
1955	Sept. 17	New Mexico State	W 14-7	2017	Sept. 2	Abilene Christian	W 38-14
1956	Sept. 29	Utah State		2018	Sept. 1	Incarnate Word	W 60-32
				2019	Aug. 31	Sam Houston State	W 39-31
1				Record	: 78-39-4 (.66		
-		1000年間は1000年間では、1000年間では1000年間である。	The same of the sa				

Year	Date	Opponent Scor	e	Year	Date	Opponent	Score
1892	Oct. 7	Albuquerque High SchoolL 0-	5	1959	Sept. 19	New Mexico State	L 12-29
1893	Nov. 18	Albuquerque High SchoolW 4-	0	1960	Sept. 17	University of Mexico	W 77-6
1894	Oct. 27	Albuquerque Indian SchoolL 0-	4	1961	Sept. 23	New Mexico State	W 41-7
1895-98		No Varsity		1962	Sept. 15	New Mexico State	W 28-17
1899	Nov. 11	Albuquerque High SchoolW 5-	0	1963	Sept. 28	Texas-El Paso	
1900		No Varsity		1964	Sept. 19	at Utah	L 0-16
1901	Nov. 9	Albuquerque High School T 0		1965	Sept. 25	Texas-El Paso	A SECTION OF THE PARTY OF THE P
1902		No Varsity		1966	Sept. 17	Utah State	
1903	Oct. 3	Albuquerque MinorsW 8-		1967	Sept. 16	Idaho State	
1904	Oct. 18	Menaul High SchoolW 11-		1968	Sept. 14	Colorado State	
1905	Oct. 7	Menaul High School T 5-	1 1 1 1 1 1 1 1 1 1 1 1	1969	Sept. 20	at Army	THE REAL PROPERTY OF THE PROPE
1906	Oct. 13	Albuquerque High SchoolW 28-		1970	Sept. 19	lowa State	
1907	Oct. 21	Albuquerque Indian School	Miles College	1971	Sept. 18	at Texas Tech	
1908	Oct. 24	Albuquerque Indian School	420	1972	Sept. 16	New Mexico State	
1909	Oct. 1	at El Paso MilitaryL 0-1		1973	Sept. 15	New Mexico State	
1910	Oct. 21	New Mexico MinesL 0		1974	Sept. 14	Colorado State	After the form to be a second of the second
1911 1912	Oct. 29	at El Paso MilitaryL 0-		1975	Sept. 13	Fresno State	
1912	Nov. 2	at New Mexico MilitaryL 0-2		1976	Sept. 18	at Texas-El Paso	
	Oct. 18	Menaul High School		1977	Sept. 10	at Hawai`i	
1914 1915	Oct. 23 Oct. 30	at New Mexico MilitaryL 3-1 New Mexico MilitaryL 3-		1978 1979	Sept. 9	at Hawai`i Louisiana Tech	
1916	Oct. 7			1980	Sept. 1		
1917	Oct. 7	at Colorado CollegeL 2-4 Menaul High SchoolW 38-		1981	Sept. 6 Sept. 5	Brigham Young Houston	
1918	Oct. 20	No Varsity		1982		at Wyoming	
1919	Oct. 18	New Mexico MinesW 55-		1983	Sept. 4 Sept. 3	Utah	
1920	Oct. 16	at Colorado CollegeL 3-4		1984	Sept. 8	New Mexico State	
1921	Oct. 15	at Colorado CollegeL 0-		1985	Sept. 7	at Texas Tech	
1922	Sept. 30	Albuquerque Indian SchoolW 33-		1986	Sept. 7	at Tennessee	
1923	Sept. 29	New Mexico HighlandsW 82-		1987	Sept. 5	at Utah	
1924	Oct. 11	Montezuma CollegeW 56-		1988	Sept. 3	Fresno State	
1925	Oct. 3	at Colorado College T 0-		1989	Sept. 2	Brigham Young	
1926	Oct. 2	New Mexico MinesW 20-		1990	Sept. 1	at New Mexico State	
1927	Oct. 1	New Mexico MinesW 35-		1991	Aug. 31	at Texas-El Paso	
1928	Sept. 29	New Mexico MinesW 45-		1992	Sept. 5	TCU	
1929	Oct. 5	New Mexico MinesW 46-	0	1993	Sept. 4	Brigham Young	
1930	Oct. 4	at OklahomaL 0-4	7	1994	Sept. 3	at Texas Tech	
1931	Oct. 17	at New Mexico MilitaryW 25-	0	1995	Sept. 2	Northern Arizona	W 45-21
1932	Oct. 8	Northern ArizonaW 6-	0	1996	Aug. 29	at New Mexico State	W 28-7
1933	Oct. 6	Northern ArizonaL 0-1	4	1997	Aug. 30	Northern Arizona	W 33-10
1934	Sept. 29	New Mexico HighlandsW 76-	7	1998	Sept. 5	Idaho State	
1935	Sept. 21	Western New MexicoW 46-	0	1999	Sept. 4	at Texas-El Paso	L 10-13
1936	Sept. 26	Western New MexicoL 0-		2000	Aug. 26	at Texas Tech	L 3-24
1937	Sept. 25	Western New MexicoW 14-		2001	Sept. 1	UTEP	
1938	Sept. 23	Western New MexicoW 40-		2002	Aug. 24	at North Carolina State	
1939	Sept. 22	Western New MexicoW 29-		2003	Aug. 30	Texas State-San Marcos	
1940	Sept. 28	at WyomingL 3-		2004	Sept. 3	Washington State	
1941	Sept. 25	Northern ArizonaW 12-		2005	Sept. 5	UNLV	
1942	Sept. 19	Kirtland Air Force BaseW 7-		2006	Sept. 2	Portland State	
1943	Sept. 25	at Colorado CollegeL 7-2		2007	Sept. 1	at UTEP	
1944	Sept. 16	Amarillo Air Force BaseL 2-2		2008	Aug. 30	TCU	The state of the s
1945	Sept. 22	Eastern New Mexico		2009	Sept. 5	at Texas A&M	TO THE PROPERTY OF THE PARTY OF
1946	Sept. 21	Northern Arizona		2010	Sept. 4	at Oregon	
1947 1948	Sept. 27 Sept. 25	at Colorado		2011 2012	Sept. 3	Colorado State Southern	
1949	Sept. 23	WyomingL 14-4		2012	Sept. 1	UTSA	
1950	Sept. 24	Northern Arizona		2013	Aug. 31 Aug. 30	UTEP	
1951	Sept. 22	Northern ArizonaW 55-		2014	Sept. 5	Mississippi Valley State	A SECTION OF THE PROPERTY OF T
1952	Sept. 27	at Brigham YoungL 10-1		2015	Sept. 3	South Dakota	AND THE RESIDENCE AND ADDRESS OF THE PARTY O
1953	Sept. 26	at Utah StateL 0-1		2017	Sept. 2	Abilene Christian	
1954	Sept. 18	at Brigham YoungW 21-1	3-440 - 51	2017	Sept. 2	Incarnate Word	
1955	Sept. 17	New Mexico StateW 14-	The second second	2019	Aug. 31	Sam Houston State	
1956	Sept. 22	at New Mexico State	Black Cong.		Record:	69-49-3 (.583)	
1957	Sept. 21	New Mexico StateW 25-	Marine Committee		Record:	58-23-2 (.711)	
1958	Sept. 20	at New Mexico StateW 16-		Away R	Michigan State of the State of	11-26-1 (.303)	
							3-200-1-0

Year	Date	Opponent So	core
1925	Nov. 7	ArizonaL (	)-24
1926	Oct. 23	Texas-El Paso	
1927	Nov. 5	ArizonaW	
1928	Oct. 27	New Mexico State W 14	
1929	Nov. 23	ArizonaL	
1930	Nov. 8	New Mexico StateL 6	
1931	Nov. 14	ArizonaT	
1932	Oct. 22	New Mexico StateT	
1933	Nov. 11	ArizonaW	
1934	Nov. 17	New Mexico State W 1	
1935	Nov. 23	ArizonaL6	
1936	Nov. 14	New Mexico StateL	Brown and Control
1937	Nov. 13	ArizonaL (	
1938	Nov. 12	New Mexico State W	
1939	Nov. 25	ArizonaW	
1940	Nov. 9	New Mexico State	
1940	Oct. 18		
		ArizonaL 6	
1942	Nov. 14	West Texas State	
1943	Oct. 16	Northern Arizona	
1944	Sept. 30	Colorado CollegeL 7	
1945	Nov. 10	UtahL 20	
1946	Nov. 16	ArizonaT 13	
1947	Nov. 22	Texas TechL 20	
1948	Nov. 6	ArizonaL 6	
1949	Nov. 19	Texas TechL (	
1950	Nov. 4	ArizonaL (	
1951	Nov. 17	Brigham YoungW 3	34-0
1952	Nov. 1	ArizonaL 7	
1953	Oct. 31	Denver W 20	
1954	Nov. 6	MontanaW 20	)-14
1955	Oct. 29	DenverL 6	
1956	Nov. 17	MontanaW 14	1-13
1957	Nov. 2	DenverL (	)-19
1958	Oct. 18	ArizonaW 33	
1959	Oct. 31	DenverW	12-0
1960	Nov. 19	MontanaW 2	24-7
1961	Nov. 4	Utah W 21	1-16
1962	Oct. 13	Utah StateW 14	1-13
1963	Nov. 16	Air ForceL 8	3-30
1964	Nov. 14	Colorado StateW 4	12-0
1965	Nov. 20	Iowa StateW 1	10-9
1966	Nov. 5	Colorado StateL 6	5-45
1967	Oct. 14	Arizona StateL 23	3-56
1968	Oct. 19	San Jose StateL 24	1-55
1969	Nov. 15	Wyoming	1-12
1970	Oct. 17	New Mexico State W 24	1-17
1971	Nov. 6	Utah W 57	
1972	Nov. 4	San Jose StateL 7	
1973	Nov. 10	UtahL 35	
1974	Oct. 12	San Jose StateL 11	
1975	Oct. 18	UtahW 27	
1976	Oct. 30	New Mexico State	
1977	Oct. 15	Wichita State	
1	JCt. 13	VV ZZ	

Date	Opponent	Score
Oct. 14	Texas Tech	
Oct. 6	San Diego State	
Oct. 11	Colorado State	
Oct. 10	Texas-El Paso	
Oct. 23	New Mexico State	
Nov. 5	Wyoming	
Oct. 13	Colorado State	
Oct. 26	Hawai`i	
Oct. 11	Texas-El Paso	
Oct. 10	Hawai`i	
Oct. 8	Utah	
Oct. 28	Wyoming	L 23-24
Sept. 22	Texas Tech	L 33-34
Sept. 28	New Mexico State	W 17-10
Oct. 3	San Diego State	L 21-49
Oct. 2	Hawai`i	W 41-14
Nov. 5	Utah	W 23-21
Sept. 30	Air Force	L 24-27
Sept. 28	TCU	W 27-7
Oct. 4	SMU	W 22-15
Oct. 10	Texas-El Paso	L 19-22
Oct. 30	UNLV	W 27-6
Sept. 23	Northern Arizona	W 35-38
Oct. 27	Air Force	W 52-33
Oct. 26	UtahW 4	2-35 (2OT)
Oct. 4	Utah State	W 34-7
Oct. 23	San Diego State	W 19-9
Oct. 8	BYU	
Oct. 7	Wyoming	
Sept. 29	BYU	
Oct. 4	Wyoming	
Oct. 24	UNLV	
Oct. 2	UTEP	L 20-38
Sept. 24	Sam Houston StateL	45-48 (OT)
Oct. 6	Texas State	
Sept. 28	UNLV	L 42-56
Sept. 26	Fresno State	
Oct. 17	Hawai'i	
Oct. 1	San Jose State	
Sept. 30	Air Force	
Sept. 29	Liberty	
0		75 52

### HOMECOMING RECORD BREAKDOWN

- HOIVIECOIVIING	S RECORD BREAKDO
All Games: 45-47-3 (.489)	vs. Sam Houston State: 0
vs. Air Force: 2-2	vs. San Diego State: 1-2
vs. Arizona: 4-8-2	vs. San Jose State: 1-3
vs. Arizona State: 0-1	vs. SMU: 1-0
vs. Brigham Young: 1-2	vs. TCU: 1-0
vs. Colorado College: 0-1	vs. Texas-El Paso: 3-2
vs. Colorado State: 1-3	vs. Texas State: 1-0
vs. Denver: 2-2	vs. Texas Tech: 0-4
vs. Fresno State: 0-1	vs. UNLV: 1-2
vs. Hawai`i: 2-3	vs. Utah: 4-4
vs. Iowa State: 1-0	vs. Utah State: 2-0
vs. Liberty 0-1	vs. West Texas State: 0-1
vs. Montana: 3-0	vs. Wichita State: 1-0
vs. New Mexico State: 7-3-1	vs. Wyoming: 3-2
vs. Northern Arizona: 2-0	

**Note:** According to The Mirage, UNM's yearbook, homecoming games between 1925-41 were always played against either New Mexico State or Arizona. The exception was 1926 when a field conflict prevented UNM from hosting either team.

**Year** 1978

Oct. 26

INC	DIVIDUAL			KICKOFF RETURNS   Year Name	NCAA Avg.	PASSING OFFENSE Year	NCAA	Avg.	
RUSHING				1950 Chuck Hill	1st 27.0	1967	4th	249.1	
Year Name	NCAA	Yds.	YPG	1951 Chuck Hill 1959 Don Perkins	1st 29.6 34.7	1975	2nd	229.1	
1957 Don Perkins 1959 Billy Brown	11th 5th	744 753	74.4 75.3	1966 Ken Wagner	18.3	TOTAL OFFENSE			
1970 Sam Scarber	21st	961	96.1	1967 Joe Casas	1st 26.2	Year	NCAA	Avg.	
1976 Mike Williams 1977 Mike Williams	10th 19th	1,240 1,096	112.7 109.6	1987 Terance Mathis 1995 Winslow Oliver	20th 23.3 2nd 31.7	1971 1978	2nd 17th	468.1 400.6	
2003 DonTrell Moore	15th	1,450	111.5	2000 Larry Davis	25.8	1986	4th	439.1	E PAR
2005 DonTrell Moore	10th	1,298	118.0	2006 DeAndre Wright	25.9	1994	6th	472.0	- Louis
2006 Rodney Ferguson 2016 Teriyon Gipson	23rd 18th	1,234 1,269	94.9 115.4	2012 Chase Clayton 2013 Carlos Wiggins	5th 30.4 5th 29.6	SCORING OFFENSE			
2010 Terryon dipson	1001	1,209	113.4	2013 Curios Wiggins	501 25.0	Year	NCAA	Avg.	
RUSHING YARDS PER CARRY				PUNT RETURNS	NCAA Aug	2016	23rd	36.7	
Year Name 2016 Teriyon Gipson		NCAA 1st	YPG 8.75	Year Name 1953 Bobby Lee	NCAA Avg. 3rd 19.4	RUSHING DEFENSE			
2016 Tyrone Owens		2nd	8.01	1958 Billy Brown	16.4	Year	NCAA	Avg.	
				1959 Tony Gray 1975 Randy Rich	18.0 7th 13.0	1952 1953		114.6 145.1	1
PASSING YARDS Year Name		NCAA	Yds.	1977 Max Hudspeth	4th 13.2	1982	13th	104.1	
1967 Terry Stone		1st	1,946	2008 Ian Clark	2nd 19.7	1983	18th	116.4	
1975 Steve Myer		2nd	2,501	2018 Marcus Hayes	1st 21.2	2001	5th 5th	87.4 86.1	
PASSING YARDS PER COMPL	ETION			TACKLES		2004	17th	108.2	
Year Name		NCAA	Yds.	Year Name	NCAA No./Avg.	DASSING DEFENSE			
2019 Tevaka Tuioti		10th	14.1	1993 Ray Wilson, FS 1998 Brian Urlacher, FS	157/14.3 178/14.8	PASSING DEFENSE Year	NCAA	Avg.	
PASSING EFFICIENCY				1999 Brian Urlacher, FS	154/14.0	1956		74.7	
Year Name		NCAA	Eff.	2009 Carmen Messina, LB 2010 Carmen Messina, LB	<b>1st 162/13.5</b> 27th 115/9.6	<b>1962</b> 1963	1st	<b>56.8</b> 86.3	
1986 Ned James 1997 Graham Leigh		10th 8th	141.6 153.6	2010 Carmen Messina, LB	T6th 142/11.8	1964	15th	82.9	1
1337 Granam Leigh		Oth	155.0	2014 Dakota Cox, LB	1st 116/12.9	1980		145.1	
TOTAL OFFENSE		NCAA	V-1-	SACKS		1981 1989		162.7 202.3	
Year Name 1975 Steve Myer		NCAA 3rd	Yds 215.4	Year Name	NCAA No.			202.3	
1978 Brad Wright		5th	200.3	1992 Jesse Becton, LB	14.5	TOTAL DEFENSE			
1994 Stoney Case 1998 Graham Leigh		3rd 19th	304.1 242.0	2000 Brian Johnson, DE 2001 Gary Davis, LB	9.5 8	<b>Year</b> 1952	NCAA 14th	<b>Avg.</b> 218.0	
1998 Granam Leigh		1901	242.0	2003 Daniel Kegler, DE	7.5	1962	17th	207.3	
FIELD GOALS				TACKLES FOR LOSS		1964 1980	20th	210.5 300.2	
Year Name 1997 Colby Cason		FGM/A 21-30	Avg. 1.75	Year Name	NCAA No./Avg.	1981		290.5	
2006 Kenny Byrd	12th	19-23	1.46	2003 Zach Rupp, DE	17/1.31	1983	18th	298.1	
2007 John Sullivan	1st	29-35	2.42	2009 Johnathan Rainey, DE	T24th 15.5/1.29	SCORING DEFENSE			
RECEIVING (Receptions)				FUMBLES CAUSED		Year	NCAA	Avg.	
Year Name	NCAA	No.	RPG	Year Name	NCAA No.	2004	20th	18.7	
1975 Preston Dennard, W 1987 Terance Mathis, WR	R 3rd 5th	59 73	5.4 6.6	1993 Eric Jack, CB 1999 Brian Urlacher, FS	4 5	TIME OF POSSESSION	V		
1989 Terance Mathis, WR	4th	88	7.3	2008 Zach Arnett, LB	T1st 6	Year	NCAA	Avg.	
1990 Eric Morgan, WR	3rd	80	6.7	FUMBLES RECOVERED		2012	2nd	33:47	
1991 Carl Winston, WR 1999 Martinez Williams, V	5th VR T35th	76 50	6.3 5.4	Year Name	NCAA No.	2016	6th	33:54	
2007 Marcus Smith, WR	133611	91	7.0	1993 Eric Jack, CB	4	SACKS			
2011 Ty Kirk, WR	T15th	91							
	T15th 61st	47	5.2	1994 Charles Butler, CB	5	Year NCAA		Yards Avg./gam	
			5.2	1994 Charles Butler, CB 1999 Brian Urlacher, FS 2004 Josh Bazinet, S	5 3 4	Year NCAA 1992 2000	40 50	Yards Avg./gam 261 3. 341 4.	.2
RECEIVING (Total Yards) Year Name		47 No.	Yds	1999 Brian Urlacher, FS 2004 Josh Bazinet, S Fola Fashola, LB	3 4 4	1992 2000 2001	40 50 26	261 3. 341 4. 198 2.	.4
RECEIVING (Total Yards) Year Name 1967 Ace Hendricks, TE	61st NCAA	47 <b>No.</b> 67	Yds 1,094	1999 Brian Urlacher, FS 2004 Josh Bazinet, S	3 4	1992 2000 2001 2002	40 50 26 38	261 3. 341 4. 198 2. 265 2.	.4
RECEIVING (Total Yards) Year Name	61st NCAA	47 No.	Yds	1999 Brian Urlacher, FS 2004 Josh Bazinet, S Fola Fashola, LB 2017 Jake Rothschiller, S	3 4 4 4th 3	1992 2000 2001 2002	40 50 26	261 3. 341 4. 198 2.	.4 .7 .0
RECEIVING (Total Yards) Year Name 1967 Ace Hendricks, TE 1975 Preston Dennard, W 1986 Terance Mathis, WR 1987 Terance Mathis, WR	61st  NCAA R	No. 67 59 53 73	Yds 1,094 962 955 1,132	1999 Brian Urlacher, FS 2004 Josh Bazinet, S Fola Fashola, LB 2017 Jake Rothschiller, S INTERCEPTIONS Year Name	3 4 4 4th 3	1992 2000 2001 2002 2003 2004	40 50 26 38 39	261 3. 341 4. 198 2. 265 2. 227 3.	.4 .7 .0
RECEIVING (Total Yards) Year Name 1967 Ace Hendricks, TE 1975 Preston Dennard, W 1986 Terance Mathis, WR 1987 Terance Mathis, WR 1991 Carl Winston, WR	61st  NCAA R	No. 67 59 53 73 76	Yds 1,094 962 955 1,132 1,177	1999 Brian Urlacher, FS 2004 Josh Bazinet, S Fola Fashola, LB 2017 Jake Rothschiller, S	3 4 4 4th 3	1992 2000 2001 2002 2003	40 50 26 38 39	261 3. 341 4. 198 2. 265 2. 227 3.	.4 .7 .0
RECEIVING (Total Yards) Year Name 1967 Ace Hendricks, TE 1975 Preston Dennard, W 1986 Terance Mathis, WR 1987 Terance Mathis, WR	61st  NCAA R	No. 67 59 53 73	Yds 1,094 962 955 1,132	1999 Brian Urlacher, FS 2004 Josh Bazinet, S Fola Fashola, LB 2017 Jake Rothschiller, S  INTERCEPTIONS Year Name 1976 Max Hudspeth, FS 1978 Doug Smith, FS 1979 Sharay Fields, CB	3 4 4 4th 3  NCAA No. 4th 7 11th 7 2nd 10	1992 2000 2001 2002 2003 2004 TURNOVER MARGIN Year 1996	40 50 26 38 39 42 NCAA 13th	261 3. 341 4. 198 2. 265 2. 227 3. 309 3. Mar. +0.91	.4 .7 .0
RECEIVING (Total Yards) Year Name 1967 Ace Hendricks, TE 1975 Preston Dennard, W 1986 Terance Mathis, WR 1991 Carl Winston, WR 1997 Pascal Volz, WR 2007 Marcus Smith, WR	61st  NCAA R 9th	No. 67 59 53 73 76 69	Yds 1,094 962 955 1,132 1,177 1,229	1999 Brian Urlacher, FS 2004 Josh Bazinet, S Fola Fashola, LB 2017 Jake Rothschiller, S  INTERCEPTIONS Year Name 1976 Max Hudspeth, FS 1978 Doug Smith, FS 1979 Sharay Fields, CB 2004 Brandon Payne, CB	3 4 4th 3  NCAA No. 4th 7 11th 7 2nd 10 T4th 6	1992 2000 2001 2002 2003 2004 TURNOVER MARGIN Year	40 50 26 38 39 42	261 3. 341 4. 198 2. 265 2. 227 3. 309 3. Mar.	.4 .7 .0
RECEIVING (Total Yards) Year Name 1967 Ace Hendricks, TE 1975 Preston Dennard, W 1986 Terance Mathis, WR 1997 Terance Mathis, WR 1991 Carl Winston, WR 1997 Pascal Volz, WR	61st  NCAA R 9th	No. 67 59 53 73 76 69	Yds 1,094 962 955 1,132 1,177 1,229	1999 Brian Urlacher, FS 2004 Josh Bazinet, S Fola Fashola, LB 2017 Jake Rothschiller, S  INTERCEPTIONS Year Name 1976 Max Hudspeth, FS 1978 Doug Smith, FS 1979 Sharay Fields, CB	3 4 4 4th 3  NCAA No. 4th 7 11th 7 2nd 10	1992 2000 2001 2002 2003 2004 TURNOVER MARGIN Year 1996 2000 NET PUNTING	40 50 26 38 39 42 NCAA 13th 22nd	261 3. 341 4. 198 2. 265 2. 227 3. 309 3.  Mar. +0.91 +0.67	.4 .7 .0
RECEIVING (Total Yards) Year 1967 Ace Hendricks, TE 1975 Preston Dennard, W 1986 Terance Mathis, WR 1991 Carl Winston, WR 1997 Pascal Volz, WR 2007 Marcus Smith, WR  ALL-PURPOSE YARDS Year 1989 Terance Mathis, WR	61st  NCAA R 9th	No. 67 59 53 76 69 91 NCAA 5th	Yds 1,094 962 955 1,132 1,177 1,229 1,125 YPG 178.2	1999 Brian Urlacher, FS 2004 Josh Bazinet, S Fola Fashola, LB 2017 Jake Rothschiller, S  INTERCEPTIONS Year Name 1976 Max Hudspeth, FS 1978 Doug Smith, FS 1979 Sharay Fields, CB 2004 Brandon Payne, CB 2005 Gabriel Fulbright, CB 2008 Glover Quin, CB	3 4 4th 3  NCAA No. 4th 7 11th 7 2nd 10 T4th 6 T9th 5	1992 2000 2001 2002 2003 TURNOVER MARGIN Year 1996 2000  NET PUNTING Year	40 50 26 38 39 42 NCAA 13th 22nd	261 3. 341 4. 198 2. 265 2. 227 3. 309 3.  Mar. +0.91 +0.67	.4 .7 .0
RECEIVING (Total Yards) Year Name 1967 Ace Hendricks, TE 1975 Preston Dennard, W 1986 Terance Mathis, WR 1991 Carl Winston, WR 1997 Pascal Volz, WR 2007 Marcus Smith, WR  ALL-PURPOSE YARDS Year Name 1989 Terance Mathis, WR 1994 Winslow Oliver, TB	61st  NCAA R 9th	No. 67 59 53 73 76 69 91 NCAA 5th 14th	Yds 1,094 962 955 1,132 1,177 1,229 1,125 YPG 178.2 139.7	1999 Brian Urlacher, FS 2004 Josh Bazinet, S Fola Fashola, LB 2017 Jake Rothschiller, S  INTERCEPTIONS Year Name 1976 Max Hudspeth, FS 1978 Doug Smith, FS 1979 Sharay Fields, CB 2004 Brandon Payne, CB 2005 Gabriel Fulbright, CB 2008 Glover Quin, CB  PASSES DEFENDED	3 4 4th 3  NCAA No. 4th 7 11th 7 2nd 10 74th 6 79th 5 T19th 5	1992 2000 2001 2002 2003 2004  TURNOVER MARGIN Year 1996 2000  NET PUNTING Year 1954	40 50 26 38 39 42 NCAA 13th 22nd	261 3. 341 4. 198 2. 265 2. 227 3. 309 3.  Mar. +0.91 +0.67	.4 .7 .0
RECEIVING (Total Yards) Year 1967 Ace Hendricks, TE 1975 Preston Dennard, W 1986 Terance Mathis, WR 1991 Carl Winston, WR 1997 Pascal Volz, WR 2007 Marcus Smith, WR  ALL-PURPOSE YARDS Year 1989 Terance Mathis, WR	61st  NCAA R 9th	No. 67 59 53 76 69 91 NCAA 5th	Yds 1,094 962 955 1,132 1,177 1,229 1,125 YPG 178.2	1999 Brian Urlacher, FS 2004 Josh Bazinet, S Fola Fashola, LB 2017 Jake Rothschiller, S  INTERCEPTIONS Year Name 1976 Max Hudspeth, FS 1978 Doug Smith, FS 1979 Sharay Fields, CB 2004 Brandon Payne, CB 2005 Gabriel Fulbright, CB 2008 Glover Quin, CB  PASSES DEFENDED Year Name 2004 Brandon Payne, CB	3 4 4 4th 3  NCAA No. 4th 7 11th 7 2nd 10 T4th 6 T9th 5 T19th 5  NCAA No. 1st 23	1992 2000 2001 2002 2003 2004  TURNOVER MARGIN Year 1996 2000  NET PUNTING Year 1954 1993 2017	40 50 26 38 39 42 NCAA 13th 22nd NCAA 1st	261 3. 341 4. 198 2. 265 2. 227 3. 309 3.  Mar. +0.91 +0.67  Avg. 42.6* 41.8 42.0	.4 .7 .0
RECEIVING (Total Yards) Year 1967 Ace Hendricks, TE 1975 Preston Dennard, W 1986 Terance Mathis, WR 1991 Carl Winston, WR 1997 Pascal Volz, WR 2007 Marcus Smith, WR  ALL-PURPOSE YARDS Year 1989 Terance Mathis, WR 1994 Winslow Oliver, TB 1995 Winslow Oliver, TB	61st  NCAA R 9th T24th	No. 67 59 53 73 76 69 91 NCAA 5th 14th 6th	Yds 1,094 962 955 1,132 1,177 1,229 1,125 YPG 178.2 139.7 173.6	1999 Brian Urlacher, FS 2004 Josh Bazinet, S Fola Fashola, LB 2017 Jake Rothschiller, S  INTERCEPTIONS Year Name 1976 Max Hudspeth, FS 1978 Doug Smith, FS 1979 Sharay Fields, CB 2004 Brandon Payne, CB 2005 Gabriel Fulbright, CB 2008 Glover Quin, CB  PASSES DEFENDED Year Name	3 4 4 4th 3  NCAA No. 4th 7 11th 7 2nd 10 74th 6 79th 5 T19th 5	1992 2000 2001 2002 2003 2004  TURNOVER MARGIN Year 1996 2000  NET PUNTING Year 1954 1993 2017 2019	40 50 26 38 39 42 NCAA 13th 22nd NCAA 1st 1st 6th 9th	261 3. 341 4. 198 2. 265 2. 227 3. 309 3.  Mar. +0.91 +0.67  Avg. 42.6* 41.8 42.0 42.1	.4 .7 .0
Part Name 1967 Ace Hendricks, TE 1975 Preston Dennard, W 1986 Terance Mathis, WR 1987 Terance Mathis, WR 1991 Carl Winston, WR 1997 Pascal Volz, WR 2007 Marcus Smith, WR  ALL-PURPOSE YARDS Year Name 1989 Terance Mathis, WR 1994 Winslow Oliver, TB 1995 Winslow Oliver, TB 2003 DonTrell Moore, TB 2013 Carlos Wiggins, KR/V	61st  NCAA R 9th T24th	No. 67 59 53 73 76 69 91 NCAA 5th 14th 6th 35th	Yds 1,094 962 955 1,132 1,177 1,229 1,125 YPG 178.2 139.7 173.6 125.1	1999 Brian Urlacher, FS 2004 Josh Bazinet, S Fola Fashola, LB 2017 Jake Rothschiller, S  INTERCEPTIONS Year Name 1976 Max Hudspeth, FS 1978 Doug Smith, FS 1979 Sharay Fields, CB 2004 Brandon Payne, CB 2005 Gabriel Fulbright, CB 2008 Glover Quin, CB  PASSES DEFENDED Year Name 2004 Brandon Payne, CB	3 4 4 4th 3  NCAA No. 4th 7 11th 7 2nd 10 74th 6 79th 5 T19th 5 T19th 5  NCAA No. 1st 23 T8th 16	1992 2000 2001 2002 2003 2004  TURNOVER MARGIN Year 1996 2000  NET PUNTING Year 1954 1993 2017	40 50 26 38 39 42 NCAA 13th 22nd NCAA 1st 1st 6th 9th	261 3. 341 4. 198 2. 265 2. 227 3. 309 3.  Mar. +0.91 +0.67  Avg. 42.6* 41.8 42.0 42.1	.4 .7 .0
RECEIVING (Total Yards) Year Name 1967 Ace Hendricks, TE 1975 Preston Dennard, W 1986 Terance Mathis, WR 1991 Carl Winston, WR 1997 Pascal Volz, WR 2007 Marcus Smith, WR  ALL-PURPOSE YARDS Year Name 1989 Terance Mathis, WR 1994 Winslow Oliver, TB 1995 Winslow Oliver, TB 2003 DonTrell Moore, TB 2013 Carlos Wiggins, KR/V  SCORING Year Name	61st  NCAA R 9th T24th  VR	No. 67 59 53 73 76 69 91 NCAA 5th 14th 6th 35th 20th	Yds 1,094 962 962 951,132 1,177 1,229 1,125 YPG 178.2 139.7 173.6 125.1 141.9	1999 Brian Urlacher, FS 2004 Josh Bazinet, S Fola Fashola, LB 2017 Jake Rothschiller, S  INTERCEPTIONS Year Name 1976 Max Hudspeth, FS 1978 Doug Smith, FS 1979 Sharay Fields, CB 2004 Brandon Payne, CB 2005 Gabriel Fulbright, CB 2008 Glover Quin, CB  PASSES DEFENDED Year Name 2004 Brandon Payne, CB 2008 Glover Quin, CB 2008 Glover Quin, CB	3 4 4 4th 3  NCAA No. 4th 7 11th 7 2nd 10 74th 6 79th 5 T19th 5 T19th 5  NCAA No. 1st 23 T8th 16	1992 2000 2001 2002 2003 2004  TURNOVER MARGIN Year 1996 2000  NET PUNTING Year 1954 1993 2017 2019 *touchbacks not figu KICKOFF RETURNS	40 50 26 38 39 42 NCAA 13th 22nd NCAA 1st 1st 6th 9th red into net pure	261 3. 341 4. 198 2. 265 2. 227 3. 309 3.  Mar. +0.91 +0.67  Avg. 42.6* 41.8 42.0 42.1 nting in 1954	.4 .7 .0
Part Name 1967 Ace Hendricks, TE 1975 Preston Dennard, W 1986 Terance Mathis, WR 1987 Terance Mathis, WR 1991 Carl Winston, WR 1997 Pascal Volz, WR 2007 Marcus Smith, WR  ALL-PURPOSE YARDS Year Name 1989 Terance Mathis, WR 1994 Winslow Oliver, TB 1995 Winslow Oliver, TB 2003 DonTrell Moore, TB 2013 Carlos Wiggins, KR/N  SCORING Year Name 1958 Don Black, WR	61st  NCAA  R  9th T24th  VR  NCAA T14th	No. 67 59 53 73 76 69 91 NCAA 5th 14th 6th 35th 20th	Yds 1,094 962 955 1,132 1,177 1,229 1,125 YPG 178.2 139.7 173.6 125.1 141.9	1999 Brian Urlacher, FS 2004 Josh Bazinet, S Fola Fashola, LB 2017 Jake Rothschiller, S  INTERCEPTIONS Year Name 1976 Max Hudspeth, FS 1978 Doug Smith, FS 1979 Sharay Fields, CB 2004 Brandon Payne, CB 2005 Gabriel Fulbright, CB 2008 Glover Quin, CB  PASSES DEFENDED Year Name 2004 Brandon Payne, CB 2008 Glover Quin, CB  TEAN RUSHING OFFENSE	3 4 4 4th 3  NCAA No. 4th 7 11th 7 2nd 10 74th 6 79th 5 T19th 5 T19th 5  NCAA No. 1st 23 T8th 16	1992 2000 2001 2002 2003 2004 TURNOVER MARGIN Year 1996 2000 NET PUNTING Year 1954 1993 2017 2019 *touchbacks not figu KICKOFF RETURNS Year	40 50 26 38 39 42 NCAA 13th 22nd NCAA 1st 1st 6th 9th red into net pur	261 3. 341 4. 198 2. 265 2. 227 3. 309 3.  Mar. +0.91 +0.67  Avg. 42.6* 41.8 42.0 42.1 nting in 1954  Avg.	.4 .7 .0
RECEIVING (Total Yards) Year Name 1967 Ace Hendricks, TE 1975 Preston Dennard, W 1986 Terance Mathis, WR 1991 Carl Winston, WR 1997 Pascal Volz, WR 2007 Marcus Smith, WR  ALL-PURPOSE YARDS Year Name 1989 Terance Mathis, WR 1994 Winslow Oliver, TB 1995 Winslow Oliver, TB 2003 DonTrell Moore, TB 2013 Carlos Wiggins, KR/V  SCORING Year Name	61st  NCAA R 9th T24th  VR	No. 67 59 53 73 76 69 91 NCAA 5th 14th 6th 35th 20th	Yds 1,094 962 962 951,132 1,177 1,229 1,125 YPG 178.2 139.7 173.6 125.1 141.9	1999 Brian Urlacher, FS 2004 Josh Bazinet, S Fola Fashola, LB 2017 Jake Rothschiller, S  INTERCEPTIONS Year Name 1976 Max Hudspeth, FS 1978 Doug Smith, FS 1979 Sharay Fields, CB 2004 Brandon Payne, CB 2005 Gabriel Fulbright, CB 2008 Glover Quin, CB  PASSES DEFENDED Year Name 2004 Brandon Payne, CB 2008 Glover Quin, CB  TEAN  RUSHING OFFENSE Year NCAA 1957 ——	3 4 4 4th 3  NCAA No. 4th 7 11th 7 2nd 10 T4th 6 T9th 5 T19th 5  NCAA No. 1st 23 T8th 16  Avg. 210.4	1992 2000 2001 2002 2003 2004  TURNOVER MARGIN Year 1996 2000  NET PUNTING Year 1954 1993 2017 2019 *touchbacks not figu KICKOFF RETURNS Year 1959 1993	NCAA 1st 1st 6th 9th red into net pur	261 3. 341 4. 198 2. 265 2. 227 3. 309 3.  Mar. +0.91 +0.67  Avg. 42.6* 41.8 42.0 42.1 nting in 1954  Avg. 25.6 25.9	.4 .7 .0
PRECEIVING (Total Yards) Year Name 1967 Ace Hendricks, TE 1975 Preston Dennard, W 1986 Terance Mathis, WR 1987 Terance Mathis, WR 1991 Carl Winston, WR 1991 Pascal Volz, WR 2007 Marcus Smith, WR 2007 Marcus Smith, WR  ALL-PURPOSE YARDS Year Name 1989 Terance Mathis, WR 1994 Winslow Oliver, TB 2003 DonTrell Moore, TB 2013 Carlos Wiggins, KR/N  SCORING Year Name 1958 Don Black, WR 1963 Bucky Stallings, RB 1971 Rocky Long, QB 1975 Bob Berg, PK	NCAA R 9th T24th  VR  NCAA T14th 21st 22nd 9th	No. 67 59 53 73 76 69 91 NCAA 5th 14th 6th 35th 20th Pts. 58 56 80 83	Yds 1,094 962 962 935 1,137 1,229 1,125 YPG 178.2 139.7 173.6 125.1 141.9 Avg. 5.8 5.6 7.3 7.6	1999 Brian Urlacher, FS 2004 Josh Bazinet, S Fola Fashola, LB 2017 Jake Rothschiller, S  INTERCEPTIONS Year Name 1976 Max Hudspeth, FS 1978 Doug Smith, FS 1979 Sharay Fields, CB 2004 Brandon Payne, CB 2005 Gabriel Fulbright, CB 2008 Glover Quin, CB  PASSES DEFENDED Year Name 2004 Brandon Payne, CB 2008 Glover Quin, CB  TEAN  RUSHING OFFENSE Year NCAA 1957 —— 1959 3rd	3 4 4 4th 3  NCAA No. 4th 7 11th 7 2nd 10 74th 6 79th 5 T19th 5 T19th 5  NCAA No. 1st 23 T8th 16  Avg. 210.4 289.8	1992 2000 2001 2002 2003 2004  TURNOVER MARGIN Year 1996 2000  NET PUNTING Year 1954 1993 2017 2019 *touchbacks not figu KICKOFF RETURNS Year	NCAA 1st 6th 9th red into net pur	261 3. 341 4. 198 2. 265 2. 227 3. 309 3.  Mar. +0.91 +0.67  Avg. 42.6* 41.8 42.0 42.1 nting in 1954  Avg. 25.6	.4 .7 .0
RECEIVING (Total Yards) Year Name 1967 Ace Hendricks, TE 1975 Preston Dennard, W 1986 Terance Mathis, WR 1991 Carl Winston, WR 1997 Pascal Volz, WR 2007 Marcus Smith, WR  ALL-PURPOSE YARDS Year Name 1989 Terance Mathis, WR 1994 Winslow Oliver, TB 2003 DonTrell Moore, TB 2013 Carlos Wiggins, KR/V  SCORING Year Name 1958 Don Black, WR 1963 Bucky Stallings, RB 1971 Bob Berg, PK 1985 Willie Turral, RB	NCAA  R  9th T24th  VR  NCAA T14th 21st 22nd 9th 14th	No. 67 59 53 73 76 69 91 NCAA 5th 14th 6th 35th 20th Pts. 58 80 80 83 90	Yds 1,094 962 955 1,132 1,177 1,225 YPG 178.2 139.7 173.6 125.1 141.9 Avg. 5.8 5.6 7.3 7.6 8.2	1999 Brian Urlacher, FS 2004 Josh Bazinet, S Fola Fashola, LB 2017 Jake Rothschiller, S  INTERCEPTIONS Year Name 1976 Max Hudspeth, FS 1978 Doug Smith, FS 1979 Sharay Fields, CB 2004 Brandon Payne, CB 2005 Gabriel Fulbright, CB 2008 Glover Quin, CB  PASSES DEFENDED Year Name 2004 Brandon Payne, CB 2008 Glover Quin, CB  TEAN  RUSHING OFFENSE Year NCAA 1957 — 1959 3rd 1962 10th	3 4 4 4th 3  NCAA No. 4th 7 11th 7 2nd 10 74th 6 79th 5 T19th 5 T19th 5  NCAA No. 1st 23 78th 16  Avg. 210.4 289.8 242.8	1992 2000 2001 2002 2003 2004 TURNOVER MARGIN Year 1996 2000 NET PUNTING Year 1954 1993 2017 2019 *touchbacks not figu KICKOFF RETURNS Year 1959 1993 1995	NCAA 1st 1st 6th 9th red into net pur	261 3. 341 4. 198 2. 265 2. 227 3. 309 3.  Mar. +0.91 +0.67  Avg. 42.6* 41.8 42.0 42.1 nting in 1954  Avg. 25.6 25.9	.4 .7 .0
RECEIVING (Total Yards) Year Name 1967 Ace Hendricks, TE 1975 Preston Dennard, W 1986 Terance Mathis, WR 1987 Terance Mathis, WR 1991 Carl Winston, WR 1991 Pascal Volz, WR 2007 Marcus Smith, WR 2007 Marcus Smith, WR  ALL-PURPOSE YARDS Year Name 1989 Terance Mathis, WR 1995 Winslow Oliver, TB 1995 Winslow Oliver, TB 2003 DonTrell Moore, TB 2013 Carlos Wiggins, KR/N  SCORING Year Name 1958 Don Black, WR 1963 Bucky Stallings, RB 1971 Rocky Long, QB 1975 Bob Berg, PK 1985 Willie Turral, RB 2003 DonTrell Moore, TB 2005 DonTrell Moore, TB	NCAA  R  9th T24th  NCAA T14th 21st 22nd 9th 14th 8th 10th	No. 67 59 53 73 76 69 91 NCAA 5th 14th 20th 20th Pts. 58 56 80 83 90 126 104	Yds 1,094 962 962 932 1,137 1,229 1,125 YPG 178.2 139.7 173.6 125.1 141.9 Avg. 5.8 5.8 5.6 7.3 7.6 8.2 9.7 9.5	1999 Brian Urlacher, FS 2004 Josh Bazinet, S Fola Fashola, LB 2017 Jake Rothschiller, S  INTERCEPTIONS Year Name 1976 Max Hudspeth, FS 1978 Doug Smith, FS 1979 Sharay Fields, CB 2004 Brandon Payne, CB 2005 Gabriel Fulbright, CB 2008 Glover Quin, CB  PASSES DEFENDED Year Name 2004 Brandon Payne, CB 2008 Glover Quin, CB  TEAN  RUSHING OFFENSE Year NCAA 1957 1959 3rd 1962 10th 1964 10th 1970 2nd	3 4 4 4th 3  NCAA No. 4th 7 11th 7 2nd 10 T4th 6 T9th 5 T19th 5  NCAA No. 1st 23 T8th 16  Avg. 210.4 289.8 242.8 211.9 350.1	1992 2000 2001 2002 2003 2004  TURNOVER MARGIN Year 1996 2000  NET PUNTING Year 1954 1993 2017 2019 *touchbacks not figu KICKOFF RETURNS Year 1959 1993 1995  PUNT RETURNS Year	NCAA 1st 1st 6th 9th red into net pur  NCAA 3rd Sth 1st NCAA	261 3. 341 4. 198 2. 265 2. 227 3. 309 3.  Mar. +0.91 +0.67  Avg. 42.6* 41.8 42.0 42.1 nting in 1954  Avg. 25.6 25.9 27.1  Avg.	.4 .7 .0
RECEIVING (Total Yards) Year Name 1967 Ace Hendricks, TE 1975 Preston Dennard, W 1986 Terance Mathis, WR 1991 Carl Winston, WR 1997 Pascal Volz, WR 2007 Marcus Smith, WR 2007 Marcus Smith, WR 20189 Terance Mathis, WR 20199 Winslow Oliver, TB 1995 Winslow Oliver, TB 2003 Carlos Wiggins, KR/N SCORING Year Name 1958 Don Black, WR 1963 Bucky Stallings, RB 1971 Rocky Long, QB 1975 Bob Berg, PK 1985 Willie Turral, RB 2003 DonTrell Moore, TB	NCAA R 9th T24th  NCAA T14th 21st 22nd 9th 14th 8th	No. 67 59 53 73 76 69 91  NCAA 5th 14th 6th 35th 20th  Pts. 58 80 83 90 126	Yds 1,094 962 955 1,132 1,177 1,229 1,125 YPG 178.2 139.7 173.6 125.1 141.9 Avg. 5.8 5.6 7.3 7.6 8.2 9.7	1999 Brian Urlacher, FS 2004 Josh Bazinet, S Fola Fashola, LB 2017 Jake Rothschiller, S  INTERCEPTIONS Year Name 1976 Max Hudspeth, FS 1978 Doug Smith, FS 1979 Sharay Fields, CB 2004 Brandon Payne, CB 2005 Gabriel Fulbright, CB 2008 Glover Quin, CB  PASSES DEFENDED Year Name 2004 Brandon Payne, CB 2008 Glover Quin, CB  TEAN  RUSHING OFFENSE Year NCAA 1957 — 1959 3rd 1962 10th 1964 10th 1970 2nd 1971 2nd	3 4 4 4th 3  NCAA No. 4th 7 11th 7 2nd 10 T4th 6 T9th 5 T19th 5  NCAA No. 1st 23 T8th 16  Avg. 210.4 289.8 242.8 211.9 350.1 384.5	1992 2000 2001 2002 2003 2004 TURNOVER MARGIN Year 1996 2000 NET PUNTING Year 1954 1993 2017 2019 *touchbacks not figu KICKOFF RETURNS Year 1959 1993 1995 PUNT RETURNS Year 2008	NCAA 1st 6th 9th NCAA 3rd 5th 1st NCAA 3rd 5th 1st NCAA 3rd 5th 1st	261 3. 341 4. 198 2. 265 2. 227 3. 309 3.  Mar. +0.91 +0.67  Avg. 42.6* 41.8 42.0 42.1 nting in 1954  Avg. 25.6 25.9 27.1  Avg. 15.4	.4 .7 .0
RECEIVING (Total Yards) Year Name 1967 Ace Hendricks, TE 1975 Preston Dennard, W 1986 Terance Mathis, WR 1987 Terance Mathis, WR 1991 Carl Winston, WR 1991 Pascal Volz, WR 2007 Marcus Smith, WR 2007 Marcus Smith, WR  ALL-PURPOSE YARDS Year Name 1989 Terance Mathis, WR 1995 Winslow Oliver, TB 1995 Winslow Oliver, TB 2003 DonTrell Moore, TB 2013 Carlos Wiggins, KR/N  SCORING Year Name 1958 Don Black, WR 1963 Bucky Stallings, RB 1971 Rocky Long, QB 1975 Bob Berg, PK 1985 Willie Turral, RB 2003 DonTrell Moore, TB 2005 DonTrell Moore, TB	NCAA  R  9th T24th  NCAA T14th 21st 22nd 9th 14th 8th 10th	No. 67 59 53 73 76 69 91 NCAA 5th 14th 20th 20th Pts. 58 56 80 83 90 126 104	Yds 1,094 962 962 932 1,137 1,229 1,125 YPG 178.2 139.7 173.6 125.1 141.9 Avg. 5.8 5.8 5.6 7.3 7.6 8.2 9.7 9.5	1999 Brian Urlacher, FS 2004 Josh Bazinet, S Fola Fashola, LB 2017 Jake Rothschiller, S  INTERCEPTIONS Year Name 1976 Max Hudspeth, FS 1978 Doug Smith, FS 1979 Sharay Fields, CB 2004 Brandon Payne, CB 2005 Gabriel Fulbright, CB 2008 Glover Quin, CB  PASSES DEFENDED Year Name 2004 Brandon Payne, CB 2008 Glover Quin, CB  TEAN  RUSHING OFFENSE Year 1959 3rd 1962 10th 1970 2nd 1971 2nd 2012 5th 2013 4th	3 4 4 4th 3  NCAA No. 4th 7 11th 7 2nd 10 T4th 6 T9th 5 T19th 5  NCAA No. 1st 23 T8th 16  Avg. 210.4 289.8 242.8 211.9 350.1 384.5 301.2 308.8	1992 2000 2001 2002 2003 2004  TURNOVER MARGIN Year 1996 2000  NET PUNTING Year 1954 1993 2017 2019 *touchbacks not figu KICKOFF RETURNS Year 1959 1993 1995  PUNT RETURNS Year	NCAA 1st 1st 6th 9th red into net pur  NCAA 3rd Sth 1st NCAA	261 3. 341 4. 198 2. 265 2. 227 3. 309 3.  Mar. +0.91 +0.67  Avg. 42.6* 41.8 42.0 42.1 nting in 1954  Avg. 25.6 25.9 27.1  Avg.	.4 .7 .0
RECEIVING (Total Yards) Year Name 1967 Ace Hendricks, TE 1975 Preston Dennard, W 1986 Terance Mathis, WR 1987 Terance Mathis, WR 1991 Carl Winston, WR 1997 Pascal Volz, WR 2007 Marcus Smith, WR  ALL-PURPOSE YARDS Year Name 1989 Terance Mathis, WR 1994 Winslow Oliver, TB 2003 DonTrell Moore, TB 2013 Carlos Wiggins, KR/V  SCORING Year Name 1958 Don Black, WR 1963 Bucky Stallings, RB 1971 Rocky Long, OB 1975 Bob Berg, PK 1985 Willie Turral, RB 2005 DonTrell Moore, TB 2007 John Sullivan, K  PUNTING Year Name	NCAA  R  9th T24th  NCAA T14th 21st 22nd 9th 14th 8th 10th	No. 67 59 53 73 76 69 91 NCAA 5th 14th 6th 35th 20th Pts. 58 83 90 126 80 104 117	Yds 1,094 962 955 1,132 1,177 1,225 YPG 178.2 139.7 173.6 125.1 141.9 Avg. 5.8 5.6 7.3 7.6 8.2 9.7 9.8	1999 Brian Urlacher, FS 2004 Josh Bazinet, S Fola Fashola, LB 2017 Jake Rothschiller, S  INTERCEPTIONS Year Name 1976 Max Hudspeth, FS 1978 Doug Smith, FS 1979 Sharay Fields, CB 2004 Brandon Payne, CB 2005 Gabriel Fulbright, CB 2008 Glover Quin, CB  PASSES DEFENDED Year Name 2004 Brandon Payne, CB 2008 Glover Quin, CB  TEAN  RUSHING OFFENSE Year NCAA 1957 — 1959 3rd 1962 10th 1964 10th 1970 2nd 1971 2nd 2012 5th 2013 4th 2013 4th	3 4 4th 3  NCAA No. 4th 7 11th 7 2nd 10 T4th 6 T9th 5 T19th 5  NCAA No. 1st 23 T8th 16  Avg. 210.4 289.8 242.8 211.9 350.1 384.5 301.2 308.8 310.4	1992 2000 2001 2002 2003 2004 TURNOVER MARGIN Year 1996 2000 NET PUNTING Year 1954 1993 2017 2019 *touchbacks not figu KICKOFF RETURNS Year 1959 1993 1995 PUNT RETURNS Year 2008	NCAA 1st 6th 9th NCAA 3rd 5th 1st NCAA 3rd 5th 1st NCAA 3rd 5th 1st	261 3. 341 4. 198 2. 265 2. 227 3. 309 3.  Mar. +0.91 +0.67  Avg. 42.6* 41.8 42.0 42.1 nting in 1954  Avg. 25.6 25.9 27.1  Avg. 15.4	.4 .7 .0
RECEIVING (Total Yards) Year Name 1967 Ace Hendricks, TE 1975 Preston Dennard, W 1986 Terance Mathis, WR 1991 Pascal Volz, WR Marcus Smith, WR 1997 Pascal Volz, WR Marcus Smith, WR 1989 Terance Mathis, WR 1994 Winslow Oliver, TB 1995 Winslow Oliver, TB 2003 DonTrell Moore, TB 2013 Carlos Wiggins, KR/V  SCORING Year Name 1958 Don Black, WR 1963 Bucky Stallings, RB 1971 Rocky Long, QB 1975 Bob Berg, PK 1985 Willie Turral, RB 2003 DonTrell Moore, TB 2005 DonTrell Moore, TB 2005 John Sullivan, K  PUNTING Year Name 1954 A.L. Terpening	NCAA  R  9th T24th  NCAA T14th 21st 22nd 9th 14th 8th 10th	No. 67 59 53 73 76 69 91 NCAA 5th 14th 6th 35th 20th Pts. 58 56 80 126 104 117 NCAA 1st	Yds 1,094 965 1,132 1,177 1,225 YPG 178.2 139.7 173.6 125.1 141.9 Avg. 5.8 5.6 7.3 7.6 8.2 9.7 9.5 9.8	1999 Brian Urlacher, FS 2004 Josh Bazinet, S Fola Fashola, LB 2017 Jake Rothschiller, S  INTERCEPTIONS Year Name 1976 Max Hudspeth, FS 1978 Doug Smith, FS 1979 Sharay Fields, CB 2004 Brandon Payne, CB 2005 Gabriel Fulbright, CB 2008 Glover Quin, CB  PASSES DEFENDED Year Name 2004 Brandon Payne, CB 2008 Glover Quin, CB  TEAN  RUSHING OFFENSE Year NCAA 1957 — 1959 3rd 1962 10th 1964 10th 1970 2nd 1971 2nd 2012 5th 2013 4th 2014 4th 2015 9th	3 4 4 4th 3  NCAA No. 4th 7 11th 7 11th 7 2nd 10 T4th 6 T9th 5 T19th 5  NCAA No. 1st 23 T8th 16  Avg. 210.4 289.8 242.8 211.9 350.1 384.5 301.2 308.8 310.4 252.2	1992 2000 2001 2002 2003 2004 TURNOVER MARGIN Year 1996 2000 NET PUNTING Year 1954 1993 2017 2019 *touchbacks not figu KICKOFF RETURNS Year 1959 1993 1995 PUNT RETURNS Year 2008	NCAA 1st 6th 9th NCAA 3rd 5th 1st NCAA 3rd 5th 1st NCAA 3rd 5th 1st	261 3. 341 4. 198 2. 265 2. 227 3. 309 3.  Mar. +0.91 +0.67  Avg. 42.6* 41.8 42.0 42.1 nting in 1954  Avg. 25.6 25.9 27.1  Avg. 15.4	.4 .7 .0
RECEIVING (Total Yards) Year Name 1967 Ace Hendricks, TE 1975 Preston Dennard, W 1986 Terance Mathis, WR 1987 Terance Mathis, WR 1991 Carl Winston, WR 1997 Pascal Volz, WR 2007 Marcus Smith, WR  ALL-PURPOSE YARDS Year Name 1989 Terance Mathis, WR 1994 Winslow Oliver, TB 2003 DonTrell Moore, TB 2013 Carlos Wiggins, KR/V  SCORING Year Name 1958 Don Black, WR 1963 Bucky Stallings, RB 1971 Rocky Long, OB 1975 Bob Berg, PK 1985 Willie Turral, RB 2005 DonTrell Moore, TB 2007 John Sullivan, K  PUNTING Year Name	NCAA  R  9th T24th  NCAA T14th 21st 22nd 9th 14th 8th 10th	No. 67 59 53 73 76 69 91 NCAA 5th 14th 6th 35th 20th Pts. 58 83 90 126 80 104 117	Yds 1,094 962 955 1,132 1,177 1,225 YPG 178.2 139.7 173.6 125.1 141.9 Avg. 5.8 5.6 7.3 7.6 8.2 9.5 9.8	1999 Brian Urlacher, FS 2004 Josh Bazinet, S Fola Fashola, LB 2017 Jake Rothschiller, S  INTERCEPTIONS Year Name 1976 Max Hudspeth, FS 1978 Doug Smith, FS 1979 Sharay Fields, CB 2004 Brandon Payne, CB 2005 Gabriel Fulbright, CB 2008 Glover Quin, CB  PASSES DEFENDED Year Name 2004 Brandon Payne, CB 2008 Glover Quin, CB  TEAN  RUSHING OFFENSE Year NCAA 1957 — 1959 3rd 1962 10th 1964 10th 1970 2nd 1971 2nd 2012 5th 2013 4th 2013 4th	3 4 4th 3  NCAA No. 4th 7 11th 7 2nd 10 T4th 6 T9th 5 T19th 5  NCAA No. 1st 23 T8th 16  Avg. 210.4 289.8 242.8 211.9 350.1 384.5 301.2 308.8 310.4	1992 2000 2001 2002 2003 2004 TURNOVER MARGIN Year 1996 2000 NET PUNTING Year 1954 1993 2017 2019 *touchbacks not figu KICKOFF RETURNS Year 1959 1993 1995 PUNT RETURNS Year 2008	NCAA 1st 6th 9th NCAA 3rd 5th 1st NCAA 3rd 5th 1st NCAA 3rd 5th 1st	261 3. 341 4. 198 2. 265 2. 227 3. 309 3.  Mar. +0.91 +0.67  Avg. 42.6* 41.8 42.0 42.1 nting in 1954  Avg. 25.6 25.9 27.1  Avg. 15.4	.4 .7 .0
RECEIVING (Total Yards) Year Name 1967 Ace Hendricks, TE 1975 Preston Dennard, W 1986 Terance Mathis, WR 1991 Pascal Volz, WR 1997 Pascal Volz, WR 1998 ALL-PURPOSE YARDS Year Name 1989 Terance Mathis, WR 1994 Winslow Oliver, TB 2003 DonTrell Moore, TB 2013 Carlos Wiggins, KR/V SCORING Year Name 1958 Don Black, WR 1963 Bucky Stallings, RB 1971 Rocky Long, QB 1975 Bob Berg, PK 1985 Willie Turral, RB 2003 DonTrell Moore, TB 2005 DonTrell Moore, TB 2005 John Sullivan, K PUNTING Year Name 1954 A.L. Terpening 1973 Steve Bauer 2013 Ben Skaer 2017 Corey Bojorquez	NCAA  R  9th T24th  NCAA T14th 21st 22nd 9th 14th 8th 10th	No. 67 59 53 73 76 69 91 NCAA 5th 14th 6th 35th 20th Pts. 58 80 80 126 104 117 NCAA 1st 3rd 5th 4th	Yds 1,094 965 955 1,132 1,177 1,225 YPG 178.2 139.7 173.6 125.1 141.9 Avg. 5.8 5.6 7.3 7.6 8.2 9.7 9.5 9.8 45.6 44.2 45.8 47.3	1999 Brian Urlacher, FS 2004 Josh Bazinet, S Fola Fashola, LB 2017 Jake Rothschiller, S  INTERCEPTIONS Year Name 1976 Max Hudspeth, FS 1978 Doug Smith, FS 1979 Sharay Fields, CB 2004 Brandon Payne, CB 2005 Gabriel Fulbright, CB 2008 Glover Quin, CB  PASSES DEFENDED Year Name 2004 Brandon Payne, CB 2008 Glover Quin, CB  TEAN  RUSHING OFFENSE Year NCAA 1957 — 1959 3rd 1962 10th 1964 10th 1970 2nd 1971 2nd 2012 5th 2013 4th 2014 4th 2015 9th	3 4 4 4th 3  NCAA No. 4th 7 11th 7 11th 7 2nd 10 T4th 6 T9th 5 T19th 5  NCAA No. 1st 23 T8th 16  Avg. 210.4 289.8 242.8 211.9 350.1 384.5 301.2 308.8 310.4 252.2	1992 2000 2001 2002 2003 2004 TURNOVER MARGIN Year 1996 2000 NET PUNTING Year 1954 1993 2017 2019 *touchbacks not figu KICKOFF RETURNS Year 1959 1993 1995 PUNT RETURNS Year 2008	NCAA 1st 6th 9th NCAA 3rd 5th 1st NCAA 3rd 5th 1st NCAA 3rd 5th 1st	261 3. 341 4. 198 2. 265 2. 227 3. 309 3.  Mar. +0.91 +0.67  Avg. 42.6* 41.8 42.0 42.1 nting in 1954  Avg. 25.6 25.9 27.1  Avg. 15.4	.4 .7 .0
PRECEIVING (Total Yards) Year Name 1967 Ace Hendricks, TE 1975 Preston Dennard, W 1986 Terance Mathis, WR 1987 Terance Mathis, WR 1991 Carl Winston, WR 1997 Pascal Volz, WR 2007 Marcus Smith, WR  ALL-PURPOSE YARDS Year Name 1989 Terance Mathis, WR 1994 Winslow Oliver, TB 2003 DonTrell Moore, TB 2013 Carlos Wiggins, KR/V  SCORING Year Name 1958 Don Black, WR 1963 Bucky Stallings, RB 1971 Rocky Long, QB 1975 Bob Berg, PK 1985 Willie Turral, RB 2003 DonTrell Moore, TB 2005 DonTrell Moore, TB 2005 DonTrell Moore, TB 2005 DonTrell Moore, TB 2007 John Sullivan, K  PUNTING Year Name 1954 A.L. Terpening 1973 Steve Bauer 2013 Ben Skaer	NCAA  R  9th T24th  NCAA T14th 21st 22nd 9th 14th 8th 10th	No. 67 59 53 73 76 69 91 NCAA 5th 14th 6th 35th 20th Pts. 58 80 83 90 126 60 104 117	Yds 1,094 962 955 1,132 1,177 1,225 YPG 178.2 139.7 173.6 125.1 141.9 Avg. 5.8 5.6 7.3 7.6 8.2 9.5 9.8	1999 Brian Urlacher, FS 2004 Josh Bazinet, S Fola Fashola, LB 2017 Jake Rothschiller, S  INTERCEPTIONS Year Name 1976 Max Hudspeth, FS 1978 Doug Smith, FS 1979 Sharay Fields, CB 2004 Brandon Payne, CB 2005 Gabriel Fulbright, CB 2008 Glover Quin, CB  PASSES DEFENDED Year Name 2004 Brandon Payne, CB 2008 Glover Quin, CB  TEAN  RUSHING OFFENSE Year NCAA 1957 — 1959 3rd 1962 10th 1964 10th 1970 2nd 1971 2nd 2012 5th 2013 4th 2014 4th 2015 9th	3 4 4 4th 3  NCAA No. 4th 7 11th 7 11th 7 2nd 10 T4th 6 T9th 5 T19th 5  NCAA No. 1st 23 T8th 16  Avg. 210.4 289.8 242.8 211.9 350.1 384.5 301.2 308.8 310.4 252.2	1992 2000 2001 2002 2003 2004 TURNOVER MARGIN Year 1996 2000 NET PUNTING Year 1954 1993 2017 2019 *touchbacks not figu KICKOFF RETURNS Year 1959 1993 1995 PUNT RETURNS Year 2008	NCAA 1st 6th 9th NCAA 3rd 5th 1st NCAA 3rd 5th 1st NCAA 3rd 5th 1st	261 3. 341 4. 198 2. 265 2. 227 3. 309 3.  Mar. +0.91 +0.67  Avg. 42.6* 41.8 42.0 42.1 nting in 1954  Avg. 25.6 25.9 27.1  Avg. 15.4	.4 .7 .0
RECEIVING (Total Yards) Year Name 1967 Ace Hendricks, TE 1975 Preston Dennard, W 1986 Terance Mathis, WR 1991 Pascal Volz, WR 1997 Pascal Volz, WR 1998 ALL-PURPOSE YARDS Year Name 1989 Terance Mathis, WR 1994 Winslow Oliver, TB 2003 DonTrell Moore, TB 2013 Carlos Wiggins, KR/V SCORING Year Name 1958 Don Black, WR 1963 Bucky Stallings, RB 1971 Rocky Long, QB 1975 Bob Berg, PK 1985 Willie Turral, RB 2003 DonTrell Moore, TB 2005 DonTrell Moore, TB 2005 John Sullivan, K PUNTING Year Name 1954 A.L. Terpening 1973 Steve Bauer 2013 Ben Skaer 2017 Corey Bojorquez	NCAA  R  9th T24th  NCAA T14th 21st 22nd 9th 14th 8th 10th	No. 67 59 53 73 76 69 91 NCAA 5th 14th 6th 35th 20th Pts. 58 80 80 126 104 117 NCAA 1st 3rd 5th 4th	Yds 1,094 965 955 1,132 1,177 1,225 YPG 178.2 139.7 173.6 125.1 141.9 Avg. 5.8 5.6 7.3 7.6 8.2 9.7 9.5 9.8 45.6 44.2 45.8 47.3	1999 Brian Urlacher, FS 2004 Josh Bazinet, S Fola Fashola, LB 2017 Jake Rothschiller, S  INTERCEPTIONS Year Name 1976 Max Hudspeth, FS 1978 Doug Smith, FS 1979 Sharay Fields, CB 2004 Brandon Payne, CB 2005 Gabriel Fulbright, CB 2008 Glover Quin, CB  PASSES DEFENDED Year Name 2004 Brandon Payne, CB 2008 Glover Quin, CB  TEAN  RUSHING OFFENSE Year NCAA 1957 — 1959 3rd 1962 10th 1964 10th 1970 2nd 1971 2nd 2012 5th 2013 4th 2014 4th 2015 9th	3 4 4 4th 3  NCAA No. 4th 7 11th 7 11th 7 2nd 10 T4th 6 T9th 5 T19th 5  NCAA No. 1st 23 T8th 16  Avg. 210.4 289.8 242.8 211.9 350.1 384.5 301.2 308.8 310.4 252.2	1992 2000 2001 2002 2003 2004 TURNOVER MARGIN Year 1996 2000 NET PUNTING Year 1954 1993 2017 2019 *touchbacks not figu KICKOFF RETURNS Year 1959 1993 1995 PUNT RETURNS Year 2008	NCAA 1st 6th 9th NCAA 3rd 5th 1st NCAA 3rd 5th 1st NCAA 3rd 5th 1st	261 3. 341 4. 198 2. 265 2. 227 3. 309 3.  Mar. +0.91 +0.67  Avg. 42.6* 41.8 42.0 42.1 nting in 1954  Avg. 25.6 25.9 27.1  Avg. 15.4	.4 .7 .0

	STORY STATE OF THE STATE OF										
	BILL BRANNIN MOST VALUABLE PLAYER		2010	Lucas Reed B.R. Holbrook		2001	Jeremy Sorenson Claude Terrell		1995	Gavin Pearlman Scott McGarrahan	
ar		Pos.	2012	Kasey Carrier	RB	2003	Jason Lenzmeier	OT		Jimmy McGrew	WR
57	Jerry Nesbitt		2013	Kasey Carrier Jhurell Pressley		2004	Claude Terrell Ryan Cook		1996 1997	Lennox Gordon (TB) / Chris Wallace Jameal Woods	
958 959	Don Black  Don Perkins		2015	Jhurell Pressley	RB	2006	Robert Turner	OG	1998	Walter Bernard (CB) / Brian Johnson.	
060	Frank Gullick		2016	Teriyon Gipson Jay Griffin IV		2007	Devin Clark Erik Cook		1999	Sean Stein Rudy Caamano	
)61 )62	Chuck Cummings Bobby Santiago		2018	Delane Hart-Johnson	WR	2009	Joshua Taufalele	OG	2001	Casey Kelly	QB
963	Eddie Stokes	C	2019	Ahmari Davis	RB	2010 2011	Byron Bell Dillon Farrell (OT)/LaMar Bratton		2002	DonTrell MooreZach Rupp	
964	Stan QuintanaStan Quintana			COLONEL H.J. GOLIGHTL	Y	2012	Darryl Johnston		2004	Brandon Payne	СВ
966	Wally Seis	C	Voor	(Top Defensive Player) Player	Pos.	2013 2014	Dillon Farrell		2005	Mike Powdrell Donovan Porterie	
)67 )68	Emilio Vallez David Bookert		<b>Year</b> 1959	Chuck Roberts		2014	Jamal Price Aaron Jenkins			Marcus Smith	
69	Rocky Long	.QB	1960	John Shaski		2016	Reno Henderson		2007	lan Clark Brad Gruner	
970 971	Rocky Long		1961 1962	Jay McNitt Larry Jasper (E) / John Kosor		2017 2018	Blaise Fountain		2009	Kendall Briscoe	
72	Fred Henry		1963	Eddie Stokes	DL	2019	Kyle Stapley		2010	Daryl Jones	
973 974	Don Woods		1964 1965	Wayne Tvrdik Paul Smith			CHUCK CUMMINGS		2010	Josh Fussell (FB) / Karlin Givens Jonathan Washington	
75	Greg JonesSteve Myer		1966	Jim Boller	LB		MEMORIAL AWARD		2012	Matt Raymer	
76	Robin Cole		1967 1968	Joe Casas Woody Jones		Year	(Morale and Spirit) Player	Pos.	2013 2014	Cole Gautsche Lamar Jordan	
977 978	Mike Williams		1969	Houston Ross	LB	1964	Chuck Kelly	FB	2015	Jake Rothschiller	
79	Mike Forrest		1970	Houston Ross Mike Buck		1965 1966	John Anderson Rex Henington		2016 2017	Tyrone Owens Corey Bojorquez	
980 981	Bob Shupryt  Johnny Jackson (LB) / Greg Azar		1972	Steve Bradshaw		1967	Jerry Pollard		2018	Andrew Shelley	K
982	Johnny Jackson (LB / David Osborn	QB	1973 1974	Randy Rich		1968 1969	Rick Beitler		2019	Tyson Dyer	Р
983 984	Buddy Funck		1975	Greg Jones Randy Rich		1970	Sam Scarber			1st TEAM AWARD	
985	Billy Rucker	.QB	1976	Robin Cole		1971	Rocky Long (QB) / Bob Gaines		Year (	unselfish devotion to tea	am) Pos.
986 987	Ned James Terance Mathis		1977	Robert Rumbaugh Mike Forrest		1972 1973	George Oakes George Anderson		1969	Roy Muller	
88	Al Owens		1979	Charlie Baker	DE	1974	John Gener	OG	1970	Jerry Buckner	
989	Terance Mathis		1980	Bob Shupryt Greg Azar		1975 1976	Randy Rich Mike Williams			Rodney Wallace Phil Franczyk	
91	Kim McCall		1982	Johnny Jackson	LB	1977	Mike Williams	FB	1971	Steve Fuller	HB
92	Winslow Oliver		1983 1984	Jimmie Carter Ray Hornfeck		1978 1979	Mike Williams Frank Giddens		1972 1973	Ron Dauphin Bob Supergan	
93	Stoney Case		1985	Bob Umdenstock		1980	No award		1974	Chester Goodson	СВ
95	Winslow Oliver	TB	1986 1987	Tom Cole Kirk Allen		1981 1982	Bill Albrektsen David Uranich		1975 1976	Ken FerrySmokey Turman	
96	Donald Sellers Graham Leigh		1988	John Bell		1983	Derwin Williams		1977	Joe Maloof	СВ
98	Brian Urlacher	FS	1989	Nate Morris (LB) / Brett Heber		1984	David Uranich		1978 1979	Curt McGill Matt Schaefer	
999	Brian Urlacher Mike Barnett		1990 1991	Steve Vaipulu Kim McCall		1985 1986	Lon Nunley Ron Keller		1980	No award	
001	Jarrod Baxter		1992	Jesse Becton	LB	1987	Shane Hall	RB	1981 1982	Michael Johnson	
002	DonTrell Moore		1993 1994	Eric Jack Blake Irwin		1988 1989	Chris Houston		1902	Ron Tamura John Lane	
003	DonTrell Moore		1995	Roston Thomas	LB	1990	Curtis Crews	СВ	1983	Mark Eastham	
005	DonTrell Moore		1996 1997	Ramos McDonald		1991 1992	Joey Kowalczyk Willie Barry (DT) / Greg Oliver		1984 1985	Mike Mazzella Jeff Apodaca	
006	Rodney Ferguson		1998	Brian Urlacher	FS	1993	Joey Kowalczyk (WR) / Kenny Thomas	OT	1986	Joe Bibbo	К
800	Glover Quin	. CB	1999	Brian Urlacher Mike Barnett		1994 1995	Dan Coverley (LB) / David Sloan Winslow Oliver		1987	Terence Donaldson Scott Maney	
009	Erik Cook Lucas Reed		2001	Gary Davis		1996	Milton Thomas		1988	Scott Howard	FB
)11	Carmen Messina	LB	2002	Billy Strother		1997 1998	Milton Thomas			Phillip Vaughan Rick Walsh	
)12	Kasey Carrier		2003	Billy Strother Nick Speegle		1998	Danny Gonzales Daniel Reyes		1989	Jimmy Marshall	
14	Jhurell Pressley		2005	Gabriel Fulbright	CB	2000	Jarrod Baxter	RB		Darius Harris	
)15 )16	Jhurell Pressley Teriyon Gipson		2006	Quincy Black OJ Swift (S) / Michael Tuohy		2001	Jarrod Baxter Daniel Kegler		1990	Steve Daley	
)17	Jay Griffin IV		2008	Glover Quin	CB	2003	Daniel Kegler	DE		Kurt Jensen	
)18 )19	Delane Hart-Johnson Ahmari Davis		2009	Carmen Messina Seth Johannemann		2004	Claude Terrell Robert Turner		1991	Karl Logan Fred Easter	
113		. ND	2011	Carmen Messina	LB	2006	Curtis	TE		Jeremy Leach	
	REESE HILL AWARD		2012 2013	Dallas Bollema Dallas Bollema		2007	Marcus Smith			Troy Rossean  Doug Zikan	
ar	(Top Offensive Player) Player F	Pos.	2014	Dakota Cox		2009	Frankie Solomon		1992	Marcus Goodloe	WR
81	Keith Magee		2015	Dakota Cox Daniel Henry		2010 2011	Cody Neely Carmen Messina		1993 1994	Justin Hall Eric Young	
982 983	David Osborn Buddy Funck		2017	Jake Rothschiller		2012	Matt Raymer	S	1995	Scott Peterson	QB
984	Willie Turral	TB	2018	Evahelotu Tohi		2013	Dillon Farrell		1996 1997	Jeff Houghtaling Brian Braziel	
985 986	Willie Turral Ned James		2019	Alexander Vainikolo	LD	2014	LaMar Bratton Eden Mahina		to the sprage	Roy White	OT
87	Terance Mathis			OUTSTANDING OFFENSIVE LINEMAN		2016	Daniel Henry		1998 1999	Danny Gonzales Daniel Reyes	
988	Al Owens Terance Mathis		Year	Player	Pos.	2017 2018	Kyle Rothschiller		2000	Rantie Harper	FS
90	Mike Henderson		1981	Paul Zamprelli		2019	Alex Hart		2001 2002	Mohammed Konte	
91	Carl Winston Winslow Oliver		1982 1983	Don Elliot Dave Uranich			CLYDE HILL AWARD		2002	Justin Millea Casey Kelly	
93	Turhon O'Bannon		1984	Mike Carter	OG		(Most Improved Player)		2004	Martin Romero	
94	Stoney Case		1985 1986	Scott Maney Steve Paar		<b>Year</b> 1981	Player Jerry Apodaca	Pos.	2005	Aaron Brack Ben Wysong	
95	Winslow Oliver Donald Sellers		1987	Barry Luther	OG	1982	Mark Eastham	DE	2007	Bryan Clampitt	QB
97	Pascal Volz	WR	1988 1989	Jeff Howes		1983 1984	Scott Skene		2008	Brandon Johnson Tray Hardaway	
98	Martinez Williams Jarrod Baxter		1989	Kurt Jensen Ron Shipley		1984	Wes Henson Donnie DeYoung			Donovan Porterie	QB
000	Ted lacenda	. RB	1991	Steve Slater	OG	1986	Kevin Burgess	RB	2010 2011	Nick Wilhelm B.R. Holbrook	
001	Jarrod Baxter Casey Kelly		1992 1993	Kenny Thomas Klint Hall		1987	Scott Howard		2012	B.R. Holbrook	QB
003	DonTrell Moore	. RB	1994	Alex Crowder	ST	1988	Mike Good	LB	2013 2014	Mat McBain	
004	Hank Baskett III		1995	Brandon Turner Kevin Ned		1989 1990	Kano Brown			Trajuan Briggs Tyler Duncan	WR
006	Rodney Ferguson	. RB	1997	Chris Wallace	OG	1991	Stoney Case	QB	2015 2016	David Anaya Jack Lamm	
007	Travis Brown		1998	Jason Carson Josh Brown		1992 1993	Brian Baca (OG) / Calvin Carr Abe Ghoston		2017	Jake Rothschiller	S
009	Erik Cook		2000	Jon Samuelson		1994	Calvin Allen		2018 2019	Alex Hart	
No. of Lot			THE STATE OF	THE RESERVE TO SERVE SALES					2019	Teton Saltes	UL

### **1939 SUN BOWL** Jan. 2, 1939 • El Paso, Texas Utah 26, New Mexico 0

Playing in its first bowl game, the New Mexico Lobos were shut out by the Utah Utes 26-0 in the 4th Annual Sun Bowl at Kidd Field in El Paso.

(Note: The remainder of this story was written by Albuquerque Journal Sports Editor Paul Weeks and edited by UNM Media Relations.)

Like a kite that had flown too high, New Mexico's far-famed "dipsy-doo" football circus blew up and out of control before 13,000 disappointed Sun Bowl fans with a powerful tribe of Utah Indians (as they were called at the time) pouring on a humiliating 26-0 defeat.

The Utes matched their conservative style of the game as taught by Coach Ike Armstrong against the once-colorful attack of the Hilltoppers (as the Lobos were sometimes called) to claim gridiron superiority as Big Seven champions over the Lobos, co-champs of the Border

Never did New Mexico fall so miserably during the entire season as against the white-shirted tribe. Observers declared the team had conquered foes with power equal to the Utes, but there were no alibis for the Sun Bowl loss. It was on the same field that the Cherry and Silver met its first defeat of the season against Texas Mines (now UTEP).

Placed on equal ground before the fray, the two teams were as unevenly matched as a flyweight in the ring with a heavy. The Utes smashed across two touchdowns in the first quarter and followed it up with a 20-0 margin at the half. When New Mexico did not take advantage of breaks given them in the last periods, the Utes coasted in to another score, using two teams with equal results.

Though the bowl was not filled to capacity, more than 500 perched on the barren hills surrounding the field. The crowd stripped overcoats and concessionaires did a rush business in sun glasses because of the summery temperature. The tang of autumn football weather was entirely lacking.

STATISTICS

UNM

179

59

4-11-4

212

3-1

5-35

9-40.8

ı					
l		UNM			SW
ı	First Downs	4			12
ı	Rushing Yards	38			214
i	Passing Yards	10			65
ı	Passing	3-10-0			7-10-1
ı	Total Offense	48			279
ı	Fumbles-Lost	1-0			1-1
ı	Penalties-Yards	4-20			4-20
ı	Punts-Avg.	11-38			5-35
ı	Punt Returns	2-7			4-66
ı	Kickoff Returns	1-17			1-30
l	SCORING BY QUAF				
ı	Couthwastern	0 0	Λ	7	7

### SCORING SUMMARY

SW - MacGruder 34 pass from Cooper (Collins kick) - 4th

Weather: Partly Cloudy, 60 degrees Attendance: 18,000

### **1944 SUN BOWL** Jan. 1, 1944 • El Paso, Texas Southwestern 7, New Mexico 0

(Note: The following story was written by A.V. Gullette from the Associated Press and edited by UNM Media Relations.)

A final quarter forward pass, starring tailback R.W. MacGruder of San Marcos, gave Southwestern of Texas a 7-0 victory over the University of New Mexico in the 9th Annual Sun Bowl.

The 37-yard toss from fullback R.L. Cooper clicked after the underdog New Mexico Lobos had beaten back the highly-touted ground game of Southwestern's Pirates through three quarters and eight minutes of the final period. The Pirates took the ball at the start of the fourth quarter on the 13. A pass, MacGruder to Cooper, made 27 and the two backs hit the line for a first down and MacGruder broke loose for 22 yards to the New Mexico 19.

Here New Mexico held and taking the pigskin, punted to the 46. Cooper passed to Hollon, Pirate end, for a first down and then to MacGruder for the winning tally.

The Lobos threatened only twice, in the second and third periods, but could not get beyond the Southwestern 16.

The game started under cloudy skies, but the sun broke through in the second half and playing conditions were nearly ideal.

The vaunted Southwestern defense held the Lobos to just four first downs and 48 yards total offense.

### **1946 SUN BOWL** Jan. 1, 1946 • El Paso, Texas New Mexico 34, Denver 24

(Note: The following story was written by the Associated Press and Albuquerque Journal writer Clayton Byers. It was edited by UNM Media Relations.)

Don Rumley, a 19-year-old Navy reservist from Princeton, III., led New Mexico to a 34-24 victory over Denver University in the 11th Annual Sun Bowl. The 180-pound halfback passed for three touchdowns and rushed for another in the highest scoring game in the 11 years of this New Year's Day football event.

A crowd of 15,000 was on its feet throughout a 28-point fourth period in which New Mexico came from behind to capture its first bowl victory in three attempts. It was also the first victory for a Border Conference team in the El Paso game's history.

Denver, Big Seven champion, rolled up 10 points before New Mexico countered, and remained dangerous the last scoring its final touchdown with less than two minutes to play.

A 63-yard dash with an interception sent fullback Rudy Krall over with UNM's first score in the second period. Krall and Rumley engineered a 70-yard drive to set up the next score when Rumley scooted in from nine yards for a 13-10 Lobo lead.

Then, after a scoreless New Mexico third period, when Denver had regained the lead at 17-13, Rumley whipped out two aerials for touchdowns to sub end William Moseley and a third to Lavon McDonald.

One reason the Lobos were Sun Bowl champs is a story of gridiron heroism. It's about Fred Doar, UNM's star center, chief linebacker and kicker.

The 210-pound Navy trainee was on the bottom of a heap in the first play of the game. After that he played outstanding ball stopping Denver backs time after time. But teammates noticed their captain wasn't "talking it up" as usual. In fact, he was silent. X-rays after the game showed that Doar had broken his jaw in two places on the first play.

Blue skies and a blazing sun made it baseball weather for the game. Nearly 16,000 short-sleeved customers heard a minister intone a prayer dedicating this game to the nine members of the Lobos' 1939 Sun Bowl team who left the football field to die on the battle field during World War II.

### STATISTICS

	U	NM			SW		
First Downs		4			12		
Rushing Yards		38		214			
Passing Yards		10			65		
Passing	3-2	10-0		7-10-1			
Total Offense		48		279			
Fumbles-Lost		1-0	1-1				
Penalties-Yards	4	1-20		4-20			
Punts-Avg.	1:	1-38		5-35			
Punt Returns		2-7		4-66			
Kickoff Returns	3	L-17		1-30			
SCORING BY QUARTERS							
Southwestern	0	0	0	7	7		
New Mexico	0	0	0	0			

### Utah - Pace 15 run (McGarry kick) - 1st

UTAH

379

18

1-4-1

384

1-1

9-55

26

8-30.5

Utah - Peterson 64 interception return (McGarry kick) - 1st

Utah - Peterson 9 run (kick failed) - 2nd Utah - Gehrke 10 run (kick failed) - 4th

First Downs

**Rushing Yards** 

Passing Yards

**Total Offense** 

**Fumbles-Lost** 

Punts-Avg.

**New Mexico** 

Utah

Penalties-Yards

**SCORING BY QUARTERS** 

SCORING SUMMARY

Passing

Weather: Clear, 70 degrees

Attendance: 13,000

### **STATISTICS** UNM DENVER **First Downs** 15 13 171 238 **Rushing Yards** Passing Yards 39 207 Passing 8-12-1 3-16-1 Total Offense 378 277 **Fumbles-Lost** 1-0 1-1 Penalty Yards 25 90 Punt Avg. 33 Punt Returns 94 18 **Kickoff Returns** 5-111 7-113 SCORING BY QUARTERS 24 Denver New Mexico

### SCORING SUMMARY

DU - Karamigios 21 run (Redding kick) - 1st DU - Miller 28 FG - 1st

UNM - Krall 65 interception return (kick failed) - 2nd

UNM - Rumley 9 run (Doar kick) - 2nd

DU - Adams 2 run (Redding kick) - 3rd

UNM - Moseley 37 pass from Rumley (Doar kick) - 4th UNM - Moseley 47 pass from Rumley (Doar kick) - 4th

UNM - McDonald 28 pass from Rumley (Doar kick) - 4th DU - Karamigios 35 pass from Cochran (Redding kick) - 4th

> Weather: Sunny, 70 degrees Attendance: 15,000

### 1947 HARBOR BOWL Jan. 1, 1947 -- San Diego, Calif. New Mexico 13, Montana State 13

(Note: The following story was written by the Associated Press and was edited by UNM Media

The University of New Mexico Lobos came from behind to earn a 13-13 tie with Montana State College in the first San Diego Harbor Bowl before a crowd of 7,000.

Both teams displayed a flashy brand of football which kept the fans on edge throughout.

New Mexico opened the scoring soon after the game started when Hubert Hackett connected on a 26-yard pass to Lou Cullen. Hackett's place kick

Montana State surged back shortly after the second period started sparked by Neil Brooks 48yard dash from scrimmage to paydirt. The placekick was blocked but Gene Bourdet picked up the ball and ran over for the extra point (allowed at this time).

Bill Nelson set the stage for the next score when he took Bourdet's short pass at midfield and streaked 42 yards down the sideline to the Lobo 8. After three plays netted just one yard, Bourdet passed to Ken Card on fourth down putting the Bobcats in front. The kick was again blocked.

The Lobos tied the count early in the fourth quarter as Cullen and quarterback Bryan Brock combined to engineer a 75-yard drive on the ground and through the air. Brock scored from two yards out cutting over tackle. Hackett's kick was good to knot the score.

The Lobos had a chance to win the game in the final minutes. UNM drove to the Montana State 12, however, Brock was thrown for a 12-yard loss. Hackett eventually tried a field goal from 35 yards out but failed.

STATISTICS									
	ι	JNM			MSU				
First Downs		12		12					
Rushing Yards		182		155					
Passing Yards		83		180					
Passing	4-	13-3		7-16-3					
Total Offense		265			335				
Punt Avg.		38.0			50.0				
SCORING BY QUART	ERS								
Montana State	0	13	0	0	13				
New Mexico	6	0	7	13					

### SCORING SUMMARY

UNM - Cullen 26 pass from Hackett (kick failed) - 1st MSU - Brooks 48 run (Bourdet run) - 2nd MSU - Card 7 pass from Bourdet (kick blocked) - 2nd

UNM - Brock 2 run (Hackett kick) - 4th

Weather: Clear, 60 degrees Attendance: 7.000

### **1961 AVIATION BOWL** Dec. 9, 1961 -- Dayton, Ohio New Mexico 28, Western Michigan 12

(Note: The following story was written by Albuquerque Journal Sports Editor Dan Russell and was edited by UNM Media Relations.)

New Mexico struck for early touchdowns in both the first and third quarters to defeat Western Michigan, 28-12 in a chilled Aviation Bowl football game.

Freezing weather, including sleet and snow, nearly grounded the inaugural (and only) Aviation contest and limited the contest to approximately 4,000 fans even though advance sales had surpassed 5,000.

New Mexico drove for two touchdowns to open the game and to also open the second half. Then it capitalized on Western errors to add the two other touchdowns.

Two fumble recoveries in the first quarter helped set up the second touchdown of the game. Chuck Cummings intercepted a pass and streaked 43 yards for the final Lobo touchdown.

Quarterback Jim Cromartie plunged for three yards for New Mexico's first touchdown. Halfback Bobby Santiago picked up the second touchdown from 10 yards out, and Bobby Morgan also went over from the 10 for the third score.

Santiago, who suffered bruised ribs at the end of the first half and saw only limited action in the second half, was voted the top back of the game. Santiago gained a total of 86 yards and had a 60-yard touchdown run nullified by a clipping penalty. Cummings was voted the outstanding lineman.

"Our kids were really up," said UNM head coach Bill Weeks. "They came to play and they hit hard and executed well throughout. Santiago and Cummings were outstanding and I felt that Bobby Morgan had his best game of the year."

### 1997 INSIGHT.COM BOWL Dec. 27, 1997 -- Tucson, Ariz. Arizona 20, New Mexico 14

New Mexico would lose its first bowl game in 36 years, 20-14, on Arizona's home field. The Cats struck first, scoring on Kelvin Eafon's 15-yard touchdown run midway through the first

UNM took almost no time in the second stanza to knot the score. Graham Leigh ran 17 yards for a first down, then tossed a 15-vard TD pass to senior Milton Thomas. Colby Cason's PAT tied the score at 7-7 and completed the eight-play 69-yard scoring

On Arizona's next possession, quarterback Brady Batten threw for 51 yards and Trung Canidate ran for 13 more, including a three-yard touchdown, which allowed the Wildcats to reclaim the lead, 13-7. UA missed the PAT.

The Lobos marched right back down the field, reeling off a 14-play, 45-yard drive. UNM could not cash in on its possession, however, as Colby Cason missed a 37-yard field goal.

The second half began in a disastrous fashion for the Lobo offense, as it went three-and-out on its first possession, then Leigh threw two consecutive interceptions. The resiliency of the UNM defense was the only thing preventing Arizona from increasing its lead, as the Lobos forced the Wildcats to punt on each of their first two series.

After Leigh's second interception of the quarter - his third of the game - UA capitalized. Canidate rushed for 30 yards, culminating with Eafon's 1-yard TD. The score upped Arizona's lead to 20-7 with 2:07 left in the third quarter.

Once again, UNM would not allow Arizona to keep its momentum. Leigh found Brian Messer for a 35-yard gain on the Lobos' first play from scrimmage. Two plays later, Leigh found Chris Shelton over the middle for an 18-yard gain to the Wildcat four. Leigh found paydirt on the next play, and with the five-play, 60-yard drive, New Mexico was right back in the game, trailing only 20-14.

New Mexico would get one more chance to stage a rally, taking over at the UA 48 with 5:31 remaining. On second-andnine, Leigh dropped back and spotted Pascal Volz flashing across the middle downfield. His pass sailed just a bit, however, landing right in the arms of Wildcat DB Kelly Malveaux to seal it for the Cats

### STATISTICS

	WIVIU	UNIVI					
First Downs	18	20					
Rushing Yards	36-96	51-339					
Passing Yards	207	0					
Passing	18-33-2	0-3-0					
Total Offense	69-303	54-339					
Fumbles-lost	4-3	2-0					
Punt Avg.	4-36	7-33.3					
Penalties	4-30	10-90					
SCORING BY QUARTERS							

### SCORING SUMMARY

Western Michigan

New Mexico

1st - 13:45 - UNM - Cromartie 3 run (kick blocked) 1st-7:08 - UNM - Santiago 10 run (Morgan run) 1st - (0:28) - WMU - White 4 run (run failed) 3rd - (9:48) - UNM - Morgan 10 run (run failed) 3rd - (2:44) - UNM - Cummings 43 interception (Bradford run) 4th - (13:22) - WMU - Cooke 5 pass from Chlebek (pass failed)

14

### INDIVIDUAL STATISTICS

Rushing: Morgan 13-98, 1 TD, Santiago 13-86, Cromartie 4-49, 1 TD, Ness 8-40, Ottman 6-36, Hancock 3-20, McNitt 3-5. Duke 2-5. Bradford 3-1.

Passing: Cromartie 0-2, Morgan 0-1. Punting: Fitzsimmons 7-33.3. Punt Returns: Bradford 2-1.

Kickoff Returns: Morgan 2-59, Bradford 1-35, Kosor 1-11. Interceptions: McNitt 1-32, Cummings 1-43, 1 TD.

> Weather: Snow, Sleet, 33 degrees Attendance: 3.694

	STATIS	STICS			
			UNM		UA
First Downs			16		19
Rushing			35-140		59-209
Passing Yards			150		89
Passing		1	2-32-4		7-22-2
Total Offense			67-290		81-298
Fumbles-Lost			0-0		0-0
Penalties-Yards			9-60		5-39
Interceptions-Yards			2-11		4-45
Punts-Average			7-40.7		9-38.7
Punt Returns-Yards			4-18		3-9
Kickoff Returns-Yards			4-71		2-50
Possession Time			24:15		35:45
Third Down Conversions			5-15		2-12
Sacks			0-0		2-12
SCORING BY QUARTERS					
New Mexico	0	7	7	0	14
Arizona	7	6	7	Ω	20

### SCORING SUMMARY

1st - (6:30) - UA - Eafon 15-yard run (McDonald kick) 2nd - (12:05) - UNM - Thomas 15-yard pass from Leigh (Cason kick) 2nd - (7:50) - UA - Canidate 3-yard run (kick failed) 3rd - (2:07) - UA - Eafon 1-yard run (McDonald kick)

3rd - (0:26) - UNM - Leigh 4-yard run (Cason kick)

### INDIVIDUAL STATISTICS

Rushing: G. Leigh 17-79, 1 TD, Gordon 3-42, R. Johnson 6-23, Shelton 3-3, Marion 6-(-7).

Passing: G. Leigh 12-32-4, 150, 1 TD.

Receiving: Volz 5-51, Thomas 3-39, 1 TD, Messer 1-35, Shelton

1-18, Doran 1-15, R. Johnson 1-(-8).

Punting: Bloom 7-40.7. Punt Returns: Smith 4-18. White 1-10. Kickoff Returns: Oliver 3-61.

Interceptions: McDonald 1-11, Stanton 1-0.

Weather: Clear, 47 degrees

12

### 2002 LAS VEGAS BOWL Dec. 25, 2002 -- Las Vegas, Nev. UCLA 27, New Mexico 13

The Lobo football team did more giving than receiving on Christmas Day, giving the UCLA Bruins three turnovers, which they turned into 17 points, as UCLA beat New Mexico 27-13 in the Sega Sports Las Vegas Bowl.

Following a DonTrell Moore fumble, UCLA got on the board first with a Nate Fikse 49-yard field goal. UNM then took a 6-3 lead when senior cornerback Desmar Black picked off UCLA QB Drew Olson's pass in the flat and returned it 55 yards for a touchdown at the 8:20 mark of the first quarter. Junior kicker Katie Hnida then made her first career appearance, but had her extra point blocked. Already the first and only woman to dress for an NCAA Division I bowl game, Hnida became the first woman to make an appearance in an NCAA Div. I-A football game.

"I made the decision to let Katie (Hnida) kick the first extra point," head coach Rocky Long said. "She has been a vital part of this team all year, and I felt that she deserved the opportunity to make a play."

The Lobos' had a chance to increase their lead in the second durter after driving to the UCLA 17, but Kenny Byrd's 34-yard FG attempt sailed wide right, ending a UNM streak of 19 straight scores in the red zone. Fikse connected on his second field goal from 39 yards out to knot the game at 6-6 with 6:21 remaining in the second quarter. The kick was set up by a questionable pass interference penalty on the Lobos in the end zone.

The UCLA special teams rose to the occasion when Craig Bragg took a punt back 74 yards early in the third to give the Bruins a 13-6 lead. More bad luck followed in the fourth quarter as QB Casey Kelly's throw bounced off the back of TE Zach Cresap into the waiting arms of Jarrad Page. Page returned it 29 yards for a touchdown to give UCLA a 20-6 advantage.

On the next Lobo possession, WR Joe Manning caught a pass from Kelly only to be stripped of the ball. New Mexico's third turnover of the game set up a 1-yard leap by freshman Tyler Ebell, handing the Bruins a 27-6 lead. Kelly found Manning in the back of the end zone for a touchdown that brought the Lobos to within 27-13, but New Mexico would get no closer.

Kelly finished with a season-high 237 yards. Moore, hobbled by a sprained right ankle late in the second quarter, was limited to 17 yards on 14 carries. The defense certainly did its part, holding the Bruins to a season-low 167 yards. UCLA only had to travel 76 yards for its three offensive scores, two field goals and a touchdown.

	STATISTICS							
			UNM		UCLA			
First Downs			15		9			
Rushing			34-45		39-73			
Passing Yards			237		94			
Passing			18-35-1	1	12-22-1			
Total Offense			69-282		61-167			
Fumbles-Lost			4-2		1-0			
Penalties-Yards			9-68		10-108			
Interceptions-Yards			1-55		1-29			
Punts-Average			6-38.5		8-44.9			
Punt Returns-Yards			6-18		3-96			
Kickoff Returns-Yards			5-100		2-50			
Possession Time			28:47		31:13			
Third Down Conversions			5-16		4-15			
Sacks			0-0		2-12			
SCORING BY QUARTERS								
New Mexico	6	0	0	7	13			
UCLA	3	3	7	14	27			

### SCORING SUMMARY

1st - (10:24) - UCLA - Fikse 49 FG

1st - (8:20) - UNM Black 55 int. return (Hnida PAT blocked)

2nd - (4:53) - UCLA - Fikse 39 FG

3rd - (13:04) - UCLA - Bragg 74 punt return (Fiske kick)

4th - (14:07) - UCLA - Page 29 int. return (Fiske kick)

4th - (10:40) - UCLA - Ebell 1 run (Fikse kick)

4th - (5:31) - UNM - Manning 11 pass from Kelly (Byrd kick)

### INDIVIDUAL STATISTICS

**Rushing:** Moore 14-17, Brody 4-17, Counter 1-9, Boyd 2-5, Millea 3-4, A. Byrd 1-1, Kelly 8-(-4).

Passing: Kelly 18-32-1, 237, 1 TD.

Receiving: Counter 5-78 , Farrell 4-78, Manning, 3-42, 1 TD,

Moore 3-13, Cresap 1-15, Thomas 1-7, Penley 1-4.

Punting: Gaus 6-38.5.

Punt Returns: Counter 6-18. Kickoff Returns: Ratcliff 3-56, Gregory 1-23, Fulbright 1-21. Interceptions: Black 1-55, 1 TD.

Weather: Clear, 50 degress Attendance: 30,324

### 2003 LAS VEGAS BOWL Dec. 24, 2003 -- Las Vegas, Nev. Oregon State 55, New Mexico 14

Steven Jackson tied a bowl game record with five touchdowns, and Oregon State's defense overwhelmed mistake-plagued New Mexico in a 55-14 win. Jackson ran for 149 yards on 28 carries. He caught a 34-yard pass from Derek Anderson five minutes into the game and added touchdown runs of 3, 11, 6, and 1 yards.

Former NFL star Barry Sanders scored five touchdowns for Oklahoma State against Wyoming in the 1988 Holiday Bowl, and Sheldon Canley of San lose State had five against Central Michigan in the 1990 California Rowl

Jose State had five against Central Michigan in the 1990 California Bowl.

The Lobos' scores came on a 27-yard pass from Casey Kelly to Hank
Baskett in the first quarter and Kole McKamey's 17-yard toss to Dwight
Counter in the fourth

Unable to run or pass against OSU's defense, the Lobos had only one first down in the first half and 21 total yards through the first three quarters. The stats also included 6 yards rushing, seven first downs and 127 total yards.

New Mexico got its second first down on a 46-yard pass from wide receiver Baskett to Counter with just more than 10 minutes left. DonTrell Moore, who led the Mountain West Conference with 1,438 yards this season, finished with 12 yards on 10 carries. His second-quarter fumble at the New Mexico 15 led to Jackson's third TD and second in a span of 1:39.

New Mexico had the fourth-best rushing defense in the country this season, but after gaining just 11 yards in the first quarter, Jackson found plenty of holes and scoring chances.

Oregon State scored on its first two possessions, with Jackson catching a 34-yard screen pass from Anderson on third-and-19 and Kirk Yliniemi booting a 21-yard field goal.

New Mexico kept the Beavers' touchdown drive going with an unsportsmanlike conduct penalty for celebrating too long and too loudly after stopping Jackson for a 2-yard loss on third down at the OSU 40. The Lobos then sacked Anderson for a 10-yard loss, but the Lobos were offsides on the play.

Both teams entertained the Christmas Eve crowd of 25,437 with first-half trick plays that produced a touchdown for the Beavers and set up New Mexico's first score.

The Beavers scored on the final play of the first quarter on a 42-yard flea flicker. Anderson handed off to Jackson, who tossed it back to the quarterback for a pass to Mike Hass, who had beaten cornerback Brandon Payma

New Mexico used a pass from wide receiver Michael Brunker to backup quarterback McKamey to set up the Kelly-to-Baskett score.

### STATISTICS

			UNM		osu
First Downs			7		29
Rushing			34-6		35-154
Passing Yards			121		386
Passing		10	-23-1	2	27-42-1
Total Offense		5	7-127		77-540
Fumbles-Lost			1-1		1-1
Penalties-Yards		1	3-103		10-94
Interceptions-Yards			1-20		1-0
Punts-Average		10	)-39.1		3-37.3
Punt Returns-Yards			1-0		5-16
Kickoff Returns-Yards			8-175		3-65
Possession Time			30:19		29:41
Third Down Conversions			2-14		7-14
Sacks			1-3		6-48
SCORING BY QUARTERS					
Oregon State	17	14	10	14	55

New Mexico 7 0 0 7

SCORING SUMMARY

1st - (9:59) - OSU - Jackson 34 pass from Anderson (Yliniemi kick) 1st - (6:38) - OSU - Yliniemi 21 FG

1st - (4:59) - UNM - Baskett 27 pass from Kelly (Zunker kick)

1st - (0:00) - OSU - Hass 42 pass from Anderson (Yliniemi kick)

2nd - (8:40) - OSU - Jackson 3 run (Yliniemi kick) 2nd - (7:01) - OSU - Jackson 11 run (Yliniemi kick)

3rd - (12:57) - OSU - Jackson 6 run (Yliniemi kick)

3rd - (2:41) - OSU - Yliniemi 31 FG

4th - (12:06) - OSU - Jackson 1 run (Yliniemi kick)

4th - (9:22) - UNM - Counter 17 pass from McKamey (Zunker kick)

4th - (4:40) - OSU - Whiten 19 pass from Rothenfluh (Yliniemi kick)

### INDIVIDUAL STATISTICS

Rushing: A. Byrd 2-13, Moore 10-12, McKamey 5-7, Brody 1-3, Cox 4-(-1), Thomas 2-(-1), Kelly 10-(-27).

Passing: Kelly 4-12-0, 32, 1 TD, McKamey 4-9-1, 25, 1 TD, Brunker

1-1-0, 18, Baskett 1-1-0, 46.

Receiving: Counter 2-63, 1 TD, Augustyniak 2-11, Thomas 2-3 Baskett 1-27, 1 TD, McKamey 1-18, Cresap 1-3, Moore 1-(-4). Punting: Gaus 10-39.1. Punt Returns: Counter 1-0. Kickoff Re-

turns: Counter 1-19, Fulbright 2-39, Walton 1-17, Ratcliff 4-100.

Weather: Overcast, 58 degrees

Attendance: 25,437

### 2004 EMERALD BOWL Dec. 30, 2004 -- San Francisco Navy 34, New Mexico 19

Aaron Polanco ran for three touchdowns and passed for another, and Navy capped the academy's best season in 99 years with a 34-19 win over New Mexico in the Emerald Bowl.

Polanco scored on runs of 14, 1 and 27 yards and completed a 61-yard touchdown pass to Corey Dryden, the longest of the season by Polanco and the first career score by Dryden. The Midshipmen's defense was impressive, too, despite the rain-soaked field at SBC Park.

The unit forced two first-half turnovers that led to TDs and staged a goal-line stand late in the third quarter. Then Navy kept the ball for the next 14 minutes, 26 seconds, and held New Mexico to only seven plays in the fourth quarter.

The Midshipmen (10-2) tied for the most wins in school history, last accomplished when Navy went 10-1-1 in 1905. It was a fitting end for the Mids, some of whom will head off to war in the coming year. Only two months ago, Navy's players dealt with the death of former teammate JP Blecksmith in a military operation in Fallujah, Iraq.

Polanco finished the season with 16 rushing touchdowns, a record by a quarterback this year. Temple's Walter Washington ran for 15. Polanco gained a Navy bowl record 133 yards on the ground for his fourth 100-yard rushing game and threw for 101 yards. He even caught a 17-yard pass from Frank Divis to set up his second TD - and his two receptions were the most by any Navy player.

by any Navy player.

New Mexico quarterback Kole McKamey had nearly as big a day after the Lobos (7-5) lost star tailback DonTrell Moore to a torn left ACL late in the first quarter.

McKamey threw for 207 yards and also rushed for 138, the first Lobos player to accomplish the feat since Graham Leigh in 1997. But McKamey threw two interceptions.

Moore, who has rushed for more than 1,000 yards in each of the past three seasons and came in averaging 108.3 yards per game, was carted off the field after catching a shovel pass and taking a hard hit from cornerback Vaughn Kelley that caused Moore to fumble with 3:52 left in the first quarter.

Linebacker Lane Jackson pounced on the ball for his first fumble recovery this year, and Polanco scored five plays later. Jackson also made an interception as time expired in the first half.

Navy built a 21-7 lead eight seconds into the second quarter on Polanco's 61-yard touchdown pass to Dryden.

The Lobos couldn't stop Navy's impressive triple-option offense. The Midshipmen snapped New Mexico's five-game winning streak and kept the Lobos from their first bowl victory in 43 years.

New Mexico lost in the Las Vegas Bowl the past two years and hasn't won a postseason game since beating Western Michigan 28-12 in the 1961 Aviation Bowl. The Lobos had won 11 straight games when they scored

### STATISTICS

			UNM		Navy
First Downs			23		22
Rushing		4	2-212		58-269
Passing Yards			207		124
Passing		1	5-24-2		5-8-0
Total Offense		6	6-419		66-393
Fumbles-Lost			1-1		1-0
Penalties-Yards			9-85		6-53
Interceptions-Yards			0-0		2-0
Punts-Average			1-27		2-39.0
Punt Returns-Yards			1-2		0-0
Kickoff Returns-Yards			7-18.1		2-5.5
Possession Time			27:39		32:21
Third Down Conversions			8-11		8-14
Sacks			0-0		1-5
SCORING BY QUARTERS					
New Mexico	7	12	0	0	19
Navy	14	10	7	3	34

### SCORING SUMMARY

1st - (7:31) - UNM - Hall 17 pass from McKamey (Zunker kick)

1st - (5:01) - Navy - Polanco 14 run (Blumenfeld kick)

1st - (2:01) - Navy - Polanco 1 run (Blumenfeld kick)

2nd - (14:52) - Navy - Dryden 61 pass from Polanco (Blumenfeld kick)

2nd - (13:13) - UNM - Ferguson 4 run (Zunker kick)

2nd - (9:19) - Navy - Blumenfeld 27 FG

2nd - (3:36) - UNM - McKamey 3 run (Zunker kick)

3rd - (7:01) - Navy - Polanco 27 run (Blumenfeld kick)

4th - (2:15) - Navy - Blumenfeld 22 FG

### INDIVIDUAL STATISTICS

**Rushing:** McKamey 19-138,1 TD, Cox 11-32, Ferguson 4-19, 1 TD, Brody 3-15, Moore 5-8.

Passing: McKamey 15-24-2, 207, 1 TD.

Receiving: Baskett 5-115, Moore 3-21, Hall 2-23, 1 TD, Augustyniak 2-18, Brown 1-11, Ferguson 1-11, Ramirez 1-8.

**Punting:** Gaus 1-27. **Punt Returns:** Payne 1-2. **Kickoff Returns:** Walton 3-88, Smith 4-39.

Weather: Overcast/Rain, 56 degrees Attendance: 30,563

### 2006 NEW MEXICO BOWL Dec. 23, 2006 -- Albuquerque San Jose State 20, New Mexico 12

San Jose State linebacker Matt Castelo saw New Mexico halfback Rodney

Ferguson hit the hole near the goal line and prepared for a collision.

"I saw the running back get the ball and it was like in slow motion,"
Castelo said. "I got down low and I think he tried jumping over me. Tried to put the ball out for a touchdown."

Ferguson never made it to the end zone.

Castelo hit Ferguson and his helmet knocked the ball out and right into low linebacker Damaja Jones' hands. In a season where San Jose State's fense carried the Spartans to their first bowl game in 16 years, Castelo

and Jones teamed up for what may have been the biggest stop of the year.

Adam Tafralis threw three touchdown passes and San Jose State beat
New Mexico 20-12 on Saturday in the inaugural New Mexico Bowl, extend-

ing the Lobos' postseason drought to 45 years.

One big pass play by Tafralis and that costly fumble by Ferguson — both in the first half — set the tone for the Spartans' first bowl win outside of

Jones returned Ferguson's fumble 57 yards to the New Mexico 37. Although the Spartans didn't score on that drive, they had the momentum

I saw Matt set him (Ferguson) up," Jones said. "He tried to jump over

"I saw Matt set him (Ferguson) up," Jones said. "He tried to jump over Matt and Matt put his helmet right on the ball. I was trying to get over the top and the ball fell right in my hands."

For the Spartans (9-4), the win provided a final highlight in a season in which they won more games than they had in the three previous seasons. Tafralis, who was 11-of-18 for 209 yards, threw scoring passes of 36 and 24 yards to James Jones and 76 yards to John Broussard. The pass to Broussard on the first play of the second quarter — in which New Mexico's defense totally blew the coverage — got the Spartans' offense rolling. New Mexico's only touchdown came with 15 seconds left in the game on a 15-yard pass from Chris Nelson to Marcus Smith. The rest of the Lobos' scoring consisted of a 40-yard field goal by Kenny Byrd with 1:11 left in the second quarter and a safety when San Jose State punter Waylon Prather stepped out of the end zone with 10 los left.

Byrd's field goal was his 25th straight from 40 yards or closer and the first made field goal by New Mexico in 10 bowl appearances.

San Jose State struck first affer the teams combined for seven punts in

San Jose State struck first after the teams combined for seven punts in

the first quarter.

Tafralis found Broussard 20 yards behind the nearest Lobo. Broussard

caught the pass at the 35 and easily scored.

New Mexico came right back with a drive that started with DeAndre Wright's kickoff return to the San Jose State 40. Eight plays later the Lobos had a first-and-goal at the 1. The Spartans' defense toughened and on

third-and-goal from the 2, Ferguson fumbled.

The Spartans made it 13-0 on Tafralis' 36-yard pass to James Jones with 3:59 left in the first half. James Jones caught the ball near the sideline at the New Mexico 16 and slipped out of the grasp of Wright. Matt Strubeck

missed the extra point.

The Lobos' offense had 377 total yards but was stagnant most of the day. Neither freshman quarterback Donovan Porterie, who started, nor Nelson, who played in the second half, could sustain drives. What plays did work often were erased by holding penalties and three second-half fumbles, including one by wide receiver Travis Brown at the San Jose State 1 with just over 3 minutes left.

guson, who led the Mountain West Conference in rushing this season. had 102 yards on 22 carries.

James Jones and Broussard each had 106 yards receiving, Jones with six catches and Broussard with four.

### **STATISTICS** UNM SJSU First Downs 31-146 28-87 Rushing Passing Yards 249 209 11-18-0 24-45-0 Passing Total Offense 76-377 46-280 0-0 6-4 Fumbles-Lost Penalties-Yards 5-44 7-50 Interceptions-Yards 0-0 0-0 8-44.6 Punts-Average 7-33.4 Punt Returns-Avg. 5-10.4 1-6.0 Kickoff Returns-Avg. 3-35 3 0-0 Possession Time 34:53 25:07 Third Down Conversions 5-17 1-11 SCORING BY QUARTERS New Mexico 0 0 12 San Jose State

### SCORING SUMMARY

2nd - (14:51) - SJSU - Broussard 76 pass from Trafalis (Strubeck kick) 2nd - (3:59) - SJSU - Jones 36 pass from Trafalis (kick failed)

2nd - (1:11) - UNM - Byrd 40 FG

3rd - (4:33) - SJSU - Jones 24 pass from Trafalis (Strubeck kick)

4th - (1:08) - UNM - team safety

4th - (0:15) - UNM - Smith 15 pass from Nelson (Byrd kick)

### INDIVIDUAL STATISTICS

Rushing: Ferguson 22-102, Baker 2-18, Bauman 2-17, Quillen 1-1, Nelson 2-0, Brown 1-(-3), Porterie 1-(-7).

Passing: Nelson 17-26-0, 188, 1 TD. Porterie 7-17-0, 61, Ferguson 0-1, Clark 0-1.

Receiving: Ferguson 8-78, Brown 7-83, Smith 6-72, 1 TD, Bauman 2-15. Wilson 1-1.

Punting: Scott 7-33.4. Punt Returns: Wilson 4-52, Ligon 1-0. Kickoff Returns: Wright 2-89, Smith 1-17

> Weather: Sunny, 39 degrees Attendance: 34,111

### 2007 NEW MEXICO BOWL Dec. 22, 2007 -- Albuquerque New Mexico 23, Nevada 0

continue building his program. For delighted New Mexico fans, it marked

the end of a 46-year skid.
Paul Baker ran for 167 yards in his first start, and Donovan Porterie threw for career-high 354 yards and two touchdowns to help New Mexico beat Nevada 23-0 in the New Mexico Bowl. The Lobos (9-4) ended a 46-year span without a postseason victory and gave Long, the team's 10th-year coach, his first bowl win in five tries.

"It gets it off our back. We don't have to listen to it anymore," Long

said. "But this program was good before we won today."

John Sullivan made field goals from 53, 39 and 37 yards, but give credit

to New Mexico's defense, which delivered just the second shutout loss for Nevada under Hall of Fame coach Chris Ault.

The Wolf Pack (6-7) hadn't gone scoreless since losing 10-0 to Weber State on Sept. 27, 1980, a span of 329 games -- the longest current streak in college football and the second longest in history. It's the first time Nevada was shut out since moving to Division I-A in 1992. "It's certainly a compliment to their defense," Ault said. "They played

a great game. At the other end of the spectrum, we played as poorly on offense as we've played in a long time."

It was New Mexico's first bowl victory since beating Western Michigan

28-12 in the 1961 Aviation Bowl at Dayton, Ohio. The Lobos also notched a nine-win season for just the fourth time in school history.

"I'm very proud of our team," Long said. "I thought they were as focused as they've been all year long for any game."

New Mexico's defenders pestered redshirt freshman quarterback Colin Kaepernick all afternoon and made Nevada's "Pistol" offense look more like a pop-gun. The Wolf Pack averaged 36.2 points and 488.9 yards during the season. Nevada had logged 23 scoring plays that covered at least 25 yards -- second only to Oklahoma's 25 big-play TDs.

This time, Nevada had 210 total yards, with only 73 yards rushing. On a chilly day, with the temperature at kickoff 34 degrees, Kaepernick finished

13-of-31 for 137 yards. He had 10 carries for 40 yards rushing.
"Everybody was locked in," linebacker Brett Madsen said. "They have a really explosive offense. The quarterback can really run. We knew we had

to contain the quarterback, and he didn't do much with his legs."

Madsen, despite not starting, was selected the defensive player of the game after recording two sacks, two tackles for lost yardage and four total tackles. But he agreed the award could have gone to any New Mexico

Baker made the most of his chance. He moved into the starting lineup this week when Rodney Ferguson, New Mexico's leading rusher over the past two seasons, was ruled academically ineligible

"My team believed in me and that was enough," Baker said. "I knew could get it done."

The Wolf Pack blocked two field goals, Sullivan missed another 43-yard try and the Lobos failed to score after having first-and-goal at the 4 late in the third quarter. But Nevada just couldn't take advantage.
"We didn't do a good job with any consistency on the run game or the

pass game," Ault said. "Colin Kaepernick didn't have a chance to get into type of rhythm. We just shot ourselves in the foot."

Despite the cool weather. Porterie had no trouble warming up. He threw a short slant pass on the third play from scrimmage to Marcus Smith, who raced to the end zone for a 66-yard scoring play. Later in the period, Brown got behind the Nevada defense and Porterie found him on a 39-yard TD

### STATISTICS UNM Nevada First Downs Rushing 40-194 30-73 Passing Yards 354 137 20-37-1 13-31-0 **Passing** Total Offense 61-210 Fumbles-Lost 3-1 1-1 Penalties-Yards 4-35 8-59 Interceptions-Yards 0-0 1-3 2-40.5 11-42.1 Punts-Average Punt Returns-Avg 6-9.0 0-0 Kickoff Returns-Avg. 1-26.0 6-16.8 28:24 Possession Time Third Down Conversions 3-14 3-12 Sacks 3-16 2-17 CORING BY QUARTERS Nevada 0 0 0 23 New Mexico 14 0

### SCORING SUMMARY

1st - (13:38) - UNM - Smith 66 pass from Porterie (Sullivan kick) 1st - (2:22) - UNM - Brown 39 pass from Porterie (Sullivan kick)

2nd - (6:07) - UNM - Sullivan 53 FG

2nd - (2:48) - UNM - Sullivan 45 FG 4th - (4:18) - UNM - Sullivan 37 FG

### INDIVIDUAL STATISTICS

Rushing: Baker 22-167, Fussell 5-13, Clampitt 2-9, Porterie 6-7, Bruno 1-2, Quillen 2-2, Smith 1-0, Brown 1-(-6),

Passing: Porterie 20-36-1, 354, 2 TDs; Fussell 0-1

Receiving: Brown 7-120, 1 TD, Smith 5-86, 1 TD, Bruno 5-86, Baker 2-42 Mark 1-20

Punting: Scott 2-40.5. Punt Returns: Swift 5-44, Solomon 1-10. Cickoff Returns: Smith 1-26

> Weather: Sunny, 34 degrees Attendance: 30,223

### 2015 GILDAN NEW MEXICO BOWL Dec. 19, 2015 -- Albuquerque Arizona 45, New Mexico 37

In the end, the Lobos whittled an 18-point second half deficit down to five, and then with a chance to go for the tie threw an interception as the Arizona Wildcats defeated New Mexico 45-37 in a highly entertaining 10th Annual Gildan New Mexico Bowl in front of a crowd of 30,289.

Both teams combined for 1.025 yards of offense, with UNM gaining 333 on the ground and 189 in the air. Arizona was about the opposite with 174 on the ground and 329 via the air. Things looked bleak when Lamar Jordan threw an interception on a play starting at his own 1-yard line that led to a short touchdown run and a 42-24 Wildcat lead with 7:35 left in the third quarter. Jordan, who played well with 135 yards rushing and a 110 yards passing, got UNM back in it with his third rushing touchdown to make it 42-31.

Jason Sanders then hit a perfect surprise onside kick that Donnie Duncan recovered for New Mexico. Jordan got hurt on the drive, leaving the game for good, and Austin Apodaca came in and scored his first career rushing touchdown on an option keeper to make it 42-37. The Lobos went for two and missed the conversion.

UNM got the break it needed on a missed field goal, but UNM turned the ball over on downs. On second-and-3 at the Wildcat 18, DaVonte' Neal broke up a pass intended for Carlos Wiggins, and then Chris Davis fumbled an option pitch for a loss of seven yards. On fourth-and-13 in no-man's land, UNM went for it but Apodaca was sacked. That led to a field goal and a 45-37 lead for Arizona, with one last chance for UNM.

Taking over at the 26 with 1:29 and no timeouts, UNM picked up

two first downs to get to the Arizona 36, but there was just 35 seconds left. Looking for a big hitter, Apodaca was pressured and his pass missed Dameon Gamblin and fell into the waiting arms of Cam Denson for a game ending interception.

UNM opened the scoring with a 37-yard Zack Rogers field goal, but Arizona used a couple of long passes to go up 14-3. Jordan had his first rushing touchdown of the day to cut into that lead, but Arizona answered on an Anu Solomon run.

UNM scored an unlikely touchdown on a 92-yard pass from Jordan to Delane Hart-Johnson, the second-longest in UNM history and the fourth-longest in bowl history. Hart-Johnson outraced his brother Will Parks to the pylon for the score.

However, Arizona scored just before, and just after halftime to boost the lead to 18, setting the stage for UNM's near-comeback.

	STATISTICS								
			Ar	izona		UNM			
	First Downs			19		25			
	Rushing		3	2-174		69-319			
	Passing Yards			329		189			
	Passing		13	-24-1		10-22-3			
	Total Offense		5	6-503		91-508			
١	Fumbles-Lost			2-1		2-0			
	Penalties-Yards			4-30		8-103			
	Interceptions-Yards			3-23		1-43			
	Punts-Average		3	3-53.3		4-43.5			
	Punt Returns-Avg.			0-0.0		1-3.0			
	Kickoff Returns-Avg.		2	2-36.0		5-23.2			
	Possession Time			19:38		40:22			
	Third Down Conversions			2-9		11-19			
	Sacks			2012		104			
	SCORING BY QUARTERS								
	Arizona	7	21	14	3	45			
	New Mexico	3	14	14	6	37			

### SCORING SUMMARY

1st - (9:52) - UNM - Rogers 37 FG

1st - (7:26) - AZ - C. Jones 78 pass from Solomon (Skowron kick)

2nd - (14:51) - AZ - Baker 27 run (Skowron kick)

2nd - (8:50) - UNM - Jordan 31 run (Rogers kick) 2nd - (3:27) - AZ - Solomon 14 run (Skowron kick)

2nd - (2:19) - UNM - Hart-Johnson 92 pass from Jordan (Rogers kick)

2nd - (0:30) - AZ - Richards 1 pass from Solomon (Skowron kick)

3rd - (13:56) - AZ - Baker 32 run (Skowron kick) 3rd - (9:17) - UNM - Jordan 11 run (Rogers kick)

3rd - (7:35) - AZ - Baker 4 run (Skowron kick)

3rd - (2:02) - NM - Jordan 3 run (Rogers kick)

4th - (13:52) - NM - Apodaca 4 run (rush failed)

4th - (1:32) - AZ - Skowron 37 FG

### INDIVIDUAL STATISTICS

Rushing: L. Jordan 21-135, Gipson 15-84, Pressley 12-61, McQuarley 8-23, R. Jones 1-20, Chestnut 2-7, R. Jordan 1-3, Anaya 1-2, Rogers 1-0, Owens 3-(-2), Apodaca 3-(-4), Davis 1-(-10). Passing: L. Jordan 3-9-2, 110, 1 TDs; Apodaca 7-12-1, 79

Receiving: Gipson 3-27, Gamblin 2-27, Hart-Johnson 1-92, R. White 1-16, Bundy 1-13, Davis 1-12, Pressley 1-2.

Punting: Rogers 4-43.5. Punt Returns: Wiggins 1-3. Kickoff Returns: Wiggins 5-116.

> Weather: Sunny, 38 degrees Attendance: 30.289

### 2016 GILDAN NEW MEXICO BOWL Dec. 17, 2016 -- Albuquerque New Mexico 23, UTSA 20

In the end, the Lobos whittled an 18-point second half deficit down to five, and then with a chance to go for the tie threw an interception as the Arizona Wildcats defeated New Mexico 45-37 in a highly entertaining 10th Annual Gildan New Mexico Bowl in front of a crowd of 30,289.

Both teams combined for 1,025 yards of offense, with UNM gaining 333 on the ground and 189 in the air. Arizona was about the opposite with 174 on the ground and 329 via the air. Things looked bleak when Lamar Jordan threw an interception on a play starting at his own 1-yard line that led to a short touchdown run and a 42-24 Wildcat lead with 7:35 left in the third quarter. Jordan, who played well with 135 yards rushing and a 110 yards passing, got UNM back in it with his third rushing touchdown to make it 42-31.

Jason Sanders then hit a perfect surprise onside kick that Donnie Duncan recovered for New Mexico. Jordan got hurt on the drive, leaving the game for good, and Austin Apodaca came in and scored his first career rushing touchdown on an option keeper to make it 42-37. The Lobos went for two and missed the conversion.

UNM got the break it needed on a missed field goal, but UNM turned the ball over on downs. On second-and-3 at the Wildcat 18, DaVonte' Neal broke up a pass intended for Carlos Wiggins, and then Chris Davis fumbled an option pitch for a loss of seven yards. On fourth-and-13 in no-man's land, UNM went for it but Apodaca was sacked. That led to a field goal and a 45-37 lead for Arizona, with one last chance for UNM.

Taking over at the 26 with 1:29 and no timeouts, UNM picked up two first downs to get to the Arizona 36, but there was just 35 seconds left. Looking for a gain hitter, Apodaca was pressured and his pass missed Dameon Gamblin and fell into the waiting arms of Cam Denson for a game ending interception.

UNM opened the scoring with a 37-yard Zack Rogers field goal, but Arizona used a couple of long passes to go up 14-3. Jordan had his first rushing touchdown of the day to cut into that lead, but Arizona answered on an Anu Solomon run.

UNM scored an unlikely touchdown on a 92-yard pass from Jordan to Delane Hart-Johnson, the second-longest in UNM history and the fourth-longest in bowl history. Hart-Johnson outraced his brother Will Parks to the pylon for the score.

However, Arizona scored just before, and just after halftime to boost the lead to 18, setting the stage for UNM's near-comeback

STATISTICS							
		,	Arizona		UNM		
First Downs			19		25		
Rushing			32-174		69-319		
Passing Yards			329		189		
Passing			13-24-1		10-22-3		
Total Offense			56-503		91-508		
Fumbles-Lost			2-1		2-0		
Penalties-Yards			4-30		8-103		
Interceptions-Yards			3-23		1-43		
Punts-Average			3-53.3		4-43.5		
Punt Returns-Avg.			0-0.0		1-3.0		
Kickoff Returns-Avg.			2-36.0		5-23.2		
Possession Time			19:38		40:22		
Third Down Conversions			2-9		11-19		
Sacks			2012		104		
SCORING BY QUARTERS							
New Mexico	3	3	0	14	20		
UTSA	7	3	6	7	23		

### SCORING SUMMARY

1st - (8:41) - UTSA - Falcon 27 FG

1st - (0:04) - NM - McQuarley 1 run (Sanders kick)

2nd - (1:32) - UTSA - Falcon 28 FG 2nd - (0:00) - NM - Sanders 52 FG

3rd - (9:54) - NM - Gipson 10 run (kick blocked)

4th - (9:43) - UTSA - Stevens 16 pass from Sturm (Falcon kick) 4th - (2:22) - NM - McQuarley 1 run (Sanders kick)

4th - (0:25) - UTSA - Taylor 4 pass from Sturm (Falcon kick)

### INDIVIDUAL STATISTICS

Rushing: L. Jordan 13-81, McQuarley 17-68, Gipson 14-60, Owens 3-13, Woodhouse 1-3, Gamblin 1-(-2).

Passing: L. Jordan 3-4-0, 77, 0 TDs; Apodaca 0-0-0, 0. Receiving: Gamblin 1-34, McQuarley 1-25, Gipson 1-18. Punting: Bojorquez 3-39.0. Punt Returns: Davis 1-3. Kickoff

Returns: None

Weather: Windy, 42 degrees Attendance: 29,688

ZUZU CUDU I UUI DACC	
A	
Abbott, LyleAbendschan, Jack	1910-11
Abousleman, Michael	1932-34
Ackerson, BruceAdams, Daniel	1946-47
Adams, Justus	
Adamson, Jean	1945
Addough Touch	2014-16
Adewon, TayoAdewon, Toye	2014
Adkins, Miles19	91, 1994
Agajanian, BenAhlgrim, Wesley	
Aho, Andrew	2010-13
Aho, George	
Aho, JamesAkins, Curtis	
Albrecht, Steve	1987
Albright Edward	
Albright, EdwardAlderete, Manny	
Aldrich, Ray	1903-04
Aldridge, HaroldAlexander, Warren	1932-33
Allaway, Jeff	
Allen, Calvin	1992-95
Allen, Darian	1982-83
Allen, Jay	1911-12
Allen, Kirk	
Allen, Omar	1934-35
Allott, Donald	1912-13
Allred, Lou	
Alongi, John	
Amerson, Clyde1943,	1947-48
Anaya, David	
Anderson, Donald Anderson, George	
Anderson, Jarrett	1992-93
Anderson, John	
Anderson, Roy	75. 1977
Anyaibe, Terel	.2007-10
Apodaca, Austin	
Apodaca, Jerry	
Apodaca Jr., Jerry	1979-81
Aqua, Andrew	
Archer, Cliff	1969-71
Archer, Phil	1972-73
Archunde, Malcolm	
Arford, J.Q	1944-45
Armbruster, Chester	
Armijo, Louis	
Armijo, Mickey	1986-87
Armstrong, Geard	1924-28
Arnett, Robert	1951-52
Arnett, Zach	2005-08
Arnold, Walt	1976-79
Arredondo, Mike	2012-15
Arrigoni, Roland	
Arruti, ShawnAshbrook, Vern	
Ashley, Myron	1988
Attes, Kevin	
Augustus, Clyde	
Augustyniak, Mike	2001-04
Austin, Billy	
Auva'a, Todd	
Aven, ChanceAvery, Kenneth	2010
Avery, Steve 1962-63,	1967-68
Avila, John	
Avila, Trini	1919-20
Azar, Greg	1979-81
В	
Baca, Brian	1990-92
-Baca, Cliff	1989-91
Baca, Frankie Bachechi, Carlo	
Baer, Daurice	1929-30
Bail, Mike	
Bailey, Roger	

	MINES DESIGN
Baker, Cody	201E 10
Baker, DaQuan	2013-18
Baker, Joel	
Baker, Paul	
Balcomb, Kenneth	.1912-15
Ball, Toby	.2012-13
Balleau, George	1955
Balogun, Kevin	.2007-08
Balzer, Jake	2009
Banks, Jeremy	
Bankston, Bo	1958-60
Banner, Geoff	1984
Barber, Bob	1972
Barbere, Mike	
Barefoot, John	.1955-5/
Barger, FloydBarger, Jack	
Barlow, Leonard	1937-38
Barnard, Bart	
Barnard, Matt	2008
Barnes, Don	
Barnes, Syd	
Barnett, Mike	
Barnwell, Jr., Stanley Barr, Martize	
Barret, Aaron	
Barrows, F.J	1942
Barry, Willie1988,	1990-92
Barton, W. B	1943
Baskett III, Hank	
Bassett, Charles,	1938-39
Bassett, Ralph	
Bassetto, Bill	1972-74
Bateman, Howard	1912
Battle, Duane	1966
Bauer, Steve	1973
Bauman, Yimin	2006
Baungarner, Mike	
Baylor III, Ray	
Bayter, LeRoy	
Bazinet, Josh	2001-04
Beach, Edgar	1959-60
Beaird, Ronnie	.1958-59
Bean, Ray	
Beard, David	
Beard, Walter Beard, Windell	
Beaton, Letayveon	
Beaty, Brian	2002
Beatty, Fred	.1967-68
Bebber, Otto	.1924-25
Beck, Wesley	
Beeson, Clement	1991-92
Beggs, Steve	1985-86
Behl. Joseph	1940-41
Beilman, Erik	.2016-19
Beitler, Rick	1966-68
Bell, Bill	.1983-86
Bell, Brice	
Bell, Byron Bell, Edgar	
Bell, James1978-	
Bell, John	
Belle, Lester	1970
Bell, Randall	
Bennett, Ricky	
Bentley, Tom	
Bernard, C. L.	
Bernard, Walter	1997-00
Bernitsky, Tony	1949-50
Bernston, R. K.	
Bertram, Randy	
Berry, Coleman	
Best, Chuck	
Bibbo, Joe	
Bickley, E. C	1943
Billingsley, Buddy19	93, 1995
Bin-Balal, Zayn20	08, 2010
Biren, Chris	
Biren, Mark	
Black, Don	1958-59
Black, Ed	
Black, Quincy	.2004-06
Blake, Ed	1973
Blackwell, Aaron	
Blakemore, Stacey	
Blea, Matt	
Block, Don	
Bloom, Jason	1995-98
Boatright, Jadon201	
ulii 1044 Cum Dourlii 1046 Cum D	

Bobbs, John	1980-81
Boger, Edrick	
Bogle, Bob Bogren, Vincent	
Bojorquez, Corey	2016-17
Bolden, Nico	2018-19
Boldt, I.V	1911-13
Boldt, Leslie	
Bollema, Dallas Boller, James	1967
Bonner Vincent	1990
Bonwell, Jeremy	1997
Booker, Harold1917	. 1919-20
Bookert, David Boone, Bruce	196/-69
Booth, Charles	1932
Boqua, Ed	1945
Borchers, Bill	1995-98
Borne, Gerron	2012
Borombozin, Vladimir1944	1946-48
Bouver. Bob	961. 1965
Bowe, Jake	2005-08
Bowers, Brett	2013-14
Bowie, Wallace	1024-25
Bowyer, Robert 1960-61	. 1964-65
Boyce, Rayshawn	2017
Boyd, Alfred	1931-33
Boyd, Adrian	2002-03
Boyd, Ryan	2007
Boyett, Theodore	
Boykin, Bolly	1926
Brack, Aaron20	002, 2005
Bradford, Carl Bradford, Herbert	1964-66
Bradford, Tom	1983-85
Bradley, James	1959-61
Bradshaw, Steve	
Bramer, Brad Branch, Brandon	.1969-/1
Branch, David	1980-83
Brandenburg, Bucky	1949-50
Brannin, Bill	1933-35
Brashear, William	
Bratcher, Charles Bratton, LaMar	
Brawley, Chris	2004-05
Braziel, Brian	1996-97
Brett, Dick	1950-51
Brewer, Glen	1943
Briggs, Cade	
Briggs, Trajuan	2013-14
Bright, Michael	
Bright, Richard Briscoe, Brian	1989-60
Briscoe, James19	953, 1955
Briscoe, Kendall	2006-09
Briscoe, Robert	
Brittain, Billy Brock, Bryan	
Brock, Gene	
Brock, Harold	
Brody, Landrick	
Brooks, Billy	1080-81
Brooks, Jonathan	
Brorein, Carl	
Brown, Arthur	
Brown, Billy	
Brown, Charles	2004-05
Brown, Corey	
Brown, Fred	
Brown, Harold	
Brown, Howard Brown, Isaiah "I.B."	2013-16
Brown, Josh	
Brown, Kano	1989
Brown, Ken	1972-75
Brown, Larry	1024
Brown, Robert	
Brown, Terence	2007-08
Brown, Tori Brown, Travis	
Brunning James	2004-07
Bruening, James Brumfield, Alton	
Brunker, Michael	2002-03
Bruno, Roland	2007-09
Brunson, Darien	2013
Bryan, Hugh1905 Bryant, Dennis1905	1969
Bryant, Ken	1974
Bryson, Daryl	1977-79
Harbour Bowl * 1961 Aviation B	CONTRACTOR

Bucher, Scott	1984
Buchley, Howard	1917
Buck, Mike	1969-71
Buckley, Trey	2007
Buckner, Jerry	1968-70
Buford, Chris	1983-84
Bundy, Marquis	2012-15
Burcher, George	1950-53
Burgess, Kevin	1985-86
Burleson, Don	1957-59
Burns, J. B	
Burns, J. H	
Burns, Robert	
Burns, Vince	1983
Burrell, Jalin	2017-18
Burrest, Damon	1992-94
Burrough, Jonathan	
Bursey, Robert	1956-58
Bursum, Holm	1928
Burton, Brandon	2019
Burton, Terrence	1995-96
Burwitz, Edward	1964
Bush, Brad	1982-83
Bush, Jim	
Bush, Pete	1970-72
Butler, A.J	
Butler, Charles	1992-94
Butler, Gary	1982-83
Butler, Jack	1958-60
Butler, Mike	1982
Butler, Robert	1945
Butler, Tye	2004
Byrd, Adrian	2002-05
Byrd, John	1960
Byrd, Kenny	2002, 2004-06
Byrd, Markel	
Byrd, Steve	1963-64
C	

C	
Caamano, Rudy	2000-01
Cagle, Reese	1929-31
Calkins, F. M	1911-14
Calkins, Tom	1920-22
Calland, W.B	1944
Cameron, Ray	1975
Campbell, Glenn	1951-52
Campbell, Matthew	2006
Campbell, Todd	1979-80
Camunez, Rudy	1946-47
Cannon, Mike	
Cannon, John	1902-03
Capatolla, Pat	1986
Cappon, Jim	1979-80
Caprioli, Jason	2005-06
Cardenas, Clayton	
Carlisle, Hugh191	0-11, 1913
Carmignani, George	
Caro, Dante	
Carpenter, Don	
Carpenter, George	
Carpenter, Maurice	
Carr, Calvin	1991-92
Carr. Jake	2009-12
Carrier, Kasev	0.2012 - 13
Carroll, Bryson	2017, 19
Carroll, Chris	1993-96
Carroon, Frank	
Carson, Jason	
Carson, Kimmie	
Carter, Anthony	
Carter, Jimmie	
Carter, George	
Carter, Mike A 1978-79	9; 1981-82
Carter, Mike D	
Carter, Ravonne	
Carter, Wendell	
Carter, William	
Cartwright, Robert	
Casas, Joe196	A SE 1067
Case, Stoney	1001-04
Cason, Colby	
Castellanos, Izrael	2017
Castetter, William	
Caston Rob	1999-00
Caston, Rob	1 1993-95
Ceschin, Jim	1981-83
Chambers, Korian	
Chancellor, Huey	1979-82
Chaplin, William	
Chapman, Marion	
Chapman, Mike	
Charles, Buster	1930-31
Charlton, Clem	1947-49
Chavez, A.T.	1934
Chavez, Ben	
Chavez, Bobby	1962-63

Chaves Colov	1004.05	Cummings Charles	1050.61		E	Cradenberg Horma	1060.70
Chavez, Coley Chavez, David		Cummings, Charles Cunningham, Gordie		Eastham, Mark	1982-83		n1969-70 1974-76
Chavez, Gabe	1974-75, 1977	Curran, Pat	1970-71	Easter, Fred	1990-91	Fredericks, Roscoe	1933-34
Cheek, W.J.		Curran, Tom	1988		1951, 1953-54		1958-60
Chess, James Chestnut, Daryl					1962		1937-38
Childress, Dante		D'Avanzo, Nik			2012-15		1968
Choi, Brian		Dame, Woody			1949		2002-05
Christian, Noel Chmura, Dyson		Danahy, Tom Daley, Steve			1986-87		1969-71
Ciepiela, Steve		Dancel, Zach			1986-87		1967
Clampitt, Brian	2005-07	Daniels, Maurice	2015-16	Eicker, Mark	1989-90	Funck, Buddy	1982-84
Clancy, Albert		Daniels, Mike			1978-80	Fussell, Josh	2007-10
Clark, Cary		Darling, John Darrow, Floyd			1979-82		G
Clark, Edwin	1917	Dassoff, L			2010-12	Gabriel, Robin	1980-81
Clark, Ian		Daugherty, Duffy			1957		1969-71
Clark, Jim		Daugherty, Zach Daughtry, Myles			1906		1956-57
Clausen, Chuck		Dauphin, Ron			2003-04		1993-95
Clayton, Chase	2011-13	Davis, Ahmari	2018-19		2017-19	Gallegos, Patrick	1970
Clayton, Justin		Davis, Chili Davis, Chris			2005		1931
Clayton, W. D Clewis, Troy		Davis, DeAndre			2009		1932
Cockrell, Jacob	1998-99	Davis, Eugene	1989-90		2004-06	Gamblin, Dameon	2013-16
Coen, Hearst		Davis, Gary			2017-18	A STATE OF THE PARTY OF THE PAR	2019
Coffey, James Coffman, Derek		Davis, Larry			1915		1957-59
Coggeshell, Charles		Davis, Marcellus			1986		2004-05
Coggins, John		Davis, Ricky			1963-64		1937
Colburn Justin		Davis, Rod			1972-72		2009-10
Colburn, Justin		Day, George Deakins, Warren			1944		1955-57
Cole, Ken		Dean, Robert	1937		1979-80	Garrison, Andrew	1991
Cole, Robin		DeBesse, Cameron			2017-19		1995-98
Cole, Tom		Decker, Paul Decker, Scott			1987		1984-87
Coleman, Travis		DeGryse, William			1931		1983
Collier, Tony		Degulis, Richard	1967	Evans, Leslie	1936-37	Gasaway, Joe	1935-36
Collins, D. M.		Delahanty, Keith			1988-90		1913-14
Collura, Guy		DeLayo, Leonard Demarest, Jesse		Evins, Jack	1939		1984-86
Contreras, Ben		Demman, John			F		2002-05
Conyers, Jermane		Demory, William			1932		2012-14, 16
Cook, Austin Cook, Buddy		Dennard, Ken			2001		2002-03
Cook, Dave		Dennard, Preston Dennard, William			1999-2002		1973-74
Cook, Erik		Dennis, Demond			2002, 2004		1954
Cook, Herbert		Dennis, Dole			2011-12		1919
Cook, Jim		Denson, Jeremy DesJarlais, Devin			1925		2015-16
Cooke, Robert		DeVelviss, Ted			1915		1939-40
Cooksey, Dave	1974-75	DeWolf, Ed		Felder, Herbert	2005-08		1998-01
Coon, John		DeYoung, Donnie			1941-42, 1947		2017-18
Cooper, Devin Copple, James		Dibbles, Larry Dickey, Brayden			1936-37		1919-20
Corn, Poe		Dickson, Mike			1998-99		1943, 1946-47
Cornish, Gilette		Diller, Rich			1981-82		1980-81
Coughlan, Dick Coulter, Kyle		Dilworth, Mark Dinelli, Dante			1922		1991
Counter, Dwight		Dingwall, B. T	1934		1969		1935-34
Court, D. B	1953-55	Dinkelmann, Frans	1997-99		1934	Giddens, Frank	1977-80
Coverley, Dan		Ditmore, Tyson			1991-92		1978-79
Coverley, Rod Cox, Dakota		Doar, Fred DoBell, Bob			1975 1972		1957-58
Cox, D.D		Dolzadelli, John		Fields, Sharay	1978-80		1944
Cox, John		Donohue, Dan			1999-01		2013-16
Cox, Roger		Donaldson, Kenya			1946-48		2016-17
Cozzens, L. C		Donaldson, Terence Donaldson, Tyler			1928-29		1977
Crampton, Jay		Doran, Tony			1971		2009-10
Crandall, Bob	1957-59	Dorris, Paul	1935-37	Fitzsimmons, Dick	1961-62	Gladding, R. D	1910-11
Craven, Harry		Douglas, Danny Douglas, Darren			1967		1960 <b>1935</b>
Crawford, Bernard		Douglas, James			2017-18		1935
Crebbs, Chester		Drake, Richard	1954-56		1979		1993-96
Creecy, Carson		Drennan, Q'			2017-19		1956
Cresap, Zach Crespin, Ahraya		Driscoll, Myron Drury, Mike			1986-88		2010
Creswell, Lewis		Duff, John			1988-91		2000-03
Crews, Curtis		Duffy, Francis			2016		1984-85
Crist, Elmer		Duke, Paul			1943		2011-14
Crist, Robert		Dunaway, Ed Duncan, Donnie			1917, 1919		1996-98
Crockett, David		Duncan, Pat`		Forrest, Bob	1975-76	Gonzales, Jake	1975-77
Cromartie, Jim	1960-62	Duncan, Robert			2008-11	Gonzales, Santiago.	1906
Crompton, Jack Cropley, Stanley		Duncan, Tyler Dungan, Don			1976-79		1966
Crosby, Al		Dunlap, Troy			1977-78, 1981		1988-91
Crosby, Lee	2015-16	Dunnigan, Chester	1920	Foster, Mannie	1929-30	Goodloe, Marcus	1989-92
Cross, Joe		Dutton, John			2004		1972-74
Cross, Richard		Dutton, Pete Dwyer, Bill			1956		1995-98
Crum, Curtis		Dyche, James			2016-17		1909-70
Crum, Thomas	1984, 1986	Dye, John	1905	Fowler, R. J	1967-68	Gosnell, Wayne	1956-58
Cuba, Monte		Dyer, Tyson	2018-19		1978-79		1976
Callell, LOU	1343-47	· · · · · · · · · · · · · · · · · · ·		rianczyk, Filli	1909-70	Grannilei, Charlie	AND THE PERSON NAMED IN COLUMN TWO IS NOT THE PERSON NAMED IN COLUMN TWO IS NAMED IN COLUMN TWO I
2007 Lee Verree Powl	**************************************		- DIM-00000000		William Manager Day Day	-T/4-00000 CTT-II TTI	

The same of the sa	
Gray, Anthony	1957-58
Gray, Micah	2018-19
Gregory, Brandon	2001-02
Green, Dave	1975-76
Green, Lawrence19	97, 1999
Groon Stovo	1991-92
Green, Ted	
Green, Iravis	
Greenfield, Cora	1914
Greenleaf, Frank	1919-22
Greenwood, Al	1981-82
Greer, Bo	2005-06
Greer, Jacori	2010-13
Grenko, John	1924-25
Griffin, Chris	
Griffin IV, JayGrossman, Herbert	2017-19
Grossman, Herbert	1951-52
Grueter, Kenneth1921-	22, 1924
Gruner, Brad	
Guerrette, Ray	
Gullick, Frank	
Gurule, Jayson	
Gustovich, George	
Guthrie, David	2013-15
H	
	1016
Hackett, Hubert Haemker, David	1005
Haile, Jack	
Haines, Bob	
Hakes, Glen	
Hall, David	
Hall, Earnest	
Hall, Harold	
Hall, Juamar	
Hall, Justin	1000-03
Hall, Klint	
Hall, Lamont	
Hall, Logan	
Hall, Lowell	
Hall, Preston	
Hall, Richard	
Hall, Ron	1974
Hall, Shane	1985-87
Hall, Tom	1936-38
Hall, Trae	
Ham, Nathan	
Hamilton, James	
Hamilton, Ron	
Hammond, Dale	
Hammond, Lynn	1922
Hammond, Robert	1964-65
Hampton, Lon	
Hampton, Orvey	
Hancock, Howard	
Hankins, Corby	1992-93
Hankins, Spencer19	41, 1946
Hannah, Reco	2019
Hannett, George	
Hanson, Javier	2000-01
Hanson, R.B.	
Harbin, Bill	
Hardaway, Tray	
Hardin, Jack	
Harley, Paul	
Harper, Rantie	
Harrington, Ed	
Harris, Aleem	
Harris, Chrishone	
Harris, David	
Harris, Emmanuel	2016 19
Harris, Joe	
Harris, Joseph	
Harris, Justin	
Harris, Mose	
Harris, Phillip	
Harrison, Charles	
Harrison, Phillip	2006-07
Hart, Alex201	
Hart, John	1946-48
Hart, Kenneth	1947-49
Hart-Johnson, Delane201	5. 17-18
Hartshorne, Joe	1969-71
Harvetin, H.J.	1943
Hash, W.J.	
Hatten, Sylvester	2007-08
Haury, Richard	1973-75
Hawbaker, John	19/2-/3
Hayes, Bill	1961
Hayes, Bill	1961
Hayes, Bill	1961 2018 2003-04
Hayes, Bill Hayes, Marcus Haynes, Art Haynes, Jim	1961 2018 2003-04 1974-77
Hayes, Bill	1961 2018 2003-04 1974-77 1997
Hayes, Bill	1961 2018 2003-04 1974-77 1997 1932-34
Hayes, Bill Hayes, Marcus Haynes, Art Haynes, Jim	1961 2018 2003-04 1974-77 1997 1932-34 03, 1906
Hayes, Bill	1961 2018 2003-04 1974-77 1997 1932-34 03, 1906

Heard, George	1960-62
Hearn, Ben	1945
Hearn, Jacobi Heber, Brett	2019
Heber, Todd	.1990-92
Heckroth, Lou Hedrick, Howard	
Hegge, Ron	.1977-78
Heidrick, JeffHein, E.L	
Helton, Clinton	.1961-62
Hembree, Nate	.2001-02 97. 1999
Henderson, Mike	.1987-90
Henderson, Reno Henderson, Roy	
Hendrick, Doug	.1964-66
Hendricks, Ace Hendricks, Howard	
Hendricks, Nelson	1931
Henington, Rex	
Henley, Jack	.1937-39
Henry, Daniel Henry, Fred	
Henry, Mickey	1965
Henson, Brent1981,	1983-85
Henson, Wes	.1982-84
Hentrup, Garrett Herbert, W.M	1943
Hernandez, Chris	.2007-10
Hernandez, Danny Hernandez, Ivan	
Hernandez, Johnny	.2018-19
Hernandez, Louis Hernandez, Ralph	
Hernandez, Walter1920- Herring, Walter	22, 1924
Herron, Bruce	.1993-94
Hessel, Mark	1992
Hesselden, Louis	.1964-65
Hickman, Bob	1941
Hicks, Robert Hicks, W.D	1937
Hidalgo, Rafael Hightower, Beau	
Hightower, Corey	
riightower, corey	.2017-19
Hightower, Paytron	.2012-14
Hightower, Paytron	.2012-14 1946-47 2010
Hightower, Paytron	.2012-14 1946-47 2010 .1949-51
Hightower, Paytron	.2012-14 1946-47 2010 .1949-51 1941 .1910-11
Hightower, Paytron Hildebrandt, G.J. 1944, Hill, Brian Hill, Chuck Hill, Clyde Hill, Harold, Hill, Harold, Hill, Harold, Hill, Kermit	.2012-14 1946-47 2010 .1949-51 1941 .1910-11 .1930-31
Hightower, Paytron Hildebrandt, G.J	.2012-14 1946-47 2010 .1949-51 1941 .1910-11 .1930-31 1978 .1939-41
Hightower, Paytron Hildebrandt, G.J. 1944, Hill, Brian Hill, Chuck Hill, Clyde Hill, Harold, Hill, Kermit Hill, Randy Hill, Reese Hill, Warren	.2012-14 1946-47 2010 .1949-51 1941 .1910-11 .1930-31 1978 .1939-41 1936
Hightower, Paytron Hildebrandt, G.J	.2012-14 1946-47 2010 .1949-51 1941 .1910-11 .1930-31 1978 .1939-41 1936 1977 .1980-81
Hightower, Paytron Hildebrandt, G.J	.2012-14 1946-47 2010 .1949-51 1941 .1910-11 .1930-31 1978 .1939-41 1936 1977 .1980-81 .2002-04
Hightower, Paytron Hildebrandt, G.J	.2012-14 1946-47 2010 .1949-51 1941 .1910-11 .1930-31 1978 .1939-41 1936 1977 .1980-81 2002-04 .2017-18 .2003-06
Hightower, Paytron Hildebrandt, G.J	.2012-14 1946-47 
Hightower, Paytron Hildebrandt, G.J. 1944, Hill, Brian Hill, Chuck Hill, Clyde Hill, Clyde Hill, Remit Hill, Randy Hill, Reese Hill, Warren Hillebrand, John Hillesheim, Mark Hill, Warren Hillebrand, John Hillesheim, Mark Hodge, Patrick Hoffman, Skiles Hodges, Patrick Hoffman, Skiles Hogan, Larry Holbrook, B.R.	.2012-14 1946-47 2010 .1949-51 1941 .1910-11 .1930-31 1978 .1939-41 1977 .1980-81 .2002-04 .2017-18 2002-05 1916 
Hightower, Paytron Hildebrandt, G.J	.2012-14 1946-47 .2010 .1949-51 1941 .1930-31 1938-31 1938-41 1936 .1939-41 .1936 .1937 .1980-81 .2002-04 .2017-18 .2017-18 .2017-18 .2019-19 1916 1916
Hightower, Paytron Hildebrandt, G.J	.2012-14 1946-47 2010 .1949-51 1941 .1910-11 .1930-31 1978 1939-41 .1936-81 .2002-04 .2017-18 .2003-06 1916 1916 1916 1916 1916 1916 1916 1916 1916 1916 1916 1916 1916
Hightower, Paytron Hildebrandt, G.J	.2012-14 1946-47 .2010 .1949-51 1941 .1930-31 1978 .1939-41 1936 .1937 .1980-81 .2002-04 .2017-18 .2003-06 .1916 .1978 .2009-12 1979 .1989-90
Hightower, Paytron Hildebrandt, G.J	.2012-14 1946-47 .2010 .1949-51 1940-11 .1930-31 1978 .1939-41 .1939-41 .1936-81 .2002-04 .2017-18 .2003-06 1916 1916 1916 1916 1916 1916 1916 1916 1916 1916 1916 1916 1916 1918 1
Hightower, Paytron Hildebrandt, G.J	.2012-14 1946-47 .2010 .1949-51 .1941.1910-11 .1930-31 .1939-41 .1939-41 .1939-41 .2002-04 .2017-18 .2003-06 1916 .2017-18 .2009-12 .1967 .1979 .1989-90 1939 1939 1939 1939 1942
Hightower, Paytron Hildebrandt, G.J	.2012-14 1946-47 .2010 .1949-51 
Hightower, Paytron Hildebrandt, G.J	.2012-14 1946-47 .2010 .1949-5119411910-111930-3119781939-41193619771980-812002-042017-182003-0619161916191619161979-80193919391942194219461979-802008-11
Hightower, Paytron Hildebrandt, G.J	.2012-14 1946-47 .2010 .1949-51
Hightower, Paytron Hildebrandt, G.J	.2012-14 1946-472010 .1949-5119411910-111930-3119781939-411939-4119391939193919391939193919391939193919391939194219451945194619461979-802008-111922192219201930
Hightower, Paytron Hildebrandt, G.J	.2012-14 1946-47 .2010 .1949-51
Hightower, Paytron Hildebrandt, G.J	.2012-14 1946-47 .2010 .1949-51 .1941 .1910-11 .1930-31 .1978 .1939-41 .1939-41 .1930-31 .1977 .1980-81 .2002-04 .2017-18 .2003-06 .1916 .1978 .2009-12 .1967 .1979-80 .1939 .1939 .1939 .1949 .1946 .2008-11 .1979-80 .2008-11 .1979-80 .2008-11 .1979-80 .2008-11 .1979-80 .2008-11 .1979-80 .2018-19 .1980 .1981-84 .2016-18
Hightower, Paytron Hildebrandt, G.J	.2012-14 1946-47 .2010 .1949-511941 .1910-11 .1930-311978 .1939-411930-311977 .1980-81 .2002-04 .2017-18 .2003-0619161978 .2009-12196719791989-901989-901989-9019461978194619791989-901989-801948
Hightower, Paytron Hildebrandt, G.J	.2012-14 1946-47 .2010 .1949-511941 .1910-11 .1930-311939-41 .1939-41 .1939-41 .1930-311978 .2002-04 .2017-18 .2003-061916
Hightower, Paytron Hildebrandt, G.J	.2012-14 1946-472010 .1949-5119411910-111930-3119781939-411939-411936-61193619771980-812002-042017-182003-06191619161916191619791983-901939193919421945194519451948194819481948194819481949-80198119491981198219811988
Hightower, Paytron Hildebrandt, G.J	.2012-14 1946-47 .2010 .1949-511941 .1910-11 .1930-311938 .1939-41 .1939-41 .1930-6119361916191619161916191619161916191619161916191619161918
Hightower, Paytron Hildebrandt, G.J	.2012-14 1946-472010 .1949-5119411910-111930-311938-311939-411938-311939-41193619371980-812002-042017-182003-06191
Hightower, Paytron Hildebrandt, G.J	.2012-14 1946-47 .2010 .1949-51
Hightower, Paytron Hildebrandt, G.J	.2012-14 1946-4720101949-5119411910-111930-3119781939-41193619771980-812002-042017-182003-06191619
Hightower, Paytron Hildebrandt, G.J	.2012-14 1946-47 .2010 .1949-51

Hunt, Ronnie	
Hunter, Chawn	1984
Hunter, D	
Hunter, Mark	2011-12
Hunter, Weldon	1951-52
Hutchins, John	
Hutchinson, R	1911-13
Hutchinson, R Hutchison, Stephen	2004-07
Hyder, Don	1951-52
lacenda, Ted	1999-00
Imboden, Carl	1944
Irwin, Blake	
Irwin, Lloyd	
Ivy, Charles	1964
Ivy, Jarvis	1957-59
Jack, Eric	1990-93
Jackson, Barry	
Jackson, Carl	
Jackson, Johnny	
Jackson, Rashad	
Jackson, Vershad	2012
Jacobsen, Evan	2009-12
Jaeger, Roland	1952, 1954
Jaeger, Shane	1994-97
James, Ned	
James, Victor	2006-09
Jang, Radson	2018-19
Jankoviak, Jacob	
Jarvis, Kyle	
Jasper, Larry	
Jaworsky, Eric	
Jenkins, Aaron	2015-18
Jenkins, Curtis	
Jenkins, Darren	
Jenkins, Jerome	2007-08
Jenkins, Robert	1927, 1929
Jensen, Kurt	1989-90
Jensen, Robert	
Jeter, Calvin	
Johannemann, Seth2	2007-08, 2010
Johnson, A.J	
Johnson, Bob	
Johnson, Brandon	
Johnson, Brian	1998-01
Johnson, Casey	
Johnson, Che'	
Johnson, Daniel	
Johnson, Darryl	2010-13
Johnson, Javarie	2012-14
Johnson, Julius	1980-82
Johnson, Kelvin	1983-84
Johnson, Michael	1980-83
Johnson, Nick	1981-84
Johnson, Randy	1987
Johnson, Reginal	
Johnson, Tim	1977
Johnson, Thomas	
Jones, Albert	
Jones, Clarence	
Jones, Cranston	2012-15
Jones, Daryl	
Jones, Greg	1972-74
Jones, Jack1	1972-74 .932, 1934-35
Jones, Jack1 Jones, Javohn	1972-74 .932, 1934-35 2016-18
Jones, Jack	1972-74 .932, 1934-35 2016-18
Jones, Jack	1972-74 .932, 1934-35 2016-18 2018
Jones, Jack	1972-74 .932, 1934-35 2016-18 2018 1974 1921-22
Jones, Jack	1972-74 932, 1934-35 2016-18 1974 1921-22 1973-74
Jones, Jack	1972-74 .932, 1934-35 2016-18 1974 1921-22 1973-74 2013-15
Jones, Jack	1972-74 932, 1934-35 2016-18 1974 1921-22 1973-74 2013-15 2018-19
Jones, Jack	1972-74 932, 1934-35 2016-18 1974 1921-22 1973-74 2018-19 2018-19
Jones, Jack	1972-74 932, 1934-352016-1819741921-221973-742018-191991 4-85, 1987-88
Jones, Jack	
Jones, Jack	1972-74 932, 1934-35 2016-18 2018 1974 1921-22 1973-74 2013-15 2018-19 1991 4-85, 1987-88 1984-85 1984-85 1984-85 2016-17 2014-17 2017 2017 2017 2017 2017 2017 2019 2019 2014 2014 2014 2014 2014 2018 2014 2018 2018
Jones, Jack	
Jones, Jack 1 Jones, Javohn 1 Jones, Jeffrey, Jr. Jones, Howard 1 Jones, Ogle 1 Jones, Rick 1 Jones, Ridge 1 Jones, Sheriron 1 Jones, Taihi 1 Jones, Tony 198 Jones, Tyrone 1 Jones, Wendell 1 Jones, Woody 1 Jordan, Avery 1 Jordan, Romell 1 Joseph, Emmanuel 1 Josue, Hebrews 1 Journagan, Travis 1 Juarez, Cole 1 Juarez, James 1 Jurasek, Joe   K Kaiser, William Kannike, Musa	
Jones, Jack	

Keasler, Ed	1933-34
Keeler, Billy	1989-90
Keeran, Bob	1974
Katz, Leo	1942
Keasler, Ed	
Keeler, Billy	1989-90
Keeran, Bob	1974
Kegler, Daniel	2001-03
Kelleher, J.P.	
Keller, Ron	1983-86
Kelley, Buster	1922
Kelly, Ben	1946-47
Kelly, Brent	
Kelly, Casey	
Kelly, Charles	
Kelly-Romero, Dylan	
Kemp, Tony	1988
Kennedy, Brett	
Kenney, Donald	1956
Kennedy, George	1960
Kiethly, Ray	
Kilby, Anthony	
Kincaid, Shannon	
King, C.R	
King Todd	1985
King, Todd Kirby, Karlos	1990
Kirk, Ty	2000-12
Kirkindoll, Mike	
Klein, Edward	
Klein, Todd	
Knapp, Wilson	
Koch, James	
Koehler, Charles	1049
Kohl, Ronald	1070-72
Konte, Abdullah	
Konte, Mohammed	
Konte, Sulayman	
Kopecky, Rick	
Korpitz, Larry Korte, Merle	
Koskovich, Charles	
Koskovich, Mark	
Kosor, John	
Kostenbader, Kenneth Kowalczyk, Joey	
Koury, Gene	
Kozial, Julius	
Krall, Rudy	
Kranz, Roger	1957-59
Kress, Jordan	2019
Kreuter, Norman	
Kubowicz, Mike	1971-73
L	
Laberrere, Paul	1971-72
Lackey, Laurance	1912
Lafferty, Todd	19/9-80
Lahusen, George	
Lamm, Jack	
Lane, John	19/9-82
Langford, Ryan	
Langston, Calvin	
Lapraik, Jack1912	
Lara, Danny	
Larson, Ed	1988
Larson, Ed LaShell, Eugene	1988 1942
Larson, Ed LaShell, Eugene Latchison, Jaymar	1988 1942 2008-11
Larson, Ed LaShell, Eugene Latchison, Jaymar Lauderdale, Dick	1988 1942 2008-11 1952-54
Larson, Ed LaShell, Eugene Latchison, Jaymar Lauderdale, Dick Lawler, Larry	1988 1942 2008-11 1952-54 1980-81
Larson, Ed	1988 1942 2008-11 1952-54 1980-81
Larson, Ed LaShell, Eugene Latchison, Jaymar Lauderdale, Dick Lawson, Jaluan Lawson, Jialuan	1988 1942 2008-11 1952-54 1980-81 2016
Larson, Ed LaShell, Eugene Latchison, Jaymar Lauderdale, Dick Lawler, Larry Lawson, Jaluan Lawson, Nicky Lawson, Skip	1988 1942 2008-11 1952-54 1980-81 2016 2007 1969-71
Larson, Ed LaShell, Eugene Latchison, Jaymar Lauderdale, Dick Lawler, Larry Lawson, Jaluan Lawson, Nicky Lawson, Skip Layden, Bill	1988 1942 2008-11 1952-54 1980-81 2016 2007 1969-71 1981-83
Larson, Ed LaShell, Eugene Latchison, Jaymar Lauderdale, Dick Lawler, Larry Lawson, JaJuan Lawson, Nicky Lawson, Skip Layden, Bill Leach, Jeremy	1988 1942 2008-11 1952-54 1980-81 2016 2007 1969-71 1981-83 1988-91
Larson, Ed LaShell, Eugene	1988 1942 2008-11 1952-54 1980-81 2007 2007 1969-71 1981-83 1988-91 1964-66
Larson, Ed LaShell, Eugene	1988 1942 2008-11 1952-54 1980-81 2007 1969-71 1981-83 1988-91 1964-66 1986-87
Larson, Ed LaShell, Eugene	1988 1942 2008-11 1952-54 1980-81 2016 2007 1969-71 1988-91 1988-91 1964-66 1986-87
Larson, Ed Lashell, Eugene Latchison, Jaymar Lauderdale, Dick Lawler, Larry Lawson, Jaluan Lawson, Nicky Lawson, Skip Layden, Bill Leach, Jeremy Leadbetter, Thomas Leavell, Orlando Lee, Chester Lee, Chris	1988 1942 2008-11 1952-54 1980-81 2016 2007 1969-71 1981-83 1988-91 1964-66 1986-87 1913-14
Larson, Ed LaShell, Eugene	1988 1942 2008-11 1952-54 2016 2007 1969-71 1981-83 1988-91 1964-66 1986-87 1913-14 2014-15
Larson, Ed LaShell, Eugene	
Larson, Ed Lashell, Eugene	
Larson, Ed Lashell, Eugene	
Larson, Ed Larson, Ed Lashell, Eugene	
Larson, Ed Larson, Ed Larson, Ed Lashell, Eugene	
Larson, Ed Larson, Ed Lashell, Eugene	1988 1942 2008-11 1952-54 1980-81 2016 2007 1969-71 1988-91 1964-66 1986-87 1913-14 1912-14 1952-54 1973-74 2014-15\6 1967 1969-98
Larson, Ed Larson, Ed Lashell, Eugene	
Larson, Ed Larson, Ed Larson, Ed Lashell, Eugene	
Larson, Ed Larson, Ed Lashell, Eugene Latchison, Jaymar Lauderdale, Dick Lawler, Larry Lawson, Jayman Lawson, Nicky Lawson, Skip Layden, Bill Leach, Jeremy Leadbetter, Thomas Leavell, Orlando Lee, Chester Lee, Chris Lee, Floyd Lee, Robert Lege, Ken Lehman, Nick Leiblic, James Leigh, Graham Leigh, Kevin Leigon, Steve Leisk, H Leiland, Todd	
Larson, Ed Larson, Ed Larson, Ed Lashell, Eugene	

Lenzmeier, Jason ..... LePlatt, Jack ..... Letuligasenoa, Tony .

Levingston, Donald... Levstik, David..... Lewis, Chris.....

.2000-03 .....1942 ..1971-72

..1988-90 ..1989-91 ..2015-16

Nicholl, Rob.

Niemants, Marion.

.1989-90 .1937-38

The second secon		
Lewis, James	2010	Marr, Dennis
Lewis, Jay		Marsh, H.E.
Lewis, Julian		Marshall, Jimmy
Lewis, Kenny	1997-98	Martin, Bertrand
Lewis, Tim	.1968-69	Martin, Donte
Leyba, Eddie		Martel, John
Leyva, Porky		Martin, Danny
Ligon, Blake	2005-08	Martin, Nias
Lilly, Elijah		Martin, Ricky
Lindstrom, Steve		Martin, Will
Lipp, Maurice	.1929-31	Martinez, Art
Lisker, John	.1993-94	Mason, J.V
Litchfield, Don		Mateialona, Tuli
Littrell, Ike		Mathews, Glen
Lively, Dennis		
		Mathiasmeier, Mark
Livingston, Frank1933		Mathis, Terance
Locksley, Meiko		Matison, Rene
Logan, Grant	.1951-52	Matteucci, Ralph
Logan-Greene, Emmanuel	2019	Matthews, Dave
Logan, Karl		Matthews, Jasper
Loken, Arnold		Matthies, Richard
Lollie, David		Maull, Kerry
Lomarri, Joe		Maurer, Dave
Long, B.J	.1998-01	Maurer, Jim
Long, Boyde	.1957-59	Maxwell, Kenneth
Long, Deon		May, Eric
Long, Malcolm		Mayo, Joseph
Long, Rocky		Mazotti, Tony
Lookingbill, John		Mazzella, Mike
Looney, Pat	.1982-84	Mazzone, Noel
Lopez, Clayton	1990	McAlpine, Edward
Lopez, Emilio	.1935-36	McAlester, Gary
Lopez, Flavio		McArthur, Stewart
		McBain, Mat
Lopez, Tim		
Lott, Jerry		McBee, Tom
Lovato, Jeremiah	.2006-08	McCabe, Brian
Lovato, Martin	.2001-03	McCall, Kim
Love, Montez	.1981-84	McCall, Nate
Lovett, Bruce		McCanna, Joe
Lovett, Gerald		McCarthy, Tom
LoVett III, Michael		McClellan, Alfred
Lowery, Shaddrick		McClintick, Ross
Lozier, Bob	.1958-60	McClure, Dwight
Lucksinger, Brett	1994	McClure, Rashad
Luksich, John		McConnell, Chalmers
Luse, J. W		McCormack, Butch
Lusk, Greg		McCormick, Van
Luther, Barry		McCown, Quinton
Lutjens, R.D		McCracken, Ed
Lutz, Tim	2008	McCray, Chris
Lyden, Joseph	1947	McDavid, Marcus
Lyles, Jamarr	.2010-11	McDavid, Paul
Lynch, Joe		McDonald, Calvin
		McDonald, Keith
M		McDonald, Lavon
	2015	
Mabany, Sam		McDonald, Ramos
Mabry, Scott	.1932-34	McDougal, Cloise
MacDonald, Jeff	1986-87	McDowney, Calvin
MacGillivray, Finlay	.1938-39	McEwen, Jack
Mackey, Marquez	2016	McFarland, Jack
Macrea, Jeff1998,	2000-01	McFie, J.R
Maczyk, Larry	2011	McGarrahan, Scott
Mader, Jonathan		McGary, Orie
Madera, Fred		McGill, Curt
Madsen, Brett		McGowan, LeJonta
Mady, Fred	.1984-86	McGrew, Jimmy
Maese, Joe	1999	McGuire, Dan
MaGee, Keith		McGuire, Onie
Magnant, Jeric		McIntyre, Boleslo
Maguire, Mike		McKamey, Kole
Mahina Edan	2014 15	
Mahina, Eden		McKay, W.R.
Makaafi, Stan		McKee, Don
Malcolm, Jack		McKeown, Jerry
Maler, Arthur	1945	McKinley, Herb
Mallory, Ernie		McKinney, David
Malnar, Steve		McLaughlin, William
Malone, Jerrell		McMullen, James
Malone, John		McNitt, Jay
Malonson, Steve		McPeek, Clint
Maloof, Joe1975,	, 1977-78	McPhearson, Emmanuel
Maloof, Phil	1986	McQuarley, Richard
Maney, Scott		McQueen, Jermaine
Manly Blair		McSmith Marvin

.....1919

.1989-92

Mann, Claude .....

Manning, Antonio.....

Mapes, Riley..... Maples, Kevin ..... Margolis, David.....

Marion, Dion .....

Mann, Grant ......1919-20

Mansell, Coby......1994-95

Manwarren, Clark......1955

Mariani, Mario.....1964

Markham, Bruce.....1970-71

Marman, Deshon......2011

arr, Dennis	1967
arsh, H.E.	1909-10
arshall, Jimmy	1000
artin, Bertrand	1005
lartin, bertranu	1993
artin, Donte	
artel, John	1937-38
artin, Danny	2007-09
artin, Nias	2015-16
artin, Ricky1976-	78, 1980
artin, Will	1991-92
artinez, Art	1985-88
ason, J.V.	2011
ateialona. Tuli	1992-93
athews, Glen	1994
lathiasmeier. Mark	1982-84
lathis, Terance	1985-87
atison, Rene	1968
atteucci, Ralph	
atthews, Dave	1951-53
atthews lasher	1993
atthews, Jasperlatthies, Richard	1967
aull, Kerry	1097
laurer, Dave	1000
aurer, Jim201	1968
axweii, Kenneth201	4-15, 17
ay, Eric	2000
ayo, Joseph19	03, 1905
azotti, Tony	2000-01
azzella, Mike	
azzone, Noel	19/6-78
cAlpine, Edward	
cAlester, Gary	1973
cArthur, Stewart	
cBain, Mat	
cBee, Tom	1969-70
cCabe, Brian	1984-87
cCall, Kim	1988-91
cCall, Nate	
lcCanna, Joe	
cCarthy, Tom	1933
IcClellan, Alfred	1903
cClintick, Ross	19/1
cClure, Dwight1917,	1010-20
IsClure Pachad	1000 01
IcClure, RashadlcConnell, Chalmers	1000
IsCormack Butch	1074 75
cCormack, ButchlcCormick, Van	1007
cCown, Quinton	2012-12
cCracken, Ed	19/1
cCray, Chris	1080-02
lcDavid, Marcus	1996-99
lcDavid, Paul	1935-37
IcDonald Calvin	2002-03
lcDonald, Calvin1970, lcDonald, Keith1970,	1972-73
IcDonald, Lavon	1945-47
lcDonald, Ramos	1996-97
CDougal, Cloise	1941-43
cDowney, Calvin	2010-12
cEwen, Jack	1941-42
IcFarland, Jack	1926-28
cFie, J.R	
cGarrahan, Scott	1994-97
cGary, Orie	
cGill, Curt	1975-78
cGowan, LeJonta	1998
cGrew, Jimmy	1995-96
cGuire, Dan	
cGuire, Onie	1020 22
cIntyre, Boleslo cKamey, Kole	
cKay, W.R.	
cKee, Don cKeown, Jerry	10/7 /0
lekinley Herb	1001 02
cKinley, HerbcKinney, David	1991-93
cLaughlin, William	
cMullen, James	
cNitt, Jay	
cPeek, Clint	
cPhearson, Emmanuel	2009-11
cQuarley, Richard	
cQueen, Jermaine	1051 53
cSmith, Marvin	1061 62
leadows, Edwin	
ears, Maurice	1025 27
einershagen, Richard	
ello, Richard	19/9-83
ellon, Bascom	1007.00
lequet, Dave	190/-88
ermer, Sean1984-	
errill, Tim	
erritt, Jamal	
erritt, Spencer	
lertz, G. H	
lesser, Brian	2009 11
lessina, Carmen	
letzger, Jered	2007

Meyer, Ronald Meza, Frank	
Mickelson, Bob	
Miksch, Doug	
Milea, Justin	
Miller, Adam	2008-09
Miller, Bart	2006-07
Miller, Casey Miller, Floyd	1920
Miller, GeorgeMiller, Hurald	1957
Miller, Hurald	
Miller, Mickey	1941-43
Miller, SamuelMIlls, DeShawn	1903
Milner, Derrick	1995-98
Milton, Richard	1946-48
Minuti, Dennis Miranda, Max	
Mitchell, Robert	1981-82
Mitchem, Clayton Moar, Hector	2013-14
Moates, Guy	1945
Mobley, Justin	1999
Moffa, Reno Moffitt, Cort	
Mohoric, Mike	2002-05
Molina, AaronMonfort, Avery	2017, 19
Monk, Albert	1924-25
Moore, Alan Moore, DonTrell	1977-79
Moore, Don Frell Moore, Ivory	1968
Moore, J	1943
Moore, Monty Moore, Terry	1971-73
Moore, William	1927-28
Moores, Mark	1988-91
Morales, Andy1955, Morales, Manuel1949-	1957-58 50 1953
Moran, Kentrail	2017, 19
Morgan, Bobby Morgan, Bobby	1952-54
Morgan, Eric	1989-90
Morris, Gayland	1964-65
Morris, George1980-	1951
Morris, Nate	1989-90
Morris, Tom Morrison, Barney	1974-76
Morrison, George	1929-30
Morrions, Guillermo	2000-02
Morrison, Jay Morrison, Ronald	1969-70
Morrissey, Jack	1940
Morrow, Dion Morse, Donald	1988-90
Moseley, William	1945
Mosley, Edwin	1970
Mosley, Javon Mosley, Major	
	2004-07
Moss, Charles19	99-2002
Moten, Derrell	99-2002 1998
Moten, Derrell	99-2002 1998 1979-82 09, 1911
Moten, Derrell	99-2002 1998 1979-82 09, 1911 1967
Moten, Derrell	99-2002 1998 1979-82 09, 1911 1967 1925-26 2005-06
Moten, Derrell Mount, Tracy Mudgett, Leon 19 Muersch, Randall Mulcahy, Harold Mulchone, John Mulkey, Don	99-2002 1998 1979-82 09, 1911 1967 1925-26 2005-06 1949-51
Moten, Derrell Mount, Tracy Mudgett, Leon 19 Muersch, Randall Mulcahy, Harold Mulchrone, John Mulkey, Don Muller, Roy	99-2002 1998 1979-82 09, 1911 1967 1925-26 2005-06 1949-51 1969
Moten, Derrell Mount, Tracy Mudgett, Leon 19 Muersch, Randall Mulcahy, Harold Mulchrone, John Mulkey, Don Muller, Roy Mummert, Ryan Muniz, Mike	99-2002 1998 1979-82 09, 1911 1967 1925-26 2005-06 1949-51 1969 1992-95 2010-11
Moten, Derrell Mount, Tracy Mudgett, Leon Mudgett, Leon Mulcahy, Harold Mulchrone, John Mulkey, Don Muller, Roy Mummert, Ryan Muniz, Mike Murcy, Auburn	99-2002 1998 1979-82 09, 1911 1967 1925-26 2005-06 1949-51 1969 1992-95 2010-11 1926-27
Moten, Derrell Mount, Tracy Mudgett, Leon 19 Muersch, Randall Mulcahy, Harold Mulchrone, John Mulkey, Don Muller, Roy Mummert, Ryan Muniz, Mike Murcy, Auburn Murphy Loseph Murphy Loseph Murny Moren	99-2002 1998 1979-82 09, 1911 1967 1925-26 2005-06 1949-51 1969 1992-95 2010-11 1926-27 2019
Moten, Derrell Mount, Tracy Mudgett, Leon Mudgett, Leon Mulcahy, Harold Mulchrone, John Mulkey, Don Muller, Roy Mummert, Ryan Muniz, Mike Murcy, Auburn Murphye, Donovan Murphy, Joseph Murphy, William Murphy, William 19	99-2002 1998 1979-82 09, 1911 1967 1925-26 2005-06 1949-51 1969 1992-95 2010-11 1926-27 2019 1954-55 35, 1937
Moten, Derrell Mount, Tracy Mudgett, Leon Mudgett, Leon Mulcahy, Harold Mulchrone, John Mulkey, Don Muller, Roy Mummert, Ryan Muniz, Mike Murcy, Auburn Murphye, Donovan Murphy, Joseph Murphy, William Murphy, William 19	99-2002 1998 1979-82 09, 1911 1967 1925-26 2005-06 1949-51 1969 1992-95 2010-11 1926-27 2019 1954-55 35, 1937
Moten, Derrell Mount, Tracy Mudgett, Leon Mudgett, Leon Mulcahy, Harold Mulcahy, Harold Mulchrone, John Mulkey, Don Muller, Roy Mummert, Ryan Muniz, Mike Murcy, Auburn Murphy, Joseph Murphy, William Murphy, William Mushonga, Lumumba Myer, Steve	99-20021998 1979-82 09, 19111967 1925-26 2005-06 1949-511969 1992-95 2010-11 1926-272019 1954-55 35, 1937 2018-191990
Moten, Derrell Mount, Tracy Mudgett, Leon J19 Muersch, Randall Mulcahy, Harold Mulchrone, John Mulkey, Don Muller, Roy Mummert, Ryan Muniz, Mike Murcy, Auburn Murphree, Donovan Murphy, Joseph Murphy, William J19 Murray, Langston Mushonga, Lumumba	99-20021998 1979-82 09, 19111967 1925-26 2005-06 1949-511969 1992-95 2010-11 1926-272019 1954-55 35, 1937 2018-191990
Moten, Derrell Mount, Tracy Mount, Tracy Mudgett, Leon Mulcarsh, Randall Mulcahy, Harold Mulchrone, John Mulkey, Don Muller, Roy Mummert, Ryan Muniz, Mike Murcy, Auburn Murphy, Joseph Murphy, William Murphy, William Mushonga, Lumumba Myer, Steve Myers, Frank	99-20021998 1979-82 09, 19111967 1925-26 2005-06 1949-51 1992-95 2010-11 1926-272019 1954-55 35, 1937 2018-19 1974-751902
Moten, Derrell Mount, Tracy Mudgett, Leon	99-20021998 1979-82 09, 19111967 1952-26 2005-06 1949-511969 1992-95 2010-11 1926-272019 1954-55 35, 1937 2018-191990 1974-75

Meyer Ronald

	Niemants, Marion	.1937-38
	Noble, Joey	2019
	Noe, Henry	1969-70
	Novak, Jay	1992-93
S	Nohl, Louis	1915-16
4	Nuckolls, Norman1944,	1050 51
	Nunley, Lon	1002 00
8	Control of the Contro	1902-03
2	0	
	Oakes, George	1970-72
100	O'Bannon, Turhon	1992-93
	O'Brien, Jon	2004-07
	Ocampo, Aaron	1997
	Ocasio, Austin	2016-17
	Oglesby, Barton	1940-41
	Ojeda, Hugo	1990-93
à	Okonkwo, Kene	2014-16
Ī	Oldenkamp, Bryan	2015
	Oliver, Jamie	1996-97
ì	Oliver, Jon	.1999-01
ŧ	Oliver, Scott	.1966-68
	Oliver, Winslow	1992-95
	O'Neal, Albert	
	O'Neal, William	1000
	Ordenstein, Jacob Ordenstein, Kawika	100
	Orrison, Clay	1006-07
	Ortega, Gabe	2017-19
	Orvick, David	2017-10
	Osborn, David	1979-87
	Ottmann, James	1960-63
	Overacker, Aaron	2018
	Owens, Al	1987-88
	Owens. Tyrone	2015-18
	Owens, Tyrone Owens, William	1978-79
	Owens, Willie	1988
	Owensby, Fred	1941
	P	
	Pafford, W.B	.1944-45
	Pafford, W.B	1994-95
	Pafford, W.B Pagador, Steve Paige, Frank	.1994-95 1981
	Pafford, W.B Pagador, Steve Paige, Frank Paiz. Abedon	.1994-95 1981 .1934-35
	Pafford, W.B	.1994-95 1981 .1934-35 1934
	Pafford, W.B	.1994-95 1981 .1934-35 1934
	Pafford, W.B	.1994-95 1981 .1934-35 1934 .1952-53
	Pafford, W.B	.1994-95 1981 .1934-35 1934 .1952-53 2003
	Pafford, W.B	1994-95 1981 .1934-35 1934 .1952-53 2003 .1951-52 .2015-18
	Pafford, W.B Pagador, Steve Paige, Frank Paiz, Abedon Palmer, Robert Panzica, Richard Paoli, Joel Papini, Don Parker, Bijon	1994-95 1981 1934 1934 2003 2003 2015-18
	Pafford, W.B Pagador, Steve Paige, Frank Paiz, Abedon Palmer, Robert Panzica, Richard Paoli, Joel Papini, Don Parker, Bijon Parker, Marcus Parks, Pete	1994-95 1981 .1934-35 1934 .1952-53 2003 .1951-52 .2015-18 .2002-05 .1980-82
	Pafford, W.B	1994-95 1981 1934-35 1952-53 2003 .1951-52 .2015-18 .2002-05 .1980-82 84, 1986 1980
	Pafford, W.B Pagador, Steve Paige, Frank Paiz, Abedon. Palmer, Robert. Panzica, Richard. Paoli, Joel Papini, Don Parker, Bijon. Parker, Marcus. Parks, Pete. Parr, Steve. Parr, Steve. Parrish, Sammie. 19	1994-951981 .1934-351934 .1952-532003 .1951-52 .2015-18 .2002-05 .1980-82 .84, 19861980 .80, 1982
	Pafford, W.B	1994-951981 .1934-351934 .1952-532003 .1951-52 .2002-05 .1980-82 .84, 1988198019801980
	Pafford, W.B	1994-9519811934-351952-5320032015-18 .2002-05 .1951-52 .2015-18 .2002-05 .1980-82 .84, 19861980 .80, 1982 .1972-74
	Pafford, W.B Pagador, Steve Paige, Frank Paiz, Abedon Palmer, Robert Panzica, Richard Paoli, Joel Papini, Don Parker, Bijon Parker, Bijon Parks, Pete Parr, Steve Parr, Steve Parrish, Sammie Parrish, Sammy Parrish, Toby. Parsons, Critchell Patterson, Cedric III.	.1994-951981 .1934-351952-552003 .1951-52 .2015-18 .2002-05 .1980-82 .84, 19861980 .80, 1982 .1972-74 .1930-31
	Pafford, W.B Pagador, Steve Paige, Frank Paiz, Abedon. Palmer, Robert Panzica, Richard Paoli, Joel. Papini, Don Parker, Bijon Parker, Marcus Parrish, Sammie Parrish, Sammie Parrish, Toby Pasterson, Cedric III Patterson, Cedric III	.1994-951934-351934-352003 .1952-532003 .1951-52 .2002-05 .1988-84 .19801980 .80 .1972-74 .1930-312013
	Pafford, W.B Pagador, Steve Paige, Frank Paliz, Abedon. Palmer, Robert Panzica, Richard. Paoli, Joel. Papini, Don Parker, Bijon. Parker, Marcus. Parks, Pete. Parr, Steve Parrish, Sammie. Parrish, Sammy Parsons, Critchell Patterson, Cedric III Patterson, Paul. Patton, Steve Patton, Cedric III Patterson, Paul. Patton, Perkins.	1994-951934-35200320032015-18 .2002-0519861980198019801980198019801990201520151990
	Pafford, W.B Pagador, Steve Paige, Frank Paiz, Abedon Palmer, Robert Panzica, Richard Papini, Don Parini, Don Parker, Bijon Parker, Marcus Parks, Pete Parrish, Sammie Parrish, Sammie Parrish, Coby Parsons, Critchell Patterson, Cedric III Patterson, Paul Patton, Perkins Pats	.1994-951934 .1934-352003 .1951-52 .2005-05 .1980-82 .84, 19861980 .80, 1982 .1972-74201194419171917
	Pafford, W.B. Pagador, Steve Pajage, Frank Paiz, Abedon. Palmer, Robert. Panzica, Richard. Papini, Don Parker, Bijon. Parker, Bijon. Parker, Brijon. Parker, Steve. Parr, Steve. Parr, Steve. Parrish, Sammie. Parrish, Sammy. Parrish, Toby. Parsons, Critchell. Patterson, Cedric III Patterson, Paul. Patton, Perkins. Paulsen, Herbert. Paulsen, Jesse.	.1994-95199119931993200320151982 844, 1986 80, 198219932015194419172008
	Pafford, W.B Pagador, Steve Paige, Frank Paliz, Abedon. Palmer, Robert Panzica, Richard Paoli, Joel. Papini, Don Parker, Bijon. Parker, Marcus. Parks, Pete. Parr, Steve	.1994-95
	Pafford, W.B	.1994-95
	Pafford, W.B. Pagador, Steve Paige, Frank Paiz, Abedon. Palmer, Robert Panzica, Richard Paoli, Joel Papini, Don Parker, Bijon. Parker, Marcus Parks, Pete Parr, Steve. Parrish, Sammie Parrish, Sammie Parrish, Toby Parson, Critchell Patterson, Cedric III Patterson, Paul. Patterson, Paul. Patterson, Paul. Patterson, Paulsen, Persense Pauni, Elmer Paulsen, Jesse Pauni, Elmer Pauston, Matt	.1994-95
	Pafford, W.B. Pagador, Steve Paige, Frank Paiz, Abedon. Palmer, Robert. Panzica, Richard. Paoli, Joel Papini, Don Parker, Bijon. Parker, Marcus. Parrish, Sammie. Parrish, Sammie. Parrish, Sommie. Parterson, Critchell Patterson, Cedric III Patterson, Paul. Patton, Perkins. Paulsen, Herbert. Paulsen, Jesse Pauni, Elmer Pautsch, John Paxon, Matt Payne, Brandon	.1994-95
	Pafford, W.B Pagador, Steve Paige, Frank Paliz, Abedon. Palmer, Robert. Panzica, Richard. Paolii, Joel. Papini, Don. Parker, Bijon. Parker, Marcus. Parks, Pete Parr, Steve Parrish, Sammie. Parrish, Sammy 19 Parrish, Toby. Parsons, Critchell. Patterson, Cedric III Patterson, Paul. Patton, Perkins. Paulsen, Herbert. Paulsen, Jesse Pauni, Elmer Pautsch, John Paxon, Matt Payne, Brandon Pearce, Cullen.	.1994-95
	Pafford, W.B. Pagador, Steve Paige, Frank Paiz, Abedon. Palmer, Robert Panzica, Richard Paoli, Joel Papini, Don Parker, Bijon. Parker, Marcus Parks, Pete Parr, Steve. Parr, Steve. Parrish, Sammie Parrish, Sammie Parrish, Toby Parsons, Critchell Patterson, Cedric III Patterson, Paul. Patterson, Paul. Patterson, Jesse Pauni, Elmer Paulsen, Jesse Pauni, Elmer Pauson, Matt Payne, Brandon Pearce, Cullen Peearlman, Gavin	
	Pafford, W.B. Pagador, Steve Paige, Frank Paliz, Abedon. Palmer, Robert. Panzica, Richard. Papini, Don Parker, Bijon. Parker, Marcus. Parks, Pete. Parr, Steve. Parr, Steve. Parrish, Sammie. Parrish, Sammie. Parrish, Toby. Parsons, Critchell. Patterson, Paul. Pa	.1994-95
	Pafford, W.B Pagador, Steve Paige, Frank Paliz, Abedon. Palmer, Robert Panzica, Richard Paoli, Joel Papini, Don Parker, Bijon Parker, Bijon Parker, Marcus Parrish, Sammie Parrish, Sammie Parrish, Sammie Parrish, Coly Parsons, Critchell Patterson, Cedric III Patterson, Paul Patton, Perkins Paulsen, Herbert. Paulsen, Jesse Pauni, Elmer Pautsch, John Paxon, Matt Payne, Brandon Pearce, Cullen Pearlman, Gavin Peareav, J	.1994-95
	Pafford, W.B Pagador, Steve Paige, Frank Paliz, Abedon. Palmer, Robert Panzica, Richard. Paoli, Joel Papini, Don. Parker, Bijon Parker, Bijon Parker, Marcus. Parrish, Sammie. Parrish, Sammie. Parrish, Toby. Parsons, Critchell Patterson, Paul. Patton, Perkins. Paulsen, Herbert. Paulsen, Herbert. Paulsen, Jesse Pauni, Elmer Pautsch, John Paxon, Matt Payne, Brandon Pearce, Cullen. Pearlman, Gavin Peavy, J. Peeek, Patrick.	.1994-95
	Pafford, W.B. Pagador, Steve Paige, Frank Paiz, Abedon. Palmer, Robert. Panzica, Richard. Papini, Don Parker, Bijon. Parker, Bijon. Parker, Bijon. Parker, Steve. Parr, Steve. Parr, Steve. Parrish, Sammie. Parrish, Sammie. Parrish, Toby. Parsons, Critchell. Patterson, Cedric III Patterson, Paul. Patton, Perkins. Paulsen, Herbert. Paulsen, Jesse. Pauni, Elmer Pautsch, John Paxon, Matt Payne, Brandon Pearce, Cullen. Pearlman, Gavin Pease, John Peake, Patrick. Pegue, William.	
	Pafford, W.B Pagador, Steve Paige, Frank Paliz, Abedon. Palmer, Robert Panzica, Richard. Paoli, Joel Papini, Don. Parker, Bijon Parker, Bijon Parker, Marcus. Parrish, Sammie. Parrish, Sammie. Parrish, Toby. Parsons, Critchell Patterson, Paul. Patton, Perkins. Paulsen, Herbert. Paulsen, Herbert. Paulsen, Jesse Pauni, Elmer Pautsch, John Paxon, Matt Payne, Brandon Pearce, Cullen. Pearlman, Gavin Peavy, J. Peeek, Patrick.	.1994-95
	Pafford, W.B. Pagador, Steve Pajage, Frank Paiz, Abedon. Palmer, Robert Panzica, Richard Papini, Don Parker, Bijon. Parker, Bijon. Parker, Bijon. Parker, Steve. Pars, Steve. Pars, Sammie. Parrish, Sammy. Parrish, Sammy. 19 Parrish, Toby. Parsons, Critchell Patterson, Cedric III Patterson, Paul. Patton, Perkins. Paulsen, Herbert Paulsen, Jesse Pauni, Elmer Pautsch, John Paxon, Matt Payne, Brandon Pearce, Cullen Pearlman, Gavin Pease, John Peave, J. Peek, Patrick Pegue, William. Penley, Bryan Pennington, Terrance Penpin, George.	
	Pafford, W.B. Pagador, Steve Paige, Frank Paliz, Abedon. Palmer, Robert. Panzica, Richard. Paplii, Joel Papini, Don Parker, Bijon. Parker, Marcus. Parks, Pete. Parr, Steve. Parr, Steve. Parrish, Sammie. Parrish, Sammie. Parrish, Toby. Parsons, Critchell. Patterson, Paul. Patterson, Perkins. Paulsen, Herbert. Paulsen, Jesse Pauni, Elmer Pautsch, John Paxon, Matt Payne, Brandon Pearce, Cullen Pearlman, Gavin Pease, John Peavy, J. Peek, Patrick Pegue, William Penley, Bryan Pennington, Terrance Peppin, George. 1939- Perez, Danny.	.1994-951934-351934-351934-351952-552003 .1951-52 .2015-18 .2002-05 .1980-82 .84, 1986 .80, 1982 .84, 1986 .80, 1982 .1972-74 .1930-312015 .1944194719471977 .2003-04 .1920-221993-941996 .2018-19 .1994-95 .2000-03 .2002-05 .2002-05 .2002-05 .2002-05 .2002-052003
	Pafford, W.B. Pagador, Steve Pajage, Frank Paiz, Abedon. Palmer, Robert Panzica, Richard Papini, Don Parker, Bijon. Parker, Bijon. Parker, Bijon. Parker, Steve. Pars, Steve. Pars, Sammie. Parrish, Sammy. Parrish, Sammy. 19 Parrish, Toby. Parsons, Critchell Patterson, Cedric III Patterson, Paul. Patton, Perkins. Paulsen, Herbert Paulsen, Jesse Pauni, Elmer Pautsch, John Paxon, Matt Payne, Brandon Pearce, Cullen Pearlman, Gavin Pease, John Peave, J. Peek, Patrick Pegue, William. Penley, Bryan Pennington, Terrance Penpin, George.	1.994-9- 1.994-9- 1.993-9- 1.992-0- 1.9951-9- 1.993-9- 1.993-9- 1.993-9- 1.993-9- 1.993-9- 1.993-9- 1.993-9- 1.993-9- 1.993-9- 1.993-9- 1.993-9- 1.993-9- 1.993-9- 1.993-9- 1.994-9- 1.993-9- 1.994-9- 1.

Newman, Tevin.....

Perkins, Don .....

### OUTWORK OUTHIT OUTDISCIPLINE

	1			1
	(			
	(	•		1
	1	Ì	•	1
1	i i	8	86	1
	ľ	•	>	
	r	٦	ď	4
	L			
	(			
	(	1	3	)
	(	•	1	1
1		٦	,	1
ı	1	ì	4	¢
L				
	ı			

All-filme Lettermen -

Phillips, James	1917
Pierson, John	
Pierson, Robert	.1962-64
Pikington, Bud	
Platt, Jeff	
Plum, Jason	
Plumlee, Gary	
Poehlmann, Matt	
Polk, Eugene	
Pollard, Gerald	196/
Popejoy, Tom	1921-24
Porterie, Donovan	.2006-09
Pound, Marlin Powdrell, Mike	
Powell, Everett	2016-17
Powless, Clarence19	31, 1936
Pratt, William	
Pressley, Jhurell	2012-15
Pribble, Dick1955-	56, 1958
Price, Harry	2011-14
Price, Milton	1949
Price, Randle	
Price, Robert	
Prock. Lavern	1956-57
Proctor, Malcolm	
Prohaska, Jerry	
Puccetti, Loe	1929
Purvis, Jason	1996-99
0	
Quarells, Matt	.2015-16
Quillen, Matt Quin, Glover	.2005-08
Quintana, Stan	.1963-65
Quist, Buster	
R	
Rainer, Reggie	.1990-93
Rainey, Johnathan	.2008-10
Rainey, Rashad	
Rall, Bob	
Ramirez, Daniel	2003-05
Ramirez, Daniel	2003-05
Ramirez, Daniel	.2003-05 2006 1940 2002-03 .1971-72
Ramirez, Daniel	.2003-05 2006 1940 2002-03 .1971-72 .1982-83
Ramirez, Daniel	.2003-05 2006 1940 2002-03 .1971-72 .1982-83 1979
Ramirez, Daniel	2003-05 2006 1940 2002-03 .1971-72 .1982-83 1979 .1978-79
Ramirez, Daniel Ramsay, Brian	.2003-05 2006 1940 2002-03 .1971-72 .1982-83 1979 .1978-79 .2011-12
Ramirez, Daniel	.2003-05 2006 1940 2002-03 .1971-72 .1982-83 1979 .1978-79 .2011-12 .1925-27
Ramirez, Daniel	.2003-05 2006 1940 2002-03 .1971-72 .1982-83 1978-79 .2011-12 .1925-27 1926 1988 1988
Ramirez, Daniel Ramsay, Brian Rankin, A. G. Ratcliff, Brandon	.2003-05 2006 1940 2002-03 .1971-72 .1982-83 1979 .2011-12 .1925-27 1926 1988 2019 .2009-12
Ramirez, Daniel	.2003-05 2006 1940 2002-03 .1971-72 .1982-83 1979 .2011-12 .1925-27 1926 1988 1988 2019 .2009-12
Ramirez, Daniel Ramsay, Brian	.2003-05 2006 1940 2002-03 .1971-72 .1982-83 1979 .1978-79 .2011-12 .1925-27 1926 1988 2019 .2009-12 .2015-17 1960 .1929-30
Ramirez, Daniel Ramsay, Brian Rankin, A. G. Ratcliff, Brandon 2000, Ratzlaff, Fred Ray, John Ray, S. G. Raymer, Matt Reardon, William Redmond, Ike Reed, Jeff Reed II, Jerrick Reed, Lucas Reed, Patrick Reed, Patrick Reid, Harold Reidy, John Reina, Frank	.2003-05 2006 2002-03 .1971-72 .1982-83 1979 .2011-12 .1925-27 1926 1988 2019 .2009-12 .2015-17 1960 .1929-30 .1984-85
Ramirez, Daniel Ramsay, Brian Rankin, A. G. Ratcliff, Brandon 2000, Ratzlaff, Fred Ray, John Ray, John Ray, S. G Raymer, Matt Reardon, William Redmond, Ike Reed, Jeff Reed, I, Jerrick Reed, Lucas Reed, Patrick Reid, Harold Reidy, John Reina, Frank Renfro, Charles	.2003-05
Ramirez, Daniel Ramsay, Brian Rankin, A. G. Ratcliff, Brandon	.2003-05
Ramirez, Daniel Ramsay, Brian Rankin, A. G. Ratcliff, Brandon 2000, Ratzlaff, Fred Ray, John Ray, S. G Raymer, Matt Reardon, William Redmond, Ike Reed, Jeff Reed, I., Jerrick Reed, Patrick Reed, Patrick Reid, Harold Reid, Harold Reina, Frank Renfro, Charles Renfro, Everett Renfro, Fred Renfro, Fred Renfro, D	.2003-05
Ramirez, Daniel Ramsay, Brian Rankin, A. G. Ratcliff, Brandon 2000, Ratzlaff, Fred Rav, John Ray, John Ray, S. G Raymer, Matt Reardon, William Redmond, Ike Reed, Jeff Reed II, Jerrick Reed, Lucas Reed, Patrick Reid, Harold Reidy, John Reina, Frank Renfro, Charles Renfro, Everett Renfro, Everett Renfro, Fred Reneria, D.J. Repetto, Gary	.2003-05200620061940 2002-03 .1971-72 .1982-831979 .1978-79 .2011-12 .1925-2719882019 .2009-12 .2005-171960 .1929-30 .1924-2619291937-38 .2000-031965
Ramirez, Daniel Ramsay, Brian Rankin, A. G. Ratcliff, Brandon	.2003-05
Ramirez, Daniel Ramsay, Brian Rankin, A. G. Ratcliff, Brandon	.2003-05
Ramirez, Daniel. Ramsay, Brian. Rankin, A. G. Ratcliff, Brandon	.2003-05
Ramirez, Daniel Ramsay, Brian Rankin, A. G. Ratcliff, Brandon	.2003-05
Ramirez, Daniel Ramsay, Brian Rankin, A. G. Ratcliff, Brandon	.2003-05
Ramirez, Daniel Ramsay, Brian Rankin, A. G. Ratcliff, Brandon	.2003-05
Ramirez, Daniel Ramsay, Brian Rankin, A. G. Ratcliff, Brandon 2000, Ratzlaff, Fred Ray, John Ray, John Ray, S. G Raymer, Matt Reardon, William Redmond, Ike Reed, Jeff Reed, Jeff Reed, Il, Jerrick Reed, Patrick Reed, Patrick Reid, Harold Reid, Harold Reidy, John Reina, Frank Renfro, Charles Renfro, Everett Renfro, Fred Renfro, Fred Renteria, D.J Repetto, Gary Rettko, Bill Reyes, Daniel Reyes, Daniel Reyenolds, Steve Rice, Ryan Rice, W. E Rich, Randy Rich and Rideout, Garland	.2003-05
Ramirez, Daniel Ramsay, Brian Rankin, A. G. Ratcliff, Brandon	2003-0520062006200620071940 2002-03 .1971-72198219791979196019881979196019601998192619261926192619261926192619261937-381930194419301944193019441930194419301944193019441949193019441949194919491949194919491949
Ramirez, Daniel Ramsay, Brian Rankin, A. G. Ratcliff, Brandon	.2003-05
Ramirez, Daniel	.2003-05
Ramirez, Daniel Ramsay, Brian Rankin, A. G. Ratcliff, Brandon	.2003-05
Ramirez, Daniel Ramsay, Brian Rankin, A. G. Ratcliff, Brandon	.2003-05
Ramirez, Daniel. Ramsay, Brian Rankin, A. G. Ratcliff, Brandon	.2003-05
Ramirez, Daniel Ramsay, Brian Rankin, A. G. Ratcliff, Brandon	.2003-05
Ramirez, Daniel. Ramsay, Brian. Rankin, A. G. Ratcliff, Brandon	.2003-05
Ramirez, Daniel. Ramsay, Brian Rankin, A. G. Ratcliff, Brandon	.2003-05
Ramirez, Daniel	.2003-05
Ramirez, Daniel. Ramsay, Brian Rankin, A. G. Ratcliff, Brandon	.2003-05

Rogers, De'John	.2018-19
Rogers, DeMarcus Rogers, Glen	
Rogers, Glenn	
Rogers, Mel	1919
Rogers, Pat	1972
Rogers, Zack	.2014-15
Rojas, Michael	1964
Romero, Fred Romero, Jeff	1005
Romero, Martin	
Romero, Pedro	
Romero, Steven	2013-16
Romine, Dillon	.2013-15
Rose, Mason	
Ross, D'Angelo Ross, Edmund	
Ross, Gilbert	
Ross, Henry	
Ross, Houston	
Ross, Ken	
Ross, Mike	
Ross, Ned	
Rossean, Troy Rothschiller, Jake	2015-17
Rothschiller, Kyle	2015-17
Roy, Tre'Von	
Royston, John	1985
Rozzell, Ja'Mine	1996
Rucker, Billy	1984-86
Rucks, Mike	
Rumbaugh, Robert Runcorn, Wilbert	1055
Rupcich, Mark	1973-75
Rupp, Zach	
Rushing, Jack	
Russell, Marty	1979-80
Russell, Ricky	
Russo, John	
Rutherford, Wayne Ryan, Tom	1976-78
Ryder, W. W	
S	
Saavedra, Aaron	.1993-95
St. Aubyn, Jared	1998
Colos Marque	1012 11
Salas, Marcus	.1942-44
Salas, MarcusSaltes, Teton	.1942-44 .2017-19
Salas, Marcus Saltes, Teton Sampson, Lawrence	.1942-44 .2017-19 1965
Salas, Marcus	.1942-44 .2017-19 1965 .1996-99 .1997-99
Salas, Marcus	.1942-44 .2017-19 1965 .1996-99 .1997-99
Salas, Marcus. Saltes, Teton Sampson, Lawrence Sampson, Reginald Samuelson, Jon Sanders, Claude Sanders, Devin	.1942-44 .2017-19 1965 .1996-99 .1997-99 .1939-40
Salas, Marcus. Saltes, Teton Sampson, Lawrence. Sampson, Reginald Samuelson, Jon Sanders, Claude Sanders, Devin Sanders, Jack	.1942-44 .2017-19 1965 .1996-99 .1997-99 .1939-40 2019
Salas, Marcus. Saltes, Teton Sampson, Lawrence. Sampson, Reginald Samuelson, Jon. Sanders, Claude Sanders, Devin. Sanders, Jack	.1942-44 .2017-19 1965 .1996-99 .1997-99 .1939-40 2019 1939
Salas, Marcus. Saltes, Teton Sampson, Lawrence. Sampson, Reginald Samuelson, Jon. Sanders, Claude Sanders, Devin. Sanders, Jack Sanders, Jason Sanders, Rashaun	1942-44 .2017-19 1965 .1996-99 .1997-99 .1939-40 2019 1939 .2014-17 .2001-03
Salas, Marcus. Saltes, Teton Sampson, Lawrence Sampson, Reginald Samuelson, Jon Sanders, Claude Sanders, Devin Sanders, Jack Sanders, Jason Sanders, Rashaun Santiago, Bobby	1942-44 .2017-19 1965 .1996-99 .1997-99 .1939-40 2019 1939 .2014-17 .2001-03 .1960-62
Salas, Marcus. Saltes, Teton Sampson, Lawrence Sampson, Reginald Samuelson, Jon Sanders, Claude Sanders, Devin Sanders, Jack Sanders, Jason Sanders, Rashaun Santago, Bobby Santos, Ryan Sargovetz, Greg	.1942-44 .2017-19 1965-99 .1997-99 .1939-40 2019 1939 .2014-17 .2001-03 .1960-62 .2013-16 .1967-69
Salas, Marcus. Saltes, Teton Sampson, Lawrence Sampson, Reginald Samuelson, Jon Sanders, Claude Sanders, Devin Sanders, Jack Sanders, Jasch Sanders, Jasch Sanders, Jasch Sanders, Jasch Sanders, Jasch Sanders, Rashaun Santiago, Bobby Santos, Ryan Sargovetz, Greg Saulsberry, Joshua 19	.1942-44 .2017-19 1965-99 .1997-99 .1939-40 2019 1939 .2014-17 .2001-03 .1960-62 .2013-16 .1967-69 06, 1909
Salas, Marcus. Saltes, Teton Sampson, Lawrence Sampson, Reginald Samuelson, Jon Sanders, Claude Sanders, Devin Sanders, Jack Sanders, Jason Sanders, Rashaun Santiago, Bobby Santos, Ryan Sargovetz, Greg Saulsberry, Joshua	.1942-44 .2017-19 1965 .1996-99 .1997-99 .1939-40 2019 1939 .2014-17 .2001-03 .1960-62 .2013-16 .1967-69 06, 1909 .1981-84
Salas, Marcus. Saltes, Teton Sampson, Lawrence. Sampson, Reginald Samuelson, Jon. Sanders, Claude Sanders, Devin Sanders, Jack Sanders, Jason Sanders, Rashaun Santiago, Bobby Santos, Ryan Sargovetz, Greg Saulsberry, Joshua	.1942-44 .2017-19 
Salas, Marcus. Saltes, Teton Sampson, Lawrence. Sampson, Reginald Samuelson, Jon. Sanders, Claude Sanders, Devin Sanders, Jack Sanders, Jason Sanders, Rashaun Santago, Bobby Santos, Ryan Sargovetz, Greg Saulsberry, Joshua 19 Savaler, Steve Savale, Rich Sawyers, Dan	.1942-44 .2017-19 1965 .1996-99 .1997-99 .1939-40 2019 1939 .2014-17 .2001-03 .1960-62 .2013-16 .1967-69 06, 1909 .1981-84 .1969 1969
Salas, Marcus. Saltes, Teton Sampson, Lawrence. Sampson, Reginald. Samuelson, Jon. Sanders, Claude. Sanders, Devin. Sanders, Jack. Sanders, Jason Sanders, Rashaun. Santiago, Bobby. Santos, Ryan Sargovetz, Greg Saulsberry, Joshua	.1942-44 .2017-191965 .1996-99 .1997-99 .1939-402019193919391939193919391966-62 .2013-16 .1967-69 06, 1909195819691977-79
Salas, Marcus. Saltes, Teton Sampson, Lawrence. Sampson, Reginald Samuelson, Jon. Sanders, Claude Sanders, Devin. Sanders, Jack Sanders, Jasch Sanders, Rashaun Santiago, Bobby. Santos, Ryan Sargovetz, Greg Saulsberry, Joshua	.1942-44 .2017-195 
Salas, Marcus. Saltes, Teton Sampson, Lawrence. Sampson, Reginald Samuelson, Jon. Sanders, Claude Sanders, Devin. Sanders, Jack. Sanders, Jash Sanders, Rashaun Santiago, Bobby. Santos, Ryan Sargovetz, Greg Saulsberry, Joshua	.1942-44 .2017-19 1965 .1996-99 .1997-99 .1997-99 2019 1939-40 2010-10 .1960-62 .2013-16 .1967-69 06, 1909 .1981-84 1965 .1977-79 1967 .1968-70 2010-11
Salas, Marcus. Saltes, Teton Sampson, Lawrence. Sampson, Reginald Samuelson, Jon. Sanders, Claude. Sanders, Devin. Sanders, Jack Sanders, Jason Sanders, Rashaun Santiago, Bobby. Santos, Ryan Sargovetz, Greg Saulsberry, Joshua	.1942-44 .2017-191965 .1996-99 .1997-99 .1939-40201919391939193919391960-62 .2013-16 .1967-69 .06, 190919581967 .1968-70 .2010-11
Salas, Marcus. Saltes, Teton Sampson, Lawrence. Sampson, Reginald Samuelson, Jon. Sanders, Claude Sanders, Devin Sanders, Jack Sanders, Jason Sanders, Rashaun Sanders, Rashaun Santos, Ryan Sargovetz, Greg Saulsberry, Joshua 19 Sauter, Steve. Savale, Rich Sawyers, Dan Sayers, Jim Scarlett, Michael Scarber, Sam Scarlett, Michael Schaefer, Matt Schlick, Karl. 19	.1942-44 .2017-19
Salas, Marcus. Saltes, Teton Sampson, Lawrence. Sampson, Reginald Samuelson, Jon. Sanders, Claude Sanders, Devin. Sanders, Jack Sanders, Jason Sanders, Rashaun Santiago, Bobby. Santos, Ryan Sargovetz, Greg Saulsberry, Joshua	.1942-44 .2017-19
Salas, Marcus. Saltes, Teton Sampson, Lawrence. Sampson, Reginald Samuelson, Jon. Sanders, Claude Sanders, Claude Sanders, Jack Sanders, Jason Sanders, Rashaun Sanders, Rashaun Santos, Ryan Sartos, Ryan Sargovetz, Greg Saulsberry, Joshua 19 Sauter, Steve Savale, Rich Sawyers, Dan Sayers, Jim Scarlert, Michael Schafer, Matt Schlick, Mike Schultz, H. P.	.1942-44 .2017-19
Salas, Marcus. Saltes, Teton Sampson, Lawrence. Sampson, Reginald Samuelson, Jon. Sanders, Claude Sanders, Claude Sanders, Jack Sanders, Jason Sanders, Rashaun Sanders, Rashaun Santos, Ryan Sartos, Ryan Sargovetz, Greg Saulsberry, Joshua 19 Sauter, Steve Savale, Rich Sawyers, Dan Sayers, Jim Scarlert, Michael Schafer, Matt Schlick, Mike Schultz, H. P.	.1942-44 .2017-19
Salas, Marcus. Saltes, Teton Sampson, Lawrence Sampson, Reginald Samuelson, Jon. Sanders, Claude Sanders, Devin. Sanders, Jack Sanders, Jash Sanders, Rashaun Santiago, Bobby Sartos, Ryan Sargovetz, Greg Saulsberry, Joshua	.1942-44 .2017-19
Salas, Marcus. Saltes, Teton Sampson, Lawrence Sampson, Reginald Samuelson, Jon Sanders, Claude Sanders, Devin Sanders, Jack Sanders, Rashaun Santiago, Bobby Santos, Ryan Sargovetz, Greg Saulsberry, Joshua 19 Sauter, Steve Savale, Rich Sawyers, Dan Sayers, Jim Scarlon, Tim Scarlon, Tim Scarlott, Michael 2008, Schick, Mike Schiltz, Jay Schultz, Jay Schultz, Jay Schultz, Jay Schuman, Walt Schweer, Fred	.1942-44 .2017-191965 .1996-99 .1997-99 .1997-9920191939 .2001-03 .1960-62 .2013-16 .1967-69 06, 1909 .1981-8419691955 .1977-791967 .1968-70 .2010-11 .1978-79 31, 193619551955195519551955195519551961-621944 .1988-90 .1993
Salas, Marcus. Saltes, Teton Sampson, Lawrence. Sampson, Reginald Samuelson, Jon. Sanders, Claude Sanders, Claude Sanders, Jason Sanders, Jason Sanders, Rashaun Santos, Ryan Sartos, Ryan Sargovetz, Greg Saulsberry, Joshua 19 Sauter, Steve Savale, Rich Sawyers, Dan Sayers, Jim Scarlett, Michael Schmeidt, Michael Schwick, Mike Schmidt, Michael Schultz, Jay Schuman, Walt Schwen, Fred Scott, Don	.1942-44 .2017-19
Salas, Marcus. Saltes, Teton Sampson, Lawrence. Sampson, Reginald. Samuelson, Jon. Sanders, Claude. Sanders, Claude. Sanders, Jack. Sanders, Jasch. Sanders, Rashaun. Santiago, Bobby. Santos, Ryan. Sargovetz, Greg. Saulsberry, Joshua	.1942-44 .2017-19
Salas, Marcus. Saltes, Teton Sampson, Lawrence Sampson, Reginald Samuelson, Jon Sanders, Claude Sanders, Devin Sanders, Jack Sanders, Jash Sanders, Rashaun Santiago, Bobby Santos, Ryan Sargovetz, Greg Saulsberry, Joshua Savers, Jim Scarlett, Rich Sawyers, Dan Sayers, Jim Scarlett, Michael Schilck, Karl Schilck, Karl Schilck, Mike Schultz, Jay Schuman, Walt Schuer, Fred Scott, Don Scott, Jon Scott, Jon Scott, Jon Scott, Jon Scott, Jordan	.1942-44 .2017-19
Salas, Marcus. Saltes, Teton Sampson, Lawrence. Sampson, Reginald Samuelson, Jon. Sanders, Claude Sanders, Claude Sanders, Jack Sanders, Jason Sanders, Rashaun Santos, Ryan Sartos, Ryan Sargovetz, Greg Saulsberry, Joshua Savels, Rich Sawyers, Dan Sayers, Jim Scarlot, Karl Scarlett, Michael Schalett, Michael Schultz, H. P. Schultz, H. P. Schultz, H. P. Schultz, Jay Schuman, Walt Schwer, Fred Scott, Jord Scott, Jord Scott, Jord Scott, Jord Scott, Gene Scott, Jordan Seeben, J. Seeder, Howard Seampson Seeben, J. Seeder, Howard Sespered Seeder, Howard Seeben, J. Seeder, Howard Sespered Seeder, Howard Seeder, Matt Scott, Jordan Seeben, J.	.1942-44 .2017-19
Salas, Marcus. Saltes, Teton Sampson, Lawrence. Sampson, Reginald Samuelson, Jon. Sanders, Claude. Sanders, Claude. Sanders, Jack Sanders, Jasch Sanders, Jasch Sanders, Rashaun Santiago, Bobby. Santos, Ryan Sargovetz, Greg Saulsberry, Joshua	.1942-44 .2017-19
Salas, Marcus. Saltes, Teton Sampson, Lawrence. Sampson, Reginald Samuelson, Jon. Sanders, Claude Sanders, Devin Sanders, Jack Sanders, Jason Sanders, Rashaun Sanders, Rashaun Santos, Ryan Sartos, Ryan Sargovetz, Greg Saulsberry, Joshua 19 Sauter, Steve. Savale, Rich. Sawyers, Dan Sayers, Jim Scarlert, Michael. Scarlert, Michael. Schilick, Mike Schultz, Jay Schultz, Jay Schuman, Walt Schweer, Fred Scott, Jona Scott, Jona Scott, Gene Scott, Jordan Scott, Gene Scott, Jordan Scetler, Matt Schweer, Fred Scott, Jordan Scetler, Morand Scott, Jordan Seebben, J. Sedeillo, Frank Seedillo, Frank	.1942-44 .2017-19
Salas, Marcus. Saltes, Teton Sampson, Lawrence. Sampson, Reginald Samuelson, Jon. Sanders, Claude Sanders, Devin. Sanders, Jack Sanders, Jason Sanders, Rashaun Santos, Ryan Sartos, Ryan Sargovetz, Greg Saulsberry, Joshua Savele, Rich. Sawyers, Dan Savers, Jim Scarlert, Michael Schafer, Matt Schilick, Karl Schilick, Mike Schmidt, Michael Schultz, H. P Schultz, Jay Schuman, Walt Scott, Jordan Scott, Gene Scott, Jordan Scott, Gene Scott, Jordan Sceler, Jordan Scott, Gene Scott, Jordan Sceler, Jordan Scott, Gene Scott, Jordan Seben, J. Seder, Howard Seery, Alfred	.1942-44 .2017-19
Salas, Marcus. Saltes, Teton Sampson, Lawrence. Sampson, Reginald Samuelson, Jon. Sanders, Claude Sanders, Devin. Sanders, Jack. Sanders, Rashaun Santiago, Bobby. Santos, Ryan Sargovetz, Greg Saulsberry, Joshua	.1942-44 .2017-19
Salas, Marcus. Saltes, Teton Sampson, Lawrence. Sampson, Reginald Samuelson, Jon. Sanders, Claude Sanders, Devin. Sanders, Jack Sanders, Jason Sanders, Rashaun Santos, Ryan Sartos, Ryan Sargovetz, Greg Saulsberry, Joshua	.1942-44 .2017-19
Salas, Marcus. Saltes, Teton Sampson, Lawrence. Sampson, Reginald Samuelson, Jon. Sanders, Claude Sanders, Claude Sanders, Jack Sanders, Jason Sanders, Rashaun Santiago, Bobby. Santiago, Bobby. Santiago, Bobby. Sartiago, Bobby. Sartiago, Bobby. Sartiago, Bobby. Savele, Rich. Saveler, Joshua	.1942-44 .2017-19
Salas, Marcus. Saltes, Teton Sampson, Lawrence Sampson, Reginald Samuelson, Jon. Sanders, Claude Sanders, Devin. Sanders, Jack Sanders, Jason Sanders, Rashaun Santiago, Bobby Santos, Ryan Sargovetz, Greg Saulsberry, Joshua	.1942-44 .2017-19
Salas, Marcus. Saltes, Teton Sampson, Lawrence. Sampson, Reginald Samuelson, Jon. Sanders, Claude Sanders, Devin. Sanders, Jack Sanders, Jason Sanders, Rashaun Santos, Ryan Sartos, Ryan Sargovetz, Greg Saulsberry, Joshua	.1942-44 .2017-19
Salas, Marcus. Saltes, Teton Sampson, Lawrence. Sampson, Reginald Samuelson, Jon. Sanders, Claude Sanders, Devin. Sanders, Jack Sanders, Jason Sanders, Rashaun Santiago, Bobby. Santos, Ryan Sargovetz, Greg Saulsberry, Joshua	.1942-44 .2017-19
Salas, Marcus. Saltes, Teton Sampson, Lawrence. Sampson, Reginald. Samuelson, Jon. Sanders, Claude. Sanders, Claude. Sanders, Devin. Sanders, Jack. Sanders, Rashaun. Santiago, Bobby. Santos, Ryan. Sargovetz, Greg. Saulsberry, Joshua	.1942-44 .2017-19
Salas, Marcus. Saltes, Teton Sampson, Lawrence. Sampson, Reginald. Samuelson, Jon. Sanders, Claude Sanders, Devin. Sanders, Jack Sanders, Jason Sanders, Rashaun Sanders, Rashaun Santos, Ryan Sartos, Ryan Sargovetz, Greg Saulsberry, Joshua 19 Sauter, Steve. Savale, Rich. Sawyers, Dan Sayers, Jim Scarlett, Michael. Scarlon, Tim Scarber, Sam. Scarlett, Michael. Schick, Karl. 19 Schlick, Mike. Schultz, Jay Schuman, Walt Schultz, Jay Schuman, Walt Schweer, Fred Scott, Don. Scott, Gene Scott, Jordan Seeben, J. Seder, Howard 19 Sedillo, Frank Seery, George Seery, James Seiders, Sherman Segears, Eddie Seery, George Seery, James Seiders, Sherman Segears, Eddie Seellers, Donald Sellers, Trent Sellers, Trent Sellers, Trent	.1942-44 .2017-19
Salas, Marcus. Saltes, Teton Sampson, Lawrence. Sampson, Reginald Samuelson, Jon. Sanders, Claude Sanders, Devin. Sanders, Jack Sanders, Jason Sanders, Rashaun Santiago, Bobby Santos, Ryan Sargovetz, Greg Saulsberry, Joshua	.1942-44 .2017-19
Salas, Marcus. Saltes, Teton Sampson, Lawrence. Sampson, Reginald. Samuelson, Jon. Sanders, Claude Sanders, Devin Sanders, Jack Sanders, Jason Sanders, Rashaun Sanders, Rashaun Santos, Ryan Sartos, Ryan Sargovetz, Greg Saulsberry, Joshua 19 Sauter, Steve. Savale, Rich. Sawyers, Dan Sayers, Jim Scarlett, Michael. Scarlor, Tim Scarber, Sam Scarlett, Michael. Schlick, Karl. 19 Schlick, Mike. Schultz, Jay Schlick, Mike. Schultz, Jay Schuman, Walt Schweer, Fred Scott, Don. Scott, Gene Scott, Jordan Seeben, J. Seder, Howard Seery, George Seery, Garl Seery, George Seery, Gerge Seery, George Seery, James Seillers, Donald Seellers, Donald Seellers, Trent Sellers, Trent Sells, Joe Selver, Ieon Server, Leon	.1942-44 .2017-19
Salas, Marcus. Saltes, Teton Sampson, Lawrence. Sampson, Reginald Samuelson, Jon. Sanders, Claude Sanders, Devin. Sanders, Jack Sanders, Jason Sanders, Rashaun Santiago, Bobby Santos, Ryan Sargovetz, Greg Saulsberry, Joshua	.1942-44 .2017-19

Sevila, Al	1970
Sewell, Jr., Michael	2017-18
Sganzini, William	1919-20
Shakir, Yousuf	2008
Sharper, Terrence1991	, 1993-95
Shaski, John	1958-60
Shaw, Mike	
Shaw, William Sheehan, Charlie	1075 76
Shelley, Andrew	.19/5-/6
Shelton, Chris	1004 07
Shepherd, Derrick	2001
Shepherd, Sherman	1004
Sheppard, William	1046
Shetler, David	
Sheyka, Pete	
Shields, Hastings1913	-14 1916
Shipkowski, John	1969-71
Shipley, Ron	988 1990
Shirley, Roark1976	-77 1979
Shook, Brandon	.2018-19
Shufflebarger, Frank	
Shuler, Zahneer	
Shultz, Ben	
Shultz, Bob	.1975-76
Shupryt, Bob	.1977-80
Silva, Jose	
Silver, Dan	.1967-68
Silver, Don	.1967-68
Simmons, Ewing	2016
Simmons, Matt	.1994-95
Simmons, Vaughn	1986
Sims. Eric	1991
Simpson, Al	.1938-39
Simpson, Jake	1980-82
Singer, Bob	1937
Sitkowski, Paul	
Skaer, Ben	
Skandale, George	
Skapinec, Steven	
Skene, Derek	
Skene, Scott	1982-85
Skidmore, Frank	
Skinner, Grant	
Slater, Steve	
Slivkoff, J.J	
Sloan, David	
Sloan, Gary	.1956-5/
Smalls, Christopher20	2014
Smelser, Geoff Smith, Calvin	2014
Smith, Chad	
Smith, Charles	
Smith, Cleveland	
Smith, Darwan	
Smith, Doug	
Smith, E.	
Smith, Frank19	
Smith, James	.1941-43
Smith, Ken	.1971-72
Smith, Manny	
Smith, Marcus	
Smith. Mike	.1988-91
Smith, Myrl19	946, 1948
Smith, Paul19	965, 1967
Smith, Tate	2008
Smith, Wade	1990
Smith, Wales	
Smylie, Tom	1957
Snook, Eugene	
Snyder, Don	
Solomon, Creighton	.1993-94
Solomon, Frankie	.2006-09
Solomon, Quintell	
Somoye, Anu	
Soremekun, Adebayo	
Sorenson, Jeremy Southard, Engle	
Sparlin, Deinzle	
Spear, Phillip	1956-57
Speegle, Nick	
Speer, William	2001-04
Spencer, Dennis	1948-50
Spencer, Dennis	1948-50 1979-80 1999
Spiller, LaMarcus	1948-50 1979-80 1999
Spiller, LaMarcus Spinelli, Bobby Spitzer, Jerry	1948-50 1979-80 1999 1953-55
Spiller, LaMarcus Spinelli, Bobby Spitzer, Jerry	1948-50 1979-80 1999 1953-55
Spiller, LaMarcus	1948-50 1979-80 1999 1953-55 1941 1954
Spiller, LaMarcus	1948-50 1979-80 1999 1953-55 1941 1954
Spiller, LaMarcus Spinelli, Bobby Spitzer, Jerry Spitzer, Richard	1948-50 1979-80 1999 1953-55 1941 1940 1954
Spiller, LaMarcus. Spinelli, Bobby. Spitzer, Jerry Spitzer, Richard. Spooner, Phillip. Spriggs, Dan. Stafford, Rishard. Stallings, Bucky.	1948-50 1979-80 1999 1953-55 1941 1954 1970-72 1998 1962-63
Spiller, LaMarcus. Spinelli, Bobby. Spitzer, Jerry. Spitzer, Richard. Spooner, Phillip Spriggs, Dan. Stafford, Rishard. Stallings, Bucky. Stamm, Roy	1948-50 1979-80 1999 1953-55 1941 1954 1970-72 1998 1962-63
Spiller, LaMarcus. Spinelli, Bobby Spitzer, Jerry Spitzer, Richard. Spooner, Phillip Spriggs, Dan. Stafford, Rishard Stallings, Bucky. Stamm, Roy. Stanton, Marcus.	1948-50 1979-80 1999 1953-55 1941 1954 1970-72 1998 1962-63 1896-98
Spiller, LaMarcus. Spinelli, Bobby. Spitzer, Jerry Spitzer, Richard. Spooner, Phillip. Spriggs, Dan. Stafford, Rishard Stallings, Bucky. Stamm, Roy. Stanton, Marcus. Stanton, Mark.	1948-50 1979-80 1999 1953-55 1941 1970-72 1970-72 1962-63 1896-98 1996-97
Spiller, LaMarcus. Spinelli, Bobby. Spitzer, Jerry Spitzer, Richard. Spooner, Phillip. Spriggs, Dan. Stafford, Rishard. Stallings, Bucky. Stamm, Roy. Stanton, Marcus. Stanlon, Mark. Stapley, Kyle.	1948-50 1979-80 
Spiller, LaMarcus. Spinelli, Bobby. Spitzer, Jerry. Spitzer, Richard. Spooner, Phillip Spriggs, Dan. Stafford, Rishard. Stallings, Bucky. Stamm, Roy. Stanton, Marcus. Stanton, Mark Stapley, Kyle.	1948-50 1979-80 1953-55 1953-55 1941 1940 1954 1970-72 1998 1962-63 1896-98 1996-97 1988 2018-19
Spiller, LaMarcus. Spinelli, Bobby. Spitzer, Jerry Spitzer, Richard. Spooner, Phillip. Spriggs, Dan. Stafford, Rishard. Stallings, Bucky. Stamm, Roy. Stanton, Marcus. Stanlon, Mark. Stapley, Kyle.	1948-50 1979-80 1953-55 1953-55 1941 1940 1954 1970-72 1998 1962-63 1896-98 1996-97 1988 2018-19

UNN UUINII UUIUI:	141741115
Statler, R. D	10/2-/15
Steed, John	
Steele, Berry	
Steele, Berry	1072
Steele, Mike Steele, Steven	2016 17
Steele, Steven	2016-17
Stein, Sean	
Stell, Durward	1961
Stell, Joe	
Stephens, Henry	1997-99
Stevenson, Anthony	1985-86
Stewart, Carmeiris Stewart, Gil	2009-11
Stewart, James	
Stewart, JohnStewart, John T	1061
Stine, Tom Stinnett, Rufus19	1909
Stinnett, Marion	
Stokes, Eddie	1901-03
Stone, Alan Stone, Terry	1067.69
Stoner, Joe	2000 12
Stowell, Alex Straub, Mitch	
Streid, Matt	
Strom, Charles	
Strong, Grover	1002
Strother, Billy	
Stull, Tyson	
Sukkary, Hany	1080 1001
Sullivan, Brad	1000, 1001
Sullivan, John	
Supergan, Bob	
Suplizio, Sam	1952
Sutton, Daniel	2018
Sutton, Jon	
Swan, Carl	19/9-50
Swan, Robert	1956-57
Swanson, Steve	
Swearengen, Bob	1934
Swift, OJ	2005-07
Sylvia, Bobby	1991
Sylvester, Jarred	2018-19
Symons, Greg	1971-73
54110113, Greg	1371 73
Т	
Tabannah, Devonta	
Tafoya, Alfred	1942-43
Taggard, Joseph	1961
Tallent, Derek	
Tamaivena, Siti	2017-18
Tamura, Ron	1982
Tannehill, Charles	1937-39
Taraban I	1002 1000

abannah, Devonta	.2011-14
afoya, Alfred	.1942-43
aggard, Joseph	1961
allent, Derek	2007
amaivena, Siti	.2017-18
amura, Ron	
annehill, Charles	1937-39
ascher, J19	
aufalele, Joshua	2008-09
aylor, Draven	2014
aylor, Lawrence	
aylor, Robert	1981
aylor, Ryan	1006-07
aylor, Sam	1006 07
eal, Anthony	1000
empleton, Earl	
erpening, A.L	
errell, Claude	
erry, Adrian	
erry, R. W	
hacker, Chad	.1997-98
hayer, James	
heragood, Frank	1976
homas, Bob	
homas, Gordon	
homas, Johnnie	
homas, Kenny	
homas, Lamaar	
homas, Mike1986,	
homas, Milton1993	
homas, Roston	1992-95
homas, Terrence	2000-03
homas, Zach	
hompson, Bill	
hompson, Carl	
hompson, Charles	
hompson, Dave	
hompson, Evroy	
hompson, Germany	1998-99
hompson, Jon	1989-90
hompson, Kevin	1976
hompson, Tommie	1922
hompson, W	19/13
idwell, Dennis	
iedemann, Rick	
immons, Taylor	
impe, Dennis	
isdale, Casey	
ohi, Evahelotu	
olliver, David	19/2-/3

Torza, Daniel.....

Levy, Marv

A CONTRACTOR OF THE PARTY OF TH	
Toulouse, James R	1937-38
Traylor, Loyd	1947
Trigg, Ralph	1933
Troublefield, Glenn	1962-64
Tucker, Fred	2003
Tujofi, Tevaka	2017. 19
Tuohy, Michael	2004-07
Turman, Smokey	1974-77
Turner, Ben	1972-73
Turner, Bill	
Turner, Brandon	
Turner, Dave	1962
Turner, Jerry	
Turner, Mark	
Turner, Robert	2003-06
Turral, Willie	1982-85
Tvrdik, Wayne	1963-64
Twitty, Dominic	2012, 2014
Tydings, Nelson	1934-35
Tyner, Matt	1994-97
U	
Udeh, William	2013-16
Ulale, Fatu	
Ullom, W	
Ulmer, Clint	1982

the state of the s	
Udeh, William	2013-16
Ulale, Fatu	2011, 2013
Ullom, W	1942-43
Ulmer, Clint	1982
Umdenstock, Bob	1985-86
Umeh, Anselem	2017-19
Uranich, David	
Urban, John	1970-72
Urich, D.L	1944
Urlacher, Brian	1996-99
Usry, Charles	1986-87
Uzodinma, Ugo	2010-12
V	

	V	
Vail, Nathan		1993-94
Vainikolo, Alexander	"Moana"	2018-19
Vainisi, Frank		196
Vaipulu, Steve		1989-90
Valentine, Jack		1941-42
Valentini, Hirau		1940
Vallez, Emilio		1965-6
Vasquez, Raul		1965, 196
Vaughan, Phillip		1986, 1988
Vaughn, Rick		1993
Vega, David		2013
Vellone, Louis		196
Venable, Mark		1978-79, 1983
Vieira, Thomas		2017-19
Vigilant, Daevon		2018-19
Villarruel, Domingo		200
Vivian, Joe		1961-6
Vizcaino, Johnny		2013-1
Volz, Pascal		1996-9

VUIZ, Pascai	1990-97
Watabal Charles	
Watchel, Charles	
Wadeill, John	
Waites, Reggie	
Wagner, Ken	
Walker, A	
Walker, Bob	
Walker, George	
Walker, Harry	
Walker, Tom	
Wallace, Chris	1994, 1996-98
Wallace, Rod	
Wallace, Ron	
Wallach, Charles	1942
Walsh, Michael	2015-16
Walsh, Rick	1987-88
Walters, Luke	2006
Walton, Gene	1932
Walton, Jack	1931-33
Walton, Kevin	2001-04
Ward, Claude	
Ward, Dave	1934
Ware, Howard	
Warfield, Pat	1977-78
Warfield, Steve	1982
Warner, Dave	1988
Warrington, Henry	
Washington, Derrick	1989-90
Washington, Jon	
Washington, Stacy	1996-99
Watkins, James	1941
Watson, Derek	
Watson, Jim	1946
Watson, Jim	1949
Watson, John	1951
Watts, George	1938-39
Webster, Steve	
Weise, Marcel	
Weisman, Don	
Weldon, Jack	
Wells, Roy	1933-35

A STATE OF THE PARTY OF THE PAR	
Wells, Trimble	1905
Wenk, Robert	1960
Wesley, Zack	
West, Ken	2004-05
Westcott, Tim	1943
White, Bill	1968
White, Donnie	
White, George White, Larry	
White, Lynn	
White, Mitch	1987-88
White. Reece	2012-15
White, RoyWhite, Wade	1994-97
Whitehead, Kenneth	1983-84, 1986
Whitehill, Harvey	1932-33
Whitesell, W. A Wieczorek, Andy	
Wiegel, Phillip	
Wiggins, Carlos	2012-15
Wiggins, Holmon	
Wigley, Robert Wiley, Sidney	
Wilfley, Vernon	1916, 1920-21
Wilhelm, Nick	2008-10
Wilkinson, Tim	
Williams, Bryant Williams, Chad	1990
Williams Charles	1931-33
Williams, Derwin Williams, Jerone	. 1979-80, 1982-83
Williams, Jerone Williams, Johnny	. 1989-90, 1992-93
Williams, Ken	
Williams, Marcus	2017-19
Williams, Mark	
Williams, Martinez Williams, Maxie	
Williams, Mica	
Williams, Mike	1975-78
Williams, P.E.	1945
Williams, Randy Williams, Thomas	1916
Williams, Todd	1993-94
Williams, Troy	1973
Williams, Zach Williamson, Morrelle	
Williamson, Todd	1982-84
Williford, Richard	1946-48
Willis, Joe Wilson, Amos	
Wilson, Don	
Wilson, James	1925, 1927-1929
Wilson, J.B	
Wilson, Kelly Wilson, Marc	
Wilson, Ray	1992-93
Wilson, Steve	1974-75
Wilson, TedWilson, Thomas	
Wilson, Miller	
wilson, wilber	2005-06
Wimberly, Harold	2005-06 1925, 1927, 1929 1946-48
Wimberly, Harold Wingate, John	2005-06 1925, 1927, 1929 1946-48 1994-97
Wimberly, Harold Wingate, John Winkler, Bob	2005-06 1925, 1927, 1929 1946-48 1994-97 1971-73
Wimberly, Harold	
Wimberly, Harold	
Wimberly, Harold Wingate, John Winkler, Bob Winter, Robert Winston, Carl Winston, Richard With, Marcelle	
Wimberly, Harold Wingate, John Winkler, Bob Winter, Robert Winston, Carl Winston, Richard With, Marcelle Witkowski, Tony	
Wimberly, Harold Wingate, John Winkler, Bob Winter, Robert Winston, Carl Winston, Richard With, Marcelle Witkowski, Tony. Witten, Oliver Wolcott, Joe	
Wimberly, Harold Wingate, John	
Wimberly, Harold Wingate, John Winkler, Bob Winter, Robert Winston, Carl Winston, Richard With, Marcelle Witkowski, Tony Witten, Oliver Wolcott, Joe Wollitz, Leny Woodcock, John Woodhouse, Diquon Woods, Don Woods, Jameal Woods, Manley Wooldridge, N.W Wooten, Andre Wortman, Greg Wright, Antoine	
Wimberly, Harold Wingate, John	
Wimberly, Harold Wingate, John Winkler, Bob Winter, Robert Winston, Carl Winston, Richard With, Marcelle Witkowski, Tony Witten, Oliver Wolcott, Joe Wollitz, Leny Woodcock, John Woodhouse, Diquon Woods, Don Woods, Jameal Woods, Manley Wooldridge, N.W Wooten, Andre Wortman, Greg Wright, Antoine	
Wimberly, Harold Wingate, John	
Wimberly, Harold Wingate, John	
Wimberly, Harold Wingate, John Wingate, John Winkler, Bob Winter, Robert Winston, Carl Winston, Richard With, Marcelle Witkowski, Tony Witten, Oliver Wolcott, Joe Wollitz, Leny Woodcock, John Woodhouse, Diquon Woods, Don Woods, Jameal Woods, Jameal Woods, Manley Wooldridge, N.W Wooten, Andre Wooten, Andre Wortman, Greg. Wright, Antoine Wright, Brad Wright, DeAndre Wright, James Wright, John Wright, John Wright, Quincy Wylie, Marshall	
Wimberly, Harold Wingate, John Wingate, John Winkler, Bob Winter, Robert Winston, Carl Winston, Richard With, Marcelle Witkowski, Tony. Witten, Oliver Wolcott, Joe Wollitz, Leny Woodcock, John Woodhouse, Diquon Woods, Don Woods, Jameal Woods, Manley Wooder, Andre Worltman, Greg Wirght, Antoine Wright, Brad Wright, John Wright, John Wright, John Wright, John Wright, Quincy Wylie, Marshall Wyrick, Dave Wysong, Ben	
Wimberly, Harold Wingate, John Wingate, John Winkler, Bob Winter, Robert Winston, Carl Winston, Richard With, Marcelle Witkowski, Tony. Witten, Oliver Wolcott, Joe Wollitz, Leny Woodcock, John Woodkouse, Diquon Woods, Jameal Woods, Manley Wooldridge, N.W Wooten, Andre Wortman, Greg Wright, Antoine Wright, Antoine Wright, James Wright, James Wright, John Wright, John Wright, John Wright, John Wright, John Wright, John Wright, Quincy. Wylie, Marshall Wyrick, Dave	
Wimberly, Harold Wingate, John Wingate, John Winkler, Bob Winter, Robert Winston, Carl Winston, Richard With, Marcelle Witkowski, Tony. Witten, Oliver Wolcott, Joe Wollitz, Leny Woodcock, John Woodhouse, Diquon Woods, Don Woods, Jameal Woods, Manley Wooder, Andre Worltman, Greg Wirght, Antoine Wright, Brad Wright, John Wright, John Wright, John Wright, John Wright, Quincy Wylie, Marshall Wyrick, Dave Wysong, Ben	

Young, JoeYoung, Terry	1982-83
Zamprelli, Paul	<b>Z</b> 1979, 1981-82
Zamora, Drew	2008
Zanet, John	1946
Zavala, David	2019
Ziegler, David	1986-88
Zikan, Doug	1989-91
Ziltz, Jack	2014, 16
Zintak, Ken	1976-78
	2001-04

<b>Assistant Coach</b>	es:
Aiken, Ron	1991-94
Anderson, Blake	
Anderson, Jim	1974-76
Azar, Greg	1984
Bailiff, David	
Baldwin, Dave	
Barlow, George	
Barnes, Willis1947, 1950-51,	1954-55
Bartosh, Gil	
Baumgartner, Scott	2013-19
Baysinger, Reeves	1950-52
Becker, John	1972-73
Bender, Mike	
Berryman, Jim	
Bielat, LarryBlackshear, Cheston	2000-11
Bleil, Fred	
Blue, Ken	1960-66
Bolinger, Bo	1963-67
Bostad, Bob	1999-05
Bradley, Gerald	1999-01
Brown, Dan	
Bujewski, Mike Bunting, Dick	
Burney, Jacob	
Campbell, Dean	
Canty, Bill	1974-77
Carrel, Dan	2019
Carter, Rubin	2009-11
Chelf, Don	59, 1967
Christoff, Andy	1973
Clark, Bert	1000 03
Conway, JeffCosgrove, Kevin	2012-10
Cromartie, Jim	1965-67
Cullen, Lou	1954-59
Darnell, Dennis	1992-98
Davie, Clay	2015-19
DeBesse, Bob	
Degory, Mike	2009-10
Dennard, Preston Dickey, Darrell	2009-10
Dodd, Dan1996-97,	2009-10
Dunn, Joe Lee	
Dunn, Kasey	1996-97
Dunn, Kasey Dykes, Spike	
Eggen, Stan1997,	2016-19
Eliano, Perry	2018-19
Eumont, VicFairchild, Steve	1097-91
Faulkner, Kevin	
Feldman, Marty	
Fenwick, Jim	
Ford, Robert	1977-79
Fuller, Leon	1969-72
Gerald, J.B	2009
Gonzales, DannyGregory, Roy	2006-08
Griffin, Gary	1978-79
Griffith, Ben	
Hall, Charlie	
Hardy, Jerry	
Hawley, Eldon	1967
Higgins, R. S.	1979
Hollinger, Johnnie Mac	
Hudson, Ron Huey, Gene	
Hutzler, Coleman	
Jackson, Cornell	
James, Robert	
Jefferies, Craig	2011
Johnson, Reed	1970-72
Klinker, Walt1968-72,	1977-79
Korpitz, Larry	
Kragthorpe, Dave Kurucz, Tom	
Lambert, Ed	1987
Lee, David	1983
Lenzmeier, Jason 2007-08,	

Lewis, Marvin	1987-89
Lewis, Osia Liggins, Tommie	2003-07
Long, Rocky Luper, Curtis	
Luper, Curtis	2002-04
Magee, Calvin	2018
Mallory, Doug	2009-10
Martin, Tee	1974-76
McDaniel, Archie 203	12-14, 18
McDuffie, Wayne	
McMahon, Tom McNitt, Jay	
Mendenhall, Bronco	
Mills, Jeff	1998-01
Moller, Chuck	1992-96
Moller, Denny	
Moses, Wayne	1989
Neal, John Neinas, Toby	1981-85
Neumann, John	1956-59
Newhouse, Greg Nichols, Walker	1990
Norrell, Jim	
Norwood, Gordon	1980-82
Parks, Mark Patterson, Gary	1992-97
Peterson, Bob	1960-66
Peterson, Jordan Perini, Dale	2017-19
Petrol. George	1954-55
Pettas, John	1988-89
Plater, Dan Preston, Buzz	2007
Pugh, George	1980
Quarless, JanQuintana, Stan	
Reaves, David	2010-11
Reffett, Troy Reinebold, Jeff	
Reno, Frank	1950
Repetto, Gary	
Rome, John	
Rust, Rod	
Sacks, Barry Sanders, Dillon	
Schultz, Mike	1992-97
Simmons, Al Simon, Matt	
Sloan, Gary 1967,	1970-71
Smith, DeAndre	
Sparks, Joe	1983-86
Stanley, BobStanton, Jack	2006
Strauss, Jason	
Stretz, Grady	1998-05
Stubblefield, TaylorSummerville, Jerry	2012
Swisher, Joel	1990-91
Taylor, TrooperThrockmorton, Todd	2006-08
Titchenal, Bob	1950-51
Todd, Everett2002-05,	2007-08
Talada Dak	2000
Toledo, Bob	2006
Toledo, BobTrickett, Rick	2006 1985 1997
Toledo, Bob Trickett, Rick Tommerdahl, Mark Tuitele, Saga	2006 1985 1997 . 2016-19
Toledo, Bob. Trickett, Rick Tommerdahl, Mark Tuitele, Saga Valero, Art Warehime, Derek	2006 1985 1997 .2016-19 .1987-89 .2012-14
Toledo, Bob Trickett, Rick Tommerdahl, Mark Tuitele, Saga Valero, Art. Warehime, Derek Warhop, George	2006 1985 1997 .2016-19 .1987-89 .2012-14 .1990-91
Toledo, Bob. Trickett, Rick	2006 1985 1997 2016-19 1987-89 2012-14 1990-91 1980-82 1974-79
Toledo, Bob Trickett, Rick Tommerdahl, Mark Tuitele, Saga Valero, Art. Warehime, Derek Warhop, George Washburn, Jim Waters, Bill Weeks, Bill	2006 1985 1997 2016-19 1987-89 2012-14 1990-91 1980-82 1974-79 1956-59
Toledo, Bob. Trickett, Rick	2006 1985 1997 2016-19 1987-89 2012-14 1990-91 1980-82 1974-79 1956-59 08, 2010
Toledo, Bob Trickett, Rick Tommerdahl, Mark Tuitele, Saga Valero, Art. Warchime, Derek Warhop, George Washburn, Jim Waters, Bill Weeks, Bill Wells, Matt White, Michael White, Tony	2006 1985 1997 2016-19 1987-89 2012-14 1990-91 1980-82 1974-79 1956-59 08, 2010 1987-89 2008
Toledo, Bob Trickett, Rick Tommerdahl, Mark Tuitele, Saga Valero, Art. Warehime, Derek Warhop, George Washburn, Jim Waters, Bill Weeks, Bill Wells, Matt Wells, Matt White, Michael White, Tony White, Vincent.	2006 1985 1997 2016-19 1987-89 2012-14 1990-91 1980-82 1974-79 1956-59 08, 2010 1987-89 2008
Toledo, Bob Trickett, Rick Tuitele, Saga Valero, Art. Warehime, Derek Warhop, George Washburn, Jim. Waters, Bill Weeks, Bill Wells, Matt Wells, Matt White, Tony White, Vincent. Wight, Del.	2006 1985 1997 2016-19 1987-89 2012-14 1990-91 1980-82 1974-79 1956-59 08, 2010 1987-89 2008 2011
Toledo, Bob Trickett, Rick Tommerdahl, Mark Tuitele, Saga Valero, Art. Warehime, Derek Warhop, George Washburn, Jim Waters, Bill Weeks, Bill Wells, Matt Woels, Bill Wells, Moichael White, Tony White, Vincent Wight, Del. Winder, Dick Woodford Mike	
Toledo, Bob Trickett, Rick Trickett, Rick Tommerdahl, Mark Tuitele, Saga Valero, Art. Warehime, Derek Warhop, George Washburn, Jim Waters, Bill Weeks, Bill Wells, Matt Vells, Matt Volte, Michael White, Tony White, Vincent Wight, Del. Winder, Dick Woodford, Mike Woodford, Mike Woright, Apollo Zauner, Gary	2006 1985 1997 2016-19 1987-89 2012-14 1990-91 1980-82 1974-79 1956-59 08, 2010 1987-89 2008 2011 1972-76 1979 2013-19
Toledo, Bob Trickett, Rick Tommerdahl, Mark Tuitele, Saga Valero, Art. Warehime, Derek Warhop, George Washburn, Jim Waters, Bill Wells, Matt Weeks, Bill Wells, Michael White, Tony White, Vincent Wight, Del. Winder, Dick Woodford, Mike Wright, Apollo	2006 1985 1997 2016-19 1987-89 2012-14 1990-91 1980-82 1974-79 1956-59 08, 2010 1987-89 2008 2011 1972-76 1979 2013-19

......1945 .1992, 1994 .....2009-12

Yeager, Tim Young, Claude. Young, Eric..... Young, Freddy.

							1		
Year	Head Coach	All	Conf.	Captains	Year	Head Coach	All	Conf.	Captains
1892	No Coach	0-2	S. F. Jenkins		1974	Bill Mondt	4-6-1	3-4 (T4th)	Appointed by game
1893	No Coach	3-1	Frederick O. W		1975	Bill Mondt	6-5	4-3 (T4th)	Steve Myer, Randy Rich
1894	W.A. Zimmer	1-1-1	Frederick O. W	hiteman	1976	Bill Mondt	4-7	3-4 (T5th)	Robin Cole, Dave Green
1895	No Varsity				1977	Bill Mondt	5-7	2-5 (T6th)	Marion Chapman, Preston Dennard
1896	No Varsity								Jake Gonzales, Smokey Turman
1897	No Varsity				1978	Bill Mondt	7-5	3-3 (4th)	Appointed by game
1898	No Varsity				1979	Bill Mondt	6-6	3-4 (T4th)	Appointed by game
1899	No Coach	1-1		Louie Benjamin	1980	Joe Morrison	4-7	3-4 (7th)	Appointed by game
1900	No Varsity			<b>1777</b> 1879 1878 1879 1879 1879 1879 1879 1879	1981	Joe Morrison	4-7-1	3-4-1 (5th)	Appointed by game
1901	Joe Napier	0-3-1		Joe Napier and Prane	1982	Joe Morrison	10-1	6-1 (2nd)	Appointed by game
1902	No Varsity				1983	Joe Lee Dunn	6-6	4-3 (4th)	Appointed by game
1903	Walter E. McEwan	3-0-1		John A. Cannon	1984	Joe Lee Dunn	4-8	1-7 (T8th)	Appointed by game
1904	Walter E. McEwan	1-0		Thomas S. Bell	1985	Joe Lee Dunn	3-8	2-6 (T7th)	Appointed by game
1905	Martin F. Angel	5-1-1		Wales A. Smith	1986	Joe Lee Dunn	4-8	2-5 (T7th)	Appointed by game
1906	Martin F. Angel	3-1		Bernard H. Crawford	1987	Mike Sheppard	0-11	0-8 (9th)	Kirk Allen, Terence Donaldson,
1907	Martin F. Angel	1-0		Walter R. Allen					Barry Garrison, Fred Mady
1908	Herman H. Conwell	5-1		Walter R. Allen	1988	Mike Sheppard	2-10	1-7 (T8th)	John Duff, Scott Howard,
1909	C.L. McBirnie	4-2		Walter R. Allen					Art Martinez, Phillip Vaughan
1910	Carl L. Hamilton	0-3		Walter R. Allen	1989	Mike Sheppard	2-10	0-7 (9th)	Brett Heber, Terance Mathis
1911	R.F. Hutchinson	1-3-1		James Guy Hamilton					Nate Morris, Jay Schultz
1912	R.F. Hutchinson	0-4		H. A. Carlisle	1990	Mike Sheppard	2-10	1-6 (8th)	John Bell, Kurt Jensen,
1913	R.F. Hutchinson	3-2		F. M. Calkins					Eric Morgan, Nate Morris
1914	R.F. Hutchinson	3-1-1		F. M. Calkins	1991	Mike Sheppard	3-9	2-6 (T8th)	Fred Easter, Marcus Goodloe,
1915	R.F. Hutchinson	3-1		Kenneth C. Balcomb					Kim McCall, Troy Rossean,
1916	R.F. Hutchinson	3-2		Carl D. Brorien					Steve Slater, Doug Zikan
1917	Frank E. Worth	1-2		George White	1992	Dennis Franchione	3-8	2-6 (9th)	Willie Barry, Stoney Case,
1918	No Varsity								Steve Green, Justin Hall,
1919	John F. McGough	3-0-2		Claude E. Mann					Klint Hall, Tuli Mateialona
1920	Roy W. Johnson	3-3		Grant Mann	1993	Dennis Franchione	6-5	4-4 (T6th)	Justin Hall, Tuli Mateialona,
1921	Roy W. Johnson	2-2		Frank O. Greenleaf					Kenny Thomas, Ray Wilson
1922	Roy W. Johnson	3-4		John Richard Popejoy	1994	Dennis Franchione	5-7	4-4 (T5th)	Stoney Case, Trent Coit,
1923	Roy W. Johnson	3-5		Ogle Jones					Dan Coverley, Alex Crowder,
1924	Roy W. Johnson	5-1		Kenneth Grueter					David Sloan
1925	Roy W. Johnson	2-4-1		Hearst Coen	1995	Dennis Franchione	4-7	2-6 (T7th)	UNM's 12 seniors
1926	Roy W. Johnson	4-2-1		Appointed by game	1996	Dennis Franchione	6-5	3-5 (T5th)	Jeff Houghtaling, Blake Irwin,
1927	Roy W. Johnson	8-0-1		Geard Armstrong					Daniel Johnson, Donald Sellers,
1928	Roy W. Johnson	5-2-1		John Dolzadelli, John P. McFarland					Brandon Turner
1929	Roy W. Johnson	2-4-2		Jack Fish, James D. Wilson	1997	Dennis Franchione	9-4	6-2 (1st)	Billy Austin, Blake Irwin,
1930	Roy W. Johnson	4-5		Alfred Seery					Graham Leigh, Scott
1931	Charles Riley	3-3	1-0-1 (3rd)	Appointed by game					McGarrahan, Chris Shelton
1932	Charles Riley	1-6	1-3-1 (6th)	Orie McGuire	1998	Rocky Long	3-9	1-7 (7th)	Lennox Gordon, Graham Leigh,
1933	Charles Riley	3-4-1	2-2 (5th)	Jack Walton					Brian Urlacher, Chris Wallace
1934	Gwinn Henry	8-1	3-1 (1st)	Guyton Hays	1999	Rocky Long	4-7	3-4 (T5th)	Jason Carson, Henry Stephens,
1935	Gwinn Henry	6-4	3-2 (3rd)	Appointed by game					Brian Urlacher, Martinez Williams
1936	Gwinn Henry	2-7	1-4 (6th)	Appointed by game	2000	Rocky Long	5-7	3-4 (T5th)	Mike Barnett, Jarrod Baxter,
1937	Ted Shipkey	4-4-1	2-3-1 (5th)	William Murphy					Henry Stephens
1938	Ted Shipkey	8-3	4-2 (3rd)	Appointed by game	2001	Rocky Long	6-5	4-3 (T3rd)	Jarrod Baxter, Rudy Caamano,
1939	Ted Shipkey	8-2	4-2 (2nd)	Appointed by game		,,			MohammedKonte,Brian
1940	Ted Shipkey	5-4	3-2 (4th)	Appointed by game					Johnson, Jeremy Sorenson
1941	Ted Shipkey	5-4-1	3-1-1 (4th)	Appointed by game	2002	Rocky Long	7-7	5-2 (2nd)	Dwight Counter, Hebrews Josue,
1942	Willis Barnes	4-5-2	3-4 (6th)	Appointed by game		,		- ()	Casey Kelly, Charles Moss
1943	Willis Barnes	3-2		Appointed by game	2003	Rocky Long	8-5	5-2 (2nd)	Terrell Golden, Casey Kelly,
1944	Willis Barnes	1-7		Appointed by game					Jason Lenzmeier, D.J. Renteria
1945	Willis Barnes	6-1-1		Appointed by game	2004	Rocky Long	7-5	5-2 (2nd)	Josh Bazinet, DonTrell Moore,
1946	Willis Barnes	5-5-2	4-2-1 (3rd)	Appointed by game		,		()	Nick Speegle, Claude Terrell
1947	Berl Huffman	4-5-1	1-5-1 (8th)	Lou Cullen, George Hughes	2005	Rocky Long	6-5	4-4 (T4th)	Hank Baskett III, Mike Mohoric,
1948	Berl Huffman	2-9	1-6 (8th)	Appointed by game	2005	nouny zong		(	DonTrell Moore, Marcus Parker
1949	Berl Huffman	2-8	1-6 (8th)	Appointed by game	2006	Rocky Long	6-7	4-4 (5th)	Quincy Black, Cody Kase,
1950	Dudley DeGroot	2-8	2-5 (7th)	Appointed by game		, , , , , , , , , , , , , , , , , , , ,		(6.17)	Kole McKamey, Robert Turner
1951	Dudley DeGroot	4-7	2-4 (7th)	Appointed by game	2007	Rocky Long	9-4	5-3 (T3rd)	Travis Brown, Cody Kase,
1952	Dudley DeGroot	7-2	5-1 (2nd)	Floyd J. Barger , Glenn Campbell		,		1.5.5	Marcus Smith, OJ Swift
1953	Robert A. Titchenal	5-3-1	3-2-1 (4th)	James Bruening	2008	Rocky Long	4-8	2-6 (T6th)	Zach Arnett, Rodney Ferguson
1954	Robert A. Titchenal	5-5	3-3 (T4th)	Larry White	-500			2 0 (1.001)	Donovan Porterie, Glover Quin
1955	Robert A. Titchenal	2-8	1-5 (7th)	Jimmy Juarez, Joe Murphy	2009	Mike Locksley	1-11	1-7 (8th)	Erik Cook, Victor James,
1956	Dick Clausen	4-6	2-4 (6th)	Appointed by game	2003	WINC LOCKSICY	1 11	17 (001)	Carmen Messina, Frankie Solomon
1957	Dick Clausen	4-6	2-4 (5th)	Jerry Nesbitt, Glen Hakes	2010	Mike Locksley	1-11	1-7 (T8th)	Byron Bell, Mike Cannon,
1958	Mary Levy	7-3	5-1 (2nd)	Mason Rose, Don Perkins	2010	Wince Eocholey		17 (1001)	Seth Johannemann
1959	Mary Levy	7-3	4-2 (3rd)	John Garber, Don Perkins	2011	Mike Locksley	0-4	1-7 (T6th)	Bubba Forrest, B.R. Holbrook,
1960	Bill Weeks	5-5	4-2 (4th)	George Friberg	2011	George Barlow	1-7	17 (1001)	Carmen Messina
1961	Bill Weeks	7-4	3-3 (T3rd)	Jay McNitt, Chuck Cummings	2012	Bob Davie	4-9	1-7 (T9th)	Kasey Carrier, Joe Stoner, Ugo Uzodinma
1962	Bill Weeks	7-2-1	2-1-1 (1st)	Bobby Santiago, John Kosor	2012	Bob Davie	3-9	1-7 (6th Mtn)	Dallas Bollema, Kasey Carrier,
1963	Bill Weeks	6-4		Eddie Stokes, Scott Henington	2013	DOD Davie	3-3	1-7 (0011191011)	Dillon Farrell, Jacori Greer
1964	Bill Weeks	9-2	3-1 (1st) 3-1 (T1st)	Chuck Kelly, Wayne Tvrdik	2014	Bob Davie	4-8	2-6 (5th Mtn)	LaMar Bratton, Dakota Cox, Cole
1965	Bill Weeks	3-7	2-3 (4th)	Dave Hettema, Stan Quintana	2014	JOD DUVIC	70	2 0 (50) (90)	Gautsche
1966	Bill Weeks	2-8	0-5 (6th)	Wally Seis, Albert O'Neal	2015	Bob Davie	7-6	5-3 (T2nd Mtn)	Lamar Jordan, Dakota Cox, Reece
1967	Bill Weeks	1-9	0-5 (6th)	Jim Boller, Rex Hennington	2013	DOD DUVIC	7-0	5 5 (1211d IVIUI)	White
1968	Rudy Feldman	0-10	0-5 (6th)	David Harris, Ace Hendricks,	2016	Bob Davie	9-4	6-2 (T1st Mtn)	Lamar Jordan, Dakota Cox, Austin
1300	Rady i elulliali	0-10	0-7 (0111)	John Pautsch	2010	DOD DAVIE	3-4	0-2 (113t WILII)	Apodaca, Daniel Henry
1969	Rudy Feldman	4-6	1-5 (7th)	Willie Shaw, Rocky Long	2017	Bob Davie	3-0	1-7 (6th Mth)	Lamar Jordan, Blaise Fountain, Jake
THE RESERVE AND ADDRESS.	Rudy Feldman		CONTRACTOR AND THE STREET	Sam Scarber, Rodney Wallace	2017	DOD DAVIE	3-9	1-7 (6th Mtn)	
1970	・ とは、これは、これは、これは、これは、これは、これは、これは、これは、これは、これ	7-3 6-3-2	5-1 (2nd)		2018	Bob Davie	3-9	1-7 (6th Mtn)	Rothschiller, Alex Hart
1971	Rudy Feldman	0-3-2	5-1 (2nd)	Rocky Long, Bob Gaines Herman Fredenberg,	Maria Company of the			1-7 (6th Mtn)	Alex Hart, Aaron Jenkins
1072	Pudy Foldman	20	2-1 (6+h)	John Urban, George Oakes	2019	Bob Davie	2-10	0-8 (6th Mtn)	Alex Hart, Trent Sellers, Aaron
1972	Rudy Feldman Rudy Feldman	3-8 4-7	2-4 (6th) 3-4 (T4th)	Rich Diller, Don Hubbard,	Rordon	(1931-50)	Mosto	n Athletic (1962-98	Blackwell, Kyle Stapley
1973	Rady relation	4-7	3-4 (14th)						
4				Don Woods	Skyllile	(1951-61)	iviouritt	iin West (1999-cui	Tent)

1892 (0-2 Overall)	1911 (1-3-1 Overall)	1923 (3-5 Overall)
Albuquerque High School L 0-5 Oct. 7 Albuquerque Albuquerque High School L 0-8 Oct. 28 Albuquerque Coach: none Captain: S.F. Jenkins  1893 (3-1 Overall)	El Paso Military L 0-6 Oct. 29 El Paso New Mexico Military T 0-0 Nov. 5 Albuquerque New Mexico State L 6-10 Nov. 12 Las Cruces New Mexico Highlands W 56-0 Nov. 19 Las Vegas, N.M. Arizona L 0-6 Nov. 30 Albuquerque Coach: R. F. Hutchinson	New Mexico Highlands W   82-7   Sept. 29   Albuqerque
Albuquerque High School W 4-0 Nov. 18 Albuquerque Albuquerque Indian School L 4-10 Nov. 30 Albuquerque Albuquerque Town Tem W 6-0 Dec. 25 Albuquerque New Mexico State W 25-5 Jan. 1 Albuquerque Coach: none	Captain: James Guy Hamilton  1912 (0-4 Overall) New Mexico Military L 0-20 Nov. 2 Roswell Albuquerque Indian School L 6-7 Nov. 9 Albuquerque	New Mexico State L 0-6 Nov. 17 Albuquerque Montana State L 7-34 Nov. 29 Albuquerque Coach: Roy Johnson Captain: Ogle Jones
Captain: Frederick O. Whiteman  1894 (1-1-1 Overall) Albuquerque Indian School L 0-4 Oct. 27 Albuquerque Albuquerque Indian School T 0-0 Nov. 10 Albuquerque Albuquerque Indian School W 26-4 Nov. 29 Albuquerque	New Mexico State L 0-27 Nov. 16 Albuquerque Arizona L 9-22 Nov. 30 Tucson Coach: R. F. Hutchinson Captain: H. A. Carlisle  1913 (3-2 Overall)	1924 (5-1 Overall)   Montezuma College
Coach: W. A. Zimmer Captain: Frederick O. Whiteman	Menaul High School W 28-0 Oct. 18 Albuquerque Albuquerque Indian School W 44-0 Oct. 25 Albuquerque New Mexico Military W 9-7 Nov. 1 Albuquerque	Western State W 14-0 Nov. 27 Albuquerque Coach: Roy Johnson Captain: Kenneth Grueter
1895-98 No Varsity 1899 (1-1 Overall)	New Mexico State L 0-13 Nov. 8 Las Cruces Arizona L 3-7 Nov. 21 Albuquerque Coach: R. F. Hutchinson	1925 (2-4-1 Overall) Colorado College T 0-0 Oct. 3 Colorado Springs
Albuquerque High School W 5-0 Nov. 11 Albuquerque Albuquerque High School L 0-5 Nov. 30 Albuquerque Coach: none Captain: Louie Benjamin	Captain: F. M. Calkins  1914 (3-1-1 Overall)  New Mexico Military L 3-12 Oct. 23 Roswell	Montezuma College         W         10-0         Oct. 10         Albuquerque           West Texas State         L         7-9         Oct. 17         Canyon           Texas-El Paso         L         2-19         Oct. 24         El Paso           Arizona         L         0-24         Nov. 7         Albuquerque
1900 No Varsity 1901 (0-3-1 Overall)	Albuquerque Indian School W 46-0 Oct. 31 Albuquerque New Mexico Military W 9-7 Nov. 13 Albuquerque Albuquerque Indian School W 18-7 Nov. 21 Albuquerque New Mexico State T 7-7 Dec. 5 Albuquerque	New Mexico State W 20-9 Nov. 21 Albuquerque Western State L 13-16 Nov. 26 Albuquerque Coach: Roy Johnson Captain: Hearst Coen
Albuquerque High School T 0-0 Nov. 9 Albuquerque New Mexico Highlands L 0-32 Nov. 16 Las Vegas, N.M. Albuquerque High School L 0-11 Nov. 28 Albuquerque	Coach: R. F. Hutchinson Captain: F. M. Calkins	1926 (4-2-1 Overall) New Mexico Mines W 20-0 Oct. 2 Albuquerque
Albuquerque Indian School L 7-11 Dec. 7 Albuquerque Coach: Joe Napier Captains: Joe Napier and Prane	1915 (3-1 Overall)   New Mexico Military	Montezuma College W 41-7 Oct. 9 Albuquerque Texas A&M L 0-63 Oct. 16 College Station Texas-El Paso W 19-7 Oct. 23 Albuquerque Arizona L 0-21 Nov. 6 Tucson
1902 No Varsity	Albuquerque Indian School W 26-0 Dec. 4 Albuquerque Coach: R. F. Hutchinson	New Mexico State T 6-6 Nov. 13 Las Cruces Western State W 35-6 Nov. 20 Albuquerque
1903 (3-0-1 Overall) Albuquerque Minors W 8-0 Oct. 3 Albuquerque Albuquerque Indian School W 11-0 Oct. 12 Albuquerque	Captain: Kenneth C. Balcomb  1916 (3-2 Overall)	Coach: Roy Johnson Captains: appointed by game
Albuquerque Minors T 0-0 Nov. 7 Albuquerque Santa Fe Indian School W 11-0 Nov. 21 Albuquerque Coach: Walter McEwan Captain: John A. Cannon	Colorado College L 2-47 Oct. 7 Colorado Springs Colorado School of Mines L 0-23 Oct. 14 Albuquerque Northern Arizona W 108-0 Nov. 11 Albuquerque Albuquerque Indian School W 55-0 Nov. 18 Albuquerque New Mexico State W 51-0 Nov. 30 Albuquerque	1927 (8-0-1 Overall)   New Mexico Mines
1904 (1-0 Overall) Menaul High School W 11-0 Oct. 19 Albuquerque Caoch: Walter McEwan Captain: Thomas S. Bell	Coach: R. F. Hutchinson Captain: Carl D. Brorien 1917 (1-2 Overall)	Arizona W 7-6 Nov. 5 Albuquerque Northern Arizona W 24-7 Nov. 11 Albuquerque New Mexico State W 26-9 Nov. 18 Las Cruces Western State W 32-0 Nov. 24 Albuquerque
1905 (5-1-1 Overall) Menaul High School T 5-5 Oct. 7 Albuquerque Albuquerque High School W 16-0 Oct. 14 Albuquerque	Menaul High School W 38-0 Oct. 20 Albuquerque Albuquerque High School L 6-19 Nov. 3 Albuquerque New Mexico State L 3-110 Nov. 24 Las Cruces Coach: Frank E. Worth	New Mexico Highlands W 12-0 Dec. 3 Las Vegas, N.M. Coach: Roy Johnson Captain: Geard Armstrong
Albuquerque High School W 15-0 Oct. 21 Albuquerque Menaul High School W 15-0 Oct. 28 Albuquerque Albuquerque Indian School W 27-0 Nov. 11 Albuquerque	Captain: George White  1918 No Varsity	1928 (5-2-1 Overall)   New Mexico Mines
Sante Fe Indian School W 12-0 Nov. 18 Albuquerque New Mexico State L 0-40 Nov. 30 Las Cruces Coach: Martin Angel Captain: Wales A. Smith	1919 (3-0-2 Overall) New Mexico Mines W 55-0 Oct. 18 Albuquerque Colorado School of Mines T 0-0 Oct. 25 Albuquerque New Mexico Military T 0-0 Nov. 1 Roswell	New Mexico Military Northern Arizona New Mexico State Arizona Texas-El Paso  New Mexico Military L 6-7 Oct. 13 Albuquerque Cot. 20 Flagstaff V 14-13 Oct. 27 Albuquerque T 6-6 Nov. 3 Tucson Texas-El Paso W 33-0 Nov. 17 Albuquerque
1906 (3-1 Overall) Albuquerque Indian School W 27-5 Oct. 13 Albuquerque New Mexico Mines W 5-0 Oct. 27 Albuquerque Santa Fe Indian School W 22-0 Nov. 17 Albuquerque	New Mexico Military T 0-0 Nov. 1 Roswell Texas-El Paso W 57-13 Nov. 8 El Paso New Mexico State W 24-2 Nov. 27 Albuquerque Coach: John McGough Captain: Claude E. Mann	Texas-El Paso W 33-0 Nov. 17 Albuquerque Colorado School of Mines W 32-13 Nov. 29 Albuquerque Coach: Roy Johnson Captains: John Dolzadelli, John P. McFarland
New Mexico State L 5-25 Nov. 29 Albuquerque Coach: Martin Angel Captain: Bernard H. Crawford	1920 (3-3 Overall) Colorado College L 3-42 Oct. 16 Colorado Springs Fort Bliss W 12-0 Oct. 30 Albuquerque	1929 (2-4-2 Overall)   N.M. Mines
1907 (1-0 Overall) Albuquerque Indian School W 44-0 Oct. 21 Albuquerque Coach: Martin Angel Captain: Walter R. Allen	Texas=El Paso	Northern Arizona L 6-26 Nov. 2 Albuquerque Montezuma College W 47-0 Nov. 9 Albuquerque New Mexico State T 7-7 Nov. 16 Las Cruces Arizona L 0-6 Nov. 23 Albuquerque
1908 (5-1 Overall) Albuquerque Indian School W 33-0 Oct. 24 Albuquerque	Coach: Roy Johnson Captain: Grant Mann	Lombard College T 7-7 Nov. 28 Albuquerque Coach: Roy Johnson Captains: Jack Fish, James D. Wilson
Albuquerque Indian School W 12-6 Oct. 30 Albuquerque New Mexico Mines W 30-6 Nov. 7 Albuquerque New Mexico Military W 16-12 Nov. 13 Roswell	1921 (2-2 Overall)   Colorado College	1930 (4-5 Overall) Oklahoma L 0-47 Oct. 4 Norman
New Mexico State W 10-6 Nov. 21 Las Cruces Arizona L 6-10 Nov. 26 Albuquerque Coach: H. H. Conwell	Arizona L 0-24 Nov. 19 Albuquerque New Mexico State W 6-0 Nov. 24 Albuquerque Coach: Roy Johnson	N.M. Highlands W 45-0 Oct. 11 Albuquerque N.M. Mines W 51-0 Oct. 18 Albuquerque Northern Arizona W 25-0 Oct. 25 Flagstaff
Captain: Walter R. Allen  1909 (4-2 Overall)  El Page Military  L 0.41 Oct 1 El Page	Captain: Frank O. Greenleaf  1922 (3-4 Overall)  Albuquezque Indian School, W. 23.0. Sont 20. Albuquezque	Texas-El Paso L 13-20 Nov. 1 Albuquerque New Mexico State L 6-14 Nov. 8 Albuquerque Arizona L 0-33 Nov. 15 Tucson Nov. Marie Military W 2.0 Nov. 23 Albuquerque
El Paso Military	Albuquerque Indian School W 33-0 Sept. 30 Albuquerque   Denver L 0-41 Oct. 7 Albuquerque   Colorado L 0-3 Oct. 14 Boulder   Texas-El Paso W 13-0 Oct. 28 Albuquerque	New Mexico Military W 2-0 Nov. 22 Albuquerque Wyoming L 6-19 Nov. 29 Albuquerque Coach: Roy Johnson Captain: Alfred Seery
Arizona W 23-11 Nov. 13 Tuscon New Mexico State W 51-0 Nov. 25 Albuquerque Coach: C. L. McBirnie Captain: Walter R. Allen	West Texas State W 12-0 Nov. 4 Albuquerque Arizona L 0-10 Nov. 18 Tucson New Mexico State L 0-7 Nov. 30 Las Cruces Coach: Roy Johnson	1931 (3-3-1 Overall, 1-0-1 Border) New Mexico Military W 25-0 Oct. 17 Roswell Occidental W 14-0 Oct. 24 Albuquerque
1910 (0-3 Overall)           New Mexico Mines         L         0-9         Oct. 21         Albuquerque           New Mexico Military         L         0-80         Nov. 4         Roswell           Arizona (forfeit)         L         0-1         Nov. 24         Tucson	Captain: John Richard Popejoy	Northern Arizona W 20-6 Oct. 31 Albuquerque New Mexico State L 6-13 Nov. 7 Las Cruces Arizona T 7-7 Nov. 14 Albuquerque Texas Tech L 6-32 Nov. 20 Lubbock Wyoming L 2-12 Nov. 26 Albuquerque
Coach: Carl Hamilton Captain: Walter R. Allen		Coach: Charles Riley Captains: appointed by game

4022 /4 C 4 Overell 4 2 4 Bander)	L 4040 (5.4 Overell, 2.2 Bondon)	L 4049 (2.0 Overell, 4.6 Renden)
1932 (1-6-1 Overall, 1-3-1 Border)           Northern Arizona         W 6-0         Oct. 8         Albuquerque           Northern Colorado         L 6-30         Oct. 15         Greeley           New Mexico State         T 7-7         Oct. 22         Albuquerque           New Mexico Military         L 0-7         Oct. 29         Albuquerque           Loyola Marymount         L 0-52         Nov. 4         Los Angeles           Arizona         L 6-13         Nov. 11         Tucson           Texas Tech         L 6-39         Nov. 19         Albuquerque	1940 (5-4 Overall, 3-2 Border)   Wyoming	1948 (2-9 Overall, 1-6 Border)   Colorado
Arizona State L 0-40 Dec. 3 Tempe Coach: Charles Riley Captains: Orie McGuire  1933 (3-4-1 Overall, 2-2 Border) Northern Arizona L 0-14 Oct. 6 Albuquerque	Arizona W 13-12 Nov. 23 Tucson Texas Tech (18) W 19-14 Nov. 30 Albuquerque Coach: Ted Shipkey Captains: appointed by game  1941 (5-4-1 Overall, 3-1-1 Border)	Drake L 0-14 Nov. 13 Des Moines Texas Tech L 7-14 Nov. 20 Lubbock West Texas State L 0-19 Nov. 27 Canyon Arizona State L 17-28 Dec. 14 Tempe Coach: Berl Huffman
New Mexico Military Arizona State Loyola Marymount New Mexico Highlands W 45-6 Nov. 4 Albuquerque Arizona New Mexico State Northern Colorado L O-6 Nov. 26 Albuquerque Arizona New Mexico State Northern Colorado L O-6 Nov. 26 Albuquerque	Northern Arizona	Captains: appointed by game
Coach: Charles Riley Captain: Jack Walton  1934 (8-1 Overall, 3-1 Border) Border Conference Champions New Mexico Highlands W 76-7 Sept. 29 Albuquerque	Marquette L 0-34 Nov. 15 Milwaukee Loyola-Marymount L 3-7 Nov. 22 Albuquerque Wyoming W 28-0 Nov. 29 Albuquerque Coach: Ted Shipkey Captains: appointed by game	Arizona State         L         19-28         Oct. 29         Albuquerque           Arizona         L         14-46         Nov. 5         Tucson           Colorado         W         17-15         Nov. 12         Albuquerque           Texas Tech         L         0-27         Nov. 19         Albuquerque           West Texas State         L         13-41         Nov. 26         Albuquerque           Coach: Berl Huffman         Albuquerque         Nov. 26         Albuquerque
Northern Arizona Texas-El Paso Arizona State New Mexico Military Arizona Western New Mexico New Mexico State Colorado College Coach: Gwinn Henry Captain: W 33-6 V 26-1 V 26-7 V 26-0 V 26-0 V 3-0 V 3-0 V 3-0 V 3-0 V 26-0 V 3-0 V	1942 (4-5-2 Overall, 3-4 Border)	1950 (2-8 Overall, 2-5 Border)
1935 (6-4 Overall, 3-2 Border)           Western New Mexico         W 46-0         Sept. 21         Albuquerque           Texas-El Paso         W 20-0         Sept. 28         Albuquerque           Oklahoma         L 0-25         Oct. 5         Norman           Colorado College         W 13-0         Oct. 12         Colorado Springs           Northern Arizona         W 20-0         Oct. 19         Albuquerque	Arizona State W 35-7 Nov. 28 Albuquerque Coach: Willis Barnes Captains: appointed by game  1943 (3-2 Overall) Colorado College L 7-20 Sept. 25 Colorado Springs	Bradley L 19-20 Nov. 18 Albuquerque Texas Tech L 12-37 Nov. 25 Lubbock Coach: Dudley DeGroot Captains: appointed by game  1951 (4-7 Overall, 2-4 Skyline)
New Mexico Military W 21-0 Oct. 26 Roswell Arizona State W 13-0 Nov. 2 Albuquerque New Mexico State L 0-32 Nov. 11 Las Cruces Arizona L 6-38 Nov. 23 Albuquerque Colorado State L 6-7 Nov. 28 Albuquerque Coach: Gwinn Henry Captains: appointed by game	Kirtland Air Force Base W 19-13 Oct. 2 Albuquerque Northern Arizona W 26-6 Oct. 16 Albuquerque Denver W 33-13 Nov. 13 Denver Southwestern (Texas) L 0-7 Jan. 1 El Paso (Sun Bowl) Coach: Willis Barnes Captains: appointed by game	Northern Arizona
1936 (2-7 Overall, 1-4 Border)           Western New Mexico         L         0-6         Sept. 26         Albuquerque           Colorado State         L         7-9         Oct. 3         Fort Collins           West Texas State         L         7-13         Oct. 10         Albuquerque           Texas-El Paso         L         7-12         Oct. 17         El Paso           New Mexico Military         W         13-7         Oct. 24         Albuquerque           Arizona State         L         6-7         Oct. 31         Tempe	1944 (1-7 Overall)   Amarillo Air Force Base   L   2-21   Sept. 16   Albuquerque     Northern Arizona   W   47-14   Sept. 23   Albuquerque     Colorado College   L   7-25   Sept. 30   Albuquerque     West Texas State   L   0-6   Oct. 7   Albuquerque     Second Army Air Force   L   6-89   Oct. 14   El Paso     Colorado   L   0-39   Nov. 4   Pueblo	Brigham Young W 34-0 Nov. 17 Albuquerque Texas Tech L 14-60 Nov. 24 Albuquerque Utah State W 17-13 Dec. 1 Albuquerque Coach: Dudley DeGroot Captains: appointed by game  1952 (7-2 Overall, 5-1 Skyline)
Arizona L 0-28 Nov. 7 Tucson New Mexico State L 6-7 Nov. 14 Albuquerque Northern Arizona W 15-6 Nov. 26 Albuquerque Coach: Gwinn Henry Captains: appointed by game	Denver L 6-41 Nov. 11 Albuquerque Texas Tech L 7-13 Nov. 18 Lubbock Coach: Willis Barnes Captains: appointed by game 1945 (6-1-1 Overall) Eastern New Mexico W 78-0 Sept. 22 Albuquerque	Sept. 27
1937 (4-4-1 Overall, 2-3-1 Border)           Western New Mexico         W 14-0         Sept. 25         Albuquerque           Denver         L 0-12         Oct. 1         Denver           New Mexico State         L 0-5         Oct. 8         Las Cruces           Texas-El Paso         T 7-7         Oct. 16         Albuquerque           Texas Tech         L 0-27         Oct. 23         Lubbock           Arizona State         W 15-7         Oct. 30         Albuquerque	Lubbock Air Force Base W   39-0   Sept. 29   Albuquerque	Colorado State W 3-0 Nov. 15 Albuquerque Montana W 12-6 Nov. 22 Albuquerque Utah State W 28-0 Dec. 6 Albuquerque Coach: Dudley DeGroot Captains: Floyd J. Barger, Glenn Campbell
Colorado State W 26-6 Nov. 6 Colorado Springs Arizona L 0-23 Nov. 13 Albuquerque Northern Arizona W 7-6 Nov. 25 Albuquerque Coach: Ted Shipkey Captain: William Murphy	Coach: Willis Barnes Captains: appointed by game  1946 (5-5-2 Overall, 4-2-1 Border) Northern Arizona W 12-7 Sept. 21 Albuquerque Utah L 14-56 Sept. 28 Salt Lake City	1953 (5-3-1 Overall, 3-2-1 Skyline)   Utah State
1938 (8-3 Overall, 4-2 Border)           Western New Mexico         W 40-0         Sept. 23         Albuquerque           Arizona State         W 21-0         Sept. 30         Albuquerque           Colorado College         W 45-0         Oct. 7         Albuquerque           Texas-El Paso         L 6-7         Oct. 12         El Paso           Northern Arizona         W 20-0         Oct. 22         Flagstaff           Arizona         W 20-7         Oct. 29         Albuquerque	West Texas State New Mexico State         W         6-0         Oct. 4         Albuquerque           Hardin-Simmons         L         0-49         Oct. 18         Albuquerque           Colorado         L         13-14         Oct. 26         Boulder           Texas-El Paso         W         21-13         Nov. 2         Albuquerque           Texas Tech         L         0-27         Nov. 9         Albuquerque           Arizona         T         13-13         Nov. 16         Albuquerque	New Mexico State W 28-6 Nov. 7 Las Cruces Wyoming W 9-7 Nov. 14 Albuquerque Colorado State L 3-9 Nov. 21 Fort Collins Coach: Bob Titchenal Captain: James Bruening  1954 (5-5 Overall, 3-3 Skyline)
Denver W 7-6 Nov. 5 Albuquerque New Mexico State W 6-2 Nov. 12 Albuquerque Texas Tech L 7-17 Nov. 19 Albuquerque Golorado State W 27-7 Nov. 24 Albuquerque Utah (Sun Bowl) L 0-26 Jan. 1 El Paso Coach: Ted Shipkey Captains: appointed by game	Kansas State W 14-7 Nov. 23 Albuquerque Lei Alums L 14-19 Dec. 22 Honolulu (Pineapple Bowl) Montana State T 13-13 Jan. 1 San Diego (Harbor Bowl) Coach: Willis Barnes Captains: appointed by game	San Diego State
1939 (8-2 Overall, 4-2 Border) Western New Mexico W 29-7 Sept. 22 Albuquerque Wyoming W 34-7 Sept. 29 Albuquerque Denver W 7-6 Oct. 6 Denver Texas-El Paso W 14-0 Oct. 12 Albuquerque Texas Tech L 7-19 Oct. 21 Lubbock Northern Arizona W 33-0 Oct. 27 Albuquerque New Mexico State W 9-6 Nov. 10 Las Cruces Arizona State L 6-28 Nov. 18 Tempe Arizona W 7-6 Nov. 25 Albuquerque Colorado State W 21-19 Nov. 30 Albuquerque Coach: Ted Shipkey Captains: appointed by game	1947 (4-5-1 Overall, 1-5-1 Border)	Colorado State W 10-7 Nov. 13 Albuquerque New Mexico State W 39-27 Nov. 20 Albuquerque San Jose State L 14-26 Nov. 27 San Jose Coach: Bob Titchenal Captain: Larry White

OUTWORK OU	U		<i>1</i> 11115	IPUIIE
1955 (2-8 Overall, 1-5 New Mexico State Colorado State Texas-El Paso Utah State San Jose State Montana Denver Wyoming		ne) 14-7 0-25 0-34 0-18 0-14 14-19 6-33 0-20	Sept. 17 Sept. 24 Oct. 1 Oct. 8 Oct. 15 Oct. 22 Oct. 29 Nov. 12	Albuquerque Fort Collins Albuquerque Logan Albuquerque Missoula Albuquerque Albuquerque
Arizona Brigham Young Coach: Bob Titchenal Captains: Jimmy Juare	W ez, Jo	6-27 21-16 e Murph	Nov. 19 Nov. 26	Tucson Albuquerque
1956 (4-6 Overall, 2-4 New Mexico State Utah State Texas-El Paso Wyoming Arizona Denver	Skyli W W L L L	14-6 27-19 0-34 13-20 12-26 24-20	Sept. 22 Sept. 29 Oct. 6 Oct. 13 Oct. 20 Oct. 26	Las Cruces Albuquerque El Paso Laramie Albuquerque Denver

1956 (4-6 Overall, 2-4 S	Skyli	ne)			
New Mexico State	Ŵ	14-6	Sept. 22	Las Cruces	
Utah State	W	27-19	Sept. 29	Albuquerque	
Texas-El Paso	L	0-34	Oct. 6	El Paso	
Wyoming	L	13-20	Oct. 13	Laramie	
Arizona	L	12-26	Oct. 20	Albuquerque	
Denver	L	24-20	Oct. 26	Denver	
Brigham Young	L	12-33	Nov. 3	Provo	
Montana	W	14-13	Nov. 17	Albuquerque	
San Diego State	W	34-6	Nov. 24	Albuquerque	
Colorado State	L	27-28	Dec. 1	Albuquerque	
Coach: Dick Clausen					
Captains: appointed by game					

1957 (4-6 Overall, 2-4 S	kyli	ne)		
New Mexico State	Ŵ	25-7	Sept. 21	Albuquerque
Colorado State	W	30-7	Sept. 28	Fort Collins
Texas-El Paso	L	13-15	Oct. 5	Albuquerque
Utah State	W	14-10	Oct. 12	Logan
Arizona	W	27-0	Oct. 19	Tucson
Montana	L	6-21	Oct. 26	Missoula
Denver	L	0-19	Nov. 1	Albuquerque
Wyoming	L	13-20	Nov. 16	Albuquerque
Air Force	L	0-31	Nov. 23	Colorado Springs
Brigham Young	L	12-14	Nov. 30	Albuquerque
Coach: Dick Clausen				
Captains: Jerry Nesbitt,	Gle	n Hakes		

4050 (7.0.0	01			
1958 (7-3 Overall, 5-1				
New Mexico State	W	16-7	Sept. 20	Las Cruces
Texas-El Paso	L	7-15	Sept. 27	El Paso
Montana	W	44-16	Oct. 4	Albuquerque
Utah State	W	34-14	Oct. 11	Albuquerque
Arizona	W	33-13	Oct. 18	Albuquerque
Wyoming	W	13-12	Oct. 25	Laramie
Denver	W	21-15	Oct. 31	Denver
Brigham Young	L	19-36	Nov. 8	Provo
Colorado State	W	17-12	Nov. 15	Albuquerque
Air Force (9)	L	7-45	Nov. 22	Albuquerque
Coach: Marv Levy				
Captains: Mason Rose	. Dor	Perkin:	s	

1959 (7-3 Overall, 4-2 Skyline)								
New Mexico State	L 12-29	Sept. 19	Albuquerque					
Colorado State	L 9-14	Sept. 26	Fort Collins					
Texas-El Paso	W 17-7	Oct. 3	Albuquerque					
Utah State	W 28-6	Oct. 10	Logan					
Arizona	W 28-7	Oct. 17	Tucson					
Montana	W 55-14	Oct. 24	Missoula					
Denver	W 42-0	Oct. 31	Albuquerque					
Brigham Young	W 21-6	Nov. 7	Albuquerque					
Wyoming	L 20-25	Nov. 14	Albuquerque					
Air Force	W 28-27	Nov. 21	Denver					
Coach: Marv Levy								
Captains: John Garbei	. Don Perkin	s						
	,	-						

1960 (5-5 Overall, 4-2 S	Sky	line)		
University of Mexico	Ŵ	77-6	Sept. 17	Albuquerque
Wyoming	L	3-13	Sept. 24	Laramie
Texas-El Paso	L	17-23	Oct. 1	El Paso
New Mexico State	L	0-34	Oct. 8	Albuquerque
Utah State	L	7-46	Oct. 15	Albuquerque
Arizona	L	14-26	Oct. 22	Albuquerque
Denver	W	41-6	Oct. 28	Denver
Brigham Young	W	27-15	Nov. 5	Provo
Colorado State	W	24-6	Nov. 12	Albuquerque
Montana	W	24-7	Nov. 19	Albuquerque
Coach: Bill Weeks				
Cantain: George Friber	a			

1961 (7-4 Overall, 3-3	Skyline)		
New Mexico State	W 41-7	Sept. 23	Albuquerque
Montana	L 8-40	Sept. 30	Missoula
Texas-El Paso	W 7-6	Oct. 7	Albuquerque
Utah State	L 7-41	Oct. 14	Logan
Arizona	L 21-22	Oct. 21	Tucson
Air Force	W 21-6	Oct. 28	Albuquerque
Utah	W 21-16	Nov. 4	Albuquerque
Wyoming	L 7-33	Nov. 11	Albuquerque
Colorado State	W 20-8	Nov. 18	Fort Collins
Brigham Young	W 34-6	Nov. 25	Albuquerque
Western Michigan	W 28-12	Dec. 9	Dayton
(Aviation Bowl)			
Coach: Bill Weeks			
Captains: Jay McNitt,	Chuck Cumn	nings	

1962 (7-2-1 Overall, 2	-1-1 WAC)		
WAC Champs	-I-I WAO)		
	14/ 00 47	0	A 11-
New Mexico State	W 28-17	Sept. 15	Albuquerque
Wyoming	W 25-21	Sept. 22	Laramie
Arizona	W 35-25	Sept. 29	Albuquerque
Texas-El Paso	L 14-16	Oct. 6	El Paso
Utah State	W 14-13	Oct. 13	Albuquerque
Utah	T 7-7	Oct. 20	Salt Lake
San Jose State	W 25-13	Oct. 27	San Jose
Brigham Young	L 0-27	Nov. 3	Provo
Colorado State	W 21-8	Nov. 10	Albuquerque
Montana	W 41-12	Nov. 17	Albuquerque
Coach: Bill Weeks			
Captains: Bobby Sant	tiago, John Ko	osor	

	Maria Si Si Si Ji			
1963 (6-4 Overall, 3-1   WAC Champs	WAC	;)		
Texas-El Paso	W	23-7	Sept. 28	Albuquerque
Utah Utah State	L	6-19 14-47	Oct. 5 Oct. 12	Albuquerque Logan
New Mexico State		12-13	Oct. 19 Oct. 26	Las Cruces
Montana Colorado State	W	24-6	Oct. 26 Nov. 2	Albuquerque Fort Collins
Wyoming	W	25-0 17-6	Nov. 9	Albuquerque
Air Force		8-30	Nov. 16 Nov. 30	Albuquerque
Brigham Young Arizona		26-0 22-15	Dec. 7	Albuquerque Tucson
Coach: Bill Weeks		nott Han	ington	
Captains: Eddie Stoke			ington	
1964 (9-2 Overall, 3-1 WAC Tri-Champs	WAC	:)		
Utah		0-16	Sept. 19 Sept. 26	Salt Lake
Montana Brigham Young	W	20-10 26-14	Sept. 26	Albuquerque Provo
Arizona	W	10-7	Oct. 2 Oct. 10	Albuquerque
Utah State	L W	3-14	Oct. 17	Albuquerque
New Mexico State Wyoming	W	18-14 17-6	Oct. 24	Albuquerque Laramie
Texas-El Paso	W	20-12	Oct. 10 Oct. 17 Oct. 24 Oct. 31 Nov. 7	El Paso
Colorado State Hawai`i	W	42-9 20-0	Nov. 14 Nov. 20 Nov. 28	Albuquerque Honolulu
Kansas State	W	9-7	Nov. 28	Albuquerque
Coach: Bill Weeks Captains: Chuck Kelly	. Wav	ne Tvrd	ik	
1965 (3-7 Overall, 2-3 Texas-El Paso	L	14-35	Sept. 25	Albuquerque
Colorado State	L	22-27	Oct. 2	Fort Collins
Arizona Utah	W	24-2 13-10	Oct. 9 Oct. 16 Oct. 23	Tucson Albuquerque
Arizona State	L	13-10 14-27	Oct. 23	Tempe
San Jose State Wyoming	Ł	7-27 9-27	Oct. 30 Nov 6	Albuquerque Albuquerque
New Mexico State	L	6-20	Nov. 13	Las Cruces
lowa State Brigham Young	W	10-9 8-42	Nov. 6 Nov. 13 Nov. 20 Nov. 27	Albuquerque Albuquerque
Coach: Bill Weeks				7 iibuquoi quo
Captains: Stan Quinta	ina, D	ave Het	tema	
1966 (2-8 Overall, 0-5 Utah State	WAC	:)	0	
Kansas State	W	17-8 28-8	Sept. 17 Sept. 24	Albuquerque Manhattan
Texas-El Paso	L	3-51	Oct. 1	El Paso
Arizona Wyoming	-	15-36 7-37	Oct. 8 Oct. 15	Albuquerque Laramie
Wyoming Brigham Young	Ļ	6-33	Oct. 15 Oct. 22 Oct. 29	Albuquerque
Utah Colorado State	Ł	0-27 6-45	Nov 5	Salt Lake City Albuquerque
New Mexico State	L	6-45 12-47	Nov. 5 Nov. 12 Nov. 19	Albuquerque
Arizona State Coach: Bill Weeks	L	7-28	Nov. 19	Tempe
Captains: Wally Seis,	Alben	t O'Neal		
1967 (1-9 Overall, 0-5 Idaho State	WAC	:)		
Idaho State	W	24-3	Sept. 16 Sept. 23 Sept. 30	Albuquerque
Brigham Young Iowa State	Ł	14-44 12-17	Sept. 23 Sept. 30	Provo Ames
Utah	L	27-42	Oct. /	Albuquerque
Arizona State San Jose State	Ł	23-56 14-52	Oct. 14 Oct. 21	Albuquerque San Jose
Texas-El Paso	L	12-75	Oct. 27	Albuquerque
Arizona Wyoming (7)	L	13-48 6-42	Nov. 4 Nov. 11 Nov. 18	Tucson Albuquerque
New Mexico State	Ĺ	7-54	Nov. 18	Albuquerque
Coach: Bill Weeks Captains: Jim Boller, F	Rex H	lenninata		
1968 (0-10 Overall, 0- Colorado State	7 WA	<b>C)</b> 13-21	Sept. 14	Albuquerque

Captains: Wally Sels, Albert O Neal								
1967 (1-9 Overall, 0-5 WAC)								
Idaho State	W	24-3	Sept. 16	Albuquerque				
Brigham Young	L	14-44	Sept. 23	Provo				
Iowa State	L	12-17	Sept. 30	Ames				
Utah	L	27-42	Oct. 7	Albuquerque				
Arizona State	L	23-56	Oct. 14	Albuquerque				
San Jose State	L	14-52	Oct. 21	San Jose				
Texas-El Paso	L	12-75	Oct. 27	Albuquerque				
Arizona	L	13-48	Nov. 4	Tucson				
Wyoming (7)	L	6-42	Nov. 11	Albuquerque				
New Mexico State	L	7-54	Nov. 18	Albuquerque				
Coach: Bill Weeks								
Captains: Jim Boller, Rex Hennington								

1968 (0-10 Overall, 0-7 WAC)							
Colorado State	L	13-21	Sept. 14	Albuquerque			
Texas-El Paso	L	15-44	Sept. 21	El Paso			
Arizona	L	8-19	Sept. 28	Albuquerque			
Kansas (8)	L	7-68	Oct. 5	Lawrence			
Utah	L	7-30	Oct. 12	Salt Lake			
San Jose State	L	24-55	Oct. 19	Albuquerque			
Wyoming	L	6-35	Oct. 26	Laramie			
Arizona State	L	28-63	Nov. 2	Tempe			
New Mexico State	L	6-33	Nov. 16	Albuquerque			
Brigham Young	L	6-35	Nov. 23	Albuquerque			
Coach: Rudy Feldman							
Captains: David Harris, Ace Hendricks, John Pautsch							

1969 (4-6 Overall, 1-5	VVAC	14-31	C+ 20	West Point		
Army	L		Sept. 20			
Texas-El Paso	L	6-21	Sept. 27	Albuquerque		
Kansas	W	16-7	Oct. 4	Albuquerque		
Brigham Young	L	15-41	Oct. 11	Provo		
Utah	L	0-24	Oct. 18	Albuquerque		
Arizona	L	28-52	Oct. 25	Tucson		
San Jose State	W	27-24	Nov. 1	San Jose		
Arizona State	L	17-48	Nov. 8	Albuquerque		
Wyoming	W	24-12	Nov. 15	Albuquerque		
New Mexico State	W	24-21	Nov. 22	Las Cruces		
Coach: Rudy Feldman						
Captains: Willie Shaw, Rocky Long						

Iowa State	5-1 WAC	3-32	Sept. 19	Albuquerque
Utah	w	34-28	Sept. 26	Salt Lake City
Kansas	L	23-49	Oct. 3	Lawrence
San Jose State	W	48-25	Oct. 10	Albuquerque
New Mexico State	W	24-17	Oct. 17	Albuquerque
Wyoming	W	17-7	Oct. 24	Laramie
Texas-El Paso	W	35-16	Oct. 31	El Paso
Arizona	W	35-7	Nov. 7	Albuquerque
Brigham Young	W	51-8	Nov. 14	Albuquerque
Arizona State (9)		21-33	Nov. 21	Tempe
Coach: Rudy Feldi	man			
Captains: Sam Sca	arber, Ro	dney Wa	allace	

1971 (6-3-2 Overall, 5-1 WAC)							
Texas Tech	W	13-10	Sept. 18	Lubbock			
Iowa State	Sel-	20-44	Sept. 25	Albuquerque			
Brigham Young	W	14-0	Oct. 1	Provo			
New Mexico State	T	35-35	Oct. 9	Albuquerque			
San Jose State	T	21-21	Oct. 16	San Jose			
Arizona State (14)	L	28-60	Oct. 23	Albuquerque			
Arizona	W	34-28	Oct. 30	Tucson			
Utah	W	57-39	Nov. 6	Albuquerque			
Texas-El Paso	W	49-13	Nov. 13	Albuquerque			
Wyoming	W	49-14	Nov. 20	Albuquerque			
Hawai'i	L	21-28	Nov. 27	Honolulu			
Coach: Rudy Feldman							
Captains: Rocky Long, Herman Fredenberg, Bob Gaines							
1972 (3-8 Overall, 2-4 WAC)							
NMSU	W	55-20	Sept. 16	Albuquerque			

1972 (3-8 Overall, 2-4 WAC)						
NMSÙ	W	55-20	Sept. 16	Albuquerque		
Texas Tech	L	16-41	Sept. 23	Albuquerque		
Iowa State	L	0-31	Sept. 30	Ames		
Wyoming	W	17-14	Oct. 7	Laramie		
Arizona	L	15-27	Oct. 14	Albuquerque		
Texas-El Paso	W	56-7	Oct. 21	El Paso		
Utah	L	14-59	Oct. 28	Salt Lake		
San Jose State	L	7-14	Nov. 4	Albuquerque		
Arizona State (19)	L	7-60	Nov. 11	Tempe		
Houston	L	14-33	Nov. 18	Houston		
Brigham Young	L	7-21	Nov. 25	Albuquerque		
Coach: Rudy Feldman						
Captains: John Urban,	Geor	ge Oak	es			

				Contract to the second of the					
1973 (4-7 Overall, 3-4 WAC)									
New Mexico State	W	48-6	Sept. 15	Albuquerque					
Texas Tech	L	7-41	Sept. 22	Lubbock					
Air Force	L	6-10	Sept. 29	Colorado Springs					
Arizona State (12)	L	24-67	Oct. 6	Albuquerque					
Arizona	L	14-22	Oct. 13	Tucson					
Texas-El Paso	W	49-0	Oct. 20	Albuquerque					
San Jose State	L	0-15	Oct. 27	San Jose					
Brigham Young	L	21-56	Nov. 3	Provo					
Utah	L	35-36	Nov. 10	Albuquerque					
Wyoming	W	23-21	Nov. 17	Albuquerque					
Colorado State	W	30-13	Nov. 24	Fort Collins					
Coach: Rudy Feldman									
Container Dich Diller Den Weede Den Hickhoud									

1974 (4-6-1 Overall, 3-4	4 WA	(C)		
Colorado State	W	32-23	Sept. 14	Albuquerque
Texas Tech	T	21-21	Sept. 21	Albuquerque
Arizona (15)	L	10-15	Sept. 28	Albuquerque
Iowa State	L	3-27	Oct. 5	Ames
San Jose State	L	11-13	Oct. 12	Albuquerque
Wyoming	W	32-21	Oct. 19	Laramie
Arizona State (14)	L	7-41	Oct. 26	Tempe
New Mexico State	W	26-24	Nov. 2	Albuquerque
Utah	L	10-21	Nov. 9	Salt Lake
Brigham Young	L	3-36	Nov. 16	Albuquerque
Texas-El Paso	W	37-21	Nov. 23	El Paso
Coach: Bill Mondt				
Cantains: annointed by	nam	20		

1975 (6-5 Overall, 4-3 WAC)							
Fresno State	W	29-0	Sept. 13	Albuquerque			
Texas Tech	L	17-24	Sept. 20	Lubbock			
Colorado State	L	16-27	Sept. 27	Albuquerque			
Brigham Young	L	15-16	Oct. 3	Provo			
Arizona State (11)	L	10-16	Oct. 11	Albuquerque			
Utah	W	27-23	Oct. 18	Albuquerque			
Arizona (17)	W	44-34	Oct. 25	Tucson			
Texas-El Paso	W	23-3	Nov. 1	Albuquerque			
San Jose State	L	29-20	Nov. 8	San Jose			
Wyoming	W	38-32	Nov. 15	Albuquerque			
New Mexico State	W	52-28	Nov. 22	Las Cruces			
Coach: Bill Mondt							
Captains: Steve Myer Randy Rich							

	1976 (4-7 Overall, 3-4)	WAC			
ı	Texas El-Paso	W	25-7	Sept. 18	El Paso
ı	Texas Tech	L	16-20	Sept. 25	Albuquerque
ı	Colorado State	W	33-20	Oct. 2	Fort Collins
ı	San Jose State	W	36-30	Oct. 9	Albuquerque
ı	Wyoming	L	23-24	Oct. 16	Laramie
ı	Arizona State	L	15-31	Oct. 23	Tempe
ı	New Mexico State	L	7-16	Oct. 30	Albuquerque
ı	Utah	L	31-34	Nov. 6	Salt Lake
	Brigham Young (19)	L	8-21	Nov. 13	Albuquerque
ı	Arizona	W	21-15	Nov. 20	Albuquerque
ı	San Diego State	L	14-17	Nov. 27	San Diego
١	Coach: Bill Mondt				
ı	Captains: Robin Cole,	Dave	Green		

1977 (5-7 Overall, 2-5	WAC	()		
Hawai`i	W	35-26	Sept. 10	Honolulu
Texas Tech	L	14-49	Sept. 17	Lubbock
Colorado	L	7-42	Sept. 24	Boulder
Brigham Young (14)	L	19-54	Sept. 30	Provo
Arizona State	L	24-45	Oct. 8	Albuquerque
Wichita State	W	22-17	Oct. 15	Albuquerque
Colorado State	L	9-14	Oct. 22	Fort Collins
New Mexico State	W	35-13	Oct. 29	Las Cruces
Texas-El Paso	W	33-17	Nov. 5	Albuquerque
Arizona	L	13-15	Nov. 12	Tucson
Wyoming	L	21-23	Nov. 19	Albuquerque
Utah	W	41-24	Nov. 26	Albuquerque
Coach: Bill Mondt				
Captains: Preston Den	nard.	Jake G	onzales. S	mokey Turman.
Marion Chapman	12.33		The Market Street	

	2020 LOBO A	$\eta \eta$		Z,	
8					
	1978 (7-5 Overall, 3-3 Hawai i	The Land	16-22	Sept. 9	Honolulu
No. of	Wichita State Nevada-Las Vegas	W	16-14 24-0	Sept. 23	Wichita Albuquerque
	Brigham Young Wyoming	W	23-27 19-15 23-36		Albuquerque Laramie
	Texas Tech New Mexico State Texas-El Paso	W	35-20	Oct. 21	Albuquerque Albuquerque El Paso
2000	Utah Colorado State	W	24-12	Nov. 4 Nov. 11	Salt Lake Albuquerque
	Pacific San Diego State	w	44-6 24-27	Nov. 18	Albuquerque San Diego
N N N	Coach: Bill Mondt Captains: appointed b	Sec.		1404. 25	Oan Diego
	1979 (6-6 Overall, 3-4		nestroper to		
16	Louisiana Tech	W	34-0	Sept. 1	Albuquerque
	Oregon State	W	35-16	Sept. 8	Albuquerque
H	Texas Tech	a L	7-17	Sept. 15	Lubbock
	Hawai`i New Mexico State	L W	3-20 30-16	Sept. 22	Honolulu Las Cruces
	San Diego State	VV	7-35	Sept. 29 Oct. 6	Albuquerque
	Nevada-Las Vegas	i	20-28	Oct. 13	Las Vegas
	Texas-El Paso	w	20-0	Oct. 20	Albuquerque
	Brigham Young (11)	L	7-59	Oct. 27	Provo
	Utah	L	7-26	Nov. 3	Albuquerque
	Colorado State	W	24-9	Nov. 10	Fort Collins
	Wyoming Coach: Bill Mondt	W	17-3	Nov. 17	Albuquerque
	Captains: appointed b	v gan	ne		
	capianio. appointed to	, guii			

1980 (4-7 Overall, 3-4 WAC)								
Brigham Young (19)	W	25-21	Sept. 6	Albuquerque				
Missouri (17)	L	16-47	Sept. 13	Columbia				
Texas Tech	L	17-28	Sept. 20	Lubbock				
New Mexico State	W	52-19	Sept. 27	Albuquerque				
Wyoming	W	24-21	Oct. 4	Laramie				
Colorado State	L	26-31	Oct. 11	Albuquerque				
Hawai'i	L	14-31	Oct. 18	Albuquerque				
Texas-El Paso	W	22-21	Oct. 25	El Paso				
Nevada-Las Vegas	L	7-72	Nov. 1	Albuquerque				
Utah	L	21-49	Nov. 8	Salt Lake				
San Diego State	L	22-24	Nov. 22	San Diego				
Coach: Joe Morrison								
Cantainas annointed by some								

1981 (4-7-1 Overall, 3-4-1 WAC)								
Houston	L	10-21	Sept. 5	Houston				
Nevada-Las Vegas	L	42-49	Sept. 12	Las Vegas				
Texas Tech	L	21-28	Sept. 19	Lubbock				
Air Force	W	27-10	Sept. 26	Albuquerque				
San Diego State	L	15-17	Oct. 3	Albuquerque				
Texas-El Paso	W	26-3	Oct. 10	Albuquerque				
Hawai`i	L	13-23	Oct. 17	Honolulu				
New Mexico State	W	17-13	Oct. 24	Las Cruces				
Brigham Young	L	7-31	Oct. 31	Provo				
Utah	Т	7-7	Nov. 7	Albuquerque				
Colorado State	W	28-16	Nov. 14	Fort Collins				
Wyoming	L	12-13	Nov. 21	Albuquerque				
Coach: Joe Morrison								
Cantains: appointed by game								

1982 (10-1 Overall, 6-	1 WA	C)		
Wyoming	W	41-20	Sept. 4	Laramie
Texas Tech	W	14-0	Sept. 11	Albuquerque
Nevada-Las Vegas	W	49-21	Sept. 18	Albuquerque
Air Force	W	49-37	Oct. 2	Colorado Springs
Brigham Young	L	12-40	Oct. 9	Albuquerque
San Diego State	W	22-17	Oct. 16	San Diego
New Mexico State	W	66-14	Oct. 23	Albuquerque
North Texas State	W	20-17	Oct. 30	Denton
Texas-El Paso	W	31-18	Nov. 6	El Paso
Colorado State	W	29-24	Nov. 13	Albuquerque
Hawai`i	W	41-17	Nov. 18	Albuquerque
Coach: Joe Morrison				
Captains: appointed b	y gan	пе		

1983 (6-6 Overall, 4-3 WAC)							
Utah `	W	17-7	Sept. 3	Albuquerque			
Tennessee	L	6-31	Sept. 10	Knoxville			
Arkansas	L	0-17	Sept. 17	Little Rock			
New Mexico State	W	31-0	Sept. 24	Las Cruces			
North Texas State	L	8-18	Oct. 1	Albuquerque			
Texas Tech	W	30-10	Oct. 8	Lubbock			
Brigham Young (19)	L	21-66	Oct. 15	Provo			
Hawai'i	L	16-25	Oct. 22	Honolulu			
Colorado State	L	24-25	Oct. 29	Fort Collins			
Wyoming	W	17-10	Nov. 5	Albuquerque			
Texas-El Paso	W	35-0	Nov. 12	Albuquerque			
San Diego State	W	34-14	Nov. 19	Albuquerque			
Coach: Joe Lee Dunn							
Captains: appointed by game							

1984 (4-8 Overall, 1-7	WAC	)		
New Mexico State	W	61-21	Sept. 8	Albuquerque
West Texas State	W	27-0	Sept. 15	Albuquerque
Texas Tech	W	29-24	Sept. 22	Albuquerque
Texas-El Paso	W	34-7	Sept. 29	El Paso
Utah	L	14-38	Oct. 5	Salt Lake
Colorado State	L	10-16	Oct. 13	Albuquerque
Wyoming	L	21-59	Oct. 20	Laramie
Brigham Young (4)		0-48	Oct. 25	Albuquerque
Baylor	Es.L.	2-38	Nov. 3	Waco
Air Force	SaL.	9-23	Nov. 10	Albuquerque
San Diego State	A L	31-37	Nov. 17	San Diego
Hawai`i	200	13-48	Nov. 24	Honolulu
Coach: Joe Lee Dunn	THE STATE OF			
Captains: appointed b	y gan	пе		

	1985 (3-8 Overall, 2-6 \	NAC	1		
	Texas Tech	a La	31-32	Sept. 7	Lubbock
	New Mexico State	W	34-27	Sept. 14	Las Cruces
	Air Force (18)	TEL-	12-49	Sept. 28	Albuquerque
	Nebraska (13)	L	7-38	Oct. 5	Lincoln
	Colorado State	L	28-45	Oct. 12	Albuquerque
	Brigham Young (9)	L	23-45	Oct. 19	Albuquerque
	Hawai`i	L	17-27	Oct. 26	Albuquerque
	Texas-El Paso	W	27-23	Nov. 2	El Paso
	Utah	L	49-58	Nov. 9	Salt Lake
	Wyoming	W	41-16	Nov. 16	Albuquerque
	San Diego State	E	20-55	Nov. 23	San Diego
ä	Coach: Joe Lee Dunn		-		
	Captains: appointed by	gan	ne		THE PERSON NAMED IN
	THE RESERVE THE PARTY OF THE PA				
	1986 (4-8 Overall, 2-5 \	NAC	)		
	Tennessee (10)	L	21-35	Sept. 6	Knoxville
	Brigham Young (9)	L	30-31	Sept. 13	Provo
	Texas Tech	EL	7-14	Sept. 20	Lubbock
	San Diego State	L	34-38		Albuquerque
	Hawai`i	I	10-27	Oct. 4	Honolulu
	Texas-El Paso	W	24-22	Oct. 11	Albuquerque
	Utah	W	47-43	Oct. 18	Albuquerque
4	New Mexico State	W	45-14	Oct. 25	Albuquerque
-	Wyoming	L	25-35		Laramie
	Tulsa	1913	27-34		Albuquerque
	Colorado State	ī	27-32		Fort Collins
	Memphis State	w	20-13	Nov. 22	Memphis
	Coach: Joe Lee Dunn	0.04			
	Captains: appointed by	gan	ne		
	capitalis. appointed by	9411			

captains: appointed by game							
1987 (0-11 Overall, 0-8 WAC)							
Utah `	L	20-24	Sept. 5	Salt Lake			
New Mexico State	L	14-17	Sept. 12	Las Cruces			
Arizona	L	9-20	Sept. 19	Tucson			
Brigham Young	L	25-45	Sept. 26	Albuquerque			
Hawai`i	L	31-41	Oct. 10	Albuquerque			
Colorado State	L	13-35	Oct. 24	Fort Collins			
Texas-El Paso	L	0-34	Oct. 31	El Paso			
Wyoming	L	16-59	Nov. 7	Albuquerque			
Air Force	L	26-73	Nov. 14	Albuquerque			
San Diego State	L	30-53	Nov. 21	San Diego			
Arkansas	L	25-43	Nov. 28	Little Rock			
Coach: Mike Sheppard							
Contains: Kirk Allan Taranga Danaldaan Barry Carriagn Frad Mad							

1988 (2-10 Overall, 1-7 WAC)								
Fresno State	L	21-68	Sept. 3	Albuquerque				
New Mexico State	W	36-34	Sept. 10	Las Cruces				
Texas	L	0-47	Sept. 17	Austin				
Akron	L	28-30	Sept. 24	Albuquerque				
Air Force	L	14-63	Oct. 1	Colorado Springs				
Utah	L	27-33	Oct. 8	Albuquerque				
Wyoming	L	7-55	Oct. 15	Laramie				
Texas-El Paso	L	0-37	Oct. 22	Albuquerque				
Brigham Young	L	0-65	Oct. 29	Provo				
Hawai`i	L	3-45	Nov. 5	Honolulu				
Colorado State	W	24-23	Nov. 12	Albuquerque				
San Diego State	L	10-18	Nov. 19	Albuquerque				
Coach: Mike Sheppar								
Captains: John Duff, So	ott Ho	ward, Ar	t Martinez, i	Phillip Vaughan				

1989 (2-10 Overall, 0-7 WAC)				
Brigham Young (19)	L	3-24	Sept. 2	Albuquerque
New Mexico State	W	45-13	Sept. 9	Albuquerque
Texas Tech	L	20-27	Sept. 16	Lubbock
Tulsa	L	33-35	Sept. 23	Tulsa
Hawai`i	L	14-60	Sept. 30	Honolulu
Colorado State	L	20-34	Oct. 7	Albuquerque
Texas-El Paso	L	7-26	Oct. 14	El Paso
Florida	L	21-27	Oct. 21	Gainesville
Wyoming	L	23-24	Oct. 28	Albuquerque
San Diego State	L	28-45	Nov. 4	San Diego
Utah	L	39-41	Nov. 11	Salt Lake
Fresno State (23)	W	45-22	Nov. 18	Albuquerque
Coach: Mike Sheppard				
Captains: Brett Heber,	Teran	ce Math	is, Nate Mo	orris, Jay Schultz

1990 (2-10 Overall, 1-6	WA	C)		
New Mexico State	W	29-12	Sept. 1	Las Cruces
Fresno State	L	17-24	Sept. 8	Fresno
Arizona (20)	L	10-25	Sept. 15	Albuquerque
Texas Tech	L	32-34	Sept. 22	Albuquerque
Kansas State	L	6-38	Sept. 29	Manhattan
Texas-El Paso	W	48-28	Oct. 6	Albuquerque
Wyoming (23)	L	22-25	Oct. 13	Laramie
Colorado State	L	7-47	Oct. 20	Fort Collins
Brigham Young (7)	L	31-55	Oct. 29	Provo
Hawai`i	L	16-43	Nov. 3	Honolulu
Utah	L	27-29	Nov. 10	Albuquerque
San Diego State	L	34-40	Nov. 17	Albuquerque
Coach: Mike Sheppard	1			
Captains: John Bell, Kurt Jensen, Eric Morgan, Nate Morris				

1991 (3-9 Overall, 2-6 V	VAC		A 04	ELD
Texas-El Paso	L	19-35	Aug. 31	El Paso
TCU	L	7-60	Sept. 7	Ft. Worth
Hawai'i	L	13-35	Sept. 14	Honolulu
Nevada-Las Vegas	L	22-23	Sept. 21	Albuquerque
New Mexico State	W	17-10	Sept. 28	Albuquerque
Fresno State	L	17-94	Oct. 5	Fresno
San Diego State	L	24-38	Oct. 12	San Diego
Wyoming	L	19-39	Oct. 19	Albuquerque
Brigham Young	L	23-41	Oct. 26	Albuquerque
Air Force	W	34-32	Nov. 2	Albuquerque
Utah	L	7-30	Nov. 9	Salt Lake
Colorado State	W	38-36	Nov. 16	Fort Collins
Coach: Mike Sheppard				

Captains: Fred Easter, Marcus Goodloe, Kim McCall, Troy Rosse-an, Steve Slater, Doug Zikan

	The second secon	فالادناة			
Ī	1992 (3-8 Overall, 2-6	WAC	F-1-1-2	A SECRETARIA	<b>工作工作,由上市企业</b>
۱	TCU `	W	24-7	Sept. 5	Albuquerque
ı	New Mexico State	L	39-42		Las Cruces
ı	SMU	L	13-20	Sept. 19	Albuquerque
ı	Air Force	L	32-33		Colorado Springs
ı	San Diego State	L	21-49	Oct. 3	Albuquerque
ı	Wyoming	L	21-35	Oct. 10	Laramie
ı	Utah	W	24-7	Oct. 17	Albuquerque
ı	Fresno State	L	28-31	Oct. 24	Fresno
ı	Brigham Young	L	0-35	Nov. 7	Provo
ı	Texas-El Paso	W	35-14		Albuquerque
ı	Colorado State	L	10-14	Nov. 21	Albuquerque
ı	Coach: Dennis Franch				
ı	Captains: Willie Barry Jesse	Recton	Stoney Ca	se Steve Green	Justin Hall Klint Hall

1993 (6-5 Overall, 4-4	WAC)		
Brigham Young (19)	L 31-34	Sept. 4	Albuquerque
TCU	L 34-35	Sept. 11	Fort Worth
Fresno State	L 24-41	Sept. 18	Albuquerque
New Mexico State	W 42-7	Sept. 25	Albuquerque
Hawai'i	W 41-14	Oct. 2	Albuquerque
Utah	W 42-35	Oct. 9	Salt Lake
San Diego State	L 17-20	Oct. 23	San Diego
Colorado State	L 20-21	Oct. 30	Fort Collins
Idaho State	W 39-13	Nov. 6	Albuquerque
Wyoming	W 10-7	Nov. 13	Albuquerque
Texas-El Paso	W 35-29	Nov. 20	El Paso

Texas-El Paso	W 35-29	Nov. 20	El Paso				
1994 (5-7 Overall, 4-4 WAC)							
Texas Tech	L 31-37	Sept. 3	Lubbock				
TCU	L 29-44	Sept. 10	Albuquerque				
SMU	L 31-34	Sept. 17	Dallas				
Brigham Young	L 47-49	Sept. 24	Provo				
Colorado State (21)	L 31-38	Oct. 1	Albuquerque				
Hawai'i	W 38-21	Oct. 8	Honolulu				
San Diego State	L 13-20	Oct. 15	Albuquerque				
New Mexico State	W 56-31	Oct. 22	Las Cruces				
Fresno State	W 49-32	Oct. 29	Fresno				
Utah (8)	W 23-21	Nov. 5	Albuquerque				
Wyoming	L 28-38	Nov. 12	Laramie				
Texas-El Paso	W 25-21	Nov. 19	Albuquerque				
Coach: Dennis Franci							
Captains: Stoney Case, Trent Coit, Dan Coverley, Alex Crowder, David Sloan							

1995 (4-7 Overall, 2-4				
Northern Arizona	W 45-21	Sept. 2	Albuquerque	
Utah	L 9-36	Sept. 16	Albuquerque	
New Mexico State	W 36-24	Sept. 23	Albuquerque	
Air Force	L 24-27	Sept. 30	Albuquerque	
Fresno State	L 34-51	Oct. 7	Fresno	
Hawai`i	W 24-10	Oct. 14	Albuquerque	
Colorado State	W 22-14	Oct. 21	Fort Collins	
Texas Tech (22)	L 7-34	Oct. 28	Albuquerque	
San Diego State	L 29-38	Nov. 4	San Diego	
Brigham Young	L 14-31	Nov. 11	Albuquerque	
Texas-El Paso	L 12-17	Nov. 18	El Paso	
Coach: Dennis Franchione				
Captains: UNM's 12	seniors			

	1996 (6-5 Overall, 3-5	WAC)			
	New Mexico State	W 28-7	Aug. 29	Las Cruces	
ì	Northern Arizona	W 49-33	Sept. 7	Albuquerque	
	Central Florida	W 17-7	Sept. 14	Albuquerque	
	Brigham Young (25)	L 14-17	Sept. 21	Provo	
	TCU	W 27-7	Sept. 28	Albuquerque	
	Rice	L 21-38	Oct. 5	Houston	
	San Diego State	L 42-48	Oct. 19	Albuquerque	
	SMU	L 31-52	Oct. 26	Dallas	
	Tulsa	W 34-23	Nov. 2	Tulsa	
	Utah	L 24-31	Nov. 9	Albuquerque	
	Texas-El Paso	W 44-17	Nov. 23	Albuquerque	
	Coach: Dennis Franch	nione			
	Contains: loff Houghtoling		Johnson Donald	Collors Prenden Tumo	

ı	1997 (9-4 Overall, 6-2 W WAC Mountain Division				
ı	Northern Arizona		33-10	Aug. 31	Albuquerque
ı	New Mexico State	W	61-24	Sept. 6	Albuquerque
ı	Texas-El Paso	W	38-20	Sept. 13	El Paso
ı	Utah State	W	25-22	Sept. 20	Logan
l	SMU		22-15	Oct. 4	Albuquerque
l	San Diego State		36-21	Oct. 11	San Diego
ı	Rice		23-35	Oct. 18	Albuquerque
ı	Utah		10-15	Oct. 25	Salt Lake City
ı	TCU		40-10	Nov. 1	Fort Worth
ı	Brigham Young		38-28	Nov. 15	Albuquerque
ı	Tulsa		51-13	Nov. 22	Albuquerque
ı	(25) Colorado State (20)	L	13-41	Dec. 6	Las Vegas
ı	(WAC Championship)				
١	Arizona (Insight.com Bowl)		14-20	Dec. 27	Tucson, Ariz.
ı	Coach: Dennis Franchic			Section 1	
ı	Cantains: Rilly Austin Blake	Invin	Graham Le	inh Scott McG:	arrahan Chris Shelton

1998 (3-9 Overall, 1-7 WAC Pacific)					
Idaho State	W 38-9	Sept. 5	Albuquerque		
Utah State	W 39-36 (3OT)	Sept. 12	Albuquerque		
New Mexico State	L 27-28	Sept. 19	Las Cruces		
San Jose State	L 20-37	Sept. 26	San Jose		
Air Force	L 14-56	Oct. 3	Colorado Springs		
Texas-El Paso	L 19-22	Oct. 10	Albuquerque		
San Diego State	L 33-36 (OT)	Oct. 17	Albuquerque		
Hawai'i	W 30-20	Oct. 24	Honolulu		
Fresno State	L 20-28	Oct. 31	Albuquerque		
Brigham Young	L 21-46	Nov. 7	Provo		
Utah	L 7-41	Nov. 14	Albuquerque		
Central Florida	L 6-38	Nov. 21	Orlando		
Coach: Rocky Lor	ng				
Cantains: Lennox Gordon, Graham Leigh, Brian Urlacher, Chris Wallace					

1999 (4-7 Overall, 3-4	Mountain W	lest)	
Texas-El Paso	L 10-13	Sept. 4	El Paso
New Mexico State	L 28-35	Sept. 11	Albuquerque
Northern Arizona	W 45-14	Sept. 18	Albuquerque
Boise State	L 9-20	Sept. 25	Boise
San Diego State	W 24-21	Oct. 9	San Diego
Brigham Young (20)	L 7-31	Oct. 16	Albuquerque
UNLV	W 27-6	Oct. 30	Albuquerque
Colorado State	L 22-36	Nov. 6	Albuquerque
Utah	L 7-52	Nov. 13	Salt Lake City
Wyoming	L 28-42	Nov. 20	Laramie
Air Force	W 33-28	Nov. 27	Albuquerque
Coach: Rocky Long			
Captains: Jason Carson,	Henry Stephens	Brian Urlache	er, Martinez Williams

Capitalise Substitution, 110m, Copilolo, 21an

2000 (5-7 Overall, 3-4 Mountain West)							
Texas Tech	L, 3-24	Aug. 26	Lubbock				
Boise State	L, 14-31	Sept. 2	Albuquerque				
Oregon State	L, 20-28	Sept. 9	Albuquerque				
New Mexico State	W, 16-13	Sept. 16	Las Cruces				
Northern Arizona	W, 35-28	Sept. 23	Albuquerque				
Wyoming	W, 45-10	Sept. 30	Albuquerque				
Colorado State	L, 14-17	Oct. 7	Fort Collins				
Air Force	W, 29-23	Oct. 21	Colorado Springs				
Utah	W, 10-3	Oct. 28	Albuquerque				
San Diego State	L, 16-17	Nov. 4	Albuquerque				
UNLV	L, 14-18	Nov. 11	Las Vegas				
Brigham Young	L, 13-37	Nov. 18	Provo				
Coach: Rocky Long							

Captains: Mike Barnett, Jarrod Baxter, Henry Stephens

2001 (	6-5	Overall.	4-3	Mountain	West)

UTEP	W, 26-6	Sept. 1	Albuquerque
Texas Tech	L. 30-42	Sept. 8	Lubbock
Baylor	L, 13-16 (OT)	Sept. 22	Waco
Utah	L, 16-37	Sept. 29	Salt Lake City
Wyoming	W, 30-29	Oct. 6	Laramie
Brigham Young (17)	L, 20-24	Oct. 13	Albuquerque
Air Force	W, 52-33	Oct. 27	Albuquerque
San Diego State	W, 20-15	Nov. 3	San Diego
UNLV	W, 27-17	Nov. 10	Albuquerque
Colorado State	L, 17-24	Nov. 17	Albuquerque
New Mexico State	W, 53-0	Nov. 24	Albuquerque
Coach: Rocky Long	7		

Captains: Jarrod Baxter, Rudy Caamano, Mohammed Konte, Brian Johnson, Jeremy Sorenson

2002	17 7	Overall	<b>5</b> 2	Mountair	Moet)	

2002 (7-7 Overall, 5-2 I	viountain vi	rest)	
North Carolina State (25)	L, 14-34	Aug. 24	Raleigh
Weber State	W, 38-24	Aug. 31	Albuquerque
Air Force L, 3	31-38 (OT)	Sept. 7	Colorado Spring
Baylor	W, 23-0	Sept. 14	Albuquerque
New Mexico State	L, 13-24	Sept. 21	Las Cruces
Texas Tech	L, 0-49	Sept. 27	Albuquerque
UNLV	W, 25-16	Oct. 12	Las Vegas
Utah State L, 4	4-45 (OT)	Oct. 19	Logan
Utah W, 42	2-35 (2OT)	Oct. 26	Albuquerque
San Diego State	W, 15-8	Nov. 9	Albuquerque
Brigham Young	W, 20-16	Nov. 16	Provo
Colorado State (20)	L, 14-22	Nov. 23	Fort Collins
Wyoming	W, 49-20	Nov. 30	Albuquerque
UČLA (Las Vegas Bowl)	L, 13-27	Dec. 25	Las Vegas
Coach: Rocky Long			

Captains: Dwight Counter, Hebrews Josue, Casey Kelly, Charles Moss

### 2003 (8-5 Overall, 5-2 Mountain West)

Texas State-San Marco	s W. 72-8	Aug. 30	Albuquerque
Texas Tech	L, 28-42	Sept. 6	Lubbock
Brigham Young	L. 7-10	Sept. 13	Albuquerque
Washington State (24)	L. 13-23	Sept. 20	Pullman
New Mexico State	W. 24-17	Sept. 27	Albuquerque
Utah State	W, 34-7	Oct. 4	Albuquerque
San Diego State	W, 30-7	Oct. 18	San Diego
Utah (23)	W, 47-35	Oct. 25	Salt Lake
UNLV	L, 35-37	Nov. 1	Albuquerque
Colorado State	W, 37-34	Nov. 7	Albuquerque
Air Force	W, 24-12	Nov. 15	Albuquerque
Wyoming	W, 26-3	Nov. 22	Laramie
Oregon State (Las Vegas Box	vl) L, 14-55	Dec. 24	Las Vegas
Coach: Rocky Long			

Captains: Terrell Golden, Casey Kelly, Jason Lenzmeier, D.J. Renteria

### 2004 (7-5 Overall, 5-2 Mountain West)

Washington State	L, 17-21	Sept. 3	Albuquerque
Texas Tech	W, 27-24	Sept. 11	Albuquerque
Oregon State	L, 7-17	Sept. 18	Corvallis
New Mexico State	W, 38-3	Sept. 25	Las Cruces
Utah (14)	L. 7-28	Oct. 1	Albuquerque
Air Force	L. 23-28	Oct. 9	Colorado Springs
UNLV	W. 24-20	Oct. 16	Las Vegas
San Diego State	W. 19-9	Oct. 23	Albuquerque
Colorado State	W. 26-17	Oct. 30	Fort Collins
Brigham Young	W. 21-14	Nov. 13	Provo
Wyoming	W. 16-9	Nov. 20	Albuquerque
Navy (Emerald Bowl)	L. 19-34	Dec. 30	San Francisco
Coach: Rocky Long			
Captains: Josh Bazinet,	DonTrell Moor	e, Nick Spee	egle, Claude Terrell

2005 (6 5 Overall 4.4 Mountain West)

2005 (6-5 Overall, 4-4	IVIOUIILAIII VV	est)	
UNLV`	W, 24-22	Sept. 5	Albuquerque
Missouri	W, 45-35	Sept. 10	Columbia
New Mexico State	W, 38-21	Sept. 17	Albuquerque
UTEP	L, 13-21	Sept. 24	El Paso
TCU	L, 28-49	Oct. 1	Fort Worth
Brigham Young	L, 24-27	Oct. 8	Albuquerque
Wyoming	W, 27-24	Oct. 15	Laramie
San Diego State	W, 47-23	Oct. 22	San Diego
Colorado State	L, 25-35	Oct. 28	Albuquerque
Utah	W, 31-27	Nov. 12	Salt Lake City
Air Force	L, 24-42	Nov. 19	Albuquerque
Coach: Rocky Long			
Captains: Hank Baskett III,	Mike Mohoric,	DonTrell Mo	ore, Marcus Parker

2006 (6-7 Overall, 4-	4 Mountain W	est)	
Portland State	L, 6-17	Sept. 2	Albuquerque
New Mexico State	W, 34-28	Sept. 9	Las Cruces
Missouri	L, 17-27	Sept. 16	Albuquerque
JTEP	W, 26-13	Sept. 23	Albuquerque
Air Force	L, 7-24	Sept. 30	Colorado Springs
Wyoming	L, 10-14	Oct. 7	Albuquerque
JŇLV W	/, 39-36 (OT)	Oct. 14	Las Vegas
Jtah	W, 34-31	Oct. 19	Albuquerque
Colorado State	W, 20-19	Oct. 28	Fort Collins
TCU	L, 21-27	Nov. 11	Albuquerque
Brigham Young (23)	L, 17-42	Nov. 18	Provo
San Diego State	W, 41-14	Nov. 25	Albuquerque
San Jose State (New Mexico B	owl) L, 12-20	Dec. 23	Albuquerque
Coach: Pocky Long			

Coach: Rocky Long
Captains: Quincy Black, Cody Kase, Kole McKamey, Robert Turner

### 2007 (9-4 Overall, 5-3 Mountain West)

2007 (3-4 Overall, 3-3 Mountain West)					
UTEP`	L, 6-10	Sept. 1	El Paso		
New Mexico State	W, 44-34	Sept. 8	Albuquerque		
Arizona	W, 29-27	Sept. 15	Tucson		
Sacramento State	W, 58-0	Sept. 22	Albuquerque		
Brigham Young	L, 24-31	Sept. 29	Albuquerque		
Wyoming	W, 20-3	Oct. 13	Laramie		
San Diego State	W, 20-17	Oct. 20	San Diego		
Air Force	W, 34-31	Oct. 25	Albuquerque		
TCU	L, 0-37	Nov. 3	Fort Worth		
Colorado State	W, 26-23	Nov. 10	Albuquerque		
Utah	L, 10-28	Nov. 17	Salt Lake City		
UNLV	W, 27-6	Nov. 24	Albuquerque		
Nevada (New Mexico Bowl)	W, 23-0	Dec. 22	Albuquerque		
Coach: Rocky Long					

Captains: Travis Brown, Cody Kase, Marcus Smith, OJ Swift

### 2008 (4-8 Overall, 2-6 Mountain West)

2000 (4-0 Overall, 2-0	Wibuiltaili W	est)	
TCU	L, 3-26	Aug. 30	Albuquerque
Texas A&M	L, 22-28	Sept. 6	Albuquerque
Arizona	W, 36-28	Sept. 13	Albuquerque
Tulsa	L, 14-56	Sept. 20	Tulsa
New Mexico State	W, 35-24	Sept. 27	Las Cruces
Wyoming	W, 24-0	Oct. 4	Albuquerque
Brigham Young (8)	L, 3-21	Oct. 11	Provo
San Diego State	W, 70-7	Oct. 18	Albuquerque
Air Force	L, 10-23	Oct. 23	Colorado Springs
Utah (9)	L, 10-13	Nov. 1	Albuquerque
UNLV '	L, 20-27	Nov. 8	Las Vegas
Colorado State	L, 6-20	Nov. 15	Fort Collins
Coach: Rocky Long			

Captains: Zach Arnett, Rodney Ferguson, Donovan Porterie, Glover Quin

### 2009 (1-11 Overall, 1-7 Mountain West)

Texas A&M	L, 6-41	Sept. 5	College Station
Tulsa	L, 10-44	Sept. 12	Albuquerque
Air Force	L, 13-37	Sept. 19	Albuquerque
New Mexico State	L. 17-20	Sept. 26	Albuquerque
Texas Tech	L. 28-48	Oct. 3	Lubbock
Wyoming	L. 13-37	Oct. 10	Laramie
UNLV	L. 17-34	Oct. 24	Albuquerque
San Diego State	L. 20-23	Oct. 31	San Diego
Utah (14)	L. 14-45	Nov. 7	Salt Lake City
Brigham Young (22)	L. 19-24	Nov. 14	Albuquerque
Colorado State	W. 29-27	Nov. 21	Albuquerque
TCU (4)	L. 10-51	Nov. 28	Fort Worth
Coach: Michael Locks			

Captains: Erik Cook, Victor James, Carmen Messina, Frankie Solomon

### 2010 (1-11 Overall, 1-7 Mountain West)

Oregon (11)	L, 0-72	Sept. 4	Oregon
Texas Tech	L, 17-52	Sept. 11	Albuquerque
Utah (14)	L, 14-56	Sept. 18	Albuquerque
UNLV	L, 10-45	Sept. 25	Las Vegas
UTEP	L, 20-37	Oct. 2	Albuquerque
New Mexico State	L, 14-16	Oct. 9	Las Cruces
San Diego State	L, 20-30	Oct. 23	Albuquerque
Colorado State	L, 14-38	Oct. 30	Fort Collins
Wyoming	W, 34-31	Nov. 6	Albuquerque
Air Force	L, 23-48	Nov. 13	Colorado Springs
Brigham Young	L, 7-40	Nov. 20	Provo
TCU (3)	L, 17-66	Nov. 27	Albuquerque
Coach: Mike Locksley			

Captains: Byron Bell, Mike Cannon, Seth Johannemann

### 

Coach: Mike Locksley / George Barlow Captains: Bubba Forrest, B.R. Holbrook, Carmen Messina

### 2012 (4-9 Overall, 1-7 Mountain West)

Southern	W, 66-21	Sept. 1	Albuquerque
Texas (17)	L, 0-45	Sept. 8	Austin
Texas Tech	L, 14-49	Sept. 15	Lubbock
New Mexico State	W, 27-14	Sept. 22	Las Cruces
Boise State (24)	L, 29-32	Sept. 29	Albuquerque
Texas State	W, 35-14	Oct. 6	Albuquerque
Hawai"i	W, 35-23	Oct. 13	Honolulu
Air Force	L, 23-28	Oct. 20	Colorado Springs
Fresno State	L. 32-49	Oct. 27	Albuquerque
UNLV	L, 7-35	Nov. 3	Las Vegas
Wyoming	L, 23-28	Nov. 10	Albuquerque
Névada	L, 24-31	Nov. 17	Albuquerque
Colorado State	L, 20-24	Nov. 24	Fort Collins
Coach: Bob Davie		- There	

Captains: Kasey Carrier, Joe Stoner, Ugo Uzodinma

2013 (3-9 Overall, 1-7 MW Mountain Division)				
L, 13-21	Aug. 31	Albuquerque		
W, 42-35 (OT)	Sept. 7	El Paso		
L, 27-49	Sept. 14	Pittsburgh		
L, 42-56	Sept. 28	Albuquerque		
W, 66-17	Oct. 5	Albuquerque		
L, 31-38	Oct. 12	Laramie		
L, 10-45	Oct. 19	Albuquerque		
L, 30-35	Nov. 2	San Diego		
W, 45-37	Nov. 8	Albuquerque		
L, 42-66	Nov. 16	Albuquerque		
L, 28-69	Nov. 23	Fresno		
L, 17-45	Nov. 30	Boise		
	L, 13-21 W, 42-35 (OT) L, 27-49 L, 42-56 W, 66-17 L, 31-38 L, 10-45 L, 30-35 W, 45-37 L, 42-66	L, 13-21 Aug 31 V, 42-35 (OT) Sept. 7 L. 27-49 Sept. 14 L. 42-56 Sept. 28 W, 66-17 Oct. 5 L. 31-38 Oct. 12 L. 10-45 Oct. 19 L. 30-35 Nov. 2 W, 45-37 Nov. 8 L, 42-66 Nov. 23		

Captains: Dallas Bollema, Kasey Carrier, Dillon Farrell, Jacori Greer

### 2014 (4-8 Overall, 2-6 MW Mountain Division)

UTEP	L, 24-31	Aug. 30	Albuquerque
Arizona State (17)	L, 23-58	Sept. 6	Albuquerque
at New Mexico State	W, 38-35	Sept. 20	Las Cruces
Fresno State	L, 24-35	Sept. 26	Albuquerque
at UTSA	W, 21-9	Oct. 4	San Antonio
San Diego State	L, 14-24	Oct. 10	Albuquerque
at Air Force	L, 31-35	Oct. 18	Colorado Springs
at UNLV	W, 31-28	Nov. 1	Las Vegas
Boise State	L. 49-60	Nov. 8	Albuquerque
at Utah State	L, 21-28	Nov. 15	Logan
at Colorado State (22)	L, 20-58	Nov. 22	Ft. Collins
Wyoming	W, 36-30	Nov. 29	Albuquerque
Coach: Bob Davie			
O	- D-1-1- O	0-1- 0-	

Captains: LaMar Bratton, Dakota Cox, Cole Gautsche

### 2015 (7-6 Overall, 5-3 MW Mountain Division)

Mississippi Valley St.	W, 66-0	Sept. 5	Albuquerque	
Tulsa	L. 21-40	Sept. 12	Albuquerque	
at Arizona State	L, 10-34	Sept. 18	Tempe, Ariz.	
at Wyoming	W. 38-28	Sept. 26	Laramie, Wyo.	
New Mexico State	W, 38-29	Oct. 3	Albuquerque	
at Nevada	L. 17-35	Oct. 10	Reno, Nev.	
Hawai'i	W, 28-27	Oct. 17	Albuquerque	
at San Jose State	L. 21-31	Oct. 24	San Jose, Calif.	
Utah State	W. 14-13	Nov. 7	Albuquerque	
at Boise State	W, 31-24	Nov. 14	Boise, Idaho	
Colorado State	L. 21-28	Nov. 21	Albuquerque	
Air Force	W, 47-35	Nov. 28	Albuquerque	
Arizona (Gildan NM Bowl)	L, 37-45	Dec. 19	Albuquerque	
Coach: Bob Davie				
Cantains: Lamar lordar	Dakota Co	V Pages I	Vhite	

Captains: Lamar Jordan, Dakota Cox, Reece White

### 2016 (9-4 Overall, 6-2 MW Mountain Division) Mountain Division Champions

Mountain Division Champions				
South Dakota	W, 48-21	Sept. 5	Albuquerque	
at New Mexico State	L, 31-32	Sept. 12	Las Cruces	
at Rutgers	L, 28-37	Sept. 18	Piscataway, N.J.	
San Jose State	W, 48-41	Sept. 26	Albuquerque	
Boise State	L 21-49	Oct. 3	Albuquerque	
vs. Air Force	W, 45-40	Oct. 10	Dallas, Texas	
ULM	W, 59-17	Oct. 17	Albuquerque	
at Hawai'i	W, 28-21	Oct. 24	Honolulu, Haw.	
Nevada	W. 35-26	Nov. 7	Albuquerque	
at Utah State	W, 24-21	Nov. 14	Logan, Utah	
at Colorado State	L, 31-49	Nov. 21	Ft. Collins, Colo.	
Wyoming	W, 56-35	Nov. 28	Albuquerque	
UTSA (Gildan NM Bowl)	W, 23-20	Dec. 19	Albuquerque	
Coach: Bob Davie				

Captains: Lamar Jordan, Dakota Cox, Austin Apodaca, Daniel Henry

### 101111

2017 (3-9 Overall, 1-7	MW Mounta	in Division	)
Abilene Christian	W. 38-14	Sept. 2	Albuquerque
New Mexico State	L, 28-30	Sept. 9	Albuquerque
at Boise State	L, 14-28	Sept. 14	Boise, Idaho
at Tulsa	W, 16-13	Sept. 23	Tulsa, Okla.
Air Force	W, 56-38	Sept. 30	Albuquerque
at Fresno State	L, 0-38	Oct. 14	Fresno, Calif.
Colorado State	L, 24-27	Oct. 21	Albuquerque
at Wyoming	L, 3-42	Oct. 28	Laramie, Wyo.
Utah State	L, 10-24	Nov. 4	Albuquerque
at Texas A&M	L, 14-55	Nov. 11	College Station, Tex.
UNLV	L, 35-38	Nov. 17	Albuquerque
at San Diego State	L, 10-35	Nov. 24	San Diego, Calif.
Coach: Bob Davie			
Captains: Lamar Jorda	n, Blaise Fou	ıntaın, Jake	Rothschiller, Alex
Hart			

2018 (3-9 Overall, 1-7 MW Mountain Division)

W, 62-30	Sept. 1	Albuquerque
L, 14-45	Sept. 8	Madison
W. 42-25	Sept. 15	Las Cruces
L. 43-52	Sept. 29	Albuquerque
W. 50-14	Oct. 6	Las Vegas
L. 18-20	Oct. 13	Ft. Collins
L. 7-38	Oct. 20	Albuquerque
L, 19-61	Oct. 27	Logaan
L. 23-31	Nov. 3	Albuquerque
L, 24-42	Nov. 10	Colorado Springs
L. 14-45	Nov. 16	Albuquerque
L, 3-31	Nov. 24	Albuquerque
		471
s, Alex Hart		
	W, 62-30 L, 14-45 W, 42-25 L, 43-52 W, 50-14 L, 18-20 L, 7-38 L, 19-61 L. 23-31 L, 24-42 L, 14-45	W, 62-30 Sept. 1 L, 14-45 Sept. 8 W, 42-25 Sept. 15 L, 43-52 Sept. 29 W, 50-14 Oct. 6 L, 18-20 Oct. 13 L, 7-38 Oct. 20 L, 19-61 Oct. 27 L. 23-31 Nov. 3 L, 24-42 Nov. 10 L, 14-45 Nov. 16 L, 3-31 Nov. 24

2019 (2-10 Overall, 0-8 MW Mountain Division)

Sam Houston State	W. 39-31	Aug. 31	Albuquerque
at Notre Dame (7)	L. 14-66	Sept. 14	South Bend
New Mexico State	W, 55-52	Sept. 21	Albuquerque
at Liberty	L, 10-17	Sept. 28	Lynchburg
at San Jose State	L, 21-32	Oct. 4	San Jose
Colorado State	L, 21-35	Oct. 11	Albuquerque
at Wyoming	L, 10-23	Oct. 19	Laramie
Hawai'i	L, 31-45	Oct. 26	Albuquerque
at Nevada	L. 10-21	Nov. 2	Reno
at Boise State	L, 9-42	Nov. 9	Boise
Air Force	L, 22-44	Nov. 23	Albuquerque
Utah State	L, 25-38	Nov. 30	Albuquerque
Coach: Bob Davie			

Captains: Alex Hart, Trent Sellers, Aaron Blackwell, Kyle Stapley

Totals: 488-609-31 overall Home: 330-264-17 Road: 155-335-13 Neutral: 3-10-1



# GARNETT S. STOKES PRESIDENT

Garnett S. Stokes was installed as the 23rd president of The University of New Mexico on May 12, 2018.

Soon after taking office on March 1, 2018, Stokes announced her intention to better understand the campus, the communities that surround it and the state of New Mexico. She initiated a multipronged approach to listening to students, faculty, alumni, staff, and community members, including participating in nearly 100 events during her first 100 days in office. During her first five months in office, she travelled nearly 4,300 miles through all 33 counties in New Mexico – visiting 38 cities and 3 Indian reservations as part of her Statewide Listening Tour. To date, she holds traveling office hours across North, Central and Main campus in order to meet with students, staff, and faculty in a casual manner and hear their thoughts on successes and challenges at UNM.

She spoke to more than 1,320 New Mexicans on the Statewide Listening Tour, which helped frame her immediate presidential initiatives of campus safety, supporting student Veterans, and furthering the University's mission of world-

class research.

On February 5, 2019, Stokes announced the UNM Grand Challenges, calling on researchers from across disciplines to address problems of global, national and regional significance. After receiving proposals from research teams from across UNM's campuses, Stokes chose three focuses for the UNM Grand Challenges: Sustainable Water Resources, Successful Aging, and Substance Use Disorders. She charged researchers with developing goals that enable multiple paths towards solutions and that are relevant across varied disciplines and communities.

In collaboration with the Board of Regents, she plans to continue solidifying relationships with key stakeholders to move the University's strategic plan forward. She also continues her success in hiring diverse and talented leaders from across the country, capitalizing on the unique opportunity to hire a Provost and EVP for Academic Affairs, Senior Vice President for Finance and Administration, and Vice President for Equity and Inclusion, all within her first 15 months at UNM.

A first-generation college graduate, Stokes earned a B.A. in psychology from Carson-Newman College in Jefferson City, Tennessee, and M.S. and Ph.D. degrees from the University of Georgia in industrial/organizational psychology. She is a fellow of the Association for Psychological Science, the American Psychological Association, and the Society for Industrial and Organizational Psychology.

Stokes is the first female president in UNM's 129-year history. Her husband, Dr. Jeff Younggren, is a forensic psychologist and a retired Colonel in the U.S. Army. They have four grandchildren, two boys living in Redondo Beach, California and two girls living in Seattle, Washington. They reside on campus at University House.



# EDDIE NUÑEZ ATHLETIC DIRECTOR

Eddie Nuñez enters his fourth year as UNM's Athletic Director, being named to the top post in athletics on August 31, 2017. Nuñez is UNM's 13th Athletic Director, dating back to 1911 when Ralph L. Hutchinson was named the school's first AD. He is just the third AD in the last 25 years, following Rudy Davalos, who served from 1992-2006, and Paul Krebs, who served from 2006 up until he announced his retirement on June 2, 2017.

"My number one priority at UNM is always going to be the student-athlete and making sure their experience offers the support and resources they need to achieve great things on and off the field of play. We are going to bring passion, transparency and energy

to everything we do here."

In his first three years with the Lobos, the department has enjoyed plenty of success stories. The 2019-20 academic year was one of great success as UNM's student-athletes set a host of records for grade point averages. Additionally, three programs were honored by the NCAA for APR public recognition, women's golf was the top academic program in the nation for a season straight year, and UNM led the Mountain West is scholar-athletes for an eighth straight year. The 2018-19 academic year saw four teams (women's soccer, women's cross country, men's golf and men's tennis) win Mountain West titles, and UNM picked up a national runner-up finish in women's cross country and its highest finish, fifth, in women's indoor track & field. The department also had a pair of individual national champions and five CoSIDA/Google Cloud Academic All-America selections.

Throughout it all, academic success has defined his tenure. Since becoming AD, 10 of UNM's 14 programs have set program GPA record, and 13 of 14 have turned in at least two top-5 semester GPAs. Additionally, GPA records for male, female and all student-athletes have been set twice. In the 2017-18 academic year, the Lobos had 65 degrees conferred to student-athletes, in 2018-19, 93 earned degrees and in 2019-20, 63 walked across the stage, including during a highly successful virtual graduation ceremony that had hundreds of live viewers.

In August of 2020, Nuñez was named to a 30-person working group by Lead1. The Working Group for Diversity, Equity, and Inclusion in College Sports will explore initiatives to strengthen senior leadership pipelines, expand professional development opportunities, influence legislation that supports underrepresented populations and recommend strategies of accountability. He is one of three sitting athletic directors to be named to the committee.

Since 2003, Nuñez has served in a variety of high-level administrative capacities at LSU, one of the nation's top athletic departments. Among his most recent specific duties, Nuñez has had sport oversight of LSU men's basketball and men's and women's tennis. He also has served as the department's liaison with LSU Sports Properties, the Tiger Athletic Foundation and University Licensing and Brand Management.

While he held seven positions and titles at LSU, the department has continually flourished. Under his guidance, LSU experienced of \$400 million in facility renovations and construction, and Nuñez led the renegotiations of a 10-year multi-media rights agreement with Outfront Media Sports.

Additionally, he oversaw the planning and management of the LSU Athletics Strategic Plan, Marketing and Promotions, Athletic Communications, Social and Digital Media, Creative Services, Video/Network Broadcast Services and all capital projects.

While he has made his mark collegiately at LSU, Nuñez began his career as a collegiate administrator at Vanderbilt University, where he was the Director of Game and Event Management. Additionally, he assisted in construction and planning of numerous facility upgrades.

A former college athlete, Nuñez played four years of basketball, starting at Miami-Dade Community College before transferring to the University of Florida, playing for Billy Donovan. He then spent two seasons as a graduate assistant under Donovan at Florida before being named an administrative assistant at Marquette in the men's basketball program.

A native of Miami, Florida, Nuñez received his Associate Degree in arts and architecture from Miami-Dade Community College, his Bachelor's Degree in Sports Management and Master's Degree in Sports Administration from the University of Florida. He is married to the former Jane Hess and the couple are proud parents of two daughters, Elizabeth and Anna.

\*\*BOARD OF REGENTS\*\*

Douglas Brown
President



Kimberly Rael Vice Presdient



Sandra Begay Treasurer



Robert Doughty



Melissa Henry



Marron Lee



**Robert Schwartz** 

### PRINT

### Albuquerque Journal

Randy Harrison, Sports Editor
Beat writer Steve Virgen (svirgen@abqjournal.com)
P.O. Drawer J

Albuquerque, NM 87103 Phone: (505) 823-3900

website: www.abqjournal.com

### Santa Fe New Mexican

FAX: (505) 823-3998

Will Webber (wwebber@sfnewmexican.com) 202 E. Marcy St.

Santa Fe, NM 87501 Phone: (505) 983-3303

### **Associated Press**

Glen Rosales (rosalesabq@aol.com) 5130 San Francisco NE, Suite A Albuquerque, NM 87109 Phone: (505) 822-9022 FAX: (505) 828-0310

### **Rio Rancho Observer**

Gary Herron (gherron@rrobserver.com)

1594 Sara Rd., Suite D Rio Rancho, NM 87124 Phone: (505) 892-8080 FAX: (505) 892-5719

### **Daily Lobo**

TBA, Sports Editor (sports@dailylobo.com) Marron Hall-UNM Albuquerque, NM 87131 Phone: (505) 277-7527 FAX: (505) 277-6228

website: www.dailylobo.com

### The Lobo Lair

Isabel Gonzalez (cgonzisabel@gmail.com)

### RADIO

### **Lobo Radio Network**

Robert Portnoy (play-by-play) unmlobosradio@yahoo.com Phone: (505) 307-6971 DonTrell Moore (analyst) dmoore 22@yahoo.com

### **KOB-AM (770 AM)**

500 4th St., NW Albuquerque, NM 87102-2102 Phone: (505) 767-6700 FAX: (505) 767-6711/6767 website: www.770kkob/com

### KNML/The Sports Animal (610 AM)

Jeff Siembieda - The Opening Drive (jeffrey.c.siembieda@espn.com)

J.J. Buck - The Opening Drive (jj.buck@cumulus.com)

Michael Carlyle - The Sports Bar (michael.carlyle@cumulus.com)

Mike Trujillo - The Sports Bar (mike.trujillo@cumulus.com)

500 4th St., NW

Albuquerque, NM 87102-2102

Phone: (505) 767-6700 FAX: (505) 767-6711

website: www.610thesportsanimal.com

### KQTM (101.7 FM) The TEAM

Joe O'Neill (joe@1017theteam.com) 4131 Barbara Loop SE, Ste 202 Rio Rancho, NM 87124 Phone: (505) 338-1414 www.1017theTeam.com

### KUNM (89.9 FM)

Onate Hall / 3rd Floor North Albuquerque, NM 87131 Phone: (505) 277-4806

### KDEF (1150 AM)

Henry Tafoya (originalgameface@gmail.com) 2900 Louisiana NE, Suite 250 Albuquerque, NM 87110 Phone: (505) 888-1150

FAX: (505) 899-1977

### TELEVISION

### KOB-TV (NBC, Channel 4)

Brandon Ortega (bortega@kob.com) Lee Faria (LFaria@kob.com) P.O. Box 1351 Albuquerque, NM 87103 Phone: (505) 764-2450

Phone: (505) 764-2450 FAX: (505) 764-2456 website: www.kobtv.com

### KRQE-TV (CBS, Channel 13)

Van Tate (van.tate@krqe.com)
Jared Chester (jared.chester@krqe.com)

Phone: (505) 767-9411 P.O. Box 1294

Albuquerque, NM 87125 Phone: (505) 764-9411 FAX: (505) 842-8483 website: www.krqe.com

### KOAT-TV (ABC, Channel 7)

No Sports Department P.O. Box 25982 Albuquerque, NM 87125 Phone: (505) 884-6330 FAX: (505) 884-6282 website: www.koat.com

### COVERAGE

### PRINT

Albuquerque's one daily newspaper is the *Albuquerque Journal*. It is the state's largest paper. The beat writer for football is Steve Virgen who enters his third year with The *Journal*. The *Journal* covers almost all practices and travels to away games as well.

The Lobos are also covered by the UNM student newspaper, *The Daily Lobo, The Santa Fe New Mexican*, the *Los Alamos Monitor* and other papers throughout the state along with several internet based news sites, including *The Lobo Lair, The Red Menace*, and *Enchantment Sports*.

### RADIO

Every New Mexico football game can be heard over the Lobo Radio Network anchored by 50,000-watt flagship station 770 KKOB-AM in Albuquerque. Additionally, UMM's games are now on 94.5 FM as well as the station simulcasts there.

Robert Portnoy is in his seventh year of handling the play-by-play while former Lobo DonTrell Moore returns for another full season as the color commentator.

### TELEUISION

As of press time, all eight games are slated for national broadcast.

Games will be nationally broadcast this season via FOX (either FS1 or FS2 - six games), CBS Sports Network (one game) and Spectrum out of Hawaii (one game.).

GoLobos.com will have information on viewing and broadcast information for each game.

# WWW.GOLOBOS.COM

THE OFFICIAL SITE OF NEW MEXICO ATHLETICS

GoLobos.com is the official web site for New Mexico Athletics and your leading resource for information on Lobo Football. Fans can find everything they need on GoLobos.com, including tickets, schedules and updates on any and everything involving Lobo Football. The 2020 season marks the first with WMT, UNM's web hosting company. Exciting features on the site include:

Video Clips on LOBO TV
Free Live Audio Streaming
Free Live Video Streaming of Selected Games
Printable and Downloadable Schedules
Live and Archived Press Conference Footage
Archives of the Lobo Coaches TV and Radio Shows
Purchase and Print Tickets Online
Lobos Photo Store
Live Stats
Media Guide and Game Notes



FACEBOOK.COM/NEWMEXICOLOBOS

TWITTER.COM/UNMLOBOS

INSTAGRAM.COM/UNMLOBOATHLETICS



### MEDIA

The University of New Mexico football team gets extensive media coverage on a daily basis from the Albuquerque Journal, Daily Lobo, numerous radio outlets, including flagship station 770 KKOB-AM, and two network television stations covering the beat.

### LOBOS ON THE RADIO

Every New Mexico game is broadcast over the 18-station Lobo Radio Network, spearheaded by flagship 770 KKOB-AM, at 50,000 watts one of the largest stations in America in terms of geographical penetration. KKOB is also simulcast on 94.5 FM, because it really is better on the FM. Fans outside of KKOB's listening audience can also receive the games over the Internet at www.GoLobos.com with UNM's free audio stream.

In addition to 770 KKOB, the Lobos can also be heard state-wide on the Lobo

Radio Network. The Lobo Radio Network currently consists of 18 stations in New Mexico, including:

	Call Letters	Freq
Albuquerque	KKOB-AM	770/94.5
Aztec	KLJH-FM	96.1
Bloomfield	KLJH-2	107.1
Farmington	KLJH-FM	107.1
Farmington	KLJH-FM	96.1
Farmington	KLJH-1	107.1
Gallup	KYVA-AM	1230
Gallup	KYVA-AM	94.9
Grants	KMIN-AM	980
Hobbs	KWMW-FM	105.1
Las Vegas	KBQL-FM	92.7
Mancos, CO	KLJH-FM	107.9
Pagosa Springs, CO	KLJH-FM	98.3
Santa Fe	KVSF-AM	1400
Ruidoso	KWMW-FM	99.1
Ruidoso	KRUI-AM	1490
Socorro	KYRN-FM	102.1
Window Rock, AZ	KLJH-FM	92.3

### LOBOS ON TELEVISION

Television trucks at UNM park below the West Press Box in the Stadium West parking lot. Workers for TV park in Baseball East or Baseball South lots, where UNM media also park.

The television broadcast center is located in the top level of the West Press Box, which is one of the best broadcast views in all of the West, with the scenic Sandia Mountains beyond the stadium.

### University of New Mexico Athletics Communications - Football Contact

Frank Mercogliano Asst A.D. of Communications (505) 410-4844 fmercog@unm.edu

Frank Mercogliano, Assistant Director of Communications fmercog@unm.edu - (505) 410-4844

Frank Mercogliano enters his seventh season as the primary media contact for Lobo Football and his 11th year overall at New Mexico. He previously has served as the men's basketball contact and at times has served as the contact for women's soccer, men's soccer, volleyball, men's and women's tennis and cross country, men's and women's indoor track and field, men's and women's outdoor track and field, women's basketball, baseball, skiing and swimming & diving. He also is the contact for the men's and women's tennis teams.

Overall, he is entering his 29th year in athletic communications, all as the lead director. He previously had stints at Belmont Abbey (1992-94), Augusta State (1994-98) and Idaho State (1998-2010). He has been married for 24 1/2 years to Melissa, and they have three daughters, Jessica, Kristina and Angela, and a son-in-law, Max.

Colleen J. Maloof Bldg. 1 University of New Mexico MSC04 2680 Albuquerque, NM 87131-0001

### THIS IS THE MOUNTAIN WEST

From its inception in 1999, the Mountain West has been committed to excellence in intercollegiate athletics, while promoting the academic missions of its member institutions. Progressive in its approach, the MW continues to cultivate opportunities for student-athletes to compete at the highest level while fostering academic achievement and sportsmanship. Now in its 22nd year, the MW has been assertive in its involvement with the NCAA governance structure and has taken a leadership role in the overall administration of intercollegiate athletics.

The Mountain West has marked several achievements during its first 21 years, most notably becoming the first to establish a sports television network dedicated solely to an intercollegiate athletic conference (The Mtn.). The Mountain West also was the first to experiment with the coaches' challenge in the college football instant replay system, and was the first non-automatic-qualifying BCS conference to participate in four BCS bowl games, winning three. In the inaugural year of the new College Football Playoff system,

Boise State earned the automatic slot into a New Year's Six bowl game as the highest-ranked champion from the Group of Five 5 conferences. The Broncos defeated then 10th-ranked Arizona 38-30 in the VIZIO Fiesta Bowl. In 2011-12, the Mountain West was among the first conferences to implement a league-wide state-of-theart basketball instant replay system.

Changes in the NCAA governance structure set the table for another Conference first, when two members of the MW Student-Athlete Advisory Committee (SAAC) were included in the June 2014 meeting of the Mountain West Board of Directors. New Mexico track and field athlete Kendall Spencer, the national chair of the 2014-15 NCAA Division I Student-Athlete Advisory Committee, and Air Force Academy volleyball player Emma Dridge joined the BOD members in this historic meeting to advance the discussion on student-athlete involvement in the NCAA and MW governance structure. For the last six academic years, MW student-athletes have participated in monthly membership calls and have joined MW administrators in the annual Joint Council Spring Meetings in Arizona.

The Mountain West is well-represented within the new NCAA governance structure, including individuals who were appointed to serve on committees tasked with managing the day-to-day business of Division I athletics. Kendall Spencer, the former chair of the DI Student-Athlete Advisory Committee and UNM track & field athlete, was the first student-athlete in the history of the organization to serve on the Division I Board.

Additionally, the Mountain West was the only conference to have the same member institution with No. 1 overall picks in both the NFL and NBA drafts in the same year (Utah's Alex Smith and Andrew Bogut, respectively in 2005). With UNLV's Anthony Bennett claiming the No. 1 pick in the 2013 NBA Draft, the Mountain West is one of three conferences to have multiple No. 1 NBA draft selections since 2000. Also, with San Diego State's Stephen Strasburg earning the No. 1 pick in the 2009 MLB Draft, the Mountain West is one of three conferences to have the No. 1 selection in each of the NFL, NBA and MLB drafts since the MW was founded in 1999.

The Mountain West is noted for its geographic diversity. Some of the most beautiful terrain and landscapes in the nation can be found within Mountain West boundaries, including the majestic Rocky Mountain range, which borders five MW institutions (Air Force, Boise State, Colorado State, New Mexico and Utah State). The high plains of Wyoming (elevation 7,220 feet – the highest Division I campus in the nation) contrast with the desert cities of Las Vegas and Reno, home to UNLV and Nevada, respectively, while Fresno State, San Diego State and San José State add a West coast influence with their locations in Central, Southern and Northern California. The inclusion of the Hawai'i football program extends the Mountain West footprint to the beautiful islands in the Pacific Ocean, while the addition of the women's soccer program at Colorado College gives the MW an additional presence in the Rocky Mountains.

### **HISTORY**

The Mountain West was conceived on May 26, 1998, when the presidents of eight institutions — Air Force, BYU, Colorado State, New Mexico, San Diego State, UNLV, Utah and Wyoming — decided to form a new NCAA Division I-A intercollegiate athletic conference. The split from a former 16-team conference re-established continuity and stability among the membership within the new league and signaled the continuation of its tradition-rich, long-standing athletic rivalries. Three of the MW's eight original members have been conference rivals since the 1960s (New Mexico, Wyoming and Colorado State), while San Diego State (1978) and Air Force (1980) were longtime members as well. UNLV and TCU entered the fold in 1996 and the Rebels continued as one of the original eight institutions that formed the MW in 1999. TCU re-joined the group with its first year of competition in the Mountain West in 2005-06. With conference realignment sweeping the nation in recent years, the MW has been proactive in addressing membership changes. Boise State University joined the Mountain West in 2011-12, followed by Fresno State and the University of Nevada on July 1, 2012. Also on July 1, 2012, the University of Hawai'i became a football-only member of the Conference. On July 1, 2013, the Mountain West further expanded when San José State University and Utah State University joined the Conference, bringing to 11 the number of full-time member institutions and 12 football-playing members. On July 1, 2014, the Colorado College women's soccer program became the first non-football affiliate member of the Mountain West, expanding that sport to 12 Conference participants.

When the Mountain West officially began operations on July 1, 1999, the new league had in place a seven-year contract with ESPN, giving the broadcast entity exclusive national television rights to MW football and men's basketball, and three-year agreements to send the league's football champion to the Liberty Bowl and a second team to the Las Vegas Bowl. Commissioner Thompson also arranged a third bowl tie-in each of the first three seasons (1999 Motor City, 2000 Silicon Valley, 2001 New Orleans) before securing a four-year deal with the Emerald Bowl in San Francisco in 2002.

Entering the 2020 season, the MW has nine (9) postseason opportunities, including a spot in a New Year's Six Bowl (highest ranked non-autonomous 5 champion), five (5) primary bowl positions with the Los Angeles Bowl, Famous Idaho Potato Bowl, New Mexico Bowl, NOVA® Home Loans Arizona Bowl and SoFi Hawai'i Bowl - and three (3) secondary positions.

An innovator in the postseason bowl structure, the MW engineered many "firsts," as league teams have participated in seven inaugural bowl games (2000 Silicon Valley, 2001 New Orleans, 2002 San Francisco (Emerald), 2005 Poinsettia, 2006 New Mexico, 2015 Arizona, 2015 Cure), as well as placing the first non-automatic-qualifying FBS team into a BCS bowl game with Utah's appearance in the 2005 Tostitos Fiesta Bowl and into the College Football Playoff (CFP) with Boise State's selection to the 2014 Tostitos Fiesta Bowl.

### **2019-20 IN REVIEW**

From the gridiron to the diamond, Mountain West teams enjoyed a strong year in 2019-20. In football, the seventh annual MW Football Championship Game took place on December 7, 2019, at Albertson's Stadium in Boise, Idaho. The Broncos, champions of the Mountain Division, hosted West Division champion Hawai'i with the Broncos claiming their third Conference title, 31-10.

For the sixth straight season, the Mountain West sent at least six teams into postseason bowl games. The league has earned 103 bowl bids since 1999 and holds a 56-46 (.549) all-time record (2018 First Responder Bowl between Boise State and Boston College was canceled due to weather). The 2019 bowl season marked the 12th consecutive year the MW sent at least five teams to bowls and the 16th time overall since the league's inception. The seven bowl participants marked the most since 2016 and tied for second-most all-time (eight in 2015).

San Diego State captured the Mountain West regular-season men's basketball title, while Utah State won the tournament championship for the second year in a row. The Aztecs finished the season as one of three teams in men's Division I hoops with just two losses. In addition, SDSU was the first program to reach 30 victories this year. San Diego State finished the campaign ranked No. 6 in both major polls and climbed as high as No. 4 during the 12th week of the season.

In women's basketball, Fresno State won its first outright Mountain West regular-season title with a 16-2 Conference record. Boise State won its fourth-con-

secutive Conference tournament title, defeating the Bulldogs to become the first program to win the league tournament four-straight seasons. The postseason in men's and women's basketball was canceled due to the COVID-19 pandemic.

In women's volleyball, Colorado State earned its 25th consecutive NCAA tournament appearance, while securing the programs 16th Mountain West title. The Rams concluded the season with an NCAA tournament loss in the opening round against South Carolina after posting a 29-2 record, including 18-0 in MW play. Boise State, UNLV and Wyoming all participated in the NIVC.

After back-to-back regular-season titles, Boise State earned its first MW title in women's soccer in 2019, as the Broncos made their second overall NCAA Tournament appearance and first since joining the MW.

In cross country, the New Mexico women's program won its 12-straight MW title, while the Utah State men's program earned its first Conference title. UNM junior Weini Kelati won the NCAA individual championship in the 6K, crossing the finish line in a time of 19:47.5 and with an impressive 9.6-second margin of victory.

During the indoor track season, a total of 17 All-American honors were earned by Mountain West student-athletes following the 2020 indoor season. For the second year in a row, Colorado State claimed the Mountain West Men's Indoor Track & Field Championship, while UNLV won the MW Women's Indoor Track & Field Championship. It marked the fourth MW championship for the Colorado State men's indoor track & field program and the second for the UNLV women's track & field program.

In women's swimming and diving, San Diego State won its second-consecutive Mountain West title and fifth overall, while nine MW student-athletes earned CSCAA All-American honors.

On March 12, the Mountain West Board of Directors canceled all spring sports competitions and MW championships due to the COVID-19 pandemic, ultimately shortening the seasons for baseball, men's and women's golf, softball, men's and women's tennis and outdoor track and field.

### **ACADEMIC CONSORTIUM**

From the outset, Mountain West member institutions have been committed to creating strong academic relationships, as well as athletic competition. To that end, the chief academic officers of each institution have explored academic exchange programs, library crossovers and shared research. In addition, the faculty athletics representatives routinely provide educational assistance and test-taking services for student-athletes visiting from fellow member institutions for competition.

### **OPPORTUNITY**

The Mountain West provides a first-class athletic and academic experience for more than 5,100 student-athletes each year. Over the past 21 years, 43 Mountain West student-athletes have earned NCAA Postgraduate Scholarships, and since the league's inception in 1999, an additional 41 student-athletes have been named MW Scholar-Athlete of the Year and awarded league-sponsored postgraduate scholarships. Four Mountain West student-athletes have earned distinction as Rhodes Scholars (Jessica Mellinger, Wyoming, and Delavane Diaz, Brittany Morreale and Rebecca Esselstein, Air Force).

Conference student-athletes are also given a voice regarding pertinent issues within the MW and NCAA governance structure through representation on the Student-Athlete Advisory Committee (SAAC). The Mountain West SAAC is comprised of 24 members (22 student-athlete representatives, the MW representative to the Division I National SAAC and one faculty athletics representative). The committee reviews and reacts to legislation and to other topics referred by the Conference constituent groups or committees related to the student-athlete experience. Since the inclusion of two SAAC members at the June 2014 meeting of the MW Board of Directors, the Conference maintains its commitment to the participation of student-athletes in its governance structure, which is consistent with the Mountain West's focus on enhancing the student-athlete experience.

### **ACHIEVEMENT**

The MW has produced 1,545 All-America selections among its 18 sponsored sports (men's swimming was discontinued as a Conference sport following the 2010-11 season) in the last 20 years, including a league-record 103 All-America honorees in 2016-17. A total of 208 MW student-athletes have also earned Academic All-America accolades in that span. The Mountain West has sent at least 25 teams to NCAA postseason events in each of the past 21 years, capturing five team national championships in women's cross country and producing 50 individual national champions in the sports of men's golf, men's cross country, women's diving, and men's and women's indoor track & field and outdoor track & field.

Mountain West members have participated in 103 bowl games under the league umbrella, including four appearances in BCS games and one CFP game. The MW has earned 84 postseason bids in men's basketball, with six Sweet 16 appearances, as well as three NIT Final Four berths. MW women's basketball has tallied 81 postseason slots, including 38 NCAA bids, five Sweet 16 appearances and one Elite Eight berth since 2000. Wyoming won the MW's first WNIT championship in 2007 with a win over Wisconsin. In women's volleyball, the MW has had 44 NCAA bids with nine Sweet 16 berths and one Elite Eight appearance. Women's soccer has earned 34 NCAA bids since 1999, with two Sweet 16 berths and one Elite Eight appearance. Mountain West men's golf has sent at least three teams to the NCAA Men's Golf Regionals in each of its 20 years, while women's golf has had at least three teams participate in NCAA Regionals 15 of the last 20 years.

### **SPORTSMANSHIP**

Named a Sports Ethics Fellow by the Institute for International Sport in 1998, Commissioner Thompson has been a driving force for sportsmanship within intercollegiate athletics. As part of its continuing growth and development, the Mountain West implemented an extensive Sportsmanship Initiative, endorsed by both the MW Joint Council and MW Board of Directors. The program is made up of several elements, which are both practical and philosophical in nature. While the MW has significant penalties in place to deal with violations, the Sportsmanship Initiative is primarily promotional and educational in nature. The goal is to develop an environment that fosters appropriate behavior from all Conference constituencies.





# 2020 SCHEDULE



<u>Date</u> <u>Opponent</u>

10/24 °at Colorado State (FS2)

10/51 "San Jose State (FS1)

11/7 °at Hawaffi (Spectrum)

TI/IA "Neverth (FSI or FS2)

11/20 °at Afr Force (FS1)

11/26 °at Utah State (FS1)

12/5 Wyoming (CES Sports Network)

12/12 "Fresmo State (FSI or FS2)

odenotes Mountain Westgame Red denotes home game at University Stadium (39,224)

Elack denotes away game Came times are Mountain time and subject to change **Tilme** 

5 pm

7 pm

mg of

TEA

7830 pm

TEA

5 pm

TEA