

NOTE

Abelmoschus manihot var. *pungens* (Roxburgh) Hochreutiner (Malvaceae), A Newly Naturalized Plant in Taiwan

Szu-I Hsieh^(1,5*), Chi-Te Lee⁽²⁾, Chong-Sheng Leou⁽³⁾, Jin-Hua Wu⁽²⁾ and Ching-Long Yeh⁽⁴⁾

- 1. National Taichung Agricultural Senior High School, 283, Taichung Rd., Taichung City, 401, Taiwan.
- 2. Nantou Forest District Office, Forest Bureau, 456, Shiguan Rd., Caotun Town, Nantou County, 542, Taiwan.
- 3. Retiree of Experimental Forest of National Taiwan University, 4-5, Hsiaping Rd., Chushan Town, Nantou County, 557, Taiwan
- 4. Department of Forestry, National Pingtung University of Science and Technology, 1, Shuefu Rd., Neipu Township, Pingtung County, 912, Taiwan.
- 5. Graduate Institute of Bioresources, National Pingtung University of Science and Technology, 1, Shuefu Rd., Neipu Township, Pingtung County, 912, Taiwan.
- * Corresponding author. Email: silyvia0227@gmail.com

(Manuscript received 22 August 2012; accepted 19 November 2012)

ABSTRACT: Abelmoschus manihot var. pungens (Roxburgh) Hochreutiner is naturalized in abandoned land of central Taiwan. The distinguished characteristics of A. manihot var. pungens include the ovate-lanceolate epicalyx lobes, distinct prickly hairs all over the plant, and even over the margins of its epicalyx lobes. Descriptions, line drawings and photos of this species are provided.

KEY WORDS: Abelmoschus manihot var. pungens, Malvaceae, newly naturalized, Taiwan.

INTRODUCTION

The genus Abelmoschus Medikus comprises about 15 species distributed in tropical and subtropical regions in Eastern Hemisphere (Tang et al., 2007). One of the species, A. manihot, is a cultigen with a wide distribution. It is a traditional vegetable in Melanesia, but had also been introduced into other continents, either as a vegetable or as an ornamental (Preston, 1998). A. manihot was introduced from Janpan to Taiwan in 1911 (Chen and Hu, 1976). Ying (1992) mentioned it is native to China and was introduced to Taiwan during 1970-1980, generally cultivated at gardens, yet sometimes escaped. A. manihot can be recognized as two varieties: A. manihot var. manihot (L.) Medikus and A. manihot var. pungens (Roxburgh) Hochreutiner (Preston, 1998; Tang et al., 2007). A. manihot var. manihot can be recognized by having stems devoid of prickly hairs and some of pedicels with prickly hairs (Preston, 1998; Tang et al., 2007). By contrast, A. manihot var. pungens has conspicuous prickly hairs throughout the plant, including its margins of epicalyx lobes (Preston, 1998; Tang et al., 2007).

Recently, A. manihot var. pungens has been found in central Taiwan during our field research. We considered this species to be naturalized based on the fact that its population has survived in abandoned fields and reproduced without continued human efforts. As we know, there are at least three recorded localities of this species. The newly naturalized species to Taiwan is

described and illustrated below.

TAXONOMIC TREATMENTS

Abelmoschus manihot var. pungens (Roxburgh) Hochreutiner, Candollea 2: 87. 1924; Tang et al. in Wu & Raven, Fl. China 12: 283–285 2007.

剛毛黃蜀葵 Figs. 1 & 3

Hibiscus pungens Roxburgh, Fl. Ind. 3: 213. 1832.

Annual or perennial erect herbs, up to 2 m tall. Stems long hispid, prickly hairs 1–4 mm long. Leaves chartaceous, orbicular in outline, leaf blade palmately 5-7-lobed, 15-25 cm in diameter, lobes linear or rarely linear-lanceolate, 8-18 cm long, 0.8-1.2 cm wide, sparsely hispid on both surfaces, entire or minutely toothed or wavy at margins; stipules 2 on each side of petiole, 8-13 mm long; petiole 8-18 cm long, nearly terete in cross section, very sparsely hispid. Flowers solitary axillary, subapical and forming terminal raceme, subtended leaf becoming bract-like toward distal apex; pedicel 2-3 cm long, densely hispid. Epicalyx lobes 4–5, rarely 6, ovate-lanceolate, 2.8–3 cm long, 1-1.6 cm wide, long hispid on surface and along margins, glabrous inside. Calyx spathe-like, minutely 5-toothed at apex, 3.5-4 cm long, puberulent, splitting deeply at one side, unsplitting or shallowly splitting at another side at flower opening, caduceus at fruiting. Corolla yellow with black-purple center, 10-11.5 cm in



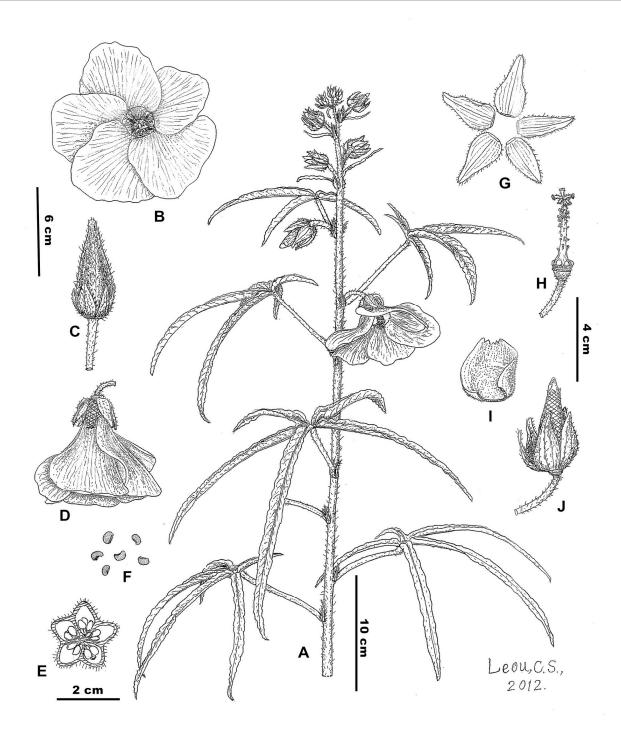
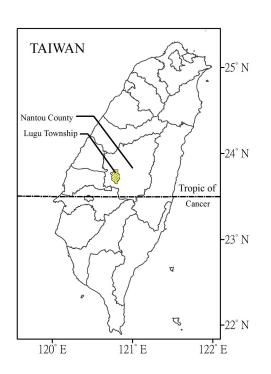


Fig. 1. Abelmoschus manihot var. pungens (Roxburgh) Hochreutiner. A: Flower branch. B: Flower, face view. C: Capsule. D: Flower in wilted side view, calyx being hatched. E: Capsule, cross-section. F: Seeds. G: Epicalyx, inside. H: Stamen, pistil and receptacle. I: Calyx, inside. J: Flower bud, side view, calyx being hatched.

diameter. Staminate tube 3 cm long, glabrous, 5-toothed at apex; anthers nearly sessile or shortly stalked, free part of filament 0.5–2 mm long. Pistil 3.5 cm long, 5-parted at apex, connate below, free part of style

reflexed, 4–6 mm long, black-purple, more or less clavate, triangular in cross-section hirsute at lower surfaces; stigma flat; ovary conical, minutely pubescent, 7 mm in diameter, 10 mm tall, 5-celled. Capsule





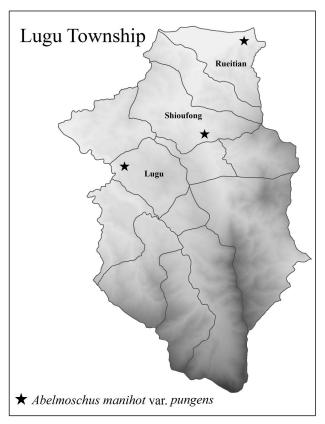


Fig. 2. Distribution of Abelmoschus manihot var. pungens (Roxburgh) Hochreutiner in Taiwan.

ovoid-ellipsoid, 5–7 cm long, 2.2–2.6 cm wide, hirsute. Seeds many, reniform, 3.3–3.6 mm long, black, with several concentric lines of hairs.

Specimens examined: TAIWAN, Nantou County, Lugu Township, Shioufong Village, 19 Jun. 2012, *C.T. Lee* 013 (PPI); Lugu Village, 21 Jun. 2012, *C.T. Lee* 014 (PPI); Rueitian Village,16 Jul. 2012, *C.T. Lee* 017 (PPI).

Distribution: *A. manihot* var. *pungens* occurs in China, India, Nepal, Philippines, and North Thailand (Preston, 1998; Tang *et al.*, 2007). In Taiwan, *A. manihot* var. *pungens* occurs in Nantou County. It is found on streamsides and abandoned land.

Notes: Compared to the data recorded from *A. manihot* var. *pungens* found elsewhere, the species in central Taiwan has linear or rarely linear-lanceolate leave lobes and each kind of the lobes are entire or minutely toothed or wavy at margins. However, in our research, the leave lobes differ from those, recorded by Roxburgh in 1832, which are always deeply serrate-dentate.

Ying (1992) have described A. manihot. According to the Fig. 1128, it should be A. manihot var. manihot. Lu et al. (2006) have described A. manihot, too. Based on the photo of the species (p.174) with linear-lanceolate epicalyx lobes, the species should be A. moschatus. Both of the studies recognized A. manihot

as a cultivated species in Taiwan.

To sum up, there are five species of *Abelmoschus*, including *A. manihot* var. *pungens*, have been recorded in Taiwan (Chang, 1993; Chao, 2005; Ying, 1992; Lu *et al.*, 2006).

Key to Abelmoschus species in Taiwan

ACKNOWLEDGEMENTS

We do appreciate to Ms. Fang-Ting Liu and Hsiao-Yun Chang of National Taichung Agricultural Senior High School








Fig. 3. Photographs of *Abelmoschus manihot* var. *pungens* (Roxburgh) Hochreutiner. A: Flowering plant. B: Stem and epicalyx have prickly hairs. C: Flower. D: Epicalyx lobes, oblong-lanceolate. E: Matured capsule. F: Seeds in the capsule.



for their assistance with the revision of our English writing. This study was supported by the Fourth National Forest Resource Inventory from the Forestry Bureau.

LITERATURE CITED

- Chang, C.-E. 1993. *Abelmoschus*. In: Huang, T. C. *et al.* (eds.) Flora of Taiwan, 2nd ed. **3**: 737–739. Editorial Committee of the Flora of Taiwan, Taipei, Taiwan.
- Chao, J.-T. 2005. Invasive and Alien species in Taiwan. Taiwan Forestry Research Institute, Taipei, Taiwan. pp. 88.
- Chen, T.-S. and T.-W. Hu 1976. A list of exotic ornamental plants in Taiwan. Chuan Liu Publishers. Taipei, Taiwan. pp. 152.
- Lu, F.-Y., C.-H. Ou, Y.-C. Chen, Y.-S Chi, K.-C. Lu and Y.-H. Tseng. 2006 Tree of Taiwan, vol. 2. Published by the author, Taichung, Taiwan. pp. 173–174.

- Preston, S. R. 1998. Aibika / Bele. Abelmoschus manihot (L.)
 Medik. Promoting the conservation and use of underutilized and neglected crops. 24. Institute of Plant Genetics and Crop Plant Research, Gatersleben/International Plant Genetic Resources Institute, Rome, Italy. pp. 8–42.
- Roxburgh, W. 1832. Flora Indica; or descriptions of Indian plants. Serampore. Printed for W. Thacker & Co., Calcutta, and for Parbury, Allen & Co., London, UK. Vol. 3: 213.
- Tang, Y., M. G. Gilbert and L. J. Dorr. 2007. Abelmoschus.
 In: Wu, Z. Y. et al. (eds.) Flora of China 12: 283–285.
 Science Press, Beijing & Missouri Botanical Garden Press, St. Louis.
- Ying, S.-S. 1992. Coloured Illustrated Flora of Taiwan, vol. 4. Published by the author, Taipei, Taiwan. pp. 494–500.

錦葵科新歸化植物-剛毛黃蜀葵

謝思怡(1,5*)、李祈德(2)、柳重勝(3)、吳進華(2)、葉慶龍(4)

- 1. 國立臺中高級農業職業學校森林科,401臺中市臺中路 283號,臺灣。
- 2. 行政院農業委員會林務局南投林區管理處,542 南投縣草屯鎮史館路 456 號,臺灣。
- 3. 臺灣大學實驗林管理處退休研究人員,557 南投縣竹山鎮下坪路 4-5 號,臺灣。
- 4. 國立屏東科技大學森林系,912 屏東縣內埔鄉老埤村學府路1號,臺灣。
- 5. 國立屏東科技大學生物資源研究所,912 屏東縣內埔鄉老埤村學府路1號,臺灣。
- * 通信作者。Email: silyvia0227@gmail.com

(收稿日期:2012年8月22日;接受日期:2012年11月19日)

摘要:剛毛黃蜀葵(錦葵科),近期於臺灣中部之野地被發現,為臺灣新歸化植物。本種 辨識特徵為總苞片為卵狀披針形,全株及總苞片均密被剛毛。本文提供該種植物的形態描述、手繪圖及彩色照片供鑑定之用。

關鍵詞:剛毛黃蜀葵、錦葵科、新歸化、臺灣。