# Eastern Pipistrelle (*Perimyotis subflavus*) Species Guidance

Also known as: Tri-colored bat and formerly *Pipistrellus subflavus* Family: Vespertilionidae – the evening bats

State Status: <u>Threatened</u>

State Rank: S1S3

Federal Status: None

Global Rank: G3

Wildlife Action Plan Area of Importance Score: None



Range of eastern pipistrelle in Wisconsin. Source: WI Bat Program 2012



Dave Redell, Wisconsin DNR

# **Species Information**

**General Description:** The eastern pipistrelle is Wisconsin's smallest bat, and weighs just four to eight grams (0.1 - 0.3 oz; Kurta 1995). This species has a forearm length of 32-36 mm (1.3-1.4 in) and a total length of seven to eight centimeters (2.8-3.1 in; Kurta 1995). Total wingspread is 21-26 cm (8.3-10.2 in; Barbour and Davis 1969). Fur color ranges from golden brown to reddish brown. The eastern pipistrelle has black forearms that contrast with the red membrane of the wing. The dorsal guard hairs have a distinct tricolored appearance – dark at base, yellowish in middle and dark at the tip – that give the bat a harlequin appearance.

**Similar Species:** The eastern pipistrelle may be confused from a distance with Wisconsin's *Myotis* species, the little brown bat (*Myotis lucifugus*) and northern long-eared bat (*Myotis septentrionalis*), because of its similar size and coloring. However, it is readily distinguished at close range by its distinct tri-colored fur and harlequin appearance (Barbour and Davis 1969). The eastern pipistrelle and the *Myotis* species can sometimes be confused during hibernaculum surveys because the two species appear similar from a distance. The eastern pipistrelle can be identified by its tan or sandy coloring, and also by its heart-shaped face and ears compared to the dark brown fur and linear face and ears of the little brown bat (see Fig. 1). The eastern pipistrelle can also be identified by its echolocation call (see Fig. 2), but the eastern red bat (*Lasiurus borealis*) shares similar call characteristics, and only trained individuals should positively identify bat species through echolocation calls.



Figure 1. Eastern pipistrelle (top) and little brown bat (bottom) hibernating together. The eastern pipistrelle has lighter fur and a heart-shaped face. Heather Kaarakka, Wisconsin DNR

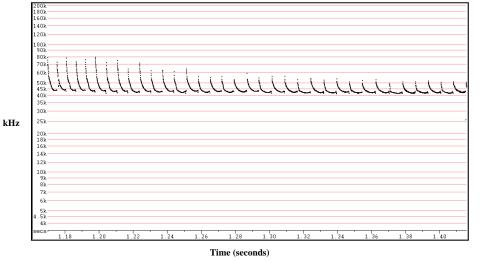
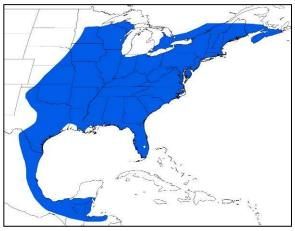


Figure 2. The eastern pipistrelle produces a high-trequency call, the hook of which hovers almost exclusively at 42 kHz. Each call in the pass has a distinct hook at the base during the search phase of the pass. This pattern is similar to that of the eastern red bat.

Associated Species: Eastern pipistrelle predators include owls, hawks, occasionally snakes, and raccoons (*Procyon lotor*). As many as 13 feral cats have also been observed congregating at a mine entrance at dusk to prey upon bats as they leave the hibernaculum (D. Redell pers. obs.). Eastern pipistrelles often share hibernacula with other bat species such as the little brown bat, the northern long-eared bat, the Indiana bat (*Myotis sodali*) and the big brown bat (*Eptesicus fuscus*), but the eastern pipistrelle will rarely, if ever, form hibernating clusters with other species. Eastern pipistrelles forage with other bat species, but there is no evidence of direct competition between species.

**State Distribution and Abundance:** Eastern pipistrelles are primarily found in the western half of the state, possibly because the Great Lakes create a cold landscape (Jackson 1961, Kurta 1995, WDNR 2013), but hibernaculum surveys show hibernating tri-colored bats in Door County and northeastern Wisconsin (WI Bat Program 2011). Eastern pipistrelles are not a common species in Wisconsin (Kurta 1995).

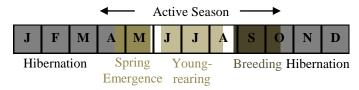


Global distribution of the eastern pipistrelle. (BCI 2012)

**Global Distribution and Abundance:** The eastern pipistrelle was a common species in North America before white-nose syndrome (see "Threats" section). It ranges from northern United States into Florida and Central America. It is absent from the western portion of the United States (BCI 2012), and is in severe decline in the northeastern US and adjacent areas in Canada.

**Diet:** The eastern pipistrelle is a generalist insectivorous bat. Diet consists mainly of small beetles (*Coleoptera*), wasps (*Hymenoptera*), flies (*Diptera*) and moths (*Lepidoptera*; Fujita and Kunz 1984). Eastern pipistrelles use echolocation to locate capture prey most commonly while in flight.

**Reproductive Cycle:** The eatern pipistrelle's reproductive cycle begins when fertilization occurs in spring with sperm stored by the female over winter (Fujita and Kunz 1984). Reproductive female bats exit hibernacula in late spring and usually roost alone, or rarely with other female eastern pipistrelles. Gestation period is around 45-50 days (Wimsatt 1945). Females give birth to usually two pups in late June and early July (Fujita and Kunz 1984). The pups are left at the roost nightly while the mother goes out to forage, and they mature after about three weeks. After pups become volant (able to fly), the bats work their way to hibernacula where mating occurs in late summer through fall. Females and males do not reach sexual maturity until the following fall (Fujita and Kunz 1984).



**Ecology:** In Wisconsin, eastern pipistrelles leave hibernacula in late April and early May, and make short migrations to summer roosting sites. Reproductive females roost alone or may form small maternity colonies of up to 30 bats in trees, buildings, and rock crevices (Whitaker 1998). Birthing dates for eastern pipistrelles are from mid-June through July, although some regional variation exists within the state. Maternity colonies disperse in late July and August, and both males and females make their way to winter hibernacula. The eatern pipistrelle is long lived for its size, and lives up to seven and eight years in most cases, and males generally live longer than females (Barbour and Davis 1969). Eastern pipistrelles are among the earliest bats to feed in the evening and have a characteristic slow, erratic flight pattern (Fujita and Kunz 1984) that sometimes causes these small-sized bats to be mistaken for moths.

Eastern pipistrelles typically hibernate alone, rather than in clusters like other cave bat species, and the association shown in figure 1 is unusual. They prefer to hang from the walls of the cave rather than from the ceiling, and in deeper and warmer parts of the site than other cave hibernating bats (Fujita and Kunz 1984). More research is needed on eastern pipistrelles' basic life history and behavior.

### Natural Community Associations: (WDNR 2005 and WDNR 2009)

Many bat species are associated more with structural features within natural communities than with any particular natural community or group of natural communities (see "Habitat" section). However, additional research may reveal new information regarding bat species' natural community requirements.

Significant: none Moderate: none Minimal: none **Habitat:** Eastern pipistrelle habitat use changes over the course of the year, and varies based on sex and reproductive status. Reproductive females often use different summer habitat than males and non-reproductive females.

*Summer:* Male and non-reproductive female eastern pipistrelles are solitary and roost in the foliage of deciduous trees (Fujita and Kunz 1984), where they disguise themselves as leaves for protection from predators. Reproductive female eastern pipistrelles may occasionally use human-made structures such as barns for maternity colonies, but they also normally choose to roost in clusters of oak and maple leaves (Fujita and Kunz 1984, Perry and Thill 2007). Both sexes appear to prefer to roost in dead and live leaf clusters on oak trees (*Quercus*) of upland, mature forests (> 50 years) (Veilleux et al 2003, Perry and Thill 2007). Year-to-year site fidelity may be high for females of this species, but bats often switch roost trees over the course of the summer (Perry and Thill 2007). Eastern pipistrelles use caves, mines and rock crevices as summer night roosts (Barbour and Davis 1969). Foraging habitats of the eastern pipistrelle include waterways, along forest edges and in forest canopies (Fujita and Kunz 1984). More information is needed to more fully describe eastern pipistrelle foraging habitats and summer roosting in Wisconsin.



Eastern pipistrelle summer roosting habitat: Oak savanna with numerous foliage roosting opportunities (left; Ryan O'Connor, Wisconsin DNR) and southern dry mesic white oak forest (right; Andy Clark, Wisconsin DNR).

Edge habitat (transition zone between two types of vegetation) is important for eastern pipistrelles as they migrate and forage. When bats migrate from wintering caves to summer habitat, or commute from roosts to feeding grounds, they move through the landscape in a manner that protects them from wind and predators. Instead of flying the shortest distance across a field, for instance, bats will take longer routes that follow edge habitat. In addition to offering protection, this behavior may also allow bats more feeding opportunities because food is more abundant around edge habitat (Limpens and Kapteyn 1991). Commuting along edge habitat may assist the bats with navigation and orientation through use of linear edges as landmarks (Verboom and Huitema 1997).

Home range: Little is known about tri-colored bat home range and daily movement, and more research is needed.

*Winter:* Eastern pipistrelles overwinter deep in caves and abandoned mines by hanging on walls where temperatures remain relatively constant (Fujita and Kunz 1984). They tend to hibernate alone rather than in clusters like bats of other species (Fujita and Kunz 1984).



Hibernating eastern pipistrelles in sites in southwestern WI: Eastern pipistrelle hibernating on a wall with water condensation on its fur (left) and in a room of a cave (right). Heather Kaarakka, Wisconsin DNR

More research is needed to determine summer roosting and foraging habitats as well as home range.

**Threats:** Lack of information on bat species' basic ecology is one of the greatest threats to bat conservation in Wisconsin. The eastern pipistrelle faces two emerging threats, and several ongoing threats. White-nose syndrome (WNS) was discovered in 2006 in a hibernaculum in New York State, and appears as a white, powdery substance on the bat's face and body. White-nose syndrome has spread rapidly since 2007 to other hibernacula in neighboring states (USFWS 2012). Infected tri-colored bat hibernacula in New York and surrounding states have experienced mortality rates of over 90%. White-nose syndrome has been called the "most precipitous wildlife decline in the past century in North America" (BCI 2009), and is caused by a fungus called *Geomyces destructans* (Lorch et al. 2011). This fungus grows best in the cool, wet conditions of hibernacula (Verant et al. 2012). Mortality from the fungus appears to come from increased arousals during torpor, which depletes bats' fat reserves and causes starvation (Reeder et al 2012) and dehydration (Cryan et al. 2010). For up to date WNS information, see the USFWS WNS website and the USGS National Wildlife Health Center website (see *Additional Information*). Neither the fungus nor the disease has been found in Wisconsin as of this writing. Cave-hibernating bats, including the tri-colored bat, should be monitored closely for any indication of WNS; the Wisconsin Bat Program conducts WNS surveillance and monitoring in the state.

Wind power is another emerging threat to bats – wind turbines have been shown to fatally impact all bat species in Wisconsin (Johnson 2003, Arnett et al. 2008). Wind-turbine blades cause mortality through direct impact or through the pressure differential caused by the motion of the spinning blades. This pressure differential causes a bat's lungs to fill with fluid as it flies near the spinning blades, and this phenomenon (known as barotrauma) kills the bat instantly (Baerwald et. al. 2008). More research is under way to better understand bat wind-turbine vulnerabilities, but current studies suggest that bats face the greatest risk during migration from summer foraging sites to wintering grounds (tree bats) or hibernacula (cave bats) (Johnson 2003, Kunz et al. 2007). Research is needed on all Wisconsin bat species to better understand wind-turbine mortality in the state and the long term population impacts of turbine-related deaths.

Eastern pipistrelles also face the ongoing threat of habitat degradation. Habitat degradation is caused by increased agricultural, industrial, and household pesticide use, and it has negative effects on bats through direct exposure and through dietary accumulation (O'Shea et al. 2001). Pesticides are a threat to many taxa, but bats may be more vulnerable than other small mammals due to certain life characteristics (Shore et al. 1996, O'Shea et al. 2001). Bats' longevity and high trophic level means pesticides can concentrate in their body fat (Clark and Prouty 1977, Clark 1988). Even after pesticide exposure ceases, residues can be passed on to nursing young (Clark 1988). Bat species that migrate long distances may be more affected because pesticide residues become increasingly concentrated in the brain tissue as fat reserves are depleted during long-distance flights. This concentration can lead to convulsions and even death (Geluso et al. 1976, Clark 1978).

Eastern pipistrelles also face the ongoing threat of hibernaculum disturbance from humans entering hibernacula in winter and waking bats from torpor. Bats in torpor reduce their metabolism and body temperature to low levels that require less energy than being fully awake. Interrupting torpor costs energy; for example a little brown bat uses up to 100 mg of fat reserves waking and the returning to torpor (and more if the bat starts flying), or the energetic equivalent of up to 67 days of torpor (Thomas et al. 1990, Thomas 1992). This loss clearly represents a large percentage of total body weight of the bat, and repeated arousals may cause bats to run out of energy reserves before spring arrives and therefore starve in the hibernaculum or die from the elements if they seek food outside (Thomas 1995).

**Climate Change Impacts:** The effects of climate change on the tri-colored bat are unclear. Predictions suggest a northward expansion in the ranges of all cave-bat species, in pursuit of optimal hibernation (Humphries et al. 2002, USFWS 2007). This prediction assumes an abundance of suitable caves and other hibernaculum structures further north, but this assumption may not hold for karst-free regions at higher latitudes. Bat species may adapt by reducing torpor depth and duration during winter if prey insect species are available for more of the year (Weller et al. 2009), but bats' adaptive capacities in this regard may be limited and are not well known. Shifts in prey insect emergence may also cause mismatches with bat emergence and cause food shortages in the spring or fall.

**Survey Guidelines:** Persons handling eastern pipistrelles must possess a valid <u>Endangered and Threatened Species Permit</u>. If surveys are being conducted for regulatory purposes, survey protocols and surveyor qualifications must first be approved by the Endangered Resources Review Program (see *Contact Information*).

Acoustic surveys, which should be done by trained individuals, are performed for all Wisconsin bat species in spring, summer and fall, and are used to determine presence/absence, phenology, and distribution around the state. The Wisconsin Bat Program's eventual goal is to use acoustic survey data to determine bat population trends in Wisconsin. In summer, eastern pipistrelles are found in southern and western portions of the state and surveys can be conducted wherever suitable habitat exists. Acoustic recording systems that detect echolocation calls can survey bats as they fly through an area. The bat detection system detects and records these acoustic signals as bats fly by, and records the date and time of each encounter. The Wisconsin Bat Program currently uses broadband frequency division ultrasound detection equipment with a PDA (Personal Data Assistant) and a Global Positioning System. Start acoustic surveys half an hour after sunset, but only if the daytime temperature exceeds 50° F, and conduct the survey for at least one hour. There are three seasons for acoustic surveys: spring (April and May), summer (June and July), and fall (August and September). Acoustic surveys record bat passes, which can then be identified to species by trained individuals. These surveys could be used by land managers to create inventories of species distribution and relative abundance. Visit the <u>Wisconsin Bat Program website</u> for additional information.

Wisconsin DNR also conducts a roost monitoring program to determine abundance of bats roosting in buildings and bat houses. People with bat houses or other roost sites identify species and count bats over the summer at night as bats leave the roost. People who find a bat roost while doing surveys should contact the <u>Wisconsin Bat Program</u> to report the information.

Eastern pipistrelles roost in tree foliage, but such roosts are hard to locate in practice and more information is needed to determine tricolored bats' roost preference and conditions of roost trees in Wisconsin. Suspected roost trees (see "Habitat" section above) may be identified by sitting at the tree site at dusk and watching for emergence or looking for evidence of bats such as buildup of guano. Known roost trees are of particular importance for both conservation and research purposes and should be avoided. People who find roost trees should contact the <u>Wisconsin Bat Program</u> to report the information.

Summarize results, including survey dates, times, weather conditions, number of detections, detection locations, and behavioral data and submit via the WDNR online report: <<u>http://dnr.wi.gov</u>, keyword "rare animal field report form">.

# **Management Guidelines**

The following guidelines typically describe actions that will help maintain or enhance habitat for the species. These actions are not mandatory unless required by a permit, authorization or approval.

## Summer Management

Summer roost (see "Habitat" section) availability may limit eastern pipistrelle population levels (Fenton & Barclay, 1980), and therefore current summer roost sites should be protected and managed. Eastern pipistrelles choose sites based on conditions that can be found in foliage of specific tree species. Bats also appear to choose natural roosting sites based on the maturity of the forest. In particular, eastern pipistrelles are found roosting in mature stands significantly more often than in younger stands, presumably because old growth oak provide more roosting opportunities as the branches break and fold down (Veilleux et al. 2003, Perry and Thill 2007). Protection and management of old stands of forest may be the best way to encourage eastern pipistrelles to use an area. Forestry management practices that reduce clutter within the forest, such as thinning and burning, and increase edge habitat can encourage eastern pipistrelles to forage and roost (Duchamp et al. 2007). Linear corridors are important for bat commuting, and forests may be managed such that suitable foraging habitat is connected by corridors; this may include managing edge habitat along roads, logging trails and riparian corridors. Land managers should also make an effort to reduce or eliminate burdock (*Arctium minus*), an exotic weed that produces seeds that trap bats and cause death from exposure.

Special consideration should be given to protecting dead and dying oak trees, especially those near known roost locations, particularly from June 1 through August 15 while bats may have pups at the roost.

Woodland seasonal pools may be important foraging and water sources for the eastern pipistrelle and other Wisconsin bat species because they provide areas for feeding and drinking in an otherwise closed-canopy forest (Francl 2008). Pool size and depth do not appear to determine usage by eastern pipistrelles; instead the presence of an opening in the forest is enough to encourage foraging and drinking (Francl 2008).

### Fall Management

During fall swarm, large proportions of Wisconsin's cave bat population gather near entrances of the state's hibernacula (see "Habitat" section above), and become concentrated and vulnerable to direct impacts. To avoid disturbance during crucial life history events, management activities such as logging and use of heavy machinery within 0.25 miles of hibernacula entrances should be avoided during fall swarm (August 15-October 15) or during spring emergence (April 1-May 15) because bats may use surrounding area for roosting during those time periods (USFWS 2007).

### Winter Management

Little is known about how eastern pipistrelles choose hibernation sites, but suitable Wisconsin hibernacula typically have steady temperatures between 4° C and 12° C (39-53° F), high humidity, and no human disturbance. Artificial sites that can mimic this environment may provide suitable hibernacula. Artificial hibernacula include bunkers, food storage-caves and basements. Contact the Wisconsin Bat Program to inquire about developing artificial hibernacula.

Natural hibernacula can also be managed to encourage bat use. For example, closing but not sealing the entrance to an abandoned mine not only buffers temperature and humidity, it also reduces disturbance from humans and predators. Eliminating disturbance from humans, except for WNS surveillance, is the best management activity for natural cave hibernacula. Contact the <u>Wisconsin Bat</u> <u>Program</u> for more information about managing bat hibernacula.

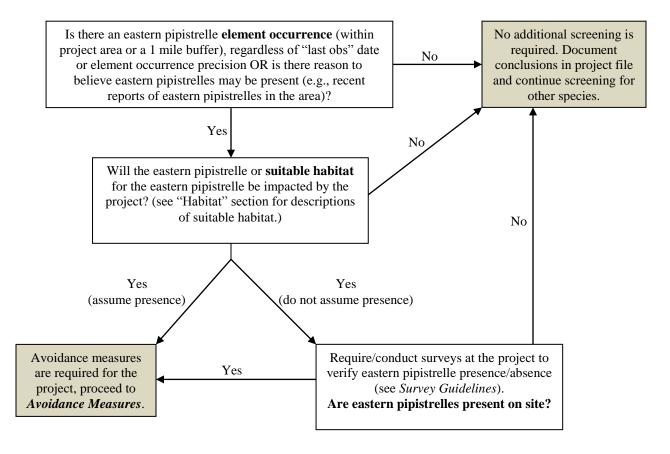
Eastern pipistrelles – and their populations as a whole – are particularly vulnerable during winter hibernation because they are concentrated in just a few major hibernacula and because repeated disturbance during hibernation can lead to mortality (see "Threats")

section). Each time a bat is aroused from torpor, it uses up a substantial proportion of the fat reserves it relies on to hibernate through the winter and faces greater odds of starvation before spring (see "Threats" section above). Therefore, avoid entering hibernacula from October 1 through May 15 unless conducting approved and permitted management, surveillance, or research.

## **Screening Procedures**

The following procedures must be followed by DNR staff reviewing proposed projects for potential impacts to the species.

Follow the "Conducting Endangered Resources Reviews: A Step-by-Step Guide for Wisconsin DNR Staff" document (summarized below) to determine if eastern pipistrelles will be impacted by a project (WDNR 2012):



### **Avoidance Measures**

The following measures are specific actions required by DNR to avoid take (mortality) of state threatened or endangered species per Wisconsin's Endangered Species law (s. 29.604, Wis. Stats.) These guidelines are typically not mandatory for non-listed species (e.g., special concern species) unless required by a permit, authorization or approval.

According to Wisconsin's Endangered Species Law (s. 29.604, Wis. Stats.), it is illegal to take, transport, possess, process, or sell any wild animal on the Wisconsin Endangered and Threatened Species List (ch. NR 27, Wis. Admin. Code). Take of an animal is defined as shooting, shooting at, pursuing, hunting, catching or killing.

If *Screening Procedures* above indicate that avoidance measures are required for a project, follow the measures below. If you have not yet read through *Screening Procedures*, please review them first to determine if avoidance measures are necessary for the project.

1. The simplest and preferred method to avoid take of eastern pipistrelles is to avoid directly impacting individuals, known eastern pipistrelle locations, or areas of suitable habitat (described above in the "Habitat" section and in *Screening Procedures*). The U.S. Fish and Wildlife Services identifies humans and their equipment as possible vectors for spores of *Geomyces destructans* – the fungus that causes white-nose syndrome (WNS) – and therefore simply entering hibernacula at any time of year and moving between them poses threats to bats. Cavers and researchers must observe all cave and mine closures and <u>decontamination</u> <u>protocols</u> (s. NR 40.07, Wis. Admin. Code) (see *Additional Information*). In addition, it is illegal to use pesticides and poisons when attempting to evict bats from house roosts (s. 94.708, Wis. Stats.).

2. If suitable habitat cannot be avoided, follow these time-of-year restrictions to avoid take:

# Summer Avoidance (June 1-Aug 15)

Reproductive females and their young are highly vulnerable to mass mortality during the species' maternity period (June 1 – August 15) because they may aggregate in maternity colonies, and because pups cannot fly and therefore cannot leave the roost for several weeks after birth. Many maternity colonies occur in human structures, and those seeking to exclude bats from a building or other roost must follow the <u>Cave Bat Broad Incidental Take Permit and Authorization</u> (see *Additional Information*).

3. If impacts cannot be avoided during restoration or management activities, including wind projects and forestry management, but activities are covered under the <u>Cave Bat Broad Incidental Take Permit and Authorization</u>; the project is covered for any unintentional take that may occur. For information about natural roost avoidance, see *Management Guidelines* and "Habitat" section above.

4. Those seeking to complete wind farm projects should review and follow the <u>Guidance for Minimizing Impacts to Natural</u> <u>Resources from Terrestrial Commercial Wind Energy Development</u> created by the WDNR.

5. If eastern pipistrelle impacts cannot be avoided, please contact the Natural Heritage Conservation Incidental Take Coordinator (see *Contact Information*) to discuss possible project-specific avoidance measures. If take cannot be avoided, an <u>Incidental Take</u> <u>Permit or Authorization</u> (see *Additional Information*) is necessary.

# Additional Information

### References

- Arnett, E.B., W.K. Brown, W.P. Erickson, J.K. Fiedler, B.L. Hamilton, T.H. Henry, A. Jain, G.D. Johnson, J. Kerns, R.R. Koford, C.P. Nicholson, T.G. O'Connell, M.D. Piorkowski, R.D. Tankersley, Jr. 2008. Patterns of Bat Fatalities at Wind Energy Facilities in North America. Journal Wildlife Management 72: 61-78.
- Baerwald, E.F., G.H. D'Amours, B.J. Klug, R.M. Barclay. 2008. Barotrauma is a significant cause of bat fatalities at wind turbines. Current Biology 18:R695-R696.

Barbour, R.W, and W.H. Davis. 1969 Bats of America. The University Press of Kentucky.Lexinton, KY.

- Bat Conservation International. "White Nose Syndrome." Bat Conservation International. 2009. <<u>http://batcon.org/index.php/what-we-do/white-nose-syndrome.html</u>> (accessed Dec 2009).
- Bat Conservation International. "Bat Species Profiles: Myotis lucifugus." Bat Conservation International, 2012. <<u>http://batcon.org/index.php/all-about-bats/species-profiles.html</u>> (accessed Sept 2012).
- Boyles J.G., P.M. Cryan, G.F. McCracken, T.H. Kunz. 2011. Economic importance of bats in agriculture. Science 332:41-42.
- Clark, D.R. Jr. 1988. Environmental contaminants and the management of bat populations in the United States. Pp. 409-413 in R. C. Szaro, K. S. Severson, and D. R. Patton (eds.), Proceedings of the Symposium on Management of Amphibians and Reptiles and Small Mammals of North America, Flagstaff, AZ. USDA Forest Service, General Technical Report RM-166.
- Clark, D.R. Jr. and R.M. Prouty. 1977. Experimental feeding of DDE and PCB to female big brown bats (*Eptesicus fuscus*). Journal of Toxicology and Environmental health 2:917-928.
- Clark, D.R. Jr., R.K. LaVal, and D.M. Swineford. 1978. Dieldrin-induced mortality in an endangered species, the Gray bat (*Myotis grisescens*). Science 199:1357-1359.
- Cryan, P.M., C.U. Meteyer, J.G. Boyles and D.S Blehert. 2010. Wing pathology of white-nose syndrome in bats suggests lifethreatening disruption of physiology. BMC Biology 8:135-142.

- Duchamp, J.E., E.B. Arnett, M.A. Larson, R.K. Swihart.2007. Ecological Considerations for Landscape-Level Management of Bats. Pp 237-361 in M.J. Lacki, J.P. Hayes, A. Kurta (eds), Bats in Forests: Conservation and management. John Hopkins University press. Baltimore, MD.
- Francl, K. E. 2008. Summer bat activity at woodland seasonal pools in the northern Great Lakes region. Wetlands 28: 117-124.
- Fujita, M., T. Kunz. 1984. Pipistrellus subflavus. Mammalian Species 228: 1-6.
- Geluso, K.N., J.S. Altenbach, and D. E. Wilson. 1976. Bat mortality: Pesticide poisoning and migratory stress. Science 194: 184-186.
- Humphries, M. M. and D. W. Thomas, and J. R. Speakman. 2002. Climate-mediated energetic constraints on the distribution of hibernating mammals. Nature 418:313-316
- Jackson, H. Mammals of Wisconsin. 1961. The University of Wisconsin Press. Madison, WI.
- Johnson, G.D., W.P. Erickson, M.D. Strickland, M.F. Shepherd and D.A. Shepherd. 2003 Mortality of bats at a large-scale wind power development at Buffalo Ridge, Minesota. American Midland Naturalist 50: 332-342.
- Kunz, T. H., E. B. Arnett, W. P. Erickson, A. R. Hoar, G. D. Johnson, R. P. Larkin, M. D. Strickland, R. W. Thresher, M. D. Tuttle. 2007. Ecological impacts of wind energy development on Bats: Questions, research needs, and hypotheses. Front Ecol. Environment 5:315-324.
- Kurta, Allen. 1995. Mammals of the great lakes region. University of Michigan Press, Ann Arbor, MI.
- Lorch, J.M., C.U. Meteyer, M.J. Behr, J.G. Boyles, P.M. Cryan, A.C.Hicks, A.E.Ballmann, J.T.H. Coleman, D.N.Redell, D.M.Reeder and D.S.Blehert. 2011 Experimental infection of bats with Geomyces destructans causes white-nose syndrome. Nature 480:376-378.
- Limpens, H. and K. Kapteyn. 1991. Bats, their behavior and linear landscape elements. Myotis 29: 39-48.
- Nowak, R. M. 1991. Walker's Bats of the World. John Hopkins University Press, Baltimore MD.
- O'Shea, T.J., A.L. Everette, and L.E. Ellison. 2001. Cyclodiene Insecticide, DDE, DDT, Arsenic, and mercury contamination of big brown bats (*Eptesicus fuscus*) foraging at a Colorado superfund site. Archives of Environmental Contamination and Toxicology 40:112-120.
- Perry, R., R. Thill. 2007. Tree roosting by male and female eastern pipistrelles in a forested landscape. Journal of Mammalogy 88: 974-981.
- Reeder, D., C.L. Frank, G.G. Turner, C.U. Meteyer, A. Kurta, E.R. Britzke, M.E. Vodzak, S.R. Darling, C.W. Stihler, A.C. Hicks, R. Jacob, L.E. Grieneisen, S.A. Brownlee, L.K. Muller, D.S. Blehert. 2012. Frequent arousal from hibernation linked to severity of infection and mortality in bats with White-nose syndrome. PLoS ONE 7: e38920. doi:10.1371/journal.pone.0038920.
- Shore, R.F., D.G. Myhill, and J.A. Wright. 1996. Comparison of the toxicity to laboratory mice and pipistrelle bats *Pipistrellus pipistrellus* of exposure to remedially-treated timber. Environmental Toxicology and Pharmacology 2:125-129.
- Thomas D.W. 1995. Hibernating bats are sensitive to non-tactile human disturbance. Journal of Mammalogy 76:940-946
- Thomas D.W. 1992. Lack of evidence for a biological alarm clock in bats (*Myotis* spp.) hibernating under natural conditions. Canadian Journal of Zoology 71:1-3.
- Thomas D.W., M. Dorais, J.M. Bergeron. 1990. Winter energy budget and costs of arousals for hibernating little brown bats, *Myotis lucifugus*. Journal Mammalogy 71:475-479.

- USFWS [United States Fish and Wildlife Service]. 2007. Indiana Bat (*Myotis sodalis*) Draft Recovery Plan: First Revision. < <u>http://www.fws.gov/midwest/endangered/mammals/inba/pdf/inba\_fnldrftrecpln\_apr07.pdf</u>>
- USFWS [United States Fish and Wildlife Service]. 2012 "White-nose syndrome". <www.whitenosesyndrome.org>
- USFWS [United States Fish and Wildlife Service]. 2009 "White Nose Syndrome in Bats: Frequently Asked Questions" US Fish and Wildlife Service Northeast Region. <<u>http://www.fws.gov/northeast/pdf/white-nosefaqs.pdf</u>>
- USFWS [United States Fish and Wildlife Service]. 2009. "White Nose Syndrome in Bats: for Cavers" US Fish and Wildlife Services Northeast Region. < <u>http://www.fws.gov/northeast/wnscavers.html</u>>
- Veilleux J. P., J. O. Whitaker, S. L. Veilleux. 2003. Tree-roosting ecology of reproductive female eastern pipistrelles, *Pipistrellus subflavus*, in Indiana. Journal of Mammalogy 84:1068-1075.
- Verant, M.L., J.G. Boyles, W.W. Waldrep Jr, G. Wibbelt, D.S. Blehert. 2012. Temperature-dependant growth of *Geomyces destructans*, the fungus that causes bat White-nose syndrome. PLoS ONE 7: e46280. doi:10.1371/journal.pone.0046280
- Verboom, B. and H. Huitema. 1997. The Importance of linear landscapes for the pipistrelle *Pipistrellus pipistrellus* and the serotine bat *Eptesicus serotinus*. Landscape Ecology 12:117-125.
- Weller, T.J., P.M. Cryan, and T.J. O'Shea. 2009. Broadening the focus of bat conservation and research in the USA for the 21<sup>st</sup> century. Endangered Species Research 8:129-145.
- Wisconsin Bat Program. 2008, 2009, 2010, 2012. Unpublished Data.
- WDNR [Wisconsin Department of Natural Resources]. 2005. Wisconsin's Strategy for Wildlife Species of Greatest Conservation Need: A State Wildlife Action Plan. Madison, Wisconsin, USA. <<u>http://dnr.wi.gov</u>, key word "Wildlife Action Plan">
- WDNR [Wisconsin Department of Natural Resources]. 2009. Wisconsin wildlife action plan species profile: Eastern Pipistrelle. (accessed May 27, 2012). Madison, Wisconsin, USA. <material now available on the Natural Heritage Conservation species Web page: <u>http://dnr.wi.gov</u>, key word "biodiversity">
- WDNR [Wisconsin Department of Natural Resources]. 2013. Natural Heritage Inventory database. Accessed 29 July 2013.
- WDNR [Wisconsin Department of Natural Resources]. 2012. Conducting Endangered Resources Reviews: A Step-by-Step Guide for Wisconsin DNR Staff. Bureau of Endangered Resources. Wisconsin Department of Natural Resources, Madison, Wisconsin.
- WICCI [Wisconsin Initiative on Climate Change Impacts]. 2011. Wisconsin's Changing Climate: Impacts and Adaptation. Nelson Institute for Environmental Studies, University of Wisconsin-Madison and the Wisconsin Department of Natural Resources, Madison, Wisconsin, USA. <<u>http://www.wicci.wisc.edu/report/2011\_WICCI-Report.pdf</u>>
- Wimsatt, W.A. 1945. Notes on breeding behavior, pregnancy, and parturition in Some Vespertilionid bats of the Eastern United States. Journal of Mammalogy 26:23-33.
- Whitaker, J. O. 1998. Life history and roost switching in six summer colonies of eastern pipistrelles in buildings. Journal Mammalogy 79: 651-659.

Whitaker, J. O. 2004. Prey Selection in a Temperate Zone Insectivorous Bat Community. Journal of Mammalogy 85:460-463.

## Linked Websites:

- Cave bat Broad Incidental Take Permit and Authorization:< <u>http://dnr.wi.gov/topic/erreview/itbats.html</u>>
- Natural Communities of Wisconsin: <<u>http://dnr.wi.gov/org/land/er/communities/</u>>

- Natural Heritage Conservation Permit Requirements: <<u>http://dnr.wi.gov/topic/EndangeredResources/permits.html</u>>
- Rare Animal Field Report Form: <<u>http://dnr.wi.gov</u>, key word "rare animal field report form">
- USFW WNS Website: <<u>http://www.whitenosesyndrome.org</u>>
- ▶ USGS National Wildlife Health Center: <<u>http://www.nwhc.usgs.gov/disease\_information/white-nose\_syndrome/</u>
- Wind Guidance: <<u>http://dnr.wi.gov/topic/Sectors/documents/energy/WindGuidelines.pdf</u>>
- Wisconsin Bat Program Exclusion Instructions: <<u>http://wiatri.net/inventory/bats/Monitoring/Roosts/docs/BatExclusion.pdf</u>>
- Wisconsin Bat Program: <<u>http://wiatri.net/inventory/bats</u>>
- WDNR Decontamination Protocols for Preventing Spread of White-nose syndrome: <<u>http://dnr.wi.gov/topic/WildlifeHabitat/documents/WNS\_DeconProtocols.pdf</u>>
- ➢ Wisconsin Endangered and Threatened Species: <<u>http://dnr.wi.gov</u>, key word "endangered resources">
- Wisconsin Endangered and Threatened Species Permit: <<u>http://dnr.wi.gov</u>, key word "endangered species permit">"
- Wisconsin Initiative on Climate Change Impacts: <<u>http://www.wicci.wisc.edu/</u>>
- Wisconsin Natural Heritage Inventory Working List Key: <<u>http://dnr.wi.gov/topic/NHI/WList.html</u>>
- Wisconsin's Wildlife Action Plan: <<u>http://dnr.wi.gov/topic/wildlifehabitat/actionplan.html</u>>

### Funding

- Natural Resources Foundation of Wisconsin: <<u>http://www.wisconservation.org/</u>>
- USFWS State Wildlife Grants Program: <<u>http://wsfrprograms.fws.gov/subpages/grantprograms/swg/swg.htm</u>>
- Wisconsin Natural Heritage Conservation Fund
- Wisconsin DNR Division of Forestry

## **Endangered Resources Review Program Contacts**

- General information (608-264-6057, <u>DNRERReview@wisconsin.gov</u>)
- <u>Rori Paloski</u>, Incidental Take Coordinator, Wisconsin DNR, Bureau of Natural Heritage Conservation (608-264-6040, rori.paloski@wisconsin.gov)

# **Bat Contact Information**

- John Paul White, Conservation biologist, Wisconsin DNR, Bureau of Natural Heritage Conservation (John.white@wisconsin.gov)
- Wisconsin Bat Program (608-266-5216, <u>DNRbats@wisconsin.gov</u>)

# Suggested Citation

Wisconsin Department of Natural Resources. 2013. Wisconsin Eastern Pipistrelle Species Guidance. Bureau of Natural Heritage Conservation, Wisconsin Department of Natural Resources, Madison, Wisconsin. PUB-ER-706

### **Developed By**

- Heather M. Kaarakka, Emma M. Pelton, and David N. Redell, primary authors
- ➢ Gregor W. Schuurman, primary editor

Wisconsin Department of Natural Resources Bureau of Natural Heritage Conservation PO Box 7921 Madison, WI 53707-7921 <u>http://dnr.wi.gov</u>, keyword "ER"

