

PROJECT COMPLETION REPORT on LEAD INSTITUTION for ACHANAKMAR-AMARKANTAK BIOSPHERE RESERVE, CHHATTISGARH

Submitted
by
Dr. N. Roychoudhury, Scientist –F
Project Investigator

TROPICAL FOREST RESEARCH INSTITUTE (Indian Council of Forestry Research and Education)
P.O.- R.F.R.C., MANDLA ROAD
JABALPUR-482021 (M.P.)

CONTENTS

S. No.	Particular	Page
1	Project Title and ID No.	1
2	Duration of the Project	1
3	Funding Agency	1
4	Cost of Project	1
5	Name of PI and Associates	1
6	Introduction	1
7	Objectives	5
8	Physical Targets	5
9	Achievements of Physical Targets	6
10	Methodology	7
11	Results and Discussion	10
12	Conclusion	76
13	Publications	79
14	Suggestions for Follow-up Study	81
15	Summary of the Project	82
16	Acknowledgements	83
17	References	84

1. Project Title and ID No.: Lead Institution for Achanakmar-Amarkantak

Biosphere Reserve, Chhattisgarh.

ID NO. 148/TFRI/2010/ Ento-2(MoEF) (23)

2. **Duration of the Project:** 3 Years (from April 2010 - March 2013)

3. Funding source: Ministry of Environment and Forests, Govt. of India,

New Delhi.

4. Cost of Project: Sanctioned = Rs. 20, 31, 360/-

Amount Released = Rs. 15, 32, 007/-

Expenditure = Rs. 13, 13, 461/-

5. Name of PI and Associates:

Principal Investigator: Dr. N. Roychoudhary, Scientist-F and Head

Forest Entomology Division

Associates: Dr. Ashish D. Tiple, RA (July 2010-December 2010)

Shi Dinesh Khuswaha, JRF (June-June 2012)

Dr. Dheeraj Yadav, RA (April 2011-June 2012)

Dr. Ruby Sharma, RA (February 2013-March 2013)

6. Introduction:

Achanakmar-Amarkantak Biosphere Reserve is the first biosphere reserve of Chhattisgarh State and 14th biosphere reserve of the country, declared by Government of India during the year 2005 (vide No. 9/16/99 CS/BR dated 30th March 2005) (Anon, 2007a) (Fig.1). It lies between latitude 22⁰ 15' to 20⁰ 58' N and longitude 81⁰ 25'N to 82⁰ 5'E and is spread from Maikal hill ranges to the junction of Vindhyan and Satpura hill ranges in a triangular shape. Achanakmar-Amarkantak biosphere reserve is the most dramatic, ecologically diverse, and least developed and least disturbed area falls under Deccan

Peninsula biogeographic zone of tropical dry and moist deciduous forests biome of India and spread over in Chhattisgarh and Madhya Pradesh with topography ranging from high mountains, shallow valleys and plains (UNESCO-MAB, 2012, http://www.unesco.org/mab). The biosphere reserve supports three major river systems of central Indian region, viz. Narmada, Sone and Johilla and their tributaries. Its boundaries start from Kota and Lormi forest ranges of Bilaspur district in (Chhattisgarh) south to Rajendragram forest range of Anuppur district (Madhya Pradesh) in the north and Belgahana forest range of Chhattisgarh in the east to Dindori forest range of Dindori district in Madhya Pradesh (Fig.2). The total geographical area of biosphere reserve is 38, 35.51 sq. km (Anon, 2007a,b). It consists of three distinct zones, viz. core zone with an area of 551.55 sq. ha. in Chhattisgarh state, buffer zone with an area of 1,95,587.5 sq. ha. in Madhya Pradesh and Chhattisgarh, and outer most transition zone with an area of 132808.5 sq. ha. in both the states. The core zone has 22 villages with a population of 7,709 inhabitants whereas the buffer zone and transition zones have 396 revenue and forest villages in both States with a population of 4,48,021 inhabitants as per population census of 2001. It is home to primitive tribal communities like Baiga, Gonds, Panikas, Kol, Dhanaur, besides other communities. In all, 27 communities, mostly tribal, scheduled castes and other backward classes, live in the biosphere reserve (Anon, 2012). The biosphere reserve has three distinct seasons, viz. monsoon, which begins from July and continues up to October, winter from November to February and summer from March to June. The lowest temperature in winter is -2° C, which rises up to a maximum of 46° C in June. The humidity varies from 39 % to 90%. This climate has enriched a large number of 1527 species of identified flora (Anon, 2007b, 2010), 324 species of identified fauna (Anon, 2008, 2010) and many more undescribed floral and faunal taxa. The annual rainfall is about 1624 mm. A few perennial and many seasonal rivers and a dam called "Khudia dam" also exist in the BR. The forest vegetation is tropical deciduous type and is classified into "Northern Tropical Moist Deciduous and Southern Dry Mixed Deciduous forests (Champion and Seth, 1968). As a whole, Achanakmar-Amarkantak biosphere reserve is a paradise of biodiversity (Roychoudhury et al., 2012).

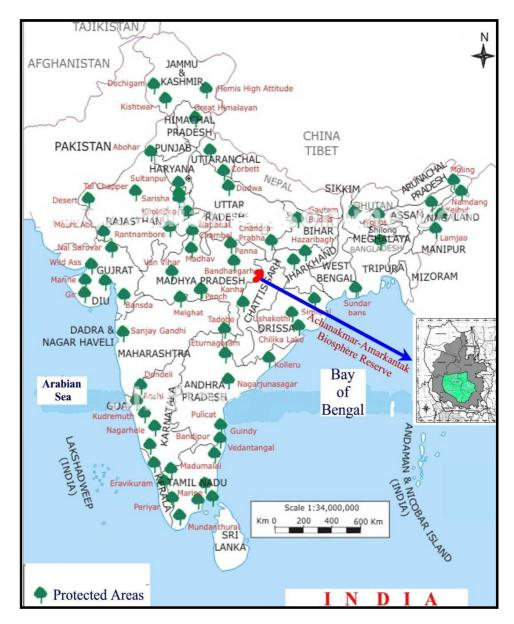


Fig. 1. Map showing the location of Achanakmar-Amarkantak biosphere reserve.

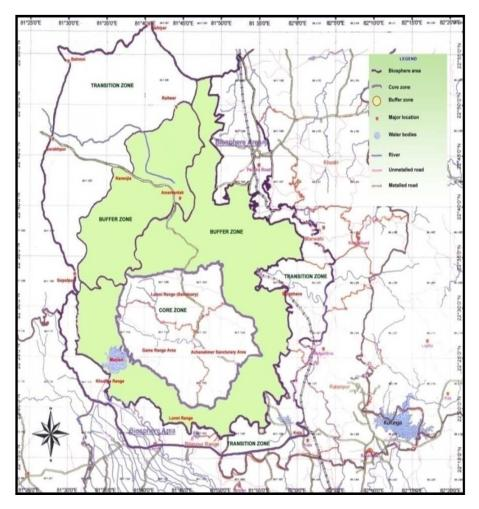


Fig. 2. Map showing the boundaries of Achanakmar-Amarkantak biosphere reserve

7. Objectives:

- Collection, synthesis and dissemination of research based information in respect of biosphere reserve from all sources.
- Interaction with regional research organizations for development of suitable research projects.
- Undertake research and develop data bank.
- Maintain regular interface with the Biosphere Reserve managers to assess the research needs and crucial areas requiring research efforts and providing research inputs for inclusion in Management Action Plan.
- Publication of a compendium of upto date information and bringing biannual publications aimed at educating stakeholders.
- Preparation of project document for designation of new BRs in coordination with concern State Government.
- Formulation of project proposals for designation of Indian Biosphere Reserves on World Network of BR recognized by UNESCO.
- Any other assignments which may be entrusted by Central Government to achieve the larger objectives of the scheme.

8. Physical Targets:

- I. Collect and update data on flora, fauna and socio-economic studies.
- II. Interaction with regional organizations.
- III. Synthesis of data of meteorological observations, regeneration status of tree species, status of threatened flora, seasonal population status of butterflies and moths and villagewise population and movement of inhabitants from inhospitable areas of biosphere reserve.
- IV. Dissemination of research based information by holding workshops and trainings to biosphere reserve staff.
- V. Publication of biannual literature.
- VI. Periodical interface with biosphere reserve manager to assess the research needs.
- VII. Submission of biosphere reserve nomination document to UNESCO and creation of a web based information centre.

9. Achievements of Physical Targets:

- I. Cunsulted and collected current literature and information on flora, fauna and socio-economic aspects from scientific journals and internet, which used for updating on the basis of new publications.
- II. Interacted with scientists and academicians of various organizations and universities and requested for development of suitable research projects.
- III. Collected meteorological data of core and buffer zones of the biosphere reserve. Observations recorded on regeneration status of tree species in the established permanent plots in core and buffer zones representing different vegetation types. Recorded status of 28 selected economically important threatened flora from core and buffer zones. Surveyed biosphere reserve during rainy, winter and summer seasons for collection of butterflies and moths. In all, 558 insect samples were collected, out of which 73 species (39 butterflies and 34 moths) were identified. Among the butterflies and moths, 17 and 30 species respectively were recorded for the first time from this biosphere reserve. This is being a new addition to the insect faunal composition of Achanakmar-Amarknatk biosphere reserve. Collected information on population of different villages as per census 2001 and movement of inhabitants from six villages of core zone to buffer zone of biosphere reserve.
- IV. Disseminated research based information by conducting three one day workshop/ training on 26th October, 2010, 3rd March, 2012 and 23th March, 2013, for front line field staff representing all the ranges from the three zones of biosphere reserve.
- V. Published Biosphere Research Informations Series (BRIS) Vol. 2 (1-2) and Vol. 3 (1-2). Carried out compilation of Biosphere Reserve Information Series (BRIS) Vol.4 (1-2) for its publication.
- VI. Ten meetings were held with BR manager to assess the research needs in crucial areas such as tree mortality in biosphere reserve and other activity like monitoring and evaluation of developmental activities of MAP, 2011-12. Suggestions were

also given to the BR manager with regard to rehabilitating the land through development of grassland in villages shifted from the core zone of biosphere reseve.

VII. Submitted nomination document of Achanakmar-Amarkantak biosphere reserve to United Nations Educational, Scientific and Cultural Organization (UNESCO) for inclusion in World Network of Biosphere Reserves (WNBR). International Coordinating council of UNESCO's man and the Biosphere (MAB) programme, at its 24th session held at UNESCO headquarters in Paris from 9th to 13th July, 2012 approved the inclusion of Achanakmar-Amarkantak biosphere reserve in its world's network of Biosphere Reserves. Designed webpage on Achanakmar-Amarkantak Biosphere Reserve under Lead Institution and linked to the official website of TFRI, Jabalpur (http://tfri.icfre.gov.in/AABR/index.htm) to exchange and share technology.

10. Methodology:

Updated information on flora, fauna and scio-economic studies based on the works published in different scientific journals, bulletins, proceedings, reports, etc. Collected literature on Tropical Moist/Dry Deciduous types of biosphere reserves and collated with the conditions of the Achanakmar-Amrakantak biosphere reserve.

Periodical visits were conducted in Achanakmar-Amarkantak biosphere reserve for collection of daily metereological observation recorded in core zone of biosphere reserve throughout the project period (Fig. 3). Information on these aspects of buffer zone located towards Chhattisgarh and Madhya Pradesh were collected from web site. Regeneration status of tree species was studied in established seven permanent plots laid in core and buffer zones of Achanakmar-Amarkanatak biosphere reserve (Table 1). Saplings (>1m height and 10 cm circumference) regeneration was studied by laying three quadrates of 5m x 5m size in each plot, while seedlings (<1m height and 10 cm circumference) regeneration was studied by laying three quadrates of 1m x 1m size in each plot. The data, thus, collected were computed following standard method (Mishra, 1968) to work out density/ha for finding out the status/trend of regeneration of tree species in core and buffer zones of biosphere reserve. The

previous record of tree species during the year 2006 in the respective plots was used as base line data (Anon, 2007a). Collected information on status of selected economically important threatened flora in Achanakmar-Amarkantak biosphere reserve. Surveyed insect fauna (butterflies and moths) of biosphere reserve as per standard methods by sweeping and light trap. Collected butterflies and moths were killed, oven dried, studied morphologically and systematically to identify them with the help of Fauna of British India as insect manual, available literature published by Zoological Survey of India and determined specimen preserved for reference collection at National Repository for Insects, Forest Entomology Division of this Institute. Collected information on villagewise population and movement of inhabitants form inhospitable ares of biosphere reserve.

Organized annual workshop/training on different aspects of biosphere reserve to educate stakeholders, such as members of State Forest Department and front line staff of biosphere reserve. Disseminated research inputs by publishing periodical biannual literature (BRIS). Conducted periodical interactions with BR manager to assess the research needs and provided suggestions. Submitted project proposal for designation of Achanakmar-Amarkantak biosphere reserves recognized by UNESCO and created web page for Achanakmar-Amarkantak biosphere reserve.

Table 1. Details of sample plots

Plot No.	Zone	Range	Comp. No.	Coordinates	Elevatio n (ft)	Number of tree species*	Dominan t species
I	Buffer	Kota	186	N 22°23'38.2" E 081°52'56.7"	1534	23	Sal
II	Core	Achanakmar	159	N 22°23'04.4" E 081°51'34.2"	1543	29	Sal
III	Core	Achanakmar	504	N 22°26'26.6" E 081°47'03.1"	1363	26	Sal
IV	Core	Chaparwa	198	N 22°26'31.5" E 081°46'08.9"	1355	29	Sal
V	Core	Lamni	324	N 22°31'42.2" E 081°44'56.2"	1965	40	Sal
VI	Core	Lamni	311	N 22°33'16.1" E 081°44'34.7"	1833	21	Sal
VII	Buffer	Ataria	285	N 22°34'22.2" E 081°45'33.8"	1867	20	Sal

^{*}Recorded during the year 2006.



Fig. 3. Temperature and humidity recording at core zone, Achanakmar.

11. Results and Discussion:

The results and discussion of different physical targets of the project are mentioned as here under:

I. Collect and update data on flora, fauna and socio-economic studies

Floral resources

The forest constitutes 63.91% of the total area of biosphere reserve. The BR is very rich with high density of flora. It comprises of 1527 species of identified flora (Anon, 2010). It has more than 317 species of thallophytes that includes 7 species of algae (Tiwari et al., 1995), 179 species of fungi (Shettyi, 1957; Soni et al., 1984; Harsh et al., 1989; Chakraborty et al., 1991; Jamaluddin et al., 1990, 1993; Dadwal and Jamaluddin, 1991; Jamaluddin and Chandra, 1997) and 130 species of lichen (Tiwari et al., 1995; Nayaka et al., 2007; Upreti et al., 2007) , 44 species of bryophytes (Tiwari et al., 1995), 40 species of ferns (Saxena, 1970; Prasad and Pandey, 1987; Panigrahi and Murti, 1989; Pandey et al., 1991, Verma et al., 1993; Tiwari et al., 1995; Chaubey et al., 2001; Saini, 2005; Singh and Dixit, 2005). 16 species of gymnosperms (Saxena, 1970; Prasad and Danayak, 1992; Tiwari et al., 1995; Singh et al., 2001) and more than 1,111 species of angiosperms with 794 species of dicotyledons and 317 species of monocotyledons (Saxena, 1970; Prasad and Pandey, 1993; Verma et al., 1993; Tiwari et al., 1995; Mudgal et al, 1997; Murti and Panigrahi, 1999; Khanna et al., 2001; Chaubey et al., 2003; Ved et al., 2003). The biosphere reserve shelters 39 globally threatened floral species (categorized as per IUCN) (Anon, 2007, 2009, 2010). For the sake of convenience, the vegetation existing in BR can be grouped as mentioned hereunder.

Fungi:

According to the compiled report on the occurrence of fungi, there are 178 species representing to 109 genera belonging to 47 families distributed in Achanakmar-Amarkanatk biosphere reserve (Anon, 2007, 2009, 2010). Recent collection of literature on this aspect revealed 60 new species of fungi representing to 35 genera belonging to 33 families recorded from sal forests of this biosphere reserve (Table 2) (Soni *et al.*, 2010, 2011; Pyasi *et al.*, 2012), which is a new addition to the fungal composition of Achanakmar-Amarkanatk biosphere reserve. Thus, as per the latest knowledge, a total of 238 species of fungi occurr in Achanakmar-Amarkanatk biosphere reserve.

 ${\bf Table~2.~Fungi~reported~from~Achanakmar-Amarkantak~biosphere~reserve}.$

Sl. No.	Family	Name of species	Locality	Habitat	Reference
3	Saprolegniaceae	Achlya debaryana Hump.	Achanakmar	Sal forest	Soni <i>et al</i> . (2011)
4	Pleosporaceae	Alternaria alternata Fr. Keissl	Achanakmar	Sal forest	Soni <i>et al</i> . (2011)
5	Pleosporaceae	Alternaria citri Penz.	Achanakmar	Sal forest	Soni <i>et al</i> . (2011)
6	Trichocomaceae	Aspergillus flavus Link.	Achanakmar	Sal forest	Soni <i>et al</i> . (2011)
7	Trichocomaceae	Aspergillus fumigates Fres.	Achanakmar	Sal forest	Soni <i>et al</i> . (2011)
8	Trichocomaceae	Aspergillus niger Tiegh.	Achanakmar	Sal forest	Soni <i>et al</i> . (2011)
9	Trichocomaceae	Aspergillus terreus Thom.	Achanakmar	Sal forest	Soni <i>et al</i> . (2011)
10	Trichocomaceae	Aspergillus ustus Bainier.	Achanakmar	Sal forest	Soni <i>et al</i> . (2011)
2	Asterinaceae	Asterostomella shoreae Soni, Hosag., Pyasi & R.K. Verma sp. nov.	Achanakmar	Sal forest	Soni <i>et al</i> . (2010)
11	Diplocystaceae	Astraeus hygrometricus Pers.	Achanakmar	Sal forest	Soni <i>et al</i> . (2011)
1	Boletaceae	Boletus fallax Corner	Amarkantak	Sal forest	Pyasi <i>et al.</i> (2012)
13	Botryosphaeriaceae	Botryodiplodea theobromae Pat.	Achanakmar	Sal forest	Soni <i>et al</i> . (2011)
14	Agaricaceae	Calvatia elata (Massee) Morgan	Achanakmar	Sal forest	Soni <i>et al</i> . (2011)
15	Chaetomiaceae	Chaetomium globosus Kunze ex Fr.	Achanakmar	Sal forest	Soni <i>et al</i> . (2011)
17	Mycosphaerellaceae	Cladosoprium herbarum Pers.	Achanakmar	Sal forest	Soni <i>et al</i> . (2011)
18	Mycosphaerellaceae	Cladosoprium oxysporum Berk.	Achanakmar	Sal forest	Soni <i>et al</i> . (2011)
16	Mycosphaerellaceae	Cladosporium cladosporioides Link.	Achanakmar	Sal forest	Soni <i>et al</i> . (2011)
19	Glomerellaceae	Colletotricum dematium Pers.	Achanakmar	Sal forest	Soni <i>et al</i> . (2011)
20	Glomerellaceae	Colletotricum gloeosporioides (Penz.) Sacc.	Achanakmar	Sal forest	Soni <i>et al</i> . (2011)
21	Agaricaceae	Coprinus aquatilis Peck.	Achanakmar	Sal forest	Soni et al.

					(2011)
22	Atheliaceae	Corticium rolfsii Curzi.	Achanakmar	Sal forest	Soni <i>et al</i> . (2011)
23	Pleosporaceae	Curvularia indica Subram	Achanakmar	Sal forest	Soni <i>et al</i> . (2011)
24	Pleosporaceae	Curvularia lunata Wakker.	Achanakmar	Sal forest	Soni <i>et al</i> . (2011)
25	Pleosporaceae	Curvularia prasadii Boedijn	Achanakmar	Sal forest	Soni <i>et al</i> . (2011)
26	Pleosporaceae	Drechslera spicifera (Bainier) Arx.	Achanakmar	Sal forest	Soni <i>et al</i> . (2011)
27	Nectriaceae	Fusarium concolor Reinking.	Achanakmar	Sal forest	Soni <i>et al</i> . (2011)
28	Nectriaceae	Fusarium equiseti (Corda) Sacc.	Achanakmar	Sal forest	Soni <i>et al</i> . (2011)
29	Nectriaceae	Fusarium moniliforme J. Sheld.	Achanakmar	Sal forest	Soni <i>et al</i> . (2011)
30	Nectriaceae	Fusarium semitectum Berk.	Achanakmar	Sal forest	Soni <i>et al</i> . (2011)
31	Nectriaceae	Fusarium solani Sac.	Achanakmar	Sal forest	Soni <i>et al</i> . (2011)
33	Geastraceae	Geastrum fimbriatum Fr.	Achanakmar	Sal forest	Soni <i>et al</i> . (2011)
32	Geastraceae	Geastrum triplex Jungh.	Achanakmar	Sal forest	Soni <i>et al</i> . (2011)
34	Hypocreaceae	Gliocladium virens Corda	Achanakmar	Sal forest	Soni <i>et al</i> . (2011)
64	Tubeufiaceae	Helicosporium phragmitis Hohn.	Achanakmar	Sal forest	Soni <i>et al</i> . (2011)
35	Hysteriaceae	<i>Lophodermium shoreae</i> Jamal, Dadwal & Soni	Achanakmar	Sal forest	Soni <i>et al</i> . (2011)
36	Marasmiaceae	Marasmius gordipes Sacc. & Paol.	Achanakmar	Sal forest	Soni <i>et al</i> . (2011)
37	Mucoraceae	Mucor circinelloides Tiegh.	Achanakmar	Sal forest	Soni <i>et al</i> . (2011)
38	Mycenaceae	Mycena roseus Pers.	Achanakmar	Sal forest	Soni <i>et al</i> . (2011)
39	Trichocomaceae	Paecilomyces variotii Banier.	Achanakmar	Sal forest	Soni <i>et al</i> . (2011)
40	Trichocomaceae	Penicillium notatum Westling.	Achanakmar	Sal forest	Soni <i>et al</i> . (2011)
41	Halosphaeriaceae	Periconia minutissima Corda	Achanakmar	Sal forest	Soni <i>et al</i> . (2011)
42	Amphisphaeriaceae	Pestalotiopsis versicolor (Speg.) Steyaert.	Achanakmar	Sal forest	Soni <i>et al</i> . (2011)
43	Didymellaceae	Phoma exigua Desm.	Achanakmar	Sal forest	Soni et al.

					(2011)
44	Didymellaceae	Phoma macrostoma Mont.	Achanakmar	Sal forest	Soni <i>et al</i> . (2011)
45	Didymellaceae	Phoma medicaginis Malbr. & Roum.	Achanakmar	Sal forest	Soni <i>et al</i> . (2011)
46	Didymellaceae	Phoma multirostrata (P.N. Mathur, S.K. Menon & Thirum.) Dorenb. & Boerema.	Achanakmar	Sal forest	Soni <i>et al.</i> (2011)
47	Didymellaceae	Phoma nebulosa (Pers.) Berk.	Achanakmar	Sal forest	Soni <i>et al</i> . (2011)
48	Pleosporaceae	Pithomyces cortarum Berk.	Achanakmar	Sal forest	Soni <i>et al</i> . (2011)
49	Mucoraceae	Rhizopus stolonifer Enrenb.	Achanakmar	Sal forest	Soni <i>et al</i> . (2011)
50	Russulaceae	Russula emetic (Schaeff.) Pers.	Achanakmar	Sal forest	Soni <i>et al</i> . (2011)
51	Sclerodermataceae	Scleroderma bovista Fr.	Achanakmar	Sal forest	Soni <i>et al</i> . (2011)
52	Sclerodermataceae	Scleroderma geaster Fr.	Achanakmar	Sal forest	Soni <i>et al</i> . (2011)
53	Sclerodermataceae	Scleroderma verrucosum (Bull.) Pers.	Achanakmar	Sal forest	Soni <i>et al</i> . (2011)
54	Microascaceae	Scopulariopsis alba Szilvinyi.	Achanakmar	Sal forest	Soni <i>et al</i> . (2011)
59	Hypocreaceae	Trichoderma harzianum Rifai.	Achanakmar	Sal forest	Soni <i>et al</i> . (2011)
60	Hypocreaceae	Trichoderma koningii Oudem.	Achanakmar	Sal forest	Soni <i>et al</i> . (2011)
61	Нуросгеасеае	Trichoderma viride Pers.	Achanakmar	Sal forest	Soni <i>et al</i> . (2011)
62	Plectosphaerellacea e	Verticillium lecanii Zimm.	Achanakmar	Sal forest	Soni <i>et al</i> . (2011)
63	Incertae sedis	Wiesneriomyces javanicus Koord.	Achanakmar	Sal forest	Soni <i>et al</i> . (2011)

Lichens:

Luxuriant growth of lichens is generally observed in Achanakmar-Amarkanatk biosphere reserve, due to pure sal forests. Earlier reports exhibited 130 species of lichens representing 44 genera belonging to 25 families (Anon, 2007, 2009, 2010). The fragmented literature indicated the existence of 54 new species of lichens (Shukla and Singh, 2011, 2012)

representing 24 genera belonging to 9 families from Achanakmar-Amarkantak biosphere reserve (Table 3) resulting in a total of 184 species.

Table. 3. Lichens reported from Achanakmar-Amarkanatak biosphere reserve.

Sl. No	Family	Name of species	Locality	Habitat	Status	Reference
1	Arthoniaceae	Arthothelium chiodectoides (Lyn.) Zahlbr	Sambhudhara		-	Shukla and Singh (2012)
2	Arthoniaceae	Arthothelium saxicolum Makhija & Patw	Sonemuda, Mai-Ki-Bagia	Rock	Endemic	Shukla and Singh (2012)
3	Coccocarpaceae	Coccocarpia palmicola (Spreng.) Arv. & D.J. Galloway	Kabirchabutra	Tree bark, leaves, rock, soil	-	Shukla and Singh (2012)
4	Collemataceae	Collema nigrescens (Huds) Lamarck & Decandolle	Kabirchabutra	Tree bark	-	Shukla and Singh (2012)
5	Collemataceae	Leptogium asiaticum M. Jorg, Harzogia	Dhunipani	Tree bark	-	Shukla and Singh (2011, 2012)
6	Lecanoraceae	Lecanora argentata (Ach.) Degel	Forest medicinal Garden	Tree bark	-	Shukla and Singh (2012)
7	Lecanoraceae	Lecanora varia (Hoffm) D.D. Awasthi & Srivastava	Jagatpur, karanjia	Tree bark and rock	Rare	Shukla and Singh (2011, 2012)
8	Letrouitiaceae	Letrouitia domingensis (Pers.) Hefellner & Bellem	Durgadhara	Tree bark	-	Shukla and Singh (2012)
9	Parmeliaceae	Canoparmelia cinerascens (Lynge) Elix & Hale	Jagatpur, Karnjia, Tikaritola, Jamunadadar, Sambhudhar, Panchdhara	Tree bark	Common	Shukla and Singh (2011, 2012)
10	Parmeliaceae	Canoparmelia crozalsiana (de Lesd) Elix & Hale	Sambhudhara,	Tree bark and rock	-	Shukla and Singh (2011, 2012)
11	Parmeliaceae	Canoparmelia eruptens (Kurok) ELix & Hale	Amanala, Jaleswar	Tree bark	-	Shukla and Singh (2012)
12	Parmeliaceae	Hypotrachyna awasthii, Hale &	Jamunadader, Tikaritola,	Tree bark	Endemic	Shukla and Singh (2011,

		Patw.	Near Nrmada temple,			2012)
13	Parmeliaceae	Hypotrachyna crenata (Kurok) Hale	Karanjia	Tee bark and rock	-	Shukla and Singh (2011, 2012)
14	Parmeliaceae	Myelochroa aurulenta (Tuck.) Elix & Hale	Near Nrmada temple,	Tree bark and rock	1	Shukla and Singh (2012)
15	Parmeliaceae	Parmelinopsis cryptochlora (Vain.) Elix & Hale	Helipad Forest area.	Tree bark	-	Shukla and Singh (2012)
16	Parmeliaceae	Parmotrema rampoddense (Nyl.) Hale & D.D. Awasthi	Panchdhara	Tree bark	-	Shukla and Singh (2012)
17	Parmeliaceae	Parmotrema saccatilobum (Taylor) Hale & D.D. Awasthi		Tree bark	-	Shukla and Singh (2011, 2012)
18	Parmeliaceae	Phyllopsora coralline (Eschw.) Mull. & D.D. Awasthi	Temple		-	Shukla and Singh (2012)
19	Pertusariaceae	Ochrolechia androgyna (Hoffm.) D.D. Awasthi & Tiwari	Karanjia	Tree bark	-	Shukla and Singh (2012)
20	Pertusariaceae	Pertusaria colorata D.D Awasthi & Srivast	Jamunadader	Tree bark	-	Shukla and Singh (2011, 2012)
21	Pertusariaceae	Pertusaria depressa (fee) Mont. & v.d. Bosch	Sonemuda	Tree bark	-	Shukla and Singh (2011, 2012)
22	Pertusariaceae	Pertusaria granulate (Ach) Mull . Arg.	Panchdhara, Sonemuda, Jamunadader, Dhunipani, Tikaritola	Tree bark	-	Shukla and Singh (2011, 2012)
23	Pertusariaceae	Pertusaria leucosora (Nyl.) D.D. Awasthi	Sambhudhara	Rock	-	Shukla and Singh (2012)
24	Pertusariaceae	Pertusaria leucosorodes Nyl	Sambhudhara		-	Shukla and Singh (2011, 2012)
25	Pertusariaceae	Pertusaria leucostoma (Bernh.) A. Massal. & Ric. Auton	Karanjia	Tree bark	-	Shukla and Singh (2012)
26	Pertusariaceae	Pertusaria neilgherrensis(Mull.	Tikaritola, Karanjia	Tree bark	-	Shukla and Singh (2011,

		Arg.) D.D Awasthi & Srivast				2012)
27	Pertusariaceae	Pertusaria pertusa (Weig.) Tuck.	Sonemuda, Dhunipani, Sambhudhara	Tree bark	-	Shukla and Singh (2011, 2012)
28	Pertusariaceae	Pertusaria tetrathalmia (Fee) Nyl. D.D. Awasthi	Panchdhara, Karanjia, Sonemuda	Tree bark	-	Shukla and Singh (2012)
29	Pertusariaceae	Pertusaria tuberculifera Nyl	Sonemuda, Dhunipani, Tikaritola, Jagatpur, Karanjia	Tree bark	Common	Shukla and Singh (2011)
30	Physciacae	Amandinea diorista (Nyl.) Marbach	Forest medicinal Garden	Tree bark	-	Shukla and Singh (2012)
31	Physciacae	Amandinea Montana (H. Magn.) Marbach	Jagatpur	Tree bark	-	Shukla and Singh (2012)
32	Physciacae	Amandinea punctata (Hoffm.) Coppins & Scheid.	Jagatpur	Tree bark	-	Shukla and Singh (2012)
33	Physciacae	Buellia betulinoides R. Schub. & Klement	Forest medicinal Garden	Tree bark	-	Shukla and Singh (2012)
34	Physciacae	Buellia disciformis (Fr.)Mudd	Jagatpur, Karanjia	Tree bark	-	Shukla and Singh (2011)
35	Physciacae	Buellia inornata Nyl	Sonemuda, Sambhudhara, Panchdhara	Tree bark	-	Shukla and Singh (2011)
36	Physciacae	Buellia Montana H. Magn.	Jagatpur	Tree bark	-	Shukla and Singh (2011)
37	Physciacae	Buellia punctata (Hoffm.) Massal.	Karanjia, Jagatpur, Panchdhara	Tree bark	-	Shukla and Singh (2011)
38	Physciacae	Buellia quartziana S. R. Singh & D. D. Awasthi	Sambhudhara	Tree bark	Endemic	Shukla and Singh (2012)
39	Physciacae	Cratiria obscurior Marbach & Kalb	Sambhudhara	Tree bark	-	Shukla and Singh (2012)
40	Physciacae	Dirinaria applanata (fee) D.D.Awasthi	Karanjia, Dhonipani, Jamnuadadar, Antaria, Lamni, Jalda, Panchdhara, Jagatpur	Tree bark	Common	Shukla and Singh (2011, 2012)

41	Physciacae	Hafellia disciformis (Fr.) Marbach & H. Mayrhofer	Jagatpur, Karanjia	Tree bark	-	Shukla and Singh (2012)
42	Physciacae	Heterodermia albidiflava (Kurok) D.D. Awasthi	Panchdhara	Tree bark	-	Shukla and Singh (2012)
43	Physciacae	Heterodermia boryi (Fee) Kr. P. Singh & S.R. Singh	Sambhudhara	Tree bark and soil	-	Shukla and Singh (2012)
44	Physciacae	Heterodermia dactyliza (Nyl.) Swinsc. & Krog	Karanjia	Tree bark and rock	-	Shukla and Singh (2011, 2012)
45	Physciacae	Heterodermia leucomela (L.) Poelt	Sambhudhara	Tree bark	-	Shukla and Singh (2011)
46	Physciacae	Heterodermia rubescens (Rasanen) D.D. Awasthi	Panchdhara, Tikaritola	Tree bark and rock	-	Shukla and Singh (2011, 2012)
47	Physciacae	Heterodermia tremulans (Mull. Arg.) W.L. Culb.	Amarkantak Heliped area	Tree bark, soil and rock	-	Shukla and Singh (2012)
48	Physciacae	Phaeophyscia endococcina (Korb.) Moberg & D.D. Awasthi	Near Nrmada temple	Tree bark and rock	-	Shukla and Singh (2012)
49	Physciacae	Physcia tribacia (Ach.) Nyl. D.D. Awasthi	Sambhudhara	Tree bark and rock	-	Shukla and Singh (2012)
50	Physciacae	Pyxine meissnerina Nyl. Bull. & D.D. Awasthi	Near Nrmada temple	Tree bark	-	Shukla and Singh (2012)
51	Physciacae	Pyxine sorediata (Ach.) Mont. & D.D. Awasthi	Mai-Ki-Bagia	Tree bark and rock	-	Shukla and Singh (2012)
52	Teloschistaceae	Caloplace flavorubescens (Hudson) J. Laundon	Jamunadader, Sambhudhara	Tree bark and rock	-	Shukla and Singh (2011, 2012)
53	Teloschistaceae	Caloplace malaensis (Rasanen) D.D. Awasthi	Sonemuda	Tree bark	-	Shukla and Singh (2011, 2012)
54	Teloschistaceae	Caloplaca vitellinula (Nyl.) H. Oliver & D.D. Awasthi	Kapildhara	Rock	-	Shukla and Singh (2012)

Bryophytes

The bryophytes are multicellular species that grow on rocks, soil or even on bark of standing trees. In all, 16 species of bryophytes belonging to 11 genera and 9 families are known from the biosphere reserve (Anon, 2007, 2009). The literature collected on this aspect revealed the existence of 28 new species of bryphytes (Tiwari *et al.*, 1995; Anon, 2010) representing 22 genera belonging to 11 families from Achanakmar-Amarkantak biosphere reserve (Table 4) resulting in a total of 44 species.

Table 4. Bryophytes reported from Achanakmar-Amarkantak biosphere reserve.

Sl.No	Family	Name of species	Distribution	Habitat	Reference
1	Brachytheciaceae	Rhynchostegium celebicum	+	Soil	Tiwari <i>et al</i> . (1995)
2	Bryaceae	Brachymenium exile	Amarkantak	Rock	Tiwari <i>et al</i> . (1995)
3	Bryaceae	Bryum capillare	Amarkantak	Soil	Tiwari <i>et al</i> . (1995)
4	Bryaceae	Pohlia gedeana	Amarkantak	Rock	Tiwari <i>et al</i> . (1995)
5	Calymperaceae	Octoblepharum albidum	Amarkantak	Tree bark	Tiwari <i>et al</i> . (1995)
6	Entodontaceae	Entodon rubicundus	Amarkantak		Tiwari <i>et al</i> . (1995)
7	Entodontaceae	E. scariosus	Amarkantak	Tree bark	Tiwari <i>et al</i> . (1995)
8	Entodontaceae	Erythrodontium julaceum	Kabirchabutra, Amarkantak	Tree bark	Tiwari <i>et al</i> . (1995)
9	Fabroniaeae	Levierella fabroniacea	Amarkantak	Tree bark	Tiwari <i>et al</i> . (1995)
10	Fissidentacea	Fissidens involutus	Amarkantak	Tree bark	Tiwari <i>et al</i> . (1995)
11	Fissidentacea	F. subpulchellus	Kabirchabutra	Rock	Tiwari <i>et al</i> . (1995)
12	Hypnaceae	Bryosedgwickia aurea	Kabirchabutra, Amarkantak	Tree bark	Tiwari <i>et al</i> . (1995)
13	Hypnaceae	Ectropothecium cygnicollum	Kabirchabutra, Amarkantak	Rock	Tiwari <i>et al</i> . (1995)
14	Hypnaceae	Hypnum aduncoides	Amarkantak	Tree bark and soil	Tiwari <i>et al</i> . (1995)
15	Hypnaceae	Isopterygium micans	Amarkantak	Rock and soil	Tiwari <i>et al</i> . (1995)
16	Hypnaceae	Pseudotaxiphy elegans	Kabirchabutra, Amarkantak	Soil and rock	Tiwari <i>et al</i> . (1995)
17	Hypnaceae	Taxiphyllum giraldii	Amarkantak	Soil	Tiwari <i>et al</i> . (1995)
18	Leskeaceae	Herpetineuron	Amarkantak	Tree bark	Tiwari <i>et al</i> . (1995)

		toccoae		and rock	
19	Pottiaceae	Anoectangium	Amarkantak	Wall	Tiwari <i>et al</i> . (1995)
		clarum			
20	Pottiaceae	Hyophila	Amarkantak	Soil and	Tiwari <i>et al</i> . (1995)
		involuta		rock	
21	Racopilaceae	Racopilum	Amarkantak	Tree bark	Tiwari <i>et al</i> . (1995)
		orthocapum			
22	Stereophyllaceae	Entodontopsis	Amarkantak	Tree bark	Tiwari <i>et al</i> . (1995)
		leucostega		and rock	
23	Stereophyllaceae	Entodontopsis	Amarkantak	Tree bark	Tiwari <i>et al</i> . (1995)
		anceps			
24	Stereophyllaceae	E. nitens	Kabirchabutra,	Tree bark	Tiwari <i>et al</i> . (1995)
			Amarkantak		
25	Thuidiaceae	Thuidium koelzii	Amarkantak	Rock	Tiwari <i>et al</i> . (1995)
26	Thuidiaceae	T. investe	Kabirchabutra	Rocks and	Tiwari <i>et al</i> . (1995)
				stem bark	
27	Thuidiaceae	T. kiasense	Amarkantak	Tree bark	Tiwari <i>et al</i> . (1995)
28	Thuidiaceae	Trachyphyllum	Amarkantak	Soil, rock	Tiwari <i>et al</i> . (1995)
		infecxum		and Tree	
				bark	

Pteridophytes

The biosphere reserve is rich in fern flora and many of them are threatened due to their over exploitation or habitat loss. Out of nearly 102 species of ferns existing in Chhattisgarh and Madhya Pradesh, 40 species belonging to 27 genera under 22 familes are reported from Achanakmar-Amarkantak biosphere reserve. The recent literature exhibited the existence of 9 new species of ferns (Shukla and Singh, 2009; Singh and Singh, 2013 representing 8 genera belonging to 5 families from Achanakmar-Amarkantak biosphere reserve (Table 5) resulting in a total of 53 species.

Table 5. Pteridophytes reported from Achanakmar-Amarkantak biosphere reserve.

Sl.	Family	Name of species	Locality	Habitat	Reference
No.					
1	Athyriaceae	Diplazium macrocarpa (Bory ex Willd.) kaulf.	-	Along water courses and moist places	Shukla and Singh (2009)
2	Davalliaceae	Nephrolepis cordifolia (L.) C. Presl	-		Singh and Singh (2013)
3	Davalliaceae	Nephrolepis exaltata	Sonemuda	Along streams	Shukla and

		(L.) Schott.			Singh (2009)
4	Polypodiaceae	Pleopeltis macrocarpa	-	-	Singh and Singh
		(Bory ex Willd.) Kaulf.			(2013)
5	Polypodiaceae	Lepisorus nudus (Hook.)	Along	Epiphytes on	Shukla and
		ching	Narmada river	tree trunks and	Singh (2009)
				branches	
6	Polypodiaceae	Leptochilus axillaris	Kapildhara	Creeping on wet	Shukla and
		(Cav.) Kaulf.		rocks	Singh (2009)
7	Pteridaceae	Actiniopteris radiata	Kapildhara	=	Singh and Singh
		(Sw.) Link			(2013)
8	Thelypteridaceae	Christella dentata	Rudraganga	Along ravines in	Shukla and
		(Forssk) Brown. et		the edge of	Singh (2009)
		Jermy.		flowing water	
9	Thelypteridaceae	Pseudocyclosorus	Sonemuda	Forest floor	Shukla and
		falcilobus (Hook.)			Singh (2009)

Angiosperms

The angiosperms are flowering plants having seeds protected within fruits. They are divided into two classes called monocotyledoneae having one cotyledon and dicotyledoneae having two cotyledons.

Monocots

It has already been reported that there are 317 species of monocotyledons belonging to 143 genera under 29 families widely distributed in Achanakmar-Amarkantak biosphere reserve (Anon, 2007b, 2009, 2010). Most of them are common excepting a few rare species or planted. The information collected on this aspect revealed the occurrence of 18 new species of monocot plants representing 16 genera (Anon, 2012) belonging to one family Poaceae from Achanakmar-Amarkantak biosphere reserve (Table 6) (Fig. 4) resulting in a total of 335 species.

Table 6. Monocotyledonous flora reported from Achanakmar-Amarkantak Biosphere Reserve

Sl.No	Species Name	Locality/ Habitat	Status	Reference
1	Arundinella bengalensis	Outskirts of forests		Shukla <i>et al.</i> (2009),
	(Spreng)			Singh <i>et al.</i> (2001)
2	Arthraxon hispidus	Forest valleys, along	Common	Sexena (1970) Shukla et
	(Thunb.) Makino	stream banks,		al. (2009), Singh et al.

		Shambhudhara		(2001)
3	Avena sativa L.		Cultivated	Shukla <i>et al.</i> (2009), Singh <i>et al.</i> (2001)
4	Brachiaria eruciformis (Sm.) Griseb.	Wasteplaces, Atariya, Mai Ki Bagia, Lamni		Shukla <i>et al.</i> (2009)
5	Brachiaria ramosa (L.) Stapf	Roadsides and outskirts of forests		Saxena (1970), Shukla <i>et al.</i> (2009)
6	Coelorachis clarkei (Hack.) Blatt. & McCann, J.	Along roadsides, Damgarh, Amadob, Kapildhara	Rare	Saxena (1970) Shukla <i>et a.</i> (2009), Singh <i>et al.</i> (2001)
7	Coix aquatica Roxb.	Along stream banks, Achanakmar	-	Shukla <i>et al.</i> (2009)
8	Dinebra retroflexa Paz., Denkschr.	In wastelands, Karanjiya	-	Shukla <i>et al</i> .(2009), Singh <i>et al</i> . (2001)
9	Echinochloa crusgalli (L.) P.Beauv	Along river and stream banks, Ramnagar	-	Shukla <i>et al.</i> (2009), Singh <i>et al.</i> (2001)
10	Echinochloa frumentacea Link, Hort.	Atariya	Cultivated	Shukla <i>et al.</i> (2009), Singh <i>et al.</i> (2001)
11	Oropetium roxburghianum (Steud.) S.M. Phillips	Amarkantak	-	Shukla <i>et al.</i> (2009), Singh <i>et al.</i> (2001)
12	Panicum brevifolium L.	Lamni	Cultivated	Shukla <i>et al.</i> (2009), Singh <i>et al.</i> (2001)
13	Paspalum distichum L.	Marshy places	Common	Saxena (1970), Murti and Panigrahi (1999), Shukla <i>et al.</i> (2009), Singh <i>et al.</i> (2001)
14	Phalaris minor Retz.	Weed in cultivated fields	Common	Shukla <i>et al.</i> (2009), Singh <i>et al.</i> (2001)
15	Polypogon monspeliensis (L.) Desf.	Moist and shady places, along Narmada river	Common	Shukla <i>et al</i> . (2009)
16	Sporobolus tenuissimus (Schrank) Kuntze	Along water courses and wasteplaces, Atariya	-	Shukla <i>et al.</i> (2009), Singh <i>et al.</i> (2001)
17	Triticum aestivium L.	Cultivated	Cultivated	Shukla <i>et al.</i> (2009), Singh <i>et al.</i> (2001)
18	Zea mays L.	Cultivated Ramnagar	Cultivated	Shukla <i>et al.</i> (2009), Singh <i>et al.</i> (2001)

Dicot

Previous reports exhibited 794 species of dicotyledonous flora representing 448 genera belonging to 106 families (Anon, 2007, 2009, 2010). Recent literature indicated the




Fig. 4. Grasses of Achanakmar-Amarkantak biosphere reserve

existence of 67 new species of dicot plants (Shukla and Singh, 2010; 2012 representing 60 genera belonging to 41 families from Achanakmar-Amarkantak biosphere reserve (Table 7) (Fig. 5) resulting in a total of 861 species.

Table 7. Dicotyledonous flora reported from Achanakmar-Amarkantak biosphere reserve.

Sl.No.	Family	Name of Species	Locality	Reference
1	Sterculiaceae	Abroma augusta (L.) L.f.	Amarkantak	Shukla and Singh (2010)
2	Amaranthaceae	Alternanthera paronychioides (St. Hill.)	Antaria	Shukla and Singh (2012)
3	Zingiberaceae	Alpinia calcarata Roscore	Antaria	Shukla and Singh (2012)
4	Amaranthaceae	Alternanthera paronychioides St. Hill	Rajendragram	Shukla and Singh (2012)
5	Convolvulaceae	Argyreia nervosa (Burm.F.) Boj.	Amarkantak	Shukla and Singh (2012)
6	Convolvulaceae	Argyreia sericea, Dazell & Gibson	Antaria	Shukla and Singh (2012)
7	Scrophulariaceae	Bacopa floribunda (R Br.) Wettst.	Along Narmada river	Shukla and Singh (2012)
8	Iridaceae	Belamcanda chinensis (L.) DC.	Kabir	Shukla and Singh (2012)
9	Cucurbitaceae	Bryonopsis laciniosa (L.) Naud.	Lamni	Shukla and Singh (2012)
10	Verbenaceae	Caryopteris bicolor (Roxb. ex. Hardw.) Mabb.	Amarkantak	Shukla and Singh (2012)
11	Flacourtiaceae	Casearia tomentosa Roxb.	Tharpathar	Shukla and Singh (2012)
12	Caesalpiniaceae	Cassia sophera (L)	Amarkantak	Shukla and Singh (2012)
13	Chenopodiaceae	Chenopodium murale (L.)	Antaria	Shukla and Singh (2012)
14	Verbenaceae	Clerodendrum philippinum (Schauer)	Mai-Ki-Bagia	Shukla and Singh (2012)
15	Verbenaceae	Clerodendrum phlomides (L.f.)	Amarkantak	Shukla and Singh (2012)
16	Verbenaceae	Clerodendrum splendens, G. Don ex James	Chaparwa	Shukla and Singh (2012)
17	Brassicaceae	Cochlearia cochleariodes (Roth) R. Sant. & Maheshw.	Sonemuda	Shukla and Singh (2012)
18	Combretaceae	Combretum roxburghii, Spreng.	Jalda	Shukla and Singh (2012)
19	Nyctaginaceae	Commicarpus chinensis (L.) Heimerl	Karanjia	Shukla and Singh (2012)
20	Tilliaceae	Corchorus capsularis L.	Kuba	Shukla and Singh

				(2012)
21	Boraginaceae	Cordia oblique, Willd.	Dhunipani	Shukla and Singh
21	Doruginaceae	Coraid oblique, Willa.	Diampain	(2012)
22	Fabaceae	Crotalaria bialata Schrank	Ramnagar	Shukla and Singh
22	Tubuccuc	Crotataria otatata Schiank	Rammagar	(2012)
23	Fabaceae	Crotalaria juncea L.	Karanjia	Shukla and Singh
23	1 abaccac	Croidiaria funcea L.	Karanjia	(2012)
24	Boraginaceae	Cynoglossum wallichi, G.	Jamunadader	Shukla and Singh
24	Doraginaceae	Don	Jamunadadei	(2012)
25	Solanaceae	Datura innoxa Mill.	Jaleshwar	Shukla and Singh
23	Bolanaceae		Jaicshwai	(2012)
26	Fabaceae	Desmodium laxiflorum DC	Kabir Chabutra	,
20	1 abaccac	Desmodium taxijiorum DC	Kaon Chaouna	(2012)
27	Dioscoreaceae	Dioscorea glabra Roxb.	Sonemuda	Shukla and Singh
21	Dioscorcaccac	Dioscorea giaora Roxo.	Soficinada	(2012)
28	Verbenaceae	Duranta erecta L.	Rudraganga	Shukla and Singh
20	Verbenaceae	Buranta crecta L.	Rudraganga	(2012)
29	Acanthaceae	Eranthemum pulchellum	Rudraganga	Shukla and Singh
2)	Acanthaccac	Andrews	Rudraganga	(2012)
30	Apiaceae	Eryngium foetidum	Sambhudhara	Shukla and Singh
30	Tipiaceae	Li yiigium joetiaum	Samonadiara	(2010)
31	Euphorbiaceae	Euphorbia nivulia Buch	Damgarh	Shukla and Singh
31	Laphorotaceae	Ham	Danigani	(2012)
32	Molluginaceae	Glinus latoides L.	Birarpani	Shukla and Singh
32	Wionuginaceae	Giinus tatotaes L.	Ditarpani	(2012)
33	Tiliaceae	Grewia abutilifolia Vent. ex	Panchdhara	Shukla and Singh
33	Timaccac	Juss.	Tanenanara	(2012)
34	Tiliaceae	Grewia eriocarpa Juss.	Laxmandhara	Shukla and Singh
				(2012)
35	Hypericaceae	Hypericum gaitii Haines	Chaparwa	Shukla and Singh
	J F	yr · · · · · · · · · · g		(2012)
36	Convolvulaceae	Jacquemontia paniculata	Amarkantak	Shukla and Singh
		(Burm. f.) Hall.f.		(2012)
37	Euphorbiaceae	Jatropha integerrima Jacq.	Antaria	Shukla and Singh
				(2012)
38	Juncaceae	Juncus bufonius L.	Baratinala	Shukla and Singh
		2	2	(2012)
39	Acanthaceae	Justicia latispica Gamble	Antaria	Shukla and Singh
		Summer of the second se		(2012)
40	Onagraceae	Ludwigia hyssopifolia (G.	Panchdhara	Shukla and Singh
		Don) Exell		(2012)
41	Malvaceae	Malachra capitata (L.) L.	Achanakmar	Shukla and Singh
		(=:, =:		(2012)
42	Fabaceae	Medicago polmorpha L.	Along	Shukla and Singh
			Narmada river	(2012)
43	Nymphaeaceae	Nymphaea rubra Roxb. ex	Kota	Shukla and Singh
	J F	Andrews		(2012)
44	Lamiaceae	Ocimum americanum L.	Antaria	Shukla and Singh
<u> </u>				

				(2012)
45	Lamiaceae	Ocimum basilicum L.	Mai-Ki-Bagia	Shukla and Singh (2012)
46	Lamiaceae	Ocimum gratissimum L.	Karanjia	Shukla and Singh (2012)
47	Oxalidaceae	Oxalis dehradunesis Raizada	Along Narmada river	Shukla and Singh (2012)
48	Pandanaceae	Pandanus odoratissimus L.f.	Dhunipani	Shukla and Singh (2012)
49	Asteraceae	Phyllocephalum indicum (Less.) Kirkman	Antaria	Shukla and Singh (2012)
50	Piperaceae	Piper longum L.	Rudraganga	Shukla and Singh (2012)
51	Polygalaceae	Polygala crotalariodes Buch Ham. ex DC.	Kabir	Shukla and Singh (2012)
52	Portulacaceae	Portulaca quardrifida L.	Antaria	Shukla and Singh (2012)
53	Amaranthaceae	Psilotrichum ferrugineum (Roxb.) Moq.	Karanjia	Shukla and Singh (2012)
54	Euphorbiaceae	Putranjiva roxburghii Wall.	Lamni	Shukla and Singh (2012)
55	Fabaceae	Rhynchosia rothii Benth. ex. Aitch	Ramnagar	Shukla and Singh (2012)
56	Apocynaceae	Rauwolfia tetraphylla L.	Kapildhara	Shukla and Singh (2010)
57	Solanaceae	Solanum torvum Sw.	Laxmandhara	Shukla and Singh (2012)
58	Rubiaceae	Spermacoce pusilla Wall.	Along Narmada	Shukla and Singh (2012)
59	Asteraceae	Spilanthes calva DC.	Kuba	Shukla and Singh (2012)
60	Verbenaceae	Stachytarpheta jamaicensis (L.) Vahi.	Antaria	Shukla and Singh (2012)
61	Fabaceae	Tephrosia pumila (Lam.) Pers.	Antaria	Shukla and Singh (2012)
62	Menispermaceae	Tinospora cardifolia (Willd.) Miers	Amarkantak	Shukla and Singh (2012)
63	Zygophyllaceae	Tribulus terrestris L.	Antaria	Shukla and Singh (2012)
64	Typhaceae	Typha angustifolia L.	Barighat	Shukla and Singh (2012)
65	Fabaceae	Vigna subramanianus (Babu ex Raizada) Raizada	Karangia	Shukla and Singh (2012)
66	Verbenaceae	Vitex leucoxylon L.f.	Tharpather	Shukla and Singh (2012)
67	Solanaceae	Withania somnifera (L.) Dunal	Near forest garden Amarkantak	Shukla and Singh (2012)



Fig. 5. Tree species of Achanakmar-Amarkantak biosphere reserve

Faunal resources

The faunal resources of Acanakmar-Amarkantak biosphere reserve are very rich and varied. It comprises of 324 species of identified fauna (Anon, 2010), out of which 114 species belong to invertebrate and 210 species belong to vertebrate (Anon, 2008). Among the invertebrates, 5 species belong to Chilopoda (Khanna, 2006), 84 species belong to Lepidoptera (49 butterflies and 35 moths) (Gupta and Mondal, 2005; Singh and Chandra, 2008; Chandra et al., 2006; Roychoudhury et al., 2007), 24 species belong to Coleoptera (Roychoudhury et al., 2004; Joshi et al., 2006; Anon, 2008) and only one species belongs to Orthoptera (Chandra and Gupta, 2005). Among the vertebrates, 16 species belong to Pisces (Chandra, 2006), 10 species belong to Amphibia (Das and Chandra, 1997; Chandra and Pandey, 2004; Chandra, 2006b), 15 species belong to Reptilia (Kalaiarasan et al., 1991; Chandra and Pandey, 2005; Chandra, 2006b), 142 species belong to Aves (Ali, 1946, 1996; Tiwari, 1997; Chandra, 2006b) and 27 species belong to Mammalia (Tiwari et al., 1995, Tiwari, 1997; Harshey and Chandra, 2001, Chandra, 2006b; Akthtar and Chauhan, 2007). Among fauna, there are 2 critically endangered species, viz. Philautus sanctisilvaticus (Amphibia: Hylidae), Gyps bengalensis (Aves: Accipitridae) and 2 endangered fauna, viz. Notopterus chitala (Pisces: Notopteridae), Panthera tigris (Mammalia: Felidae) besides, 51 low risk to vulnerable species as per IUCN categorization (Anon, 2010). The area of the BR has a known habitat for animals like tiger, bison, bear, spotted deer, barking deer, panther, wild cat, fox, wild dog, sambhar, four horned antelope, mouse deer, etc (Anon, 2008). It has rugged terrain as well as grasslands giving shelter to wildlife in all seasons. Rich dense forests dominated by sal and its associates give way to high precipitation further enhancing and promoting moist habitat and supported plant diversity.

Among the fauna, the perusal of recent literature revealed only 15 species of beetles (Coleoptera: Scarabaeidae) as new addition to the insect faunal composition of Acanakmar-Amarkantak biosphere reserve (Table 8) (Chandra and Gupta, 2012). Earlier, 26 species of beetles have already been reported (2008, 2009, 2010). Thus, as per the latest knowledge, a total of 41 species of beetles occurr in Achanakmar-Amarkanatk biosphere reserve.

Table 8. Beetles reported from Achanakmar-Amarkantak biosphere reserve.

S.No.	Family	Name of species	Locality	Reference
1	Scarabaeidae	Adoretus bicolar Brenske	Atariya,	Chandra and
			Chhaparwa	Gupta (2012)
2	Scarabaeidae	Alissonotum simile Arrow	Atariya,	Chandra and
			Chhaparwa	Gupta (2012)
3	Scarabaeidae	Anomala bengalensis (Blanchard)	Atariya,	Chandra and
			Chhaparwa	Gupta (2012)
4	Scarabaeidae	Anomala cantori (Hope)	Chhaparwa	Chandra and
				Gupta (2012)
5	Scarabaeidae	Anomala polita (Blanchard)	Atariya,	Chandra and
			Chhaparwa	Gupta (2012)
6	Scarabaeidae	Anomala spp.	Chhaparwa	Chandra and
				Gupta (2012)
7	Scarabaeidae	Anomala varicolor (Gyllenhal)	Atariya,	Chandra and
			Chhaparwa	Gupta (2012)
8	Scarabaeidae	Apogonia proxima Waterhouse	Chhaparwa	Chandra and
				Gupta (2012)
9	Scarabaeidae	Heteronychus lioderes Redtenbacher	Chhaparwa	Chandra and
				Gupta (2012)
10	Scarabaeidae	Holotrichia sculpticollis Blanchard	Chhaparwa	Chandra and
				Gupta (2012)
11	Scarabaeidae	Mimela macleayana (Vigors)	Chhaparwa	Chandra and
				Gupta (2012)
12	Scarabaeidae	Oxycetonia versicolor (Febricius)	Chhaparwa	Chandra and
				Gupta (2012)
13	Scarabaeidae	Popillia laevis, Burmeister	Chhaparwa	Chandra and
				Gupta (2012)
14	Scarabaeidae	Schizonycha ruficollis (Fabricius)	Atariya	Chandra and
				Gupta (2012)
15	Scarabaeidae	Xylotrupes gideon (Linnaeus)	Chhaparwa	Chandra and
				Gupta (2012)

Socio-economic studies

Indigenous traditional knowledge plays an important role in sustainable development and enhancement of socio-economic status of tribal peoples. Singh *et al.* (2004) have reported ethnomedicinal and indigenous knowledge of pteridophytes, *Dryopteris cochleata* and *Tectaria coadunate* among the tribal communities of Achanakmar-Amarkantak biosphere reserve. Singh and Dixit (2005) have identified and reported ethnomedicinal vaule of 22 species of pteridophytes in Achanakmar-Amarkantak biosphere reserve. Singh *et al.* (2005)

have reported ethnomedicinal usage of eight pteridophytes by the local tribes of Achanakmar-Amarkantak biosphere reserve. Tiwari and Bharat (2008) have studied 33 natural dye-yielding plants and indigenous knowledge of dye preparation in Achanakmar-Amarkantak biosphere reserve. Bondya et al. (2009) have collected information on exploitation of 47 ethnomedicinal plants and their marketing status in Achanakmar-Amarkantak biosphere reserve. Bhat and Tiwari (2011) have collected indigenous knowledge of six communities of Achanakmar-Amarkantak biosphere reserve on utilization, conservation and sustainability of 36 species of NTFP. Singh et al. (2011) have documented utilization of 26 tree species by local inhabitants of Achanakmar-Amarkantak biosphere reserve. Sahu (2011) has reported 20 plants species used by Gond and Baiga women in ethnogynaecological disorder in Achanakmar-Amarkantak biosphere reserve. Kapale (2012) has documented 55 forest plant species with their different uses Baiga tribes in Achanakmar-Amarkantak biosphere reserve. Malviya et al. (2012) has studied antibacterial activity of five ethnomedicinal plants of Achanakmar-Amarkantak biosphere reserve. Shukla et al. (2012) have reported applications and uses of 10 threatened medicinal plants of Achanakmar-Amarkantak biosphere reserve. Based on the above information, a long list of 184 species of plants consisting of 24 species of pteridophytes and 160 species of angiosperms showing the ethnobotanical and ethnomedicinal uses are presented in table 9.

Table 9. Ethnobotanical and ethnomedicinal uses of pteridophytic and angiospermic plant species reported from Achanakmar-Amarkantak biosphere reserve.

Sl.	Name of Species	Local	Family	Useful	Uses	Reference
No.		Name		part		
Pterid	ophyte					
1	Adiantum	Hansraj	Adiantaceae	Whole	Medicine	Bondya et al.
	capillus-veneris			plant		(2009)
	L.					
2	Adiantum	Kalijhant	Adiantaceae	Root and	Medicine	Kapale (2012)
	philippense (L)			Leaf		
3	Dryopteris	Bhanki	Aspidiaceae	Rhizome	Medicine	Singh et al.
	cochleata (D.					(2004, 2005),
	Don) C. Chr.					Bondya et al.
						(2009)
4	Dryopteris sp.	Jatasankari	Aspidiaceae	Root and	Medicine	Kapale (2012)
	· - •		_	leaf		
5	Tectaria	Jata Shankri	Aspidiaceae	Rhizome,	Medicine	Singh et al.

	coadunata (Wall. ex Hook. et Grev.) C. Chr.			stem and stripe		(2004, 2005), Bondya <i>et al.</i> (2009), Kapale (2012)
6	Bechnum orientale L.	Hastajori	Blechnaceae	Leaves	Medicine	Singh <i>et al.</i> (2005)
7	Alsophila balakrishnanii (Dixit et Tripathi) R.D. Dixit	Jatamanshi	Cyatheaceae	Roots	Medicine	Singh <i>et al</i> (2005), Bondya <i>et al</i> . (2009)
8	Nephrolepis exaltata (L.)Schott.	Fish bone fern	Davalliaceae	Rhizome	Medicine	Singh <i>et al</i> (2004, 2005)
9	Nephrolepis cordifolia (L.)C.Presl.	Nechii	Davalliaceae		Medicine	Singh <i>et al.</i> (2004, 2005)
10	Dryopteris cochleata (D.Don) C.Chr.	Jatashankari	Dryopterida- ceae	Rhizome, stem and stripe	Medicine	Singh <i>et al.</i> (2004), Singh <i>et al</i> (2005)
11	Equisetum ramossissimum Desf. Ssp. debile (Roxb. Ex Vauch) Hauch	Hadjod	Equisetaceae	Rhizome	Medicine	Singh <i>et al.</i> (2004) Singh <i>et al</i> (2005), Singh and Dixit (2005)
12	Lygodium flexuosum (L.) Sw.	Indrajau Kalijar	Lygodiaceae	Roots Leaf and Stem	Medicine	Bondya <i>et al.</i> (2009), Singh <i>et al.</i> (2005), Kapale (2012)
13	Marsilea spp.	Pan bhajee	Marsileaceae	Leaves	Vegetable	Kapale, 2012
14	Ophioglossum reticulatum L.	Van palak	Ophiglossa- ceae	Fresh leaves	Medicine	Singh <i>et al</i> . (2005)
15	Pleopeltis macrocarpa (Bory ex Willd.) Kaulf	-	Polypodiaceae	Whole plant	Medicine	Singh <i>et al.</i> (2004)
16	Actinopteris radiate(Sw.)Link	Mayurshikha	Pteridaceae	Leaves paste	Medicine	Singh <i>et al</i> . (2004)
17	Cheilanthes albomarginata C.B. Clarke	Glade fern	Pteridaceae	fronds	Medicine	Singh <i>et al</i> . (2004)
18	Cheilanthes farinosa (Forsk.) Kaulf.	Silver fern, Nanha	Pteridaceae	fronds	Medicine	Singh <i>et al</i> . (2004, 2005)
19	Cheilanthes tenuifolia (Burm.) Sw.	Dodhari	Pteridaceae	Rhizome	Medicine	Singh <i>et al</i> . (2005)

20	Marselia minuta L.	Caupatiya	Salviniaceae	Whole plant	Medicine	Singh <i>et al</i> . (2004)
21	Selaginella	Sanjivini	Selaginella-	Leaf	Medicine	Singh et al.
	bryopteris (L.)		ceae			(2004) Singh
	Baker					and Dixit
						(2005), Singh <i>et</i>
						al. (2005),
						Kapale (2012)
22	Selaginella	Chhoti	Selaginella-	Whole	Medicine	Singh et al.
	ciliaris (Retz.)	Sanjivan	ceae	plant		(2004), Singh
22	Spring	G :: : : : : :	C - 1 1 11 -	F1.	M . 1' . '	and Dixit (2005)
23	Selaginella	Sanjivini	Selaginella-	Fronds	Medicine	Singh et al.
	repanda (Desv. Ex Poir.) Spring		ceae			(2004), Singh and Dixit (2005)
24	Christella dentata	Rakat bilar	Thelypterida-	Roots	Medicine	Bondya <i>et al</i> .
24	(Forssk.)	Kakat bilai	ceae	Roots	Miculcine	(2009)
	Browsey & Jerry		Ceac			(2007)
Angio	osperms					
25	Ablemoschus	Kasturi	Malvaceae	Seeds	Medicine	Bondya et al.
	moschatus Medic	Bhindi				(2009)
26	Abroma angusta	Ulatkambal	Sterculiaceae	Whole	Medicine	Kapale (2012)
	Linn.			plant		
27	Abrus precatorius	Gumchi	Fabaceae	Leaves	Medicine	Bondya et al.
	Linn.					(2009)
28	Abutilon indicum	Kanghi	Malvaceae	Whole	Medicine	Kapale (2012)
	(Linn.) Sweet			plant		
29	Acacia arabica	Babool	Mimosaceae	Leave	Medicine	Bhat and Tiwari
	(Lamk.) Willd.			Fruit		(2011)
20	A	171) / · · · · · · · · · · · · · · · · · ·	Bark	D	Tiwari and
30	Acacia catechu	Khair	Mimosaceae	Bark	Dye	
31	(Linn. f.) Willd. Acacia	Safed kikar	Mimosaceae	Bark and	Dye	Bharat (2008) Tiwari and
31	leucocephloea	Saleu Kikai	Milliosaceae	Leaves	Dye	Bharat (2008)
	(Roxb.) Willd.			Leaves		Dilarat (2006)
32	Acacia nilotica	Babul	Mimosaceae	Leaves,	Medicine	Bhat and Tiwari
	(L.) Benth ex	Duoui	1,1111100000000	Fruits and		(2011)
	Brenan			Bark		(2011)
33	Acacia nilotica	Babool	Mimosaceae	Seeds	Dye	Tiwari and
	(Linn.) Willd. ex					Bharat (2008)
	Delile					
34	Achyranthus	Chirchitta	Amaranthaceae	Roots	Medicine	Sahu (2011)
	aspera L.					
35	Acorus calamus	Bach	Araceae	Rhizome	Medicine	Bondya et al.
	L.					(2009)
36	Adhatoda vasica	Adusa	Acanthaceae		Medicine	Kapale (2012)
				Fruit		

37	Aegle marmelos (L.) Correa.	Bel	Rutaceae	Fruits	Food and medicine	Singh <i>et al</i> . (2011), Bhat and Tiwari (2011)
38	Allium wallichii	Van lahsun	Amaryllideceae	Whole plant	Medicine	Kapale (2012)
39	Aloe vera L.	Gwarpatha	Liliaceae	Leaves	Medicine	Sahu (2011)
40	Alstonia scholaris (L.)	Saptparni	Apocynaceae		Medicine	Sahu (2011)
41	Amaranthus hybridus L.	Lal bhajee	Amaranthaceae	Leaves	Vegetable	Kapale (2012)
42	Amaranthus paniculatus L.	Van Choulai	Amaranthaceae	Leaves	Vegetable	Kapale (2012)
43	Amaranthus spinosus L.	Katbhajee	Amaranthaceae	Leaves	Vegetable	Kapale (2012)
44	Amaranthus viridis L.	Purpuri bhajee	Amaranthaceae	Leaves and seeds	Vegetable	Kapale (2012)
45	Amorphophallus campanulatus Nicolson	Suran	Araceae	Corm	Food	Kapale (2012)
46	Andrographis paniculata Nees	Kalmegh	Acanthaceae	Whole plant	Medicine	Bondya <i>et al</i> . (2009), Kapale (2012)
47	Anogeissus latifolia (Roxb. ex DC.) Wallich ex Guill. & Perr.	Dhawra	Combretaceae	Roots and Bark	Medicine	Singh <i>et al.</i> (2011)
48	Annona squamosa (L.)	Sitaphal	Annonaceae	Leaves	Medicine	Sahu (2011)
49	Argyreia nervosa (Burm.f.)Boj.	Vidhara	Convolvulaceae	Leaf	Medicine	Kapale (2012)
50	Ariseama spp.	Van suran	Araceae	Tuber	Vegetable	Kapale (2012)
51	Ariseama tortuosum Schott	Van makka	Araceae	Fruit	Medicine	Kapale (2012)
52	Artocarpus heterophyllus Lam.	Kathal	Moraceae	Wood	Dye	Tiwari and Bharat (2008)
53	Artocarpus lakoocha Roxb.	Barhal	Moraceae	Wood	Dye	Tiwari and Bharat (2008)
54	Asparagus racemosus Willd.	Satavar	Liliaceae	Roots	Medicine	Bondya <i>et al</i> . (2009), Sahu (2011)
55	Bambusa arundinacea (Willd.)	Kareel	Poaceae	Young shoot	Vegetable	Kapale (2012)
56	Bambusa vulgaris Schard. ex-J.C.	Bans	Poaceae	Stem	Foods and	Singh <i>et al</i> . (2011)

	Wendl.				Medicine	
57	Barleria prionitis	Katsariya	Acanthaceae	Leaves	Medicine	Kapale (2012)
	Linn.			and roots		
58	Bauhinia	Amti	Caesalpiniaceae	Bark and	Food	Singh et al.
	malabarica Roxb.			Leaves		(2011)
59	Bauhinia	Koliari	Caesalpiniaceae	Young	Vegetable	Kapale (2012)
	purpurea L.	Bhajee	G 1::	leaves) / 1° °	G' 1
60	Bauhinia vahlii	Mahul	Caesalpiniaceae	Stem bark and	Medicine	Singh <i>et al</i> .
	Wight. and Arnott.			leaves	and Leaves	(2011)
	Amou.			icaves	used for	
					making a	
					Cup and	
					plate	
61	Bauhinia	Kachnaar	Caesalpiniaceae	Bark	Medicine	Bhat and Tiwari
	variegata Linn.		•			(2011)
62	Berberis aristata	Daru haldi	Berberidaceae	Root and	Dye	Tiwari and
	DC.			tubers		Bharat (2008)
63	Bixa orellana	Sinduri	Bixaceae	Seeds	Dye	Tiwari and
	Linn.	D 1 1	NY	70	3.6.11.1	Bharat (2008)
64	Boerhaavia	Patherchatt	Nyctaginaceae	Roots	Medicine	Sahu (2011)
65	diffusa L. Bridelia retusa	a Kasai	Euphorbiaceae	Fruits	Food	Singh <i>et al</i> .
0.5	(L.) Spreng.	Kasai	Euphorbiaceae	Fluits	F00 u	(2011)
66	Bryonia alba.	Shivlingi	Cucurbitaceae	Leaf	Medicine	Kapale (2012)
67	Bryonopsis	Shivlingi	Cucurbitaceae	Seeds	Medicine	Bondya <i>et al</i> .
	laciniosa (L.)					(2009)
68	Buchanania	Chironji,	Anacardiaceae	Fruits and	Medicine	Bhat and Tiwari
	lanzan Spreng.	Char		Seed	and food	(2011), Singh <i>et</i>
	_	D 1 1		***	- 1	al. (2011)
69	Butea	Palash	Fabaceae	Flowers,	Dye and	Tiwari and
	monosperma			Barks	medicine	Bharat (2008),
	(Lam.) Kuntze					Bhat and Tiwari (2011), Sahu
						(2011), Sanu (2011)
70	Butea superba	Palash lata	Fabaceae	Root	Dye	Tiwari and
	Roxb.		_ = ===================================	tubers	, -	Bharat (2008)
71	Caesalpinia	Gataran	Caesalpiniaceae	Seeds	Medicine	Bondya et al.
	bonduc (L.)					(2009)
	Roxb.					
72	Cajanus	Ban Kurthi	Fabaceae	Seeds	Medicine	Bondya et al.
	scarabaeoides					(2009)
	(L.) du Petit					
72	Theu.	Kumbhi	Loouthidesess	Florians	Modiaina	Dhot and Times
73	Careya arborea Roxb.	Kumom	Lecythidaceae	Flowers	Medicine	Bhat and Tiwari (2011)
	NUAU.	1				(2011)

74	Casearia graveolens Dalzell	Chilhi	Flacourtiaceae	Fruits	Beads, fish poison	Singh <i>et al.</i> (2011)
75	Cassia alata	Higlaj	Caesalpiniaceae	Bark	Medicine	Kapale (2012)
76	Cassia fistula	Amaltas	Caesalpiniaceae	Flowers,	Medicine	Bhat and Tiwari
	Linn.		1	Leaves		(2011), Sahu
						(2011)
77	Cassia tora L.	Charota	Caesalpiniaceae	Leaves	Vegetable	Kapale (2012),
		bhaji	1		and	Sahu (2011)
					medicine	, ,
78	Celastrus	Kujri	Celastraceae	Seeds	Medicine	Bondya et al.
	paniculatus					(2009)
	Willd.					
79	Celosia argentea	Phul bhajee	Amaranthaceae	Leaves	Vegetable	Kapale (2012)
	Linn.					
80	Centella asiatica	Brahmi	Apiaceace	Leaf	Medicine	Kapale (2012),
	(Linn.)Urban syn.					Bondya <i>et al</i> .
	Hydrocotyle					(2009), Kapale
	asiatica Linn.					(2012)
81	Centratherum	Vanjira	Asteraceae	Whole	Medicine	Kapale (2012)
	anthelminticum			plants		
82	Chloroxylon	Buruta	Rutaceae	Leaves	Medicine	Bhat and Tiwari
	swietenia DC					(2011)
83	Citrus aurantium	Khatta nibu	Rutaceae	Fruits	Medicine	Bhat and Tiwari
0.5		ixiiatta iiiou	Rutaceae	Truits	Medicine	
	Linn.					(2011)
84	Linn. Cleistanthus	Karra	Euphorbiaceae	Bark,	Fish	(2011) Singh <i>et al</i> .
	Linn. Cleistanthus collinus (Roxb.)			Bark, Leaves,	Fish poison	(2011) Singh <i>et al.</i> (2011), Bhat and
	Linn. Cleistanthus			Bark, Leaves, Roots and	Fish poison and	(2011) Singh <i>et al</i> .
84	Linn. Cleistanthus collinus (Roxb.) Benth. ex Hook.f.	Karra	Euphorbiaceae	Bark, Leaves, Roots and Fruits	Fish poison and medicine	(2011) Singh <i>et al.</i> (2011), Bhat and Tiwari (2011)
	Linn. Cleistanthus collinus (Roxb.) Benth. ex Hook.f. Coccinia grandis			Bark, Leaves, Roots and	Fish poison and	(2011) Singh <i>et al.</i> (2011), Bhat and
84	Linn. Cleistanthus collinus (Roxb.) Benth. ex Hook.f. Coccinia grandis L.	Karra Kundru	Euphorbiaceae Cucurbitaceae	Bark, Leaves, Roots and Fruits Fruits	Fish poison and medicine Vegetable	(2011) Singh <i>et al.</i> (2011), Bhat and Tiwari (2011) Kapale (2012)
84	Linn. Cleistanthus collinus (Roxb.) Benth. ex Hook.f. Coccinia grandis L. Cocculus hirsutus	Karra	Euphorbiaceae	Bark, Leaves, Roots and Fruits Fruits	Fish poison and medicine	(2011) Singh <i>et al.</i> (2011), Bhat and Tiwari (2011)
84 85 86	Linn. Cleistanthus collinus (Roxb.) Benth. ex Hook.f. Coccinia grandis L. Cocculus hirsutus L. Diels	Karra Kundru Jaljamni	Euphorbiaceae Cucurbitaceae Menispermaceae	Bark, Leaves, Roots and Fruits Fruits Leaves	Fish poison and medicine Vegetable Medicine	(2011) Singh et al. (2011), Bhat and Tiwari (2011) Kapale (2012) Sahu (2011)
84	Linn. Cleistanthus collinus (Roxb.) Benth. ex Hook.f. Coccinia grandis L. Cocculus hirsutus L. Diels Colocasia	Karra Kundru	Euphorbiaceae Cucurbitaceae	Bark, Leaves, Roots and Fruits Fruits	Fish poison and medicine Vegetable	(2011) Singh <i>et al.</i> (2011), Bhat and Tiwari (2011) Kapale (2012)
84 85 86 87	Linn. Cleistanthus collinus (Roxb.) Benth. ex Hook.f. Coccinia grandis L. Cocculus hirsutus L. Diels Colocasia esculantum L.	Karra Kundru Jaljamni Boda kand	Euphorbiaceae Cucurbitaceae Menispermaceae Araceae	Bark, Leaves, Roots and Fruits Fruits Leaves	Fish poison and medicine Vegetable Medicine	(2011) Singh et al. (2011), Bhat and Tiwari (2011) Kapale (2012) Sahu (2011) Kapale (2012)
84 85 86	Linn. Cleistanthus collinus (Roxb.) Benth. ex Hook.f. Coccinia grandis L. Cocculus hirsutus L. Diels Colocasia esculantum L. Coriandrum	Karra Kundru Jaljamni	Euphorbiaceae Cucurbitaceae Menispermaceae	Bark, Leaves, Roots and Fruits Fruits Leaves	Fish poison and medicine Vegetable Medicine	(2011) Singh <i>et al.</i> (2011), Bhat and Tiwari (2011) Kapale (2012) Sahu (2011) Kapale (2012) Bhat and Tiwari
84 85 86 87 88	Linn. Cleistanthus collinus (Roxb.) Benth. ex Hook.f. Coccinia grandis L. Cocculus hirsutus L. Diels Colocasia esculantum L. Coriandrum sativum Linn.	Karra Kundru Jaljamni Boda kand Dhania	Euphorbiaceae Cucurbitaceae Menispermaceae Araceae Umbelliferae	Bark, Leaves, Roots and Fruits Fruits Leaves Tuber Leaves	Fish poison and medicine Vegetable Medicine Vegetable Medicine	(2011) Singh et al. (2011), Bhat and Tiwari (2011) Kapale (2012) Sahu (2011) Kapale (2012) Bhat and Tiwari (2011)
84 85 86 87	Linn. Cleistanthus collinus (Roxb.) Benth. ex Hook.f. Coccinia grandis L. Cocculus hirsutus L. Diels Colocasia esculantum L. Coriandrum sativum Linn. Costus speciosus	Karra Kundru Jaljamni Boda kand	Euphorbiaceae Cucurbitaceae Menispermaceae Araceae	Bark, Leaves, Roots and Fruits Fruits Leaves	Fish poison and medicine Vegetable Medicine	(2011) Singh <i>et al.</i> (2011), Bhat and Tiwari (2011) Kapale (2012) Sahu (2011) Kapale (2012) Bhat and Tiwari
84 85 86 87 88	Linn. Cleistanthus collinus (Roxb.) Benth. ex Hook.f. Coccinia grandis L. Cocculus hirsutus L. Diels Colocasia esculantum L. Coriandrum sativum Linn. Costus speciosus Linn.	Karra Kundru Jaljamni Boda kand Dhania Kevkand	Euphorbiaceae Cucurbitaceae Menispermaceae Araceae Umbelliferae Costaceae	Bark, Leaves, Roots and Fruits Fruits Leaves Tuber Leaves Tuber	Fish poison and medicine Vegetable Medicine Vegetable Medicine	(2011) Singh et al. (2011), Bhat and Tiwari (2011) Kapale (2012) Sahu (2011) Kapale (2012) Bhat and Tiwari (2011) Kapale (2012)
84 85 86 87 88	Linn. Cleistanthus collinus (Roxb.) Benth. ex Hook.f. Coccinia grandis L. Cocculus hirsutus L. Diels Colocasia esculantum L. Coriandrum sativum Linn. Costus speciosus Linn. Crinum asiaticum	Karra Kundru Jaljamni Boda kand Dhania	Euphorbiaceae Cucurbitaceae Menispermaceae Araceae Umbelliferae	Bark, Leaves, Roots and Fruits Fruits Leaves Tuber Leaves Tuber Whole	Fish poison and medicine Vegetable Medicine Vegetable Medicine	(2011) Singh et al. (2011), Bhat and Tiwari (2011) Kapale (2012) Sahu (2011) Kapale (2012) Bhat and Tiwari (2011)
84 85 86 87 88 89	Linn. Cleistanthus collinus (Roxb.) Benth. ex Hook.f. Coccinia grandis L. Cocculus hirsutus L. Diels Colocasia esculantum L. Coriandrum sativum Linn. Costus speciosus Linn. Crinum asiaticum Linn.	Karra Kundru Jaljamni Boda kand Dhania Kevkand Sudarshan	Euphorbiaceae Cucurbitaceae Menispermaceae Araceae Umbelliferae Costaceae Amaryllidaceae	Bark, Leaves, Roots and Fruits Fruits Leaves Tuber Leaves Tuber Whole plants	Fish poison and medicine Vegetable Medicine Vegetable Medicine Vegetable Medicine	(2011) Singh et al. (2011), Bhat and Tiwari (2011) Kapale (2012) Sahu (2011) Kapale (2012) Bhat and Tiwari (2011) Kapale (2012) Kapale (2012)
84 85 86 87 88	Linn. Cleistanthus collinus (Roxb.) Benth. ex Hook.f. Coccinia grandis L. Cocculus hirsutus L. Diels Colocasia esculantum L. Coriandrum sativum Linn. Costus speciosus Linn. Crinum asiaticum Linn. Curculigo	Karra Kundru Jaljamni Boda kand Dhania Kevkand	Euphorbiaceae Cucurbitaceae Menispermaceae Araceae Umbelliferae Costaceae	Bark, Leaves, Roots and Fruits Fruits Leaves Tuber Leaves Tuber Whole plants Tuberous	Fish poison and medicine Vegetable Medicine Vegetable Medicine	(2011) Singh et al. (2011), Bhat and Tiwari (2011) Kapale (2012) Sahu (2011) Kapale (2012) Bhat and Tiwari (2011) Kapale (2012) Kapale (2012) Bondya et al.
84 85 86 87 88 89	Linn. Cleistanthus collinus (Roxb.) Benth. ex Hook.f. Coccinia grandis L. Cocculus hirsutus L. Diels Colocasia esculantum L. Coriandrum sativum Linn. Costus speciosus Linn. Crinum asiaticum Linn. Curculigo orchioides	Karra Kundru Jaljamni Boda kand Dhania Kevkand Sudarshan	Euphorbiaceae Cucurbitaceae Menispermaceae Araceae Umbelliferae Costaceae Amaryllidaceae	Bark, Leaves, Roots and Fruits Fruits Leaves Tuber Leaves Tuber Whole plants	Fish poison and medicine Vegetable Medicine Vegetable Medicine Vegetable Medicine	(2011) Singh et al. (2011), Bhat and Tiwari (2011) Kapale (2012) Sahu (2011) Kapale (2012) Bhat and Tiwari (2011) Kapale (2012) Kapale (2012) Bondya et al. (2009), Sahu
84 85 86 87 88 89	Linn. Cleistanthus collinus (Roxb.) Benth. ex Hook.f. Coccinia grandis L. Cocculus hirsutus L. Diels Colocasia esculantum L. Coriandrum sativum Linn. Costus speciosus Linn. Crinum asiaticum Linn. Curculigo	Karra Kundru Jaljamni Boda kand Dhania Kevkand Sudarshan	Euphorbiaceae Cucurbitaceae Menispermaceae Araceae Umbelliferae Costaceae Amaryllidaceae	Bark, Leaves, Roots and Fruits Fruits Leaves Tuber Leaves Tuber Whole plants Tuberous	Fish poison and medicine Vegetable Medicine Vegetable Medicine Vegetable Medicine	(2011) Singh et al. (2011), Bhat and Tiwari (2011) Kapale (2012) Sahu (2011) Kapale (2012) Bhat and Tiwari (2011) Kapale (2012) Kapale (2012) Bondya et al. (2009), Sahu (2011), Singh et
84 85 86 87 88 89	Linn. Cleistanthus collinus (Roxb.) Benth. ex Hook.f. Coccinia grandis L. Cocculus hirsutus L. Diels Colocasia esculantum L. Coriandrum sativum Linn. Costus speciosus Linn. Crinum asiaticum Linn. Curculigo orchioides	Karra Kundru Jaljamni Boda kand Dhania Kevkand Sudarshan	Euphorbiaceae Cucurbitaceae Menispermaceae Araceae Umbelliferae Costaceae Amaryllidaceae	Bark, Leaves, Roots and Fruits Fruits Leaves Tuber Leaves Tuber Whole plants Tuberous	Fish poison and medicine Vegetable Medicine Vegetable Medicine Vegetable Medicine	(2011) Singh et al. (2011), Bhat and Tiwari (2011) Kapale (2012) Sahu (2011) Kapale (2012) Bhat and Tiwari (2011) Kapale (2012) Kapale (2012) Bondya et al. (2009), Sahu

	angustifolia Roxb.				food	Bharat (2008), Singh <i>et al.</i> (2011)
93	Curcuma aromatica Salisb.	Ban haldi	Zingiberaceae	Tubers	Dye	Tiwari and Bharat (2008)
94	Curcuma longa Linn.	Haldi	Zingiberaceae	Tubers	Dye	Tiwari and Bharat (2008)
95	Cuscuta reflexa Ro xb.	Amarbel	Convolvulaceae			Sahu (2011)
96	Cyperus rotundus L.	Motha	Cyperaceae	Tuberous roots	Medicine	Bondya <i>et al</i> . (2009)
97	Dalbergia sissoo Roxb.	Sisham	Fabaceae	Bark	Medicine	Bhat and Tiwari (2011)
98	Datura metel Linn.	Kala Datura	Solanaceae	Roots	Medicine	Sahu (2011)
99	Datura stramonium Linn.	Dhatura	Solanaceae	Fruits	Medicine	Bhat and Tiwari (2011)
100	Dendrocalamus strictus Roxb.	Lathi bans	Poaceae	Whole plant	Medicine	Bhat and Tiwari (2011)
101	Desmodium gangeticum (L.) DC.	Saptaparni	Fabaceae	Roots	Medicine	Bondya <i>et al</i> . (2009)
102	Dioscorea bulbifera L.	Ganthiana	Dioscoreaceae	Tubers	Medicine	Bondya <i>et al</i> . (2009)
103	Dioscorea globosa Roxb.	Suari kand	Dioscoreaceae	Tuber	Vegetable	Kapale (2012)
104	Dioscorea hispida	Baichandi	Dioscoreaceae	Tuber	Vegetable	Kapale (2012)
105	Diospyros melanoxylon Roxb.	Tendu	Ebenaceae	Fruits and leaves	Food and Medicine	Singh <i>et al.</i> (2011), Bhat and Tiwari (2011)
106	Dolichos biflorum Linn.	Kulthi	Leguminosae	Seeds	Medicine	Sahu (2011)
107	Dolichos spp.	Jangali sem	Fabaceae	Fruits	Vegetable	Kapale (2012)
108	Eclipta prostrata (L.)	Gotari	Asteraceae	Whole plant	Medicine	Bondya <i>et al</i> . (2009)
109	Elephantopus scaber L.	Minjur jhuti		Roots	Medicine	Bondya <i>et al</i> . (2009)
110	Emblica officinalis Gaertn. syn Phyllanthus emblica Linn.	Aonla	Euphorbiaceae	Fruit	Dye	Tiwari and Bharat (2008)
111	Eulophia nuda	Villai kand	Orchidaceae	Roots	Medicine	Kapale (2012)
112	Euphorbia hirta L.	Dudhi	Euphorbiaceae	Leaves	Medicine	Sahu (2011)
113	Ficus bengalensis	Bargad	Moraceae	Fruits,	Medicine	Bhat and Tiwari

	L.			Leaves, bark		(2011)
114	Ficus carica L.	Anjir	Moraceae	Fruits	Medicine	Sahu (2011)
115	Ficus glomerata Roxb.	Dumar	Moraceae	Fruit	Food and fruits	Singh <i>et al.</i> (2011), Kapale (2012)
116	Ficus spp.	Pakri	Moraceae	Young leaves	Vegetable	Kapale (2012)
117	Gloriosa superba L.	Kalihari	Liliaceae	Tubers	Medicine	Bondya <i>et al</i> . (2009)
118	Gossypium arboreum L.	Kapas	Malvaceae	Root bark	Medicine	Sahu (2011)
119	Gymnema sylvestre (Retz.) R. Br. ex Retz.	Gurmar	Asclepiadaceae	Leaf and Stem	Medicine	Kapale (2012)
120	Hedychium coronarium J.Koeing ex Retz.	Gulbakawli	Zingiberaceae	Flowers	Medicine	Bondya <i>et al.</i> (2009), Kapale (2012)
121	Helicteres isora L.	Maror phali	Sterculiaceae	Fruits	Medicine	Bondya <i>et al</i> . (2009)
122	Heliotropium ovalifolium	Jangali mooli	Boraginaceae	Leaves	Vegetable	Kapale (2012)
123	Hemidesmus indicus (L.) R. Br.	Anantmool	Asclepiadaceae	Roots	Medicine	Bondya <i>et al</i> . (2009), Sahu (2011)
124	Holarrhena pubescens (Buch- Ham) ex G. Don.	-	Apocynaceae	Seeds	Medicine	Bondya <i>et al</i> . (2009)
125	Indigofera cassioides Rottl. ex DC.	Neel	Fabaceae	Leaves and flowers	Dye	Tiwari and Bharat (2008)
126	Indigofera tinctoria Linn.	Neel	Fabaceae	Leaves and flowers	Dye	Tiwari and Bharat (2008)
127	<i>Kydia calycina</i> Roxb.	Barga	Bombacaceae	Leafs	Medicinal	Singh <i>et al</i> . (2011)
128	Lagerstroemia parviflora Roxb.	Senha	Lythraceae	Tender leaves Bark and Leaves are used in tanning.	Vegetable	Singh <i>et al.</i> (2011)
129	Lannea coromandelica (Houtt.) Merr.	Gunja	Anacardiaceae	Resin	Gum	Singh <i>et al.</i> (2011)

130	Lawsonia inermis Linn.	Mehndi	Lythraceae	Leaves	Dye	Tiwari and Bharat (2008)
131	Litsea glutinosa (Lour.) C.R. Robins.	Maida	Lauraceae	Bark	Medicine	Bhat and Tiwari (2011)
132	Madhuca indica J.f.Gmel	Mahua	Sapotaceae	Flower and Fruits	Vegetable and medicine	Kapale (2012), Bhat and Tiwari (2011)
133	Madhuca longifolia (J. Koenig) Macbrm var. latifolia (Roxb.) Chevalier	Mahua	Sapotaceae	Flower and Seeds	Oil and beverage	Singh <i>et al.</i> (2011)
134	Mallotus philippensis (Lam.) Muell. Arg.	Rori	Euphorbiaceae	Fruit and capsules	medicine	Tiwari and Bharat (2008), Singh <i>et al</i> . (2011)
135	Mangifera indica L.	Mango	Anacardiaceae	Fruits	Food	Singh <i>et al</i> . (2011)
136	Melia azadirachta Linn.	Bakain	Meliaceae	Bark, Fruits	Medicine	Bhat and Tiwari (2011)
137	Michelia champaca Linn.	Champa	Magnoliaceae	Wood	Dye	Tiwari and Bharat (2008)
138	Miliusa tomentosa (Roxb.) Finet & Gagnep.	Kari	Annonaceae	Gum and Bark	Medicine	Singh <i>et al.</i> (2011)
139	Mimusops elengi Linn.	Maulshri	Sapotaceae	Seed	Dye	Tiwari and Bharat (2008)
140	Moringa oleifera L.	Munga	Moringaceae	Flower, Fruit and Leaves		Kapale (2012)
141	<i>Moringa oleifera</i> Lan	Munga	Moringaceae	Fruits, Leaves	Medicine	Bhat and Tiwari (2011)
142	Mucuna prurita Hook.	Kewanch	Fabaceae	Seeds	Medicine	Bondya <i>et al</i> . (2009)
143	Murraya paniculata (L.) Jack.	Hatil	Rutaceae	Leaves	Medicine	Bondya <i>et al</i> . (2009)
144	Myrica esculenta BuchHam. ex D.Don	Kay phal	Myricaceae	Bark	Dye	Tiwari and Bharat (2008)
145	Oroxylum indicum (L.) Vent.	Sanparan	Bignoniaceae	Seeds	Medicine	Bondya <i>et al</i> . (2009)
146	Ougeinia	Tinsa	Fabaceae	Bark and	Fish	Singh et al.

	oojeinensis (Roxb.) Hochr.			gum	poison and Medicine	(2011)
147	Peucedanum nagpurense (Clarke) Prain	Tejraj	Apiaceae	Roots	Medicine	Bondya <i>et al</i> . (2009)
148	Phyllathus emblica Linn.	Amla	Euphorbiaceae	Bark, leaves and Fruits	Medicine	Bhat and Tiwari (2011), Singh <i>et al.</i> (2011)
149	Pisidium guajava L.	Bihi	Myrtaceae	Leaves	Medicine	Bhat and Tiwari (2011)
150	Plumbago zeylanica L.	Chitrak	Plumbaginaceae	Roots and leaves	Medicine	Bondya <i>et al.</i> (2009), Kapale (2012)
151	Pterocarpus marsupium Roxb.	Beejasal	Fabaceae	Bark, Pods, Flower	Dye and medicine	Tiwari and Bharat (2008), Singh <i>et al.</i> (2011), Bhat and Tiwari (2011)
152	Pueraria tuberosa DC.	Patal kumhda	Fabaceae	Leaf and tubers	Medicine	Kapale (2012), Bondya <i>et al</i> . (2009)
153	Punica granatum Linn.	Anar	Punicaceae	Rind and Flower	Dye	Tiwari and Bharat (2008)
154	Ricinus communis Linn.	Arandi	Euphorbiaceae	Leaves, Fruits	Medicine	Bhat and Tiwari (2011)
155	Rubia cordifolia Linn. syn. Rubia manjith Roxb. ex Fleming	Pili, Manjistha, Maddar	Rubiaceae	Whole plant and roots	Medicine and dye	Kapale (2012), Bondya et al. (2009), Tiwari and Bharat (2008)
156	Sapindus laurifoliatus Linn.	Reetha	Sapindaceae	Leaves, Bark	Medicine	Bhat and Tiwari (2011)
157	Schleichera oleosa (Lour.) Oken.	Kusum	Sapindaceae	Leaf, fruits and seeds	Food and medicine	Singh <i>et al.</i> (2011), Bhat and Tiwari (2011)
158	Schrebera swietenioides Roxb.	Eksirafal	Oleaceae	Fruits	Medicine	Bondya <i>et al</i> . (2009)
159	Semecarpus anacardium L.f.	Bhilwa	Anacardiaceae	Resin and fruits	Medicine and dye	Singh et al. (2011), Tiwari and Bharat (2008), Bondya et al (2009), Bhat and Tiwari (2011)

160	Shorea robusta Gaertn.	Sal, Sarai	Dipterocarpaceae	Seeds, Shoots and Resin	Medicine, Fish	Bhat and Tiwari (2011), Singh <i>et al.</i> (2011)
161	Smilax zeylanica L.	Ram	Smilacaccae	Roots	Medicine	Bondya <i>et al</i> . (2009)
162	Smithia conferta Sm.	Fahu	Fabaceae	Leaves	Medicine	Bondya <i>et al</i> . (2009)
163	Spilanthus paniculata Wall. ex DC.	Akarkara	Asteraceae			Kapale (2012)
164	Strychnos nux- vomica L.	Kulcha	Loganiaceae	Seeds	Medicine	Bondya <i>et al</i> . (2009)
165	Syzygium cuminii (L.) Skeels	Jamun	Myrtaceae	Leaves, seeds, fruits and seeds	Food, medicine and dye	Singh et al. (2011), Tiwari and Bharat (2008), Bhat and Tiwari (2011)
166	Tamarindus indica Linn.	Imli	Caesalpiniaceae	Fruits	Medicine	Bhat and Tiwari (2011)
167	Terminalia alata Heyne ex Roth	Saja	Combretaceae	Bark and gum	Dye and Medicine	Tiwari and Bharat (2008), Singh et al. (2011)
168	Terminalia arjuna (Roxb.) Wight & Arn.	Arjuna, Kahua	Combretaceae	Bark	Dye and medicine	Tiwari and Bharat (2008), Bhat and Tiwari (2011)
169	Terminalia bellirica Roxb.	Behera	Combretaceae	Fruits	Medicine and dye	Singh <i>et al.</i> (2011), Tiwari and Bharat (2008), Bondya <i>et al.</i> (2009)
170	Terminalia chebula Retz.	Harra, Harad	Combretaceae	Fruits	Dye and medicine	Tiwari and Bharat (2008), Singh et al.(2011), Bhat and Tiwari (2011), Bondya et al. (2009)
171	Thespesia lampas (Cav.) Dalz. & Gibs.	Ban kapas	Malvaceae	Seeds	Medicine	Bondya <i>et al</i> . (2009)
172	Uraria lagopodioides (L.) Desv.	Iswarjata	Fabaceae	Roots	Medicine	Bondya <i>et al</i> . (2009)
173	Ùrginea indica	Van piyag	Liliaceae	Whole	Medicine	Kapale (2012)

				plant		
174	Vanda tessellata (Roxb.) Hook. ex G. Don	Rasna	Orchidaceae	Whole plants	Medicine	Bondya <i>et al</i> . (2009)
175	Ventilago denticulata Willd.	Keonti	Rhamnaceae	Bark and roots	Dye	Tiwari and Bharat (2008)
176	Vitex negundo (Linn.)	Nirgundi	Verbenaceae	Roots	Medicine	Sahu (2011)
177	Woodfordia fruticosa (L.) Kurz.	Fulchuhi, Dhawai	Lythraceae	Flower and Leaves	Medicine	Bondya <i>et al.</i> (2009), Bhat and Tiwari (2011)
178	Woodfordia fruticosa (Linn.) Kurz.	Dhawai	Lythraceae	Flowers	Dye	Tiwari and Bharat (2008)
179	Wrightia tinctoria R.Br.	Indrajau	Apocynaceae	Seeds	Dye	Tiwari and Bharat (2008)
180	Zanthoxylum alatum Roxb.	Van dhania	Apiaceae	Leaf	Medicine	Kapale (2012)
181	Zingiber roseum (Roxb.) Rose.	Jangli adrak	Zingiberaceae	Rhizome	Medicine	Bondya <i>et al</i> . (2009)
182	Zingiber zerumbet (L.)	Van adrak	Zingiberaceae	Root	Medicine	Kapale (2012)
183	Ziziphus mauritiana lam.	Ber	Rhamnaceae	Leaves and bark	Dye	Tiwari and Bharat (2008)
184	Zizyphus numularia (Burm. f.) Wt. & Arn. Prodr.	Ber	Rhamnaceae	Bark	Medicine	Bhat and Tiwari (2011)

II. Interaction with regional organizations:

Scientific organizations including various universities of Madhya Pradesh and Chhattisgarh were visited for interaction with scientists and academicians. They were encouraged to submit research project proposal on Achanakmar-Amarkantak biosphere reserve to Ministry of Environment and Forests, Government of India for funding. In all conferences/symposia/seminar/ workshop, special presentation was made on Achanakmar-Amarkantak biosphere reserve and requested to develop suitable research project proposals based on the mandates for benefit of local peoples of biosphere reserve. Scientists of this Institute submitted two research project proposals on Achanakmar-Amarkantak biosphere reserve to Ministry of Environment and Forests, Government of India, for financial assistance.

III. Synthesis of data:

Meteorological observations

The meteorological data of core zone of Achanakmar-Amarkantak biosphere reserve were collected from manual observatory at Achanakmar during the project period, 2010-13. The data on these aspects are presented in table 10. The data revealed that the temperature varied from 0-38°C and relative humidity (RH) varied from 25-100%. The monthly average temperature varied from 4-30°C and 32-90% RH. The annual rainfall reported in core zone was 1256 mm during the year 2012 (http://www.accuweather.com/en/in/achanakmar /192459/weather-forecast/192459). In Kota, buffer zone towards Chhattisgarh, the monthly average temperature varied from 11-42°C and RH varied from 24-78% (http://en.climatedata.org/location/173798). The annual rainfall reported in this buffer zone was 721 mm during the year 2012. In Anuppur, buffer zone towards Madhya Pardesh, the monthly average temperature varied from 11-42°C and RH varied from 30-80% ((http://www.accuweather.com /en/in/anuppur/198871/march-weather/1988712). The annual rainfall reported in this buffer zone was 1278 mm during the year 2012. Earlier, it has been mentioned that in Achanakmar-Amarkantak biosphere reserve, the lowest temperature in winter is -2^oC, which rises up to a maximum of 46°C in summer and the RH varies from 39-90% (Anon, 2009). Further, it has also been mentioned that the annual rainfall is about 1624 mm.

Table 10. Meteorological data of core zone of Achanakmar-Amarkantak biosphere reserve

Year	Month	Temper	ature (⁰ C)	Relative humidity
		Minimum*	Maximum*	(%)*
2010	April	19 (14-23)	30 (26-33)	32 (25-50)
	May	18 (8-26)	30 (19-34)	48 (31-69)
	June	20 (11-24)	28 (23-33)	64 (31-86)
	July	17 (16-20)	23 (21-26)	85 (73-95)
	August	17 (15-19)	21 (17-23)	87 (78-98)
	September	17 (14-27)	21 (19-24)	87 (70-100)
	October	15 (9-17)	21 (14-24)	80 (68-96)
	November	13 (6-16)	17 (13-21)	81 (71-97)
	December	7 (3-11)	13 (4-16)	78 (62-100)
2011	January	4 (0-9)	12 (8-16)	66 (39-81)
	February	7 (2-11)	18 (10-20)	60 (51-73)
	March	13 (5-20)	23 (11-26)	45 (30-68)

	April	14 (11-20)	24 (15-28)	55 (32-70)
	May	18 (15-23)	30 (27-33)	49 (30-70)
	June	16 (5-21)	23 (10-30)	75 (46-98)
	July	15 (5-20)	21 (14-27)	85 (66-99)
	August	15 (12-19)	19 (16-25)	90 (78-100)
	September	15 (12-19)	20 (16-25)	86 (69-99)
	October	13 (10-16)	20 (15-23)	76 (66-86)
	November	10 (7-13)	17 (14-20)	80 (69-85)
	December	6 (3-10)	12 (6-15)	75 (63-89)
2012	January	8 (3-11)	12 (9-16)	77 (41-99)
	February	8 (3-10)	16 (9-22)	68 (40-85)
	March	10 (6-14)	22 (10-27)	45 (27-69)
	April	16 (13-22)	28 (18-38)	45 (31-53)
	May	17 (14-23)	30 (21-34)	41 (28-57)
	June	19 (16-24)	27 (18-34)	64 (37-89)
	July	16 (15-20)	20 (17-27)	85 (73-96)
	August	16 (15-18)	20 (17-24)	86 (74-95)
	September	16 (14-18)	20 (17-24)	83 (70-90)
	October	12 (7-18)	19 (13-24)	76 (67-86)
	November	8 (4-13)	15 (13-18)	81 (73-96)
	December	5 (1-10)	13 (8-17)	80 (70-88)
2013	January	5 (2-8)	14 (10-16)	69 (42-93)
	February	7 (5-10)	18 (14-21)	74 (57-91)
	March	11 (5-19)	23 (16-27)	55 (42-64)

^{*}Average value of the month. Figure inside parentheses indicate range values.

Regeneration status of tree species

The density of seedling and sampling is considered as an indicator of the regeneration potential. The status of regeneration of species was determined based on population size of seedling and sampling. Good regeneration, i.e. if particular species is present in seedling>sapling> tree; fair regeneration, i.e present in seedling>sapling<tree; poor regeneration, i.e. if a species survives only in sampling stage, but not as seedling; if a species present only in adult form it is considered as not regeneration. A species is considered as not abundant if the species has no tree representative, but only sampling and/ or seedling (Shankar, 2001)

The density of seedlings and saplings of tree species in different sample plots of both core and buffer zones of Achanakmar-Amarkantak biosphere reserve varied greatly (Fig. 6).



Established sample plot in Achanakmar-Amarkantak biosphere reserve




Fig. 6. Regeneration of tree species in Achanakmar-Amarkantak biosphere reserve

The data on these aspects are summarized in tables 11-17 and the details of which are mentioned as hereunder.

In Plot-I, located in buffer zone of Kota range (Compartment No.186), recorded 23 tree species with density of 565 trees/ha, four species however did not record as adult trees (Table 11). *Shorea robusta* and *Diospyros melanoxylon* showed good regeneration consistently, while *Terminalia alata* showed good regeneration in the year 2012. Fourteen species did not show regeneration. Species like *Butea monosperma* and *Cassia fistula* did not record adult trees but were found regenerating using seedbank from the surrounding area. The overall maximum regeneration was recorded 86300 seedlings/ha and 9240 saplings/ ha.

Table 11. Data on regeneration status of tree species (density/ha) in Plot-I (Buffer zone-Compartment No. 186)

Sl.	Consider many	2006		2011		2012			
No.	Species name	Tree	Seedling	Sapling	Status	Seedling	Sapling	Status	
1	Shorea robusta	166	10000	267	G	70000	3600	G	
2	Terminalia alata	104				6000	400	G	
3	Diospyros melanoxylon	61	3333	222	G	13000	800	G	
4	Casearia graveolens	43		178	P		800	P	
5	Buchnania lanzan	39			N				
6	Anogeissus latifolia	32	3333		P				
7	Lagerstoemia parviflora	22			N		240	NA	
8	Terminalia chebula	20			N				
9	Ougenia oojeinensis	14			N	3000			
10	Phyllanthus emblica	13			N				
11	Lannea grandis	10			N				
12	Bauhinia malabarica	8			N				
13	Semecarpus anacardium	7			N				
14	Syzygium cumini	7		89	P		80	P	
15	Miliusa tomentosa	5		44	P	3000		P	
16	Dolichandrone atrovirens	3			N				
17	Antidesma acidum	2			N				
18	Dalbergia paniculata	2			N				
19	Madhuca indica	2		44	P				
20	Ziziphus xylopyra	2			N				
21	Bombax ceiba	1			N				
22	Holarrhena antidysentrica	1					240	P	
23	Kydia calycina	1			N				

24	Butea monosperma					120	NA
25	Cassia fistula					120	NA
26	Stereospermum chelonoides				3000		NA
27	Grewia tiliefolia					120	NA
Total		565	16666	844	86300	7480	

G=Good. P=Poor N=No regeneration NA= Not abundant

In Plot-II, located in core zone of Achanakmar range (Compartment No.159), recorded 29 species of trees with density of 915 trees/ha, while four species were represented as regenerating units in the plot (Table 12). Of these, only *Shorea robusta* and *Diospyros melanoxylon* were found having good regeneration in both the years of observations. Three species viz. *Casearia graveolens*, *Anogiessus latifolia* and *Mallotus philippensis* recorded good regeneration in the year 2012, whereas *Grewia tiliefolia*, recorded good regeneration in the year 2011, but did not record seedling or sapling in the year 2012. In all, 16 species exhibited seedling and sapling regeneration in both the years of observations. The overall regeneration was increased with maximum number of seedlings and saplings of 216700 plants/ha and 6640 plants/ha respectively recorded during the year 2012. Twelve species were found with no regeneration.

Table 12. Data on regeneration status of tree species (density/ha) in Plot-II (Core zone-Compartment No. 159)

Sl.	Species name	2006		2011			2012	
No.		Tree	Seedling	Sapling	Status	Seedling	Sapling	Status
1	Shorea robusta	308	10000	710	G	186700	400	G
2	Lagerstoemia	126			N		120	P
	parviflora							
3	Casearia graveolens	115		270	P	3000	240	G
4	Anogeissus latifolia	99	3300		P	3000	520	G
6	Lannea grandis	57			N		120	P
7	Terminalia alata	56	3300		P		240	P
8	Diospyros melanoxylon	47	10000	180	G	3000	400	G
9	Terminalia chebula	20			N			N
10	Phyllanthus emblica	19			N		240	P
12	Buchnania lanzan	13			N			N
13	Madhuca indica	10			N			N
14	Bauhinia malabarica	9			N			N

15	Grewia tiliaefolia	5	6700	90	G			N
16	Mallotus phillipinensis	5		130	P	3000	400	G
17	Syzygium cumini	5	3300		P			N
18	Bombax ceiba	4			N			N
19	Haldinia cordifolia	4			N			N
20	Ougeinia oogeinensis	4			N			N
21	Careya arborea	2			N			N
22	Pterocarpus marsupium	2	26700		P	6000		P
23	Cassia fistula	1			P		240	P
24	Dalbergia paniculata	1			N			N
26	Kydia calycina	1			N			N
27	Litsea glutinosa	1			N			N
29	Mitragyna parviflora	1			N			N
30	Hymenodictyon					3000		NA
	excelsum							
31	Parsa					6000	120	NA
32	Schleichera oleosa				N	3000		NA
Total		915	63300	1380		216700	6640	

In Plot-III, located in core zone of Achanakmar range (Compartment No. 198), recorded 29 species of trees of 1025 trees/ha density with four species recording regeneration with no adult individuals (Table 13). Tree species namely, *Shorea robusta*, *Diospyros melanoxylon* and *Casearia graveolens* recorded fair to good regeneration while species like *Lagestoemia parviflora*, *Phyllanthus emblica*, *Schleichera oleosa and Terminalia chebula* exhibited poor regeneration. The overall regeneration was 34000 seedlings/ha and 5120 saplings/ha during the year 2012. Sixteen species were found not regenerating in both the years 2011 and 2012.

Table 13. Data on regeneration status of tree species (density/ha) in Plot-III (Core zone-Compartment No. 504)

Sl.	Species name	2006	201	1 Density	y/ha.	2012 Density/ha.		
No.	Species name	Tree	Seedling	Sapling	Status	Seedling	Sapling	Status
1	Shorea robusta	514	533	6667	P	90000	920	G
2	Terminalia alata	120		3333	P		120	P
3	Casearia graveolens	115	844		P	6000	1700	G
4	Lagerastoemia parviflora	105			N			
5	Diospyros melanoxylon	82	178		P		120	P

6	Terminalia chebula	52			N			
7	Mallotus phillipinensis	47	133		P	3000	4668	P
8	Miliusa tomentosa	40					520	P
9	Syzygium cumini	40			N	3000	640	G
10	Madhuca indica	24			N			
11	Phyllanthus emblica	24			N			
12	Anogeissus latifolia	22		6667	P			
13	Lannea grandia	22			N			
14	Buchnania lanzan	18			N			
15	Antidesma acidum	7		6667	P			
16	Cassia fistula	7					120	P
17	Schleichera oleosa	7			N			
18	Semecarpus anacardium	5			N			N
19	Hymenodictyon excelsum	3			N			
20	Haldinia cordifolia	2					120	P
21	Ziziphus xylopyra	2			N			
22	Aurai	1			N			
23	Careya arborea	1			N			
24	Dalbergia paniculata	1			N			
25	Garuga pinnata	1			N			
26	Mitragyna parviflora	1			N			
27	Aegle marmelos			6667	NA			
28	Dolichandron atrovirens			3333	NA			
29	Ougenia oojeinensis		44		P			NA
30	Stereospermum chelonoides					3000		NA
31	Randia sp.						120	NA
32	Wrightia tinctoria						120	NA
Total		1263	1732	33334		105000	9168	

G=Good. P=Poor. N=No regeneration. NA= Not abundant.

In Plot-IV, located in core zone of Chaparwa range (Compartment No. 504), recorded 26 species of trees with density of 1263 trees/ha, while five species were represented as an escape from surrounding vegetation as seedling and saplings (Table 14). Good regeneration was recorded by only *Shorea robusta*, whereas *Casearia graveolens* and *Syzygium cumini* recorded fair to good regeneration in the year 2012. Fifteen species did not show regeneration, that includes species like *Terminalia chebula*, *Schliechera oleosa* and *Semecarpus*

anacardium. The overall regeneration was recorded 1,05,000 plants/ha and 9,168 plants/ha for seedlings and saplings respectively during the year 2012.

Table 14. Data on regeneration status of tree species (density/ha) in Plot-IV (Core zone-Compartment No. 198)

Sl.	Species name	2006	2011	Density/	ha.	201	2 Density	/ha.
No.	•	Tree				Seedling	Sapling	Status
1	Mallotus phillipinensis	372					400	P
2	Shorea robusta	187	10000		P	3000	1200	G
3	Syzygium cumini	119	3333		P		120	P
4	Miliusa tomentosa	73					120	P
5	Terminalia alata	56			N			
6	Lagerstoemia parviflora	51		222	P			
7	Ziziphus nummularia	48			N			
8	Diospyros melanoxylon	21	3333	44	G	6000	800	G
9	Cassia fistula	13			N			
10	Casearia graveolens	12		533	P	6000	1600	G
11	Buchnania lanzan	10			N			
12	Ficus religiosa	9			N			
13	Lannea grandis	9					120	P
14	Phyllanthus emblica	8		133	P		120	P
15	Schleichera oleosa	7	10000		P			
16	Terminalia chebula	6				3000		P
17	Haldinia cordifolia	5			N			
18	Madhuca indica	3					120	P
19	Aegle marmelos	2			N			
20	Antidesma acidum	2			N			
21	Butea monosperma	2			N			
22	Cordia dichotoma	2			N			
23	Kydia calycina	2			N			
24	Bombax ceiba	1			N			
25	Careya arborea	1			N			
26	Dalbergia paniculata	1			N			
27	Ougenia oojeinensis	1			N			
28	Pterocarpus marsupium	1			N			
29	Randia sp.	1				13000		P
30	Anogeissus latifolia						120	NA
31	Mitragyna parviflora			44	NA	3000		NA
32	Diospyros montanum						400	NA
33	Schrebera swietenioides			89	NA			
Total		1025	26666	1065		34000	5120	

G=Good. P=Poor. N=No regeneration. NA= Not abundant.

In Plot-V located in core zone of Lamni range (Compartment No. 324), recorded 40 species of trees having density of 1,704 trees/ha and four species with no adult individuals (Table 15). Two species, viz. *Shorea robusta* and *Schleichera oleosa* showed good regeneration having seedling > sapling > trees. Nearly 19 species of trees did not exhibit regeneration. The overall regeneration trend was 69,000 plants/ha and 4,280 plants/ha for seedlings and saplings recorded during the year 2012.

Table 15. Data on regeneration status of tree species (density/ha) in Plot-V (Core zone-Compartment No. 324)

Sl.	Species name	2006		2011			2012	
No.	-	Tree	Seedling	Sapling	Status	Seedling	Sapling	Status
1	Shorea robusta	690	6667	178	G	50000	800	G
2	Casearia elliptica	435		622	P		240	P
3	Lagerstoemia parviflora	74			N	3000	120	G
4	Semecarpus anacardium	56			N		120	P
5	Schleichera oleosa	51				3000	240	G
6	Helicteres isora	46					400	P
7	Lannaea coromandelica	37			N			
8	Phyllanthus emblica	30				3000		P
9	Mallotus phillipinensis	26		267	P		400	P
10	Buchanania lanzan	20					120	P
11	Dalbergia paniculata	19			N			
12	Terminalia alata	19			N			
13	Syzygium cumini	17		88	P		120	P
14	Grewia tiliefolia	15	3333		P		120	P
15	Terminalia chebula	15					120	P
16	Miliusa tomentosa	14		178	P	10000	120	
17	Bridelia retusa	11	3333	44	G		120	P
18	Bauhinia malabarica	10			N			
19	Diospyros melanoxylon	10					240	P
20	Kydia calycina	10			N			
21	Sterculia urens	10		267	P			
22	Bombax ceiba	8		44	P			
23	Careya arborea	8			N			
24	Embelia tsjeriam cottam	8			N			
25	Nyctanthes arbortristis	8					120	P
26	Litsea glutinosa	7		44	P		120	P
27	Haldinia cordifolia	6			N			
28	Ougeinia oojeinensis	6			N			
29	Wendlandia heynei	6			N			
30	Albizia lebeck	5			N			
31	Anogeissus latifolia	5	3333		P			
32	Khursi	5			N			
33	Pterocarpus marsupium	5	3333		P			_
34	Dolichandrone falcatum	3			N			
35	Wrightia tinctoria	3		89	P		400	P

36	Kuntuk	2			N			
37	Antidesma acidum	1			N			
38	Cochlospermum religiosum	1			N			
39	Dolochandrone falcatum	1			N			
40	Terminalia bellirica	1			N			
41	Amoori						120	NA
42	Cassia fistula			44	NA			
43	Madhuca latifolia			120	NA			
44	Paprel		20000		NA			
Total		1704	39999	1985		69000	4280	

In Plot-VI located in core zone of Lamni range (Compartment No. 311), recorded 21 species of trees with density of 521 trees/ha and revealed two regenerating species having seed source outside the plot area (Table 16). No species showed good regeneration in both the years 2011 and 2012. However, *Shorea robusta* exhibited good regeneration during the year 2012, followed by *Syzygium cumini* with good to poor regeneration from 2011 to 2012. Nine species did not exhibit regenerating unit among others include *Mitragyna parviflora*, *Semecarpus anacardium* and *Schliechera oleosa*. The total regeneration recorded in the plot was 1,48,700 seedlings/ha and 3,104 saplings/ha.

Table 16. Data on regeneration status of tree species (density/ha) in Plot-VI (Core zone-Compartment No. 311)

Sl.	Chaoing name	2006	2011	Density/	ha.	2012	Density/	ha.
No.	Species name	Tree	Seedling	Sapling	Status	Seedling	Sapling	Status
1	Shorea robusta	335				136700	932	G
2	Syzygium cumini	46	20000	356	G		1332	P
3	Madhuca indica	35			N			
4	Lagerastoemia parviflora	21			N		240	P
5	Terminalia alata	19	3333		P	3000		P
6	Lannea grandis	13					240	P
8	Phyllanthus emblica	11			N			
9	Buchnania lanzan	9			N			
10	Diospyros melanoxylon	9				3000		P
11	Casearia graveolens	6		356	P	3000	240	G
12	Cassia fistula	5			N			
13	Miliusa tomentosa	3			N			
14	Anogeissus latifolia	1			N			
15	Antidesma acidum	1			N			
16	Bridelia retusa	1				3000		P

17	Dolichandrone falcatum	1	3333		P			
18	Mitragyna parviflora	1			N			
19	Pterocarpus marsupium	1	3333					
20	Schleichera oleosa	1			N			
21	Semecarpus anacardium	1			N			
22	Randia sp.				N		120	NA
Total		520	29999	712		148700	3104	

In Plot-VII located in buffer zone of Ataria range (Compartment No. 285), recorded 20 species of trees having 386 trees/ha density and two regenerating species with no adult individuals (Table 17). Species, viz. *Shorea robusta, Diospyros melanoxylon, Terminalia alata and Syzygium cumini* showed poor to good regeneration during the year of observations 2011 and 2012. However, *Casearia graveolens* exhibited good regeneration in 2011r but no regeneration in 2012. Eight species did not record any regeneration in the plot. Species like *Dolichandrone falcatum* and *Lannea grandis* showed regeneration but did not record adult tree. This plot also recorded total regeneration of 1,11,700 seedlings/ha and 4988 saplings/ha during the year 2012.

Table 17. Data on regeneration status of tree species (density/ha) in Plot-VII (Buffer zone-Compartment No. 285)

Sl.		2006		2011			2012	
No.	Species name	Tree	Seedling	Sapling	Status	Seedling	Sapling	Status
1	Shorea robusta	221	3333		P	90000	520	G
2	Diospyros melanoxylon	36		222	P	3000	1468	G
3	Terminalia alata	27	3333		P	3000	120	G
4	Syzygium cumini	23		267	P	3000	240	G
5	Ougenia oojeinensis	22		44	P			
6	Buchanania lanzan	21			N			
7	Lagerstoemia parviflora	16		44	P			
8	Casearia graveolens	5	3333	756	G	6700	2400	P
9	Phyllanthus emblica	5	3333		P			
10	Anogeissus latifolia	2			N			
11	Bauhinia malabarica	1			N			
12	Casearia elliptica	1			N			
13	Cassia fistula	1			N			
15	Cleistanthus collinus	1			N			

16	Haldinia cordifolia	1					120	P
17	Mallotus phillipensis	1					120	P
18	Semecarpus anacardium	1			N			
20	Terminalia chebula	1			N			
26	Dolichandrone falcatum		3333		NA			
27	Lannea grandis					3000		NA
Tabl	e	386	16665	1333		111700	4988	

The data on density of tree species, species richness and their regeneration status in different sample plots of Achanakmar-Amarkantak biosphere reserve are presented in table 18. Results revealed that good regeneration in all the sample plots studied. The average data on density of tree species, species richness and their regeneration status in core and buffer zones (Table 19) also indicated the same view. Bhat and Tiwari (2012) have studied the regeneration status of important tree species in Achanakmar-Amarkantak biosphere reserve and come to the conclusion that regeneration of a species is dependenmt on internal forest process and also on canopy density, soil moisture, soil nutrient etc, but greatly affected by exogenic disturbances including fire, grazing, light and antropogenic pressure.

Table 18. Data on density of tree species, species richness and their regeneration status in Achanakmar-Amarkantak biosphere reserve

Plot	2006	Year	2011	201	12	Status
	Tree /ha	Seedling/ha	Sapling/ha	Seedling/ha	Sapling/ha	
I*	565 (23)	16666 (3)	844 (6)	86300 (6)	9240 (10)	Good
II**	915 (29)	63300 (7)	1380 (5)	216700 (9)	6640 (11)	Good
III**	1025 (29)	26666 (4)	1065 (4)	34000 (6)	5120 (11)	Good
IV**	1263 (26)	33334 (5)	1732 (6)	105000 (5)	9168 (11)	Good
V**	1704 (40)	39999 (6)	1985 (12)	69000 (5)	4280 (18)	Good
VI**	520 (21)	29999 (4)	712 (2)	148700 (5)	3104 (6)	Good
VII*	386 (20)	16665 (5)	1333 (5)	111700 (6)	4988 (7)	Good

^{*}Core zone **Buffer zone. Figures inside parentheses indicate number of tree species.

Table 19. Average data on density of tree species, species richness and their regeneration status in core and buffer zones of Achanakmar-Amarkantak biosphere reserve

Plot	2006	Year	2011	20	12	Status
	Tree/ha	Seedling/ha	Sapling/ha	Seedling/ha	Sapling/ha	
Core zone	1085 (29)	38660 (5)	1375 (6)	114680 (6)	5662 (11)	Good
Buffer zone	476 (22)	16666 (4)	1089 (6)	99000 (6)	7114 (9)	Good

Figures inside parentheses indicate number of tree species.

Status of threatened flora

As per the floral documentation of Achanakmar- Amarkantak biosphere reserve (Anon, 2009, 2010), 28 species are found under various categories of threats (Table 20) (Fig. 7). As per IUCN norms they have been categorized as Critically Endangered (CR), Endangered (EN) and Vulnerable (VU). The BR has one critically endangered, five endangered and twenty two vulnerable plants species.

Table 20. List of threatened flora in Achanakmar-Amarkantak biosphere reserve

Sl. No.	Name of species	Common name	Family	Category
1	Adiantum capillus veneris L.	Hansraj	Adiantaceae	EN
2	Lygodium flexuosum (L.) Sw.	-	Lygodiaceae	EN
3	Andrographis paniculata (Burm.f.) Wall. ex Nees	Kalmegh	Acanthaceae	VU
4	Peucedanum nagpurense Prain	Tejraj	Apiaceae	VU
5	Rauvolfia serpentina (L.) Benth.ex Kurz	Sarpagandha	Apocynaceae	CR
6	Gymnema sylvestre (Retz.) R.Br. ex Schult.	Gurmar	Asclepiadaceae	VU
7	Oroxylum indicum (L.) Vent.	Sheonag	Bignoniaceae	VU
8	Boswellia serrata Roxb.	Salai	Burseraceae	VU
9	Celastrus paniculata Willd.	Malkangni	Celastraceae	VU
10	Terminalia chebula Retz.	Harra	Combretaceae	VU
11	Phyllanthus emblica L. (syn. Emblica officinalis J. Gaertn.)	Aonla	Euphorbiaceae	VU
12	Pterocarpus marsupium Roxb.	Bija	Fabaceae	VU
13	Uraria picta (Jacq.) Desv. ex DC.		Fabaceae	VU
14	Litsea glutinosa (Lour.) CR.Robins	Maida	Lauraceae	VU
15	Piper longum L.	Lendi peper	Piperaceae	VU
16	Plumbago zeylanica DC.	Chitrak	Plumbaginaceae	VU
17	Thalictrum foliolosum DC.	Mameri	Ranunculaceae	VU
18	Sterculia urens Roxb.	Kullu	Sterculiaceae	VU
19	Clerodendrum serratum (L.) Moon.	Bharangi	Verbenaceae	EN
20	Acorus calamus L.	Buch	Araceae	EN
21	Dioscorea bulbifera L.	Ratalu	Dioscoreaceae	VU
22	D. hispida Denn.	Karuakanda	Dioscoreaceae	VU
23	Chlorophytum tuberosum Baker	Safed musali	Liliaceae	VU



Fig. 7. Threatened medicinal plants in Achanakmar-Amarkantak biosphere reserve

24	Drimia indica (Roxb.)	Jangali Pyaj	Liliaceae	VU
	I.P. Jessop (syn. Urgenia			
	indica (Roxb.) Kunth)			
25	Gloriosa superba L.	Kaliyari	Liliaceae	VU
26	Eulophia herbacea Lindl.		Orchidaceae	EN
27	Costus speciosus Sm.	Keokand	Zingiberaceae	VU
28	Curcuma angustifolia Roxb.	Tikhur	Zingiberaceae	VU

CR= Critically endangered. EN=Endangered. VU= Vulnerable

Seasonal population status of butterflies and moths

During the project period, seven field visits to the core, buffer and transition zones of the biosphere reserve were conducted in rainy, winter and summer seasons, 2010-13, for collection of butterflies and moths. In all, 558 insect samples were collected from these areas. Of these, 400 specimens were identified, while 158 are being identified and confirmed. The list of identified insects collected during different seasons of the year are mentioned in tables 21-27. In total, the identified specimens include 73 insects belonging to the Order Lepidoptera, out of which 39 butterflies and 34 moths (Table 28). Literature is being cunsulted to examine their previous record that already existing in inventory of insect fauna of Achanakmar-Amarkantak biosphere reserve (Anon, 2008, 2010).

Table 21. Butterflies amd moths collected form Achanakmar-Amarkantak biosphere reserve during the rainy season (August, 2010)

Sl.	Name of Species*	Family
No.		·
Butterf	lies	
1	Abisara echerius (Stoll)	Erycinidae
2	Badamia exclamationis (Fabricus)	Hesperiidae
3	Catopsilia crocale (Cramer)	Pieridae
4	Catopsilia pyranthe pyranthe (Linnaeus)	Pieridae
5	Danaus genutia (Cramer)	Danaidae
6	Euploea core (Cramer)	Danaidae
7	Hypolimnas bolina (Linnaeus)	Nymphalidae
8	Hypolimnas misippus (Linnaeus)	Nymphalidae
9	Melanitis leda ismene (Cramer)	Satyridae
10	Phalanta phalantha (Drury)	Nymphalidae
11	Precis lemonias (Linnaeus)	Nymphalidae
12	Ypthima avanta Moore	Satyridae

Moths		
13	Agrotis ipsilon Hufnagel	Noctuidae
14	Agrotis segetis Hubner	Noctuidae
15	Antheraea paphia (Linnaeus)	Saturniidae
16	Chaerocampa boerhaviae Fabricius	Sphingidae
17	Creatonotus gangis (Linnaeus)	Arctiidae
18	Cyana peregrina Walker	Arctiidae
19	Dasychira mendosa (Hubner)	Lymantriidae
20	Estigena pardalis Walker	Lasiocampidae
21	Eusemia adlatatrix Kollar	Agaristidae
22	Gramodes mygdon Cramer	Noctuidae
23	Hamodes unilinea Swinhoe	Noctuidae
24	Harse convolvuli Linnaeus	Sphingidae
25	Macroglossum belis Linnaeus	Sphingidae
26	Metanastria repanda Walker	Lasiocampidae
27	Nephele hespera Fabricius	Sphingidae
28	Nyctipao macrops Linnaeus	Noctuidae
29	Pericallia ricini (Fabricius)	Arctiidae
30	Plusia orichalcea (Fabricius)	Noctuidae
31	Polytela gloriosa Fabricius	Noctuidae
32	Psilogramma menephron (Cramer)	Sphingidae
33	Remigia archesia Cramer	Noctuidae
34	Semiothisa elconora Cramer	Geometridae
35	Spodoptera litura Fabricius	Noctuidae

Table 22. Butterflies amd moths collected form Achanakmar-Amarkantak biosphere reserve during the winter season (December, 2010)

Sl. No.	Name of species	Family		
Butterfli	Butterflies			
1	Acraea violae (Fabricius)	Nymphalidae		
2	Danaus limniace (Butler)	Danaidae		
3	Melanitis leda (Cramer)	Satyridae		
Moths	Moths			
4	Agrotis ipsilon Hufnagel	Noctuidae		
5	Agrotis segetis Hubner	Noctuidae		
6	Anomis flava Fabricius	Noctuidae		
7	Ascotis imparata Walker	Geometridae		
8	Creatonotos transiens Walker	Arctiidae		
9	Cyana peregrine (Walker)	Arctiidae		
10	Hetiothis armigera Hubner	Noctuidae		

Table 23. Butterflies amd moths collected form Achanakmar-Amarkantak biosphere reserve during the summer season (March, 2011)

Sl. No.	Name of species	Family		
Butterfl	Butterflies			
1	Delias eucharis (Drury)	Pieridae		
2	Euploea core (Cramer)	Danaidae		
3	Eurema hecabe Linnaeus	Pieridae		
4	Hypolimnas misippus (Linnaeus)	Nymphalidae		
5	Melanitis leda (Cramer)	Satyridae		
6	Mycaelesis visala Moore	Nymphalidae		
7	Neptis hylas Moore	Nymphalidae		
8	Papilio demoleus Linnaeus	Papilionidae		
9	Pantaporia selenophora Kollar	Nymphalidae		
10	Papilio polytes Cramer	Papilionidae		
11	Precis atlites (Linnaeus)	Nymphalidae		
12	Ypthima avanta Moore	Satyridae		
Moths				
13	Cyana peregrine (Walker)	Arctiidae		
14	Diacrisia obliqua (Walker)	Arctiidae		
15	Creatonotos transiens Walker	Arctiidae		
16	Heliothis armigera Hubner	Noctuidae		
17	Hyposidra talaca (Walker)	Geometridae		
18	Semiothisa elconora Cramer	Geometridae		

Table 24. Butterflies amd moths collected form Achanakmar-Amarkantak biosphere reserve during the rainy season (August, 2011)

Sl. No.	Name of species	Family
Butterfli	ies	
1	Abisara echerius (Stoll)	Ericinidae
2	Catopsilia crocale Cramer	Pieridae
3	Catopsilia pomona Fabricius	Pieridae
4	Catopsilia pyranthe (Linnaeus)	Pieridae
5	Danais genutia (Cramer)	Danaidae
6	Danais limniace (Butler)	Danaidae
7	Euploea core (Cramer)	Danaidae
8	Eurema blanda Boisduval	Pieridae
9	Hypolimnas bolina (Linnaeus)	Nymphalidae
10	Jamides celeno Cramer	Lycaenidae
11	Mycaelesis mineus (Linnaeus)	Satyridae
12	Mycaelesis visala Moore	Satyridae
13	Pantoporia perius Linnaeus	Nymphalidae
14	Papilio polytes Cramer	Papilionidae

15	Precis atlites (Linnaeus)	Nymphalidae
16	Precis iphita (Cramer)	Nymphalidae
17	Phananta phalantha Drury	Nymphalidae
18	Symphaedra nais (Forster)	Nymphalidae
19	Tros aristolochiae Fabricius	Papilionidae
20	Udaspes folus Cramer	Hesperiidae
21	Ypthima avanta Moore	Satyridae
Moths		
22	Botyodes asialis Guenee	Crambidae
23	Eusemia adulatrix Kollar	Noctuidae
24	Eutectona mecheralis (Walker)	Pyralidae
25	Glyphodes bicolor (Swainson)	Crambidae
26	Hyblaea puera Cramer	Hyblaeidae
27	Lymantria beatrix Stoll	Lymantridae
28	Nephele hespera (Fabricius)	Sphingidae
29	Plusia eriosoma Doubleday	Noctuidae
30	Semiothisa elconora Cramer	Geometridae

Table 25. Butterflies amd moths collected form Achanakmar-Amarkantak biosphere reserve during the winter season (November, 2011).

Sl. No.	Name of species	Family		
Butterflie	Butterflies			
1	Abisara echerius (Stoll)	Ericinidae		
2	Catopsilia pomona Fabricius	Pieridae		
3	Catopsilia pyranthe (Linnaeus)	Pieridae		
4	Danais chrysipus (Linnaeus)	Danaidae		
5	Delias eucharis (Drury)	Pieridae		
6	Ergolis ariadne (Johanssen)	Nymphalidae		
7	Euploea core (Cramer)	Danaidae		
8	Eurema blanda Boisduval	Pieridae		
9	Jamides celeno Cramer	Lycaenidae		
10	Mycaelesis mineus (Linnaeus)	Satyridae		
11	Mycaelesis visala Moore	Satyridae		
12	Neptis hylas Moore	Nymphalidae		
13	Neptus jumbah Moore	Nymphalidae		
14	Pantaporia selenophora Kollar	Nymphalidae		
15	Pareronia valeria (Cramer)	Pieridae		
16	Phalanta phalantha Drury	Nymphalidae		
17	Precis almana (Linnaeus)	Nymphalidae		
18	Precis atlites (Linnaeus)	Nymphalidae		
19	Précis iphita (Cramer)	Nymphalidae		
20	Précis lemonias (Linnaeus)	Nymphalidae		

21	Symphaedra nais (Forster)	Nymphalidae
Moths		
22	Ascotis selenaria imparata Walker	Geometridae
23	Plusia eriosoma Doubleday	Noctuidae
24	Spodoptera litura (Fabricius)	Noctuidae

Table 26. Butterflies amd moths collected form Achanakmar-Amarkantak biosphere reserve during the winter season (November, 2012)

Sl. No.	Name of species	Family
Butterflie	es	
1	Abisara echerius (Stoll)	Ericinidae
2	Amblypodia amantes Hewitson	Lycaenidae
3	Catopsilia crocale Cramer	Pieridae
4	Danais genutia (Cramer)	Danaidae
5	Delias eucharis (Drury)	Pieridae
6	Euploea core (Cramer)	Danaidae
7	Eurema blanda Boisduval	Pieridae
8	Eurema hacabe Linnaeus	Pieridae
9	Lethe drypetis (Hewitson)	Nymphalidae
10	Hypalimnas bolina (Linnaeus)	Nymphalidae
11	Hypolimnas misippus (Linnaeus)	Nymphalidae
12	Melanitis leda (Cramer)	Satyridae
13	Mycaelesis mineus (Linnaeus)	Satyridae
14	Mycaelesis visala Moore	Satyridae
15	Neptis hylas Moore	Nymphalidae
16	Neptis jumbah Moore	Nymphalidae
17	Papilio demoleus Linnaeus	Papilionidae
18	Precis iphita (Cramer)	Nymphalidae
19	Precis lemonias (Linnaeus)	Nymphalidae
20	Symphaedra nais (Forster)	Nymphalidae
Moths		
21	Agrotis segetis Hubner	Noctuidae
22	Anomis flava Fabricius	Noctuidae
23	Creatonotos gangis (Linnaeus)	Arctiidae
24	Creatonotos transiens Walker	Arctiidae
25	Euproctis subnotata Walker	Lymantridae
26	Hyposidra successaria Walker	Geometridae
27	Hyposidra talaca (Walker)	Geometridae
28	Lymantria Beatrix Stoll	Lymantridae
29	Trypanophora semihyalina Kollar	Zygaenidae

Table 27. Butterflies amd moths collected form Achanakmar-Amarkantak biosphere reserve during the winter season (January, 2013)

Sl. No.	Name of species	Family	
Butterflies			
1	Abisara echerius (Stoll)	Ericinidae	
2	Amblypodia amantes Hewitson	Lycaenidae	
3	Catopsilia crocale Cramer	Pieridae	
4	Danais genutia (Cramer)	Danaidae	
5	Delias eucharis (Drury)	Pieridae	
6	Euploea core (Cramer)	Danaidae	
7	Eurema blanda Boisduval	Pieridae	
8	Eurema hacabe Linnaeus	Pieridae	
9	Lethe drypetis (Hewitson)	Nymphalidae	
10	Hypolimnas bolina (Linnaeus)	Nymphalidae	
11	Hypolimnas misippus (Linnaeus)	Nymphalidae	
12	Melanitis leda (Cramer)	Satyridae	
13	Mycaelesis mineus (Linnaeus)	Satyrudae	
14	Mycaelesis visala Moore	Satyridae	
15	Neptis hylas Moore	Nymphalidae	
16	Neptis jumbah Moore	Nymphalidae	
17	Papilio demoleus Linnaeus	Papilionidae	
18	Precis iphita (Cramer)	Nymphalidae	
19	Precis lemonias (Linnaeus)	Nymphalidae	
20	Symphaedra nais (Forster)	Nymphalidae	
Moths			
21	Agrotis segetis Hubner	Noctuidae	
22	Anomis flava Fabricius	Noctuidae	
23	Creatonotos gangis (Linnaeus)	Arctiidae	
24	Creatonotos transiens Walker	Arctiidae	
25	Euproctis subnotata Walker	Lynmantridae	
26	Hyposidra successaria Walker	Geometridae	
27	Hyposidra talaca (Walker)	Geometridae	
28	Lymantria beatrix Stoll	Lymantridae	
29	Trypanophora semihyalina Kollar	Zygaenidae	

Table 28. Butterflies amd moths collected form Achanakmar-Amarkantak biosphere reserve during rainy, winter and summer seasons, 2010-13

Sl.	Name of species	Family	Accession	Reference
No.			Number*	
Butter	Butterflies			
1	Abisara echerius (Stoll)	Ericinidae	419	Singh and Chandra
				(2006)
2	Acraea violae (Fabricius)**	Nymphalidae	159	New record

3	Amblypodia amantes Hewitson**	Lycaenidae	371	New record
4	Badamia exclamationis Fabricius	Hesperiidae	160	Singh and Chandra
		1		(2006)
5	Catopsilia crocale Cramer	Pieridae	38	Singh and Chandra
				(2006)
6	Catopsilia pomona Fabricius	Pieridae	334	Singh and Chandra
				(2006)
7	Catopsilia pyranthe (Linnaeus)	Pieridae	346	Singh and Chandra
				(2006)
8	Danaus chrysippus (Linnaeus)	Danaidae	292	Singh and Chandra
				(2006)
9	Danaus genutia (Cramer)	Danaidae	295	Singh and Chandra
				(2006)
10	Danaus limniace (Butler)	Danaidae	355	Singh and Chandra
				(2006)
11	Delias eucharis (Drury)**	Pieridae	481	New record
12	Ergolis ariadne (Johanssen)**	Nymphalidae	696	New record
13	Euploea core (Cramer)	Danaidae	15	Singh and Chandra
				(2006)
14	Eurema blanda Boisduval**	Pieridae	40	New record
15	Eurema hacabe Linnaeus**	Pieridae	288	New record
16	Lethe drypetis (Hewitson)**	Satyridae	533	New record
17	Hypolimnas bolina (Linnaeus)	Nymphalidae	386	Singh and
				Chandra(2006)
18	Hypolimnas misippus (Linnaeus)	Nymphalidae	154	Gupta and Mondal
				(2005)
				Singh and Chandra
1.0	Y I G this	T .1	407	(2006)
19	Jamides celeno Cramer**	Lycaenidae	487	New record
20	Leptosia xiphia Fabricius**	Pieridae	659	New record
21	Melanitis leda (Cramer)	Satyridae	382	Singh and Chandra
22	M 1 · · · (I ·	G 1	272	(2006)
22	Mycaelesis mineus (Linnaeus)	Satyridae	372	Singh and Chandra
22	Maranal asia asia ala Marana**	Catanidaa	405	(2006)
23	Mycaelesis visala Moore**	Satyridae	425	New record
24	Neptis hylas Moore	Nymphalidae	49	Singh and Chandra
25	N. C. L. I. Marris	NT1: 1: 1	502	(2006)
25	Neptis jumbah Moore	Nymphalidae	523	Singh and Chandra
26	Dantan onia monice Tieresee**	Nrmanla ali da	225	(2006)
26	Pantaporia perius Linnaeus**	Nymphalidae	335	New record
27	Pantaporia selenophora Kollar**	Nymphalidae	521	New record
28	Papilio demoleus Linnaeus**	Papilionidae	18	New record

29	Papilio polytes Cramer	Papilionidae	387	Singh and Chandra (2006)
30	Pareronia valeria (Cramer)**	Pieridae	660	New record
31	Phalanta phalantha Drury*	Nymphalidae	45	New record
32	Precis almana (Linnaeus)	Nymphalidae	51	Singh and Chandra
				(2006)
33	Precis atlites (Linnaeus)	Nymphalidae	50	Singh and Chandra
				(2006)
34	Precis iphita (Cramer)	Nymphalidae	353	Singh and Chandra
				(2006)
35	Precis lemonias (Linnaeus)	Nymphalidae	52	Singh and Chandra
				(2006)
36	Symphaedra nais (Forster)	Nymphalidae	352	Singh and Chandra
				(2006)
37	Tros aristolochiae Fabricius**	Papilionidae	577	New record
38	Udaspes folus Cramer	Hesperiidae	216	Singh and Chandra
				(2006)
39	Ypthima avanta Moore*	Satyridae	422	New record
Moths	S			
40	Agrotis ipsilon Hufnagel**	Noctuidae	28	New record
41	Agrotis segetis Hübner	Noctuidae	586	New record
42	Anomis flava Fabricius**	Noctuidae	230	New record
43	Antheraea paphia Linnaeus	Saturniidae	440	Chandra <i>et al</i> .
				(2006)
44	Ascotis imparata Walker**	Geometridae	337	New record
45	Botyodes asialis Guenee**	Pyralidae	7	New record
46	Creatonotos gangis (Linnaeus)**	Arctiidae	60	New record
47	Creatonotos transiens Walker**	Arctiidae	61	New record
48	Cyana peregrine (Walker)**	Arctiidae	408	New record
49	Diacrisia obliqua Walker**	Arctiidae	182	New record
50	Estigena pardalis Walker**	Lasiocampidae	403	New record
51	Euproctis subnotata Walker**	Lymantriidae	391	New record
52	Eusemia adulatrix Kollar**	Agaristidae	388	New record
53	Eutectona mechaeralis	Pyralidae	9	New record
	(Walker)**			
54	Glyphodes bicolor (Swainson)**	Pyralidae	685	New record
55	Grammodes mygdon Cramer**	Noctuidae	566	New record
56	Hamodes unilinea Swinhoe**	Noctuidae	428	New record
57	Heliothis armigera Hubner**	Noctuidae	303	New record
58	Hyblea puera Cramer**	Hyblaeidae	1	New record
59	Hymenia recurvalis Fabricius**	Pyralidae	657	New record
60	Hyposidra successaria Walker**	Geometridae	536	New record

61	Hyposidra talaca (Walker)	Geometridae	200	Chandra et al.
				(2006)
62	Lymantria beatrix Stoll**	Lymantriidae	571	New record
63	Metanastria repanda Walker**	Lasiocampidae	471	New record
64	Nephele hespera (Fabricius)**	Sphingidae	484	New record
65	Pericallia ricini Fabricius**	Arctiidae	42	New record
66	Plusia eriosoma Doubleday**	Noctuidae	420	New record
67	Plusia orichalcea (Fabricius)**	Noctuidae	173	New record
68	Polytela glariosae Fabricius	Noctuidae	349	Chandra et al.
				(2006)
69	Psilogramma menephron	Sphingidae	450	Chandra et al.
	(Cramer)			(2006)
70	Remigia archesia Cramer**	Noctuidae	379	New record
71	Semiothisa elconora Cramer**	Geometridae	491	New record
72	Spodoptera litura (Fabricius)**	Noctuidae	35	New record
73	Trypanophora semihyalina	Zygaenidae	684	New record
	Kollar**			

^{*}All insect species maintained under separate Accession numbers and deposited in National Repository for Insects, Forest Entomology Division of this Institute. ** New record.

Earlier reports on insect faunal composition of Achanakmar-Amarkantak biosphere reserve reveals 112 species of insects, out of which 83 lepidopteran insects consisting of 49 species of butterflies belonging to 32 genera under 8 families and 34 species of moths belonging to 32 genera under 13 families (Anon, 2008, 2010). During the present study, out of 39 butterflies collected belonging to 26 genera under 8 families, 17 species (Fig. 8,9) are being found to be new record and out of 34 moths collected belonging to 30 genera under 11 families, 30 species (Fig. 10,11) are recorded for the first time from this biosphere reserve. This is a new addition to the insect faunal composition of Achanakmar-Amarkanatk biosphere reserve. Further, it was observed that seasonal population abundance is more during the rainy season of the year followed by winter and summer. It was also observed that population of butterfly is always more than moth population, irrespective of seasons.

Thus, as per the latest knowledge, a total of 186 species of insects occurr in Achanakmar-Amarkanatk biosphere reserve, out of which 157 species belong to the Order Lepidoptera that includes 88 species of butterflies and 68 species of moths.




Fig. 8. Butterflies of Achanakmar-Amarkantak biosphere reserve




Fig. 9. Butterflies of Achanakmar-Amarkantak biosphere reserve




Fig.10. Moths of Achanakmar-Amarkantak biosphere reserve




Fig. 11. Moths of Achanakmar-Amarkantak biosphere reserve

Study on newly recorded moth fauna of Achanakmar-Amarkanatk biosphere reserve

Recent survey conducted in Achanakmar-Amarkanatk biosphere reserve during the rainy season (August-October, 2012), it was observed that *Casearia tomentosa* Roxb. (syn. *C. elliptica* Wild) (family Samidaceae) (Anon, 1992), growing in sal forests were severely attacked and defoliated by some lepidopteran larvae. These caterpillars were then collected and reared on its host plant in laboratory under the prevailing environmental conditions of August-September (temperature 30-35° C and RH 50-67%). Larvae were provided with *ad libitum* feeding until pupation. The observations, measurements and weight of different developmental stages were recorded throughout the rearing period till emergence of adult moths. The moths emerged were killed, oven dried, studied morphologically and systematically to identify them with the help of available literature (Hampson, 1896) and determined specimen preserved for reference collection at Forest Entomology Division of this Institute.

The present survey revealed that *C. tomentosa* suffers seriously from the attack of a defoliator, identified after comparing the morphology of adult moth with determined specimen preserved for reference collection under the Accession No. 7 at Forest Entomology Division of this Institute as *Botyodes asialis* Guen. (Lepidoptera: Pyraustinnae: Pyralidae) (Fig. 12). In regard to the genus, *Botyodes* Guen., that includes six species (Hampson, 1896). *B. asialis* has been reported from Africa, through Asia to the Pacific, including Fiji, Hong Kong, Thailand, India, Siam, Sri Lanka, the Philippines, New Guinea, Samoa, Malay Peninsula and Queensland.

The food plant of *B. asialis* is *Ficus* (Hampson, 1896; Lefroy, 1909). According to Beeson (1941), *B. asialis* is widely distributed in Asia and recorded as a defoliator of *Casearia graveolens*, *C. tomentosa*, *Diospyros tupra*, *Glycosmis pentaphylla* and *Urena lobata*. The damage intensity of this pest was found to be very high (more than 25% based on defoliation percentage/plant) and in a few cases leaves of the whole plant was noticed to be infested by *B. asialis*. The period of infestation of this defoliator was recorded to be August-October, the rainy season of the year.

Developmental stages of *B. asialis*

The linear measurements of larvae, pupae and wing expense of male and female moths of *B. asialis* developed after rearing in laboratory are presented in table 29. It was observed that the larvae are generally olive green with reddish lateral band, small hair bearing dorsal and sublateral and two series of large lateral black spots, head black and the yellow vertex.

Table 29 . Data on linear measurements of developmental stages of *Botyodes asialis* and wing expanse of adults developed after rearing in laboratory

Stage	Length (mm)			
	Range	Mean ± SE		
Larva				
Ante-penultimate	15-20	17.50 ± 2.50		
Penultimate	18-30	22.50 ± 3.99		
Ultimate*	30-40	33.20 ± 2.79		
Pupa	17-22	20.25 ± 1.11		
Adult**				
Male	42-45	43.20 ± 1.25		
Female	46-48	46.50 ± 0.81		

*Full grown. **Wing expanse of oven dried specimen.

Data based on 10 observations.

It was recorded that pupa is obtect and green in colour with short anal point and antennal sheath. The pupal period was found to exist for 7-10 days (mean 8.40 ± 0.98 days). Beeson (1941) has mentioned that the pupal period is 12 days in October and as much as 19 days in November.

The diagnostic features of moth of this species have been described by Hampson (1896). It is characterised by orange-yellow moth, male with black anal tuft, fore wing with fulvous speck below median nervure near base, an oblique maculate fulvous antemedial line, a speck in cell and discocellular ocellus, an interrupted sinuous postmedial line inwardly oblique from vein 5 to 2, a highly sinuous submarginal line, with the area beyond it fulvous except at apex, hind wing with discellular ocellus, a post medial sinuous line highly bent outwards between veind 5 and 3, the marginal area fulvous with a grey tinge, narrowing to anal angle and with its inner edge sinuous, both wings with the cilia fuscous and grey colour at tips.




Fig. 12. Host plant and developmental stages of Botyodes asialis

Growth and development of B. asialis

Concomitant growth and development proceed simultaneously in the ontogeny of insects, although the end of growth and the rate at which it proceeds is limited (Sehnal, 1985). Moulting is primarily a mechanism of growth (Wigglesworth, 1972) and larval moulting is an essential process for salutatory growth in insects (Williams, 1980), to gain the critical size necessary for subsequent metamorphosis (Nijhout, 1991). Growth shows a progressive increase throughout the larval instars, steady increase throughout a stage of development, then falls slightly at the time of moulting due to loss of body moisture and following the moult the growth rapidly increases above its previous level (Chapman, 1982). In the present insect, *B. asialis*, the growth curve (Fig. 13) based on the live weight showed steady increase from ante-penultimate to penultimate instar then exhibited an exponential growth following food intake after last larval ecdysis with a peak on the ultimate instar, then a sudden fall occurred with the formation of pupa. This finding corroborates the observations of Roychoudhury *et al.* (1994) on *Bombyx mori*.

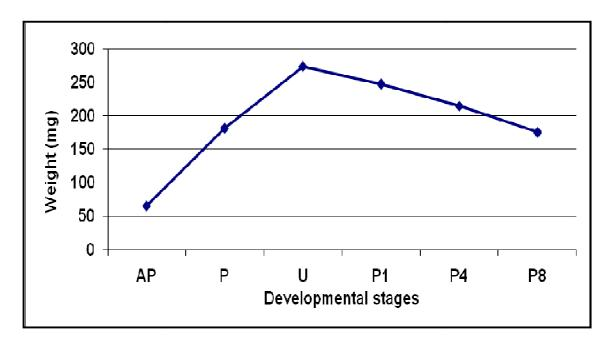


Fig. 13. Growth curve of *B.asialis*, based on live weight. AP=Ante-penultimate larva. P=Penultimate larva. U=Ultimate larva. P1, P4 and P8=Pupa 1st, 4th and 8th day old pupa.

Thus, the present information is a new addition of moth to the insect faunal composition of Achanakmar-Amarkantak biosphere reserve. Further, the study reports the pest status, outbreak period, growth and development and description of *B. asialis*, a major defoliator of *C. tomentosa*.

Villagewise population and movement of inhabitants from inhospitable areas

Nearly, 7,617 traditional primitive tribal inhabitants ar per the population census of the year 2001 are settled in 22 villages of the core zone whereas 4,40,404 inhabitants live in 396 villages and suburban areas of buffer and transition zones of the biosphere reserve. Recent information on population of different villages of biosphere reserve collected from different sources (Table 30) revealed that there are 418 villages with a total population of 4,36,128 in biosphere reserve. Six villages with a total population of 1,177 of core zone of biosphere reserve namely Bankul, Bokrakachar, Sambhardhasan, Bahawal, Jalda and Kuba were shifted to other locations in buffer zone. There are 27 communities living in different zones. These are Baiga, Gond, Dhanwar, Kol, Kanwar, Oraon, Chamar, Sais, Basora, Lonia, Muslim, Sindhi, Brahmin, Rajput, Goswami, Baraith, Kolar, Kumhar, Kewat, Nai, Ahir, Panika, Sondhiya, Lohar, Maratha, Sonar and Bania. The inhabitants are poor and depend mainly on agriculture and partially on biosphere reserve for fuel, fodder, food, medicine, etc.

Table 30. Distribution of population in the core, buffer and transition zones of Achanakmar-Amarkantak biosphere reserve

Zone	State	District	Number of	Population
			villages	
Core zone	Chhattisgarh	Bilaspur	22*	7617*
Buffer zone	Chhattisgarh	Bilaspur	55	79913
	Madhya Pradesh	Anuppur	25	22677
		Dindori	13	12121
Total buffer zone			93	114711
Transition zone	Chhattisgarh		170	210108
	Madhya Pradesh		49	32984
	Dindori		84	70708
Total transition zone			303	313800
Grand total of biosphere reserve			418	436128

^{*}Six villages with a total polation of 1177 shifted from core zone to buffer zone.

IV. Dissemination of research based information by holding workshops and trainings to biosphere research staff

Disseminated research based information by conducting three one day workshop/ training during the project period for front line field staff representing all the ranges from the three zones of biosphere reserve and provided training materials (Fig. 13).

One day workshop/training during the first year was organized on 26th October, 2010, on the following themes :

- Identification of butterflies found in biosphere reserve.
- Identification of birds found in biosphere reserve.
- Importance of sustainable harvesting in biosphere reserve.

One day workshop/training during the second year was organized on 3rd March, 2011, on the following themes:

- Achanakmar-Amarkantak biosphere reserve An introduction.
- Medicinal plants of Achanakmar-Amarkantak biosphere reserve, their uses and conservation.
- Moths of Achanakmar-Amarkantak biosphere reserve and their importance.
- Vermicompost production technology and its importance.

One day workshop/training during the third year was organized on 23rd March, 2012, on the following themes :

- Achanakmar-Amarkantak biosphere reserve Member of word network of biosphere reserve.
- Importance of wildlife conservation in Achanakmar- Amarkantak biosphere reserve.
- Developmental activities of Achanakmar-Amarkantak biosphere reserve.
- Rare medicinal plants of Achanakmar-Amarkantak biosphere reserve and their possibilities of conservation and regeneration.
- Rearing of tasar silkworm as an alternative for enhancement of livelihood.
- Mortality of tree species in Achanakmar-Amarkantak Biosphere Reserve.





(March 2012)



(March 2013)

Fig. 13. Workshop / training on Achanakmar-Amarkantak biosphere reserve

V. Publication of biannual literature

Published Biosphere Research Informations Series (BRIS) Vol. 2 (1-2): 158 pages devoted to floral and faunal resources of Achanakmar-Amarkantak biosphere reserve and Biosphere Research Informations Series (BRIS) Vol. 3 (1-2): 93 pages devoted to grasses of Achanakmar-Amarkantak biosphere reserve. Both the issues were distributed to managers of all BRs of the country. Carried out compilation of Biosphere Reserve Information Series (BRIS) Vol.4 (1-2): 54 pages, devoted to wild mammals of Achanakmar-Amarkantak biosphere reserve, for its publication.

VI. Periodical interface with biosphere reserve manager to assess the research needs.

Frequent interactions were made with BR manager from time to time to work out the needs of Achanakmar-Amarkantak biosphere reseve. Aoround 10 meetings were held with BR manager to assess the research needs in crucial areas such as tree mortality in biosphere reserve and other activity like monitoring and evaluation of developmental activities of MAP, 2011-12. Suggestions were also given to the BR manager with regard to rehabilitating the land through development of grassland in villages shifted from the core zone of biosphere reseve.

VII. Submission of biosphere reserve nomination document to UNESCO and creation of a web based information centre.

Submitted nomination document of Achanakmar-Amarkantak biosphere reserve to United Nations Educational, Scientific and Cultural Organization (UNESCO) for inclusion in World Network of Biosphere Reserves (WNBR). International Coordinating council of UNESCO's man and the Biosphere (MAB) programme, at its 24th session held at UNESCO headquarters in Paris from 9th to 13th July, 2012 approved the inclusion of Achanakmar-Amarkantak biosphere reserve in its world's network of Biosphere Reserves (WNBR) (Fig. 14). The World Network of Biosphere Reserves of the Man and Biosphere Programme consists of a dynamic and interactive net work of sites of excellence. It fosters integration of people and nature for sustainable development through participatory dialogue, knowledge sharing, poverty reduction and human well-being improvements, respect for cultural values and society's ability to cope with change, thus contributing to the Millennium Development

Goals (MDGs). With this recognition from UNESCO, the Achanakmar-Amarkantak Biosphere Reserve enters into new realm of developmental activities which will usher in biodiversity conservation and socio-economic improvement of nearby tribals and open-up for international scientific cooperation and funding.

Designed webpage on Achanakmar-Amarkantak Biosphere Reserve under Lead Institution and linked to the official website of TFRI, Jabalpur (http://tfri.icfre.gov.in/AABR/index.htm) (Fig. 15), to exchange and share technology.

12. Conclusion

Achanakmar- Amarkantak biosphere reserve is a paradise of biodiversity. The biosphere reseve is blessed with a total of 1738 identified floral species consisting of 7 species of algae, 238 species of fungi, 184 species of lichens, 44 species of bryophyte, 53 species of pteridophytes, 16 species of gymnosperms and 1196 species of angiosperms that include 335 species of monocot and 861 species of dicot. They yield spices, food, ayurvedic medicines and timbers. Around 184 species of plants have been identified for their ethnobotanical and ethnomedicinal uses. Besides these, there are 389 identified faunal species consisting of 179 species of invertebrates that include 5 species of centipedes, 66 species of butterflies, 66 species of moths, 41 species of beetles and one species of cricket, and 210 species of vertebrates that include 16 species of pisces, 10 species of amphibians, 15 species of reptiles, 144 species of aves and 27 species of mammals. Further, 192 species of plants have been identified for their ethnobotanical (73 species) and ethnomedicinal uses (119 species).

Interaction with regional research organization is important to develop suitable research project for the benefit of the local peoples of the biosphere reserve. Synthesis of data of meteorological observations of biosphere reserve are necessary to understand climate change and global warming. The data on density of tree species, species richness and their regeneration status indicated good regeneration both in core and buffer zones of biosphere reserve. Recorded status of 28 selected economically important threatened flora from core and buffer zones. Survey of biosphere reserve in different seasons revealed 73 species of lepidopteran insects (39 butterflies and 34 moths), of which 17 species of butterflies and 30



United Nations - Educational, Scientific and - Cultural Organization -

Man and the Biosphere Programme

MAN AND THE BIOSPHERE PROGRAMME

By decision of the International Co-ordinating Council of the Programme on Man and the Biosphere,

Achanakmar-Amarkantak - India

bas been designated for inclusion in the World Network of Biosphere Reserves.

The world's major ecosystem types and landscapes are represented in this Network, which is devoted to conserving biological diversity, promoting research and monitoring, as well as seeking to provide models of sustainable development in the service of humankind.

Participation in the World Network facilitates cooperation and exchanges at the regional and international levels.

DATE OF INSCRIPTION

DIRECTOR-GENERAL OF UNESCO

Fig.14. Certificate of UNESCO for consideration of Achanakmar-Amarkantak biosphere reserve on WNBR




Fig.. 15. Web page of Achanakmar-Amarkantak biosphere reserve

species of moths recorded for the first time from this biosphere reserve. This is being a new addition to the insect faunal composition of Achanakmar-Amarknatk biosphere reserve. Provided information on population of biosphere reseve and movement of inhabitants from six villages of core zone to buffer zone.

Dissemination research based information by conducting workshop/ training for front line field staff and publication of Biosphere Research Informations Series (BRIS) for stakeholder are important to reach the latest knowledge. Research projects are continued on various aspects of Achanakmar-Amarkantak biosphere reseve. Hence, regular collection of scientific information and then disseminate it to BR manager to incorporate in management plan, is essential need of the hour. The present system should continue in the near future also.

The inclusion of Achanakmar-Amarkantak biosphere reserve in its world's network of Biosphere Reserves (WNBR) by UNESCO's man and the Biosphere (MAB) programme enters into new realm of developmental activities for biodiversity conservation and socioeconomic improvement of tribals and opened-up international cooperation. To provide all these information, webpage on Achanakmar-Amarkantak Biosphere Reserve under Lead Institution has been designed and linked to the official website of TFRI, Jabalpur (http://tfri.icfre.gov.in/AABR/index.htm), to exchange and share technology.

13. Publications:

Anonymous (2010). Biosphere Reserve Information Series (BRIS), Vol. 2(1-2): 158 pp.

Anonymous (2012). Biosphere Reserve Information Series (BRIS), Vol. 3(1-2): 93 pp.

Anonymous (2013). Biosphere Reserve Information Series (BRIS), Vol. **4**(1-2): prepared for publication.

Kushwaha, D.K., Barve, S.K. and Roychoudhury, N. (2011). Diversity of butterflies and moths in buffer zone of Achanakmar-Amarkantak biosphere reserve. National Seminar on Progress in Life Sciences for Human Welfare, 5-6 February 2011, Govt. Model Science College, Jabalpur, p. 47 (abstract).

- Kushwaha, D.K., Barve, S.K. and Roychoudhury, N. (2012). *Ypthima avanta* Moore (Lepidoptera: Satyridae) a new addition to the butterfly fauna of Achanakmar-Amarkantak biosphere reserve. *Indian J. Forestry* **35**(2): 231-234.
- Prakasham, U., Roychoudhury, N. and Sharma, R. (2012). Achanakmar-Amarkantak biosphere reserve on world network: scope and challenges. Seminar "Achanakmar-Amarkantak Biosphere Reserve on World Network: Prospects and Challenges", 21 November, 2012, Bilaspur Forest Division, Bilaspur, Chhattisgarh (Invited lecture).
- Prakasham, U., Roychoudhury, N. and Sharma, R. (2013). Achanakmar-Amarkantak biosphere reserve under world network of biosphere reserves. VIIIth National Conference on "Biotechnology, Biodiversity & Environment", 19-20 April, 2013, New Science College, Rewa (M.P.), p. 20 (abstract).
- Roychoudhury, N., Chandra, S. and Deepa, M. *Botyodes asialis* Guen. (Lepidoptera : Pyralidae) a new addition to the moth fauna of Achanakmar-Amarkantak biosphere reserve. *Indian J. Forestry* (communicated).
- Roychoudhury, N., Sharma, R., Yadav, D. K. and Kushwaha, D.K. (2012). Achanakmar-Amarkantak biosphere reserve: a paradise of biodiversity. *Vaniki Sandesh* **2**(4): 27-37.
- Roychoudhury, N., Sharma, R., Yadav, D. K. and Kushwaha, D.K. (2012). Achanakmar-Amarkantak biosphere reserve: a potential source of flora and fauna. National Conference on Forest, Environment and Climate Change: Issues and Challenges, January 30-31, 2012, Department of Forestry, Wildlife & Environmental Sciences, Guru Ghasidas Vishwavidyalaya, Bilaspur (C.G.), p. 56 (abstract).
- Sharma, R. and Roychoudhury, N. (2012). Mapping populations of threatened medicinal plant species in Amarkantak forest range in Madhya Pradesh. National Conference on Biodiversity Assessment, Conservation and Utilization, 9-11 February, 2012, Abasaheb Garware College, Pune, pp. 45-46 (abstract).
- Sharma, R. and Roychoudhury, N. (2012). Achanakmar-Amarkantak biosphere reserve. National Conference on Biodiversity & Biotechnology: Biological Resources Conservation Management and Sustainable Uses, March 13-14, 2012, Govt. M. S. Golwalker College, Rewa (M.P.), p. 23 (abstract of invited paper).
- Sharma, R., Roychoudhury, N. and Prakasham, U. (2012). An updated list of grasses of Achanakmar-Amarkanatak biosphere reserve. *Vaniki Sandesh* **3**(2): 17-42.

- Sharma, R., Yadav, D. K., Kushwaha, D.K. and Roychoudhury, N. (2011). Need for conservation of medicinal plants in Achanakmar-Amarkantak biosphere reserve. National Symposium on Conservation of Forest Genetic Resource through Biotechnological Interventions, 19-20 December, 2011, Institute of Forest Productivity, Ranchi, p. 23 (abstract).
- Tiple, A.D., Kushwaha, D.K., Joshi, K.C. and Roychoudhury, N. (2010). Composition of flora and fauna from Achanakmar-Amarkantak biosphere reserve. National Seminar on Current Advances in Biosciences: Application in Health, Environment and Agriculture, 23-24 November 2010, Hitkarini Mahila Mahavidyalaya, Jabalpur, p. 76 (abstract).
- Yadav, D. K., Sharma, R., Kushwaha, D.K. and Roychoudhury, N. (2012). Diversity of grasses in Achanakmar-Amarkantak biosphere reserve. National Conference on Forest, Environment and Climate Change: Issues and Challenges, January 30-31, 2012, Department of Forestry, Wildlife & Environmental Sciences, Guru Ghasidas Vishwavidyalaya, Bilaspur (C.G.), p. 52 (abstract).

14. Suggestions for follow-up study:

- The gathered information from various sources still appears incomplete, due to lack of identity of many species of algae, and beetles belonging to the different families.
- The information about other group of arthropods like millipedes and insects like bees, wasps, dragon and mayflies, grasshoppers, crickets, mantids, termites, flies and others like crustaceans, spiders and mites, etc. is still unexplored. No work has been reported so far on ento fauna of biosphere reserve and their host plants relation.
- Similarly, molluscs existing in biosphere reserve are also untouched and provide ample scope for their taxonomical and ecological studies.
- There is a dearth of literature about the occurrence of forest invasive spescies (FIS) that includes both flora and fauna and their impact in biosphere reserve. There is a wide scope to undertake research to prepare inventory and management of major FIS.
- There is an urgent need for the protection of threatened flora and fauna, especially those that belongs to critically endangered and vulnerable category.

- Beneficial insects like tasar silkworm, lac insect and honey bee and their host plants
 needs to be introduced in buffer and transitional zones for rearing/culture of target
 insects to enhance livelihood of tribal peoples.
- There is a wide scope to explore the wild fauna like fish, frog, snake, lizard, bird and mammals like bat, panther, mangoose, civet, etc.

15. Summary of the project

The Achanakmar-Amarkantak biosphere reserve is very rich with high density of flora and fauna. It comprises of 1734 species of identified flora. It has 429 species of thallophytes that includes 7 species of algae, 238 species of fungi and 184 species of lichens, 44 species of bryophytes, 49 species of pteridophytes, 16 species of gymnosperms and 1196 species of angiosperms. They yield spices, food, ayurvedic medicines and timbers. Around 184 species of plants have been identified for their ethnobotanical and ethnomedicinal uses. Besides these, there are 389 identified faunal species consisting of 179 species of invertebrates that include 5 species of centipedes, 66 species of butterflies, 66 species of moths, 41 species of beetles and one species of cricket, and 210 species of vertebrates that include 16 species of pisces, 10 species of amphibians, 15 species of reptiles, 144 species of aves and 27 species of mammals.

Interacted with regional research organization to develop suitable research project on biosphere reserve. Synthesised data of meteorological observations of biosphere reserve. The data on density of tree species, species richness and their regeneration status indicated good regeneration both in core and buffer zones of biosphere reserve. Recorded status of 28 selected economically important threatened flora from core and buffer zones. Survey of biosphere reserve in different seasons revealed 73 species of lepidopteran insects (39 butterflies and 34 moths), of which 17 species of butterflies and 30 species of moths recorded for the first time from this biosphere reserve. This is being a new addition to the insect faunal composition of Achanakmar-Amarknatk biosphere reserve.

Information on population of different villages of biosphere reserve collected from different sources revealed that there are 418 villages with a total population of 4,36,128 in biosphere reserve. Six villages with a total population of 1,177 of core zone of biosphere

reserve namely Bankul, Bokrakachar, Sambhardhasan, Bahawal, Jalda and Kuba were shifted to other locations in buffer zone. There are 27 communities living in different zones. The inhabitants are poor and depend mainly on agriculture and partially on biosphere reserve for fuel, fooder, food, medicine, etc.

Disseminated research based information by conducting workshop/ training for front line field staff and published Biosphere Research Informations Series (BRIS) and distributed to all stakeholders. Research projects are continued on various aspects of Achanakmar-Amarkantak biosphere reseve.

Included Achanakmar-Amarkantak biosphere reserve in its world's network of Biosphere Reserves (WNBR) by UNESCO's man and the Biosphere (MAB) programme. To provide all these information, webpage on Achanakmar-Amarkantak Biosphere Reserve under Lead Institution has been designed and linked to the official website of TFRI, Jabalpur (http://tfri.icfre.gov.in/AABR/index.htm), to exchange and share technology.

16. Acknowledgements

Principal investigator of the project is grateful to Dr. U. Prakasham, IFS, Director and Dr. S. A. Ansari, Scientist-G and Group Coordinator (Research), Tropical Forest Research Institute, Jabalpur-482021 (M.P.), for providing necessary research facilities to carry out this work under the extramural research project, entitled "Lead Institution for Achanakmar-Amarkantak Biosphere Reserve, Chhattisgarh" (ID No. 148/TFRI/2010/Ento-2(MoEF)(23). Principal investigator is thankful to Ministry of Environment and Forests, New Delhi, Government of India, for assigning Lead Institution to Tropical Forest Research Institute, Jabalpur and providing financial assistance to carry out this work. Special thanks are due to Shri B. P. Singh, BR Manager, Achanakmar-Amarkanatk biosphere reserve, Chhatttisgarh, for providing active cooperation and field assistance throughout the project period and Dr. N. Kulkarni, Scientist-F, Shri Subhash Chandra, Scientist-C, Shri Ram Bhajan Singh, RO-II, Dr. Rajesh Kumar Misra, RA-I (IT Cell), Dr. Ruby Sharma, RA, Shri Anand Kumar Das, RA, Mrs. Shashi Kiran Barve, RA-II, Shri Alok Kumar Thawait, FA and Shri D.S. Thakur, Steno-I of this Intitute for their ardent task in field work, organizing workshop/training, designing webpage, identification of plants and insects, collection of literatures, publication of BRIS, compilation of data, photography and computer typing.

17. References

- Akhtar N. and Chauhan N.P.S. (2007). Status of human-wildlife conflict and mitigation strategies in Marwahi Forest Division, Bilaspur Chhattisgarh. Paper presented in Workshop on Research Needs for Achanakmar-Amarkantak Biosphere Reserve, on 30 April 2007, Tropical Forest Research Institute, Jabalpur, pp. 30-31 (abstract).
- Ali, S. (1946). *The Book of Indian Birds*. Fourth edition. Oxford University Press, Bombay, 354 pp.
- Ali, S. (1996). *The Book of Indian Birds*. Twelth edition. Oxford University Press, Bombay, 354 pp.
- Anonymous (1992). *The Wealth of India*. Raw Materials. Vol. 3 : Ca-Ci (revised). Publications & Information Directorate, Council of Scientific & Industrial Research, New Delhi, 918 pp.
- Anonymous (2007a). *Achanakmar-Amarkantak Biosphere Reserve*. Compendium. Tropical Forest Research Institute, Jabalpur, 69 pp.
- Anonymous (2007b). Achanakmar-Amarkantak biosphere reserve. Biosphere Reserve Information Series (BRIS) 1(1): 134 pp.
- Anonymous (2008). Achanakmar-Amarkantak biosphere reserve. Biosphere Reserve Information Series (BRIS) 1(2): 86 pp.
- Anonymous. (2009) Project completion report on Lead Institute Achanakmar-Amarkantak biosphere reserve. Submitted to Ministry of Environment and Forests, New Delhi, 150 pp.
- Anonymous (2010). Achanakmar-Amarkantak biosphere reserve. Biosphere Reserve Information Series (BRIS) **2**(1-2): 158 pp.
- Anonymous (2012). Achanakmar-Amarkantak Biosphere Reserve. Biosphere Reserve Information Series (BRIS) **3**(1-2): 93 pp.
- Beeson, C.F.C. (1941). The Ecology and Control of the Forest Insects of India and the Neighbouring Countries. 1993 reprint edition. Bishen Singh Mahendra Pal Singh, Dehra Dun, 1006 pp.
- Bhat, S.A. and Tiwari, S.C. (2011). Indigenous knowledge of communities of Achanakmar-Amarkantak biosphere reserve in utilization, conservation and sustainability of NTFP in Chhattisgarh (India). *Indian Forester* **137**(11): 1313-1319.

- Bhat, S.A. and Tiwari, S.C. (2012). Regeneration status of important tree species in Achanakmar-Amarkantak biosphere reserve due to the extraction of selected non-timber forest products. *Indian Forester* **138**(6): 535-540.
- Bondia, S.L., Singh, K.P. and Khanna, K.K (2009). Exploitation of Ethno-Medicinal Plants and their Marketing status in Achanakmar-Amarkantak Biosphere Reserve. *J. Tropical Forestry* **25**(I&II): 33-37.
- Chakraborty, L., Panwar, S.K. and Shukla, R.V. (1991). Effect of closure on soil properties and its fungal population in sal forest. *J. Tropical Forestry* **7**(1): 51-61.
- Chapman, R.F. (1982). *The Insects : Structure and Function*. 3rd edition. ELBS, London, 819 pp.
- Champion, H.G. and Seth, S.K. (1968). *General Silviculture of India*, Manager of Publication, Government of India, New Delhi, 511 pp.
- Chandra, K. (2006). Threatened animals of Madhya Pradesh and Chhattisgarh. *Indian J. Trop. Biodiv.* **14**(2): 97-122.
- Chandra, K. and Gupta, S. K. (2005). Record of monster cricket, *Schizodactylus monstrosus* (Drury) (Aschizodactylidae: Orthoptera) from Chhattisgarh. *Insect Env.* **11**(2): 56.
- Chandra, K. and Gupta, D. (2012). Diversity and relative abundance of pleurostict scarabaeidae (Coleoptera) in Achanakmar-Amarkantak biosphere reserve, central India. *World J. Zool.* **7**(2): 147-154.
- Chandra, K. and Pandey, V. K. (2004). Notes on anuran fauna of Achanakmar wildlife sanctuary. *Cobra*, **57**: 32-37.
- Chandra, K. and Pandey, V. K. (2005). Reptilia of Achanakmar wildlife sanctuary, Chhattisgarh. *Cobra* **60**: 1-5.
- Chandra, K., Nema, D.K. and Singh, S. P. (2006). On a collection of moths from Achanakmar wildlife sanctuary, Chhattisgarh. *Nat. J. Life Sci.* **3**(2) 183-189.
- Chaubey, O.P., Pandey A., Dixit, S. and Patil, M. (2001). Achanakmar abhayaran mein jaiv vividhtayon ka mulyankan. *Vaniki Sandesh* **25**(3): 14-21 (in Hindi).
- Chaubey, O.P., Pandey, Amit, Negi, C.M.S. and Ansari, A.A. (2003). Phyto-diversity in preservation plots established in peninsular sal forests (5B/C1 C) in Madhya Pradesh and Chhattisgarh. *Indian J. Trop. Biodiv.* **11**: 8-21.
- Dadwal, V. S. and Jamaluddin (1991). Unrecorded diseases of *Grevillea pteridifolia*. *J. Tropical Forestry* **7**(3): 248-249.

- Das, I. and Chanda, S.K. (1997). *Philautus sanctisilvaticus* (Anura: Rhacoporidae), a new frog from the sacred groves of Amarkantak, central India. *Hamadryad* **22** : 21-27.
- Gupta, I. J. and Mondal, D.K. (2005). *Red Data Book*. Part 2. Butterflies of India. Zoological Survey of India, Kolkata, 535pp.
- Hampson, G.F. (1896). *The Fauna of British India Including Ceylon and Burma*. Moths-IV. 1976 reprint edition. Today & Tomorrow's Printers and Publishers, New Delhi, 594 pp.
- Harsh, N.S.K., Tiwari, C.K. and Jamaluddin (1989). Prospects of wild edible fungi as minor forest produce in Madhya Pradesh. Paper presented in National Seminar on minor Forest Produce and Tribal development held on 19-20 October 1989 at Institute of Deciduous forests, Jabalpur.
- Harshey, D.K. and Chandra, K. (2001). Mammals of Madhya Pradesh and Chhattisgarh. *Zoos' Print Journal* **16**(12): 659-668.
- Jamaluddin and Chandra, K. K. (1997). Distribution of VAM fungi in bauxite mine overburden plantation of Amarkantak (M.P.). *Indian Forester* **125**(5): 412-418.
- Jamaluddin, Dadwal, V. S and Soni, K. K. (1990). Susceptibility of different provenances of *Pinus roxburghii* to *Cercospora* needle blight at Amarkantak (M.P.). *Indian Forester* **116**(1): 5861.
- Jamaluddin, Nath, V. and Namdeo, R.K. (1993). Studies on diseases of some important medicinal plants. *J. Tropical Forestry* **9**(1): 94-96.
- Joshi, K.C., Roychoudhury, N., Kulkarni, N. and Sambath, S. (2006). Sal Heartwood borer in Madhya Pradesh. *Indian Forester* **132**(7): 799-808.
- Kalaiarasan, V., Rathinasabapathy, B., Tamilarasan, P., Aengals, R. and Ganesh Prasanna, A.J. (1991). Reptiles of Narmada valley. *Cobra* **40**: 8-12.
- Kapale, R. (2012). Ethnobotany of Baiga tribals with reference to utilization of forest resources in Achanakmar biosphere reserve (India). *Bull. Env. Pharm. Life Sci.* **1**(6): 73-76.
- Khanna, V. (2006). A checklist of centipedes (Chilopoda: Scolopendromorpha) from central India. *Zoos' Print Journal* **21**(2): 2164-2166.
- Khanna, K.K., Kumar A., Dixit, R.D. and Singh, N.P. (2001). Supplement to the flora of Madhya Pradesh. *Botanical Survey of India*, Calcutta, 181 pp.
- Lefroy, H.M. (1909). *Indian Insect Life*. 1971 reprint. Today & Tomorrow's Printers &Publishers, New Delhi, 786 pp.

- Malviya, J., Joshi, V. and Singh, K. (2012) Antimicrobial activity of some ethno-medicine plants used by Baiga tribes from Amarkantak, India. *Adv. Life Sci. Technol.* **4**(1): 19-26.
- Misra, R. (1968). Ecology Workbook. Oxford & IBH Publishing Company, Calcutta, 242 pp.
- Mudgal, D., Khanna, K.K. and Hajra, P.K.(1997). *The Flora of Madhya Pradesh*. Vol. II, *Botanical Survey of India*, Calcutta, 681 pp.
- Murti, S. K. and Panigrahi, G. (1999). Flora of Bilaspur Vol. II. *Botanical Survey of India*, Calcutta, 396 pp.
- Nayaka, Sanjeeva, Satya and Upreti, D.K. (2007). Lichen diversity in Achanakmar wildlife sanctuary, core zone area of proposed Amarkantak Biosphere reserve, Chhattisgarh. *J. Econ. Taxon. Bot.* **31**(1): 133-142.
- Nijhout, H.F. (1991). Physiological control of moulting in insects. Am. Zool. 21(4): 631-640.
- Pandey, R.K., Bajpai, A.K. and Bhattacharya. (1991). Some unique medicines of Baiga tribes of Mandla district of Madhya Pradesh. *J. Tropical Forestry* **7**(1): 62-66.
- Panigrahi, G. and Murti, S. K. (1989). *Flora of Bilaspur*. Vol. I., Botanical Survey of India, Calcutta, 396pp.
- Prasad, R. and Danayak, S.C. (1992). Performance of tropical pines in Amarkantak area of Madhya Pradesh. *J. Tropical Forestry* **8**(3): 208-210.
- Prasad, R. and Pandey, R. K. (1987). Survey of medicinal wealth of central India: I. Potential of indigenous medicinal plants in natural forests of eastern Madhya Pradesh. *J. Tropical Forestry* **3**(4): 287-297.
- Prasad, R. and Pandey, R.K. (1993). Ethno-medico botanical studies of indigenous plants of Lamni and Achanakmar forest of Bilaspur district of Madhya Pradesh. *J. Tropical Forestry*, **9**(1): 27-40.
- Pyasi A., Soni, K.K. and Verma, R.K. (2012) A new record of *Boletus fallax* from India. *J. Mycol. Pl. Pathol.* **42**(1): 172-173.
- Roychoudhury N., Sambath, S. and Joshi, K. C. 2004. Girth class of *sal* trees prone to the attack heartwood borer, *Hoplocerambyx spinicornis* Newman (Coleoptera: Cerambycidae). *Indian Forester* **130**(12): 1403-1409.
- Roychoudhury, N., Basu, R., Shamsuddin, M. and Sen, S.K. (1994). Raising of silkwoorm, *Bombyx mori* L., on artificial diet after chawki rearing on mulberry leaf. *Sericologia* 34(1): 67-76.

- Roychoudhury, N., Sambath, S., Kulkarni, N. and Joshi, K.C. (2007). A note on *Paectes subapicalis* Walker (Lepidoptera: Noctuidae): a potential sal defoliator in Madhya Pradesh. *Indian J. Forestry* **30**(4): 463-466.
- Roychoudhury, N., Sharma, R., Yadav, D. K. and Kushwaha, D.K. (2012). Achanakmar-Amarkantak biosphere reserve: a paradise of biodiversity. *Vaniki Sandesh* **2**(4): 27-37.
- Sahu, P.K. (2011). Plants used by Gond and Baiga women in ethnogynaecological disorder in Achanakmar wild life sanctuary, Bilaspur, C. G. *Int. J. Pharm. Life Sci.* **2**(2): 559-561.
- Saini, D.C. (2005). Pteridophytic flora of Anuppur district in Madhya Pradesh. *J. Econ. Taxon. Bot.* **29**(4): 713-732.
- Saxena, H.O. (1970). The flora of Amarkantak, M. P. Bull. Bot. Sur. India 12(1-4): 37-66.
- Sehnal, F. (1985). Growth and life cycles. In: *Comprehensive Insect Physiology Biochemistry and Pharmacology* (Edited by G.A. Kerkut and G.I. Gilbert), Vol. 2. Pergamon Press, Oxford, pp. 17-102.
- Shankar, U. (2001). A case of high tree diversity in a sal (*Shorea robusta*) dominated lowland forest of eastern Himalaya: floristic composition, regeneration and conservation. *Curr. Sci.* **81**(6): 776-786.
- Shettyi, P.K. (1957). Soil fungal flora of two forest compartments of Amarkantak, M.P. *Bull.Bot. Soc. Univ. Sagar* **9**(1): 40-47.
- Shukla A.N. and Singh K.P. (2009) Pteridophytes flora of Achanakmar-Amarkantak biosphere reserve, central India. *Indian Forester* **135**(2): 271-280
- Shukla, A.N. and Singh, K.P. (2010). Three new additions to the flora of Madhya Pradesh. *Indian Forester* **136**(5): 694-696.
- Shukla A.N. and Singh K.P. (2011) A note on lichens on *Shorea robusta* in a biosphere reserve, central India. *Indian Forester* **137**(5): 649-652.
- Shukla, A.N. and Singh, K.P. (2012). Contribution to the flora of Achanakmar-Amarkantak biosphere reserve, central India. *Indian Forester* **138**(1): 22-26.
- Shukla A.N. and Singh K.P (2012) Glimpses of the lichen flora of Achanakmar-Amarkantak biosphere reserve in central India. *Am. J. Plant Sci.* **3** : 697-708.
- Shukla, A. N., P.C. Dubey and K.P. Singh (2009) Grasses of Achanakmar-Amarkantak Biosphere Reserve. J. Trop. Biodiv. **17**(1): 1-30.

- Shukla, A.K., Shrivastava, A. and Shukla, P. (2012). Exploration revisited towards biotechnological applications and potential of rare medicinal plants: a review. *Int. J. Innov. Bio-Sci.* **2**(2):76-78.
- Singh, A.and Chandra, K. (2008). Study on the species composition and diversity of butterflies (Lepidoptera: Insecta) in Achanakmar wildlife sanctuary, Chhattisgarh. *Ann. For.* **16**(2): 321-330.
- Singh, S. and Dixit, R.D. (2005). Fern allies of central India. J. Econ. Taxon. Bot. 29(2): 403-413
- Singh, L., Kasture, J., Singh, U.S. and Shaw, S.S. (2011) Ethnobotanical practices of tribals in Achanakmar-Amarkantak biosphere reserve. *Indian Forester* **137**(6): 767-776.
- Singh, N.P., Khanna, K.K., Mudgal, D. and Dixit, R.D. 2001. The Flora of Madhya Pradesh. Vol. III. Botanical Survey of India, Kolkata, 587 pp.
- Singh, S. and Singh, R. (2013) Utilization of pteridophytes of Achanakmar-Amarkantak biosphere reserve central India in women's health and beauty care practices. *International Research Journal of pharmacy.* **4**(1): 235-240.
- Singh, S., Dixit, R.D. and Sahu, T.R. (2004) Ethnomedicinal and indigenous knowledge of *Dryopteris cochleata* (Buch- ham. Ex D.Don.) C.chr. and *Tectaria coadunate* (Wall. ex Hook. Grev.) C.Chr. among the tribal communities of Amarkantak Madhya Pradesh. *Bot. Soc. Univ. Sagar* **39**(2): 113-117.
- Singh, S., Dixit, R.D. and Sahu, T.R. (2005) Ethnomedicinal use of pteridophytes of Amarkantak, Madhya Pradesh. *Indian Journal of Traditional Knowledge* **4**(4):392-395.
- Soni, K. K., Dadwal, V.S. and Jamaluddin (1984). A new species of *Cercosporidium* from India. *Curr. Sci.* **53**(16): 877-878.
- Soni, K.K., Pyasi, A. and Verma, R.K. (2011). Litter decomposing fungi in sal (*Shorea robusta*) forests of central India. *Nusantara Bioscience* **3**(3): 136-144.
- Soni, K.K., Hosagoudar, V.B., Pyasi A. and Verma, R.K. (2010). *Asterostomella shoreae* sp. nov. from Achanakmar biosphere reserve in Chhattisgarh, India. *Indian J. Trop. Biodiv.* **18**(2): 255-257.
- Tiwari, K.P., Pandey, R.K., Date, G.P., Prasanth, K.P. and Goswami, A. (1995). Preliminary Project Report on Flora of Amarkantak for Detailed Project Formulation to Constitute Amarkantak Biosphere Reserve. State Forest Research Institute, Jabalpur, Madhya Pradesh, 94 pp.

- Tiwari, S.C. and Bharat, A. (2008) Natural dye-yielding plants and indigenous knowledge of dye preparation in Achanakmar-Amarkantak Biosphere Reserve, Central India. *Natural Product Radiance* **7**(1): 82-87.
- Tiwari, S.K. (1997). Wildlife Sanctuaries of Madhya Pradesh. APH Publishing Corporation, Daryaganj, New Delhi, 139 pp.
- Upreti, D.K. and Satya (2007). Lichenological studies in Achanakmar-Amarkantak biosphere reserve. Paper presented in workshop on Research Needs for Achanakmar-Amarkantak Biosphere Reserve on 30th April 2007, Tropical Forest Research Institute, Jabalpur (abstract).
- Ved, D. K., Kinhal, G. A., Ravikumar, K., Karnat, Mohan, Vijay Shankar, R. and Indresha, J.H. (2003). Threat assessment and management prioritization for the medicinal plants of Chhattisgarh and Madhya Pradesh. Proceedings of workshop on Eco-regional Assimilation for Conservation Action, held during 23-26th July 2003, Bhopal.
- Verma, D.M., Balakrishnan, N.P. and Dixit, R.D. (1993). *The Flora of Madhya Pradesh*. Vol. I. Botanical Survey of India, Calcutta, 668 pp.
- Wigglesworth, V.B. (1972). *The Principles of Insect Physiology*. 7th edition, Chapman and Hall, London, 827 pp.
- Williams, C.M. (1980). Growth in insects. In: *Insect Biology in the Future* (Edited by M. Locke and D.S. Smith). Academic Press, New York, pp. 369-383.

