

Trees for Canterbury

Te Waonui o Tane Ki Waitaha


A project of the Green Effect Trust

The 'whats good now' List

All plants shown are subject to availability at time of ordering. This is our trade price list and is available for trade customers only. TC = recycled 1L milk carton or similar pot size. LBP = 10cm pot. Pb3/5 will be either PB3 or PB5. These may also be in hard pots. PB12/18 will also mean either PB12 or PB18. We also stock a wide range of natives that we do not grow ourselves. Prices exclude GST

We are at 42 Charlesworth St, Ferrymead Christchurch. Ph/Fax 03 9821028. Email: info@treesforcanterbury.org.nz

Groundcovers




| Acaena anserinifolia |] | | PB3 | \$6.96 | Canterbury sourced |
|---|---------------------------------------|---------------------------|------------------------------|-----------------------------|--|
| Groundcover or on walls. Fruit dec to f | feb White flov | vers oct to dec | | - | |
| Acaena buchananii | 1 | | PB3 | \$6.96 | |
| Densely matted creeping plant Forms | patches up to | 50cm or more Prefers | light shade and | d not too dry | |
| Acaena buchananii var Picta | 1 | | PB3 | 6.96 | |
| Densely matted creeping plant Forms | patches up to | 50cm or more Prefers | light shade and | d not too dry with slightly | rey/bronze colouring. |
| Acaena caesiiglauca | 1 | | PB3 | \$6.96 | |
| Groundcover or on walls. Fruit dec to f | feb White flov | vers oct to dec | | | |
| Acaena inermis "purpurea" | 1 | | PB3 | \$6.96 | |
| Sun or shade. Purplish flowers dec to f | eb. Effective | purple foliage Ideal for | rock garden | - | |
| Acaena microphylla | 1 | | PB3 | \$6.96 | |
| Full sun.Effective red & green foliage. | Ideal for rock | garden flowers dec to f | eb | | |
| Anaphalioides bellidioides | | | PB3 | \$6.96 | Canterbury sourced |
| Sun or semi-shade, dry or moist. White | e papery flow | ers oct to feb. Ideal for | <mark>roc</mark> k garden. F | rost hardy | |
| Coprosma "Mangitangi" | | | PB3 | \$6.96 | |
| A small divaricating shrub growing to 7 | 75 cm high. Th | e yellowish branchlets | are offset by t | he small light green leave | es. Plants stay in tight mounds and small look rather like hedgehog. Will grow |
| in a range of conditions but doesn't sta | · · · · · · · · · · · · · · · · · · · | sts. Best in shady condi | tions. | | |
| Coprosma acerosa | TC | \$3.13 | | | |
| Groundcover. Sun or semi-shade, dry o | or moist White | e or blue fruit mar to a | or. Attracts bir | ds. Coastal tolerant | |
| Coprosma acerosa LCP | TC | \$3.13 | | | Canterbury sourced |
| Groundcover. Sun or semi-shade, dry o | or moist. Whit | e or blue fruit mar to a | pr. Attracts bir | rds. Coastal tolerant. Loca | al variant. |
| Coprosma 'Dark Spire' | | | PB3 | \$6.96 | |
| An attractive narrow growing shrub to | 1-1.5m high. | Best grown in a sunny | site. Hardy. | _ | |
| Coprosma 'Flat Freddy' | | | PB3 | \$6.96 | |
| Very low growing groundcover, hardy | to some foot | traffic. Bronze brown c | olo <mark>ur. 8cmx1</mark> n | n. | |
| Coprosma 'Hawera' | | | PB5 | \$6.96 | |
| | arrow olive-gr | een leaves. Naturally o | ccuring on clift | ops near Hawera. Tolera | nt of cold and wind, great coastal plant. |
| Coprosma kirkii | тс | \$3.13 | | | |
| | | | | | |
| | al tolerant For | ms trailing mats Flowe | | | mely hardy groundcover. Suitable for large areas ands erosion control. |
| Coprosma Red Rocks | | | PB5 | \$6.96 | |
| A very hardy shrub with interesting re- | d-brown folia | ge. Forms a cushion like | e shape. 1m | | |
| Dysphyma australe | LBP | \$6.96 | | | Canterbury sourced |
| A densely branched succlent plant. It | has pink flowe | ers and is naturally four | nd hanging dov | wn cliffs. Grows 1m +. | |
| Euphorbia glauca | | | PB3 | \$6.96 | Canterbury sourced |
| | | - | foliage is very | attractive and the flowe | rs are small red/purple. It grows to 45cm tall. If planted in the garden a |
| sunny, well drained site is best as it na | turally grows | in coastal rocky areas. | | | |

| Fushsia procumbens | PB3 | \$6.96 | |
|--|------------------------------------|-----------------------------|--|
| Beautiful groundcover, ideal in the garden and can be used for trailing of | over low walls. It | is frost tender and does b | pest in a sheltered semi-shaded site with adequate moisture in a well drained |
| soil. Flowers are yellow/orange and purple mix, in October through Janu | iary. | _ | |
| Geranium brevicaule | PB3 | \$6.96 | |
| A small geranium growing 15cm high by 25cm wide. It forms a neat gree | en ball shape and | has white flowers. This p | plants is ideal for rock gardens or small pots. It will handle dry/well drained |
| sunny and exposed sites. Frost hardy. | | - | |
| Geranium brevicaule "purpureum" | PB3 | \$6.96 | |
| Suits the same conditions as the green form but has a purple/bronze fol | iag <mark>e t</mark> hat can vary | depending on the site. | |
| Gunnera dentata | PB3 | \$6.96 | |
| This plant is a mat forming and creeping plant. It grows naturally along | subalpine streams | sides and in other damp p | places throughout NZ. It is frost hardy (although some damage may occur) |
| and prefers sun-shade in a moist site. | | _ | |
| Gunnera prorepens | PB3 | \$6.96 | |
| The best of the native gunneras. It has a bronze/green foliage. When m | nale and female pl | ants are grown together | they produce a bright red fruit that is quite spectacular rising from the plant. |
| This is normally November to March. It prefers a moist soil in sun or ser | ni-shade. | | |
| Halorgoris erecta bronze form | PB3 | \$6.96 | |
| A sprawling plant growing to 1m tall. It naturally grows along forest man | rgins, banks, cliffs | etc. It is quite hardy to f | rost, sun, shade dry and exposed conditions. |
| Leptinella "Platts Black" | PB3 | \$6.96 | |
| A vigorous creeping plant which is great as a lawn replacement. It does | be <mark>st i</mark> n full sun wi | th adequate moisture. I | t has green to charcoal foliage. |
| Leptinella dioica | PB3 | \$6.96 | |
| A mat forming groundcover that is quick growing and can be invasive. It | t makes a great lav | wn replacement. It has y | ellow/green leaves and a non descript flower. |
| Leptinella minor | PB3 | \$6.96 | |
| A groundcover that suits sun or semi-shade, moist. White flowers. Can b | | · · · | |
| Leptinella nana | PB3 | \$6.96 | Canterbury sourced |
| A groundcover that suits shade or semi-shade, moist. White flowers. | 1 20 | ¢oloo | |
| Leptinella rotundifolia | PB3 | \$6.96 | |
| An endangered groundcover found naturally on coastal cliffs. Very hard | | · · | requires moisture |
| Leptinella squalida ssp. | PB3 | \$6.96 | |
| | F D3 | φ0.90 | |
| A groundcover that suits semi-shade or shade, moist, Can be invasive | PB3 | \$6.96 | |
| Linum monogynum This is called true NZ flay as the word linum is Latin for flay. It grows not | | · · | s of white flowers from October - February. It grows to 60cm in the right |
| site, which is a well drained, exposed position in full sun or semi shade. | lurally in coastal c | | sof white howers from October - rebruary. It grows to occir in the right |
| Jovellana Sinclairii | PB3 | \$6.96 | |
| | | | nt and it does not like full sun or dry areas. It has masses of white flowers |
| spotted with purple on long slender stalks from October to February. | ie is nost sensitive | | te and te does not like full suffor dry areas. It has masses of white nowers |
| Mazus radicans | PB3 | \$6.96 | |
| Found in damp places in the sun this plant forms a mat that covers itself | | · · · | d vellow throat in November-March |
| Mimulus repens | PB3 | \$6.96 | |
| A coastal marsh plant. Flowers are muave with yellow throats spring to a | | | ut can be short lived |
| A coastal marsh plant. Howers are muave with yellow throats spring to i | ind summer. died | at in moist sunny spots bu | |

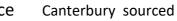
| | 1 | | | | |
|---|-------------------|---------------------------|--------------------------------|------------------------------|--|
| Muehlenbeckia axillaris | | | PB3 | \$6.96 | |
| A dense groundcover with wiry stems a | and small dark | leaves. Masses of sma | all creamy flowe | ers followed by small opa | eque fruit. Grows in full sun, and very hardy. Tolerant of dry conditions. H15c |
| W1m | _ | | | | |
| Muehlenbeckia complexa | | | PB3 | \$6.96 | Canterbury sourced |
| A sprawling coastal shrub that grows in | nto a tangled r | nass of brown wiry ste | <mark>ms</mark> with small r | ound leaves. A vigorous | and tough plant. |
| Myosotidium hortensia | | | PB3 | \$6.96 | |
| Growing up to 1m high. Thick fleshy lea | aves that are 3 | 30cm or more long. Flor | wers are produ | ced Oct to April, in dens | e clusters 15cm wide and range from pale to dark blue. This is a coastal plant |
| in nature. It prefers a moist semi shade | ed spot, will to | plerate exposed site ar | nd medium fros | sts. | |
| Pimelea oreophila | | | PB3 | \$6.96 | |
| A low growing, sprawling plant up to 3 | 0cm tall. It is f | ound in subalpine regio | ons and expose | d rocky places througho | ut N.Z. which makes this an ideal rock garden plant. Covered in creamy- |
| white, strongly scented flowers from O | ctober to Janı | uary. | | | |
| Pimelea prostrata | | | PB3 | \$6.96 | |
| A low growing plant that forms a rathe | r dense cover | of up to 50 cm across. | It has blue-gree | en to grey green foliage o | covered with white, scented flowers Oct through to Mar. Will grow in almost |
| any well drained soil, when well estable | ished it will sta | and fairly dry condition | ıs | | |
| Pratia angulata | | | PB3 | \$6.96 | |
| A creeping matt forming plant. It has s | mall rounded | leaves and small white | e flowers appea | r for a long period from | spring. The flowers are then followed by reddish purple berries. A vigorous |
| ground cover for a damp area in either | sun or semi s | hade. | | | |
| Raoulia australis | LBP | \$6.96 | | | |
| This is a dense and compact ground co | ver that will fo | orm firm mats of silvery | y green foliage | of up to 1m or more acro | oss. Yellow flowers are produced in abundance during Oct to Nov. Plant in |
| full sun in a gritty soil. Useful as a rock | garden plant. | | | | |
| Raoulia hectorii | LBP | \$6.96 | | | |
| Forms a hard bright silvery green moss | like mat. Pref | ers a well drained gritt | <mark>y s</mark> oil and a sun | nny site. | |
| Raoulia hookeri | | | PB3 | \$6.96 | |
| Forms dense silvery white mats of up to | o 1m across. | During Dec and Jan, it § | gets a cover of s | sweetly scented, pale yel | llow flowers. When established it can withstand fairly dry conditions, but |
| growth is better if it is given reasonably | y moist condit | ions. | | | |
| Raoulia monroi | LBP | \$6.96 | | | |
| Sun or semi-shade, moist, well-drained | I. Effective foli | age. Ideal for rock gard | den | | |
| Raoulia subsericea | LBP | \$6.96 | | | |
| A mat forming groundcover that forms | a compact m | at about 20-40cm wide | e. Covered in sc | ented white flowers duri | ing November to January. Easily grown, prefers a sunny position in the rock |
| garden. Once established it will tolerat | e quite dry co | nditions. | | | |
| Raoulia tenuicaulis | | | PB3 | \$6.96 | |
| Forms dense mats in stony places. Cove | ered in white | flowers during Decemb | per and January | v. Frost hardy. Plant in ful | ll sun or shade in a moist but well drained soil. In moist shady areas the plant |
| is more of a light green colour, while in | sun it can be | come quite silver. | | | |
| Rubus parvus |] | | PB3 | \$6.96 | |
| A prostrate plant useful as a ground co | ver, particular | rly in a dry sunny positi | ion. Small white | e flowers appear in spring | g and these are followed by attractive raspberry like fruits. Best grown in an |
| open situation but will grow in almost a | any soil or site | . Very Hardy. | | | |
| Rubus x barkeri | | | PB3 | \$6.96 | |
| A creeping plant that makes a good vig | orous ground | cover able to tolerate o | dry conditions. | The leaves are trifoliate | with lance shaped leaflets and are a shiny green with bronze tonnings. It is a |
| natural hybrid first found by Lake Brun | ner. | | | | |

| Samolus repens | PB3 | \$6.96 | |
|---|---|----------------------------|---|
| A creeping plant that forms large mats. Leaves are | e lush green to bronzy green and are cover | red with numerous crea | my white flowers from December to March. Grows in most soils and |
| although can tolerate quite dry conditions, but is | best with some moisture. | | |
| Scleranthus biflorus | PB3 | \$6.96 | |
| It forms low moss like mounds of tightly packed t | iny leaves and has minute greenish flower | rs. Requires a sunny situ | ation and a free draining soil. |
| Scleranthus brockerii | PB3 | \$6.96 | |
| A popular NZ native ground cover forming a dens | e carpeting mound of fine needle like gree | en leaves resembling a m | noss. Tiny yellow flowers stud mature plants in late spring. Suits a sunny site |
| with good drainage in the garden rockery or cont | ainer. Height 4cm Span to 75cm | | |
| Scleranthus uniflorus | PB3 | \$6.96 | |
| This species is very similar to S. biflorus but is four | nd in drier areas east of the South Islands i | main divide. It has a tigh | ter habit and the foliage is more yellowish green. Plant in full sun, in a well |
| drained soil, preferably on the dry side. Frost hard | dy. | | |
| Selliera radicans | PB3 | \$6.96 | |
| A low growing, wide spreading groundcover. It pr | oduces small white flowers- sometimes pa | le blue during summer. | Plant in sun or light shade, good plant for coastal areas. May be used as a |
| lawn, but takes time to establish. | | | |
| Viola Iyallii | PB3 | \$6.96 | |
| | | | |
| This small creeping perennial herb with pale gree | n heart shaped leaves likes filtered light an | nd a moist soil. It has wh | ite flowers from October to January with some purplish-pink on petals. |
| Wahlenbergia pygmaea | PB3 | \$6.96 | |
| A low growing perenial 1-2 cm high, with white-b | lue flowers Nov-Feb. Likes a sunny site wit | th adequate moisture ar | nd good drainage. |

Astelia, Flaxes, and other grass like plants.




Plant Name



| Arthropodium cirratum | | | PB3 | \$6.96 | |
|--|------------------|------------------------|---------------------------------------|---|--|
| Sun or shade, dry or moist, med frost. | White flower | s nov to dec Ideal f | or underplanting. 6 | 50cm tall and clump formin | g. |
| Arthropodium cirratum Matapouri | 1 | | | | |
| Вау | | | PB3 | \$6.96 | |
| Sun or shade, dry or moist, med frost. | White flower | rs nov to dec. Ideal f | for underplanting. | Similar to A. cirratum but t | he leaves tend to be slightly broader and much more erect. It seems to be |
| hardier to frost. Ideal for under-plantir | ng trees. | | | | |
| Astelia chathamica | | | PB5 | \$6.96 | |
| | | | - | noticible when grown in f | ull sun. Growing -to 1.5m tall with a width of 1m +. The fruit is highly |
| attractive for birds, and they appear Fe | | ne and are bright o | | | |
| Astelia fragrans | тс | \$3.13 | PB5 | \$6.96 | Canterbury sourced |
| | | | akes it ideal for und | er-planting established tree | es. The fruit is highly attractive to birds and although inconspicuous are |
| strongly honey scented and appear De | cember - Ma 1 | у. | | | |
| Astelia nervosa | | | PB5 | \$6.96 | |
| Sun or shade, moist or wet. Bright orar | nge fruit mar | to may. Effective si | lver <mark>fol</mark> iage. Attract | s birds. 75cm x75cm | |
| Astelia Rebel | | | PB5 | \$10.43 | |
| Reddish bronze leaves which turn a ric | h claret in wi | nter.Ideal for rocke | ries <mark>, m</mark> ass planting | s or containers. Best in s <mark>un</mark> | ny well drained location. 75x75cm. |
| Celmisia mackaui | | | PB3 | \$6.96 | Canterbury sourced |
| A local plant only found on Banks Peni | nsula. It is su | itable for rock gard | lens and grows well | in shade or semi-shade. In | n cooler climes it will grow in full sun. It forms clumps up-to about 45cm |
| tall and has a white daisy flower Janua | ry-February. | It prefers a moist b | out well drained site | 2. | |
| Dianella nigra | | | PB3 | \$6.96 | Canterbury sourced |
| Growing from 30-90cm tall. Small whit | te flowers No | ov-Dec, Pale blue-pu | urple <mark>be</mark> rries Feb an | d Mar. Suitable for frosts <mark>, s</mark> | sun-shade, well drained and exposed sites. |
| Libertia cranwelliae | | | PB3 | \$6.96 | |
| 60cm. Very simarlar to liberitia ixioide | es but spread | s through rhizomes | s. Ha <mark>rd</mark> y to sun or s | emi shade. Will tolerate dr | ier sites but prefers a free draining site. |
| Libertia grandiflora | 1 | | PB3 | \$6.96 | |
| A clump forming plant reaching 50cm t | all. Clusters | of white flowers fro | om Oct - Nov. It ma | kes an excellent plant in po | ots, in mass plantings or even as single plants. Quite hardy and grow well |
| in sun or shade, moist but free drainin | g sites, heav | y frost or exposed o | conditions. | _ | |
| Libertia ixioides | | | PB3 | \$6.96 | Canterbury sourced |
| Clump forming to 50cm tall, white flow | ers from Oct | t-Dec. Very hardy ar | nd w <mark>ill g</mark> row in all co | onditions. It is an ideal pot | t plant. |
| Libertia ixioides Canterbury | 1 | | PB3 | \$6.96 | Canterbury sourced |
| Our own reddish form of L. ixioidesClu | np forming t | o 50cm tall, white f | lowers from Oct-De | ec. Very hardy and will grov | v in all conditions. It is an ideal pot plant. |
| Libertia peregrinans | 1 | | PB3 | \$6.96 | |
| | ty of sites an | d will handle very d | | | white flowers from October to January. Best grown in an area where it |
| can spread. The colour of the leaves ca | - | - | | | , . |
| Phormium Black Rage | | - | PB5 | \$6.96 | |
| A bold striking flax. The blue-black folia | age makes a s | stunning contrast a | gain <mark>st g</mark> reen or silve | er foliage. Hardy. 1.5 x 1m. | |
| Phormium cookianium | TC | \$3.13 | PB5 | \$6.96 | Canterbury sourced |

| A fast growing variable species growing from 60cm to 1.5m high. Yellowish | to orange flow | vers are produced on stalk | s Nov to Dec. These are rich in nectar and attract such birds as the Tui and |
|--|------------------------------|------------------------------|--|
| the Bellbird.Plant in sun or semi-shade. Tolerates a dry or moist soils. | | - | |
| Phormium 'Dark Delight' | PB5 | \$9.04 | |
| Deep purplish bronze leaves becoming darker with age. Great contrast plan | t along with lig | ghter leaf colours. Stands | wind and easily grown in any soil. Height 1m. |
| Phormium 'Elfin' | PB5 | \$9.04 | |
| A small growing native flax, with distinctive curled ends to its bronze leaves | . Will grow in | any reasonable soil. Sma | II, compact growing, hardy. 40 x 40cm. |
| Phormium 'Emerald Gem' | PB5 | \$9.04 | |
| Excellent bush clumping growth habit in an unusual emerald green colour. | Ha <mark>rdy and win</mark> | d resistant. Not fussy as to | o <mark>s</mark> oil. 60cm |
| Phormium 'Jester' | PB5 | \$9.04 | |
| Beautiful glossy bright red leaves with green margins. Great for a structure | <mark>d l</mark> ook. Stunni | ng colour. 75cm - 75cm. | |
| Phormium Tom Thumb | PB5 | \$9.04 | |
| Smaller flax with bronze edges | | | |
| Phormium Wildwood | PB5 | \$9.04 | |
| Lush purple flax. | | | |

Grasses and Rushes



| Plant Name | Grade | Price | Grade | Price | Grade | Price | Canterbury sourced |
|-------------------------------------|----------------|----------------------------|-------|-------|-------|-------|--------------------|
| | | _ | | | | | |
| Austrofestuca littoralis | тс | \$3.13 | | | | | |
| A grass that forms clumps upto 60cm | tall. Great co | pastal plant that requires | | | | | |
| Carex buchananii | TC | \$3.13 | | | | | |

| A densely tufted grass growing to 60cm | n with a very | v distinctive reddish brow | n colour. It pr | efers a slightly damp spot | in semi-shade for good colour all year round. Will tolerate heavy frost, full |
|---|-----------------|-----------------------------|-------------------------------|---|--|
| sun, dry or exposed sites also. | - | _ | | | |
| Carex comans | тС | \$3.13 | | | |
| A very hardy grass that thrives anywhe | ere. The leav | es range from a greyish | brown to a red | dish yellow-green. It grow | vs to 40cm high and is found in damp, poorly drained soils in tussock |
| grasslands. | | _ | | | |
| Carex comans "Frosted curls" | тс | \$3.13 | | | |
| As with the C. comans this grass thrive | s nearly any | where. The foliage tends | <mark>s to</mark> green in ap | pearance with white (fro <mark>s</mark> | t <mark>e</mark> d) curling tips. 50cm high. |
| Carex dipsacea | тС | \$3.13 | | | |
| A densely tufted light green sedge grow | wing 30-75 c | m tall with similar habit | to C.flagellifera | . It usually occurs on the r | nargins of swamps and in boggy river flats. |
| Carex germinata | тс | \$3.13 | | | Canterbury sourced |
| Can grow from 50cm to 1.3m high. Att | ractive flowe | er spikes in November to | February. Har | dy to frost and tolerant of | wind. It is found throughout N Z on swamp margins, along streams and |
| open damp areas. The green foliage is | known to cu | t the skin if grasped and | pulled. | | |
| Carex littorosa | тс | \$3.13 | | | Canterbury sourced |
| A plant growing to 60cm tall that is fou | und in marsh | es or sandy tidal river ba | nks. Erect hab | it, leaves pale green to re | d. Good for frosty, exposed and moist sites. |
| Carex maorica | тс | \$3.13 | | | Canterbury sourced |
| A good plant for environmental plantin | ngs as it has | become quite uncommo | n. It grows to S | 50cm tall and is often four | nd in water on margins of swampy lakes, swamps and other damp areas. It |
| will tolerate quite dry sites and heavy | frost. It is gr | eat for sun or shade. | | | |
| Carex secta | тс | \$3.13 | | | Canterbury sourced |
| Effective foliage. Ideal waterside sedge | e. Fast growi | ng. Flower panicles up to | 1M dec to jan | . Grows to 1.5 by 1.5m | |
| Carex testacea | TC | \$3.13 | | | |
| A most sort after sedge. It is a densely | tufted plant | t growing from 30-60cm | tall. It has light | t green foliage that has a c | coppery tone towards the top of the plant. It is best suited to a well drained |
| sunny site and looks good in mass plar | ntings. Frost | hardy. | | | |
| Carex virgata | тс | \$3.13 | | | |
| A sedge that grows in swampy areas. It | t grows to 90 | Ocm tall and grows best i | <mark>n d</mark> amp soils w | hether sunny or shaded. | t will grow sometimes in dry sites. |
| Chionochloa conspicua | | | PB5 | \$6.96 | |
| A tussock that makes an excellent feat | ure as it rese | embles a toetoe It will th | rive in a numb | er of places, prefers to be | sheltered from strong winds or coastal conditions. Best grown in a slightly |
| moist site in full sun to semi-shade. Th | ne plant grov | vs to 1m but the flower p | olumes can get | to 1.8m long. | |
| Chionochloa flavicans | | | PB3 | \$6.96 | |
| An excellent tussock. Forms a lush gre | en clump wi | th toetoe like fronds dur | ing the summe | r. It grows to 1m tall and I | ooks good as a single plant or a small hedge. It grows best in a slightly |
| moist, sunny site but will tolerate light | shade or dry | y sites when established. | Quite quick g | rowing. | |
| Chionochloa rigida | | | PB3 | \$6.96 | Canterbury sourced |
| | - | | | | |
| | n the Rakia a | nd Hokitika catchment a | | | It grows to 1m tall. It is hardy to frosts, exposed sites, and sunny sites. |
| Chionochloa rubra | | | PB3 | \$6.96 | |
| | - | vet areas. It is very effec | tive grown in g | roups or mass plantings. | The damper the soil the redder the plant appears. It grows to 1.5m tall and |
| is hardy to most sites including heavy f | 1 | | | | |
| Cortaderia richardii | тс | \$3.13 | | | Canterbury sourced |
| Sun or shade, dry or moist Flower plun | nes dec to ja | n Attracts birds Fast grov | wing | | |

| Cyperus ustulatus | тс | \$3.13 | | | Canterbury sourced |
|---|----------------|---|--------------------------------|--|--|
| Great for planting in wet areas or along | gside waterw | ays or ponds. It can actu | ally grow in sha | allow water. It is a large | and robust plant growing to 1m tall with flower heads reaching 1.2m with a |
| dark brown appearance. Useful plant | for environm | ental or revegetation pla | ntings. | | |
| Desmoschoenus spiralis | | | PB3 | \$6.96 | Canterbury sourced |
| a sedge best grown in full sun in sandy | conditions. I | Found naturally along ou | coast line bind | ling the dune system. It | grows to 90cm high and puts out runners. |
| Festuca actae | тс | \$3.13 | | | Canterbury sourced |
| A small upright growing blue-green tus | scock reachi | ng 30-50cm in height. It <mark>i</mark> | s tolerant of qu | ite dry, exposed sites an | d responds well to be divided every 3-4 years. |
| Festuca coxii | 1 | | PB3 | \$6.96 | |
| A densley tufted blue grass with a sligh keeps better colour. Quite frost hardy | | nature. Approximately 2 | 0cm in height it | is worthwhile in a rock | garden. It prefers to be in a semi-shaded sight with light sandy soil where it |
| Festuca novae zelandiae | тс | \$3.13 | | | Canterbury sourced |
| A hardy erect tussock that grows to 70 | cm high. It is | s ideal in rock gardens a <mark>n</mark> | d grows in full s | un or semi-shade, dry, <mark>n</mark> | noist and exposed sites. |
| Isolepsis nodosa | тс | \$3.13 | | | Canterbury sourced |
| An uncommon rush that grows in stiffl | y erect clum | ps upto 1m tall. It prefe <mark>rs</mark> | moist conditio | ns and grows naturally c | n banks around the estuary. |
| Juncus edgariae | тс | \$3.13 | | | Canterbury sourced |
| A rush growing upto 2m tall. Naturally | found in dan | np pasture, wet hollows r | iver and lake m | argins. | |
| Juncus pallidus | тс | \$3.13 | | | Canterbury sourced |
| A rush forming large clumps upto 2m t | all this plant | thrives in any reasonably | moist soil and | does well in quite wet s | oots. |
| Luzula ulophylla | LBP | \$6.96 | | | |
| Hardy low alpine plant best in well dra | ined gritty-st | ony sites. 10cm high an | <mark>d</mark> forms little tu | fts. It likes sun or semi <mark>-</mark> s | hade, exposed sites and is frost tolerant. |
| Poa cita | тс | \$3.13 | | | Canterbury sourced |
| A graceful drooping tussock with very | fine fawn gre | y foliage, it grows in a clu | imp to 50 cm ta | II. A common plant of sc | rub and grassland in coastal to subalpine areas throughout N.Z. from |
| Thames southward. Likes a dry sunny s | - | | or soil. | | |
| Poa colensoi | тс | \$3.13 | | | |
| - | | | reen needle like | e leaves. It is found in gra | assland and rocky places throughout N.Z. from Thames southward. Suitable |
| for a rock garden or the front of a bord | | | | | |
| Typha orientalis | ТС | \$3.13 | | | Canterbury sourced |
| | | | out N.Z. A vigor | ous deciduous plant grov | wing 2-3m tall. Although quite ornamental, it is far to invasive for the |
| garden. Tolerates plenty of moisture a | nd needs a su | unny spot. | - | | |
| Uncinia rubra | | | PB3 | \$6.96 | |
| A red grass with very dark narrow leav provided they are well drained. Frost h | | | our is obtained | in a sunny well drained | spot, although this sedge will also cope with semi shaded positions |

Hebes, Heliohebes and Parahebes



| Plant Name | Grade | Price | Grade | Price | Grade | Price | Canterbury sourced |
|--|----------------|---|------------------------------|---|------------------------------|----------------|--|
| | | | | | | | |
| Hebe "anomala" | | | PB3 | \$6.96 | | | |
| Grows 1.2m with purplish tipped leav | ves. White f | lowers in summer. Hardy | to full sun, dr | ry and exposed conditions. | Does best | if pruned qu | uite hard each year. |
| Hebe "Inspiration" | | | PB3 | \$6.96 | | | |
| A neat compact shrub suited for coast | tal localities | , usually growing to about | 75cm. In Chi | ristchurch the purple flowe | ers appear in | November | -December and may appear as early as July. It |
| prefers sun/semi-shade in a slightly dr | ier site with | good airflow. | - | _ | | | |
| Hebe "James Stirling" | | | PB3 | \$6.96 | | | |
| A fairly slow growing plant 40cm tall b | y 60cm. It fo | orms a flat topped shrub <mark>w</mark> | <mark>it</mark> h rich golde | en foliage and white flowe <mark>r</mark> | r <mark>s</mark> in early su | mmer. It is | quite hardy. |
| Hebe albicans | тс | \$3.13 | PB5 | \$6.96 | | | |
| A compact shrub up to 1 m high. It is c | quite hardy, | suits full sun, will stand so | o <mark>m</mark> e shade. W | _ /hite flowers for about 1 m | nonth during | December. | |
| Hebe Red Edge | | | PB3 | \$6.96 | | | |
| When it flowers, they are violet in colo | our and app | ear in Summer. Hardy to <mark>o</mark> | dry and cold c | onditions. Grows 60-80cm | I. | | |
| Hebe annulata | 1 | | PB3 | \$6.96 | | | |
| A whipcord hebe 10-15cm tall. Quite | hardy, will h | andle a bit of wind exposu | ure. Is best gr | own in a well drained site | in full or sen | ni-shade. G | reat as a low border. |
| Hebe armstrongii |] | | PB3 | \$6.96 | | | |
| A 1m tall whipcord hebe with a round | ed appearar | nce. It has a greeny-yellow | r foliage and r | rarely flowers. This plant is | s best used a | is a foliage p | plant due to its conifer like appearance. It is very |
| hardy and will do well in all sites except | ot overly mo | oist. | | _ | | | |
| Hebe biggarii | | | PB3 | \$6.96 | | | |
| A small prostrate hebe that grows 10c | m by 20cm | and has small white flowe | rs. It will han | dle frost, dry/moist, full s <mark>u</mark> | n, semi-shac | le and expo | sed sites. |
| Hebe buchananii | | | PB3 | \$6.96 | | | |
| Low growing clump 20cm high by 90cr | n wide with | white flowers appearing i | n November | usually. It is great in a rock | k garden. | | |
| Hebe chathamica | | | PB3 | \$6.96 | | | |
| A rambling shrub to 10cm high and 1 | 2m wide D | uring summer it is smothe | ed by white t | flowers This is an ideal pla | ant in a coas | tal site | |

| Hebe christensenii | | PB | 33 | \$6.96 | |
|---|------------------------|---|--------------|--|---|
| A rounded plant growing to 90cm. It is l | hardy and grows in | sun or semi-sha <mark>de</mark> , dr | ry or moist | sites. It is a shy flowere | r. |
| Hebe cupressoides | | PB | 33 | \$6.96 | |
| A rounded plant that can grow to 2m if | left alone. It looks h | best with a light trim e | each year, e | especially after flowering | g. The flowers are tiny white/lavender stars but are quite insignificant. It |
| requires good drainage. It is quite usefu | l in a rock garden, p | oot or as a border plan | nt. | | |
| Hebe decumbens | | PB | 33 | \$6.96 | |
| | | | | It has very black stems, s | shiny deep green foliage and gets white flowers tinged with pink from Dec |
| to Feb. Best in semi-shade, free drainin | ng soil but will toler | | | | |
| Hebe decumbens upright | | PB | | \$6.96 | |
| | | ck stems, shiny deep g | reen foliag | e and gets white flowers | s tinged with pink from Dec to Feb. Best in semi-shade, free draining soil |
| but will tolerate full sun and dry condition | | | | * ••••• | |
| | | 3.13 PB | | \$6.96 | |
| - | | ite during spring. It fic | owers quite | e profusely and is hardy | to full sun and quite dry conditions. It is only moderately hardy to light to |
| medium frost and should be planted in a Hebe edinensis | | PE | 22 | \$6.96 | |
| | Com Lucido M/hite | | | | maintain a good shana |
| A low growing plant up to 30cm tall by 6 Hebe elliptica | | 3.13 | | \$6.96 | naintain a good snape. |
| | | | | | |
| Grows to 1.5m. Large single white flowe Hebe Emerald Gem | ers, during late sprin | | | | do coastal plant. |
| | | PE | | \$6.96 | |
| A low bun shaped plant growing 20-30 c | em tall, with attracti | | | - | |
| Hebe epacridea | | PE | | \$6.96 | |
| It has white flowers during May-June ar | nd grows 10cm x 50 | | | | soils in exposed sites. |
| Hebe hectorii | | PB | | \$6.96 | |
| A whipcord hebe growing to 60cm high. | . It enjoys a sunny w | | | | s and requires a quick trim once a year. |
| Hebe laingii | | PB | | \$6.96 | |
| A very compact whipcord hebe growing | , 30-50cm tall. It has | | | ires a well drained soil. | It is suitable for colder areas. |
| Hebe Lindsayi | | PB | 33 | \$6.96 | |
| An erect rounded shrub to about 75cm. | | | | | |
| Hebe ' MacEwanii' | TC \$3 | 3.13 PE | 35 | \$6.96 | |
| A compact shrub growing 50 cm, with sr | mall narrow blue/gr | rey leaves on pu <mark>rpl</mark> ish | stems. Pale | e mauve flowers are bo <mark>r</mark> | n <mark>e</mark> in Summer. |
| Hebe macrantha | | PB | 33 | \$6.96 | |
| This hebe grows to 60 cm and produces | s large white flower | s.A light prunin <mark>g af</mark> ter | flowering | will encourage more co <mark>r</mark> | npact growth |
| Hebe mckean | | PB | 33 | \$6.96 | |
| Growing 40 x 60cm with white flowers. | Ideal as an edging r | plant, pot or a s <mark>ma</mark> ll ro | ock garden. | | |
| Hebe odora | TC \$3 | 3.13 PB | 35 | \$6.96 | |
| It grows to 1.5m tall and has white flow | vers in late spring. | A light pruning <mark>or c</mark> lipp | ping is reco | ommended after flower <mark>i</mark> n | ng helps to keep it compact. |
| Hebe odora "Prostrata" | | PB | 33 | \$6.96 | |

| A hardy and easy to grow plant, growing | ng to 20cm t | all x 60cm wide with sm <mark>al</mark> | white flowers | s in summer. Great for r <mark>o</mark> | <mark>c</mark> k gardens. |
|---|----------------|---|------------------------------|---|---|
| Hebe 'Pagei' | | | PB3 | \$6.96 | |
| An attractive low spreading plant. Sma | ll white flow | ers cover the plant late S | oring early Sun | nmer.Best in free-draining | soil in full sun.Hardy. 30x90cm wide. |
| Hebe pauciramosa | | | PB3 | \$6.96 | |
| An ideal plant for rock-gardens or as a | border along | g pathways. An annual pr | uning keeps it | compact. It grows to 50c | m tall, keeping a well rounded shape and white flowers form October- |
| January. Suitable for areas of heavy fr | ost, sun/sem | ii-shade, moist/wet and e | xposed sites. | | |
| Hebe pimelioides "Quicksilver" | | | PB3 | \$6.96 | |
| Attractive grey foliage and blue/purple | e flowers in s | ummer. It grows to 45cm | high x 75cm v | vide. It is best grown in fu | ull sun, dryer conditions with good airflow. |
| Hebe pimelioides var glauca | | | PB3 | \$6.96 | |
| An attractive plant that can fall over an | nd become d | ecumbent with age. Grea | nt for rock gard | lens. It has a Violet-blue <mark>f</mark> | lower in summer. |
| Hebe pinguafolia | тс | \$3.13 | PB5 | \$6.96 | |
| Grows 25cm high and maintains excell | ent shape. F | lowers are white appear | n December. \ | /ery hardy and does best | in full sun, dry, exposed sites. It is frost hardy. |
| Hebe pinguafolia var sutherlandii | ТС | \$3.13 | PB5 | \$6.96 | |
| This plant grows to 45cm then become | es decumban | t and sprawling. It is fro <mark>s</mark> | t hardy, enjoys | s full sun and well drained | sites. |
| Hebe recurva | ТС | \$3.13 | PB5 | \$6.96 | |
| It grows to 90cm tall and has spikes o | f white flow | ers in summer. It needs <mark>n</mark> | o pruning and | likes a sunny, well draine | d site. It is good for small gardens. |
| Hebe salicifolia | 1 | | PB5 | \$6.96 | Canterbury sourced |
| Capable of reaching 5m but rarely in a | garden. Whi | te flower spikes and it sho | ould be pruned | d after flowering to keep r | neat. It is quite hardy but prefers good airflow. |
| Hebe speciosa | Ĩ | | PB3 | \$6.96 | |
| A rounded bushy shrub growing from 3 | 1-2m. The fl | ower colour can range fro | m beetroot pu | rple to violet purple. It is | quite hardy. Good airflow is essential so it is suited to an exposed site. |
| Ideal in full sun, dry areas and in seasion | de localities. | | | | |
| Hebe stricta | | | PB3 | \$6.96 | |
| Growing from 1.5-3.5m in the garden. | This plant ap | pears to be quite hardy <mark>v</mark> | v <mark>herever you g</mark> | row it. It has white flow <mark>e</mark> | r spikes from December to March. |
| Hebe strictissima | | | PB3 | \$6.96 | Canterbury sourced |
| A local plant that grows to 1-2.5m tall | and has whit | e flowers that cover the p | lant in summe | er. It is not a fast growing | plant but it is quite hardy. Trim to keep tidy. |
| Hebe subalpina | тс | \$3.13 | PB5 | \$6.96 | |
| A densely branched shrub growing upt | o 2m tall tha | at grows naturally in damp | montane to s | sub-alpine areas. It is free | e flowering and the flowers appear December to January and are white. It is |
| hardy to frost full sun/semi-shade, mo | ist and expo | sed conditions. | | | |
| Hebe tairawhiti | | | PB3 | \$6.96 | |
| Similar to H. stricta but with a yellowis | h stripe in th | e leaf. It forms a large ba | ll upto 3m tall | . Very quick growing and | hardy to full sun/semi-shade, dry and exposed sites. Trim to contain |
| growth. | 1 | I | | | |
| Hebe topiaria | тс | \$3.13 | PB5 | \$6.96 | |
| | - | all, produces white flower | s in summer. E | Blue-grey foliage is attract | ive. Forms a neat ball shape. It prefers a site in full sun, is tolerant of |
| heavy frost and only requires average | 1 | | | *• • • • | |
| Hebe townsonii | TC | \$3.13 | PB5 | \$6.96 | |
| | s white flowe | ers with a hint of mauve in | | | ade and requires a light pruning after flowering. |
| Hebe Waireka | <u> </u> | | PB3 | \$6.96 | |
| Thick green leaves with purple flower s | spikes in sum | nmer. Grows to 1m. Tri <mark>m</mark> | once a year, u | isually after flowering. | |

| Hebe Wiri Dawn | | PB3 | \$6.96 | | | | | | |
|---|--|-------------------|--------------------------|---|--|--|--|--|--|
| A low spreading hebe 45cm x 1m, with | pale olive-green foliage. It bears pale p | oinkish white | flowers for long periods | in summer and again in autumn and winter. | | | | | |
| Hebe Wiri Gem | | PB3 | \$6.96 | | | | | | |
| A neat tidy plant to 90cm tall. Flowers | are rose pink. This plant flowers for up | to 9 months l | out mainly during the su | immer. | | | | | |
| Hebe Wiri Image | | PB3 | \$6.96 | | | | | | |
| A vigorous yet neat shrub growing 1m | A vigorous yet neat shrub growing 1m high, with fresh green foliage and long racemes of violet flowers, mostly in early summer. A popular plant for mass planting. | | | | | | | | |
| Hebe Wiri Mist | | PB3 | \$6.96 | | | | | | |
| A spreading shrub up to 60 cm high an | d more across, which bears masses of v | white flowers | from late spring. A pop | ular plant for mass planting. | | | | | |
| Hebe Wiri Splash | | PB3 | \$6.96 | | | | | | |
| A dense shrub growing 50 x 70 cm, wit | h yellowish green foliage and a singl <mark>e</mark> f | lush of lilac flo | owers in early summer, | and it is also cold hardy. | | | | | |
| Hebe youngii | | PB3 | \$6.96 | | | | | | |
| A useful rock garden or edging plant that is tolerant of most conditions. It has flowers in November-December and they are whitish in the tube with lobes that are violet. It only grows to | | | | | | | | | |
| 25cm tall but will spread to 60cm. A gr | eat plant for the garden or even in a si | maller pot. | | | | | | | |


Ferns



| Plant Name | Grade Price | Grade Price | Grade Price Canterbury sourced |
|---------------------------------|--|--|--|
| | | | |
| Asplenium bulbiferum | | PB3 \$17.50 | |
| Commonly called Hen & Chick | en fern this is quite an attractive plar | nt in a garden or even as an indoor plant(| perhaps in the bathroom). Best grown in Shade to semi-shade avoiding mid-day sun |
| in a well drained yet moist soi | l | | |
| Asplenium Maori Princess | | PB3 \$12.17 | |

| A semi-hardy fern best grown in well d | rained soil that is not too dry. Semi-sh | ade is best bu | t will grow in a spot that | gets more sun if you avoid the hottest part of the day. Grows to 1m. | | | | |
|--|--|----------------|----------------------------|--|--|--|--|--|
| Blechnum chambersii | | PB3 | \$12.17 | | | | | |
| A low growing fern to 50cm in height. Suits semi-shade to full shade in a site that does not get to dry. | | | | | | | | |
| Blechnum fluvatile | | PB3 | \$12.17 | | | | | |
| Delightful symmetrical fern like a starfish. Easy to grow in a light soil and light shade. Does not like to dry out. 30-40cm max height. | | | | | | | | |
| Blechnum novae zealandiae | | PB3 | \$12.17 | | | | | |
| Very hardy. New fronds pink in the sur | . A popular fern for revegatation and | ornamental pla | antinas. Grows to 1m wi | th a spread of 1.5m | | | | |

Shrubs and Trees



| Plant Name | Grade Price | Grade | Price | Grade | Price | Canterbury sourced | | |
|--|---|----------------|-----------------------------|-------------|---------------|----------------------|--|--|
| | _ | | _ | | _ | | | |
| Agathis australis | | PB5 | \$6.96 | | | | | |
| Semi-shade, moist, sheltered. Can har | dle medium frost. Slow growing | | _ | | | | | |
| Aristotelia fruiticosa | | PB3 | \$6.96 | | | Canterbury sourced | | |
| Will thrive in any good soil. Trim occas | sionally to retain a good shape Small a | ttractive flow | vers spring to early summer | . Semi shad | e to full sun | . Grows from 1-2m. | | |
| Aristotelia serrata | | PB5 | \$6.96 | PB18 | \$20.87 | 7 Canterbury sourced | | |
| A fast growing tree up to 5 m. Large clusters of small rose-pink flowers during October, followed by small dark red-black berries which attracts birds. In colder areas it is deciduous. Prefers a | | | | | | | | |
| good moist soil and an open situation | . Ideal in semi-shade. Ideal plant for er | osion contro | l <u>.</u> | | | | | |
| Brachyglottis greyii | | PB3 | \$6.96 | | | | | |
| Sun or shade, good drainage. Bright yellow daisy flowers dec to mar Coastal tolerant . Very hardy. Grows to 1.5m x 1.5m | | | | | | | | |

| Brachyglottis monroi | | | PB3 | \$6.96 | | |
|--|------------------|-------------------------|----------------------------------|---|----------------------|--|
| Sun or semi-shade, dry. Yellow daisy-lik | e flowers dec | c to mar. Compact rou | un <mark>de</mark> d shrub. 90 | x 90cm | | |
| Carmichaelia angustata | | | PB5 | \$6.96 | | |
| Semi-shade, dry or moist. Purple flowe | rs feb to ap.r | Will not tolerate salty | / <mark>win</mark> d. Attracts k | pirds. 2m | | |
| Carmichaelia glabrescens | | | PB5 | \$6.96 | | |
| A weeping broom growing to 3m in the | garden. The | flower is a Rosy Pink | from Mid Decen | nber. Perfers well drained | <mark>s</mark> ites. | |
| Carmichaelia petrei | | | PB3 | \$6.96 | | |
| A very distinctive sturdy shrub up to 2n | n with stiff, gr | rooved branchlets tha | nt <mark>ha</mark> ve yellow pr | ickly tips. Small purple flor | wers from Nov | ember. Very Hardy. |
| Carmichaelia stevensonii | | | PB5 | \$6.96 | PB18 | \$20.87 |
| A stunning tree growing to 9m, with an | umbrella car | nopy of drooping bran | nchless. An enda | ingered species. Masses of | f lilac flowers D | ec. In the garden, normally grows to about 4m. Does best |
| given plenty of room. Quite hardy. Bes | t grown in go | od soil conditions. | | | | |
| Carmichaelia williamsii | | | | | PB12 | \$20.87 |
| Semi-shade, moist Yellow flowers. Flow | ers / seed th | roughout year. Endan | g <mark>ere</mark> d species. C | Grows to 4m and is frost <mark>h</mark> | ardy. | |
| Coprosma "Beatsons Gold" | | | PB3 | \$6.96 | | |
| | | | o keep its shape | . The leaves tend to have | deep green ma | argins with yellow variegations. It is best planted in a sunny |
| situation as shade will reduce the colou | ir. Quite hard | dy to frost. | _ | | | |
| Coprosma aerolata | I | | PB3 | \$6.96 | | |
| Slow growing small leaved shrub to 5m | . Fruits are p | urple/black from mar | | | | |
| Coprosma 'Black Cloud' | | | PB5 | \$6.96 | | |
| Attractive ground cover, with small shi | ny dark leaves | s. Grows to 1m spread | d and 2m in heig | ht, easily maintained. Har | dy to dry condi | tions, full sun or part shade. |
| Coprosma crassifolia | | | PB3 | \$6.96 | | Canterbury sourced |
| A much branched divaricating shrub to | 2m tall. Whi | te/cream coloured fru | uit during March | and April which is attract | ive to birds. It | is found in scrub, tussock-lands, river terraces, rocky places |
| and forests. It will handle heavy frost, | full sun to ser | mi-shade, dry and exp | osed sites. | | | |
| Coprosma Flat Freddy | | | PB3 | \$6.96 | | |
| Attractive ground cover, with small lea | ives. Grows to | o 1m spread and easi | ly maintained. H | ardy to dry conditions, ful | l sun or part sh | ade. |
| Coprosma linarifolia | тс | \$3.13 | | | | |
| Fast growing. Very hardy, prefers open | situation. Ins | ignificant flower. Frui | it translucent wh | iite drupe 6mm long A fair | ly fast growing | shrub that can get to 8m in a forest setting. It is very hardy |
| and prefers an open situation. | | | _ | | _ | |
| Coprosma lucida | ТС | \$3.13 | | | | Canterbury sourced |
| | | | | | sts, grows in a v | variety of situations, full sun/semi-shade, dry, moist, |
| exposed, coastal areas. It prunes well | | | | | | |
| | тс | \$3.13 | PB5 | \$6.96 | | Canterbury sourced |
| | | • . | | • | | ughout New Zealand in lowland, forests, forest margins, |
| streambanks, scrublands, gravelly place | es and along t | the edges of swamps a | | | te. | |
| Coprosma rhamnoides | 1 | | PB3 | \$6.96 | | Canterbury sourced |
| A dainty divaricating shrub that grows is hardy to frost. It is suitable for a low | - | | - | ant and go from bright red | to almost blac | k when ripe. It is most suited to a dry and exposed site and |

| Coprosma rhamnoides | 1 | | | [| - | |
|--|---------------------|----------------------------|--|------------------------------|---------------------------------------|---|
| "Canterbury Gold" | | | PB3 | \$6.96 | | |
| - | unioides. It ha | as a vibrant green/gold | _ | • | ale plant and go from | bright red to almost black when ripe. It is most suited |
| to a dry and exposed site and is hardy | | | | | 1 0 | |
| Coprosma robusta | тс | \$3.13 | | | | Canterbury sourced |
| | nts of orange- | | ds that birds fir | nd attractive. Capable of | growing to 6m tall and | is good for filling a gap. Can be pruned to shape if |
| required. Will handle most conditions | including ext | reme frost and coastal | sites. | | | |
| Coprosma rotundifolia | | | PB3 | \$6.96 | | Canterbury sourced |
| A shrub or small tree to 5m tall. Small | round leaves | range from pale green | to purplish or b | pronze. It is found throug | shout New Zealand in | lowland and montane forests, in scrub or alongside |
| riverbanks. It prefers sun or semi-shac | le in slightly n | noist conditions. | | | | |
| Coprosma rubra | | | PB3 | \$6.96 | | Canterbury sourced |
| A plant that grows to 2-3m tall. It can | withstand hea | avy frost, full sun and se | em <mark>i-shade, dry</mark> | or exposed sites. Its frui | <mark>t is</mark> white and ripens N | /lay to June. |
| Coprosma rugosa 'Midnight' | | | PB3 | \$6.96 | | |
| A C. rugosa selection with fine dark fol | - iage and irreg | ular shape. Grows to 4 | <mark>5-6</mark> 0cm. | | | |
| Coprosma taylorii | тс | \$3.13 | | | | Canterbury sourced |
| A shrub to 3m tall. The pale gold-clear | fruit Appears | in late January-April. | <mark>t w</mark> ill tolerate fi | rost, sun or semi-shade, o | dry, moist and expose | d sites. |
| Coprosma 'Taiko' | 1 | | PB3 | \$6.96 | | |
| A prostrate shrub with dark green leav | es that forms | a dense groundcover. | Can be used for | r traling down retaining | walls. Very hardy. | |
| Coprosma virescens | 1 | | PB3 | \$6.96 | | Canterbury sourced |
| An attractive divaricating growing 2-3r | n high. It has | an overall golden coppe | ery glow from it | ts extremely tangled brai | nches. An excellent ga | rden plant suitable for growing as a specimen, in |
| groups or for hedging. Very tough plan | nt, tolerant of | poor soils and dry cond | litions. | | | |
| Cordyline australis | тс | \$3.13 | PB5 | \$6.96 | | Canterbury sourced |
| A truly New Zealand plant that can loo | k great where | ever it is planted, partic | ularly in groups | s. It will make an effective | e plant in a tub. The f | lowers are sweetly scented while the fruit is highly |
| attractive to birds. It is hardy to sun, d | lry, moist and | frosty sites. Does not | like shade muc | h. | | |
| Corokia "Bronze Knight" | тс | \$3.13 | PB5 | \$6.96 | | |
| An erect shrub that produces yellow f | lowers and re | d fruit. It will grow to f | <mark>ro</mark> m 1.8-2.4 m ⁻ | tall. Makes a great hedg | <mark>e a</mark> nd is hardy to dry e | exposed conditions. |
| Corokia buddleioides | тс | \$3.13 | PB5 | \$6.96 | | |
| An attractive and very hardy shrub, gre | eat for hedges | s. Masses of yellow star | ry flowers Oct | - Dec followed by red/ye | llow berries. Attractive | es birds. Lightly prune to keep in shape. Hardy to dry |
| coastal sites and frost. Prefers a sunny | site. Grows to | o 3.5m | | | | |
| Corokia cotoneaster | | | PB3 | \$6.96 | | Canterbury sourced |
| | | _ | | sh 1-3 meters tall. Very | tolerant of dry expose | d sites including coastal winds. It can be clipped. |
| Bright yellow flowers in October to Jan | uary are follo | wed by Red/yellow/ora | ange berries. | | | |
| Corokia Frosted Chocolate | | | PB5 | \$6.96 | | |
| A lovely neat shrub with quite rich cho | colate foliage | Best in a sunny site. | <mark>Ve</mark> ry hardy. Gr | ows to 2m. Red berries/ | <mark>ell</mark> ow flowers. | |
| Corokia x virgata cheesemanii | тс | \$3.13 | PB5 | \$6.96 | | |
| | | • | l. Best grown in | a sunny site and is hard | y to frost and coastal e | exposure. The flowers are yellow and appear |
| September to November followed by r | ed berries tha | at birds find attractive. | | | | |
| Corynocarpus laevigatus | J | | PB5 | \$6.96 | PB18 \$20 |).87 |

| A upto 15m. Orange fruit ripens in Janu | uary-April. Tl | he kernel of the fruit sho | ould be treated | as deadly poison. Conside | red frost sensitive and is | s best grown in coastal conditions in Christchurch. | | |
|--|---|---------------------------------------|--------------------------------|--|----------------------------|---|--|--|
| Suits a sunny site, rich deep soil, well d | rained and a | dequate moisture. | | | | | | |
| Cyathodes colensoi | | | PB3 | \$6.96 | | | | |
| Sprawling bush/shrub up-to 2m wide b | y 50cm tall. | Small white flowers follo | owed by fruit th | nat ranges from pink, red o | or white infairly widespre | ead in the mountains. | | |
| Cyathodes juniperina | | | PB3 | \$6.96 | | | | |
| A low growing shrub found throughout | t NZ in lowlar | nd shrub, forest and rock | y places. Smal | ll white flowers followed b | y white, pink or red beri | ries ripening from spring through summer. It | | |
| grows to 60cm + and can be clipped fo | r shape. It ne | eeds a sunny site with lit | e soil. Very col | ld hardy. | | | | |
| Dacrycarpus dacrydioides | тс | \$3.48 | PB5 | \$6.96 | | Canterbury sourced | | |
| The tallest of our native trees reaching | its full poter | itial after about 750 year | rs. Prefers grow | ving in wet swamplands bu | t will grow in dryer sites | s if sheltered. Ranging from a straggly brown | | |
| appearance through to a green giant co | overed in red | I fruit which is highly sor | t after by birds | | | | | |
| Discaria toumatou | | | PB3 | \$6.96 | | Canterbury sourced | | |
| A spiny shrub or tree reaching up-to 5r | n tall and fou | ind in dry riverbeds, ope | n rocky places | and sand dunes from the o | coast to subalpine region | ns. The thorns are vicious. It needs a dry sunny | | |
| site but makes a wonderful contrasting | g plant or hor | ne security system. | | | | | | |
| Dodonaea viscosa | ТС | \$3.13 | PB5 | \$6.96 | | Canterbury sourced | | |
| | | | - | er plant. It is quite fast gro | wing and prefers a site p | protected from frost (especially when young). | | |
| Grow in well drained light to medium s | | | | | | | | |
| | ТС | \$3.13 | PB5 | \$6.96 | | | | |
| Very similar to its green counterpart bu | ut does not li | ke coastal conditions an | <mark>d i</mark> t is much hai | rdier to frost. Trim lightl <mark>y</mark> | o prevent becoming leg | gy. | | |
| Eleaocarpus hookerianus | | | PB3 | \$6.96 | | Canterbury sourced | | |
| A medium sized tree from 4-12m high | A medium sized tree from 4-12m high that passes through a distinct juvenile stage. Likes a moist site and preferably shady. | | | | | | | |
| Fuchsia excorticata | | | PB5 | \$6.96 | | Canterbury sourced | | |
| A small tree that grows up to 13m high | . Deciduous | in the south. Bark is loo | se and papery, | the trunk is a smooth bro | wn. A beautiful flower | turns from green to a deep purple/red colour. | | |
| Deep purple berries in summer. Best g | rown in a dar | mp, free draining site in s | semi-shade. | | | | | |
| Griselinia littoralis | тс | \$3.13 | PB5 | \$6.96 | | Canterbury sourced | | |
| | | | en foliage will | withstand the full range o | f conditions from coasta | al, wet, dry, sun, shade, wind and heavy frost. | | |
| Excellent container plant. It does best | when given s | space to grow. | | _ | | | | |
| Halocarpus bidwillii | | | PB3 | \$6.96 | | | | |
| A low growing spreading shrub up to 1 | -2m. Can be | grown in a rock garden <mark>c</mark> | or <mark>in damp plac</mark> | es. Can be clipped to m <mark>air</mark> | ntain shape. | | | |
| Hedycarya arborea | тс | \$3.13 | PB5 | \$6.96 | | Canterbury sourced | | |
| Tree to 6m, ideal for larger gardens. The | he fruit is ora | nge-red. It is highly attra | active to birds. | The flowers are a creamy- | green, and they appear | r in Sep-Dec. It prefers shelter and is frost | | |
| sensitive. It grows best in moist, sun o | r semi-shade | d areas away from stron | | | | | | |
| Helichrysum intermedium | | | PB3 | \$6.96 | | | | |
| A small plant with creamy white flower | rs in summer | that grows to a height o | of 30cm. It need | ds a well drained gritty soil | and does well in rock ga | ardens or small pots. | | |
| Helichrysum lanceolatum | ТС | \$3.13 | | | | Canterbury sourced | | |
| A shrub to 3m tall. It has tiny flowerhe | ads with clus | sters of creamy/white sc | ented flowers (| October-November.It ne <mark>ec</mark> | s full sun and dry rocky | sites are best. | | |
| Helichrysum parvifolium | | | PB3 | \$6.96 | | | | |
| The yellow flowered helichrysum that t | flowers Nove | mber-March. It grows to | o 50cm. Best ir | n full sun, with a well drain | ed soil. Ideal for rock ga | ardens and pots. | | |
| Kunzea robusta | тс | \$3.13 | | | | Canterbury sourced | | |

| Hardy tree to 15m high in the wild. Cl | usters of small | l white flowers from Se | o to Feb. Prune | after flowering and you ca | an stop the tree growing so tall or getting leggy. It is quite quick growing |
|---|------------------|----------------------------|-------------------------------|--|--|
| and prefers full sun/semi-shade, dry o | or moist and ex | posed sites. It is frost l | hardy. Mt Herb | ert Port Hills Variety | |
| Kunzea serotina | тс | \$3.13 | | | Canterbury sourced |
| | | | | | an stop the tree growing so tall or getting leggy. It is quite quick growing |
| and prefers full sun/semi-shade, dry o | or moist and ex | posed sites. It is frost l | hardy. Canterb | ury plains Variety | |
| Leptospermum scoparium | тс | \$3.13 | | | |
| | | | refers an open | situation in full sun with go | ood drainage. Makes an ideal hedge, great for erosion control and fast |
| growing. Prune after flowering to sto | p the plant bec | coming leggy. | | | |
| Leucopogan fasciculatus | | | PB3 | \$6.96 | |
| A slow growing shrub or small tree up | to 5m. It requ | uires a dry spot in sun | or <mark>semi-shade.</mark> | It has small flowers follow | ved by red berries in autumn. |
| Lophomyrtus obcordata | тс | \$3.13 | PB5 | \$6.96 | Canterbury sourced |
| A spreading shrub upto 5m high. It h | as a creamy-wl | hite flower in Dec-Feb. | It prefers sun o | r shade in a moist but wel | I drained soil. It will handle exposure to wind and frost, although it can get |
| some damage from frost when young | . Coastal wind | l intolerant. | | | |
| Melicytus ramiflorus | тс | \$3.13 | PB5 | \$6.96 | Canterbury sourced |
| | | | s best in a shelf | tered situation, will not to | plerate strong winds. Although young plants are not capable of handling |
| frost mature plants will. It is fast grow | ving and will to | olerate coastal sites. | | | |
| Metrosideros excelsa | | | PB5 | \$6.96 | |
| | | | | through to January. The Po | ohutukawa grows best close to the sea, but will grow in almost any well |
| drained soil. Protect young shoots fro | m frost over fi | rst few years. Very wind | d resistant. | [| |
| Metrosideros umbellata | | | PB3 | \$6.96 | |
| | | | | | he tree will flower. It will grow in most well drained soils and once |
| established will tolerate dryness (wat | er during dry v | veather until establishe | d). Frost hardy | | |
| Muehlenbeckia astonii | | | PB3 | \$6.96 | Canterbury sourced |
| A shrub growing 1-2.5m tall with tang | gled wiry stems | s and small heart shape | <mark>d d</mark> ark green le | aves. Very hardy, able to | t <mark>olerate quite</mark> dry soil. Semi decideous |
| Myoporum laetum | | | PB5 | \$6.96 | Canterbury sourced |
| Tree growing 4-6m high. Young plants | s are frost tend | ler. Best in fairly good s | oil, but grows | in poor dry soils. White flo | owers Oct to Jan. It is mainly used for a shelter plant, particularly in coastal |
| locations. Can be trimmed for use as | a hedge. Fruit : | and leaves are poisono | us | _ | |
| Myrsine australis | | | PB3 | \$6.96 | Canterbury sourced |
| Hardy, fast growing tree up to 7m tal | I. It produces s | mall insignificant flowe | rs followed by r | red drupes which attract b | pirds. Thrives in almost any soil and site. Very hardy can withstand medium- |
| heavy frosts. Is an excellent hedging p | plant that can k | be pruned quite severel | у | _ | |
| Myrsine nummularifolia | | | PB3 | \$6.96 | |
| Prostrate or rambling to 30 cm. It flow | wers in Octobe | r through to February. | Plant in a well | drained soil, in sun or pa <mark>rt</mark> | ti <mark>a</mark> l shade. |
| Neomrytus penduculata | | | PB3 | \$6.96 | Canterbury sourced |
| A slow growing shrub or small tree, 2 | -3m. Produces | tiny white flowers in Su | ummer, followe | ed by orange-red berries w | /hich attract birds. Plant in sun to semi-shade. |
| Nothofagus fusca | | | PB5 | \$9.04 | |
| It can usually reach about 10m in cul | tivation so is b | etter suited to large ga | rdens. The sma | Il oval leaves are mid to d | ark green, with leaves having a reddish tinge in winter. The beech prefers |
| a cooler climate so is not a good tree | for northern a | reas. | | | |
| Nothofagus menziesii | | | PB5 | \$9.04 | |
| Grows to 10m in cultivation. When gr | own in an ope | n situation, silver beech | <mark>n fo</mark> rms handso | me spreading dome shape | ed canopy. |

| Nothofagus solandri var |] | | | | |
|---|--|-----------------------------------|---|----------------|--|
| cliffortioides | | PB5 | \$9.04 | | Canterbury sourced |
| A spreading tree that grows up to 25m | high. Hardy to frosts and tolerant | t of wind exposure | e. Grows well in wet boggy | or poorly dr | rained soils as it needs adequate moisture. It prefers to be |
| planted in a spot that gives it filtered si | unlight | | | | |
| Olearia arborescens | | PB5 | \$6.96 | | Canterbury sourced |
| Shrub 4m tall x 2 m wide.Produces cre | amy-white flowers October to Jan | nuary. Prefers a su | unny site, tolerant of expo | osure to wind | and coastal exposure. Frost hardy. |
| Olearia avicenniaefolia | | PB5 | \$6.96 | | Canterbury sourced |
| A tree growing to 6m tall with thick wa | wy leaves and a profusion of swee | tly scented white | daisy like flowers January | to April. Doe | es well in a sunny position, with a rock or two at the base to |
| give the plant a cool root run. Very har | dy and will tolerate very dry cond | itions. | | | |
| Olearia coriacea | | PB3 | \$6.96 | | |
| Shrub 1.8-3m tall, drought resistant, u | seful as a low growing hedge. Plar | nt in a well draine | d, sunny position. Withsta | nds heavy fr | osts. Suitable for coastal planting. |
| Olearia cymbifolia | | PB3 | \$6.96 | | |
| Neat shrub with boat shaped leaves an | nd a erect habit up to1.2m. White | flowers with a yel | low centre from Novembe | er to January | Hardy, very drought resistant. |
| Olearia dartonii | TC \$3.13 | | | PB12 | \$20.87 |
| A shrub with very narrow leaves and sl | ender drooping branches. It grows | s between 1.8 and | 4.6m tall and must attain | some matu | rity before it is seen to its best advantage. Its flowers are |
| inconspicuous but quite fragrant, these | e are produced during Spring. Very | y hardy. Tolerates | moist or dry soil and coas | tal condition | IS. |
| Olearia fragrantissima | | PB3 | \$6.96 | | |
| Grows to about 3m. Tiny yellowish gree | en and fragrant flowerheads sprir | ng <mark>to</mark> early summe | er. Withstands dry cond <mark>it</mark> i | ions and tole | rates strong winds. |
| Olearia ilicifolia x moschata | | PB3 | \$6.96 | | |
| White daisy flowers from Dec-Jan. Nee | ds adequate moisture & good dra | ina <mark>ge</mark> . Will do wel | ll if in light shade. Not co <mark>m</mark> | mon. 1.5m | |
| Olearia macrodonta | | PB5 | \$6.96 | | |
| A tree growing 1.5 to 6m tall that prod | uces white flowers with a yellow o | centre during Octo | ober though to January. Th | nese are mor | e profuse on older bushes. Its' foliage has a strong musky |
| odour. Requires a cool moist situation, | growing well in cold shady spots. | | | | |
| Olearia nummularifolia | | PB3 | \$6.96 | | |
| | | - | oduces white flowers with | yellow cent | res Dec to Jan. It is found in subalpine and alpine shrub, which |
| makes it suitable for dry and exposed p | places. It is useful and attractive as | | | | |
| Olearia odorata | | PB5 | \$6.96 | | |
| A deciduous shrub to 4m. Scented flow | wers in summer. Quite hardy. | | | | |
| Olearia oleifolia | | PB3 | \$6.96 | | |
| A shrub growing up to 1.2m high, that | produces white flowers December | r t <mark>hro</mark> ugh to Janua | ary. Good for dry and pa <mark>rti</mark> | ially shaded s | situations. |
| Olearia paniculata | | PB5 | \$6.96 | | |
| Tree grows to about 4.6m tall. Produce | es very fragrant creamy white flow | vers during Autum | n which scent the air for n | nany metres | around. Suited to dry soils and windy places, will not tolerate |
| wet conditions. Commonly found in co | astal areas. Makes an excellent he | edge. | | | |
| Olearia solandri | | PB5 | \$6.96 | | |
| A fairly rapid growing shrub that grows | s 1.5 - 4.6m tall. During Jan and Fe | b it produces sma | ll white, vanilla scented flo | owers. Very ł | nardy plant can tolerate heavy frosts, dry or exposed areas. |
| Great plant for coastal conditions. Plan | nt in full sun. Good as a hedging pl | ant or for shelter. | | | |
| Olearia traversii | TC \$3.13 | PB5 | \$6.96 | | |
| A small tree to 10 m high. It is extreme | ly hardy, enjoying the most rigoro | ous conditions and | is particularly suited for p | lanting in co | astal districts. Excellent hedge. |
| Ozothamnus leptophylla | | PB3 | \$6.96 | | |

| A fast growing silver coloured shrub, t | hat produces | s clusters of creamy flowe | er heads Noven | nber-January and again d | uring March - | April. Plant in full sun in a dry, exposed site. Frost and possum |
|--|-----------------|-----------------------------|------------------------------|-------------------------------|------------------------------|---|
| hardy. Good for erosion control and ic | leal as a hedg | ging plant. | | | | |
| Ozothamnus leptophylla LCP | тс | \$3.13 | | | | Canterbury sourced |
| A golden coloured shrub growing 60 c | m to 1.8m ta | II. It produces creamy co | loured flowers. | Found in riverbeds and s | andy coastal | areas. For best effect it should be grown in an exposed |
| position in full sun and in poor dry soil | ls. Will tolera | te medium frosts. | | | | |
| Ozothamnus vauvilliersii | | | PB3 | \$6.96 | | |
| | | drier areas. Produces clu | isters of white | flowers. Prefers maximun | n sunshine, di | ry conditions and perfect drainage. Useful for growing in dry |
| exposed places. Tolerant of medium f | rosts. | | _ | _ | | |
| Pennantia corymbosa | | | PB3 | \$6.96 | | |
| Its juvenile stage, can last up to 20 ye | ars and is a ta | angled mass of wiry bran | ches. As an adu | ult it will form a round-he | aded tree of | up to 10m tall. It will produce clusters of waxy white, fragrant |
| flowers during late Spring. It prefers t | o be planted | in moist soil in an open s | situation. | | | |
| Pittosporum anomalum | | | PB3 | \$6.96 | | |
| A small divaricating shrub growing to 2 | 1m. Small fra | grant yellowish flowers. | Gr <mark>ows in sun o</mark> | r semi shade and prefers a | <mark>a </mark> well drained | l soil |
| Pittosporum crassifolium | тс | \$3.13 | PB5 | \$6.96 | | |
| A small tree growing up to 9m high. It | produces ver | ry dark red scented flowe | ers Sept throug | h to Dec. Grows fairly rap | oidly and dens | ely, making it an ideal hedging or windbreak plant. With hard |
| pruning it can be kept to 2m high. Pre- | fers an open | situation, not fussy as to | soil type. | | | |
| Pittosporum eugenioides | тс | \$3.13 | PB5 | \$6.96 | | Canterbury sourced |
| A quick growing tree from 6-12m tall. | Its' foliage is | s lemon scented (when c | rushed) and it l | has highly fragrant honey | scented flow | ers. Prefers an open sunny site, with moisture and average |
| garden conditions. Tolerant of mediur | n frosts, wind | s and coastal exposure. | | | | |
| Pittosporum ralphii | тс | \$3.13 | | | | |
| Quick growing tree to 6m tall. It produ | uces reddish | flowers in November, fol | lowed by large | fruits. Plant in full sun. It | is a hardy pla | int that will tolerate dry or exposed areas and can withstand |
| heavy frosts. This is an ideal shelter pla | ant and is tol | erant of coastal planting | | | | |
| Pittosporum tenuifolium | тс | \$3.13 | PB5 | \$6.96 | | Canterbury sourced |
| A tree growing 4-6m high. It produces | sweet, fragr | ant, bright purple flower | s Oct - Nov. Wi | ill thrive anywhere in alm | ost any soil o | r climate. Is tolerant of medium frosts, wind and coastal |
| conditions Used extensively for hedge | s, can be kep | t to about 1.8m with reg | ular pruning. | | | |
| Plagianthus divaricatus | тс | \$3.13 | | | | Canterbury sourced |
| A dense twiggy shrub growing to 2m. | The scented | flowers and fruit are bot | h very small. Th | he natural habitat of P.div | varicatus is co | astal marshes and estuaries. throughout N.Z For this reason it |
| has value as one of the few plants that | t will tolerate | e both salt laden winds ar | nd wet soils. | | | |
| Plagianthus regius | тс | \$3.13 | PB5 | \$6.96 | | Canterbury sourced |
| A fast growing tree 5-10m.The tree ha | s a divaricati | ng juvenile form while th | e adult become | es a straight trunked tree | . The tree has | an attractive airy appearance, yet is quite tough, being able to |
| withstand strong winds. It will grow in | most soils b | ut does best in one that h | nas been well w | vorked. | | |
| Podocarpus acutifolius | | | PB5 | \$6.96 | | |
| A small tree growing 4-5m, with sharp | needle like f | oliage. It is found natural | lly from the Ma | arlborough Sounds to sou | thern Westla | nd and will grow in most conditions, being very hardy. It can |
| be clipped to maintain a bushy shape | and would m | ake a good hedging plan | t. | - | | |
| Podocarpus nivalis | | | PB3 | \$6.96 | | |
| This shrub is found in alpine and subal | pine areas th | roughout N.Z. It has a va | riable form, be | eing either prostrate or er | ect and can g | row to about 1m high. Makes a good groundcover in a rock |
| garden. Grows in a wide range of con | ditions. | | | | | |
| Podocarpus totara | | | PB5 | \$6.96 | | Canterbury sourced |

| In the forest the Totara can reach 30m | n, but under cul | tivation it grows to ab | oout 5-10m. The | e needle like leaves are ol | ive green, with the fresh growth being a brighter shade. Totara is suitable |
|--|-------------------|-------------------------|---------------------------------|--|---|
| for planting as a specimen or for hedg | ing and is not fu | ussy about soil conditi | ions. | | |
| Pomaderis phylicifoia var. ericifolia | | | PB3 | \$6.96 | Canterbury sourced |
| This shrub is found in scattered areas | of the North Isl | and and upper South | Island. The brigh | nt green leaves are very si | mall and narrow with a wrinkled surface. It grows about 1m tall. Prefers a |
| sunny to semi-shady, well drained situ | lation. | | | | |
| Prumnopitys ferruginea | | | PB5 | \$6.96 | |
| Miro is slow growing and usually reach | nes 5-10m in cu | ltivation. Trees of bo | o <mark>th</mark> sexes are neo | cessary for fruiting. Plant | in a good moist soil in semi shade. |
| Prumnopitys taxifolia | | | PB5 | \$6.96 | Canterbury sourced |
| The juvenile form has drooping tang | led branches w | ith an orange hue and | silvery foliage. | Matai will tolerate drier s | oils than miro. |
| Pseudopanax arboreus | тс | \$3.13 | PB5 | \$6.96 | Canterbury sourced |
| Grows into a well branched rounded t | ree of between | 3-6m high. Small pur | ple berries are a | ttractive to birds. It can b | e kept bushy as it responds well to regular pruning. In humid areas it can |
| be prone to root rot, so should be grow | wn on dry sites | with good air movem | ient. | | |
| Pseudopanax crassifolius | | | PB3 | \$6.96 | Canterbury sourced |
| Eventually will develop into a round he | eaded tree of a | bout 5m. Sun or shad | <mark>e, d</mark> ry or moist C | Coastal tolerant Black be <mark>r</mark> i | ri <mark>e</mark> s attract birds |
| Pseudopanax ferox | | | PB3 | \$6.96 | |
| Eventually will develop into a round he | eaded tree of a | bout 5m. Sun or shad | <mark>e, d</mark> ry or moist (| Coastal tolerant Black be <mark>r</mark> i | ri <mark>e</mark> s attract birds |
| Pseudowintera colorata | | | PB3 | \$6.96 | Canterbury sourced |
| In the garden it grows to a bushy shru | ub of 2-3m. The | colourful leaves are y | vellowish green o | often mottled or speckled | with red. It prefers a good soil and although it can tolerate quite dry |
| conditions it does appreciate watering | g during dry spe | lls. Grow in sun or ser | mi shade. | | |
| Raukaua anomalus | | | PB3 | \$6.96 | Canterbury sourced |
| A shrub growing up to 2m high, found | throughout N.Z | Z in forest and in scru | b. Tiny green or | fawn flowers in January a | and February, fruiting during February and April. |
| Ripogonum scandens | 1 | | PB3 | \$6.96 | |
| A mass of thick black twining stems th | at can create a | tangled thicket in the | bush. On reach | ing the light at the top of | the tree, supplejack will produce starry greenish flowers. It needs a shady |
| sheltered site in a good soil. | | | | | |
| Sophora chathamica | | | PB5 | \$6.96 | |
| | | es a moderate to large | e tree up to 10m | tall with one main trunk. | Plant in full sun or semi shade in any reasonable conditions with good |
| drainage, do not like a water logged so | T T | | | | |
| Sophora microphylla | тс | \$3.13 | PB5 | \$6.96 | Canterbury sourced |
| | - | - | | | rs and it doesn't flower during that time. Once mature, the plant will |
| become a round headed tree and duri | ng spring it will | be covered with beau | utiful yellow flow | vers. | |
| Sophora prostrata | | | PB3 | \$6.96 | Canterbury sourced |
| | - | | | ose mound with tangly bi | anches. The leaves are very small and the flowers too are smaller than any |
| other species and are yellow to orang. | They are borne | e sparsely and sporad | | * *** | |
| Sophora tetraptera | <u></u> | | PB5 | \$6.96 | |
| This kowhai is found naturally in the N | Iorth Island. Pla | nt in sun or shade. Fr | | | |
| Teucridium parvifolium | _ | | PB5 | \$6.96 | |
| Twiggy shrub growing 1-2m tall, cover Does not like overcrowding by other p | | te flowers in spring ar | nd summer. Req | uires regular pruning to m | naintain a good shape. Suitable for dry open areas in sun or semi shade. |

We also normally have stocks of the following

Pittosporums, Mountain green, Wrinkled Blue (Screenmaster), Stephens Island, Wai Iti, Tandarra Gold and many more Sophora Dragons Gold, Many Coprosma Species, Psuedopanax lessonii varieties, Psuedopanax laetus. Marlborough Rock Daisies, assorted Manukas and a good selection of Pohutakwas.

If you are not sure please ask as we do have access to many different varieties and are more than happy to obtain them for you.