

Asian Journal of Biology

Volume 17, Issue 4, Page 1-18, 2023; Article no.AJOB.97929 ISSN: 2456-7124

# Length-Weight Relationship and Condition Factor of *Chrysichthys longidorsalis* (Risch & Thys Van Den Audenaerde, 1981) Landed at the Sanaga River Basin, Cameroon

# Shuri Helen Achu<sup>a\*</sup>, Claudine Tekounegning Tiogue<sup>a,b</sup> and Julius Awah-Ndukum<sup>a,c</sup>

<sup>a</sup> Laboratory of Applied Ichthyology and Hydrobiology (LAIH), Department of Animal Science, Faculty of Agronomy and Agricultural Sciences, University of Dschang, P.O. Box-222, Dschang, Cameroon.
<sup>b</sup> Laboratory of Applied Ichthyology and Hydrobiology (LAIH), School of Wood, Water and Natural Resources (SWWNR), Faculty of Agronomy and Agricultural Sciences, University of Dschang, P.O. Box-786, Ebolowa Antenna, Cameroon.
<sup>c</sup> College of Technology, University of Remande, P.O. Box 20 Rembili Comerces

<sup>c</sup> College of Technology, University of Bamenda, P. O. Box-39 Bambili, Cameroon.

#### Authors' contributions

This work was carried out in collaboration among all authors. All authors read and approved the final manuscript.

#### Article Information

DOI: 10.9734/AJOB/2023/v17i4327

#### **Open Peer Review History:**

This journal follows the Advanced Open Peer Review policy. Identity of the Reviewers, Editor(s) and additional Reviewers, peer review comments, different versions of the manuscript, comments of the editors, etc are available here: https://www.sdiarticle5.com/review-history/97929

**Original Research Article** 

Received: 27/01/2023 Accepted: 29/03/2023 Published: 06/04/2023

### ABSTRACT

Given the lack of adequate information on morphometric characteristics of wild fish in Cameroon, the present research was carried out from November 2019 to October 2020 to analyse length - weight relationship and Fulton's condition factor of *Chrysichthys longidorsalis* (Risch & Thys van

\*Corresponding author: E-mail: shurrih@yahoo.com;

Asian J. Biol., vol. 17, no. 4, pp. 1-18, 2023

den Audenaerde, 1981) to provide baseline information for its fishery management and aquaculture development. A total of 451 sampled *C. longidorsalis* captured from Sanaga River basin of the Centre Region in Cameroon were identified and lengths and weights measured. Mean standard length, total length and total weight of samples were  $18.13 \pm 7.32$  cm,  $23.91 \pm 9.37$  cm and  $305.15 \pm 315.66$  g respectively. The males were longer and heavier than females (p<0.05). High correlation coefficient (>0.9) and coefficient of determination (R<sup>2</sup> = 0.9516) revealed strong positive relationship (>95%) between fish standard length and total weight. The growth coefficient (b) values, were less than 3 (2.7234) suggesting a negative allometric growth pattern. Though the condition factor was higher (p<0.05) in males and during the dry season than in females and during the rainy season, the overall value was  $5.85 \pm 11.44$ , indicating that the fish had good adaptation to conditions of the Sanaga River basin. This study serves as useful reference for sustainable management and conservation of fish resources in Cameroonian waters.

Keywords: Chrysichthys longidorsalis; length – weight relationship; fulton's condition factor; growth pattern; population structure; Sanaga river basin; Cameroon.

# 1. INTRODUCTION

Fish is the preferred protein source of most underprivileged communities in Cameroon due its affordability and availability in small units for easy purchased [1]. However, Cameroon's natural fisheries stocks are rapidly deteriorating due to illegal and overfishing [2] and wild capture fisheries does not satisfy the national needs which increase annually in proportion to population growth [3,4]. The huge demand supply gap obliges the country to import frozen fish (over 100,000 tonnes of fish per year), leading to a deficit in fish products trade balance and escalating fish prices [2-4]. Closing this gap requires sustainable fisheries through application of appropriate and effective fishery management strategies, and sufficient annual recruitment through aquaculture to reduce pressure on capture fisheries [5].

The World fish supply of 20 kg per capita is due to intensification and growth in aquaculture correlated with enhancement of native species in certain regions [6,7]. Cameroon's biodiversity comprises many indigenous fish species such as Chrysichthys longidorsalis (C. longidorsalis) (Plate 1), Labeobarbus batesii and Parachana obscura amongst others, which could have great aquaculture potential and high commercial value in Cameroon [3,4]. Indigenous African carps and catfish including Labeo parvus [8-10] in Benin, Labeo coubie in Nigeria [11], Labeobarbus batesii and Clarias jaensis in Cameroon [7,12,13] have been shown to be profitable and adapting better to constraints of local aquaculture. This suggests that indigenous fish species in Cameroon can perform better in aquacultures in the country. Despite high biophysical potential for fish culture in Cameroon, with inland waters

covering over 40,000 Km<sup>2</sup> and a growing increasing population, fish farming is poorly established and highly dependent on exotic gariepinus. species (Clarias Oreochromis niloticus and Cyprinus carpio) which are less adapted compared to indigenous species to the environment and whose fingerlings are rare and expensive [4]. In this regard, understanding the fishery of and developing breeding techniques of C. longidorsalis, a highly valued food fish endemic to the middle course of the Sanaga River basin [14,15], to ensure adequate and regular supply of fish seeds for aquaculture development, will improve fish yields by targeted communities in the country.

Length - weight relationship (LWR) and condition (K) factor are important tools for adequate management of fish species [16]. LWR is used to compute the K - factor which is important in determining the performance, survivorship and reproductive success in a fish population [17]. Also, the K - factor indicates the amount of energy available to an individual allocated to various life functions such as reproduction, and survival [18] and provides foraging information when comparing two populations of fish living in certain feeding, density and climatic conditions [19]. Though fish size and LWR is used to predict potential yield and size at capture for optimum yield, management parameters are directly related to length of fish for differentiating populations. However, there is dearth of information on the characteristic length - weight relationship and condition factor of wild fish in Cameroon and the influence of these relationships to sustainable development and intensification of fishery and aquaculture in Cameroon. Given the lack of information on morphometric characteristics of wild fish in

Cameroon, the present research was carried out to analyse length-weight relationship and condition factor of *C. longidorsalis* in the Sanaga River basin to provide baseline information for its fishery management and aquaculture development.

# 2. MATERIALS AND METHODS

# 2.1 Description of Study Area

This study was carried out at the River Sanaga basin in the Centre Region of Cameroon. The river flows for 918 km from the Adamawa Plateau to the mouth of the Atlantic Ocean. Fish samples were collected upstream of Ebebda, at the Mbam and Sanaga confluence zone (Latitudes 3°38' and 7°22' North and Longitude 9°38' and 14°54' East) (Fig. 1). The area has two distinct rainy seasons (mid-March - mid-June and mid-September - mid-November) with an annual rainfall range of 1500 - 2000 mm, and two dry seasons (mid-June to distinct mid-September, mid-November to mid-March). The surrounding area is moderately populated (20 -69 / km<sup>2</sup>) with major activities being subsistence farming, fishing and sand extraction. The fishing gears frequently used include gillnets, seine nets, non-return valve and bamboo traps.

# 2.2 Selection and Sampling of Fish for the Study

A cross-sectional study using stratified sampling procedure was carried out during the period of December 2018 to December 2019 to select fishermen and individual fish per fisherman's catch at the middle course (upstream of Ebebda) of the Sanaga River, at the Mbam and Sanaga confluence zone of Centre Region, Cameroon. For lack of previously reported data, a default rate of 50% was used to estimate the number of fish required for the study with a desired 95% confidence and precision of  $\geq$  5% [20]. The selection of fishermen during each visit was done by simple random-number generation method of the fishermen doing commerce at the study sites. The selection procedure took into consideration health status of the captured fish and fishermen's willingness to participate in the study. Eligible fishermen were numbered and chosen randomly without replacing the number. Selection of individual fish from the chosen fishermen was based on a calculated sampling fraction of five (every fifth fish was sampled) for use at each fisherman's catch. Briefly, the first fish was selected by picking a fish by random generation method from the first five fish being transferred to the temporal storage chain for commercial activities. Thereafter, every fifth fish (adding 5 to previous picked number) was chosen as sample. Thus, a total of 451 samples of C. longidorsalis. identified as previously by Risch and Thys van den Audenaerde [14], and considered healthy on the basis of appearance and absence of obvious diseases, were randomly collected without bias of size, type and sex on monthly bases for 12 months (November 2019 to October 2020) from fishermen's commercial catch. Specialised and unspecialized fishing gears including gillnet, seine net, non-return valve and bamboo traps were used by the fishermen to capture the live fish samples. To preserve the maximum freshness. the collected samples were transported in an ice chest to the Research Center for Food, Food Security and Nutrition of the Institute for Medical Research and Medicinal Plants Studies (IMPM), Ministry of Scientific Research and Innovation (MINRESSI), Yaoundé, Cameroon, for dissection and further analyses. Manipulation and examination of all fish specimens was done within 12 hours after capture.

#### 2.3 Morphometric Parameters: The Length-weight Relationship and Condition Factor (K)

The standard (SL / cm) and total length (TL / cm)) of the fish was measured using a calibrated measuring board while the weight of each fish was measured using an electronic balance (0.1g error margin) after blotting it dry with a clean towel [21].

The Length Weight Relationship (LWR) was determined using the equation  $W = aL^{b}$  [24,25].

Where: W = Fish total weight (g), L = SL (cm), a = constant (intercept) and b =length exponent (slope of the log - transformed relation), referred to as the growth constant.

#### Achu et al.; Asian J. Biol., vol. 17, no. 4, pp. 1-18, 2023; Article no.AJOB.97929

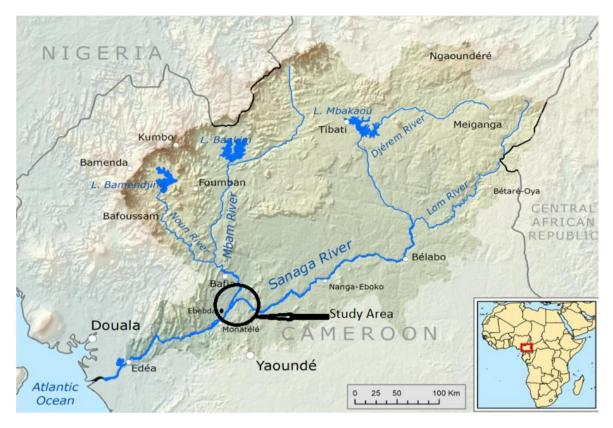


Fig. 1. Map of Sanaga river basin showing point of collection of study samples

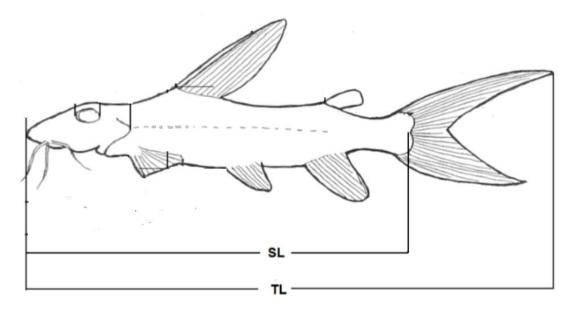


Fig. 2. Diagram of *C. longidorsalis* showing morphometric measurements SL: Standard Length; TL: Total Length (Source: Modified according to Oladosu and Oladosu, [22] and Béatrice et al. [23])



Plate 1. Small size C. longidorsalis from the Sanaga river basin, centre region, Cameroon

The logarithm -transformed data gives the linear regression equation, Log W = Log a + b Log L [24], used to estimate regression parameters 'a' and 'b' of the length - weight relationships. The growth pattern of the fish population, whether Isometric (b = 3), negative allometric (b < 3) or positive allometric (b > 3), was determined as previously described [26,27]. The degree of association between length and weight was expressed by a correlation coefficient "r" (ranging between -1 and +1) with a negative correlation corresponding to a negative value of 'b' and positive correlation corresponding to a positive value of b in regression analysis [28].

Fulton's condition factor (K) was estimated using the formula:  $K = 100W/L^b$ , Where W = weight of fish (g), L = standard length of the fish (cm), b = coefficient of allometry and considered equal to 3 [29,30]. Fulton's K Factor assumes that weight of fish is proportional to the cube of the length and is used to assess the general wellbeing of fishes, on individual and population level. The Fulton's K factor was multiplied by 100 to get it close to 1 indicating a normal condition of the fish, and a value greater than 1 indicated fat fish and less than 1 indicated skinny fish. This morphometric index assumes that the heavier a fish for a given length the better its condition [31].

#### 2.4 Sex Determination

The sex of each fish was determined by visual inspection of the urogenital papilla and dissection to inspect gonads [22,29,32] (Plate 2). The urogenital papilla is protruded for males and rounded for females. Upon dissection, eggs were seen swollen in the paired ovaries of some adult females, while the testes were typically flattened, elongated, whitish and non-granular in

appearance. Gonad shape was also a guide to sex for immature specimens. Where gonads were not identified, fish sex was recorded as undetermined [26].

#### **2.5 Statistical Analysis**

Microsoft office Excel 2013 was used for entering obtained data for descriptive statistics. The data was transferred to the Statistical Package for the Social Sciences (version 22, SPSS Inc., USA) for further statistical analysis [20]. Linear regression was used to estimate a, b, coefficient of correlation (r) and to ascertain the significance of the relationship derived from the length - weight analysis. The relationships between factors such as host sex, weight and length were obtained using analysis of variance (ANOVA) and t – test used to compare the b values to the isometric value of 3 and significant level was set at p < 0.05 [33,20]. The Sturge's rule was used to define classes.

#### 3. RESULTS

# 3.1 Size Distribution and Population Structure

Overall, 451 *C. longidorsalis* samples (136 males, 200 females and 115 undetermined) were used in the study (Table 1). The standard length (SL), total length (TL) and total weight (W) of the fish ranged from 6.20 cm to 41.20 cm (mean:  $18.13 \pm 7.32$  cm), 8.00 cm to 53.10 cm (mean:  $23.91 \pm 9.37$  cm) and 25.00 g to 1605.00 g (mean:  $305.15 \pm 315.66$  g) respectively. The male *C. longidorsalis* were significantly (p<0.05) longer and heavier than the female fish.

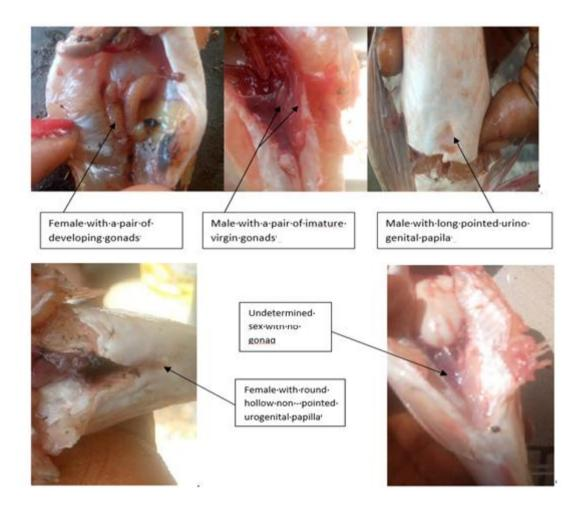


Plate 2. Sex determination of *C. longidorsalis* from the Sanaga river basin through visual inspection of genital papilla and dissection

### 3.2 Length - Length Relationship by sex of *C. longidorsalis* from the Sanaga River basin

The correlation coefficient and coefficient of determination revealed a strong relationship (>90%) between standard and total lengths of *C. longidorsalis* (Fig. 3).

The observed SL – TL relationships of the samples are shown by the following linear regression equations:

For males: SL =  $0.7894 \text{ TL} - 0.9351(n = 136, R^2 = 0.9717)$ ; For females: SL =  $0.7379 \text{ TL} + 0.2911 (n = 200, R^2 = 0.9589)$ ; For undetermined sex: SL =  $0.6991 \text{ TL} + 1.1618 (n = 115, R^2 = 0.9404)$ ; For both sexes: SL =  $0.7596 \text{ TL} - 0.0888 (n = 451, R^2 = 0.9708)$ .

#### 3.3 Length - Weight Relationship by sex of *C. longidorsalis* from Sanaga River Basin Cameroon

The correlation coefficient and coefficient of determination also revealed a strong relationship (>85%) between standard length and weight of *C. longidorsalis* from the Sanaga River (Fig. 4). The observed standard length - weight relationships are shown by the following linear regression equations with the estimated values for "a", "b" and " $\mathbb{R}^{2}$ ":

For males: Log W = 2.7778 log SL – 1.4565 (n = 136,  $R^2 = 0.9631$ );

For females: Log W =  $2.7638 \log SL - 1.425$  (n = 200, R<sup>2</sup> = 0.9172);

For undetermined sexes: Log W =  $2.4041 \log SL - 1.0153 (n = 115, R^2 = 0.881);$ 

For combined sexes: Log W =  $2.7234 \log SL - 1.3788 (n = 451, R^2 = 0.9516)$ 

Season	Sex	Number	Morphometric	Characteristic	Weight (g)	
		sampled (%)	Standard length (cm)	Total length (cm)	Mean ± SD	
		,	Mean ± SD (Min – max)	Mean ± SD (Min – max)	(Min – max)	
Rainy season	Female	109	18.86 ± 7.72a	24.90 ± 9.94a	168.11 ± 233.20a	
			(6.2 – 39.3)	(8.0 - 47.4)	(15 – 980)	
	Male	65	17.07 ± 5.92a	22.59 ± 7.52a	246.51 ± 259.51b	
			(10.1 – 41.2)	(13 – 51.4)	(25 – 1605)	
	Sex not determined	85	24.01 ± 8.72	31.37 ± 10.87	81.94 ± 143.57	
			(10.1 – 40.9)	(17.9 – 50.8)	(20 – 1060)	
	Total	259	20.10 ± 8.15A	26.44 ± 10.33A	159.51 ± 223.83A	
			(6.20 – 41.2)	(8.00 – 51.4)	(15 – 1605)	
Dry season	Female	91	16.23 ± 5.73a	21.65 ± 7.44a	136.87 ± 197.38a	
			(10 – 40.3)	(12 – 19.4)	(25.0 – 1310)	
	Male	71	14.62 ± 4.47a	19.17 ± 5.89a	358.83 ± 352.81b	
			(9.6 – 36.5)	(11.0 – 46.4)-	(40 – 1240)	
	Sex not determined	30	15.15 ± 2.13	20.17 ± 3.96	73.07 ± 85.77	
			(10 – 20.3)	(11.8 – 26.8)	(20 – 500)	
	Total	192	15.47 ± 4.90B	20.50 ± 6.52B	208.98 ± 280.75B	
			(6.2 – 41.2)	(11.0 – 46.4)	(20 – 1310)	
Overall	Female	200 (44.34)	17.66 ± 6.99a	23.42 ± 9.02a	153.90 ± 217.66a	
			(6.20 – 40.30)	(8.00 - 49.40)	(15.00 – 1310.00)	
	Male	136 (30.15)	15.79 ± 5.34b	20.81 ± 6.91b	305.15 ± 315.66b	
		. ,	(10.00 - 41.20)	(8.40 – 53.10)	(25.00 – 1605.00)	
	Sex not determined	115 (25.50)	21.69 ± 8.51	28.45 ± 10.75	79.63 ± 130.67	
		. ,	(9.60 – 36.50)	(11.00 – 46.40)	(20.00 – 1060.00)	
	Total	451 (100)	18.13 ± 7.32	23.91 ± 9.37	180.57 ± 250.56	
		· · ·	(6.20 – 41.20)	(8.00 – 53.10)	(15.00 – 1605.00)	

Table 1. Length and weight distribution of *C. longidorsalis* sampled from the Sanaga river basin Cameroon according to season and sex

a, b: same letters on a category (season) in a column are not significantly different (p>0.05) A, B: same letters in a column are not significantly different (p>0.05)

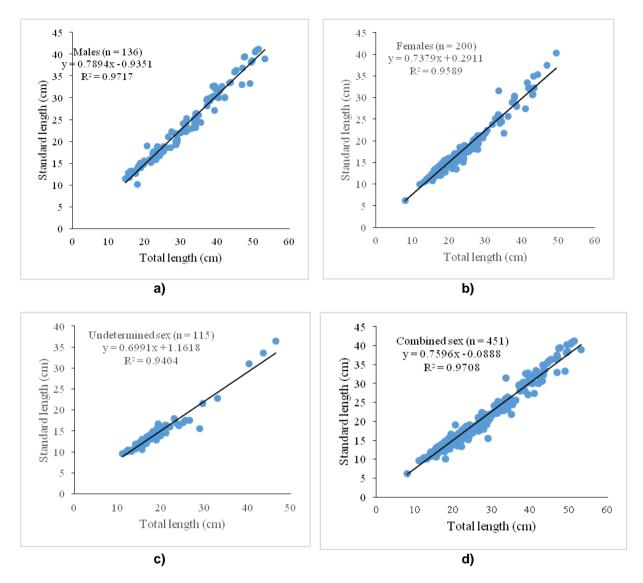
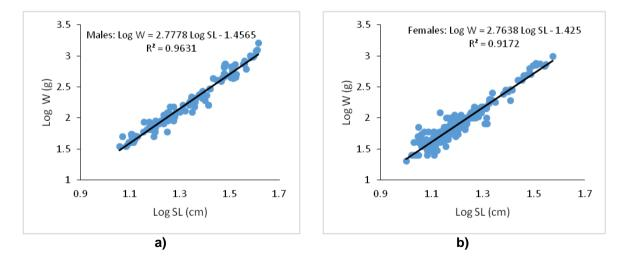


Fig. 3. Standard length - total length relationship by sex (a) Male, (b) Female, (c) undetermined sex and (d) Combined sexes, of *C. longidorsalis* sampled from the Sanaga River basin of Cameroon



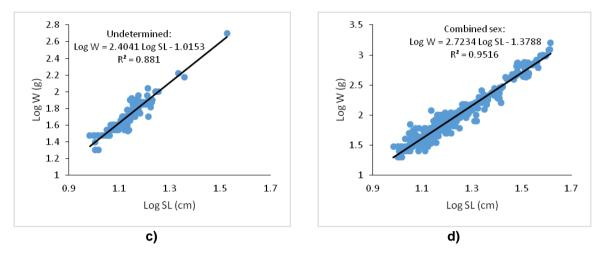


Fig. 4. Length – weight relationship for (a) Male, (b) Female, (c) Undetermined sex and (d) Combined sexes of *C. longidorsalis* sampled from the Sanaga River basin of Cameroon

The fish exhibited negative allometric growth pattern with b - values for males (2.7778), females (2.7638), undetermined (2.4041) and combined sexes (2.7234) significantly less than 3 (b< 3). There was a strong correlation between the length and weight as shown by the high correlation coefficients (>0.9) that approximated to 1.

### 3.4 Length - Weight Relationship according to seasons of the year of *C. longidorsalis* from the Sanaga River Basin Cameroon

The length - weight relationship with respect to seasons is represented by the linear curves in Fig. 5. For the long dry season:  $R^2$  is 0.763, r = 0.8735, a = - 1.1392 and b = 2.5339; short rainy season:  $R^2 = 0.8112$ , r = 0.9006, a = - 1.2821 and b = 2.6543; short dry season, R<sup>2</sup> is 0.9213, r = 0.9598, a = - 1.2545 and b = 2.6538 and long rainy season,  $R^2$  = 0.694, r = 0.833, a = - 0.8514 and b = 2.3418. The Length - weight regression for C. longidorsalis from the Sanaga River basin according to sex and season revealed a strong positive (P<0.001) correlation with the coefficients (R<sup>2</sup>) ranging from 0.69 to 0.92 and slope (b) from 2.34 to 2.65.

#### 3.5 Condition Factor

The condition factor (k) for *C. longidorsalis* from Sanaga River basin according to sex, size, month and season of the year are presented in Table 2. Overall, the mean K factor was significantly higher (p<0.05) in males and during the dry season than in females and during the rainy season. Also, the K factor was highest in July (17.09  $\pm$  17.09) and December (15.47  $\pm$  19.72) and lowest in March  $(1.57 \pm 2.21)$  and April  $(1.75 \pm 3.17)$ . Table 3 shows the variation of condition factor with standard length and weight. The results showed that the k values generally decreased with fish standard length and increased with weight of the fish.

#### 4. DISCUSSION

The standard length (SL), total length (TL) and total weight (W) of *C. longidorsalis* from the Sanaga River basin ranged from 6.20 cm to 41.20 cm (mean:  $18.13 \pm 7.32$  cm), 8.00 cm to 53.10 cm (Mean:  $23.91 \pm 9.37$  cm) and 25.00 g to 1605.00 g (mean:  $305.15 \pm 315.66$  g), respectively and the males were significantly longer and heavier than females. The maximum SL encountered in this study (41.20 cm) was more than 31.2cm previously reported by Risch and Thys van den Audenaerde [14]. However, the different sizes in fishes are influenced by location [34], harvesting season and techniques, genetic and environmental variations, and temperature [5,35,36].

The length-weight relationship (LWR) is an important tool that provides information on growth patterns and growth of fish species [37] with the b value in length-weight regression equation indicating growth pattern. The growth patterns show isometric growth (b=3) when there is no change in body shape with increase in length, negative allometric growth (b<3) when the body becomes slender with increase in length and positive allometric growth (b>3) when the body shape increases with length [38]. Negative allometry suggests poor environmental factors such as poor water quality and unavailability of food while positive allometric

growth indicates good environmental factors such as high level of dissolved oxygen, optimum temperature, and abundant food. The growth pattern or b value is affected by many factors including gonad maturity, sex, diet, stomach fullness, health, and preservation techniques and may vary with season, time (example: day, week, and month) and habitat [39].

Overall, the values of the growth coefficient (b) obtained in the present study were significantly less than 3 for male, female and combined sexes, deviating from the standard isometric 3 (p<0.05), indicating a negative allometric The fish became [38]. growth patterns tinnier or slender (seeming longer) as they increased in length, suggesting unfavourable growth conditions [40] of C. longidorsalis in the Sanaga River basin. This could be attributable to a myriad of ecosystem changes that impaired a three-dimensional growth of the fish [41]. The ecosystem changes of the Sanaga River basin included water level changes caused

by the 2018 Nachtigal dam construction project upstream, which prompted imbalance in the water physicochemistry. Negative allometric growth pattern of other Chrysicththys species have been reported in some African waters Chrysicthys longidorsalis in New including: Calabar River (b = 1.93) by Elewuo [42] and in kpong reservoir Ghana (b = 2.79 for females and 2.91 for males) by (Quarcoopome, 2017), *Chrysichthys auratus* (b = 2.92 females) in River Nile in Egypt by Ragheb [43] and C. walkeri (b = 2.88, females) from the Epe lagoon in Nigeria by Fafioye [44]. The length-weight relationship can vary significantly even within the same species given that the length-weight relationship can be affected by many factors such as sex, seasonal variability, growth phases, stomach contents, food availability, gonadal development, sample size, habitat suitability, temperature and salinity of the environment. fishina activities. individual metabolism, age, maturity and health status of the fish [40,45-48].

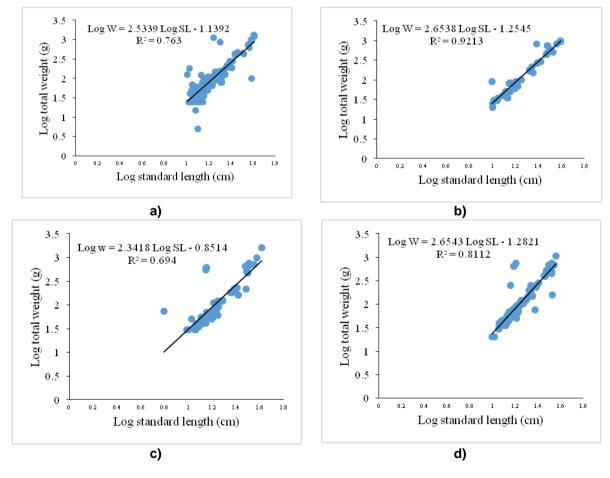


Fig. 5. Length – weight relationship of *C. longidorsalis* from the Sanaga River basin for the (a) long dry season, (b) short dry season, (c) long rainy season and (d) short rainy season.

Parameter	Variable	Sex						Total	
		Female		Male		Undetermined		_	
		Ν	K ± SD	Ν	K ± SD	Ν	K ± SD	Ν	K ± SD
Month of the year	January	42	6.72 ± 14.62	8	4.36 ± 3.47	/	/	50	6.34 ± 13.47
-	February	40	5.22 ± 14.92	10	6.73 ± 10.34	/	/	50	5.53 ± 14.12
	March	42	1.58 ± 2.28	3	3.31 ± 2.30	5	0.38 ± 0.17	50	1.57 ± 2.21
	April	10	4.60 ± 5.79	/	/	41	1.05 ± 1.57	51	1.75 ± 3.17
	May	21	4.29 ± 7.52	2	13.40 ± 16.60	17	0.41 ± 0.49	40	3.10 ± 6.75
	June	10	2.84 ± 2.51	22	8.31 ± 9.09	1	25.27	33	7.17 ± 8.55
	July	/	/	19	24.10 ± 17.02	10	16.54 ± 16.33	29	17.09 ± 17.09
	August	8	2.65 ± 1.68	21	4.71 ± 3.87	5	1.17 ± 0.45	34	3.70 ± 3.40
	September	9	11.30 ± 10.92	17	3.35 ± 2.45	/	/	26	6.10 ± 7.54
	October	10	7.05 ± 11.25	7	13.66 ± 24.37	10	1.76 ± 0.96	27	6.81 ± 14.27
	November	7	5.05 ± 4.79	14	4.33 ± 2.88	11	0.81 ± 0.89	32	3.28 ± 3.40
	December	1	2.01	13	32.34 ± 18.65	15	1.75 ±0.76	29	15.47 ± 19.72
Duration and type of	Short rainy season	83	2.78 ± 4.74aA	27	8.13 ± 9.09bA	64	1.21 ± 3.33A	174	3.03 ± 5.69A
season	Long rainy season	26	7.98 ± 9.80aB	38	5.61 ± 10.82aA	21	1.26 ± 1.02B	85	5.26 ±9.31B
	Short dry season	8	2.65 ± 1.68aC	40	13.92 ± 15.41bB	15	2.89 ± 4.41C	63	9.86 ± 13.54C
	Long dry season	83	5.94 ± 14.61aD	31	16.86 ± 18.90bB	15	1.75 ± 0.76D	129	8.08 ± 15.71C
Entire duration and	Whole rainy season	109	4.02 ± 6.65aE	65	6.66 ± 10.14bC	85	1.22 ± 2.92E	259	3.77 ± 7.15D
type of the season	Whole dry season	91	5.65 ± 13.98aF	71	15.20 ± 16.96bD	30	2.32 ± 3.17F	192	8.66 ± 15.02E
Total		200	4.77 ± 10.64a	136	11.12 ± 14.70b	115	1.51 ± 3.01	451	5.85 ± 11.44

# Table 2. Mean Condition factor of C. longidorsalis by sex from river Sanaga basin Cameroon according month of the year and season

a, b : Different letter in a category (parameter) in a row are significantly different (p<0.05) A, B, C, D, E, F: Different letters in a category (parameter) in a column are significantly different (p<0.05). K= condition factor, SD = Standard deviation, N= Number of fishes

Parameter	Variable			То	Total				
		Female		Male		Undetermined			
		Ν	K ± SD	Ν	K ± SD	Ν	K ± SD	Ν	K ± SD
Standard length	SL ≤ 10	4	10.67 ± 8.01A	1	5.65	2	$3.00 \pm 0.00$	7	7.76 ± 6.79A
(SL) class (cm)	10 < SL≤ 20	146	5.89 ± 12.09aA	119	12.41 ± 15.27bA	63	2.40 ± 3.82A	328	7.58 ±12.91A
	20 < SL≤ 30	29	1.40 ± 1.72aB	11	2.47 ± 2.17aB	24	0.40 ± 0.18B	64	1.21 ± 1.62B
	SL > 30	21	0.49 ± 0.63aC	5	0.53 ± 0.38aB	26	0.26 ± 0.40B	52	0.38 ± 0.51C
Total weight (W)	W ≤ 200	169	2.54 ± 2.71aA	76	3.23 ± 2.29aA	110	1.09 ± 1.12	355	2.24 ± 2.38A
class (g)	200 < W ≤ 400	6	3.21 ± 2.92aA	17	7.23 ± 3.38bB	1	7.41	24	6.24 ± 3.60B
	400 < W ≤ 600	9	15.57 ± 13.12aB	20	19.03 ± 12.68aC	2	21.85 ± 4.99	31	14.13 ± 12.33C
	600 < W≤ 800	12	9.94 ± 9.86aB	11	18.66 ± 12.10aC	1	1.62	24	13.59 ± 11.65C
	800 <w≤ 1000<="" td=""><td>2</td><td>34.35 ± 30.46aC</td><td>8</td><td>42.65 ± 12.98aD</td><td>/</td><td>/</td><td>10</td><td>40.99 ± 15.69D</td></w≤>	2	34.35 ± 30.46aC	8	42.65 ± 12.98aD	/	/	10	40.99 ± 15.69D
	W > 1000	2	87.93 ± 7.51aC	4	54.18 ± 15.03bD	1	1.60	7	56.31 ± 30.95D
Total		200	4.77 ± 10.64a	136	11.12 ± 14.70b	115	1.51 ± 3.01	451	5.85 ± 11.44

# Table 3. Mean Condition factor of C. longidorsalis by sex from River Sanaga according to standard length and total weight

a, b : Different letter in a category (parameter) in a row are significantly different (p<0.05) A, B, C, D: Different letters in a category (Parameter) in a column are significantly different (p<0.05) K= condition factor, SD = Standard deviation, N= Number of fishes

The correlation coefficient and coefficient of determination showed strona relationships between standard and total lengths of C. longidorsalis in the Sanaga River basin and indicated fitting regression equations for the standard length [49,43]. Also, the high coefficient of determination ( $R^2 = 0.9516$ ) and correlation coefficient (>0.9) approximating to 1, revealed strong relationships between standard length (SL) and total weight (W) of C. longidorsalis from the Sanaga River basin of Cameroon. Hence the body weights of the fish species could be accurately estimated based on their standard lengths [50,49]. Therefore, in agreement with previous observations on different fish species from various water bodies [51-53], the weight increased with the length of the fish.

The condition factor (K) describes the state of well-being or condition of fatness of a fish [54,55] in its environment, based on fatness - length and physiological condition relationship in the fish [40]. The K factor provides information on the physiological state of the fish in relation to environmental changes and conditions and is an indicator for monitoring feeding intensity and growth rates in fishes [56,40] Desirable k factor values should be greater than 1 [31]. The condition factor may vary for given species and between species and populations [57,58] due to the feeding mechanisms of the fishes [59,45] and the quantity and quality of feed available in the different environments [60].

In this study, the overall mean monthly condition factor for both sexes of C. longidorsalis from the Sanaga River basin was 5.85 ± 11.44, being lowest  $(1.57 \pm 2.21)$  in March and highest (15.47)± 19.72) in December. Given that the K factor values obtained in the present study were greater than 1, C. longidorsalis was considered to be in good physiological and environmental (habitat) conditions and in satisfying states of wellbeing in the River Sanaga basin during the entire study period [31]. The higher mean K factor observed in males and during the dry season than in females and during the rainy season suggest that the wellbeing of the fish in that river was affected by sex and reproductive activities which negatively affected the female more than the male C. longidorsalis [40]. The higher condition factors during the dry seasons compared to the rainy seasons were associated to the absence or reduction of wash-down water pollutants from the environment that adversely affects the fish physiological and health status. Overall, the k values in this study decreased with

standard length and increased with weight of the fish in accordance with previously described reference situations [61].

The K factors obtained in this study could be compared favourably with reports for different fish species in water bodies in parts of Africa including Cameroon. Lower K factor values were obtained for Alien Fish Species  $(0.70 \pm 0.40)$  in the Mbô Floodplain Rivers in Cameroon [62,63],' Chrvsichthys nigrodiaitatus  $(1.07 \pm 0.09)$  in the Nkam River, Littoral Cameroon (Tiogué et al., 2020), C. auratus (1.0 to 2.9) in River Benin Nigeria [64]; Chrysichthys auratus auratus (1.136 and 1.066) and C. auratus longifilis (1.137 and 1.016) in El-Nozha Hydrodrome [65], male C. auratus (1.87 ± 0.08) in Aiba Reservoir. Nigeria [66] and Coptodon zillii (1.32), Synodontis schall (1.63) and Chrysichthys nigrodigitatus (0.97) in Lake Taabo [67]. However, higher or comparable K factor values were observed for 22 fresh water fish species (0.884±0.085 to 8.968±1.818) in the Solomougou Dam Lake, Korhogo, Côte d'Ivoire [68].

The months with the lowest mean monthly K factor value (March:  $1.57 \pm 2.21$  and April:  $1.75 \pm 3.17$ ) suggested the spawning season of *C. longidorsalis* in the River (Atobatele and Ugwumba, 2011).

Condition factor of fish are affected by Regional water variations due to environmental conditions and availability of feeds as well as the strain, fish species, stress and sex of the [63,40,31,66,69]. Also, the physicochemical parameters of water may influence the vertical and horizontal migration of fishes in aquatic ecosystem, their distribution, feeding patterns and wellbeing [70-78]. These factors could have contributed to the differences observed in the present study and previous reports.

# 5. CONCLUSION

This study revealed a strong positive correlation between standard lengths and total weights of C longidorsalis, with b values < 3 indicating a pattern negative allometric growth and suggesting unfavourable growth conditions of C. longidorsalis in the Sanaga River basin. The negative allometric growth can be attributed to ecological differences and changes in water quality caused by the dam construction upstream, reduction of body size to escape predation. overfishing, fish mortality and pollution. However, the condition factor of C.

*longidorsalis* in the Sanaga River basin was good, indicating that the river basin is suitable for its habitat. Further investigation on environmental parameters is essential to understand the cause and nature of the allometric growth pattern of *C. longidorsalis* at the Sanaga River basin to aid fisheries managers in their quest for legislation of sustainable management and conservation of fish resources in Cameroonian waters [79-86].

# **COMPETING INTERESTS**

Authors have declared that no competing interests exist.

# REFERENCES

- Kaktcham PM, Zambou NF, Fonteh AF, Del Perez-Chabela M. Aquaculture in Cameroon and potential of lactic acid bacteria to be used as diseases controlling agents: A review. Nacameh. 2015;9(1):1-18.
- 2. FAO. Fishery and Aquaculture Country Profiles, The Republic of Cameroon, Profile 2007 updated March 2017; 2017.
- 3. Pouomogne V, Brummett RE, Gatchouko M. Impacts of aquaculture development projects in Western Cameroon. J Appl Aquacult. 2010;22(2):93-108.
- Pouomogne V, Pemsl D. Recommendation domains for ponds aquaculture, country case study. Development and status of freshwater aquaculture in Cameroon. World fish center, studies and reviews No. 1871. Penang, Malaysia. 2008;60.
- 5. Sikoki FD, Hart AI, Abowei JFN. Gill net selectivity and fish abundance in the lower Nun River, Nigeria. J Appl Sci Environ Manag. 1999;1:13-9.
- FAO. Contribuer à la sécurité alimentaire et à la nutrition de tous. Rome. La situation mondiale des pêches et de l'aquaculture. 2016;224.
- Tiogue TC, Tomedi-Tabi EM, Nguenga D, Tchoumboue 'J. Caracteristiques de morphologie générale et de croissance du *Cyprinidae* Africain *Labeobarbus batesii* dans la plaine inondable des Mbo, Cameroun. Int J Biol Sci. 2010;4(6):1988-2000.
- Montchowui E, Ovidio M, Lalèye P, Philippart JC, Poncin P. Stratégies de reproduction et structure des populations chez Labeo parvus Boulenger, 1902 (Cypriniformes: Cyprinidae) dans le bassin

du fleuve Ouémé au Benin. Ann Sci Agron. 2011;15(2):153-71.

- 9. Montchowui E, Bonou AC, Lalèye P, Philippart JC, Poncin P. Successful artificial reproduction of the African carp: *Labeo parvus* Boulenger, 1902 (Pisces Cyprinidae). Int J Fisheries Aquacult. 2011;3(3):35-40.
- Montchowui E, Lalèye P, N'tcha E, Philippart JC, Poncin P. Larval rearing of African carp, *Labeo parvus* Boulenger, 1902 (Pisces: Cyprinidae), using live food and artificial diet under controlled conditions. Aquacult Res. 2011:1-8.
- 11. Ikpi GU, Okey IB. Estimation of dietary composition and fecundity of African carp, Labeo coubie, Cross River, Nigéria. J Appl Sci Environ Manag. 2010;14(4):19-24..
- Zango P, Tomedi MTE, Efolé TE, Tiogué CT, Nguenga D, Kamanke Kamanke SM et al. Performances de reproduction du poisson chat endogène du Cameroun *Clarias jaensis* (Boulenger, 1909) en milieu contrôlé. Int J Bio Chem Sci. 2015;10(2):533-42.
- Zango P, Tomedi ETM, Tiogué TC, Efolé ET, Pouomogne V, Mikolasek O et al. 'Performances comparées de survie et de croissance d'Oreochromis niloticus associée à Clarias jaensis et Clarias gariepinus'. Cameroun. J Exp Biol. 2017;11(1):1-8.
- Risch, van den Audenaerde T. *Chrysichthys longidorsalis*, Yaoundé, Cameroon. R.Brummett@cgiar.org (corresponding author) 2 Royal Museum for Central Africa, B-3080 Tervuren, Belgium; 1981.
- Risch L, Vreven EJ. Claroteinae. In: Stiassny MLJ, Teugels GG, Hopkins CD, editors. The fresh and brackish water fishes of Lower Guinea. Vol. I. "Collection Faune et Flore tropicales. Central Africa: West. Paris, France: Institut de Recherche pour le Développement. Paris, France: Muséum National d'Histoire Naturelle, and Musée Royal de l'Afrique Centrale. Belgium: Tervuren. 2007;607-29:800 (Ref. 74659).
- Ndome CB, Eteng AO, Ekanem AP. Length-weight relationship and condition factor of the smoothmouth marine catfish (*Carlarius heudelotii*) in the gulf of Guinea, Niger Delta, Nigeria. AACL Bioflux. 2012;5:163-7.
- 17. Forseth T, Nesje TF, Jonsson B, Harsaker K. Juvenile migration in brown trout: A

consequence of energetic state. J Anim Ecology. 1999;68(4):783-93.

- Azizz SAA, Al-Niaeem KS, Hasson HAHA. Seasonality of the Monogenean from Some Perciform fishes in Iraqi Marine Waters. IOSR JAVS. 2017;10(5):103-5.
- Idodo-umeh G. The feeding ecology of bagrid species in River Ase, Niger Delta, southern Nigeria. Trop Freshwtaer Biol. 2002;11(1):47-68.
- Thrusfield M. Veterinary epidemiology. 3rd ed. Oxford, UK: Blackwell Publishing Science Ltd, a Blackwell Publishing; 2007.
- 21. Johnson MG, Tamatamah AR. Length frequency distribution, mortality rate and reproductive biology of kawakawa (*Euthynnus affinis-cantor*, 1849) in the coastal waters of Tanzania. Pak J Biol Sci. 2013;16(21):1270-8.
- 22. Oladosu GA, Oladosu O. Sex Determination in *Heterotis niloticus* (*Cuvier 1829*) based on morphometric features. International Journal of Agricultural Sciences. Environ Technol. 2007;6:22-30.
- 23. Béatrice A, Teugels GG, Jean-François. Morphological and genetic differentiation of 11 populations of the African catfish *Chrysichthys nigrodigitatus*. Can J. 1997:2001.75: 102-109.
- 24. Le Cren ED. The length-weight relationship and seasonal cycle in gonadal weight and condition in the perch (*Perca fluviatilis*). J Anim Ecol. November 1951;20:201-19.
- 25. Froese R. Cube Law, Condition factor and weight–length relationships: History, metaanalysis and recommendations. J Appl Ichthyol. 2006;22(4):241-53.
- 26. Quarcoopome. Length-weight relationship, condition factor and sex ratio of two *Chrysichthys* species (Pisces: Claroteidae) of socio-economic importance from kpong reservoir in Ghana. CSIR-water Research Institute, P.O. box AH 38, Achimota, Ghana. Ghana J Sci. 2017;57:13-22.
- Froese R, Tsikliras AC, Stergiou KI. Editorial note on weight length relations of fishes. Acta Icth et Piscat. 2011;41(4): 261-3.
- Pauly D. Some simple methods for the assessment of tropical fish stocks. FAO Fish Tech Pap. 1983;234:52 p.
- 29. Akombo PM, Atile JI, Adikwu IA, Araoye PA. Morphometric measurements and growth patterns of four species of the genus Synodontis (cuvier, 1816) from lower Benue River, Makurdi, Nigeria. Int J Biol Res. 2013;1(4):059-65.

- Dekić R, Savić N, Manojlović M, Golub D, Pavličević J. Condition factor and organosomatic indices of rainbow trout (Onchorhynchus mykiss, wal.) from different brood stock. Biotechnol Anim Husbandry. 2016;32(2):229-37.
- Omitoyin BO, Salako AE, Eriegha OJ. Some ecological aspects of Oreochromis niloticus and Heterotis niloticus from Ona Lake, Asaba, Nigeria. World J Fish Mar Sci. 2013;5(6):641-8.
- 32. Mbakane EM, Luus-Powel WJ, Matla MM, Theron J. Three dactylogyrids (*Dactylogyridae bychowsky* 1933: Monogenea) from selected cyprinid species of the Nwanedi-Luphephe Dams in the Limpopo Province, South Africa. J S Afr Vet Assoc. 2010;81:186-7.
- Anderson RO, RM, Neumann. Length, weight, and associated structural indices. In: Murphy BR, DW, editors. Willis editors. Fisheries techniques. 2nd ed. Bethesda: American Fisheries Society. 1996; 447-82.
- King RP. Seasonal dynamics in the trophic status of *Papyrocranus afer* (Gunter, 1868) (Notopteridae) in a Nigerian Rainforest Stream. Rev Trop Hydrobiol. 1994;27(2): 143-55.
- 35. Tu CY, Chen KT, Hsieh CH. Fishing and temperature effects on the size structure of exploited fish stocks. Sci Rep. 2018;8(1):7132.
- Arranz I, Brucet S, Bartrons M, García-Comas C, Benejam L, Garcia - Comas C. Fish size spectra are affected by nutrient concentration and relative abundance of non-native species across streams of the NE Iberian Peninsula. Sci Total Environ. 2021;795:148792.
- 37. Ighwela KA, Ahmed AB, Abol Munafi AB. Condition factor as an indicator of growth and feeding intensity of nile tilapia fingerlings (*Oreochromis niloticus*) feed on different levels of maltose. Am Eurasian J Agric Environ Sci. 2011;11(4):559-63.
- Alam MM, Rahman MT, Parween S. Morphometric characters and condition factors of five freshwater fishes from Pagla river of Bangladesh. Int J Aquat Biol. 2014;2(1):14-9.
- Mon EE, Zin PP, Dwe KL. Length-weight relationship, condition factor and sex ratio of tade mullet (Liza tade Forsskal, 1775) from Mawlamyine, Mon state, Myanmar. J Aquac Mar Biol. 2020;9(4):107-12. DOI: 10.15406/jamb.2020.09.00285

- 40. Laurat HT, Isiyaku MS, Akange ET. Length-weight relationships and condition factor of *Oreochromis niloticus* and *Citharinus citharus* in lower river Benue, Nigeria. Int J Fish Aquat Stud. 2019;7: 21-5.
- Isa MM, Salmah C, Rawi Md, Rosalina R. Shahrul Anuar M.S. and amir shah Ruddin M.d. Res J Fish Hydrobiol. 2010. Length weight relationships of freshwater fish Species in Kerian River Basin and Pedu Lake;5(1):1-8.
- 42. Elewuo U, Francis A. Aspects of the biology of trap caught *Chrysichthys nigrodigitatus* (Lacepede: 1803) from the New Calabar River, Nigeria. Int J Fish Aquacult. 2012;4(6):99-104.
- 43. Ragheb E. Fishery biology of catfish *Chrysichthys auratus*, Geoffroy Saint-Hilaire, 1809, (Family: Bagridae) from Damietta branch of the river Nile, Egypt. Egypt J Aquat Res. 2014;42(3):349-56.
- 44. Fafioye OO, Oluajo OA. Length-weight relationship of five fish species in Epe lagoon, Nigeria. Afr J Biotechnol. 2005;4(7):749-51.
- Ahmed Q, Poot-Salazar A, Mohammad Ali Q, Bat L. Seasonal variation in the lengthweight relationships and condition factor of four commercially important sea cucumbers species from Karachi Coast-Northern Arabian Sea. Nat Eng Sci. 2018;3(3):265-81.
- 46. Hossain MY. Morphometric relationships of length-weight and length-length of four Cyprinid small indigenous fish species from the Padma River (NW Bangladesh). Turk J Fish Aquat Sci. 2010;10:131-4. DOI: 10.4194/trifas 2010.0118
- 47. Bayhan B, TM, Sever, Taskavak E. Length-weight relationships of seven flatfishes (Pisces: Pleuronectiformes) from Aegean Sea. Turk J Fish Aquat Sci. 2008;8:377-9.
- 48. Henderson PA. The growth of tropical fishes. In: Val AL, Vera MR, Randall DJ, editors. The physiology of tropical fishes. Vol. 21. Academic Press; 2005. p. 85-100. doi
- 49. Ezenwaji NE, Ezenwaji HMG. Lengthweight relationships and condition factor of *Citharinus citharus* and *Alestes baremoze* from Anambra river Basin, Nigeria. Int J Fish Aquat Stud Anim. Res. Intl. 2009;6(3):1107-9.
- 50. Ahmed EQ, Ali ME, Aziz AA. Length weight relationship and condition factor of

six fish species in Atbara River and Khashm el – girba reservoir, Sudan. Int J Agric Sci. 2011;3(1):65-70.

- Konan KF, Ouattara A, Ouattara M, Gourcne G. Weight-Length Relationship of 57 fish species of the Coastal Rivers in South – Eastern of Ivory Coast. Ribarstvo. 2007;65(2):49-60.
- 52. Tah L, Gouli GB, Bi G, Da Costa KS. Length-weight relationship for 36 freshwater fish species from two tropical reservoirs: Ayamé I and Buyo, Côte d'Ivoire. Rev Biol Trop. 2012;60(4):1847-56.
- Koffi BK, Aboua BRD, Koné T, Bamba M. Fish distribution in relation to environmental characteristics in the Aby-Tendo-Ehy lagoon system (southeastern Côte d'Ivoire). Afr J Environ Sci Technol. 2014;8(7):407-15.
- 54. Shinkafi BA, Rasaq I. Food and feeding habits of *Lates niloticus* (Linnaeus, 1762) from River Rima in North-Western Nigeria. J Agric Environ. 2013;9(1 and 2):101-8 ISSN 1595-465X.
- 55. Solomon SG, Okomoda VT, Achodo S. Biometric relationship, food and feeding habit of *Heterotis niloticus* (Cuvier, 1829) and *Labeo coubie Ruppell*, 1832 from lower River Benue. J Aquacult Eng Fish Res. 2017;3:19-27.
- 56. Oniye SJ, Adebote DA, Usman SK, Makpo JK. Some aspects of the biology of *Protopterus annectens* (Owen) in Jachi Dam near Katsina, Katsina state, Nigeria. J Fish Aquat Res. 2006;1:136-41.
- 57. Kartas F, Quignard JP. La fécondité des poissons téléostéens. Collection de biologie des milieux marins. 5ème ed. Masson; 1984. 121 p.
- 58. Koné T. Diet and reproduction of a lagoon tilapia *Sarotherodon melanotheron* (Rüppell, 1852) in the Bia River and the Ayamé reservoir (Ivory Coast) [doctoral thesis]. Belgium: Katholieke Universiteit Leuven; 2000.
- Kamaruzzaman Y, Muhammad NO, Siti-Fairuz CO, Hasan MT, Nor-Nazuha MN, Nor-Dalilah MN. Study on ω-fatty acids from Malaysian giant mudskipper (*Periophthalmodon schlosseri*) fish oil. Orient J Chem. 2010;26(3):861-4.
- 60. Soedarto JL, Tembalang SH. Lengthweight relationship and condition factor of Black Sea cucumber (*Holothuria atra*) in Karimunjawa national marine park area. Maquares. 2019;8(4):327-36.

- Waly N, Khady D, Ousseynou S, Papa N, Jacques P. The Length-Weight Relationship and Condition Factor of white grouper (*Epinephelus aeneus*, Geoffroy Saint Hilaire, 1817) at the south-west coast of Senegal, West Africa. Int J Adv Res. 2015;3(3):145-53.
- 62. Tiogué CT, Tomedi-Tabi EM, David Nguenga ME, Joseph T, Guegang T, Joseph T. Alien fish species in the Mbô floodplain Rivers in Cameroon. Biodivers. 2018;2018:Article ID 5349341, 9 pages.
- Tiogué CT, Zebaze BT, Zango P, Tomedi-Tabi ME. Reproductive strategy of *Chrysichthys nigrodigitatus* (Lacepede, 1803) in a natural environment in the Nkam River, littoral Cameroon Hindawi. Int J Zool. 2020;2020:Article ID 1378086, 8 pages.
- 64. Ikomi RB, Odum O. Studies on aspects of the ecology of the catfish *Chrysichthys auratus* G.St. Hilaire (Osteichthyes; Bagridae) in the River Benin (Niger Delta, Nigeria). Fish Res. 1998;35(3):209-18.
- 65. Bakhoum S, Ahmed M. Some biological aspects of genus *Chrysichthys* in the Egyptian inland waters. Egypt J Aquat Biol Fish. 2003;7(3):259-77.
- Atobatele OE, Ugwumba AO. Condition factor and diet of *Chrysichthys nigrodigitatus* and *Chrysichthys auratus* (Siluriformes: Bagridae) from Aiba Reservoir, Iwo, Nigeria. Rev Biol Trop. 2011;59(3):1233-44. PMID 22017128.
- 67. Aliko NG, Da Costa KS, Konan KF, Ouattara A, Gourène G. Fish diversity along the longitudinal gradient in a manmade lake of West Africa, Taabo hydroelectric reservoir, Ivory Coast. Ribarstvo. 2010;1(68 (2)):47-60.
- Kouassi KD, Diaby M, Amon YN, N'da Konan. Length-Weight relationship and condition factor for 22 freshwater fish species from Solomougou Dam Lake (Korhogo, Côte d'Ivoire) JFAS. 2019;8(1):172-5.
- 69. Khallaf EA, Galal M, Authman M. The biology of *Oreochromis niloticus* in a polluted canal. Ecotoxicology. 2003;12(5):405-16.
- Haruna M, Bichi AH. Studies on lengthweight relationship and condition factor of the cichlids of Tomas Lake, Kano, Nigeria. Biol Environ Sci J Trop. 2005;2:94-100.
- 71. Adeyemi SO, Bankole NO, Adikwu AI. Food and feeding habits of some commercially important fish species in

Gbedikere Lake, Bassa, Kogi State, Nigeria. Int J Lakes Rivers. 2009;4(1):26-35.

- 72. Bagenal TB, Tesch FW. Age and growth. In: Bagenal T., éd. Methods for assessments of fish production in freshwater. 3rd ed Oxford: IBP Handbook No. 3. 037-042. Blackwell Scientific Publications. International Journal of and Science Research Archive. 2022:03(02):101-36.
- 73. Brummett RE, Gockowski J, Bakwowi J, Etaba AD. Analysis of aquaculture investments in periurban Yaoundé, Cameroon. Aquacult Econ Manag. 2004;8(5-6):319-28..
- 74. Brummett RE, Gockowski J, Pouomogne V, Muir J. Targeting agricultural research and extension for food security and poverty alleviation: A case study of fish farming in Central Cameroon. Food Policy. 2011;36(6):805-14.
- 75. Brummett RE, Jamu DM. From researcher to farmer: partnerships in integrated aquaculture - agriculture systems in Malawi and Cameroon. Int J Agric Sustain. 2011;9(1):282-9.
- 76. Ezenwa. A study of the reproductive aspects of *Chrysichthys nigrodigitatus* (lacepede) by the use of dorsal spine. J Fish Biol. 2004;19(3):345-51.
- 77. FAO. State World Fish Aquacult. 2018.
- 78. Idodo-umeh G. Freshwater fishes of Nigeria (Taxonomy, Ecological notes, diets and utilization). Benin City, Nigeria: Umeh Publishers Limited. 2005;232.
- 79. Koné N. Study of fishing, population parameters and reproductive biology of Clupeidae Pellonula leonensis (Boulenger, 1916) in the Kossou and Taabo dam lakes (Bandama river, Côte d'Ivoire) [doctoral thesis]. Ivory Coast: Félix Houphouët-Boigny University; International Journal of Science and Research Archive. 2022;03 (02):037-42.
- Montchowui E, Lalèye P, Poncin P, Philippart JC. Reproduction strategy of *Labeo senegalensis* Valenciennes 1842 (Teleostei Cyprinidae in the Ouémé basin Benin African Journal of Aquatic Science. 2010;35(1):81-5.
- Offem BO, Akegbejo SY, Omoniyi IT. Diet, size and reproductive biology of the silver catfish, *Chrysichthys nigrodigitatus* (Siluriformes; Bagridae) in the Cross River, Nigeria. Rev Biol Trop. 2008;56(4): 1785-99.

- Offem BO, Samsons YA, Omoniyi IT. Trophic ecology of commercially important fishes in the Cross River, Nigeria. J Anim Plant Sci. 2009;19(1):37-44.
- 83. Offem BO, Samsons YA, Omoniyi IT. Fish composition and abundance in the wetlands of Cross River, Nigeria. Aquat Ecol. 2009;43(4):1155-166.
- Offem BO, Samsons YA, Omoniyi IT. Length-weight relationship, condition factor and sex ratio of forty-six important fishes in

a tropical flood river. Res J Fish Hydrobiol. 2009;4(2):65-72.

- Ricker WE. Computation and interpretation of biological statistics of fish populations. Bull Fish Res Bd Can. 1975;191:209-10.
- Riedel R, Caskey LM, Hurlbert SH. Length weight relations and growth rates of dominant fishes of the Salton Sea: implications for predation by fish-eating birds. Lake Reservoir Manag. 2007; 23(5):528-35.

© 2023 Achu et al.; This is an Open Access article distributed under the terms of the Creative Commons Attribution License (http://creativecommons.org/licenses/by/4.0), which permits unrestricted use, distribution, and reproduction in any medium, provided the original work is properly cited.

Peer-review history: The peer review history for this paper can be accessed here: https://www.sdiarticle5.com/review-history/97929