


POLAND



General information:

Fact sheets are updated biannually; June and December

Capital: Warsaw

Surface area: 313 thousand sq km

Official language: Polish

Population: 38.2 million (2011)

Exchange rate: A\$1 = 3.2710 Zlotys (Jan 2013)

Head of State:

President HE Bronislaw Komorowski

Head of Government:

Prime Minister Mr Donald Tusk

Recent economic indicators:	2008	2009	2010	2011	2012(a)	2013(b)
GDP (US\$bn) (current prices):	529.4	430.9	469.8	514.0	487.7	513.4
GDP PPP (Int'l \$bn) (c):	670.7	687.5	723.7	771.1	800.9	824.8
GDP per capita (US\$):	13,890	11,299	12,309	13,341	12,538	13,075
GDP per capita PPP (Int'l \$) (c):	17,596	18,029	18,962	20,013	20,592	21,005
Real GDP growth (% change yoy):	5.1	1.6	3.9	4.3	2.0	1.3
Current account balance (US\$m):	-34,957	-17,155	-24,030	-25,023	-17,400	-18,431
Current account balance (% GDP):	-6.6	-4.0	-5.1	-4.9	-3.6	-3.6
Goods & services exports (% GDP):	40.4	39.7	42.2	44.9	46.1	45.5
Inflation (% change yoy):	4.2	3.4	2.6	4.3	3.7	1.9

A\$m 600 500 400 200

2009

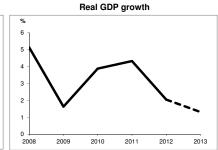
2010

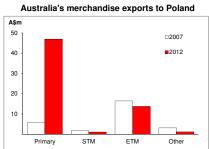
100

2007

2008

Australia's merchandise trade with Poland





Australia's trade and investment relationship with Poland (d):

2012

Australian merchandise trade with Poland, 2012:		Total share:	Rank:	Growth (yoy):
Exports to Poland (A\$m):	63	0.0%	68th	125.6%
Imports from Poland (A\$m):	509	0.2%	45th	32.8%
Total trade (exports + imports) (A\$m):	572	0.1%	50th	39.1%

Major Australian exports, 2012 (A\$m):		Major Australian imports, 2012 (A\$m):	
Coal	35	Medicaments (incl veterinary)	42
Manganese ores & concentrates	5	Goods vehicles	41
Medicaments (incl veterinary)	3	Passenger motor vehicles	34
Alcoholic beverages	2	Telecom equipment & parts	32

Australia's trade in services with Poland, 2012:	Total share:	
Exports of services to Poland (A\$m):	na	na
Imports of services from Poland (A\$m):	na	na

Australia's investment relationship with Poland, 2012 (e):		FDI:
Australia's investment in Poland (A\$m):	1,478	np
Poland's investment in Australia (A\$m):	np	np

Poland's global merchandise trade relationships:

Poland's principal export destinations, 2012:		Poland's principal import sources, 2012:			
1	Germany	25.1%	1	Germany	26.0%
2	United Kingdom	6.7%	2	Russian Federation	14.1%
3	Czech Republic	6.3%	3	Netherlands	5.6%
42	Australia	0.3%	53	Australia	0.1%