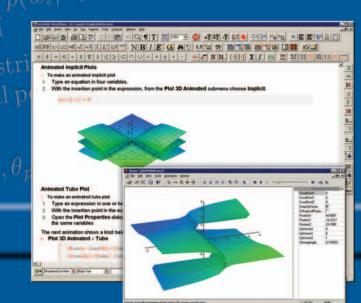
PROGRAM Book

JSM2005 August 7-11

Using Our Discipline to Enhance Human Welfare

sponsored by:

The American Statistical Association Institute of Mathematical Statistics International Biometrics Society Eastern North American Region Western North American Region Statistical Society of Canada



 $\frac{1}{2v}(w_t - \ln f(y_{t-1}, v_1))$

imates are those values $(., \theta_p, v)$, or equivalently $(., \theta_p, v)$, and $(., \theta_p, v)$, or equivalently $(., \theta_p, v)$, and $(., \theta_p, v)$, or equivalently $(., \theta_p, v)$, and $(., \theta_p, v)$, or equivalently $(., \theta_p, v)$, equivalently $(., \theta_p, v)$, or equivalently $(., \theta_p, v)$, equivalently $(., \theta_p, v)$

$$)-rac{q}{2}\ln v-rac{1}{2v}\sum_{t=1}^{q}r_{t}^{2}\left(0
ight)$$

$$heta_1, \dots, heta_p) = \ln\left(rac{f(y_t)}{f(y_t)}\right)$$

$$(1,\ldots, heta_p)\,\partial_{ heta_i}r_t\,(heta_1,\ldots, heta_p)$$

 $\sum_{k=1}^{q} r_t^2 \left(heta_1, \ldots, heta_p^{\mathsf{Visit}} ext{ us at Booth 312}
ight)$

Scientific WorkPlace

Mathematical Word Processing * ${\rm LAT}_{E}X$ Typesetting * Computer Algebra

Animate, Rotate, Zoom, and Fly

New in Version 5.5

- Compute and plot using the MuPAD 3 computer algebra engine
- Animate 2D and 3D plots using MuPAD's VCAM
- Rotate, move, zoom in and out, and fly through 3D plots with new OpenGL* 3D graphics
- Label 2D and 3D plots so that the label moves when you rotate or zoom a plot
- Import LATEX files produced by other programs
- Use many new LATEX packages
- Get help from the new, extensive troubleshooting section of *Typesetting* Documents with Scientific WorkPlace and Scientific Word, Third Edition

The Gold Standard for Mathematical Publishing

Scientific WorkPlace 5.5 makes writing, sharing, and doing mathematics easier. You compose and edit your documents directly on the screen, without having to think in a programming language. A click of a button allows you to typeset your documents in LATEX. You choose to print with or without LATEX typesetting, or publish on the web. *Scientific WorkPlace* enables both professionals and support staff to produce stunning books and articles.






Scientific Word contains the same features as Scientific WorkPlace, without the computer algebra system.

Visit our website for free trial versions of all our products: www.mackichan.com/jsm Email: info@mackichan.com • Toll-free: 877-724-9673 • Fax: 360-394-6039

12------

Table of Contents



Committees 2005 Program Committee	2
Advisory Committee on Continuing Education The ASA Continuing Education Department	2
The ASA Meetings Department	2
Local Assistance Committee	2
Association Officers The ASA	3
SSC	З
ENAR WNAR	4 5
IMS	5
General Information	
Convention Center Floor Plans, Hotel Maps, and Meeting Room Locations	6
Minneapolis, Minnesota, Housing Maps	12
JSM Registration Area Floor Plan While at JSM	14 15
Meetings and Sessions	16
Before Leaving JSM Hours of Operation	18 20
Keynote Speakers and Special Lectures	23
Continuing Education at a Glance	25
Career Placement	
Floor Plan	27
Employers Listing	27
Exhibits	28
Exhibitors Listing by Booth Exhibit Hall Floor Plan	20 29
Alphabetical Listing of Exhibitors Who's Who in the Exhibit Hall	30 31
	01
General Program Schedule Thursday, August 4 – Sunday, August 7	41
Monday. August 8	69
Tuesday, August 9 Wednesday, August 10	111 155
Thursday, August 11	195
Index of JSM Participants	219
Index of Continuing Education Instructors Advertising Index	240 240
	2.0

Photo credits are listed on page 178

COMMITTEES JSM 2005 Program Committee



Daniel F. Heitian JSM Program Chair University of Pennsylvania



Naisyin Wang International Biometric Society (ENAR) Texas A&M University

Robert Weiss International Biometric Society (WNAR) UCLA



David Madigan Institute of Mathematical Statistics (Invited) Rutgers, The State University of New Jersey



Dave Higdon Institute of Mathematical Statistics (Contributed) Los Alamos National Laboratory



John E. Kolassa General Methodology Rutgers, The State University of New Jersey

Bristol-Myers Squibb

Section on Statistical

Education

Cal Poly University

Therese A. Stukel

Section on Health Policy

Statistics

Institute for Clinical

Evaluative Sciences

Michael R. Elliott General Methodology University of Pennsylvania



Radu Craiu Statistical Society of Canada (SSC) University of Toronto



Ying Kuen (Ken) Cheung Invited and Contributed Posters Columbia University



Susan P. Holmes Statistical Computing Section Stanford University



Robert H. Lyles Section on Epidemiology Emory University



and Budget

Angela M. Dean

Section on Physical &

Engineering Sciences

The Ohio State University

Winston Anston

Richards

The ASA Council of

Chapters

Harrisburg

Ming-Hui Chen

Section on Bayesian

Statistics

University of Connecticut

Susan McGorray

Section on Statistical

Consulting

University of Florida





Jennifer H. Van Mullekom Section on Quality & Productivity



Section on Survey Research Methods



Margo J. Anderson The ASA Committee on Committees University of Wisconsin-Milwaukee Penn State University at



Eva Petkova **Biometrics Section** Columbia University



Wendy Martinez Section on Statistics in Defense and National Security Office of Naval Research



Daniel J. Rope Section on Statistical Graphics SPSS Inc.

Dupont Engineering Tech



Rachel M. Hartner Patrick G. Arbogast NORC

Advisory Committee on Continuing Education

Nandini Kannan, Chair The University of Texas

Charles Yun Tan Merck & Co., Inc.

Katherine T. Halvorsen Smith College

Gordon J. Johnston SAS Institute Inc.

Eileen C. King Procter & Gamble

Andv Mauromoustakos University of Arkansas

Leonard Oppenheimer Eisai Medical Research Inc.

Estelle **Russek-Cohen** U.S. Food and Drug Administration

Clvde Tucker Bureau of Labor Statistics

Susan J. Devlin The Artemis Group

ASA Continuing **Education**

Madge Haven Education Manager

2 * JSM 2005

Rick Peterson Education Coordinator ASA **Meetings** Elaine L. Powell,

CMP Assistant Director of Meetings

Kathleen Wert Meetings Planner

Margarita E. Navas Meetings Planner

Local Assistance **Committee**

Sarah Kogut, Chair W.L. Gore & Associates, Inc.

Ansu Chatterjie University of Minnesota

Jon Coltz General Mills, Inc.

Lynn Eberly University of Minnesota

Fred Hulting General Mills, Inc.

Stan Lipovetsky GfK Custom Research Inc.

An Liu **3M Pharmaceuticals**

Peihua Qiu University of Minnesota

Zengri Wang Medtronic





Renee H. Miller Social Statistics Section Energy Information

Florida State University





Section on Statistics in Sports

Jerome P. Reiter

Myles Hollander

Section on Nonparametric

Statistics



Administration

Karen McGaughey Dale L. Zimmerman Section on Statistics and the Environment







Kannan Natarajan Esfandiar Maasoumi Biopharmaceutical Section Business & Economics Statistics Section

University of Iowa

Wendy Moe

Section on Statistics in

Marketing



2005 ASSOCIATION OFFICERS

American Statistical Association

President Fritz J. Scheuren

President-Elect Sallie Keller-McNulty

Past President Bradley Efron

Vice Presidents George W. Cobb Daniel Kaspryzk Joyce C. Niland

Secretary William B. Smith

Treasurer Sastry G. Pantula

Council of Chapters Representatives Joan S. Chmiel Cynthia Z. F. Clark June Morita

Council of Sections Representatives Thomas J. Boardman Ralph G. O'Brien Nathaniel Schenker

Publications Representative Karen Kafadar

International Representative **Denise Lievesley**

Editors, Journal of the American Statistical Association

Coordinating and Applications and Case Studies: Mark S. Kaiser

Theory and Methods: Francisco J. Samaniego

Review: Francisco J. Samaniego

Editor, *The American Statistician* James H. Albert

Editor, CHANCE Michael Lavine

Editors, Current Index of Statistics

Abstracting: George Styan Database: David James

Editor, Journal of Agricultural, Biological, and Environmental Statistics Byron J. T. Morgan

Editor, Journal of Business & Economic Statistics **Torben G. Andersen**

Editor, Journal of Computational and Graphical Statistics **Luke Tierney** Editor, Journal of Educational and Behavioral Statistics David M. Thissen

Editor, STATS: The Magazine for Students of Statistics Paul J. Fields

Editor, *Technometrics* William I. Notz

Editor, Amstat Online Michael Conlon

Editor, *Journal of Statistics Education* **W. Robert Stephenson**

Editor, ASA/SIAM Book Series Robert N. Rodriguez

Council of Chapters Chair Thomas P. Capizzi

Council of Sections Chair **E. Jacquelin Dietz**

Business Office:

William B. Smith, Executive Director American Statistical Association 1429 Duke Street Alexandria, VA 22314-3415 Phone: (703) 684-1221 Fax: (703) 684-2037 Email: *asainfo@amstat.org* Web site: *www.amstat.org*

Statistical Society of Canada Executive 2005–2006

President David Binder

President-Elect Charmaine Dean

Past President Nancy Reid Secretary Penny Brasher

Treasurer Edward Chen

Public Relations Officer Jock Mackay

Business Office:

Statistical Society of Canada 577 King Edward Avenue Ottawa, ON, Canada K1N 6N5 Phone: (613) 562-5320 Fax: (613) 565-6774 Email: *info@ssc.ca* Web site: *www.ssc.ca*

International Biometric Society-Eastern North American Region January-December 2005

President Peter B. Imrey

Past President Marie Davidian

President-Elect Jane Pendergast

Secretary (2005–2006) Lance Waller

Treasurer (2004–2005) Joanna Shih

Regional Committee (RECOM)

President (Chair): Peter B. Imrey

Six members (*elected to three-year terms*):

Regional Advisory Board (RAB) Chair **Stacy Lindborg**

2003–2005 Stephen George Roderick Little

2004–2006 Bruce Craig Amita Manatunga

2005–2007 Gregory Campbell Naisyin Wang

Regional Members of the Council of the International Biometric Society: Marie Davidian, Walter W. Piegorsch, Ron Brookmeyer, Louise Ryan, Janet Wittes

Appointed Members of the RAB (*three-year terms*) Chair **Stacy Lindborg**

2003–2005 Scarlett Bellamy, Christopher R. Bilder, DuBois Bowman, James J. Chen, Michael Daniels, Francesca Dominici, Montserrat Fuentes, Stacy Lindborg, Brian D. Marx, Alicia Y. Toledano

2004-2006

Hongshik Ahn, Brent Coull, Debashis Ghosh, Amy Herring, Tom Loughin, Jared Lunceford, Jeffrey Morris, Kerrie Nelson, Frank Roesch, Helen Zhang

2005-2007

Barbara Bailey, Sudipto Banerjee, Jason Conner, Todd Durham, Kirk Easley, Abie Ekangaki, Deborah Ingram, Xuejen Peng, James Rosenberger, Maura Stokes

Programs

2005 Joint Statistical Meeting **Naisyin Wang**

2006 Joint Statistical Meeting **Brent Coull**

2005 Spring Meeting—Austin, Texas Program Chair: **A. John Bailer** Program Co-Chair: **Maura Stokes**

2006 Spring Meeting— New Orleans, Louisiana Local Arrangements Chairs: Julia Volanfuva and Brian Marx Local Arrangements Co-Chair: Todd Nick Program Chair: Montserrat Fuentes Program Co-Chair: José Pinheiro

Biometrics Editors Lawrence Freedman, Mike Kenward, and Xihong Lin

Biometric Bulletin Editor **Urania Dafne**

ENAR Correspondent for the *Biometric Bulletin* **Roslyn Stone**

ENAR Executive Director **Kathy Hoskins**

International Biometric Society Business Manager **Claire Shanley**

Committee of Presidents of Statistical Societies (COPSS) ENAR Representatives President: **Peter B. Imrey** Past President: **Marie Davidian** President-Elect: **Jane Pendergast**

ENAR Standing/Continuing Committee Chairs Nominating: **Marie Davidian** Sponsorship: **Frank Shen** Information Technology Oversight (ITOC): **Bonnie La Fleur**

American Association for the Advancement of Science (Joint with WNAR) Terms through February 22, 2005

Section E, Geology and Geography: **Stephen Rathbun**

Section G, Biological Sciences: **Geof Givens**

Section N, Medical Sciences: Joan Hilton

Section O, Agriculture: Kenneth Portier

Section U, Statistics Mary Foulkes

National Institute of Statistical Sciences (ENAR President is also an ex-officio member) Board of Trustees Member: **Peter B. Imrey**

Business Office:

ENAR

12100 Sunset Hills Road, Suite 130 Reston, VA 20190 Phone: (703) 234-4130 Fax: (703) 435-4390 Email: *enar@enar.org* Web site: *www.enar.org*

2005 ASSOCIATION OFFICERS

International Biometric Society-Western North American Region

President Chris Drake

President-Elect Christine McLaren

Past President Wesley Johnson

Secretary David Yanez

Treasurer Kenneth Kopecky Program Coordinator Weng Kee Wong

Representatives At-Large 2005–2007: **Todd Alonzo, Barbra Richardson** 2004–2006: **Ken Burnham, Sandrine Dudoit** 2003–2005: **Stephanie Monks, Lang Wu**

IBS Council Representatives John Neuhaus, Christine McLaren

Business Office:

WNAR Membership Services Cancer Research and Biostatistics 1730 Minor Avenue, Suite 1900 Seattle, WA 98101-1468 Email: wnar@crab.org Web site: www.wnar.org

Institute of Mathematical Statistics

Executive Committee

President Louis H. Y. Chen

President-Elect Thomas G. Kurtz

Past President Terry Speed

Program Secretary Andrew Nobel

Executive Secretary Alicia Carriquiry

Treasurer Jiayang Sun

Editors

Editor, *The Annals of Applied Probability* **Robert Adler**

Editor, *The Annals of Probability* **Steve Lalley**

Editors, *The Annals of Statistics* Morris L. Eaton Jianqing Fan Executive Editor, *Statistical Science* **Ed George**

Editor, IMS Bulletin Bernard Silverman

Editor, *Lecture Notes-Monograph Series* **Richard Vitale**

Editor, IMS Web Site Hemant Ishwaran

Managing Editor, *Statistics* **Paul Shaman**

Managing Editor, *Probability* Michael Phelan

Editor, *Electronic Journal of Probability* **J. Theodore Cox**

Editor, Electronic Communications in Probability Martin Barlow

Managing Editor, *Electronic Probability Journals* **Zhenqing Q. Chen**

Council

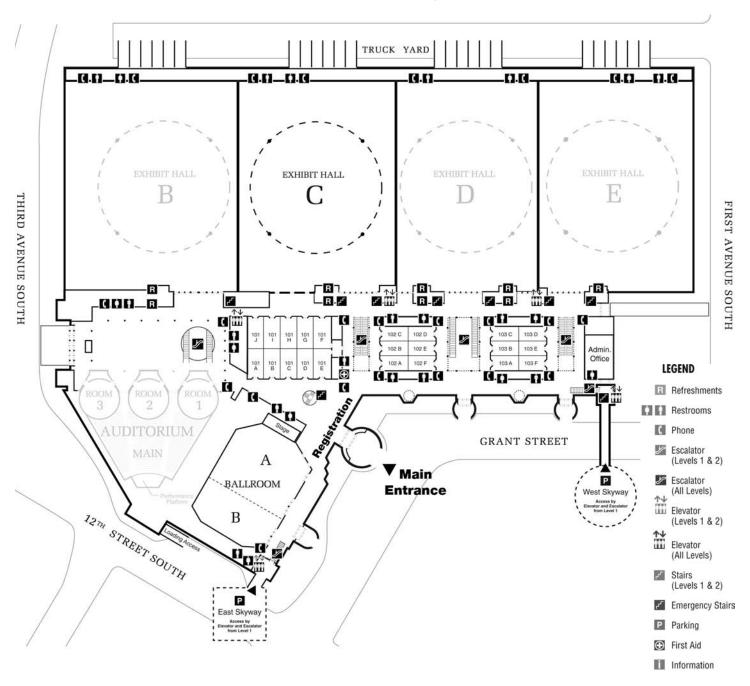
Alan Karr	2005
J. Steve Marron	2005
Per Mykland	2005
David W. Scott	2005
Jane-Ling Wang	2005
Richard Gill	2006
Hans R. Künsch	2006
Christian P. Robert	2006
Ruth J. Williams	2006
Susan Holmes	2007
Nancy Flournoy	2007
Erwin Bolthausen	2007
Michael Steele	2007
Xuming He	2007

Business Office:

Elyse R. Gustafson, Executive Director P.O. Box 22718 Beachwood, OH 44122 Phone: (216) 295-2340 Fax: (216) 295-5661 Email: *ims@imstat.org* Web site: *www.imstat.org*

MINNEAPOLIS CONVENTION CENTER-LEVEL ONE

JSM Registration Area; General Sessions (Ballroom A); Roundtables (Ballroom B); EXPO 2005 and Career Placement Service (Hall C); Meeting Rooms 101 A–J, 102 A–F, 103 A–F;

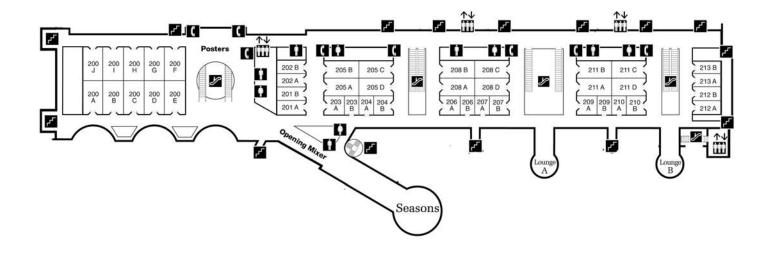


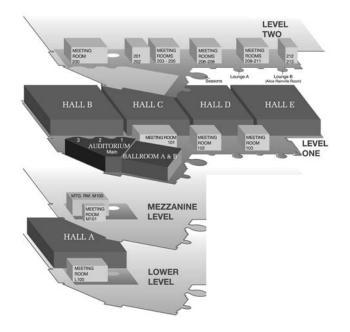
Meeting Rooms

Meeting rooms are labeled with "letters," designating in which facility the room is located: Minneapolis Convention Center = **"MCC"** Hilton Minneapolis Hotel = **"H"** Hyatt Regency Minneapolis = **"HY"**

MINNEAPOLIS CONVENTION CENTER-LEVEL TWO

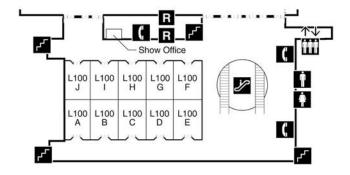
Meeting Rooms 200 A–J, 201 A–B, 202 A–B, 203 A–B, 204 A–B, 205 A-D, 206 A–B, 207 A–B, 208 A-D, 209 A-B, 210 A-B, 211 A-D, 212 A-B, 213 A-B; Poster Session; Opening Mixer





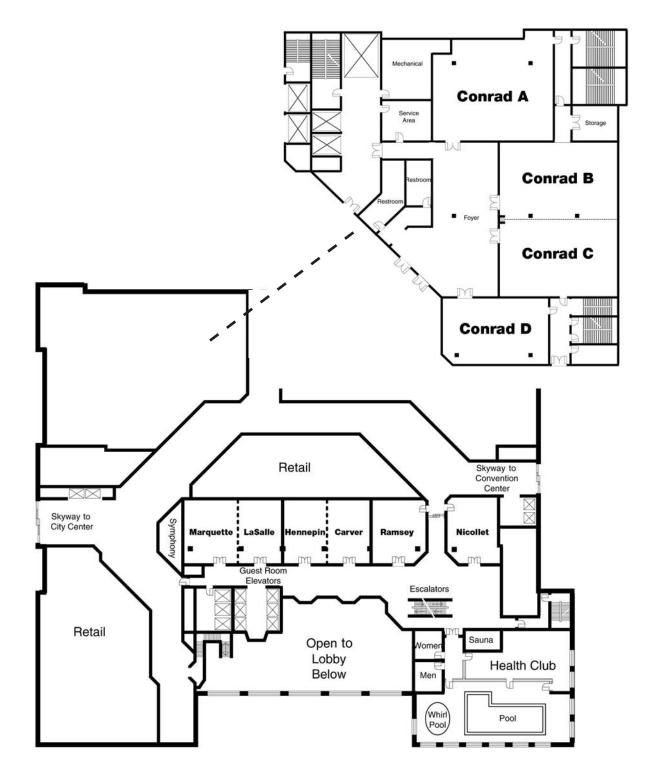
MINNEAPOLIS CONVENTION CENTER-LOWER LEVEL

Meeting Rooms L100 A–J, Continuing Education Courses, Computer Technology Workshops



HILTON MINNEAPOLIS-2nd FLOOR

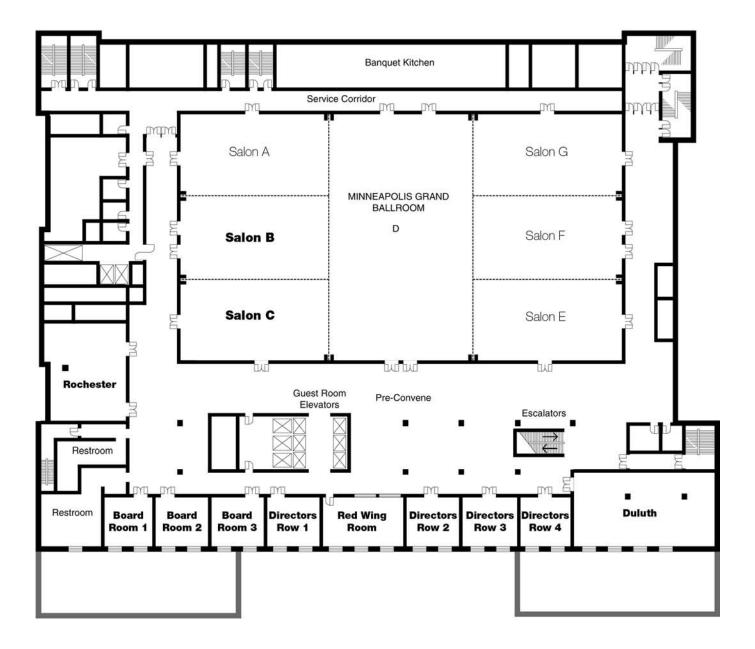
Carver, Hennepin, LaSalle, Marquette, Nicollet, Ramsey, Conrad Rooms (Conrad A,B,C,D)



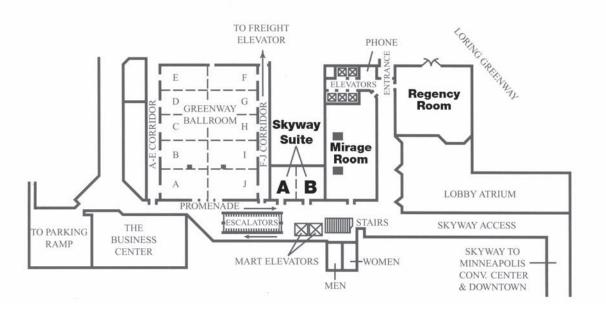
MEETING ROOM LOCATIONS

HILTON MINNEAPOLIS—3rd FLOOR

Board Rooms 1-3, Directors Row 1-4, Red Wing Room, Duluth, Rochester, Salon B, Salon C



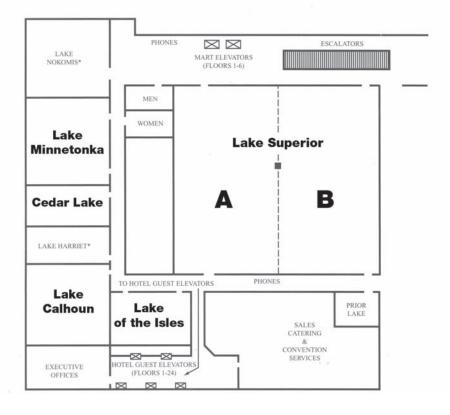
HYATT REGENCY MINNEAPOLIS—SECOND LEVEL



Skyway Suite A & B, Mirage Room, Regency Room

HYATT REGENCY MINNEAPOLIS - FIFTH LEVEL

Lake Suites Conference Center: Lake of the Isles, Lake Calhoun, Cedar Lake, Lake Minnetonka, Lake Superior A & B



American Statistical Association **OPENMEETING**

Fritz J. Scheuren, ASA President

Sunday, August 7, 2005, 6:00 p.m. Minneapolis Convention Center, Room 102 A

Find out what your Association is doing!

Come to the open meeting, meet your officers, hear about the following items (among others) and voice your opinions about the ASA:

- ✓ 2005 Board task force feedback
- Update on ASA finances
- ✓ New trends in statistical research
- ✓ ASA international outreach
- ✓ ASA public policy initiatives
- ✓ ASA building
- ✓ Response to 2004 Open Meeting queries

Please plan to attend and lend your voice to the discussion of important issues affecting the future of the ASA.



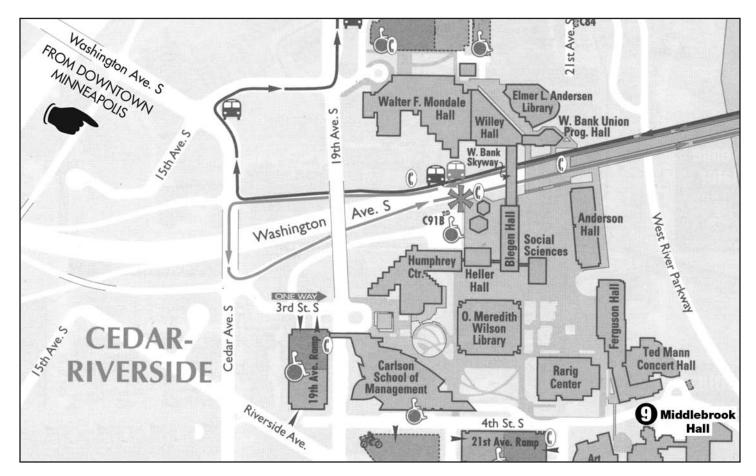
HOUSING MAPS/HOTEL LISTINGS

- **1** Hilton Minneapolis 1001 Marquette Avenue COC/COS, committee, and social activities
- **2** Hyatt Regency Minneapolis 1300 Nicollet Mall *Committee and social activities*
- **3** Millennium Hotel Minneapolis 1313 Nicollet Mall No scheduled activities
- **4** Marriott City Center 30 South Seventh Street *No scheduled activities*
- **5** Holiday Inn Express Hotel & Suites 225 South Eleventh Street *No scheduled activities*

- **6** Radisson Plaza Hotel Minneapolis 35 South Seventh Street *No scheduled activities*
- **7 Crowne Plaza Northstar Hotel** 618 Second Avenue South *No scheduled activities*
- 8 Embassy Suites Minneapolis–Downtown 425 South 7th Street No scheduled activities

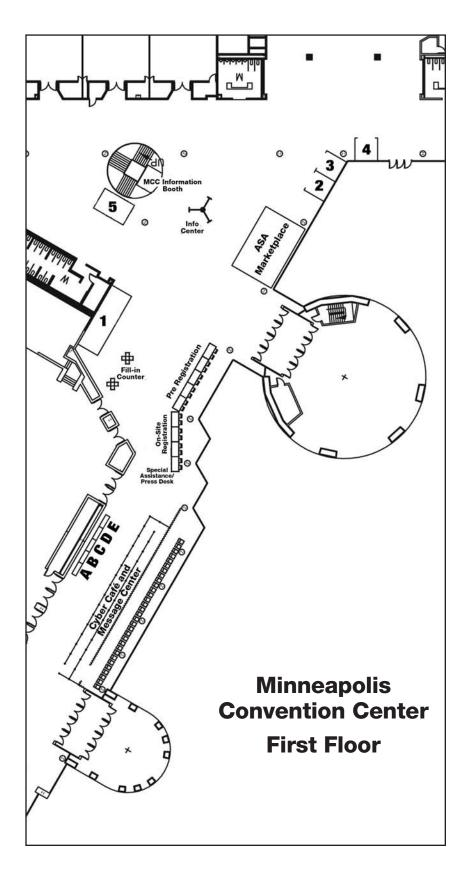
Radisson Hotel Metrodome 615 SE Washington Avenue No scheduled activities (not pictured on map)

9 University of Minnesota, Middlebrook Hall
 412 22nd Avenue South
 (see map below)



JSM Registration Area and Society Booths

- 1. ASA Communities Booth
- 2. Institute of Mathematical Statistics (IMS)
- 3. Eastern North American Region of the International Biometric Society (ENAR)
- 4. International Statistical Institute (ISI)
- 5. Minneapolis Restaurant Reservations/Information Desk
- A. Gay and Lesbian Concerns in Statistics Committee
- B. Federal Committee on Statistical Methodologies
- C. The Caucus for Women in Statistics
- D. International Indian Statistical Association
- E. International Chinese Statistical Association



Emergency Telephone Messages

The general conference telephone number is **(612) 335-6860**. This will connect you to the JSM Special Assistance and Press Desk and should be used for emergency purposes only. Emergency messages will be posted in the electronic JSM Message Center, located in the registration area at the Minneapolis Convention Center. All other calls or messages should be left on the attendee's guestroom voice mail.

Convention Hotels

The main phone numbers for the convention hotels are:

Hilton Minneapolis	(612) 376-1000
Hyatt Regency Minneapolis	(612) 370-1234
Millennium Hotel Minneapolis	(612) 332-6000
Marriott City Center	(612) 349-4000
Holiday Inn Express Hotel & Suites	(612) 341-3300
Radisson Plaza Hotel Minneapolis	(612) 339-4900
Crowne Plaza Northstar Hotel	(612) 338-2288
Embassy Suites Minneapolis–Downtown	(612) 333-3111
Radisson Hotel Metrodome	(612) 379-8888
University of Minnesota, Middlebrook Hall	(612) 625-0536

Assistance for the Disabled

If you have a disability that may impede your participation, please contact a staff member at the Special Assistance and Press Desk on the First Level of the Minneapolis Convention Center.

Child Care

Nanny Professionals will provide child care at JSM. Nannies will come directly to your hotel room; the rate is \$13 per hour for the first one or two children, increasing \$1 per hour up to five children. After five children, a second nanny will be needed. In addition, there is a \$10 mileage fee plus parking. There is a minimum of five hours during the day and four hours in the evening. Nanny Professionals has served the Twin Cities at major hotels and the convention center since 1984. Visit their web site at *www.nannyprofessionals.com* or contact them directly by phone, (651) 221-0587, or email, *nannypro@bevcomm.net*, for more information.

The Caucus for Women in Statistics will provide a subsidy toward three hours of babysitting per family for up to 14 families. If you are interested, please contact Julia Bienias, president of The Caucus for Women in Statistics, at *jbienias@rush.edu*.

Electronic Devices

Please turn off all cell phones, pagers, and other electronic devices before attending any JSM session. These devices cause interference with the audiovisual equipment and are a distraction to the session speaker and attendees.

No Smoking Policy

For the comfort and health of all attendees, smoking is not permitted at any JSM function. This includes plenary sessions, concurrent sessions, workshops, luncheons, and receptions (unless the event is outdoors).

Photographs and Videotaping

Taking photographs or using video equipment in any session or at any JSM event is prohibited; violators will be asked to leave. This is a disruption for the speakers, a distraction for the audience, and an infringement on intellectual property rights. Only the official JSM photographer will be authorized to take photographs.

Recycling at JSM

Your participation can make the difference. You may help by making use of the Towel and Linen Programs in use at the area hotels. Also, simply change the option from print to not print at the Cyber Café and Message Center to help us continue our efforts to conserve. Please note, area hotels and the convention center do sort items for recycling. If you have additional questions, please stop by the Special Assistance and Press Desk in the Minneapolis Convention Center registration area.



Invited Poster Session

MCC - Level Two, Lobby B

Invited posters will be showcased Sunday, August 7, from 4:00 p.m. to 5:50 p.m. The session is designed for the display of state-of-theart statistical technology. Details are available in the general program schedule. Authors are assigned a poster board corresponding to the number in the program and will remain for the allotted time.

Poster Sessions

MCC - Level Two, Lobby B

Regular and Topic Contributed Poster Sessions are held Sunday from 8:00 p.m. to 9:50 p.m. and Monday and Tuesday from 10:30 a.m. to 12:20 p.m. and 2 p.m. to 3:50 p.m. These sessions are designed for the display of graphical materials, charts, printouts, etc., rather than the text of the paper. Details are available in the general program schedule. Authors are assigned a poster board corresponding to the number in the program and will remain for the allotted time.



Introductory Overview Lectures

The Introductory Overview Lectures are a series of talks on a variety of topics. No preregistration is necessary, and they are open to all JSM registrants. If you have suggestions for next year, please contact 2006 JSM Program Chair Lisa LaVange at *llavange@inspirepharm.com*.

Sunday, August 7

4:00 p.m.–5:50 p.m.	MCC-200ABC
Session 37	

Introductory Overview Lecture on Visual Data Mining

Monday, August 8

10:30 a.m.-12:20 p.m.MCC-200ABCSession 110Introductory Overview Lecture on Multivariate Probability DensityEstimation

Tuesday, August 9

8:30 a.m.–10:20 a.m. Session 203 MCC-200ABC

MCC-200ABC

Introductory Overview Lecture on Data Confidentiality

Wednesday, August 10

8:30 a.m.–10:20 a.m. Session 334 Introductory Overview Lecture on

Introductory Overview Lecture on Recurrent Events Data Analysis for Applications

Thursday, August 11

8:30 a.m.–10:20 a.m. Session 460 MCC-L100G

MCC-200ABC

MCC-200ABC

Introductory Overview Lecture on Objective Bayesian Inference

Late-breaking Sessions

The JSM partner societies recently approved two additional session slots for special invited Late-Breaking Sessions to cover important topics that might emerge close in time to each JSM. This is an exciting addition to the JSM program, most of which is organized well in advance.

Monday, August 8

2:00 p.m.–3:50 p.m. Session 164 Late-Breaking Session 1—Bias in Exit Polls

Wednesday, August 10 10:30 a.m.-12:20 p.m.

10:30 a.m.–**12:20 p.m** Session 371

Late-Breaking Session 2—The COX-2 Inhibitors Story: What Do (Should) We Know and When Do (Should) We Know It—And What Should We Do about It?

MEETINGS AND SESSIONS

Business and Committee Meetings

All meetings are open unless shown as "closed" or "by invitation only." Section business meetings are open to all, and members are urged to attend. Business meetings of the ASA Sections provide the opportunity to give suggestions on Section business.

Opening Mixer, MCC-Seasons and Bridge

Sunday, August 7, 8:00 p.m.-10:30 p.m.

Don't miss your chance to get JSM 2005 off to a great start and enjoy refreshments with your colleagues. New this year, an assortment of contributed posters will be on display during the mixer. We will see you there!

JSM First-Time Attendee Orientation and

Reception, MCC-L100 F Sunday, August 7, 6:00 p.m.–7:30 p.m.

Learn more about how to get the most out of your first JSM experience, meet new people, and network.

Student Mixer, H-Conrad A

Monday, August 8, 6:00 p.m.-7:00 p.m.

Student registrants can enjoy refreshments, meet their peers, and make plans for local events and outings at this mixer. The 2005 Student Mixer is sponsored by the ASA Committee on Membership Retention and Recruitment. A number of door prizes will be given away. Students, you don't want to miss it!

The ASA Longtime Member Reception,

H-Conrad B Monday, August 8, 6:30 p.m.–7:30 p.m.

If you joined the ASA 35 or more years ago, the American Statistical Association would like to thank you for your longtime support. The reception is sponsored by the ASA Membership Committee.

Society Business Meetings

You are encouraged to attend your society business meetings, if held during JSM. This is your chance to give your input to the officers and other members of your society.

American Statistical Association Sunday, August 7, 6:00 p.m.–7:30 p.m.	MCC-102A
Statistical Society of Canada Monday, August 8, 5:00 p.m.–7:00 p.m.	HY-Regency
International Biometric Society, ENAR Business Meeting Tuesday, August 9, 5:30 p.m.–7:30 p.m.	MCC-103A
IMS Business Meeting Tuesday, August 9, 12:30 p.m.–1:30 p.m.	MCC-102A



ACCESS Professional Resources with the American Statistical Association

MEMBERS ENJOY:

A SUBSCRIPTION to Amstat News, the ASA's monthly membership magazine, full of upcoming events and job opportunities.

NETWORKING through the ASA's regional Chapters and special-interest Sections.

MEMBERS-ONLY FEATURES of the ASA JobWeb at *http://jobs.amstat.org/*, including "Post Your Resume" and "Notify Me!"

OPPORTUNITIES to expand career horizons with the ASA's Career Placement Service at the Joint Statistical Meetings.

DISCOUNTED registration fees for the annual Joint Statistical Meetings and Continuing Education Courses.

ONLINE ACCESS to the Current Index to Statistics (CIS), a bibliographic index to publications in statistics and related fields.

ASA Membership Exhibit Booth Hours

MCC - Hall E, Booth 700	
Sunday, August 7	1:00 p.m6:00 p.m.
Monday, August 8	9:00 a.m.–6:00 p.m.
Tuesday, August 9	9:00 a.m.–6:00 p.m.
Wednesday, August 10	9:00 a.m2:00 p.m.

Become a MEMBER of ASA—join at the ASA Communities Booth and save \$15 on your first year!

Most membership categories include a subscription to Amstat News. Student members also receive STATS: The Magazine for Students of Statistics. All members receive discounts on ASA publications, meetings, and educational programs. For information regarding your benefits, including how to subscribe to additional publications or register for ASA meetings, contact customer service at **1 (888) 231-3473** or visit our web site, **www.amstat.org/join.**

visit us at www.amstat.org or call customer service at 1 (888) 231-3473

Recycling Badge Holders

JSM badges and badge holders will be collected for recycling. Please place those you are not reusing in a designated bin at the registration area.

2005 JSM Proceedings

Order your JSM 2005 Proceedings in advance! Order forms also are available at the ASA Membership booths in the JSM Registration Area and in EXPO 2005. CDs will mail in January 2006.

Would you like to publish your presentation in the 2005 Proceedings? Eligibility guidelines and author instructions for JSM 2005 presenters are available at *www.amstat.org/meetings/jsm/*2005. Click the Program tab and select "Proceedings." Submissions must be in electronic format; the submission site opened August 1, 2005.

JSM 2006

The 2006 Joint Statistical Meetings will be held in Seattle, Washington, August 6–10, 2006, at the Washington State Convention & Trade Center. Preliminary information about JSM 2006 can be found at the Seattle Booth #704 in this year's EXPO 2005. The complete listing of the 2006 Program Committee and instructions on the submission of contributed papers appeared in the June issue of *Amstat News*.

If You Are Not a Member...

Information about the American Statistical Association, the Eastern and Western North American Regions of the International Biometric Society, the Institute of Mathematical Statistics, and the Statistical Society of Canada will be available at the society booths located in the registration area and in the Exhibit Hall at the Minneapolis Convention Center. Publications and other materials also will be on display. If you are not a member, pick up an application form today. Each society provides a variety of publications and activities to anyone interested in applied and/or theoretical aspects of statistics. Student memberships are offered at substantially reduced rates.

If you are not already a member of the ASA, join now and receive \$15 off a one-year ASA membership. This offer is not applicable to student, senior, or discounted memberships. Return your completed application and payment of \$70 to the ASA Membership Booth by Thursday, August 11, at 10 a.m. to receive your discount. Make an investment in your career and begin enjoying all membership benefits right away by joining today!



ASA Communities Booth Hours

MCC - Level 1, Registration Lobby

Saturday, August 6	7:00 a.m.–6:00 p.m.
Sunday, August 7	7:00 a.m8:30 p.m.
Monday, August 8	7:30 a.m6:00 p.m.
Tuesday, August 9	7:30 a.m4:30 p.m.
Wednesday, August 10	7:30 a.m4:30 p.m.
Thursday, August 11	7:30 a.m10:30 a.m.

ASA Membership Exhibit Booth Hours

NICC - Hall C, BOOLA 700	
Sunday, August 7	1:00 p.m.–6:00 p.m.
Monday, August 8	9:00 a.m.–6:00 p.m.
Tuesday, August 9	9:00 a.m.–6:00 p.m.
Wednesday, August 10	9:00 a.m.–2:00 p.m.

HOURS OF OPERATION

Registration

All persons attending JSM, including participants in the program, are required to register. Materials for all those who registered in advance are available at the JSM Registration Desk, located on Level One of the Minneapolis Convention Center. You also may add Continuing Education Courses, the Career Placement Service, tours, guests, or luncheons to your JSM registration at the JSM Registration Desk. Onsite career placement applicants are required to register. Hours of operation:

Saturday, August 6	7:00 a.m6:00 p.m.
Sunday, August 7	7:00 a.m8:30 p.m.
Monday, August 8	7:30 a.m6:00 p.m.
Tuesday, August 9	7:30 a.m4:30 p.m.
Wednesday, August 10	7:30 a.m4:30 p.m.
Thursday, August 11	7:30 a.m10:30 a.m.

JSM registration includes the Program and Abstract books, access to the Exhibit Hall, admission to the Sunday night Opening Mixer (dry snacks, beer, and soft drinks), the Monday evening Student Mixer (students only), and the Informal Dance Party on Tuesday evening (dancing, dry snacks, and cash bar). If you did not purchase luncheon tickets with your advance registration, ask at the JSM Registration Desk for availability. Limited seating is still available for some luncheons. Tickets will be sold until 2 p.m. on the day prior to the scheduled luncheon. NOTE: No onsite Kosher or Heart Healthy meal tickets will be available.

ASA Continuing Education (CE) Courses

Courses will be held in meeting rooms at the Minneapolis Convention Center. For room assignments, please review the general program or visit the Special Assistance and Press Desk on Level One of the Minneapolis Convention Center.

Onsite CE Registration: Go to the JSM Registration Desk, located on Level One of the Minneapolis Convention Center. Availability may be limited. Textbooks will not be available.

Speaker Work Rooms

There will be two Speaker Work Rooms this year, both at the Minneapolis Convention Center on Level Two in Rooms 204A and 204B. Hours of operation:

Saturday, August 6	7:00 a.m6:00 p.m.
Sunday, August 7	7:00 a.m6:00 p.m.
Monday, August 8	7:00 a.m.–6:00 p.m.
Tuesday, August 9	7:00 a.m.–6:00 p.m.
Wednesday, August 10	7:00 a.m6:00 p.m.
Thursday, August 11	7:00 a.m10:30 a.m.

A Speaker Work Room is available for all presenters. There will be two stations available in each room: one with an overhead projector and screen and one with a data projector and screen. To accommodate more than 3,200 presenters, each speaker will be limited to 10 minutes to test the equipment. Please rehearse your verbal presentation in the privacy of your own hotel room to ensure everyone has a chance to test the equipment.

Presenters using laptops for presentations are encouraged to report to the Speaker Work Room for training on how to connect properly to the data projector. Audiovisual technicians will be available to assist with questions or problems.

Career Placement Service MCC-Exhibit Hall C

The JSM 2005 Career Placement Service will be located in the Minneapolis Convention Center, Exhibit Hall C. Hours of operation:

Saturday, August 6 Onsite Registration Only	9:00 a.m.–5:00 p.m.
Sunday, August 7	1:00 p.m.–6:00 p.m.
Full Career Placement Servic	e Open
Monday, August 8	8:00 a.m.–6:00 p.m.
Full Career Placement Servic	e Open
Tuesday, August 9	8:00 a.m.–6:00 p.m.
Full Career Placement Servic	e Open
Wednesday, August 10	8:00 a.m6:00 p.m.

Full Career Placement Service Open (Onsite placement registration closes at Noon)



Visit publishers, software companies, and recruiters. See state-ofthe-art products designed for the statistical community.

Exhibitors Move in and out Information

Exhibitor Move in Only	
Saturday, August 6	8:00 a.m.–5:00 p.m.
Sunday, August 7	8:00 a.m11:00 a.m.
Exhibitor Move out Only Wednesday, August 10	2:00 p.m.–8:00 p.m.
Show Hours of Operation	
Sunday, August 7	1:00 p.m6:00 p.m.
Monday, August 8	9:00 a.m6:00 p.m.
Tuesday, August 9	9:00 a.m6:00 p.m.

 Tuesday, August 9
 9:00 a.m.-6:00 p.m.

 Wednesday, August 10
 9:00 a.m.-2:00 p.m.

HOURS OF OPERATION

Cyber Café and Message Center MCC-Level 1, Registration Lobby

There will be terminals designated in the Message Center for internet access. The Cyber Café and electronic Message Center are for registered JSM attendees and are located in the JSM Registration Area on Level One of the Minneapolis Convention Center. There will NOT be 24-hour access to the Cyber Café and Message Center. To reach an attendee when the Message Center is closed, please call his/her hotel directly. Hours of operation:

Saturday, August 6	7:00 a.m11:00 p.m.
Sunday, August 7	7:00 a.m11:00 p.m.
Monday, August 8	7:00 a.m11:00 p.m.
Tuesday, August 9	7:00 a.m11:00 p.m.
Wednesday, August 10	7:00 a.m11:00 p.m.
Thursday, August 11	7:00 a.m10:30 a.m.

ASA Marketplace MCC-Level 1, Registration Lobby

The ASA Marketplace is your store for JSM and ASA souvenirs. Purchase your official JSM 2005 T-shirt, new shirt designs, great new gifts, and clearance items. Hours of operation:

Saturday, August 6	12:00 p.m5:00 p.m.
Sunday, August 7	9:00 a.m5:00 p.m.
Monday, August 8	9:00 a.m5:00 p.m.
Tuesday, August 9	9:00 a.m5:00 p.m.
Wednesday, August 10	9:00 a.m5:00 p.m.
Thursday, August 11	8:00 a.m10:30 a.m.

Special Assistance and Press Desk MCC-Level 1, Registration Lobby

Information on activities in Minneapolis, Minnesota, local restaurants, attractions, local maps, and organized tours are available at the Special Assistance and Press Desk on Level One of the Minneapolis Convention Center in the JSM Registration area. Hours of operation:

Saturday, August 6	7:00 a.m6:00 p.m.
Sunday, August 7	7:00 a.m8:30 p.m.
Monday, August 8	7:30 a.m6:00 p.m.
Tuesday, August 9	7:30 a.m4:30 p.m.
Wednesday, August 10	7:30 a.m4:30 p.m.
Thursday, August 11	7:30 a.m.–10:30 a.m.



Minneapolis Restaurant Reservations/ Information Desk MCC-Level One, Registration Lobby

The Minneapolis Convention Center will provide a Restaurant Reservations/Information Desk in the main lobby area of the South Building entrance. The desk will provide information on the Minneapolis Convention Center and the city. Attendants also will offer directions; provide maps; and suggest restaurants, local activities, and attractions. Hours of operation:

Saturday, August 6	10:00 a.m.–6:00 p.m.
Sunday, August 7	10:00 a.m.–6:00 p.m.
Monday, August 8	9:00 a.m5:00 p.m.
Tuesday, August 9	9:00 a.m5:00 p.m.
Wednesday, August 10	9:00 a.m5:00 p.m.

First Aid Office MCC-Level 1, Registration Lobby

Sunday, August 7 Monday, August 8 Tuesday, August 9 Wednesday, August 10 Thursday, August 11

2:00 p.m.-10:30 p.m. 8:30 a.m.-6:00 p.m. 8:30 a.m.-6:00 p.m. 8:30 a.m.-6:00 p.m. 8:30 a.m.-12:30 p.m.



Statistical Society of Canada Société Statistique du Canada

Statistical Society of Canada – a long-standing participant in the JSM.


Join us at the **SSC Reception**

Monday, August 8, 5:00 p.m.–7:00 p.m. at the Hyatt Regency in the Regency Room

www.ssc.ca

577 King Edward Avenue, Ottawa, Ontario K1N 6N5 Tel.: (613) 562-5320 • Fax: (613) 565-6774 • email: info@ssc.ca

KEYNOTE SPEAKERS





President's Invited Address – A Bayes/Frequentist Roadmap

Monday, August 8, 4:00 p.m.

Roderick J. Little, University of Michigan

Rod Little is Richard D. Remington Collegiate Professor of Biostatistics and Professor of Statistics at the University of Michigan. He has more than 150 publications, notably on methods for the analysis of data with missing values and model-based survey inference and the application of statistics to diverse scientific areas, including medicine, demography, economics, psychiatry, aging, and the environment. He is interested in federal statistical issues and has served on many National Research Council committees.

IMS Presidential Address – The Poisson Paradigm

Monday, August 8, 8:00 p.m.

Louis H. Y. Chen, National University of Singapore

Louis Chen received his bachelor's degree from the University of Singapore in 1964 and his doctorate from Stanford University in 1971. He is currently the Director of the Institute for Mathematical Sciences at the National University of Singapore, and was President of the Bernoulli Society for Mathematical Statistics and Probability from 1997 to 1999. He works mainly in probability and is best known for his pioneering work in the development of Stein's method in the context of Poisson approximation.

Deming Lecture – Statistics, Quality, and Organizational Excellence Tuesday, August 9, 4:00 p.m.

A. Blanton Godfrey, North Carolina State University

A. Blanton (Blan) Godfrey is Dean and Joseph D. Moore Professor of Textile & Apparel Technology & Management, College of Textiles, North Carolina State University. He has given seminars, consulted, or taught courses in more than 55 countries; his written materials have been translated, collectively, in more than 15 languages; and he has worked with many of the top executives of leading companies throughout the world. His research interests include statistical graphics, quality and productivity management, strategic deployment, mistake proofing, and applied statistics.



The ASA Presidential Address – Statistics: a Rights Discipline

Tuesday, August 9, 8:00 p.m.

Fritz J. Scheuren, University of Chicago

Currently VP Statistics, NORC, University of Chicago, Fritz Scheuren works mainly on sampling issues in applied settings. In recent years, these applications have largely involved human rights matters, both overseas and in the United States. Among other practitioner honors, he has received the Harry Roberts Statistical Advocate Award (from the Chicago ASA Chapter) and the Shiskin Award for Contributions to Economic Statistics (from the National Association of Business Economists and the Washington Statistical Society).



COPSS Fisher Lecture – Dimension Reduction in Regression

Wednesday, August 10, 4:00 p.m.

R. Dennis Cook, University of Minnesota

R. Dennis Cook, Professor of Statistics at the University of Minnesota, will deliver the Fisher Lecture on dimension reduction. The Lectureship honors a leading statistician who has contributed to scientific investigation through the development and promotion of statistical methods. Cook is recognized for his contributions in regression diagnostics and graphics, optimal experimental design, nonlinear modeling, and the design and analysis of aerial surveys for snow geese, deer, wild horses, and moose. His contributions have been seminal, including the introduction of the "Cook's distance" measure of influence.

IMS SPECIAL LECTURES



Neyman Lecture

Sunday, August 7, 4:00 p.m.

David Brillinger, University of California, Berkeley

David Brillinger was born in Toronto, Canada. He obtained a bachelor's degree in pure mathematics from the University of Toronto, and earned both a master's degree and a PhD at Princeton University under the supervision of John W. Tukey. He then completed a post-doctoral assignment at the London School of Economics before returning to Princeton to act as a joint lecturer in mathematics for two years. Next, Dr. Brillinger spent five years as statistics lecturer and reader at the London School of Economics. At the end of 1969, he took a position at the University of California, at Berkeley as professor of statistics and has remained there ever since. Dr. Brillinger also is a member of Technical Staff at Bell Telephone Labs.



Wald Lectures

Tuesday, August 9, 4:00 p.m.; Wednesday, August 10, 10:30 a.m.; and Thursday, August 11, 10:30 a.m.

S. R. Srinivasa Varadhan, New York University

S. R. S. Varadhan received his doctoral degree from the Indian Statistical Institute, Calcutta, India, and has spent almost his entire professional career at the Courant Institute of Mathematical Sciences of New York University. His work covers several areas in probability theory, with connections to analysis and mathematical physics. He is a member of the U.S. National Academy of Sciences and a Fellow of the Royal Society in the United Kingdom.

BRINGING the ASA to Minneapolis

Visit the **ASA Communities Booth** at JSM and learn about the many programs available. Within the ASA Communities Booth, you can get information about:

- SECTIONS-Get information about 22 Sections that encompass several special interests in statistics
- ☆ CHAPTERS Discover the 77 ASA Chapters in 6 Districts covering 3 Regions
- ☆ THE COMMITTEE ON CAREER DEVELOPMENT Providing information to help members of the Association make informed decisions on formulating and meeting their career objectives
- EDUCATION—Pick up brochures on statistics in education such as Adopt-a-School, Poster Competition and Project Competition, Student Teacher Network, AP Statistics, and Beyond AP Statistics.

MCC - Level 1, Registration Lobby

Saturday, August 6	7:00 a.m6:00 p.m.
Sunday, August 7	7:00 a.m.–8:30 p.m.
Monday, August 8	7:30 a.m.–6:00 p.m.
Tuesday, August 9	7:30 a.m4:30 p.m.
Wednesday, August 10	7:30 a.m4:30 p.m.
Thursday, August 11	7:30 a.m10:30 a.m.

And more! Discover the benefits of membership

CONTINUING EDUCATION AT A GLANCE

TIME	COURSE	INSTRUCTOR(S)	COURSE TITLE
Saturday, August 6, 2	2005		
8:00 a.m4:00 p.m.	CE_01C	Terence P. Speed/Benjamin M. Bolstad/ Yee Hwa Jean Yang/James Wettenhall	Analysis of Gene Expression Data (2 days)
8:00 a.m.–4:00 p.m.	CE_02C	Peter Mueller/Jack Lee	Bayesian Clinical Trial Design–Approaches and Implementation
8:00 a.m.–4:00 p.m.	CE_03C	Robert Kohn/Christopher K. Carter	Bayesian Methods for Multivariate Regression: Variable Selection and Covariance
			Selection Models
8:00 a.m.–4:00 p.m.	CE_04C	Hongyu Zhao	Introduction to Statistical Methods in Human Genetics
8:15 a.m.–4:15 p.m.	CE_05C	Terry Therneau	Extending the Cox Model
8:15 a.m.–4:15 p.m.	CE_06C	Steven K. Thompson	Adaptive Sampling
8:15 a.m.–4:15 p.m.	CE_07C	Frank E. Harrell, Jr.	Regression Modeling Strategies

Sunday, August 7, 2005

8:00 a.m4:00 p.m.	CE_01C	Terence P. Speed/Benjamin M. Bolstad/ Yee Hwa Jean Yang/James Wettenhall	Analysis of Gene Expression Data (2 days)
8:00 a.m4:00 p.m.	CE_08C	Scott M. Berry/Donald A. Berry	Adaptive Bayesian Clinical Trials
8:00 a.m.–4:00 p.m.	CE_09C	Allan Donner/Neil Klar	Design and Analysis of Cluster Randomization Trials
8:15 a.m.–4:15 p.m.	CE_10C	Donald B. Rubin/Trivellore E. Raghunathan	Multiple Uses of Multiple Imputation
★ 8:15 a.m.–4:15 p.m.	CE_11C	Geert Verbeke/Geert Molenberghs	Models for Repeated Discrete Data
1:00 p.m.–5:00 p.m.	CE_12C	Tim Hesterberg	Bootstrap Methods and Permutation Tests for Doing and Teaching Statistics

Monday, August 8, 2005

8:00 a.m.–4:00 p.m.	CE_13C	Ralph O'Brien/John Castelloe	Sample-size Analysis for Study Planning
8:00 a.m.–4:00 p.m.	CE_14C	Christy Chuang-Stein/Alex Dmitrienko/	Analysis of Clinical Trials: Theory and Applications
		Geert Molenberghs	
8:15 a.m.–4:15 p.m.	CE_15C	Richard M. Heiberger/Burt Holland	Statistical Analysis and Data Display
8:15 a.m.–4:15 p.m.	CE_16C	Bradley P. Carlin/Sudipto Banerjee/	Hierarchical Modeling and Analysis for Spatial Data
		Alan E. Gelfand	
8:15 a.m.–4:15 p.m.	CE_17C	Peter H. Westfall	Multiple Comparisons and Multiple Tests
8:15 a.m.–4:15 p.m.	CE_18C	Geof H. Givens/Jennifer Hoeting	Computational Statistics: Methods for Optimization and Monte Carlo Integration
1:00 p.m.–5:00 p.m.	CE_19C	Margaret S. Pepe	Statistical Methods for Evaluating Tests and Biomarkers in Medicine
1:00 p.m.–5:00 p.m.	CE_20C	Ingram Olkin	Metaanalysis: Statistical Methods for Combining the Results of Independent Studies

Tuesday, August 9, 2005

8:00 a.m.–Noon	CE_21C	Edward Wegman	Statistical Data Mining
8:00 a.m.–4:00 p.m.	CE_22C	Wayne Nelson	Applied Recurrent Events Data Analysis
8:00 a.m.–4:00 p.m.	CE_23C	Bruno Sansó	Bayesian Inference
8:15 a.m.–4:15 p.m.	CE_24C	Jun S. Liu	Monte Carlo Methods in Bayesian Modeling with Applications to Bioinformatics
8:15 a.m.–4:15 p.m.	CE_25C	Charles S. Davis	Categorical Data Analysis
8:15 a.m.–4:15 p.m.	CE_26C	David Ruppert/Ciprian Crainiceanu	Semiparametric Regression

Wednesday, August 10, 2005

8:00 a.m.–9:45 a.m.	CE_27T	John Castelloe	Power and Sample Size Analysis Using SAS/STAT Software
8:00 a.m.–9:45 a.m.	CE_28T	Dan Steinberg/Mikhael Golovnya	Introduction to CART: Data Mining with Decision Trees
8:00 a.m.–9:45 a.m.	CE_29T	Cyrus R. Mehta	East v4: a Comprehensive Package for Adaptive and Group Sequential Design,
			Interim Monitoring, and Simulation
10:00 a.m.–11:45 a.m.	CE_30T	Oliver Schabenberger	Statistical Analysis with the GLIMMIX Procedure
10:00 a.m.–11:45 a.m.	CE_31T	Dan Steinberg/Mikhael Golovnya	Introduction to MARS: Predictive Modeling with Nonlinear Automated Regression
			Tools
10:00 a.m.–11:45 a.m.	CE_32T	Damir Spisic	Complex Samples in SPSS
1:00 p.m.–2:45 p.m.	CE_33T	Colin (Lin) Chen/Ying Wei	Robust Regression and Quantile Regression Using SAS/STAT Software
1:00 p.m.–2:45 p.m.	CE_34T	Dan Steinberg/Mikhael Golovnya	Advances in Data Mining: Jerome Friedman's MART and Leo Breiman's Random
			Forests
1:00 p.m.–2:45 p.m.	CE_35T	Michael Borenstein/Hannah R. Rothstein	Metaanalysis—New Software for Computing Treatment Effects, Running Analyses,
			and Creating Forest Plots
3:00 p.m.–4:45 p.m.	CE_36T	Sharad Prabhu	Design and Analysis of Experiments Using the ADX Interface in SAS Software
3:00 p.m.–4:45 p.m.	CE_37T	Shawn Harahush	From Software to Solutions in Statistics and Risk Analysis
3:00 p.m.–4:45 p.m.	CE_38T	William F. Finzer/Robin H. Lock	How the Dynamic Manipulation Capabilities of Fathom 2 Can Improve Students'
			Learning Experiences in Intro Stats and Stats II Courses

Seeking a CAREER in STATISTICS?



Are you nearing graduation and wondering about entry-level jobs? Are you an experienced statistics professional interested in career information?

Register for the JSM Career Placement Service!

What can the CAREER PLACEMENT SERVICE do for YOU?

Each year, hundreds of companies, universities, recruiters, and government agencies search for applicants using the JSM Placement Service. At the 2004 JSM in Toronto, employers listed more than 230 positions for qualified statisticians. The JSM Placement Service provided the best opportunity for qualified applicants to meet employers, establish valuable contacts, and learn about organizations employing statisticians.

Career Placement Service BENEFITS

Applicant Reading Area—area for applicants to review binders containing complete job descriptions and contact information for all registered employers

Computerized Message Center – allows applicants and employers to communicate throughout the meeting.

www.amstat.org/meetings/jsm/2005/placement

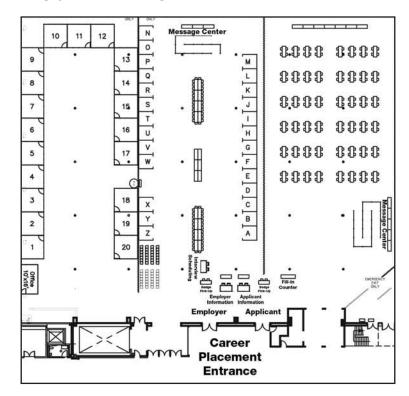
for more information

Organizations Represented at Recent JSM Career Placement Services

Bureau of Labor Statistics • FDA • Centers for Drug Evaluation and Research • PPD University of Maryland • Smith Hanley Associates • UCLA • Eli Lilly • Mayo Clinic **The JSM Career Placement Service** offers a full-service recruiting facility, including online registration, private interview booths, and an onsite computerized message center. Each year, hundreds of qualified applicants look to the JSM Placement Service to begin or further their careers in statistics. If you are an employer with statistical job openings or a statistician looking for a first or new job, the JSM Placement Service is here to help! Please see page 20 for hours of operation.

Employers (+ = Executive Suite Employers)

ACNielsen ◆ Amgen Inc. 🔶 The ASA Australian Graduate School of Management Baruch College, City University of New York Battelle 🔶 Boston Scientific + Bristol-Myers Squibb ◆ Bureau of Labor Statistics Capital One Case Western Reserve University, MetroHealth Medical Center D&B Dupont Eisai Global Clinical Development Eli Lilly and Company + GE Consumer Finance \blacklozenge Genentech + HHS/FDA/CVM/ONADE, HEV-105 IBM T. J. Watson Research Center Insightful Corporation Internal Revenue Service, Statistics of Income Division Johnson & Johnson Family of Companies Kennesaw State University Lawrence Livermore National Laboratory Maritz Research Mayo Clinic, Division of Biostatistics + Medical College of Georgia Merck & Co., Inc. Merck Research Laboratories + Monsanto Company National Opinion Research Center (NORC) at the University of Chicago + Novartis Pharmaceuticals Old Dominion University PPD, Inc. + Pacific Northwest National Laboratory + Proctor & Gamble Quintiles, Inc. + Regulatory & Clinical Research Institute, Inc. Sanofi-Synthélabo Inc., a member of the sanofi-aventis Group ◆ Smith Hanley, LLC Stat-Ease, Inc. Stanford University, Statistics Department



The Cambridge Group, Ltd.

- The Ohio State University, School of Public Health
- Thomas Jefferson University
- U.S. Census Bureau
- U.S. Consumer Product Safety Commission
- U.S. Food and Drug Administration/Center for
 - Devices and Radiological Health +
- U.S. Food and Drug Administration/Center for Drug Evaluation & Research ◆
- University of Denver, Department of Statistics & Operations Tech
- University of Florida, Division of Biostatistics **♦**
- University of Kentucky
- University of Minnesota
- University of Utah, School of Medicine
- University of Wisconsin at Milwaukee
- USDA Center for Veterinary Biologics
- Vanderbilt University
- W. L. Gore & Associates
- Washington University in St. Louis-Biostatistics
- Westat
- Wyeth ✦ Wyeth Pharmaceuticals

404 MedFocus
406 Data Description, Inc.
407COMSYS
408Addison-Wesley
412 Blackwell Publishing
413, 512 SPSS Inc.
414 Amgen Inc.
415EQUBITS
416 Kforce Clinical Research Staffing
417 Novartis Pharmaceuticals
501, 503 Cambridge University Press
504, 505, 506, 507Springer
513U.S. Department of Education-Institute of
Education Sciences (IES)
514, 516 U.S. Census Bureau
515 Minnesota Population Center
517 Bureau of Labor Statistics (BLS)
600 National Center for Health Statistics (NCHS)
601, 603Prentice Hall
602, 604 Pfizer Global Research and Development
605, 607 StatSoft, Inc.
606 Key College Publishing
612 The Cambridge Group Ltd.
613, 615 Biostat, Inc.
614ASA-SIAM Series
616 SIAM-Society for Industrial and Applied Mathematics
617 McGraw-Hill/Irwin
700 American Statistical Association
702 Publishers' Book Display
704 JSM 2006 Seattle
705 Allergan
706
707 ASPE—Assistant Secretary of Planning and Evaluation
709, 711, 713, 715 Wiley
712 Placemart Personnel Service
714 Capital One
716 Math Alive and Applied
717 Statistical Solutions
719Intelligent Results, Inc.

LISTING OF EXHIBITORS (by booth number)

Booth Exhibitor Name
100, 102 JMP, a business unit of SAS
101, 103, 105 SAS Institute
104, 106, 108 SAS Publications
107, 109 Minitab Inc.
110 SAS Education
112, 114 Cytel Software Corporation
113Project Euclid/Cornell University Library
115 Institute of Mathematical Statistics (IMS)
116Resampling Stats, Inc.
117 Systat Software, Inc.
118Johnson & Johnson
200, 202RTI International
201 NCSS
203, 205 Oxford University Press
204Visual Numerics, Inc.
206 General Electric
207, 209 StatPoint, Inc.
208Salford Systems
212U.S. Centers for Disease Control and Prevention
213, 215, 217 Duxbury, Thomson Learning
214 Statistical Society of Canada (SSC)
216 South-Western, Thomson Learning
300. 302 Elsevier/Academic Press
301Eli Lilly and Company
303, 305 W.H. Freeman & Company
304 IRS, Statistics of Income
306, 308Insightful Corporation
307 Hawkes Learning Systems
309 Smith Hanley
312 MacKichan Software
313 Sage Publications
314 Battelle Memorial Institute
315ASG, Inc.
316 Palisade Corporation
317Aptech Systems, Inc.
400 USDA/NASS
401, 403, 405, 500, 502 CRC Press-Taylor & Francis
402Stat-Ease, Inc.

	Ц	Ш	U	U,	U						
Popcorn											
		٠	•	•	•	•					
719	716 617	616 517	516 417	416 317	316 217	216 117 118					
717	7 714 615	614 515	514 415	414 315	314 215	214 115 116					
' 715	712 613	612 513	512 413	412 313	312 213	212 113 114					
713	, 3 ⊣		Food/		IO	112					
711	⊣	. 1	Food/ Lounge		110						
709	•	•		408 309	308 209	208 109 108					
707	7 706 607	606 507	506 407	406 307	306 207	206 107 106					
705	5 704 605	604 505	504 405	404 305	304 205	204 105 104					
	702 603	602 503	502 403	402 303	302 203	202 103 102					
2 e o	700 601	600 501	500 401	400 301	300 201	200 101 100					
Exhibitor Lounge						Exhibit Hall					
	•	•		•	•	Entrance					
						Exhibitor Check In					
						manager and the					

Minneapolis Convention Center Exhibit Hall C

LISTING OF EXHIBITORS (in alphabetical order)

Exhibitor Name Boot	h
ASA-SIAM Series	4
ASG, Inc	ō
ASPE-Assistant Secretary for Planning and Evaluation 707	7
Addison-Wesley 408	3
Allergan	ō
American Statistical Association	С
Amgen Inc	4
Aptech Systems, Inc	7
Battelle Memorial Institute	4
Biostat, Inc	ō
Blackwell Publishing	2
Bureau of Labor Statistics (BLS)	7
COMSYS 407	7
CRC Press-Taylor & Francis 401, 403, 405, 500, 502	2
Cambridge University Press	3
Capital One	4
Cytel Software Corporation 112, 114	4
Data Description, Inc	6
Duxbury, Thomson Learning	7
EQUBITS	ō
Eli Lilly and Company	1
Elsevier/Academic Press	2
General Electric 206	6
Hawkes Learning Systems	7
IRS, Statistics of Income 304	4
Insightful Corporation	3
Institute of Mathematical Statistics (IMS) 115	5
Intelligent Results, Inc	9
JMP, a business unit of SAS	2
JSM 2006 Seattle	4
Johnson & Johnson	3
Kelly Scientific Resources	6
Key College Publishing 606	6
Kforce Clinical Research Staffing 416	6
MacKichan Software	2
Math Alive and Applied	6
McGraw-Hill/Irwin	7
MedFocus 404	4

Minitab Inc.	107, 109
Minnesota Population Center	515
NCSS	
National Center for Health Statistics (NCH	S) 600
Novartis Pharmaceuticals	417
Oxford University Press	203, 205
Palisade Corporation	
Pfizer Global Research and Development	602, 604
Placemart Personnel Service	712
Prentice Hall	601, 603
Project Euclid/Cornell University Library	
Publishers' Book Display	702
RTI International	200, 202
Resampling Stats, Inc	
SAS Education	
SAS Institute	101, 103, 105
SAS Publications	104, 106, 108
SIAM-Society for Industrial and Applied Ma	athematics 616
SPSS Inc	413, 512
Sage Publications	
Salford Systems	
Smith Hanley	
South-Western, Thomson Learning	
Springer	504, 505, 506, 507
Stat-Ease, Inc.	402
StatPoint, Inc.	207, 209
StatSoft, Inc.	605, 607
Statistical Society of Canada (SSC)	
Statistical Solutions	
Systat Software, Inc	
The Cambridge Group Ltd	612
U.S. Census Bureau	514, 516
U.S. Centers for Disease Control and Prev	rention 212
U.S. Department of Education—Institute c Education Sciences (IES)	
USDA/NASS	
Visual Numerics, Inc	
W.H. Freeman & Company	
Wiley	

501, 503

▲ Pinnacle Partner O Silver Partner ★ Gold Partner ♦ Diamond Partner

ASA-SIAM Series. Alexandria. VA

The ASA-SIAM Series on Statistics and Applied Probability is jointly published by the American Statistical Association and the Society for Industrial and Applied Mathematics. These books present state-of-the-art approaches, novel methods to implement known techniques, comprehensive tutorials or surveys on applications of wide interest, interdisciplinary practices, or applications in emerging disciplines.

ASG, Inc., Cary, NC

ASG, Inc., is a growing national company with five offices dedicated to providing experienced professionals to staff positions in clin-ical research, SAS programming, data management, regulatory affairs and statistical analysis for customers capturing, analyzing, and producing data in the pharmaceutical, biotech, health care, and financial industries.

ASPE—Assistant Secretary for

Planning and Evaluation, Washington, DC

The Office of the Assistant Secretary for Planning and Evaluation (ASPE) is the principal policy advisor to the Secretary of the Department of Health and Human Services. ASPE works directly with the Secretary, providing advice on a range of issues-from human services and aging to health and science policy.

Addison-Wesley, Upper Saddle River, NJ

Please visit Addison-Wesley in Booth 408. Come explore a full display of statistics titles, including the new second edition of DeVeaux/Velleman/Bock's Intro Stats, and meet authors. Try out some of the new and exciting technology, including MyMathLab and ActivStats—come see what the buzz is about!

Allergan, Irvine, CA

American Statistical Association, Alexandria, VA

Since 1839, the ASA has been the world's leading professional association for statisticians. The ASA serves as a forum for sharing ideas, experiences, innovations, and accomplishments. Members are involved in areas of statistics including medicine, computer applications, quality management, analytical research, setting standards for statistics, and promoting statistical education.

• Amgen Inc., Thousand Oaks, CA

Amgen Inc. is the world's largest biotechnology company. Its mission is to serve patients. For nearly 25 years, the company has used scientific discovery and innovation to dramatically improve people's lives. Visit them at www.amgen.com. As an EEO/AA employer M/F/D/V, Amgen Inc. values and encourages diversity in the workplace.

Aptech Systems, Inc., Maple Valley, WA

GAUSSplot[™] Professional Graphics combines the power/speed of GAUSS[™], a complete numerical/data-analysis package, with state-of-the-art graphics to quickly/efficiently meet the complex visualization needs of today's demanding work environment. GAUSSplot[™] supports a wide variety of plot-types/file export formats with a fully-functional GUI.

LISTING OF FXHIBITORS

Battelle, Columbus, OH

614

315

707

408

Battelle is a science and technology enterprise that develops and commercializes technology and manages laboratories. Headquartered in Columbus, Ohio, they have been technology innovators for 75 years. Battelle, with the national labs it manages or co-manages, oversees 19,000 staff members and conducts \$2.9 billion year in R&D at more than 100 locations.

Biostat, Inc., Englewood, NJ

Comprehensive Meta Analysis-A computer program for metaanalysis and systematic reviews (www.Meta-Analysis.com). Power And Precision-A computer program for power analysis and sample size (www.Power-Analysis.com).

Blackwell Publishing, Malden, MA

Blackwell publishes academic journals and general scholarly college and reference texts with an emphasis on the humanities, social sciences, and business. For more information on any of their books and journals, visit www.blackwellpublishing.com.

Bureau of Labor Statistics, Washington, DC

The Bureau of Labor Statistics is the principal fact-finding agency for the federal government. It provides statistical data online at www.bls.gov and in various publications.

COMSYS, Portage, MI

COMSYS (formerly Trilogy Consulting) is the leading provider of SAS, statistics and clinical services to companies nationwide. They help statisticians and programmers support their customers faster and more efficiently with analytical applications. COMSYS is a SAS Alliance Gold Partner with more than 80 offices in the United States and Canada.

★ CRC Press-Taylor & Francis

Boca Raton, FL 401, 403, 405, 500, 502 Chapman & Hall/CRC and Taylor & Francis, members of the Taylor & Francis group, are premier publishers of scientific books, journals, and databases. Please visit their booth to pick up a journal sample copy or to browse their latest statistics books at a conference discount of up to 50%.

Cambridge University Press, New York, NY

Cambridge's new offerings in statistics, biostatistics, econometrics, mathematical finance, and more are available at a 20% discount at Booths 501 and 503. New titles in the Cambridge Series in Statistical and Probabilistic Mathematics include Essentials of Statistical Inference, by G. A. Young and R. L. Smith, and Elements of Distribution Theory, by Thomas A. Severini.

314

412

613, 615

407

517

414

317

705

700

LISTING OF EXHIBITORS

O Capital One, Richmond, VA

Capital One® Financial Corporation is a publicly held bankholding company based in McLean, Virginia. Its principal subsidiaries, Capital One Bank and Capital One, F.S.B., offer consumer lending products and are among the largest providers of MasterCard and Visa credit cards in the world.

O Cytel Software Corporation, Cambridge, MA

Cytel Software provides computer technology for solving your toughest statistical problems. East software is for the design, simulation, and interim monitoring of group sequential and adaptive flexible clinical trials. StatXact® and LogXact® software is for exact statistical inference. Cytel provides software, training, and consulting.

Data Description, Inc., Ithaca, NY

Data Description is demonstrating Data Desk 7. This version supports direct attachment to databases, offers tools for customization, provides a cleaner interface, and offers new tools for exploring and modeling data. The company also is demonstrating all of its multimedia courses including, ActivStats, ActivEpi, and ProgramLive.

O Duxbury, Thomson Learning, Belmont, CA 13, 215, 217 Visit Duxbury-Thomson Learning Publishers at Booth 213. View their latest publications and technology innovations. With more than 30 years experience publishing in the field of statistics, Duxbury is the source for complete solutions for all teaching needs from introductory to advanced statistics courses. Duxbury: a Tradition of Quality and Innovation.

EQUBITS, Palo Alto, CA

EQUBITS is a market leader in providing easy-to-use, accurate, interpretable, and automated Support Vector Machine (SVM) based software for modelers world-wide. EQUBITS Foresight is an easy-to-use desktop and enterprise software built on SVM technology that provides high predictive accuracy, interpretation, and discovery.

◆ Eli Lilly and Company, Indianapolis, IN

Eli Lilly and Company is a leading, innovation-driven corporation committed to developing a growing portfolio of best-in-class and first-in-class pharmaceutical products that help people live longer, healthier, and more active lives. They are committed to providing answers that matter.

Elsevier/Academic Press, Burlington, MA

Elsevier/Academic Press is a worldwide leader in scientific and technical publishing. See their latest titles, Introductory Statistics, 2E, Introduction to Probability and Statistics for Engineers and Scientists, 3E, Statistics in Medicine, 2E, and more. Pick up instructor copies, 10-30% savings, and sample

journals, including Statistical Methodology. Visit www.elsevier.com or books.elsevier.com/apmath.

General Electric, Stamford, CT

GE is a diversified company dedicated to creating products that make life better. GE operates in more than 100 countries and employs more than 300,000 people worldwide across 11 businesses. For more than 125 years, they have been admired for their performance and imaginative spirit.

Hawkes Learning Systems, Charleston, SC

For 20 years, Hawkes Learning Systems has specialized in math courseware. Their courseware is based on mastery-level learning and offers unlimited practice problems, tutorials, and intelligent feedback. On its own or as a supplement, their courseware improves student performance and provides instructors with an online gradebook and state-of-the-art test generator.

IRS, Statistics of Income, Washington, DC

The Statistics of Income (SOI) Division produces data files compiled from tax and information returns filed with the Internal Revenue Service. There is a wealth of information about the financial composition of individuals, business taxpavers, tax-exempt organizations, and more, available through publications, electronic databases, and the IRS web site.

Insightful Corporation, Seattle, WA

Insightful Corporation is a leading provider of scalable data and text analysis solutions that drive better decisions faster by integrating statistics into business processes. The S-PLUS® product family, including the recently released S-PLUS 7-which supports analysis of very large datasets, delivers leading solutions for exploratory data analysis and statistical modeling.

Institute of Mathematical Statistics, Beachwood, OH 115

Institute of Mathematical Statistics (IMS) is an international professional society devoted to the development and dissemination of the theory and applications of statistics and probability. Its activities include sponsorship of journals and other scientific publications, organization of scientific meetings, and cooperation with other scientific organizations.

Intelligent Results, Inc., Bellevue, WA

Intelligent Results, Inc., provides customer analytics that maximize profits and generate unprecedented insight for organizations spanning industries. By integrating all customer interactions and data, applying advanced data mining, and providing the power to build more accurate, timely, and relevant models, Intelligent Results, Inc., drives businesses to new levels of analytic performance.

306, 308

719

206

307

304

32 * JSM 2005

301

300.302

415

406

112, 114

714

LISTING OF FXHIBITORS

404

716

applications in higher education. Offering a wide range of highquality and carefully reviewed materials to support your courses. McGraw-Hill is your best resource for student success. Start smart.

MedFocus, LLC., Des Plaines, IL

MedFocus offers clinical and scientific research contract outsourcing and staffing specifically to the pharmaceutical, biotechnology, and medical device industries. They specialize in the nationwide recruitment of clinical trials personnel and scientific/ laboratory personnel. Please email requirements or résumés to dhands@medfocus.com.

★ Minitab Inc., State College, PA

used in education. Instructors at more than 4,000 colleges, universities, and high schools around the world use MINITAB because it contains all the statistical methods students need and is powerful, reliable, and easy-to-use. Free demo: www.minitab.com/ minitah14.

The Minnesota Population Center (*www.pop.umn.edu/index.shtml*) is an inter-disciplinary cooperative for demographic research and a leading developer and disseminator of demographic data. The following datasets are available (or in production): IPUMS-USA, IPUMS-International, IPUMS-CPS, the National Historical Geographic Information System (NHGIS), the North Atlantic Population Project, and the Integrated Health Interview Survey.

NCSS, Kaysville, UT

PASS 2005-a new power analysis and sample size program with more than 60 new routines-will be shown. NCSS 2004 for statistical analysis and graphics. Come by and pick up a free demo.

National Center for Health Statistics, Hyattsville, MD

The NCHS exhibit will showcase the various NCHS programmatic areas with an emphasis on statistical research and methodology. The exhibit will allow attendees to view and acquire a host of publications, electronic products, and other promotional products.

JMP, a business unit of SAS, Cary, NC

Learn how JMP software can help your organization make significant process improvements that increase the efficiency of doing business and give you a competitive edge. JMP links statistics with graphics to interactively explore, understand, and visualize data, providing statistical tools, DOE, and Statistical Quality Control in a single package.

JSM 2006 Seattle, Alexandria, VA

Visit the Seattle booth in the Exhibit Hall and find out more about "Statistics for an Uncertain World: Meeting Global Challenges." Get information about the conference hotels and registration costs and learn more about Seattle.

Johnson & Johnson Family of Companies,

New Brunswick, NJ

Johnson & Johnson develops treatments that improve the health and lifestyles of people worldwide. Research and development areas encompass novel targets in neurologic disorders, gastroenterology, oncology, infectious disease, diabetes, hematology, metabolic disorders, immunologic disorders, and reproductive medicine.

Kelly Scientific Resources, Troy, MI

Kelly Scientific Resources is a leading clinical research solutions provider and part of the Kelly Services global service network. Their specialize in delivering the highest quality support to their customers. Their specialty services include clinical research work-force augmentation, direct placement, project solutions, and outplacement at all levels.

Key College Publishing, Emeryville, CA

Dedicated to publishing bold alternatives to traditional mathematics, Key College Publishing offers the most dynamic courseware in undergraduate mathematics and statistics and mathematics education. They offer textbooks, instructor resources, and electronic learning solutions as well as the widely acclaimed Developing *Mathematics Series* (COMAP). Visit them at *www.keycollege.com*.

Kforce Clinical Research Staffing, Tampa, FL

Kforce Clinical Research Staffing provides functional outsourcing alternatives and traditional staffing services for the bio-pharma industries, including monitoring, clinical trial management, project management, drug safety, data management, SAS[™] programming, biostats, and data entry for Phases I-IV.

MacKichan Software, Poulsbo, WA

New! Scientific WorkPlace 5.5 simplifies writing, sharing, and doing mathematics. A click of a button allows you to typeset in LaTeX. The integrated computer algebra system lets you solve and plot equations; animate 2D and 3D plots; rotate, move, and fly through 3D plots; create 3D implicit plots; and more.

Math Alive and Applied, DeWitt, NY

100.102

704

118

706

Self-publisher of Math Alive and Applied and its accompanying solutions manual. This unique textbook, with a conversational writing style and sense of humor, covers finite math and calculus. It features many probability and statistics applications, computer usage, and innovative teaching methods. This instructional package is ideal for independent study.

McGraw-Hill/Irwin, Burr Ridge, FL McGraw-Hill is the leading provider of textbooks and technology

Start with McGraw-Hill.

107, 109 MINITAB® Release 14 is the leading statistical software package

Minnesota Population Center, Minneapolis, MN

201

600

515

416

312

606

The 16th Annual Gertrude Cox Scholarship Race

5K Race and 2.5K Fun Run/Walk Tuesday, August 9

The Caucus for Women in Statistics, in conjunction with the ASA, presents the 16th annual Gertrude Cox Scholarship Race at the Joint Statistical Meetings in Minneapolis, Minnesota. All proceeds will benefit the Gertrude M. Cox Scholarship in Statistics.

The Race: There will be two races running concurrently—a competitive 5K race and a 2.5K fun run/walk.

When: Tuesday, August 9, at 7:00 a.m.

Where: Location and logistical information will be posted at the caucus table on Level One of the Minneapolis Convention Center.

How Much: The entry fee is **\$20.00**.

Registration: Those interested in participating are encouraged to register early. You may register during JSM at the hospitality table for the Caucus for Women in Statistics on Level One of the Minneapolis Convention Center, in the registration area. All participants must sign a registration form and waiver. T-shirts for all preregistered runners will be distributed at the race. If you have questions, please contact Lori Thombs at *thombsl@missouri.edu* or (573) 882-3844.

REGISTRATION FORM (each participant must complete and sign form)

Name						
Address			City			
State/Province				Zip/Postal Code	Phone _	
Sex	ПM	ΠF	Age			
Event	5K Race		2.5K Fun Run/Walk			
T-shirt size	∎S	ШM	۵L			

The fine print. I understand that running a road race is a potentially hazardous activity. I will not enter and run unless I am medically able and properly trained. I agree to abide by any decision of a race official relative to my ability to complete the run safely. I assume all risks associated with running in this event, including, but not limited to, falls; contact with other participants; and effects of weather, traffic, and course conditions. All such risks are known and appreciated by me. Having read this waiver, knowing these facts, and in consideration of your accepting my entry, I, for myself and anyone entitled to act on my behalf, waive and release the race directors, the race committee, and all sponsors from all claims of liabilities of any kind arising out of my participation in this event, even though such liability may arise as a result of negligence or carelessness on the part of the persons named in this waiver.

Signature _

_____ Date _____

Parent or guardian (if under 18) _____

Make check payable to **The Gertrude Cox Scholarship Fund**. Please return this form along with your check to Lori Thombs, Race Organizer, Department of Statistics, University of Missouri, Middlebush 146, Columbia, MO 65211, or fax to (573) 884-5524.

702

116

110

200.202

Novartis Pharmaceuticals Corporation, East Hanover, NJ 417

Novartis Pharmaceuticals Corporation researches, develops, manufactures, and markets leading innovative prescription drugs used to treat a number of diseases and conditions, including central nervous system disorders, organ transplantation, cardiovascular diseases, dermatological diseases, respiratory disorders, cancer, and arthritis. The company's mission is to improve people's lives by pioneering novel health care solutions.

Oxford University Press, New York, NY

Oxford University Press is the oldest publisher in the English language and known throughout the world for the quality of their publications. A department of Oxford University, OUP publishes more than 4,000 titles and 150 journals a year. Stop by their booth and save 20% on all titles on display. Visit them at www.oup.com/us.

Palisade Corporation, Ithaca, NY

Palisade Corporation has been a leading provider of risk analysis, decision analysis, optimization, and data analysis software since 1984. In 2003, Palisade released StatTools-a statistical analysis add-in for Microsoft Excel. StatTools replaces Excel's statistics functions with a robust and accurate set of statistical analysis procedures and routines.

Pfizer Global Research and

Development, New London, CT

Pfizer Global Research and Development's discovery and development division is one of the finest pharmaceutical research institutions in the world. Pfizer discovers and delivers medicines to enhance the health of people and animals. Their search for new treatments spans research projects across multiple therapeutics areas-more than any other.

Placemart Personnel Service, Tinton Falls, NJ

Placemart Personnel Service specializes in executive search services in clinical drug and medical product R&D. For more than 39 years, they have been matching jobs and job candidates in Biostatistics. Typical positions include directors, managers, project managers, group leaders, biostatisticians, data analysts, and statistical programmers. For additional details, visit www.placemart.com.

Prentice Hall, Upper Saddle River, NJ

Prentice Hall will display statistics textbooks ranging from the introductory level, such as Agresti/Franklin's Statistics (preliminary edition) and McClave/Sincich's Statistics, 10E, to more advanced and specialized course texts, such as Epstein's Medical Image Processing, and Hogg/Tanis' Probability and Statistical Inference, 7E.

Project Euclid/Cornell University Library, Ithaca, NY

Project Euclid is a user-centered online publishing service designed specifically for the effective and affordable distribution of serial literature in mathematics and statistics. Project Euclid addresses

the unique needs of independent and society journals through a collaborative partnership with scholarly publishers, professional societies, and academic libraries.

Publishers' Book Display, Alexandria, VA

Visit the Publishers' Book Display booth to review books and literature from publishers unable to attend this year's JSM. Discounted order forms will be available.

RTI International, RTP. NC

For 46 years, RTI statisticians have developed and applied scientifically-accepted statistical methodologies to address national and global public policy issues. One of the tools developed and distributed by RTI is the internationally recognized SUDAAN statistical software package, which provides various procedures for analyzing survey and other cluster-correlated data.

Resampling Stats, Inc., Arlington, VA

Software for resampling and data mining: Resampling Stats (standalone and Excel add-in) XLMiner (data mining add-in for Excel with classification and regression trees, neural nets, clustering, k-nearest-neighbor classifier, Bayesian classifier, logistic regression, multiple regression, discriminant analysis, association rules, principal components, automatic partitioning into training, validation, and test data).

SAS Education, Cary, NC

SAS Higher Education Consulting works with universities and community colleges to provide curriculum consulting, academic trainer's kits, and other partnering opportunities, www.sas.com/ services/index.html. The Design and Institute for Six Sigma, from SAS, provides extensive Six Sigma training, consulting, and mentoring services for transactional or production-based organizations, support.sas.con/difss. To explore SAS Higher Education Consulting and SAS' Design Institute for Six Sigma, visit Booth 110.

▲ SAS Institute, Cary, NC

SAS will exhibit its analytical software for statistics, data mining, econometrics, and statistical quality control. Please visit their booth and learn about statistical graphics directions and new downloadable software for quantile regression and generalized linear mixed model analysis.

SAS Publishing, Cary, NC

Visit Booth 104 to learn more about

- SAVING 20% on orders placed or mailed by September 15
- New SAS Documentation titles
- New SAS Press titles
- SAS® Learning Edition 2.0
- SAS® Self-Paced e-Learning
- SAS Certification.
- SAS® staff is available to answer any questions.

101, 103, 105

104, 106, 108

316

203, 205

712

601, 603

113

602.604

SIAM-Society for Industrial & Applied Mathematics,

Philadelphia, PA

Visit their booth to see new publications. SIAM was organized in 1951 to:

- Advance the application of mathematics to science and industry;
- Promote mathematical research for new methods and techniques; and
- Provide media for the exchange of information and ideas among mathematicians, engineers, and scientists.

◆ SPSS Inc., Chicago, IL

413, 512

313

208

309

216

616

SPSS Inc. is a provider of predictive analytics technology and services. The company's predictive analytics technology connects data to effective action by drawing reliable conclusions about current conditions and future events. More than 250,000 customers rely on SPSS technology to help increase revenue, reduce costs, improve processes, and detect and prevent fraud.

Sage Publications, Thousand Oaks, CA

Celebrating 40 years of global publishing. Sage Publications provides journals, books, and electronic media of the highest caliber. Please stop by their booth or visit them at *www.sagepub.com* to review their publications and/or discuss publishing ideas.

Salford Systems, San Diego, CA

Salford Systems develops advanced statistical and data mining software, including the CART[®] decision tree, MARS[®] nonlinear automated regression, TreeNet[™] boosted decision trees, and Random Forests[™]. Salford Systems strives to make the best academic research easily usable by the practicing data analyst and has recently won several distinguished international honors.

O Smith Hanley, New York, NY

Their two divisions, permanent placement and contract staffing, offer targeted recruitment in statistics, biostatistics, SAS programming, data management, market research, health outcomes and epidemiology. Since 1980, they've provided clients and recruits, dedicated service, experience, and insight into industry trends for positions at all levels. Visit them at *www.smithhanley.com* and *www.smithhanley.com*.

South-Western, Thomson Learning, Belmont, CA

Thomson Learning/South-Western strives to provide the material needed to make statistics relevant and interesting to students as they prepare for the world of work. As the top business publisher they can help with the highest quality print and technology offerings for undergraduate and graduate statistics and management science courses.

O Springer, New York, NY

504, 505, 506, 507

Springer is one of the most renowned scientific publishing companies in the world. Its publications cover subjects ranging from the natural sciences, mathematics, engineering, and computer science to medicine, humanities, economics, and law. Springer publishes more than 3,400 new books each year and 1,250 journals, most of which also are available in electronic form.

Stat-Ease, Inc., Minneapolis, MN

Stat-Ease, Inc., produces two easy-to-use Windows programs for design of experiments (DOE), including Design-Ease® software for finding breakthrough factors and Design-Expert® software for optimization. The company also offers computer-intensive DOE workshops, including Experiment Design Made Easy, Response Surface Methods for Process Optimization, and Mixture Design for Optimal Formulations.

★ StatPoint, Inc., Orlean, VA

The next generation of statistical software, STATGRAPHICS Centurion XV from StatPoint, Inc. Entirely redesigned with a dynamic new interface, more than 150 new procedures and robust functionality. Powerful and intuitive, yet still the leader in ease of use. Visit *www.statgraphics.com* for demo. STATGRAPHICS Centurion XV...the stat package "you wish you had."

StatSoft, Inc., Tulsa, OK

StatSoft, Inc., creators of STATISTICA, is one of the largest developers of enterprise-wide and single-user software for data analysis, data mining, and quality control worldwide. STATISTICA has received the highest rating in EVERY comparative review of statistics software since its first release (1993)—a record unmatched in the industry.

Statistical Society of Canada, Ottawa, ON

The Statistical Society of Canada's mission is to encourage the development and use of statistics and probability in Canada. It is the Canadian equivalent of the American Statistical Association. The Statistical Society of Canada also offers two levels of accreditation, the Professional Statistician (P.Stat.) and the Associate Statistician (A.Stat).

Statistical Solutions, Saugus, MA

Specializing in niche statistical software development and distribution, including nQuery Advisor Sample Size & Power Determination, Solas for missing data analysis, offering six imputation techniques, EquivTest for equivalence and bioequivalence studies; Patient Profiles to create individual patient reports tracking history, and AE.

605.607

214

717

207, 209

402

Systat Software, Inc., Richmond, CA

Systat Software, Inc., provides specialized scientific software products and services for the environment sciences, life sciences, behavioral sciences, medical research, and engineering. Their products are used by the world's top companies, research centers, and universities and now include SigmaPlot, SigmaStat, SigmaScan, SYSTAT, TableCurve2D, TableCurve3D, PeakFit, and AutoSignal.

The Cambridge Group Ltd., Westport, CT

The Cambridge Group Ltd. focuses on careers in biostatistics, clinical data management, clinical systems, SAS programmers and more. Opportunities range from entry level through senior and executive levels for both permanent and contract positions in the pharmaceutical and biotechnology industries. The Cambridge Group Ltd., 1175 Post Road East, Westport, CT 06880; email: *biostat@cambridgegroup.com*; phone: (800) 525-3396.

U.S. Census Bureau, Washington, DC

For more than 100 years, the U.S. Census Bureau has been the preeminent collector and provider of quality data for the United States. Materials include print, CD/DVDs, and *www.census.gov* which contains the American FactFinder data access tool; the Statistical Abstract; and links to Census Bureau programs, products, and more.

U.S. Centers for Disease Control and Prevention, Atlanta, GA 212

The U.S. Centers for Disease Control and Prevention is one of the 13 major operating components of the U.S. Department of Health and Human Services, which is the principal agency in the United States government for protecting the health and safety of all Americans and for providing essential human services.

U.S. Department of Education—Institute

of Education Sciences (IES), Washington, DC

IES is the research evaluation and statistics-gathering arm of the U.S. Department of Education.

USDA/NASS, Washington, DC

400

204

513

The National Agricultural Statistics Service is a world leader in sampling, data collection, and estimation procedures for economic, environmental, and agricultural surveys and censuses. The agency also creates a number of remote sensing and geographic information system statistical products and conducts ongoing applied research on statistical methodology and estimation approaches.

Visual Numerics, Inc., San Ramon, CA

Visual Numerics has provided analysis and visualization software to academia on platforms such as C, .NET, Java, and FORTRAN for decades. It delivers tools for conducting research and building curricula for students; the unique combination of the IMSL Libraries, PV-WAVE, and expert professional services is unsurpassed for analytical applications.

117 W.H. Freeman & Company, New York, NY

W.H. Freeman & Company is noted for their outstanding publications and software in statistics. Visit their booth to peruse their texts for general statistics, business statistics, probability and statistics, design of experiments, and Advance Placement.

O Wiley, Hoboken, NJ

612

514, 516

709, 711, 713, 715

303.305

John Wiley & Sons, Inc., (*www.wiley.com/statistics*) provides stateof-the-art scientific information, including world-class journals (*Statistics in Medicine*) and superior texts and references (*Statistics for Experimenters, 2e; Encyclopedia of Biostatistics, 2e;* and *Encyclopedia of Statistical Science, 2e*). Visit the Wiley booth to save on books and discover electronic products on **Wiley InterScience**.



Want To See the **Twin Cities?**

It's not too late to sign up for a tour!

See the JSM Registration Desk for prices and availability.

commitment

Our commitment to serving patients lies at the heart of Amgen's success. As a leading human therapeutics company in the biotechnology industry, we discover, develop, manufacture and market therapies upon which thousands of people rely. And thousands of highly committed individuals from across the professional spectrum are involved in the complex, multifaceted process that takes an idea out of the laboratory and lets us bring it, in the form of a needed therapy, to patients. Bring your sense of commitment to Amgen and be part of this extraordinary process. • To apply and learn more, visit: www.amgen.com/careers. As an EEO/AA employer, Amgen values a diverse combination of perspectives and cultures. M/F/D/V.

Please visit us at Booth #414

PRINCIPAL BIOSTATISTICIAN

This position is generally a lead statistician on multiple studies in one drug development program, and requires 6-8 years of experience with a Master's or 4-6 years with a Doctorate.

SENIOR BIOSTATISTICIAN

This position generally serves as lead statistician on one study, and requires 2 years of experience with a Master's or 0-1 year of experience with a Doctorate.

BIOSTATISTICIAN

This position's primary duties include protocols, analysis plans and analyses under the direction of an experienced statistician. This position requires 0-1 year of experience.

STATISTICAL PROGRAMMER

Program tables, listings and figures in SAS UNIX environment. The experience requirement for this position is 0-8 years or more, depending on the starting level.

To learn more about these positions, please visit us online at **www.amgen.com/careers** or contact Steve Borowski, Senior Staffing Consultant, at borowski@amgen.com



Dramatically Improving People's Lives

🖈 Themed Session 🛭 🕷 Applied Session 🔶 Presenter 🛛 MCC-Minneapolis Convention Center 🛛 H-Hilton Minneapolis 🛛 HY-Hyatt Regency Minneapolis




We expect both Theme and Applied sessions to draw a diverse audience.

THEME 🖈

JSM Theme sessions are directly relevant to the 2005 JSM theme, "Using our discipline to enhance human welfare." These sessions highlight presentations and discussions on forward-looking topics that could impact the future of statistics. Theme sessions are designed to expand the frontiers of statistical thought, emphasize new directions, and promote interdisciplinary collaborations and partnerships.

APPLIED *

JSM Applied sessions have *real* applications at the heart of the discussions and presentations. Because these sessions are grounded in applications across the many areas of science and engineering, they may involve interdisciplinary work and include presentations by nonstatisticians. Applied sessions vary in scope, ranging from presentations on state-of-the-art statistical methodology applied to real-world problems to those that are tutorial in nature. All statisticians should find these sessions appealing.



THURSDAY, AUGUST 4

Committee/Business Meetings & Other Activities

5:00 p.m.–6:15 p.m. H-Director's Row 1 **The ASA Management Review Committee (closed)** *Chair(s): Fritz J. Scheuren, The University of Chicago*

6:30 p.m.-9:30 p.m.

The ASA Joint Budget and Planning Committees Working Dinner (closed)

Chair(s): Fritz J. Scheuren, The University of Chicago

FRIDAY, AUGUST 5

Committee/Business Meetings & Other Activities

7:30 a.m.–10:45 a.m. HY-Skyway Suite A **The ASA Executive Committee (closed)** *Chair(s): Fritz J. Scheuren, The University of Chicago*

11:00 a.m.–6:30 p.m. H

HY-Mirage Room

H-Director's Row 1

The ASA Board of Directors (closed) *Chair(s): Fritz J. Scheuren, The University of Chicago*

12:00 p.m.-1:30 p.m.HY-Skyway Suite BThe ASA Board of Directors Lunch (closed)Chair(s): Fritz J. Scheuren, The University of Chicago

6:30 p.m.–7:30 p.m. H-Imperial Suite JSM Staff and the ASA Board Reception (closed) Chair(s): Fritz J. Scheuren, The University of Chicago; William B. Smith, The ASA

SATURDAY, AUGUST 6

Tours

6:00 p.m. Off Property-Hubert H. Humphrey Metrodome **TR01 - Minnesota Twins Baseball Game**

🖈 Themed Session 🔹 Applied Session 🔶 Presenter MCC-Minneapolis Convention Center H-Hilton Minneapolis HY-Hyatt Regency Minneapolis

Committee/Business Meetings & Other Activities	Continuing Education (Fee Events)
7:00 a.m.–6:00 p.m. MCC-Level 1, Registration Lobby JSM Main Registration The ASA Communities Booth Special Assistance and Press Desk	CE_01C MCC-101 I 8:00 a.m.–4:00 p.m. Analysis of Gene Expression Data–2 Day Course The ASA
7:00 a.m6:00 p.m. MCC-204 A Speaker Work Room MCC-204 B 7:00 a.m6:00 p.m. MCC-204 B	Instructor(s): Terence P. Speed, University of California, Berkeley; Benjamin M. Bolstad, University of California, Berkeley; Yee Hwa Jean Yang, University of California, San Francisco; James Wettenhall, Walter and Eliza Hall Institute of Medical Research
7:00 a.m0.00 p.m. MCC-204 B Speaker Work Room 7:00 a.m11:00 p.m. MCC-Level 1, Registration Lobby Cyber Café and Message Center	CE_02C MCC-101 G 8:00 a.m.–4:00 p.m. Bayesian Clinical Trial Design–Approaches and
7:45 a.m9:00 a.m.HY-Skyway Suite BThe ASA Board of Directors Breakfast (closed)Chair(s): Fritz J. Scheuren, The University of Chicago8:00 a.m4:00 p.m.HY-Mirage Room	Implementation The ASA, Section on Bayesian Statistical Science, Biopharmaceutical Section Instructor(s): Peter Mueller, The University of Texas M. D. Anderson Cancer Center; J. Jack Lee, The University of Texas M. D. Anderson Cancer Center
The ASA Board of Directors (closed)8:00 a.m.–5:00 p.m.MCC-Exhibit Hall CExhibitor Move in and LoungeMCC-Exhibit Hall C9:00 a.m.–5:00 p.m.MCC-Exhibit Hall C	CE_03C MCC-101 F 8:00 a.m4:00 p.m. Bayesian Methods for Multivariate Regression: Variable Selection and Covariance Selection Models The ASA, Section on Bayesian Statistical Science
Career Placement Service (electronic registration Only)	Instructor(s): Robert Kohn, University of New South Wales; Christopher K. Carter, CSIRO
10:00 a.m6:00 p.m. MCC-Level 1, Registration Lobby Minneapolis Restaurant Reservations Desk 11:30 a.m12:30 p.m. H-Director's Row 4 Association of GCRC Statisticians Lunch (closed) Organizer(s): Curtis A. Parvin, Washington University School of Medicine	CE_04C MCC-101 J 8:00 a.m.–4:00 p.m. Introduction to Statistical Methods in Human Genetics The ASA, Biometrics Section Instructor(s): Hongyu Zhao, Yale University
12:00 p.m1:00 p.m.HY-Skyway Suite BThe ASA Board of Directors Lunch (closed)Chair(s): Fritz J. Scheuren, The University of Chicago12:00 p.m5:00 p.m.MCC-Level 1, Registration Lobby	CE_05C MCC-101 A 8:15 a.m.–4:15 p.m. Extending the Cox Model The ASA Instructor(s): Terry M. Therneau, Mayo Clinic
The ASA Marketplace12:00 p.m5:00 p.m.HY-Lake of the IslesIMS Executive Committee Meeting (closed)Organizer(s): Elyse Gustafson, Institute of Mathematical Statistics12:30 p.m5:30 p.m.H-DuluthAssociation of GCRC Statisticians Meeting (closed)	CE_06C MCC-101 C 8:15 a.m.–4:15 p.m. Adaptive Sampling The ASA, Section on Survey Research Methods Instructor(s): Steven K. Thompson, The Pennsylvania State University

Medicine

Themed Session * Applied Session + Presenter MCC-Minneapolis Convention Center H-Hilton Minneapolis HY-Hyatt Regency Minneapolis

MCC-101 E

CE 07C

8:15 a.m.-4:15 p.m. **Regression Modeling Strategies**

The ASA Instructor(s): Frank E. Harrell, Jr., Vanderbilt University

SUNDAY, AUGUST 7

Tours

9:30 a.m.-3:30 p.m. MCC-Main Entrance, 2nd Avenue TR02 - Stillwater Tour

1:00 p.m.-4:00 p.m. MCC-Main Entrance, 2nd Avenue **TR03 - Twin Cities Highlights**

Committee/Business Meetings & Other Activities

7:00 a.m.–6:00 p.m. Speaker Work Room	MCC-204 A
7:00 a.m.–6:00 p.m. Speaker Work Room	MCC-204 B

7:00 a.m.-6:00 p.m. MCC-Level 1, Registration Lobby **JSM Main Registration** The ASA Communities Booth **Special Assistance and Press Desk**

7:00 a.m.-11:00 p.m. MCC-Level 1, Registration Lobby **Cyber Café and Message Center**

7:15 a.m.-8:00 a.m. H-Director's Row 4 Association of GCRC Statisticians

Breakfast (closed) Organizer(s): Curtis A. Parvin, Washington University School of Medicine

7:30 a.m.–10:30 a.m. H-Redwing Room **Committee on Women in Statistics (closed)** Chair(s): Elizabeth Margosches, U.S. Environmental Protection Agency

8:00 a.m.-11:30 a.m. **Exhibitor Move-in**

MCC-Exhibit Hall C

8:00 a.m.-12:00 p.m.

MCC-L100 H

Advisory Committee on Teacher Enhancement (closed)

Chair(s): Thomas H. Short, Indiana University of Pennsylvania

8:00 a.m.-12:00 p.m. H-Duluth Association of GCRC Statisticians Meeting (closed) Organizer(s): Curtis A. Parvin, Washington University School of Medicine

8:00 a.m.-12:30 p.m. H-Director's Row 1 **Committee on Publications (closed)**

Chair(s): William Q. Meeker, Iowa State University

8:00 a.m.-6:00 p.m. Exhibitor Lounge

MCC-Exhibit Hall C

9:00 a.m.-11:30 a.m. MCC-207 B International Conference on Establishment Surveys (ICES) III Organizing Committee (closed) Chair(s): Howard R. Hogan, U.S. Census Bureau

H-Board Room 2 9:00 a.m.-12:00 p.m. **Council of Sections Governing Board Meeting** (closed) Chair(s): E. Jacquelin Dietz, Meredith College

MCC-Level 1, Registration Lobby 9:00 a.m.-5:00 p.m. The ASA Marketplace

10:00 a.m.-2:00 p.m. **Committee on Meetings (closed)** Chair(s): Kim McGuigan, Pfizer, Inc.

MCC-206 A

10:00 a.m.–6:00 p.m. MCC-Level 1. Registration Lobby Minneapolis Restaurant Reservations Desk

10:30 a.m.–1:30 p.m. H-Redwing Room The Caucus for Women in Statistics Executive **Committee Meeting (closed)** Organizer(s): Julia Bienias, Rush University Medical Center

11:30 a.m.-1:00 p.m. MCC-206 B **Committee on Committees Meeting (closed)** Chair(s): Darryl J. Downing, GlaxoSmithKline

11:30 a.m.-2:00 p.m. H-Conrad A Statistica Sinica Editorial Board Meeting (closed) Organizer(s): Michelle Liou, Institute of Statistical Science, Academia Sinica; Xiao-Li Meng, Harvard University

🖈 Themed Session 🛭 🕷 Applied Session 🔶 Presenter 🛛 MCC-Minneapolis Convention Center 🛛 H-Hilton Minneapolis 🛛 HY-Hyatt Regency Minneapolis

H-Director's Row 2

12:00 p.m.–1:00 p.m. H-Director's Row 4 5:00 p.m.-6:30 p.m. Association of GCRC Statisticians Lunch (closed) Organizer(s): Curtis A. Parvin, Washington University School of Medicine 12:00 p.m.–1:45 p.m. MCC-102 A **Friends of the Indian Statistical Institute** Organizer(s): Nitis Mukhopadhyay, University of Connecticut 12:00 p.m.-2:00 p.m. MCC-207 A Journal of Statistics Education Editorial **Board (closed)** Chair(s): W. Robert. Stephenson, Iowa State University MCC-207 B 12:00 p.m.-3:00 p.m. Senior Statistician Task Force (closed) Chair(s): Gladys Reynolds, U.S. Centers for Disease Control and Prevention MCC-Exhibit Hall C 1:00 p.m.–6:00 p.m. **Career Placement Service (full Placement** Service open) MCC-Exhibit Hall C 1:00 p.m.-6:00 p.m. The ASA Membership Booth #700 1:00 p.m.-6:00 p.m. MCC-Exhibit Hall C **EXPO 2005** 1:30 p.m.-4:00 p.m. H-Rochester **Council of Sections Annual Business** Meeting (closed) Chair(s): E. Jacquelin Dietz, Meredith College MCC-102 C 4:00 p.m.-6:30 p.m. **Career Development Seminar – Communicating, Negotiating, and Gaining Influence: How** Statisticians Can Be Successful in the Office and in the Classroom Chair(s): Janice Lent, U.S. Department of Transportation 4:30 p.m.-5:30 p.m. MCC-L100 I 2005 and 2006 Committee Chairs Meeting (closed) Chair(s): Darryl J. Downing, GlaxoSmithKline MCC-206 A 4:30 p.m.-7:30 p.m. ENAR Executive Committee (closed-by invitation only) Organizer(s): Kathy Hoskins, ENAR

Council of Sections Chairs, Treasurers, and New Section Representatives (closed) Chair(s): E. Jacquelin Dietz. Meredith College 5:00 p.m.-7:30 p.m. **MCC-L100 B** International Chinese Statistical Association (ICSA) **Board Meeting (closed)** Organizer(s): Ivan S. F. Chan, Merck Research Laboratories MCC-207 B 5:30 p.m.–7:00 p.m. **Committee on Scientific Freedom and Human** Rights Chair(s): Patrick Ball, The Benetech Initiative; Susan M. Hinkins, NORC at the University of Chicago 6:00 p.m.-7:30 p.m. MCC-102 A The ASA Open Meeting Chair(s): Fritz J. Scheuren, The University of Chicago MCC-L100 F 6:00 p.m.-7:30 p.m. JSM First-time Attendee Orientation and Reception Chair(s): Julia Bienias, Rush University Medical Center MCC-L100 G 6:00 p.m.-7:30 p.m. **Cancer Center Biostatistics Directors Meeting** Organizer(s): Terry Hyslop, Thomas Jefferson University 6:00 a.m.-7:30 p.m. **MCC-L100 E ICHPR Planning Committee Meeting** Chair(s): Arlene Ash, Boston University; Thomas R. Belin, University of California, Los Angeles 6:00 p.m.-8:00 p.m. **Off Property Section on Survey Research Methods Executive Committee Meeting (closed)** Chair(s): Sarah Nusser, Iowa State University MCC-207 A 6:00 p.m.–8:00 p.m. Section on Statistics and the Environment **Executive Committee Meeting (closed)** Chair(s): Jean D. Opsomer, Iowa State University 6:00 p.m.–10:00 p.m. HY-Skyway Suite A&B **IMS 1st Council Meeting and Dinner** Organizer(s): Elyse Gustafson, Institute of Mathematical Statistics **Off Property**

6:30 p.m.-8:30 p.m. Section on Statistical Consulting Executive **Committee (closed)** Organizer(s): Susan Devlin, The Artemis Group

🖈 Themed Session 🔹 Applied Session 🔶 Presenter 🛛 MCC-Minneapolis Convention Center 🛛 H-Hilton Minneapolis 🛛 HY-Hyatt Regency Minneapolis

6:30 p.m.–9:30 p.m. MCC-206 B Biometrics Section Executive Committee Meeting (closed)

Chair(s): Marie Davidian, North Carolina State University

7:00 p.m.–8:00 p.m. MCC-L100 D ACCE Presenter Social (by invitation only) Chair(s): Nandini Kannan, The University of Texas at San Antonio

7:00 p.m.–9:00 p.m. MCC-102 B Isolated Statisticians

Organizer(s): Ann Cannon, Cornell College

8:00 p.m.–10:30 p.m. MCC-Seasons and Bridge JSM Opening Mixer (included in registration fee)

Continuing Education (Fee Events)

CE_01C 8:00 a.m.-4:00 p.m.

Analysis of Gene Expression Data-2 Day Course The ASA

Instructor(s): Terence P. Speed, University of California, Berkeley; Benjamin M. Bolstad, University of California, Berkeley; Yee Hwa Jean Yang, University of California, San Francisco; James Wettenhall, Walter and Eliza Hall Institute of Medical Research

CE_08C

8:00 a.m.–4:00 p.m.

Adaptive Bayesian Clinical Trials

The ASA, Section on Bayesian Statistical Science, Biopharmaceutical Section

Instructor(s): Scott M. Berry, Berry Consultants LLC; Donald A. Berry, The University of Texas M. D. Anderson Cancer Center

CE 09C

MCC-L100 J

MCC-L100 A

MCC-L100 G

MCC-101 I

8:00 a.m.-4:00 p.m.

Design and Analysis of Cluster Randomization Trials

The ASA, Biometrics Section

Instructor(s): Allan Donner, The University of Western Ontario; Neil S. Klar, Cancer Care Ontario

CE_10C

8:15 a.m.–4:15 p.m.

Multiple Uses of Multiple Imputation

The ASA, Section on Survey Research Methods Instructor(s): Donald B. Rubin, Harvard University; Trivellore Raghunathan, University of Michigan

CE_11C

8:15 a.m.–4:15 p.m. Models for Repeated Discrete Data (2004 Excellence-in-CE Award Winner) The ASA

Instructor(s): Geert Verbeke, Katholieke Universiteit Leuven; Geert Molenberghs, Limburgs Universitair Centrum

CE_12C

1:00 p.m.–5:00 p.m.

Bootstrap Methods and Permutation Tests for Doing and Teaching Statistics

The ASA, Section on Statistical Computing, Section on Statistical Education

Instructor(s): Tim C. Hesterberg, Insightful Corp.

Invited Sessions 2:00 p.m.-3:50 p.m.

MCC-205 A

MCC-L100 C

MCC-L100 E

* 🖈 Bayesian Methods in Cancer Research—Invited

Biopharmaceutical Section, Section on Bayesian Statistical Science, ENAR, WNAR, Biometrics Section

Organizer(s): Samiran Sinha, Texas A&M University

Chair(s): Samiran Sinha, Texas A&M University

- 2:05 p.m. Bivariate Bayesian Neural Networks for Prostate Cancer Study— Malay Ghosh, University of Florida; Sounak Chakraborty, University of Florida; Tapabrata Maiti, Iowa State University
- 2:30 p.m. Toward Automating RJ: a Hierarchial Mixture Model for Protein Spectra— → Peter Mueller, The University of Texas M. D. Anderson Cancer Center; Kim-Anh Do, The University of Texas M. D. Anderson Cancer Center; Raj Banyopadhayay, Rice University; Keith Baggerly, The University of Texas M. D. Anderson Cancer Center
- 2:55 p.m. Assessing the Probability That a Positive or Negative Report Is False— Sholom Wacholder, National Cancer Institute
- **3:20 p.m.** Bayesian Sequential Design for Case-control Studies—◆ Bhramar Mukherjee, University of Florida
- 3:45 p.m. Floor Discussion

MINNEAPOLIS * 43

DUXBURY A Tradition of Quality and Innovation in Statistics

DUXBURY

THOMSON

BROOKS/COLE

STOP BY THE DUXBURY BOOTHS AT JSM

to meet our authors, discover how to save time grading homework, and learn how to make your class more interactive.

INTRODUCTORY STATISTICS

ROXY PECK, GEORGE CASELLA, GEORGE W. COBB, ROGER HOERL, DEBORAH NOLAN, ROBERT STARBUCK, and HAL STERN Statistics: A Guide to the Unknown, Fourth Edition

©2006. ISBN: 0-534-37282-1

GENERAL

WILLIAM MENDENHALL, ROBERT J. BEAVER, and BARBARA M. BEAVER Introduction to Probability and Statistics, Twelfth Edition

©2006. ISBN: 0-534-41870-8.

JESSICA M. UTTS and ROBERT F. HECKARD Statistical Ideas and Methods ©2006. ISBN: 0-495-12250-5.

BIOSTATISTICS

RALPH D'AGOSTINO, LISA SULLIVAN, and ALEXA BEISER Introductory Applied Biostatistics ©2006. ISBN: 0-534-42399-X.

BERNARD ROSNER

Fundamentals of Biostatistics, Sixth Edition ©2006. ISBN: 0-534-41820-1.

ENGINEERING

G. GEOFFREY VINING and SCOTT KOWALSKI Statistics Methods for Engineers, Second Edition ©2006. ISBN: 0-534-38473-0.

iLrn™ Assessment GLrn Statistics Providing unsurpassed control, variety, and all-in-one utility, iLrn Assessment is a powerful and fully integrated teaching and course management system that can be used for homework, quizzing, or testing purposes.

To request a review copy, please call (800) 423-0563 or visit our Web site: http://www.duxbury.com

SOFTWARE/HANDBOOKS

SAS INSTITUTE, INC. JMP* IN, Version 5.1.2 ©2005. ISBN: 0-495-01537-7.

JOHN SALL, LEE CREIGHTON, and ANN LEHMAN JMP* Start Statistics, Third Edition ©2005. ISBN: 0-534-99749-X.

MINITAB, INC. MINITAB* Student Version 14 For Windows* ©2005. ISBN: 0-534-41975-5.

BARBARA F. RYAN, BRIAN L. JOINER, and JON D. CRYER MINITAB* Handbook, Fifth Edition ©2005. ISBN: 0-534-49600-8.

ROBERT H. CARVER and JANE GRADWOHL NASH **Doing Data Analysis with SPSS*** ©2005. ISBN: 0-534-46551-X.

LAWRENCE C. HAMILTON Statistics with STATA, Version 8 @2004. ISBN: 0-534-99756-2.

PALISADE CORPORATION DecisionTools* and StatTools* Suite, Student Edition ©2005. ISBN: 0-534-35919-1.

INTERMEDIATE/ADVANCED STATISTICS

BETH L. CHANCE and ALLAN J. ROSSMAN Investigating Statistical Concepts, Applications, and Methods ©2006. ISBN: 0-495-05064-4.

SCOTT J. RICHTER and JAMES J. HIGGINS A SAS Companion for Nonparametric Statistics ©2006. ISBN: 0-534-42220-9.

RICHARD L. SCHEAFFER, WILLIAM MENDENHALL, III, and R. LYMAN OTT **Elementary Survey Sampling, Sixth Edition** ©2006. ISBN: 0-534-41805-8.

BOVAS ABRAHAM and JOHANNES LEDOLTER Introduction to Regression Modeling ©2006. ISBN: 0-534-42075-3.

KENNETH BAKER Optimization Modeling with Spreadsheets ©2006. ISBN: 0-534-49474-9.

6BCSTJSM

GENERAL PROGRAM SCHEDULE H-Hilton Minneapolis HY-Hyatt Regency Minneapolis

MCC-Minneapolis Convention Center

2

MCC-200 ABC NIH Biostatistical Method and Training Grant Applications, **Reviews, and Funding Opportunities—Invited**

Biometrics Section, ENAR, WNAR

Organizer(s): Xihong Lin, Harvard University

Chair(s): Marie Davidian, North Carolina State University

- The Grant Review Process at NIH— Ann M. Hardy, 2:05 p.m. Center for Scientific Review, NIH
- 2:30 p.m. NIH Support for Predoctoral Training and Research in Biostatistics — + John Whitmarsh, National Institutes of Health
- NIH Funding Mechanisms and Biostatistics Grants 2:55 p.m. Portfolio of NCI-+ Ram C. Tiwari, National Cancer Institute
- Winning an NIH Grant: a Reviewer's Perspective-3:20 p.m. Louise Ryan, Harvard University
- Floor Discussion 3:45 p.m.

MCC-200 DE

Review Paper Highlights—Invited

JASA, Reviews

3

Organizer(s): Russell V. Lenth, The University of Iowa

Chair(s): Russell V. Lenth, The University of Iowa

- Membership Functions and Probability Measures of 2:05 p.m. Fuzzy Sets-+ Nozer D. Singpurwalla, George Washington University
- The Price of Kaplan-Meier—Theodore G. Karrison, The 2:50 p.m. University of Chicago; + Paul Meier, Columbia University; Rick Chappell, University of Wisconsin, Madison; Hui Xie, Boston University
- Floor Discussion 3:35 p.m.

4

MCC-208 D

Statistical Methods for Gene-environmental Interaction Studies—Invited

Section on Statistics in Epidemiology, ENAR, WNAR, **Biometrics Section**

Organizer(s): Colin Wu, National Heart, Lung, and Blood Institute; Gang Zheng, National Heart, Lung, and Blood Institute Chair(s): Colin Wu, National Heart, Lung, and Blood Institute

2:05 p.m. A Statistical Method for Adjusting Covariates in Linkage Analysis with Sib Pairs— Gang Zheng, National Heart, Lung, and Blood Institute; Colin Wu, National Heart, Lung, and Blood Institute; Eric Leifer, National Heart, Lung, and Blood Institute; Dean Follmann, National Institute of Allergy and Infectious Diseases; Jing-Ping Lin, National Heart, Lung, and Blood Institute

- Sequential Multiple Decision Procedures (SMDP) To 2:30 p.m. Screen and Validate Signals in Genome-wide Association Scans— Michael A. Province, Washington University School of Medicine; Qunyuan Zhang, Washington University School of Medicine
- 2:55 p.m. Regional Admixture Mapping (RAM) and Structured Association Testing (SAT): a Unified Framework-◆ David B. Allison, University of Alabama at Birmingham; David T. Redden, University of Alabama at Birmingham; T. Mark Beasley, University of Alabama at Birmingham; José R. Fernández, University of Alabama at Birmingham; Hemant Tiwari, University of Alabama at Birmingham; Jasmin Divers, University of Alabama at Birmingham; Robert P. Kimberly, University of Alabama at Birmingham
- Strategies for Gene-by-intervention Association Analysis 3:20 p.m. of SNP Data-M. Daniele Fallin, Johns Hopkins University; 🔶 Rasika Mathias, National Human Genome Research Institute: Alexander Wilson, National Human Genome Research Institute: Enrique Herrera, Johns Hopkins School of Medicine; Lisa Yanek, Johns Hopkins School of Medicine; Diane Becker, Johns Hopkins School of Medicine; Nauder Faraday, Johns Hopkins School of Medicine; Lew Becker, Johns Hopkins School of Medicine

3:45 p.m. Floor Discussion

5

MCC-200 G

* 🛠 Statistical Analysis for Brain Imaging—Invited

International Chinese Statistical Association, **Statistical Sinica, Section on Statistical Graphics**

Organizer(s): John A. D. Aston, Institute of Statistical Science, Academia Sinica; Hwai-Chung Ho, Institute of Statistical Science, Academia Sinica: Michelle Liou, Institute of Statistical Science, Academia Sinica

Chair(s): Philip Cheng, Institute of Statistical Science, Academia Sinica

- Kernel Smoothing on Brain Manifolds-+ Moo K. Chung. 2:05 p.m. University of Wisconsin, Madison
- Bayesian Analysis of fMRI Data with Spatial Priors-2:30 p.m. William D. Penny, University College London
- 2:55 p.m. Aston, Institute of Statistical Science, Academia Sinica; Roger N. Gunn, GlaxoSmithKline; Rainer Hinz, IRSL; Federico E. Turkheimer, Imperial College
- Disc: Keith J. Worsley, McGill University 3:20 p.m.
- 3:40 p.m. Floor Discussion

6

MCC-210 AB

Measurement Issues in Statistical Education—Invited

Section on Statistical Education

Organizer(s): Jerome Reiter, Duke University

Chair(s): Christine Kohnen, Duke University

- **2:05 p.m.** Assessing Effectiveness at the Program Level: Undergraduate Statistics Program Evaluation— Roxy Peck, California Polytechnic State University; Beth Chance, California Polytechnic State University
- Assessing and Fostering Transferable Knowledge-2:35 p.m. ✤ Marsha Lovett, Carnegie Mellon University
- What Do Students Remember from Statistics Class?-3:05 p.m. ✦ Leanna House, Duke University; Jerome Reiter, Duke University; Dalene Stangl, Duke University; David Banks, Duke University
- 3:05 p.m. Disc: Dalene Stangl, Duke University
- 3:35 p.m. Floor Discussion
- 7

MCC-103 D

* 🛠 Enhancing Human Welfare through Large-scale Surveys: The Canadian Story—Invited

SSC, Business and Economics Statistics Section, Section on Survey Research Methods, Social Statistics Section

Organizer(s): Changbao Wu, University of Waterloo

Chair(s): Changbao Wu, University of Waterloo

- **2:05 p.m.** Uses of the NPHS in Examining Health Behavior **Changes**— Mary E. Thompson, University of Waterloo
- 2:30 p.m. The Longitudinal Survey of Immigrants to Canada— Michelle Simard, Statistics Canada
- 2:55 p.m. National Longitudinal Study of Children and Youth (NLSCY): Advancing the Life Quality of Children through Developmental Research in the General Population-Michael H. Boyle, McMaster University
- The Canadian Community Health Survey: Building on 3:20 p.m. the Success from the Past— + Yves Beland, Statistics Canada; Johane Dufour, Statistics Canada; Marc Hamel, Statistics Canada
- Floor Discussion 3:45 p.m.

8

MCC-200 H

* 🛧 Visualization Methods in Homeland Security **Applications**—Invited

Section on Statistical Graphics, Section on Nonparametric Statistics, Section on Statisticians in **Defense and National Security**

Organizer(s): Jeffrey L. Solka, Naval Surface Warfare Center, Dahlgren Division

Chair(s): Jeffrey L. Solka, Naval Surface Warfare Center, Dahlgren Division

- 2:05 p.m. Visualizing Login Sessions To Detect Masqueraders— ◆ David Marchette, Naval Surface Warfare Center, Dahlgren Division
- 2:35 p.m. Challenges and Opportunities Raised by the Expert Panel for the National Visualization and Analytics **Center**— Daniel B. Carr, George Mason University
- Visual Analysis of Text Document Collections-3:05 p.m. Paul Whitney, Pacific Northwest National Laboratory
- 3:35 p.m. Floor Discussion

Medallion Lecture 1—Invited

IMS

9

Organizer(s): David Madigan, Rutgers, The State University of New Jersev

Chair(s): Andrew Nobel, The University of North Carolina at Chapel Hill

2:05 p.m. Information Theory and Risk Analysis for (nearly) Bayes Regression, Prediction, Density Estimation, and Machine **Learning**— Andrew Barron, Yale University

3:30 p.m. Floor Discussion

10

MCC-208 C

MCC-103 E

* 🛠 Statistical Development in Cancer Screening and **Early Detection—Invited**

ENAR, Biopharmaceutical Section, WNAR, Biometrics Section

Organizer(s): Yu Shen, The University of Texas M. D. Anderson Cancer Center

Chair(s): Yu Shen, The University of Texas M. D. Anderson Cancer Center

- **2:05 p.m.** A Natural History Model for Prostate Cancer: Implications on Prevention and Screening Policies-✦ Lurdes Y. T. Inoue, University of Washington; Ruth Etzioni, Fred Hutchinson Cancer Research Center; Christopher Morrell, Loyola College in Maryland; Peter Müller, The University of Texas M. D. Anderson Cancer Center
- Screening Studies and Natural History Models of 2:30 p.m. Cancer—→ Paul Pinsky, National Cancer Institute
- 2:55 p.m. Modeling and Estimation of Trends in Cancer Incidence and Mortality with Application to Prostate Cancer-✦ Alex Tsodikov, University of California, Davis
- Forward and Backward Recurrence Times and Length-3:20 p.m. biased Sampling: Age-specific Models— + Marvin Zelen, Harvard University
- Floor Discussion 3:45 p.m.

🖈 Themed Session 🛭 🕷 Applied Session 🔶 Presenter 🛛 MCC-Minneapolis Convention Center 🛛 H-Hilton Minneapolis 🛛 HY-Hyatt Regency Minneapolis

MCC-200 F

11

* Sensor Networks—Invited

IMS, Section on Statisticians in Defense and National Security, Section on Statistical Graphics

Organizer(s): Bin Yu, University of California, Berkeley

Chair(s): Bin Yu, University of California, Berkeley

- 2:05 p.m. Call and Response: Experiments in Sampling the Environment—◆ Mark H. Hansen, University of California, Los Angeles
- 2:35 p.m. Distributed State Representation for Tracking Problems in Sensor Networks—→ Juan Liu, Palo Alto Research Center; Maurice Chu, Palo Alto Research Center; James Reich, Palo Alto Research Center
- 3:05 p.m. Distributed Localization in Sensor Networks Using Adaptive Multidimensional Scaling—Jose A. Costa, University of Michigan; Neal Patwari, University of Michigan;
 ◆ Alfred O. Hero, III, University of Michigan
- 3:35 p.m. Floor Discussion

12

MCC-102 D

* Metadata Management in Statistical Agencies— Invited

Section on Government Statistics, Social Statistics Section, Business and Economics Statistics Section

Organizer(s): Daniel Gillman, Bureau of Labor Statistics

Chair(s): Daniel Gillman, Bureau of Labor Statistics

- 2:05 p.m. Defining and Using Model-based Metadata for Statistical Concepts and Processes—◆ Peter Struijs, Statistics Netherlands; Robbert Renssen, Statistics Netherlands; Ad Willeboordse, Statistics Netherlands
- **2:25 p.m.** Unified Metadata Management Framework for Economic Statistics— Michael J. Colledge, Australian Bureau of Statistics
- 2:45 p.m. Recent Challenges in Metadata Management: Experience within Statistical Office of the Republic of Slovenia (SORS)— Jozica Klep, Statistical Office of the Republic of Slovenia
- 3:05 p.m. Metadata Repository at Statistics Canada— ◆ Paul Johanis, Statistics Canada
- 3:25 p.m. Disc: Bo Sundgren, Statistics Sweden
- 3:45 p.m. Floor Discussion

13

MCC-212 AB

Recent Applications of Regression Spline Methodology—Invited

Section on Nonparametric Statistics, Business and Economics Statistics Section

Organizer(s): Lijian Yang, Michigan State University

Chair(s): Lijian Yang, Michigan State University

- 2:25 p.m. Identifying Differentially Expressed Transcripts in Temporal Microarray Data—◆ Ping Ma, Harvard University; Tanya Logvinenko, Harvard University; Wenxuan Zhong, Purdue University; Jun S. Liu, Harvard University
- 2:45 p.m. Spline Confidence Band of Leaf Area Index Trend Curve—✦ Jing Wang, Michigan State University; Lijian Yang, Michigan State University
- 3:05 p.m. Time-varying, Coefficient-linear, Cumulative-odds Models for Survival Data—◆ Linxu Liu, Columbia University; Jianhua Huang, University of Pennsylvania
- 3:45 p.m. Floor Discussion

Topic Contributed Sessions 2:00 p.m.-3:50 p.m.

14

MCC-201 AB

Statistics in Genomics and Proteomics: New Applications in the Post-HGP Era—Topic Contributed

Biometrics Section, Section on Bayesian Statistical Science, WNAR

Organizer(s): Sujay Datta, Northern Michigan University

Chair(s): Sujay Datta, Northern Michigan University

- 2:25 p.m. Screening for Differentially Expressed Genes Using the Bayes Factor—◆ Fang Yu, University of Connecticut; Ming-Hui Chen, University of Connecticut; Lynn Kuo, University of Connecticut

- 3:05 p.m. Local Modeling of Global Interactome Networks— Denise Scholtens, Northwestern University
- 3:25 p.m. Genomic Convergence: Using Genomic Clues in the Search for Genes for Complex Traits— + Elizabeth Hauser, Duke University
- Floor Discussion 3:45 p.m.

15

MCC-205 C

* 🛠 Statistical Issues in the Evaluation of Therapeutic **Cardiovascular Devices—Topic Contributed**

Biopharmaceutical Section, WNAR

Organizer(s): Lilly Yue, U.S. Food and Drug Administration; Steve Boch, Medtronic, Inc.

Chair(s): Yao Huang, U.S. Food and Drug Administration

- 2:05 p.m. A Comparison of Two Multiple Imputation Methods for Missing Outcome Data in Clinical Trials—+ Elizabeth Galle, Guidant Corporation; Lei Peng, Guidant Corporation
- Assessing Consistency of Marginal and Individual 2:25 p.m. Treatment Effects in a Clinical Study—+ Zengri Wang, Medtronic, Inc.
- Case Example of the Use of Multiple Logistical 2:45 p.m. Regression Model with Correlated Predictors-✤ Peter Lam, Boston Scientific Corporation; Hong Wang, Boston Scientific Corporation; Joerg Koglin, Boston Scientific Corporation; Mary Russell, Boston Scientific Corporation
- The Effects of Multiple Testing on Operating 3:05 p.m. Characteristics When All Tests Must Be Passed-✦ Jeng Mah, Guidant Corporation; Peter L. Chen, Guidant Corporation; Dong Li, Guidant Corporation
- Disc: Lilly Yue, U.S. Food and Drug Administration 3:25 p.m.
- 3:45 p.m. Floor Discussion

16

MCC-211 A

* 🖈 Bayesian Computation—Topic Contributed

Section on Bavesian Statistical Science

Organizer(s): Samantha R. Cook, Columbia University

Chair(s): Elizabeth A. Stuart, Mathematica Policy Research, Inc.

- 2:05 p.m. Validation of Software for Bayesian Models Using Posterior Quantiles- Samantha R. Cook, Columbia University; Andrew Gelman, Columbia University; Donald B. Rubin, Harvard University
- Moving beyond Compatibility: the Future of the Gibbs 2:25 p.m. Sampler? — David A. van Dyk, University of California, Irvine; Xiao-Li Meng, Harvard University
- 2:45 p.m. Calibration of Mass Spectra — Cavan Reilly, University of Minnesota

- 3:05 p.m. A Bayesian Approach to Modeling an Inhomogeneous Poisson Process with Applications to Call Center **Data**— Jonathan Weinberg, University of Pennsylvania
- Regression Model Search and Uncertainty with Many 3:25 p.m. **Predictors**—◆ Chris Hans, Duke University; Mike West, Duke University
- 3:45 p.m. Floor Discussion

17

MCC-209 AB

* 🖈 Bayesian Methods in Environmental and Ecological Sciences and Global Sea Level Study—Topic Contributed

Section on Bayesian Statistical Science

Organizer(s): Keying Ye, Virginia Polytechnic Institute and State University; Dongchu Sun, University of Missouri, Columbia Chair(s): Dongchu Sun, University of Missouri, Columbia

- Power Prior Approach to the Binomial Test in Water 2:05 p.m. Quality Assessment— Yuyan Duan, Virginia Polytechnic Institute and State University; Keying Ye, Virginia Polytechnic Institute and State University; Eric P. Smith, Virginia Polytechnic Institute and State University
- Bayesian Hierarchical Threshold Models for 2:25 p.m. Categorizing Heterogenous Ecological Habitat **Preferences**— Penelope Pooler, Virginia Polytechnic Institute and State University
- Bayesian Hierarchical Models for Response Rates in 2:45 p.m. Hunter Attitude Surveys— Xiaoming Gao, Missouri Department of Conservation; Zhuogiong He, University of Missouri, Columbia; Dongchu Sun, University of Missouri, Columbia
- 3:05 p.m. Bayesian Analysis of Trends in Response Waves for **Deer Hunter Attitude Surveys**— + Jillian Lane, University of Missouri, Columbia; Dongchu Sun, University of Missouri, Columbia
- Physical-statistical Modeling of Ice-stream 3:25 p.m. **Dynamics**— Chen Quin Lam, The Ohio State University; Mark Berliner, The Ohio State University; Yongku Kim, The Ohio State University; Noel Cressie, The Ohio State University; Kenneth Jezek, The Ohio State University
- 3:45 p.m. Floor Discussion

18

MCC-102 E

*** Exploration, Impact, and Adjustment for Item and Unit** Nonresponse in Demographic Surveys and Censuses— **Topic Contributed**

Section on Government Statistics, Social Statistics Section, Section on Survey Research Methods

Organizer(s): Nancy A. Bates, U.S. Census Bureau Chair(s): John Hall, Mathematica Policy Research, Inc.

- **2:05 p.m.** Item Nonresponse Error for the 100% Data Items on the Census 2000 Long Form Questionnaire— Thomas Chesnut, U.S. Census Bureau
- 2:25 p.m. Survey Comparison of Item Nonresponse and Unit Nonresponse in Household Surveys—✦ John S. Dixon, Bureau of Labor Statistics
- 2:45 p.m. Introducing Income Imputation: Improving Data Quality in the Consumer Expenditure Survey—◆ Geoffrey Paulin, Bureau of Labor Statistics
- 3:05 p.m. Assessing the Impact of High-effort Interviews on Health Estimates— → Catherine Simile, National Center for Health Statistics; James Dahlhamer, National Center for Health Statistics; Pei-Lu Chiu, National Center for Health Statistics; Gulnur Scott, National Center for Health Statistics
- 3:25 p.m. Disc: Jane Gentleman, National Center for Health Statistics
- 3:45 p.m. Floor Discussion
- 19

MCC-103 F

Experiments on the Earth: Statistics for Geophysical Models and Data—Topic Contributed

Section on Statistics and the Environment, WNAR Chair(s): Jan Hannig, Colorado State University

- **2:25 p.m.** Statistical Downscaling Climate— A Mathieu Vrac, The University of Chicago; Michael Stein, The University of Chicago
- 2:45 p.m. Combining Climate Model Output for Assessments of Climate Change—◆ Stephan Sain, University of Colorado, DHSC; Reinhard Furrer, National Center for Atmospheric Research; Douglas Nychka, National Center for Atmospheric Research
- 3:05 p.m. Spatial Prediction of Extreme Value Return Levels— ◆ Daniel Cooley, University of Colorado at Boulder; Philippe Naveau, University of Colorado at Boulder; Douglas Nychka, National Center for Atmospheric Research
- 3:25 p.m. A 2-D Model Diagnostic and Correction for the Prediction of Total Column Ozone—◆ Serge Guillas, Georgia Institute of Technology; George Tiao, The University of Chicago; Donald J. Wuebbles, University of Illinois, Urbana-Champaign; Alexis Zubrow, The University of Chicago

3:45 p.m. Floor Discussion

20

★ ☆ Statistical Issues in Biometric Authentication— Topic Contributed

Section on Statisticians in Defense and National Security

Organizer(s): Michael Schuckers, St. Lawrence University Chair(s): Jennifer Schumi, Harvard School of Public Health

- 2:05 p.m. An Introduction to Some Statistical Issues in Biometric Authentication—↓ Michael Schuckers, St. Lawrence University
- 2:25 p.m. Generalized Linear Mixed Model Evaluation of Face Verification Algorithms Emphasizing Human Subject Characteristics— ← Geof Givens, Colorado State University; Ross Beveridge, Colorado State University; Bruce Draper, Colorado State University
- 2:45 p.m. Improved Face Authentication Based on Statistical Models: a Frequency Domain Approach—✦ Sinjini Mitra, Carnegie Mellon University
- 3:05 p.m. Challenges for Statistical Scaling of Biometric Authentication—◆ Edwin P. Rood, Independent Consultant
- **3:25 p.m.** Bio in the Statistics of Biometric Authentication?— ◆ Peter Imrey, Cleveland Clinic Foundation
- 3:45 p.m. Floor Discussion

21

MCC-103 C

MCC-211 B

** The Census 2000 Master Trace Sample Database: an Overview and Illustration of Its Research Potential— Topic Contributed1

Section on Survey Research Methods, Social Statistics Section

Organizer(s): Jennifer Tancreto, U.S. Census Bureau

Chair(s): James Treat, U.S. Census Bureau

- 2:05 p.m. Master Trace Sample Database: a Unique Opportunity for Census 2000 Research—↓ Joan M. Hill, U.S. Census Bureau; Jason D. Machowski, U.S. Census Bureau
- 2:25 p.m. Determining the Effectiveness of Multiple Nonresponse Followup Contact Attempts on Response and Data Quality—✦ Jennifer Tancreto, U.S. Census Bureau; Michael Bentley, U.S. Census Bureau
- 2:45 p.m. Census 2000 Nonresponse Followup: Discrepancies in Enumerator-assigned Housing Unit Status— → Michael Bentley, U.S. Census Bureau; Jennifer Tancreto, U.S. Census Bureau
- **3:25 p.m.** Disc: Susan Schechter, U.S. Office of Management and Budget
- **3:45 p.m.** Floor Discussion

22

* Models of Customer Response and Value—Topic Contributed

Section on Statistics and Marketing Organizer(s): Wendy Moe, University of Maryland Chair(s): Wendy Moe, University of Maryland

- 2:05 p.m. Self-modeling Functional Data Analysis in Consumer **Research**— → Terry Elrod, University of Alberta; Xin Ge, University of Alberta
- Experimental Design on the Front Lines of Marketing: 2:25 p.m. Testing New Ideas To Increase Direct Mail Sales-✤ Johannes Ledolter, The University of Iowa
- SURF: Structural Unduplicated Reach and 2:45 p.m. Frequency— Kristen O'Donnell, GfK Custom Research, Inc.; Stan Lipovetsky, GfK Custom Research, Inc.
- A Model of the Purchase Quantity and Timing-3:05 p.m. + Enping (Shirley) Mai, Syracuse University; Raja Velu, Syracuse University
- Issues in Modeling Retention within and across 3:25 p.m. **Cohorts**— Fric Bradlow. The Wharton School: Peter Fader, University of Pennsylvania; David Schweidel. The Wharton School
- Floor Discussion 3:45 p.m.

23

MCC-102 F

MCC-103 A

Issues in Transportation Statistics—Topic Contributed

Section on Government Statistics

Organizer(s): Promod Chandhok, Bureau of Transportation Statistics

Chair(s): Michael P. Cohen, Bureau of Transportation Statistics

- 2:05 p.m. Are We Better off Accepting Proxy Responses?— Promod Chandhok, Bureau of Transportation Statistics
- How Are Business Cycle Shocks Propagated?— + Brian 2:25 p.m. Sloboda, U.S. Department of Transportation; Vincent W. Yao, University of Arkansas, Little Rock
- 2:45 p.m. The Effect of Optimal Arterial Cycle Length on Intersection Delays in a Coordinated Arterial System- Mohammad Qureshi, University of Missouri, Rolla; Gary Gadbury, University of Missouri, Rolla; Navin Sugathan, KCI Technologies
- Comparison of Queue Clearance Models for Multilane 3:05 p.m. Approach Opposing Permissive Left Turns— + V. A. Samaranayake, University of Missouri, Rolla; Mohammad Qureshi, University of Missouri, Rolla; Rohit Lasod, Johnson Engineering

Ensuring Data Quality in the Annual Department of 3:25 p.m. Transportation (DoT) Performance and Accountability **Report**— Alan K. Jeeves, Bureau of Transportation Statistics

3:45 p.m. Floor Discussion

Topic Contributed Panels 2:00 p.m.-3:50 p.m.

MCC-205 D 24 **Reaching the MBA Audience—Topic Contributed**

Business and Economics Statistics Section. Section on Statistical Education

Organizer(s): Keith Ord, Georgetown University

Chair(s): Stephen Pollard, California State University, Los Angeles

- **Panelists:** + Raja Velu, Syracuse University
 - Douglas Zahn, G & G Associates
 - Dawn Porter, Georgetown University
 - ✤ William Parr, University of Tennessee
 - ✦ Sandy Balkin, Pfizer, Inc.

3:40 p.m. Floor Discussion

25

MCC-208 A

☆ Costs and Benefits of ASA Membership—Topic Contributed

Section on Risk Analysis

Organizer(s): David Banks, Duke University

Chair(s): Duane Steffey, Exponent, Inc.

- **Panelists:** + Jimmy Doi, California Polytechnic State University
 - ♦ Angela Patterson, GE Global Research
 - Mary Batcher, Ernst & Young LLP
 - Paul M. Johansen, Tibotec, Inc.
 - ✦ Stephen Porzio, The American Statistical Association

3:45 p.m. Floor Discussion

Regular Contributed Sessions 2:00 p.m.-3:50 p.m.

26

MCC-103 B

* 🖈 Applying Ourselves to Social and Environmental **Issues**—Contributed

Section on Survey Research Methods, Social Statistics Section

Chair(s): Johnny Blair, Abt Associates, Inc.

2:05 p.m. Designing a Sampling Method for a Survey of Iowa **High School Seniors**— Kyle Hewitt, Lawrence University; Michael D. Larsen, Iowa State University

MCC-102 A

Themed Session * Applied Session **MCC**-Minneapolis Convention Center H-Hilton Minneapolis HY-Hyatt Regency Minneapolis ♦ Presenter

- 2:20 p.m. Origins of the Estate and Personal Wealth Sample **Design**— Paul McMahon, U.S. Internal Revenue Service
- 2:35 p.m. Teleworking at the U.S. Census Bureau—+ Jason D. Machowski, U.S. Census Bureau; Julie A. Bouffard, U.S. Census Bureau; Joan M. Hill, U.S. Census Bureau; Jennifer Tancreto, U.S. Census Bureau
- 2:50 p.m. Survey of Boaters and Marinas— Marla Smith, U.S. Environmental Protection Agency; Elizabeth Kim, U.S. Environmental Protection Agency
- 3:05 p.m. Variation in Survey Estimates of Children with National Center for Education Statistics; Elvira Hausken, National Center for Education Statistics; Stacey Bielick, American Institutes for Research
- A Mixture Model for Catch-effort Experiments— 3:20 p.m. Changxuan Mao, University of California, Riverside
- 3:35 p.m. Ten Million Children Are Dying in the Poor World— ◆ David Fitch, Universidad del Valle de Guatemala

27

MCC-200

Interdisciplinary Approaches to Statistics Education— Contributed

Section on Statistical Education

Chair(s): Jessica Kohlschmidt, The Ohio State University

- A Collaboration: Statistics Class and Human Physiology 2:05 p.m. Lab—→ Diane Fisher, Louisiana State University; S. Renee Robichaux, Louisiana State University
- Interdisciplinary Undergraduate Research: Habitat 2:20 p.m. Suitability Models of the Missouri Bladder-pod-Hyun-joo Kim, Truman State University
- Phased Project Sequences To Reinforce DOE and 2:35 p.m. Statistical Quality Methods Education — David Zeitler, Grand Valley State University; Paul Stephenson, Grand Valley State University
- Undergraduate Summer Research Doing Statistical 2:50 p.m. Bioassessment: Training Students in Data Analysis within an Interdisciplinary Program- Dean Nelson, University of Pittsburgh, Greensburg; Cynthia Walter, Saint Vincent College
- Integrating the Teaching of Statistics and Computer 3:05 p.m. Literacy Courses as a Foundation for Business **Research**— Bodapati V. R. Gandhi, University of Puerto Rico
- **One Dataset, Six Projects** + Brian E. Smith, 3:20 p.m. McGill University
- Floor Discussion 3:35 p.m.

28

Design of Experiments I—Contributed

Section on Physical and Engineering Sciences, Section on Quality and Productivity

Chair(s): Shelly Melroe, General Mills, Inc.

- 2:05 p.m. Fraction of Design Space Plots for Examining Mixture Design Robustness to Measurement Errors— Ayca Ozol-Godfrey, Wyeth; Christine Anderson-Cook, Los Alamos National Laboratory
- Efficient Experimental Designs for the Estimation of 2:20 p.m. Hyperparameters in Hierarchical Bayes Models-♦ Qing Liu, The Ohio State University
- Optimal Three-level Designs for Response Surfaces-2:35 p.m. Robert Mee, University of Tennessee
- Statistical Properties of Rechtschaffner Designs-2:50 p.m. Xianggui Qu, Oakland University
- Optimal Nonregular Designs as Alternatives to the 3:05 p.m. 16-Run and 32-Run Regular Fractional Factorials- Debra K. Ingram, Arkansas State University; Steffany Novosad, Arkansas State University
- Average Correlations in Projections Designs with 3:20 p.m. Quantitative Factors— + Cheryl Dingus, The Ohio State University; Angela Dean, The Ohio State University
- Design Efficiency under Model Uncertainty for 3:35 p.m. Nonregular Fractions of General Factorials- Abhyuday Mandal, Georgia Institute of Technology: Rahul Mukerjee, Indian Institute of Management, Calcutta

29

MCC-102 C * New Research in Quality Control and Monitoring— Contributed

Section on Quality and Productivity

Chair(s): Li Wang, Virginia Polytechnic Institute and State University

- 2:05 p.m. A Destructive Sampling Method Designed for Highquality Production Processes (DSM-HQ)-+ Ronald Bremer, Texas Tech University; Francisco Delgadillo, Texas Tech University
- Efficient Sampling Plans for Control Charts for 2:20 p.m. Monitoring the Mean and Variance of an Autocorrelated Process—◆ Xin Zhong, Virginia Polytechnic Institute and State University; Marion R. Reynolds, Jr., Virginia Polytechnic Institute and State University
- A Nonparametric Statistic for Joint Mean-variance 2:35 p.m. Quality Control — + J.D. Opdyke, DataMinelt
- Losses from Use of Individual Control Charts-2:50 p.m. ✤ Joyce Orsini, Fordham University

🖈 Themed Session 🛭 🕷 Applied Session 🔶 Presenter 🛛 MCC-Minneapolis Convention Center 🛛 H-Hilton Minneapolis 🛛 HY-Hyatt Regency Minneapolis

- 3:05 p.m. A Bayesian Use of the EWMA To Detect Jumps at the Startup Phase of a Process— Panagiotis Tsiamyrtzis, Athens University of Economics and Business; Douglas M. Hawkins, University of Minnesota
- Optimal Two-sided CUSUM Stopping Rules for Change-3:20 p.m. point Detection in the Brownian Motion Model with University
- 3:35 p.m. Floor Discussion

30

MCC-102 B

* Multiple Testing and Bias Reduction—Contributed

Section on Statistical Computing, Section on **Nonparametric Statistics**

Chair(s): Aiyou Chen, Bell Labs, Lucent Technologies

- 2:05 p.m. Posterior Inference for Computer Adaptive Ability University; Eric Loken, The Pennsylvania State University
- An Upper Confidence Bound of the False Discovery 2:20 p.m. of Medicine
- Power of Pairwise Comparisons in the Equal Variance 2:35 p.m. and Unequal Sample Size Case + Philip Ramsey, Queens College, CUNY; Patricia P. Ramsey, Fordham University
- A Permutation Test To Compare Aggregate Matrices of 2:50 p.m. Frequency Data: Young Differ from Older Mexicans on Emotion Labels— Ramon Durazo-Arvizu, Northwestern University; Robert W. Schrauf, Pennsylvania State University
- Power of ANOM for Poisson and Binomial Data-3:05 p.m. Peter Wludyka, University of North Florida; Sannah Irion, University of North Florida: Dawn Bullock, University of North Florida; LaTrecia Taylor, University of North Florida; Damon Ogilvie, University of North Florida
- Bias Reduction with Generalized Jackknife Data 3:20 p.m. Sharpening— Ennis D. McCune, Stephen F. Austin State University; Sandra L. McCune, Stephen F. Austin State University
- 3:35 p.m. A New Resampling Method To Reduce Small Sample Bias—+ Haiyan Bai, University of Cincinnati; Wei Pan, University of Cincinnati; LihShing Wang, University of Cincinnati

31 **MCC-202 AB** A New Look at Old Tests—Contributed

Biometrics Section, WNAR

Chair(s): B. M. Golam Kibria, Florida International University

A Multivariate, Two-sample Mean Test for Small Sample 2:05 p.m. Size and Missing Data— + Yujun Wu, University of

Medicine and Dentistry of New Jersey; Marc G. Genton, Texas A&M University: Leonard A. Stefanski, North Carolina State Universitv

- Exact Tests for Negligible Interaction in Two-way Linear 2:20 p.m. Models—◆ Bin Cheng, Columbia University; Jun Shao, University of Wisconsin, Madison
- Two-sample T-test under General Conditions-+ Jin 2:35 p.m. Xu, University of California, Riverside; Arjun K. Gupta, Bowling Green State University; Xinping Cui, University of California, Riverside
- The ANCOVA Model for the Binary Response Variable— 2:50 p.m. ♦ Yi-Ting Hwang, National Taipei University
- Adaptive Tests and Confidence Intervals Thomas 3:05 p.m. O'Gorman, Northern Illinois University
- Minimal Assumption, Scale-adjusted, Mantel-Haenszel 3:20 p.m. Tests—→ Stuart A. Gansky, University of California, San Francisco
- 3:35 p.m. Dependency Measures under Bivariate Homogeneous Shock Models— + Yingfu Li, University of Houston, Clear Lake

MCC-205 B

* 🛠 Specificity, Sensitivity, and ROC Curves—Contributed

Biometrics Section, WNAR

32

Chair(s): Yuxiao Tang, Rush University Medical Center

- 2:05 p.m. Detecting and Assessing Multiple Correlated Diagnostic Tests with Receiver Operating Characteristic Curves-+ Feng Gao, Washington University in St. Louis; Chengjie Xiong, Washington University in St. Louis; Yan Yan, Washington University in St. Louis; Kai Yu, Washington University in St. Louis; Zhengjun Zhang, Washington University in St. Louis
- Estimation and Comparison of Diagnostic Accuracy 2:20 p.m. with Survival Diagnostic Tests-Application to the Diagnosis of Early-stage Alzheimer's Disease-✦ Chengjie Xiong, Washington University in St. Louis
- Empirical Likelihood-based Inference for the Area Under 2:35 p.m. the ROC Curve— + Gengsheng Qin, Georgia State University; Xiao-Hua (Andrew) Zhou, University of Washington
- Bavesian Nonparametric Estimation of ROC Curves 2:50 p.m. When the True Disease State Is Unknown- Chong Wang, Cornell University; Bruce Turnbull, Cornell University; Yrjö Gröhn, Cornell University
- Statistical Comparison of Antimicrobial Susceptible 3:05 p.m. Disease Control and Prevention
- Assessment on Agreement Studies Using Adjusted 3:20 p.m. Kappa and Yule's Index-+ Jun-mo Nam, National Cancer Institute



You are invited to the JSM FIRST-TIME ATTENDED orientation and reception

Sunday, August 7 6:00 p.m.–7:30 p.m. MCC-L100 F

OPEN TO ALL

(Dinner groups will form after the reception.)

Learn more about how to get the most out of your 1st JSM experience, meet new people, and network.

AGENDA:

Introduction, Julia L. Bienias, President, The Caucus for Women in Statistics

"Cosmic Connections: Networking at the JSM," Sandra Stinnett, Duke University Medical Center

Reception (light hors d'oeuvres to be served)

This reception is sponsored by: ASA, ENAR, IMS, SSC, WNAR, The Caucus for Women in Statistics

🖈 Themed Session 🛭 🕷 Applied Session 🔶 Presenter 🛛 MCC-Minneapolis Convention Center 🛛 H-Hilton Minneapolis 🛛 HY-Hyatt Regency Minneapolis

Comparison of Predictive Values of Two Diagnostic Tests 3:35 p.m. from the Same Sample of Subjects Using Weighted Least Squares — + Wenguan Wang, University of Alabama at Birmingham

33

MCC-200 J

Statistical Genetics—Contributed

Biometrics Section, WNAR

Chair(s): Ruzong Fan, Texas A&M University

- 2:05 p.m. Genealogical Theory for a Random Mating Population with Two Sexes and an Autosomal Locus-Edward Pollak, Iowa State University
- 2:20 p.m. Incorporating Missing Data Methods for Familial Genetic Data-+ Hemant Tiwari, University of Alabama at Birmingham; Solomon K. Musani, University of Alabama at Birmingham; Varghese George, University of Alabama at Birmingham; T. Mark Beasley, University of Alabama at Birmingham
- A Flexible Monte Carlo Approach to Multipoint Linkage 2:35 p.m. **Analysis**— Wen-Chang Wang, National Health Research Institutes; I-Shou Chang, National Health Research Institutes; Yuan-Chuan Chuang, Ming Chuan University; Chao A. Hsiung, National Health Research Institutes
- 2:50 p.m. Joint Localization of Two Linked Disease Susceptibility Genes Using Affected Relative Pairs— Wan-Yu Lin, Graduate Institute of Epidemiology
- 3:05 p.m. A Score Test for Linkage Analysis Allowing for Missing Parental Information — Jing Han, New York University; Yongzhao Shao, New York University
- Parametric Approach to Genomic Imprinting Analysis 3:20 p.m. with Applications to Angelman's Syndrome— Sanjay Shete, The University of Texas M. D. Anderson Cancer Center
- Genome Scans with Gene-covariate Interaction— 3:35 p.m. ✤ Jie Peng, University of California, Davis; Hsiu-Khuern Tang, Hewlett-Packard Company; David Siegmund, Stanford University

34

MCC-208 B

* 🛠 Microarray and Genomics—Contributed

Biopharmaceutical Section, ENAR, Section on Statistical Graphics, Biometrics Section

Chair(s): Fred Djang, Bristol-Myers Squibb Company

- RNA Interference HTS: a New Biotechnology for 2:05 p.m. **Discovering a Novel Class of Drugs**— \bigstar Xiaohua Zhang, Merck Research Laboratories
- Power Comparison of Statistical Methods for Identifying 2:20 p.m. Differential Expression Genes in Microarray

Zhang, Merck Research Laboratories; Jianjun Li, Merck Research Laboratories; Wei Nan, Merck & Co., Inc.; Benjamin I. Sun, Merck & Co., Inc.

Simple Statistical and Graphical Methods in Evaluating 2:35 p.m. Adequacy of Linear Amplification of RNA—Yongzheng Ding, Northwestern University; Li Xu, Northwestern University; Shan Chen, Northwestern University; Irene B. Helenowski, Northwestern University; Raymond Bergan, Northwestern University:
 Borko Jovanovic, Northwestern University

2:50 p.m. Generating Forests of Tree-based Models by Permuting the Model-building Process—+ Bret Musser, Merck Research Laboratories

3:05 p.m. Cosmetics in Microarray: a Program for Automatically Masking Blemishes in Affymetrix Chips-✤ Mayte Suarez Farinas, The Rockefeller University; Maurizio

Pellegrino, The Rockefeller University; Knut M. Wittkowski, The Rockefeller University; Marcelo O. Magnasco, The Rockefeller Universitv

- 3:20 p.m. Zyomyx Protein Biochip: Normalization and Analysis- Lisa Ying, Merck & Co., Inc.; Chidambaram Ramachandran, Merck & Co., Inc.; Ellen Rohde, Biogenldec; Linda Kochanski, Merck & Co., Inc.; Dita Rasper, Merck & Co., Inc.; Stephanie Tuck, Merck & Co., Inc.; Vladimir Svetnik, Merck & Co., Inc.
- Using Statistical Growth-curve Models To Quantify the 3:35 p.m. Information in Phenotype Microarray Experiments- Imola Fodor, Lawrence Livermore National Laboratory; David O. Nelson, Lawrence Livermore National Laboratory; Ann E. Holtz, Lawrence Livermore National Laboratory; Sandra L. McCutchen-Maloney, Lawrence Livermore National Laboratory

35

MCC-211 C

* Topics in Multivariate Analyisis—Contributed

General Methodology, Social Statistics Section, **Section on Nonparametric Statistics**

Chair(s): Mary Putt, University of Pennsylvania

- 2:05 p.m. Robust BACON Principle Component Analysis for High**dimensional Data** Average Ave Gulsen Kiral, Cukurova University
- Comparison of the Performance of Simple Structure 2:20 p.m. Indices: the DETECT R-ratio, Bentler's Simplicity Index, and the Loading Simplicity Index-+ Holmes Finch, Ball State University; Kirk Stage, Ball State University
- Interpretation of Principal Components: Methodological 2:35 p.m. Aspect—+ Lev Sverdlov, Health Dialog Data Services
- **Relative Importance and Proportional Marginal Variance** 2:50 p.m. Decomposition (PMVD) — + Barry Feldman, Prism Analytics/DePaul University

GENERAL PROGRAM SCHEDULE H-Hilton Minneapolis HY-Hyatt Regency Minneapolis

- **3:20 p.m.** Variance-covariance Estimation with Application to Intercellular Signaling—→ Scott Holan, University of Missouri, Columbia
- **3:35 p.m.** Stability of the Principal Components— Abdul-Hamid Al-Ibrahim, Kuwait University

36

MCC-213 AB

Nonparametric Methods—Contributed Section on Nonparametric Statistics

Chair(s): Marten H. Wegkamp, Florida State University

- 2:05 p.m. Three-dimensional Assessment of Image-guided Therapy—◆ Kelly Zou, Harvard Medical School
- **2:20 p.m.** Kurtosis Orderings for Multivariate Distributions and Their Applications— Jin Wang, Northern Arizona University
- 2:35 p.m. A Weighted Estimation Method for the Pareto Variance—◆ Mei Ling Huang, Brock University; Percy Brill, University of Windsor; Donald Gross, George Mason University
- 2:50 p.m. On the Link between Smooth and EDF Tests for Goodness-of-fit— ♦ Olivier Thas, Ghent University; John Rayner, University of Wollongong
- **3:05 p.m.** Restricted Estimation of the Cumulative Incidence Functions Corresponding to k Competing Risks—
 ◆ Hammou Elbarmi, Baruch College, CUNY; Hari Mukerjee, Wichita State University
- 3:35 p.m. Comparison of Curves Utilizing a New Method of Smallsample Smoothing with Forestry Application— ◆ Kathryn Prewitt, Arizona State University

Special Presentation 4:00 p.m.-5:50 p.m.

37

MCC-200 ABC

Introductory Overview Lecture on Visual Data Mining

ASA, ENAR, IMS, SSC, WNAR, Section on Statisticians in Defense and National Security, Biometrics Section

Organizer(s): Wendy Martinez, Office of Naval Research

Chair(s): Daniel J. Rope, SPSS Inc.

4:05 p.m. Visual Data Mining—→ Edward J. Wegman, George Mason University

- 4:55 p.m. GGobi Meets R: Interactive High-dimensional Data Visualization as Part of a Complete Data Analysis—
 ◆ Deborah Swayne, AT&T Labs-Research
- 5:45 p.m. Floor Discussion

Invited Sessions 4:00 p.m.-5:50 p.m.

38 Graphical Markov Models—Invited

IMS, Section on Statistical Graphics

Organizer(s): Michael Perlman, University of Washington

Chair(s): Michael Perlman, University of Washington

- 4:05 p.m. Inferring Parameters and Structure of Markov Random Field Models—✦ Max Welling, University of California, Irvine
- **4:30 p.m.** Convex Surrogates and Stable Message-passing in Markov Random Fields: Combined Approximation of Marginals and Parameters— ♦ Martin J. Wainwright, University of California, Berkeley
- **4:55 p.m.** Bidirected Models for Binary Data—◆ Thomas S. Richardson, University of Washington; Mathias Drton, University of California, Berkeley
- 5:20 p.m. ARMA Time-series Modeling with Graphical Models—
 ◆ Bo Thiesson, Microsoft Research; David M. Chickering, Microsoft Research; David Heckerman, Microsoft Research; Christopher Meek, Microsoft Research
- 5:45 p.m. Floor Discussion

39

Neyman Lecture—Invited

IMS

Organizer(s): David Madigan, Rutgers, The State University of New Jersey

Chair(s): Peter Guttorp, University of Washington

- **4:05 p.m.** Dynamic Indeterminism in Science— → David R. Brillinger, University of California, Berkeley
- 5:35 p.m. Floor Discussion

40

MCC-200 G

MCC-200 J

Semiparametric Modeling in Longitudinal Data Analysis—Invited

ENAR, Section on Nonparametric Statistics, Business and Economics Statistics Section, Social Statistics Section, Section on Survey Research Methods, Section on Statistics in Epidemiology, WNAR, Biometrics Section

Organizer(s): Runze Li, The Pennsylvania State University Chair(s): Annie Qu, Oregon State University

MCC-200

- 4:05 p.m. A Change-point, Mixed-effects Approach for the Analysis of Intervention Effects in Longitudinal Studies — Colin Wu, National Heart, Lung, and Blood Institute; Xin Tian, National Heart, Lung, and Blood Institute; Heejung Bang, Cornell University
- 4:30 p.m. Wavelet-based Functional Mixed Models— + Jeffrey S. Morris, The University of Texas M. D. Anderson Cancer Center
- 4:55 p.m. Variable Selection and Empirical-likelihood-based Inference for Measurement Error Data—+ Hua Liang, St. Jude Children's Research Hospital
- Semiparametric Time-varying Coefficients Regression 5:20 p.m. Model for Longitudinal Data — + Yanging Sun, University of North Carolina, Charlotte; Hulin Wu, University of Rochester
- Floor Discussion 5:45 p.m.

41

MCC-102 B * 🛠 Human Improvements through Quality—Invited

Section on Quality and Productivity, Section on Physical and Engineering Sciences, Business and **Economics Statistics Section**

Organizer(s): John D. Barrett, University of Northern Alabama Chair(s): Angela Patterson, GE Global Research

- The Impact of Quality on the Human Condition— 4:05 p.m. ✤ Roger W. Hoerl, GE Global Research
- 4:35 p.m. Human Improvement through Quality: Economic and
- 5:05 p.m. Statistical Tools and the Quality of Life-++ Lynne Hare, Kraft Foods
- Floor Discussion 5:35 p.m.

42

MCC-205 C

* Integrating Multiple Sources of Genomic Data—Invited

Biometrics Section, ENAR, Biopharmaceutical Section, WNAR

Organizer(s): Marina Vannucci, Texas A&M University Chair(s): Marina Vannucci, Texas A&M University

- Identifying Chromosome Clusters and Over-represented 4:05 p.m. Functions of Differentially Expressed Genes in Complementary cDNA Microarray Experiments— Erin Conlon, University of Massachusetts; Patrick Eichenberger, Harvard University; Jun S. Liu, Harvard University
- Characterizing and Finding Short DNA-binding Motifs in 4:30 p.m. an Evolutionary Context — + Haiyan Huang, University of California, Berkeley
- Integrating Pathway Information in DNA Microarray Data 4:55 p.m. Analysis- Mahlet G. Tadesse, University of Pennsylvania
- Disc: Jun S. Liu, Harvard University 5:20 p.m.
- 5:40 p.m. Floor Discussion

43 MCC-211 D

* 🖈 Improving the Measurement of Disability—Invited

Social Statistics Section, Section on Health Policy Statistics, Section on Government Statistics, Section on Survey Research Methods

Organizer(s): Susan Schechter, Office of Management and Budget Chair(s): David Keer, U.S. Department of Education

Disability Data in the Decennial Census and the 4:05 p.m. American Community Survey: Review of Recent Design and Operations— + Sharon M. Stern, U.S. Census Bureau

- 4:30 p.m. Development, Testing, and Recommendations for Questions on Disability for the American Community Survey— Barbara M. Altman, National Center for Health Statistics; Theresa J. DeMaio, U.S. Census Bureau; Kristen S. Miller, National Center for Health Statistics
- 4:55 p.m. Designing Questions To Identify People with Disabilities in Labor Force Surveys: a History of the Work of BLS to Measure the Employment Level of Adults with Disabilities-+ Terence M. McMenamin, Bureau of Labor Statistics; Douglas L. Kruse, Rutgers, The State University of New Jersey; Tom Hale, Social Security Administration; Haejin Kim, California State University, Dominguez Hills
- The Washington Group on Disability Statistics: 5:20 p.m. International Efforts toward Comparable General Disability Measures— Jennifer Madans, National Center for Health Statistics
- 5:45 p.m. Floor Discussion

44

MCC-102 A * Case Studies in the Physical and Engineering Sciences—Invited

Section on Physical and Engineering Sciences, Section on Quality and Productivity

Organizer(s): Angela Dean, The Ohio State University

Chair(s): Angela Dean, The Ohio State University

- 4:05 p.m. Statistics for New Products: Concept to Market in 10 Minutes—Fred Hulting, General Mills, Inc.; + Jon Coltz, General Mills, Inc.
- 4:15 p.m. Computer Experiments: Some Knee-jerk Applications-William I. Notz, The Ohio State University
- 4:25 p.m. Designing an Aging Study- Joanne Wendelberger, Los Alamos National Laboratory
- Seven Error Terms! Are You Kidding?— Thomas 4:35 p.m. Loughin, Kansas State University
- Repeated Measures, Split Plots, and Missing Data: 4:45 p.m. a Mobile Computing Field Study-+ Daniel T. Voss, Wright State University; Mary M. Wesler, University of Dayton; Jennie J. Gallimore, Wright State University

GENERAL PROGRAM SCHEDULE H-Hilton Minneapolis HY-Hyatt Regency Minneapolis

☆ Themed Session * Applied Session ◆ Presenter MCC-Minneapolis Convention Center

- **4:55 p.m.** Designing and Identifying Multistage Experiments— ◆ Derek Bingham, Simon Fraser University
- **5:05 p.m.** Statistical Modeling of a Chemical Reaction— A Martha Gardner, GE Global Research
- 5:15 p.m. The Crossover Design: 2-D or Not 2-D—◆ Reid D. Landes, University of Arkansas for Medical Sciences; John VanDyk, Iowa State University
- **5:25 p.m.** The BHH Tomato Example Revisited— A Robert Easterling, Itinerant Professor
- 5:35 p.m. Disc: Russell V. Lenth, The University of Iowa
- 5:45 p.m. Floor Discussion

45

MCC-102 E

MCC-102 F

★ Bayesian Methods in Federal Statistics—Invited

Section on Bayesian Statistical Science

Organizer(s): Malay Ghosh, University of Florida

Chair(s): Malay Ghosh, University of Florida

- 4:05 p.m. A Bayesian Analysis of Two-way Categorical Data from Small Areas Incorporating Intraclass Correlation—
 ◆ Balgobin Nandram, Worcester Polytechnic Institute; Jai W. Choi, National Center for Health Statistics
- **4:30 p.m.** A Hierarchical Bayesian Nonresponse Model for Twoway Categorical Data from Small Areas with Uncertainty about Ignorability— ♦ Myron Katzoff, National Center for Health Statistics; Balgobin Nandram, Worcester Polytechnic Institute
- 5:20 p.m. Selection-bias-corrected Models for Evaluating Weighting Class and Multiple Imputation Methods of Adjusting for Partial Response When Missing Data Are Not Missing at Random—◆ Philip J. Smith, U.S. Centers for Disease Control and Prevention; Lawrence Marsh, University of Notre Dame
- 5:45 p.m. Floor Discussion

46

\Rightarrow Statistical Methods for Monitoring Our Aquatic Resources—Invited

Section on Statistics and the Environment, ENAR, WNAR

Organizer(s): Jennifer A. Hoeting, Colorado State University Chair(s): Don Stevens, Jr., Oregon State University

4:05 p.m. Nonparametric Small-area Estimation Using Penalized Spline Regression— Jean D. Opsomer, Iowa State University; Jay Breidt, Colorado State University; Gerda

Claeskens, Katholieke Universiteit Leuven; Goeran Kauermann, Universitaet Bielefeld; Giovanna Ranalli, Universita di Perugia

- **4:35 p.m.** Some New Spatial Statistical Models for Stream Networks— Jay Ver Hoef, Alaska Department of Fish and Game
- 5:05 p.m. Bayesian Models for a Multivariate Discrete Response: Comparing Impacted and Nonimpacted Streams—
 ♦ Jennifer A. Hoeting, Colorado State University; Devin S. Johnson, University of Alaska Fairbanks; Megan Dailey, Colorado State University

5:35 p.m. Floor Discussion

MCC-211 B

$\$ \Rightarrow Statistical Analysis of Functional Neuroimaging Data—Invited

Section on Statistical Computing, WNAR, Section on Statistical Graphics, Biometrics Section

Organizer(s): Jonathan Taylor, Stanford University

Chair(s): Jonathan Taylor, Stanford University

4:05 p.m.	Spatial Smoothing To Control Degrees of Freedom in fMRI Analysis— Keith J. Worsley, McGill University
4:35 p.m.	Sensitivity and Specificity of FDR Methods in Neuroimaging— Thomas Nichols, University of Michigan
5:05 p.m.	Wavelet-based Statistical Analysis of fMRI Data— ◆ Ivo D. Dinov, University of California, Los Angeles; John Boscardin, University of California, Los Angeles; Michael S. Mega, Neural-Net Research; Arthur W. Toga, University of

5:35 p.m. Floor Discussion

48

47

MCC-202 AB

$* \Rightarrow$ Statistical Methods for Spatial Data—Invited

WNAR, Section on Bayesian Statistical Science, Section on Nonparametric Statistics, ENAR, Section on Statistics and the Environment, Section on Statistical Graphics, Biometrics Section

Organizer(s): Francesca Dominici, Johns Hopkins University

Chair(s): Tyson Rogers, University of Minnesota

California, Los Angeles

- **4:05 p.m.** Bayesian Models for Spatial Extremes—Uli Schneider, Geophysical Statistics Project, NCAR; Douglas Nychka, National Center for Atmospheric Research; Daniel Cooley, University of Colorado at Boulder; ◆ Eric Gilleland, National Center for Atmospheric Research
- **4:35 p.m.** Spatial Modeling of Environmental Exposures, Diseases, and Confounders from National Databases— A Roger D. Peng, Johns Hopkins University

- Bayesian Spatial Boundary Analysis for Areal Health 5:05 p.m. Outcome Data— Bradley P. Carlin, University of Minnesota; Haijun Ma, University of Minnesota
- 5:35 p.m. Floor Discussion

Invited Panels 4:00 p.m.-5:50 p.m.

49

MCC-208 B

*** Total Survey Error: Past, Present, and Future—Invited**

Section on Survey Research Methods. Social Statistics Section

Organizer(s): Paul Biemer, RTI International, The University of North Carolina at Chapel Hill

Chair(s): Michael D. Larsen, Iowa State University

- **Panelists:** + Paul Biemer, RTI International, University of North Carolina at Chapel Hill
 - Robert Groves, University of Michigan
 - ✦ Alan Zaslavsky, Harvard University
 - ✤ William D. Kalsbeek, University of North Carolina at Chapel Hill

5:45 p.m. Floor Discussion

50

MCC-103 D

* The History of Regression and Correlation—Invited

The American Statistician, Social Statistics Section, **Section on Statistical Education**

Organizer(s): James Albert, Bowling Green State University

Chair(s): John Walker, California Polytechnic State University

- **Panelists:** + James Hanley, McGill University
 - ✦ Lee Wilkinson, Northwestern University
 - Michael J. Rovine, The Pennsylvania State University
 - Fritz J. Scheuren, University of Chicago

5:35 p.m. Floor Discussion

Invited Poster Sessions 4:00 p.m.-5:50 p.m.

51

MCC-Level Two Lobby B

Invited Poster Session—Invited

Biometrics Section, Section on Statistical Computing, General Methodology. Section on Statistics and the Environment, Section on Survey Research Methods

Organizer(s): Ying Kuen Cheung, Columbia University

Chair(s): Ying Kuen Cheung, Columbia University

Probability, Mathematical Statistics, Stochastic Processes

01 Saddlepoint Approximations to Distribution Functions-✤ John Kolassa, Rutgers, The State University of New Jersey

Data Mining and Knowledge Discovery, Machine Learning

02 University of Toronto; Andrey Feuerverger, University of Toronto

L1-norm Multicategory Support Vector Machine and Its 03 **Solution Path**— Lifeng Wang, University of Minnesota; Xiaotong Shen, University of Minnesota

Reliability and Survival Modeling

Sample-size Formula for Clustered Survival Data Using 04 Weighted Log-rank Statistics— + Ronald Gangnon, University of Wisconsin, Madison; Michael Kosorok, University of Wisconsin, Madison

Spatial Statistics, Time Series, Spatio-temporal Modeling

05 Predicting Exceedance Regions for Geostatistical Processes-✤ Jian Zhang, The Ohio State University; Noel Cressie, The Ohio State University; Peter F. Craigmile, The Ohio State University

Sampling and Survey Methodology

Estimation of Prevalence of Overweight in Small Areas: a 06 Robust Extension of Fay-Herriot Model — Dawei Xie, University of Pennsylvania

Genetics, Bioinformatics, Computational Biology

Robust Estimation and Testing of Haplotype Effects in Case-07 **control Studies**— Andrew S. Allen, Duke University; Glen A. Satten, U.S. Centers for Disease Control and Prevention

Biometrics, Biostatistics, Epidemiology

- 08 Categorizing Continuous Explanatory Variables Using Nonparametric Regression— Sean M. O'Brien, Duke University
- 09 Testing Equality of Ordered Means in the General Linear Model — Michael P. McDermott, University of Rochester
- Variance Estimation of Crossvalidation Estimators of the 10 **Generalization Error**— + Hong Tian, Columbia University; Marianthi Markatou, Columbia University; Shameek Biswas, Columbia University; George Hripcsak, Columbia University

🖈 Themed Session 🔹 Applied Session 🔶 Presenter 🛛 MCC-Minneapolis Convention Center 🛛 H-Hilton Minneapolis 🛛 HY-Hyatt Regency Minneapolis

Topic Contributed Sessions 4:00 p.m.-5:50 p.m.

52

MCC-103 A

* Evaluation of Statistical Consulting Programs in an Academic Setting—Topic Contributed

Section on Statistical Consulting, Section on Statistical Education

Organizer(s): Manuela Huso, Oregon State University

Chair(s): Manuela Huso, Oregon State University

- **4:05 p.m.** Metrics Used To Evaluate Purdue University's Statistical Consulting Service—◆ Bruce Craig, Purdue University
- **4:25 p.m.** An Example of a Consulting Center Program Assessment— ♦ K. B. Boomer, The Pennsylvania State University; Andrea M. Piccinin, The Pennsylvania State University
- **4:45 p.m.** Evaluation of Consultants: Hiring, Progress, and Promotion—◆ Edward Rothman, University of Michigan
- **5:05 p.m.** Disc: H. Dean Johnson, University of Idaho/Washington State University
- 5:25 p.m. Disc: M. Bridget Zimmerman, The University of Iowa
- 5:45 p.m. Floor Discussion

53

MCC-200 H

ROC Methods in Diagnostic Device Evaluation— Topic Contributed

Section on Statistics in Epidemiology, Biopharmaceutical Section, WNAR

Organizer(s): Michael Lu, Edwards Lifesciences; Peter Lam, Boston Scientific Corporation

Chair(s): Hollington Lu, U.S. Food and Drug Administration

- 4:05 p.m. Receiver Operating Characteristic (ROC) Curve for Demographic Variable Dependent Diagnostic Method—
 ◆ Michael Lu, Edwards Lifesciences; Victoria Petrides, Abbott Laboratories
- **4:25 p.m.** Analysis of Multireader, Multitest Receiver Operating Characteristic (ROC) Curves— Xiao-Hua (Andrew) Zhou, University of Washington; Xiao Song, University of Washington
- 4:45 p.m. Receiver Operation Characteristic Curve Method for Surrogate Endpoints for Predicting Target Revascularization in TAXUS Stent Clinical Trials—
 → Hong Wang, Boston Scientific Corporation; Peter Lam, Boston Scientific Corporation; Joerg Koglin, Boston Scientific Corporation; Mary Russell, Boston Scientific Corporation

- 5:05 p.m. The Role of Late Loss in Predicting Target Lesion Revascularization (TLR) in TAXUS Stented Coronary Lesions—◆ Zheng (Frank) Zhou, Boston Scientific Corporation; Yongyi Yu, Boston Scientific Corporation; Peter Lam, Boston Scientific Corporation
- **5:25 p.m.** Establishment of a Surrogate Marker Application to Cardiovascular Drug Eluting Stent Trial—◆ Roseann White, Guidant Corporation
- 5:45 p.m. Floor Discussion

54

MCC-213 AB

** Administrative Records: Input/Output— Topic Contributed

Section on Government Statistics, Section on Survey Research Methods

Organizer(s): Wendy Alvey, U.S. Census Bureau; Lisa Blumerman, U.S. Census Bureau

Chair(s): Thomas Petska, Internal Revenue Service

- **4:05 p.m.** Acquisition and Protection of Administrative Records: a U.S. Census Bureau Perspective— → Patricia Melvin, U.S. Census Bureau; Lisa Blumerman, U.S. Census Bureau
- 4:45 p.m. Internal Revenue Service Area-to-area Migration Data: Strengths, Limitations, and Current Uses— ◆ Emily Gross, U.S. Internal Revenue Service
- 5:05 p.m. Statistical Uses of Social Security Administrative Data—◆ Dawn E. Haines, Social Security Administration; Brian Greenberg, Social Security Administration
- 5:45 p.m. Floor Discussion

55

MCC-211 C

** Multiple Imputation in Mental Health Services Research—Topic Contributed

Section on Health Policy Statistics, ENAR, Section on Survey Research Methods, Social Statistics Section, WNAR, Biometrics Section

Organizer(s): Juned Siddique, University of California, Los Angeles Chair(s): Thomas R. Belin, University of California, Los Angeles

4:05 p.m. Multiple Imputation of a Depression Treatment Trial Using an Iterative Predictive Mean Matching Hotdeck— → Juned Siddique, University of California, Los Angeles; Thomas R. Belin, University of California, Los Angeles

- 4:25 p.m. Multiple Imputation To Adjust for Under-reporting in the National Latino and Asian American Survey-✤ Bonnie Ghosh-Dastidar, RAND Statistics Group; Chih-nan Chen, Cambridge Health Alliance; Naihua Duan, University of California, Los Angeles; Margarita Alegria, Cambridge Health Alliance
- 4:45 p.m. Sequential Predictive Mean Matching Method of Multiple Imputation — Trivellore Raghunathan, University of Michigan; Florian Koller, GfK Custom Research, Inc.; Nathaniel Schenker, National Center for Health Statistics; Susanne Raessler, University of Erlangen-Nuremberg
- Disc: Naihua Duan, University of California, Los Angeles 5:05 p.m.
- 5:25 p.m. Disc: James O'Malley, Harvard Medical School
- 5:45 p.m. Floor Discussion

56

MCC-102 D

★ Bayesian Selection in Random Effects and **Covariance Structure Models—Topic Contributed**

Section on Bayesian Statistical Science, Section on Statistics in Epidemiology, ENAR, WNAR, Biometrics Section

Organizer(s): David Dunson, National Institute of Environmental Health Sciences

Chair(s): David Dunson, National Institute of Environmental Health Sciences

- Bayesian Correlation Estimation and Applications-4:05 p.m. ✦ Merrill Liechty, Drexel University; John Liechty, The Pennsylvania State University; Peter Mueller, The University of Texas M. D. Anderson Cancer Center
- Variable Selection in Semiparametric Mixed Effects 4:25 p.m. Models— → Bo Cai, National Institute of Environmental Health Sciences; David Dunson, National Institute of **Environmental Health Sciences**
- Bayesian Covariance Selection— Adrian Dobra, Duke 4:45 p.m. University
- Joint Models for Longitudinal Binary and Continuous 5:05 p.m. Processes — Xuefeng Liu, University of Florida
- An Empirical Bayes Method for Fitting Semiparametric 5:25 p.m. Pennell, The University of North Carolina at Chapel Hill/NIEHS; David Dunson, National Institute of Environmental Health Sciences
- Floor Discussion 5:45 p.m.

MCC-212 AB 57 * Testing Multiple and/or Secondary Hypotheses in **Clinical Trials—Topic Contributed**

Biopharmaceutical Section, WNAR

Organizer(s): Abdul J. Sankoh, Aventis Pharmaceuticals Chair(s): Wayne Weng, Novo Nordisk, Inc.

Non-inferiority Testing for Multiple Binary Endpoints-4:05 p.m. ✤ Isaac Nuamah, Johnson & Johnson

Issues with Cross-trial Estimation of Active-control 4:25 p.m. Effect in the Traditional Two-arm, Active-control Trial **Design** Abdul J. Sankoh, Aventis Pharmaceuticals

- 4:45 p.m. Estimations of Treatment Effects on Multiple Endpoints for Clinical Trials with Interim Analyses — + Michael Lee. Merck Research Laboratories; Hui Quan, Merck Research Laboratories
- 5:05 p.m. Secondary Endpoints and Triaged Analyses in Clinical Trials— ← Lemuel Moye, The University of Texas Health Science Center at Houston
- 5:25 p.m. Disc: Mohammad Hugue, U.S. Food and Drug Administration
- 5:45 p.m. Floor Discussion

58

MCC-103 B

Business Register Quality Practices of Various Agencies—Topic Contributed

Business and Economics Statistics Section, Section on Survey Research Methods

Organizer(s): Shirin Ahmed, U.S. Census Bureau; Franklin Winters, U.S. Census Bureau

Chair(s): Howard R. Hogan, U.S. Census Bureau

- 4:05 p.m. A Comparison for the Business Registers Used by the Bureau of Labor Statistics and the U.S. Census Bureau— ← Lucia Foster, U.S. Census Bureau; Joel Elvery, Bureau of Labor Statistics; Randy Becker, U.S. Census Bureau; Cornell Krizan, U.S. Census Bureau; Sang Nguyen, U.S. Census Bureau; David Talan, Bureau of Labor Statistics
- 4:25 p.m. Business Register Quality Metrics— Sheryl Konigsberg, Bureau of Labor Statistics; David Talan, Bureau of Labor Statistics; Richard Clayton, Bureau of Labor Statistics
- 4:45 p.m. Analytical Bias Reduction for Small Samples in the U.S. **Consumer Price Index**— Alph Bradley, Bureau of Labor Statistics
- Analyzing the JOLTS Hires and Separations Data-5:05 p.m. ✤ Jason Faberman, Bureau of Labor Statistics
- 5:25 p.m. An Automated Industry Coding Application for New U.S. Business Establishments— Anne T. Kearney, U.S. Census Bureau; Michael E. Kornbau, U.S. Census Burea
- 5:45 p.m. Floor Discussion

GENERAL PROGRAM SCHEDULE H-Hilton Minneapolis HY-Hyatt Regency Minneapolis

MCC-Minneapolis Convention Center

59

MCC-210 AB * Recent Advances in Psychological and Educational Measurement—Topic Contributed

Social Statistics Section. Section on Survey Research Methods, Section on Bayesian Statistical Science Organizer(s): Sandip Sinharay, Educational Testing Service Chair(s): Carolyn Shettle, Westat

- **4:05 p.m.** Detecting Differential Item Functioning for Small Samples— Sandip Sinharay, Educational Testing Service
- Estimating Variance in Highly Clustered Survey 4:25 p.m. **Samples**— Jiahe Qian, Educational Testing Service
- A Bayesian IRT Model for Comparative Item 4:45 p.m. Performance under Dual Modes of Survey Administration or Educational Assessment— Louis T. Mariano, RAND Corporation; Maria Orlando, RAND Corporation; Bonnie Ghosh-Dastidar, RAND Statistics Group
- An Item Response Model for Multidimensional Unfolding 5:05 p.m. Preferential Choice Data — + Jimmy de la Torre, Rutgers, The State University of New Jersey
- Floor Discussion 5:25 p.m.

Topic Contributed Panels 4:00 p.m.-5:50 p.m.

60

MCC-208 A

* 🛠 Counting Out Loud: Data Collection Issues Essential for Improving the Welfare of Sexual Minorities—Topic Contributed

Section on Survey Research Methods, Social Statistics Section

Organizer(s): Barry Johnson, U.S. Internal Revenue Service

Chair(s): Arthur Kennickell, Federal Reserve Board

- Panelists:

 Randall Sell, Columbia University
 - Susan Cochran, University of California, Los Angeles
 - ♦ Garv Gates, The Williams Project
 - ✦ Lee Badgett, University of Massachusetts
- Floor Discussion 5:35 p.m.

61

MCC-205 D

NCI and the Cancer Biomedical Informatics Grid (caBIG)—Current and Future Roles for Biostatisticians— **Topic Contributed**

Biometrics Section. WNAR

Organizer(s): Terry Hyslop, Thomas Jefferson University Chair(s): Zhezhen Jin, Columbia University

- **Panelists:** + Terry Hyslop, Thomas Jefferson University
 - Shannon McWeeney, Oregon Health and Science University
 - Joyce Niland, City of Hope National Medical Center
 - Christine McLaren, University of California, Irvine
 - ✦ Leslie Derr, National Cancer Institute

5:35 pm Floor Discussion

Regular Contributed Sessions 4:00 p.m.-5:50 p.m.

62 **MCC-205 B**

**** DNA Data and Microarry Measurements—Contributed**

Biometrics Section. WNAR

Chair(s): Hongmei Zhang, University of West Florida

- 4:05 p.m. Simplified Sequential Multiple Decision Procedures (SSMDP) for Genome Scans—+ Qunyuan Zhang, Washington University School of Medicine; Michael A. Province, Washington University School of Medicine
- Why Does Shrinking the Variance Estimates Help the 4:20 p.m. Multiple Testing for a Large Number of Populations Such as Genes?— → Peng Liu, Cornell University; J. T. Gene Hwang, Cornell University
- 4:35 p.m. Detecting Peaks in a High-resolution Map of Active Promoters in the Human Genome Using Doubleregression Model — + Ming Zheng, University of California, Los Angeles; Yingnian Wu, University of California, Los Angeles; Tae Hoon Kim, Ludwig Institute for Cancer Research, UCSD; Leah Barrera, University of California, San Diego; Chunxu Qu, Ludwig Institute for Cancer Research, UCSD; Michael Singer, Nimblegen Systems, Inc.; Todd Richmand, Nimblegen Systems, Inc.; Roland Green, Nimblegen Systems, Inc.; Bing Ren, University of California, San Diego
- 4:50 p.m. A Mixture Model in Nucleosome Core DNA Sequence Alignment— Ji-Ping Wang, Northwestern University; Jonathan Widom, BMBCB, Northwestern University
- A Likelihood-based Approach to Modeling Real-time 5:05 p.m. RT-PCR Data with Right Censoring— + Yi He, University of Minnesota; Bonnie LaFleur, Vanderbilt University
- 5:20 p.m. Comparison of Links between Quantitative Trait Loci and Gene Expression Data-+ Bing Han, The Pennsylvania State University

Floor Discussion 5:35 p.m.

63

Genetic Association and Complex Traits—Contributed

Biometrics Section, Social Statistics Section, WNAR Chair(s): Saunak Sen, University of California, San Francisco

- 4:05 p.m. Guidelines for Genome-wide, Haplotype-based Association Studies Using SNPs—+ Chun Zhang, Affymetrix, Inc.
- Multilocus LD Measure and Tagging SNP Selection with 4:20 p.m. Ohio State University; Shili Lin, The Ohio State University
- Powerful Statistics for Testing the Null Hypothesis of No 4:35 p.m. Association versus the Alternative of One Associated Category in 2-by-m Tables (m>4)—+ Jeanine Houwing-Duistermaat, Leiden University Medical Center; Rachid el Galta, Leiden University Medical Center; Hans van Houwelingen, Leiden University Medical Center
- A Modified Quasi-likelihood Score Test for Evaluating 4:50 p.m. Candidate Genes in Case-control Studies- Timothy Thornton, The University of Chicago; Mary Sara McPeek, The University of Chicago
- 5:05 p.m. Microarray Multidisciplinary Research Team Overview— ✦ Laura L. Johnson, National Center for Alternative and Complimentary Medicine
- Floor Discussion 5:20 p.m.

64

MCC-103 C

MCC-205 A

🖈 Bayesian Asymptotic, Semiparametric, and **Nonparametric Inference—Contributed**

Section on Bayesian Statistical Science, ENAR, **Biometrics Section**

Chair(s): Herbert Lee, University of California, Santa Cruz

- 4:05 p.m. Saddlepoint Approximations for Matched Case-control Problems — + Upasana Santra, University of Florida; Malay Ghosh, University of Florida
- A Generalized Maximum Likelihood Prior— 4:20 p.m. Anna Nicolaou, University of Macedonia; Mihaela Aslan, Yale University
- Semiparametric Bayesian Inference for Multilevel 4:35 p.m. Repeated Measurement Data— + Gary Rosner, The University of Texas M. D. Anderson Cancer Center; Peter Mueller, The University of Texas M. D. Anderson Cancer Center; Fernando A. Quintana, Pontificia Universidad Catolica de Chile
- Bayesian Semiparametric Inference Based on Ranks in 4:50 p.m. Linear Models— Xiaojiang Zhan, Merck & Co., Inc.

- Posterior Consistency in Nonparametric Problems under 5:05 p.m. Gaussian Process Priors— Taeryon Choi, Carnegie Mellon University; Mark J. Schervish, Carnegie Mellon Universitv
- Applications of Levy Processes in Bayesian 5:20 p.m. **Nonparametric Modeling**— Chong Tu, Duke University; Merlise Clyde, Duke University; Robert L. Wolpert, Duke Universitv
- Generalized Spatial Dirichlet Process Model-5:35 p.m. ✤ J. A. Duan, Duke University; Michele Guindani, Bocconi University; Alan E. Gelfand, Duke University

65

MCC-208 C

Robustness—Contributed

General Methodology, Section on Nonparametric **Statistics**

Chair(s): Dongseok Choi, Oregon Health & Science University

- Higher-order Asymptotics for the Mixed-effects Linear 4:05 p.m. Model—◆ Sigfrido Iglesias-Gonzalez, University of Toronto
- 4:20 p.m. Robust and Efficient Estimation under Data **Grouping**— Ann Lin, Washington University in St. Louis; Xuming He, University of Illinois, Urbana-Champaign
- Determining the Number of Clusters in Data via the 4:35 p.m. Weighted Gap Statistic- Mingjin Yan, Virginia Polytechnic Institute and State University
- Exact Bounded Risk Two-stage Estimation under 4:50 p.m. Dependent Terminal Sample Size and Estimator— ✤ William Pepe, University of Connecticut; Nitis Mukhopadhyay, University of Connecticut
- Exact Test Size in the General Univariate Linear Model 5:05 p.m. under Violation of Homogeneity of Variance with Cluster Samples of Unequal Size— + Jacqueline Johnson, The University of North Carolina at Chapel Hill; Keith E. Muller, The University of North Carolina at Chapel Hill
- 5:20 p.m. Robust Estimation to Location-scale Models-Wang Qiong, North Carolina State University
- Walk-trimmed Means— Mingxin Wu, Michigan State 5:35 p.m. University

66

MCC-201 AB

* Analysis of Truncated/Censored Observations and Survival Outcomes—Contributed

ENAR, Section on Statistics in Epidemiology, WNAR, **Biometrics Section**

Chair(s): David Dahl, Texas A&M University

Some Thoughts on the Relative Survival Rate— 4:05 p.m. Christiana Drake, University of California, Davis

🖈 Themed Session 🛭 🕷 Applied Session 🔶 Presenter 🛛 MCC-Minneapolis Convention Center 🛛 H-Hilton Minneapolis 🛛 HY-Hyatt Regency Minneapolis

- **4:20 p.m.** Tests of the Equality of Two Cumulative Incidence Functions—◆ Ruta Bajorunaite, Marquette University
- **4:35 p.m.** Median Regression Analysis Using Left- and Rightcensored Observations— ◆ Sundar Subramanian, University of Maine
- 5:05 p.m. Flexible Cure Rate Modeling under Latent Activation Schemes— → Freda Cooner, University of Minnesota; Sudipto Banerjee, University of Minnesota; Bradley P. Carlin, University of Minnesota; Debajyoti Sinha, Medical University of South Carolina
- 5:35 p.m. A Weighted Empirical Estimation of a Distribution Function with Interval-censored and Truncated Observations—
 ◆ Hsiao-Chuan Tien, The University of North Carolina at Chapel Hill; Pai-Lien Chen, Family Health International

67

MCC-200 DE

General Methodology—Contributed Biopharmaceutical Section, WNAR

Chair(s): Rajagopalan Srinivasan, INC Research, Dataspectrum

- **4:05 p.m.** A Test for Monotonicity of Normal Means with Unequal Variances— → Arthur Roth, Pfizer, Inc.
- **4:20 p.m.** Use of the Fieller-Hinkley Distribution of the Ratio of Random Variables in Testing for Noninferiority and Equivalence— Kallappa Koti, U.S. Food and Drug Administration
- **4:35 p.m.** Fitting Polyexponentials and Quasipolynomials to HIV Viral Load Data— ◆ Les Huson, GNB Limited; Jain Chung, F. Hoffman-La Roche; Mickey Salgo, F. Hoffman-La Roche
- **4:50 p.m.** Detecting Epistasis among the Quantitative Trait Loci→ Wei Ning, Syracuse University; Hyune-Ju Kim, Syracuse University
- 5:05 p.m. A Tolerance Interval-based, Two-stage Sequential Quality Assurance Test on Content Uniformity of Drug—
 ♦ Meiyu Shen, U.S. Food and Drug Administration; Yi Tsong, U.S. Food and Drug Administration
- **5:35 p.m.** Weighted Nonparametric Maximum Likelihood Estimation of a Mixing Distribution— Ying Zhang, Virginia Polytechnic Institute and State University; Chaofeng

Liu, Eli Lilly and Company

68 MCC-208 D # Financial Risk Analysis—Contributed

Section on Risk Analysis

Chair(s): Edward Melnick, New York University

- 4:05 p.m. Nonparametric Inference of Value at Risk for Dependent Financial Returns—Song Xi Chen, Iowa State University;
 ♦ Chengyong Tang, Iowa State University
- **4:20 p.m.** Modeling of Operational Risk Losses— termanuel Yashchin, IBM
- **4:35 p.m.** Tail Index Estimation for Partitioned Insurance Loss Data—◆ Ping-Hung Hsieh, Oregon State University; John Henry, Oregon State University
- **4:50 p.m.** Risk Modeling under Segmentation— Aun Xie, Tsinghua University
- 5:05 p.m. On the Application of Survival Analysis To Predict Business Failure—Edgar Ortiz, Dun & Bradstreet;
 ♦ Wei Zhou, Dun & Bradstreet
- 5:20 p.m. On the Application of Zero Inflated Count Models to Business Delinquency Prediction—◆ Edgar Ortiz, Dun & Bradstreet; Paul Chin, Dun & Bradstreet Global Decision Sciences
- 5:35 p.m. Floor Discussion

69

Splines and Time Series—Contributed

Section on Nonparametric Statistics

Chair(s): Kaisheng Song, Florida State University

- **4:20 p.m.** Generalized Varying Coefficient Models for Longitudinal Data—◆ Damla Senturk, The Pennsylvania State University; Hans-Georg Mueller, University of California, Davis
- 4:35 p.m. Testing for Superiority among Two Time Series—
 ◆ Fang Li, Indiana University-Purdue University, Indianapolis; Hira L. Koul, Michigan State University
- 4:50 p.m. Penalized Spline Models for Functional Data—
 ◆ Fang Yao, Colorado State University; Thomas Lee, Colorado State University
- 5:05 p.m. Random-effects Selection in a Nonlinear Mixed Model with Many Parameters—✦ Karen Chiswell, North Carolina State University; John F. Monahan, North Carolina State University

MCC-103 E

Themed Session * Applied Session ♦ Presenter

- 5:20 p.m. The Effect of Serial Correlation on the Shapiro-Wilk and Wilcoxon Tests — + Yulia Gel, University of Waterloo; Weiwen Miao, Macalester College; Joseph L. Gastwirth, George Washington University
- Penalized Spline Estimation for Generalized Partially 5:35 p.m. Linear Single-index Models — + Yan Yu, University of Cincinnati

70

MCC-211 A

**** Mixtures, Missing Data, and EM—Contributed**

Section on Statistical Computing

Chair(s): Robert Shumway, University of California, Davis

- 4:05 p.m. Efficient Computational Strategies for Normal Mixture Models with Missing Information — + Tsung-I Lin, Tunghai University; Jack C. Lee, National Chiao-Tung University
- On Lassoing Mixtures— + Guan Xing, Case Western 4:20 p.m. Reserve University; J. Sunil Rao, Case Western Reserve University
- Analyzing the Model Fit of Finite Mixture Models-4:35 p.m. + Bettina Gruen, Vienna University of Technology; Friedrich Leisch, Vienna University of Technology

- 4:50 p.m. Estimating Mixtures of Normals Using UNMIX— Hasan Hamdan, James Madison University
- 5:05 p.m. Gaussianization-based Quasi-imputation strategies for Longitudinal Binary Responses— + Hakan Demirtas, University of Illinois, Chicago
- Accelerating the EM Algorithm without Much Fuss: 5:20 p.m. Squared Extrapolation Methods (SQUAREM)-✤ Ravi Varadhan, Johns Hopkins University; Christophe Roland, Université des Sciences et Technologies de Lille
- MLE of Multivariate Normal Parameters in the Presence 5:35 p.m. of Left-censored and Missing Values-✦ Heather Hoffman, Virginia Commonwealth University; Robert E. Johnson, Virginia Commonwealth University

71

MCC-103 F

Assessments of Students' Learning and Attitudes in Introductory Statistics—Contributed

Section on Statistical Education

Chair(s): Ann Cannon, Cornell College

4:05 p.m. Assessment of Materials for Engaging Students in Statistical Discovery- Amy G. Froelich, Iowa State University; W. Robert. Stephenson, Iowa State University; William M. Duckworth, Iowa State University

Statistics: The Art and Science of Learning from Data

Alan Agresti, University of Florida Christine Franklin, University of Georgia



Alan Agresti and Christine Franklin bring their extensive real-world and teaching experience to a new introductory statistics text that addresses the needs and realities of today's students.

Challenging the established organization and structure of the intro statistics text, they offer a book that makes statistics a central science in modern life-accessible and engaging without compromising rigor.

To learn more about Agresti/Franklin and our other statistics offerings, please visit Prentice Hall at booths 601 and 603!







GENERAL PROGRAM SCHEDULE H-Hilton Minneapolis HY-Hyatt Regency Minneapolis

- 4:20 p.m. Applying an Action-research Model To Assess Student Understanding of the Central Limit Theorem in Postcalculus Probability and Statistics Courses—
 ♦ Myrtis L. Lunsford, Longwood University; Ginger Holmes Rowell, Middle Tennessee State University; Tracy Goodson-Espy, Appalachian State University
- 4:35 p.m. Brigham Young University TestBank: an Automated System for Unique Test Generation and Correction—
 ◆ David G. Whiting, Brigham Young University; Del T. Scott, Brigham Young University
- 4:50 p.m. Evaluation of Classification Accuracy and Consistency in Educational Testing—Lisue Chen, CTB/McGraw-Hill;
 ◆ Matthew Finkelman, CTB/McGraw-Hill; David Rogosa, Stanford University
- **5:05 p.m.** An Example of Utilizing Data Analysis for Assessing a Math General Education Curriculum—✦ Charles Todd, Montana Tech, The University of Montana
- 5:20 p.m. Getting Students Involved in Learning Introductory Statistics in a Large Lecture Setting—✦ Jackie Miller, The Ohio State University
- 5:35 p.m. Floor Discussion

72

MCC-200 F

Recurrent Events, Competing Risks, and Other Challenges in Survival Analysis—Contributed

Section on Statistics in Epidemiology, ENAR, WNAR, Biometrics Section

Chair(s): Ying Guo, Emory University

- 4:20 p.m. A Novel Application of Survival Analysis to the Study of Infant Birth Weight— → Katherine Hoggatt, University of California, Los Angeles; Sander Greenland, University of California, Los Angeles; Beate Ritz, University of California, Los Angeles
- **4:35 p.m.** Markovian Multistate Regression Models for Cardiovascular Diseases—★ Somesh Chattopadhyay, Florida State University
- **4:50 p.m.** Analysis of Competing Risks with Frequent Tied-event Times—◆ Robert Glynn, Brigham and Women's Hospital; Bernard Rosner, Harvard Medical School; William G. Christen, Brigham and Women's Hospital
- 5:05 p.m. Attributable Risk Estimation in Longitudinal Studies with Censoring—↓ Cynthia S. Crowson, Mayo Clinic; Terry

M. Therneau, Mayo Clinic; Sherine E. Gabriel, Mayo Clinic; W. Michael O'Fallon, Mayo Clinic

- 5:20 p.m. Comparing Smoothing Techniques for Modeling Exposure-response Curves in Cox Models— Donna Spiegelman, Harvard School of Public Health;
 ◆ Usha S. Govindarajulu, Harvard School of Public Health; Ellen Eisen, Harvard School of Public Health
- **5:35 p.m.** Recurrent Event Models in the Presence of a Terminal Event: Comparison, Inference, and Data Analysis—
 ◆ Xianghua Luo, Johns Hopkins University; Mei-Cheng Wang, Johns Hopkins University

73

MCC-209 AB

$\$ \Rightarrow Survey Data in Health and Epidemiological Applications—Contributed

Section on Survey Research Methods

Chair(s): Christopher H. Johnson, U.S. Centers for Disease Control and Prevention

- 4:05 p.m. Uses of the Medicare Current Beneficiary Survey for Analysis across Time— → David Ferraro, Westat; Hongji Liu, Westat; Ravi Sharma, Westat
- 4:20 p.m. Using Repeated Measures Techniques To Analyze Cluster-correlated Survey Responses—
 ♦ Celia Eicheldinger, RTI International; G. Gordon Brown, RTI International; James Chromy, RTI International
- 4:35 p.m. Application of Confidence Interval Methods for Small Proportions in the Health Care Survey of DoD Beneficiaries— Amang Sukasih, Mathematica Policy Research, Inc.; Donsig Jang, Mathematica Policy Research, Inc.; Michael Hartzell, U.S. Department of Defense
- 4:50 p.m. Incorporating Multiple Observations into Logistic Regression Models of Incident Disease— ◆ Julia Bienias, Rush University Medical Center; Phillip S. Kott, National Agricultural Statistics Service; Todd L. Beck, Rush University Medical Center; Denis A. Evans, Rush University Medical Center

- 5:35 p.m. Adjusting for Nonresponse in the Health Care Survey of DoD Beneficiaries— Nancy Clusen, Mathematica Policy Research, Inc.; Haixia Xu, Mathematica Policy Research, Inc.; Michael Hartzell, U.S. Department of Defense

Contributed Posters 8:00 p.m.-9:50 p.m.

MCC-Level Two Lobby B 74 **Contributed Poster Session 1—Contributed**

Business and Economics Statistics Section. **Biometrics Section, Biopharmaceutical Section,** General Methodology, Section on Government Statistics, Section on Nonparametric Statistics, Section on Statistical Education, Section on Statistics and the Environment, Section on Statistics in Epidemiology, Section on Teaching Statistics in the Health Sciences, ENAR

Organizer(s): Ying Kuen Cheung, Columbia University Chair(s): Ying Kuen Cheung, Columbia University

Biometrics, Biostatistics, Epidemiology

- 01 Sigmoidally-transformed Cosine Curves: Mathematical Model for Circadian Rhythms with Nonsinusoidal Shapes- Matthew Marler, University of California, San Diego; Philip Gehrman, Pennsylvania Center for Sleep and Respiratory Physiology; Jennifer Martin, University of California, Los Angeles
- Statistical Analysis of Bioassays of Environmental Toxicants 02 Using the Nematode Caenorhabditis Elegans—+ Sandra McBride, Duke University; Grace E. Kissling, National Institute of Environmental Health Sciences; Windy Boyd, Duke University; Jon Freedman, Duke University
- 03 Predicting Time-to-clinical Stability and Length of Hospital Stay in Patients with Community-acquired Pneumonia— Andrew S. LaJoie, University of Louisville; Rafeal De La Cruz, University of Louisville; Douglas J. Lorenz, University of Louisville; Julio A. Ramirez, University of Louisville
- 04 Utilizing Propensity Scores To Test Treatment Effects in Survival Data— Jingxia Liu, Medical College of Wisconsin; Meijie Zhang, Medical College of Wisconsin
- 05 Clinical vs. Statistical View of the Association of Waist vs. Body Mass Index with Incident Diabetes: a Literature-based Metaanalysis — A Gabriela Vazquez, University of Minnesota; Sue Duval, University of Minnesota; David Jacobs, University of Minnesota
- 06 Analyzing the National Longitudinal Survey of Youth: a Comparison of Statistical Methods— + Jonathan Mahnken, University of Kansas Medical Center; Chaoyang Li, University of Kansas Medical Center; Niaman Nazir, University of Kansas Medical Center; Joseph So, University of Kansas Medical Center; Harsohena Kaur, University of Kansas Medical Center; Jasjit Ahluwalia, University of Kansas Medical Center

Business, Financial, and Marketing Statistics

07 The Financial Impact of Global Events on the Home Improvement Industry—Norean Sharpe, Babson College; ✦ Andrew Mullin, Babson College

Data Mining and Knowledge Discovery, Machine Learning

- 08 Nonlinearity in a Large Dataset for an Urban Development **Study**— Wei-hong Wang, The College of New Jersey; Pin-Shuo Liu, William Paterson University
- **Economics, Game Theory**
- Stationary ARMA Processes with Relative Error- Key-II Shin, 09 Hankuk University of Foreign Studies; Heungsun Park, Hankuk University of Foreign Studies

Genetics, Bioinformatics, Computational Biology

- 10 The Application of Block Wavelet Shrinkage Principal Components Model on DNA Microarray Data—+ Jack Lee, Chinese University of Hong Kong; Benny C. Zee, Chinese University of Hong Kong
- Constructing Gene Expression-based Diagnostic Rules for 11 Understanding Individualized Etiology of Complex Diseases-Zhong Gao, Johns Hopkins University
- 12 Genetic Linkage Analysis of Bivariate Traits Using Identity by Descent Data from Sib-pairs— + Jian Han, Bristol-Myers Squibb Company
- 13 Joint Tests for Quantitative Trait Loci in Transmission **Disequilibrium Testing** Jasmin Divers, University of Alabama at Birmingham; T. Mark Beasley, University of Alabama at Birmingham; Hemant Tiwari, University of Alabama at Birmingham; David B. Allison, University of Alabama at Birmingham

Health Policy, Public Health

- Combining Information from Multiple Surveys To Improve on 14 Analyses of Self-reported Data in Estimating Measures of Health Disparities — Nathaniel Schenker, National Center for Health Statistics; Trivellore Raghunathan, University of Michigan
- Analysis of Short-term Influences of Ambient Aeroallergens on 15 Pediatric Asthma Hospital Visits in the Cincinnati Area-✦ Wei Zhong, University of Cincinnati; Linda Levin, University of Cincinnati; Atin Adhikari, University of Cincinnati; Tiina Reponen, University of Cincinnati; Rakesh Shukla, University of Cincinnati; Gurjit K. Khurana Hershey, Cincinnati Children's Hospital Medical Center: Grace LeMasters, University of Cincinnati
- 16 Examples of Student Projects Using Historical Health Statistics — S. David Kriska, Restat Systems, Inc.; Marcia M. Sass, UMDNJ School of Public Health; Mark C. Fulcomer, Richard Stockton College of New Jersey; Ann E. Jones, UMDNJ School of Public Health; Brian T. Little, UMDNJ School of Public Health; Michael W. Holton, Harvard School of Public Health; Jallah M. Kennedy, UMDNJ School of Public Health

Incomplete Data Analysis, Imputation Methods

A Pattern-mixture Model for Censored Binary Longitudinal 17 Data— + Yuting Zhang, MedFocus; Brent J. Shelton, University of Kentucky

Logitudinal Data, Repeated Measurements, and Cluster Data

- 18 Using Conditional Residuals To Assess Goodness-of-Fit in Hidden Markov Models— → Theodore Lystig, AstraZeneca
- 19 Analytic Alternatives in Assessing Sustained Clinical Response Based on Repeated Continuous Outcomes: a Clinical Trial Example → Ilya Lipkovich, Eli Lilly and Company; Shuyi Shen, Eli Lilly and Company; Craig Mallinckrodt, Eli Lilly and Company
- 20 Analysis of Longitudinal Data in Presence of Informative Observation Process with Application to Pediatric Cancer Study → Shesh Rai, St. Jude Children's Research Hospital; Sean Phipps, St. Jude Children's Research Hospital; Deo K. Srivastava, St. Jude Children's Research Hospital; James M. Boyett, St. Jude Children's Research Hospital; Jianguo (Tony) Sun, University of Missouri, Columbia

Neuroscience, Brain Imaging

21 Undercoverage of Wavelet-based Resampling Confidence Intervals—◆ Liansheng Tang, Southern Methodist University; William R. Schucany, Southern Methodist University; Wayne Woodward, Southern Methodist University

Semiparametric, Nonparametric Methods

Spatial Statistics, Time Series, Spatio-temporal Modeling

- 23 Bayesian Areal Wombling for Geographical Boundary— Bradley P. Carlin, University of Minnesota; ◆ Haolan Lu, University of Minnesota
- 24 On the Relationship between Wind Speeds at Neighboring Locations— → John Rogers, Westat; Anthony Rogers, University of Massachusetts

Teaching, Training, Consulting

- 25 Using Asymptotic Results and Smoothing To Obtain a Confidence Interval for the Population Median—✦ Mojgan Khatoonabadi, California State University, Fullerton; Mortaza Jamshidian, California State University, Fullerton
- 26 Interactive Statistics Tutorials Using JAVA Applets—◆ Dale Berger, Claremont Graduate University; Christopher L. Aberson, Humboldt State University; Michael R. Healy, Claremont Graduate University; Victoria L. Romero, Claremont Graduate University; Amanda T. Saw, Claremont Graduate University
- 27 Active Learning Using Real-time, Online, Hands-on Activities—◆ Carl Lee, Central Michigan University; Felix Famoye, Central Michigan University
- 28 Classroom Simulation: the Margin of Error in a Public Opinion Poll—◆ Bruce E. Trumbo, California State University, East Bay (Hayward Hills Campus); Eric Suess, California State University, East

Bay (Hayward Hills Campus); Shuhei Okumura, California State University, Hayward

- 29 Understanding the One-way, Random-effect ANOVA—↓ Eric Suess, California State University, East Bay (Hayward Hills Campus); Bruce E. Trumbo, California State University, East Bay (Hayward Hills Campus); Antonio P. Curtis, California State University, Hayward
- 30 Choosing a Career as a Statistician in a Liberal Arts College—
 ◆ Shonda Kuiper, Grinnell College; Julie Legler, St. Olaf College; Carolyn Morgan, Hampton University



OPENING MIXER

and Contributed Poster Session

Sunday, August 7 8:00 p.m.–10:30 p.m.

Minneapolis Convention Center Level 2, Lobby B, Seasons, and Bridge **JSM 2005**

August 8, 2005

8:00p.m. Location:

Minneapolis Convention

Reception: 9:15-11:00 p.m.

Center, 200 A-C

MCC-Seasons



IMS President 2004–05, Louis H.Y. Chen, will deliver the 2005 Presidential Address on "The Poisson Paradigm."

Also this evening:

- Presentation of the 2005 H C Carver Award Medal
- Presentation of New IMS Fellows
- Announcement of 2006 Special Invited Lectures
- Announcement of Laha Award Recipients

Reception immediately following: everyone is welcome



Louis HY Chen

JSM 2005

August 9, 2005 5:15-6:45p.m. Location: Hyatt Regency Room: Mirage

IMS Student Mixer



New Members, New Graduates and Students

All members who have joined the IMS during the past two years, all IMS New Graduate members and all IMS student members are encouraged to attend. Appetizers and an open bar will be available.

If you wish to join the IMS but haven't, please come by the reception

where we will have applications available, or you can join online at www.imstat.org.

IMS Membership is free for students.



Last year's reception in Barcelona, Spain

🖈 Themed Session 🛭 🕷 Applied Session 🔶 Presenter 🛛 MCC-Minneapolis Convention Center 🛛 H-Hilton Minneapolis 🛛 HY-Hyatt Regency Minneapolis

H-Nicollet

MONDAY, AUGUST 8

Tours

9:00 a.m.–12:00 p.m. MCC-Main Entrance, 2nd Avenue **TR05 - Twin Cities Highlights**

Committee/Business Meetings & Other Activities

7:00 a.m.–8:30 a.m. H-Conrad B Section on Teaching of Statistics in the Health Sciences Executive Committee Meeting Chair(s): Walter T. Ambrosius, Wake Forest University School of

Chair(s): Walter I. Ambrosius, Wake Forest University School of Medicine

7:00 a.m.–8:30 a.m. H-Redwing Room Section on Government Statistics Executive Committee Meeting (closed)

Chair(s): Chester Bowie, Market Strategies, Inc.

7:00 a.m.–8:30 a.m. H-Director's Row 4 Section on Health Policy Statistics Executive Committee Meeting (closed)

Chair(s): Carolyn Rutter, Group Health Cooperative; Thomas McLaughlin, University of Massachusetts

7:00 a.m.–8:30 a.m. Survey Review Committee Chair(s): Polly Phipps, Bureau of Labor Statistics

7:00 a.m.–8:30 a.m. H-Marquette ASA SIAM Series Editorial Board (closed) Chair(s): Martin Wells, Cornell University

7:00 a.m.–8:30 a.m. H-Conrad A JABES Management Committee (closed) Chair(s): Timothy G. Gregoire, Yale University

7:00 a.m.–8:30 a.m. H-Board Room 2 Committee on Minorities in Statistics (closed) Chair(s): Nagambal Shah, Spelman College

7:00 a.m.–8:30 a.m. H-Director's Row 2 **Technometrics Management Committee (closed)** Organizer(s): Karen Kafadar, University of Colorado, Denver

7:00 a.m.–8:30 a.m. H-Director's Row 1

Section on Statistical Graphics Executive Committee (closed) Chair(s): Mario Peruggia, The Ohio State University

7:00 a.m.–8:30 a.m. H-Rochester Committee on the ASA Archives and Historical Materials Chair(s): Rich Allen, U.S. Department of Agriculture

7:00 a.m.–8:30 a.m. H-Ramsey The ASA Task Force on Accreditation (closed) Chair(s): Mary Batcher, Ernst & Young LLP

7:00 a.m.–9:00 a.m. MCC-206 AB Committee on Membership Retention and Recruitment (closed) Chair(s): Dayanand Naik, Old Dominion University

7:00 a.m.–9:00 a.m. H-Conrad C Social Statistics Section Executive Committee Meeting (closed) Chair(s): Gerald Gates, U.S. Census Bureau

7:00 a.m.–10:00 a.m.	H-Conrad D			
Committee on Professional Ethics (closed)				
Chair(s): William Seltzer, Fordham University				
7.00				

7:00 a.m.–6:00 p.m.	MCC-204 A
Speaker Work Room	

7:00 a.m.–6:00 p.m. Speaker Work Room

7:00 a.m.–11:00 p.m. MCC-Level 1, Registration Lobby Cyber Café and Message Center

7:30 a.m.–9:00 a.m.	H-Director's Row 3	
Committee on Nominations (closed)		
Chair(s): Jeremy Wu, Wu & Associates		

7:30 a.m.–9:00 a.m. H-LaSalle Carnegie Mellon Alumni and Faculty Breakfast (closed) Organizer(s): Margaret Smykla, Carnegie Mellon University

7:30 a.m.-6:00 p.m. MCC-Level 1, Registration Lobby JSM Main Registration The ASA Communities Booth Special Assistance and Press Desk

MCC-204 B

🖈 Themed Session 🛭 🕷 Applied Session 🔶 Presenter 🛛 MCC-Minneapolis Convention Center 🛛 H-Hilton Minneapolis 🛛 HY-Hyatt Regency Minneapolis

8:00 a.m.-9:00 a.m. H-Board Room 3 Council of Chapters ISEF Breakfast (closed) Chair(s): John Boyer, Kansas State University

8:00 a.m.-9:30 a.m. H-Carver **Committee on Applied Statisticians (open to all ASA** members) Chair(s): Mani Lakshminarayanan, Pfizer, Inc.

8:00 a.m.-4:00 p.m. H-Duluth **ASA/NCTM** beyond **AP** Statistics Chair(s): James Matis, Texas A&M University

MCC-Exhibit Hall C 8:00 a.m.-6:00 p.m. **Career Placement Service**

8:00 a.m.-6:00 p.m. **Exhibitor Lounge**

MCC-Exhibit Hall C

9:00 a.m.-10:00 a.m. H-Rochester **Transportation Statistics Interest Group** Organizer(s): Promod Chandhok, Bureau of Transportation Statistics

MCC-L100 F 9:00 a.m.-10:30 a.m. Academic Program Representatives (closed) Chair(s): Sastry G. Pantula, North Carolina State University

9:00 a.m.-10:30 a.m. H-Board Room 3 **Council of Chapters Governing Board Planning** Meeting (closed) Chair(s): Tom Capizzi, Merck Research Laboratories

MCC-L100 H 9:00 a.m.-11:00 a.m. Advisory Committee on Continuing Education (closed) Chair(s): Nandini Kannan, The University of Texas at San Antonio

9:00 a.m.–5:00 p.m. MCC-Level 1, Registration Lobby The ASA Marketplace

10:00 a.m.-6:00 p.m. MCC-Level 1, Registration Lobby Minneapolis Restaurant Reservations Desk

9:00 a.m.–6:00 p.m. MCC-Exhibit Hall C **EXPO 2005**

9:00 a.m.-6:00 p.m. MCC-Exhibit Hall C The ASA Membership Booth #700

10:00 a.m.-2:00 p.m. MCC-207 AB JSM 2006 Program Committee Meeting (closed) Chair(s): Lisa M. LaVange, Inspire Pharmaceuticals, Inc.

10:30 a.m.–11:30 a.m. H-Director's Row 1 **Deming Lectureship Committee Business Meeting** (closed) Chair(s): Randall K. Spoeri, Cerner Corporation

H-Board Room 2 10:30 a.m.-12:00 p.m. **Council of Chapters Governing Board Chapter Status Committee Meeting (closed)**

Chair(s): Tom Capizzi, Merck Research Laboratories; Ronald L. Wasserstein, Washburn University

10:30 a.m.-12:00 p.m.

H-Board Room 3

Council of Chapters Governing Board Executive Committee Meeting (closed) Chair(s): Tom Capizzi. Merck Research Laboratories: Ronald L.

Wasserstein, Washburn University

10:30 a.m.–12:00 p.m. H-Director's Row 3 **Section on Statistical Education Executive Committee (closed)**

Chair(s): Robin Lock, St. Lawrence University

12:00 p.m.–5:30 p.m. H-Redwing Room **Council of Chapters Governing Board Meeting** (closed) Chair(s): Tom Capizzi, Merck Research Laboratories

H-Director's Row 2 12:30 p.m.–2:00 p.m. **Section on Bayesian Statistical Science Executive Committee Meeting (closed)** Chair(s): Malay Ghosh, University of Florida

H-Board Room 2 12:30 p.m.–2:00 p.m. Statistics in Medicine Editorial Board (closed) Organizer(s): Ralph B. D'Agostino, Boston University

12:30 p.m.–2:00 p.m. H-Director's Row 4 **Section on Statistical Computing Executive Committee (closed)** Chair(s): Tim C. Hesterberg, Insightful Corp.

12:30 p.m.-2:30 p.m. HY-Lake Minnetonka **IMS Editors Meeting** Organizer(s): Elyse Gustafson, Institute of Mathematical Statistics 12:30 p.m.-2:30 p.m. HY-Cedar Lake **IMS AOS Editors Meeting**

Organizer(s): Elyse Gustafson, Institute of Mathematical Statistics

H-Director's Row 3 4:00 p.m.–5:00 p.m. JASA Reviews Associate Editors Meeting (closed) Chair(s): Robert Lund, Clemson University

MCC-Minneapolis Convention Center

H-Hilton Minneapolis HY-Hyatt Regency Minneapolis

4:00 p.m.–6:00 p.m.	MCC-102 A	5:00 p.m.–6:30 p.m.	H-Nicollet
CDC/ATSDR Statisticians Ope	n Meeting	University of Iowa Statistic	s, Biostatistics, and
Organizer(s): Karl Sieber, National Institute of Occupational Safety and Health		Actuarial Science Departme alumni and friends)	
4:00 p.m.–6:00 p.m.	H-Rochester	Organizer(s): Terry Kirk, The Univers	sity of Iowa
CAUSE: Consortium for the Ad		5:00 p.m.–6:30 p.m.	H-Board Room 3
Undergraduate Statistics Education Meeting		Journal of Quality Technology (closed)	
(closed)		-	
Organizer(s): Dennis Pearl, The Ohio State University		5:00 p.m.–6:30 p.m.	H-Director's Row 1
		Section on Quality and Productivity Executive	
4:30 p.m.–6:00 p.m.	H-Board Room 2	Committee Meeting (closed	3)
Section on Nonparametric Statistics Executive		Chair(s): Christina Mastrangelo, University of Washington	
Committee (closed)			
Organizer(s): Jeff Hart, Texas A&M University		5:00 p.m.–7:00 p.m.	H-Conrad D
		Texas A&M Statistics Depart	rtment Alumni Reception
5:00 p.m.–6:00 p.m.	MCC-102 B	(closed)	
Organizational Meeting for Possible Special		Organizer(s): Michael Longnecker, Texas A&M University	
Interest Group for Statistician	s Working in the		
Medical Devices Area		5:00 p.m.–7:00 p.m.	HY-Regency
Organizer(s): Estelle Russek-Cohen, U.S. Food and Drug		Statistical Society of Canada Reception	
Administration	-	(all are welcome)	
		Organizer(s): David Binder	



Capital One is a diversified consumer financial services company.

As sophisticated users of scientifically driven decision processes, we have a continuing need for leaders of our statistical practices.

For consideration, please send your resume to: craig.dye@capitalone.com

www.capitalone.com/careers

Capital One is an equal opportunity employer committed to diversity in the workplace.

🖈 Themed Session 🛭 🕷 Applied Session 🔶 Presenter 🛛 MCC-Minneapolis Convention Center 🛛 H-Hilton Minneapolis 🛛 HY-Hyatt Regency Minneapolis

5:00 p.m.-7:00 p.m. H-Salon B **NISS/SAMSI** Reception Organizer(s): Alan F. Karr, National Institute of Statistical Sciences

5:30 p.m.-7:00 p.m. H-Conrad C **Christian Statisticians' Informal Discussion** Organizer(s): Robert Mee, University of Tennessee

5:30 p.m.-7:00 p.m. H-Marquette The University of North Carolina Department of **Biostatistics and Statistics and Operations Research Alumni Reception (by invitation only)**

Organizer(s): Melissa Hobgood, University of North Carolina at Chapel Hill

5:30 p.m.–7:00 p.m. MCC-102 E Section on Statistical Consulting Business Meeting Chair(s): Susan Devlin, The Artemis Group

5:30 p.m.-7:00 p.m. H-Imperial Suite **ASA/NSF Federal Statistics Research Program Reception (closed)**

Chair(s): Carolyn Kesner, The ASA

5:30 p.m.–7:00 p.m. MCC-102 D **Biometrics Section Annual Business Meeting**

Chair(s): Marie Davidian, North Carolina State University

H-LaSalle 5:30 p.m.-7:00 p.m. Social Statistics Section Business Meeting/Mixer Chair(s): Gerald Gates, U.S. Census Bureau

5:30 p.m.-7:00 p.m. H-Director's Row 4 Section on Statistics and the Environment Business **Meeting/Reception**

Chair(s): Jean D. Opsomer, Iowa State University

5:30 p.m.–7:00 p.m. H-Ramsey **Section on Health Policy Statistics Business** Meeting

Chair(s): Carolyn Rutter, Group Health Cooperative; Thomas McLaughlin, University of Massachusetts

5:30 p.m.–7:00 p.m. MCC-L100 A Section on Statistics in Sports Business Meeting Chair(s): Scott M. Berry, Berry Consultants LLC

5:30 p.m.-7:00 p.m. H-Carver The Caucus for Women in Statistics Reception Organizer(s): Julia Bienias, Rush University Medical Center

H-Director's Row 3 5:30 p.m.–7:00 p.m. **Committee of Representatives to the AAAS** Chair(s): Michael P. Cohen, Bureau of Transportation Statistics

5:30 p.m.–7:00 p.m. MCC-206 A Section on Risk Analysis Business Meeting Chair(s): David Banks, Duke University

5:30 p.m.-7:00 p.m. H-Director's Row 2 Section on Teaching Statistics in the Health **Sciences Business Meeting and Mixer** Chair(s): Walter T. Ambrosius, Wake Forest University School of Medicine

5:30 p.m.–7:30 p.m. MCC-206 B Section on Statistics in Epidemiology Executive **Committee Meeting (closed)**

Organizer(s): Maya Sternberg, U.S. Centers for Disease Control and Prevention

6:00 p.m.–7:00 p.m. H-Conrad A Student Mixer (students only, included in registration fee) Chair(s): Davanand Naik, Old Dominion University

HY-Mirage Room

MCC-102 C

6:00 p.m.–7:30 p.m. **Insightful Corporation Reception** Organizer(s): Kim Kelly, Insightful Corp.

6:00 p.m.-7:30 p.m. **ASA Task Force on Accreditation** Chair(s): Mary Batcher, Ernst & Young LLP

MCC-L100 G 6:00 p.m.-8:00 p.m. **Korean Statisticians in America Meeting** Organizer(s): Sin-Ho Jung, Duke University

MCC-L100 E 6:00 p.m.-8:00 p.m. Gay and Lesbian Statisticians Caucus Meeting Organizer(s): Ralph Bradley, Bureau of Labor Statistics

MCC-L100 B 6:00 p.m.–9:00 p.m. Amgen Inc. Reception (closed-by invitation only) Organizer(s): Pam Pearson, Amgen Inc.

MCC-207 AB 6:15 p.m.–7:15 p.m. **President's Invited Speaker Reception** (by invitation only) Chair(s): Fritz J. Scheuren, The University of Chicago

MCC-L100 A

MCC-L100 D

Hierarchical Modeling and Analysis for Spatial Data The ASA, Section on Bayesian Statistical Science

Instructor(s): Bradley P. Carlin, University of Minnesota; Sudipto

Banerjee, University of Minnesota; Alan E. Gelfand, Duke University

8:15 a.m.-4:15 p.m. **Multiple Comparisons and Multiple Tests** The ASA

Instructor(s): Peter Westfall, Texas Tech University

CE 18C 8:15 a.m.-4:15 p.m.

Computational Statistics: Methods for Optimization and Monte Carlo Integration

The ASA, Section on Statistics and the Environment Instructor(s): Jennifer A. Hoeting, Colorado State University; Geof Givens, Colorado State University

GENERAL PROGRAM SCHEDULE MCC-Minneapolis Convention Center H-Hilton Minneapolis HY-Hyatt Regency Minneapolis

6:30 p.m.-7:30 p.m.

ASA Membership Committee Longtime Member Reception (by invitation only)

Chair(s): Dayanand Naik, Old Dominion University

Themed Session * Applied Session + Presenter

H-Salon C 6:30 p.m.-8:30 p.m. John Wiley & Sons, Inc., Reception (by invitation only) Organizer(s): Susanne Steitz, John Wiley & Sons, Inc.

6:30 p.m.-8:30 p.m. HY-Lake Minnetonka University of Washington Department of **Biostatistics Alumni Reception**

Organizer(s): Xiao-Hua (Andrew) Zhou, University of Washington

7:00 p.m.-9:00 p.m. **H-Duluth Merck Research Laboratories Reception** (by invitation only) Organizer(s): Beverly Jacobsen, Merck Research Laboratories

7:00 p.m.-10:00 p.m. H-Redwing Room Southern Methodist University Alumni Gathering Organizer(s): Sheila Crain, Southern Methodist University

7:30 p.m.-10:00 p.m. **MCC-200 DE** Joint Statistical Computing Section and Section on **Statistical Graphics Business Meeting and Mixer**

Chair(s): Mario Peruggia, The Ohio State University; Tim C. Hesterberg, Insightful Corp.

9:15 p.m.–11:00 p.m.

MCC-Seasons

IMS Presidential Address Reception Organizer(s): Elyse Gustafson, Institute of Mathematical Statistics

Continuing Education (Fee Events)

CE 13C 8:00 a.m.-4:00 p.m. MCC-L100 G

MCC-L100 I

Sample-size Analysis for Study Planning

The ASA, Section on Teaching Statistics in the Health **Sciences**

Instructor(s): Ralph O'Brien, Cleveland Clinic Foundation; John Castelloe, SAS Institute, Inc.

CE 14C

8:00 a.m.-4:00 p.m.

Analysis of Clinical Trials: Theory and Applications The ASA, Biopharmaceutical Section

Instructor(s): Christy Chuang-Stein, Pfizer, Inc.; Alexei Dmitrienko, Eli Lilly and Company; Geert Molenberghs, Limburgs Universitair Centrum

CE 15C

H-Conrad B

8:15 a.m.-4:15 p.m.

Statistical Analysis and Data Display

The ASA. Section on Statistical Graphics

Instructor(s): Richard M. Heiberger, Temple University; Burt Holland, Temple University

CE 16C 8:15 a.m.-4:15 p.m.

CE 17C

Monday

MCC-L100 C

MCC-L100 E

Cyber Café

and Message Center Hours

Saturday, August 6– Wednesday, August 10 7:00 a.m.-11:00 p.m.

Thursday, August 11 7:00 a.m.-10:30 a.m.

🖈 Themed Session 🛭 🕷 Applied Session 🔶 Presenter 🛛 MCC-Minneapolis Convention Center 🛛 H-Hilton Minneapolis 🛛 HY-Hyatt Regency Minneapolis

CE 19C

MCC-L100 F

1:00 p.m.-5:00 p.m. **Statistical Methods for Evaluating Tests and Biomarkers in Medicine**

The ASA, Section on Statistics in Epidemiology Instructor(s): Margaret S. Pepe, University of Washington

CE 20C

MCC-L100 J

1:00 p.m.–5:00 p.m.

Metaanalysis: Statistical Methods for Combining the Results of Independent Studies

The ASA

Instructor(s): Ingram Olkin, Stanford University

Invited Sessions 8:30 a.m.-10:20 a.m.

75

MCC-211 A

***** Practical Guidance for Collaborators and Their **Clients—Invited**

Section on Statistical Consulting

Organizer(s): Harold Dyck, California State University, San Bernardino

Chair(s): Harold Dyck, California State University, San Bernardino

- 8:35 a.m. Tactical Missile Inventory and Spares Procurement— ✤ Janet Myhre, Reed Institute for Decision Science
- 9:20 a.m. A Collaborator and Client's Guide to Solving Complex Problems with Data— Arnold Goodman, UCI Center for Statistical Consulting
- 10:05 a.m. Floor Discussion

76

MCC-201 AB

* Recent Advances in Multiple Testing—Invited

Biometrics Section, Section on Nonparametric Statistics, ENAR, Business and Economics Statistics Section, WNAR, Biometrics Section

Organizer(s): Sandrine Dudoit, University of California, Berkeley

- Chair(s): Sandrine Dudoit, University of California, Berkeley
- 8:35 a.m. Hierarchical False Discovery Rate Controlling Procedures for the Statistical Analysis of Complex
- 9:00 a.m. Generally Valid Resampling-based Multiple Testing Methods — Katherine S. Pollard, University of California, Santa Cruz; Sandrine Dudoit, University of California, Berkeley; Mark van der Laan, University of California, Berkeley
- 9:25 a.m. Multiple Testing Procedures for Control of Tail Probability of Proportion of False Positives — Mark van der Laan, University of California, Berkeley; Sandrine Dudoit, University of

10:10 a.m.	Floor Discussion
9:50 a.m.	Disc: Sunduz Keles, University of Wisconsin, Madison
	Berkeley
	California, Santa Cruz; Merrill Birkner, University of California
	California, berkeley; Kathenne S. Poliaru, Oniversity of

California Darkolavy Katharina C Dallard University of

77

MCC-200 H

☆ Publishing in Statistics Education Journals: Views from the Editors—Invited

International Association for Statistical Education. **Section on Statistical Education**

Organizer(s): Carol J. Blumberg, Winona State University

Chair(s): E. Jacquelin Dietz, Meredith College

- The Journal *Teaching Statistics* Neville Davies, RSS 8:35 a.m. Centre for Statistical Education
- 8:50 a.m. The Journal of Statistics Education: an International Journal on the Teaching and Learning of Statistics-♦ W. Robert Stephenson, Iowa State University
- 9:05 a.m. Promoting Research and Research Reporting in Statistics Education: the SERJ Experience-+ Flavia Jolliffe, University of Kent; Iddo Gal, University of Haifa; Carol J. Blumberg, Winona State University
- Disc: Gilberte Schuyten, University of Gent 9:20 a.m.
- 9:40 a.m. Floor Discussion

78

MCC-102 F

* Assessment of the Uncertainties of Small-area Estimators—Invited

Section on Survey Research Methods, Section on **Government Statistics, Social Statistics Section**

Organizer(s): Jane L. Meza, University of Nebraska Medical Center Chair(s): Jane L. Meza, University of Nebraska Medical Center

- 8:35 a.m. Design-consistent Domain Level Estimation in Surveys with Massive Nonresponse- Daniela Cocchi, University of Bologna; Enrico Fabrizi, University of Bergamo; Carlo Trivisano, University of Bologna
- 9:00 a.m. Distribution of Sampling, Nonresponse, Reporting, and Model Errors in Small-domain Estimators from the Current Employment Statistics Program—+ John L. Eltinge, Bureau of Labor Statistics; Julie B. Gershunskaya, Bureau of Labor Statistics; Larry L. Huff, Bureau of Labor Statistics

9:25 a.m. On Mean Square Prediction Error Estimation in Smallarea Estimation Problems— + Shijie Chen, RTI International; Partha Lahiri, University of Maryland

- Disc: J. N. K. Rao, Carleton University 9:50 a.m.
- 10:10 a.m. Floor Discussion

GENERAL PROGRAM SCHEDULE H-Hilton Minneapolis HY-Hyatt Regency Minneapolis

☆ Themed Session * Applied Session ◆ Presenter MCC-Minneapolis Convention Center

79

☆ Direct and Indirect Effects—Invited

Section on Statistics in Epidemiology, ENAR, WNAR, Biometrics Section

Organizer(s): Marshall M. Joffe, University of Pennsylvania

Chair(s): Marshall M. Joffe, University of Pennsylvania

- 8:35 a.m. Direct and Indirect Effects—↓ Judea Pearl, University of California, Los Angeles
- **9:00 a.m.** Estimation of Treatment Effects Adjusted for Posttreatment Confounding— Arvid Sjölander, Karolinska Institutet; Juni Palmgren, Karolinska Institutet
- 9:25 a.m. Recent Advances in Separation of Direct and Indirect Effects—↓ James M. Robins, Harvard University
- 9:50 a.m. Disc: Donald B. Rubin, Harvard University
- **10:10 a.m.** Floor Discussion

80

MCC-103 B

MCC-200 G

* Causal Inference with Problematic Control Groups— Invited

Section on Health Policy Statistics, Business and Economics Statistics Section, WNAR

Organizer(s): Sue M. Marcus, Mount Sinai School of Medicine Chair(s): Justine Shults, University of Pennsylvania

Chair(s): Justine Shuits, University of Pennsylvania

- 8:35 a.m. Matching with Multiple Control Groups and Adjusting for Differences between the Groups— → Elizabeth A. Stuart, Mathematica Policy Research, Inc.; Donald B. Rubin, Harvard University
- 9:00 a.m. When a Placebo Group Is Unethical: a Propensity Score Approach → Sue M. Marcus, Mount Sinai School of Medicine
- 9:25 a.m. Quantifying Placebo Effect in Discontinuation Trials— ◆ Eva Petkova, Columbia University; Thaddeus Tarpey, Wright State University
- 9:50 a.m. Disc: Joseph L. Gastwirth, George Washington University
- 10:10 a.m. Floor Discussion

81

MCC-212 AB

New Latent Space Models for Social Science—Invited

IMS, Social Statistics Section

Organizer(s): Adrian E. Raftery, University of Washington Chair(s): Adrian E. Raftery, University of Washington

- **8:35 a.m.** Recovering Ideological Information from Divisions of the UK House of Commons— Kevin Quinn, Harvard University; Arthur Spirling, University of Rochester
- 9:05 a.m. Mobility Rules: Latent Space Models for Career Sequences— Marc A. Scott, New York University

9:35 a.m. Model-based Clustering for Social Networks— ♦ Mark S. Handcock, University of Washington; Adrian E. Raftery, University of Washington; Jeremy M. Tantrum, University of Washington

10:05 a.m. Floor Discussion

82

MCC-200 ABC

* 50th Anniversary of Mixture Research—Invited

Section on Quality and Productivity, Section on Physical and Engineering Sciences

Organizer(s): Gregory F. Piepel, Battelle, Pacific Northwest Division Chair(s): Scott Kowalski, Minitab Inc.

- 8:35 a.m. An Overview of 50 Years of Mixture Experiment Research—✦ Gregory F. Piepel, Battelle, Pacific Northwest Division
- 9:00 a.m. Our 10 Most-valued Mixture Experiment Articles— ◆ John Cornell, University of Florida; G. Geoffrey Vining, Virginia Polytechnic Institute and State University
- 9:25 a.m. Mixture Experiment Research at DuPont—Contributions and Learnings—✦ Ronald D. Snee, Tunnell Consulting
- 9:50 a.m. Mixture-process Variable Experiments with Control and Noise Variables—Heidi Goldfarb, The Dial Corporation; ◆ Douglas Montgomery, Arizona State University
- 10:15 a.m. Floor Discussion

83

MCC-213 AB

Using Japanese Lesson Study To Develop Researchbased Lessons in Statistics—Invited

Section on Statistical Education

Organizer(s): Beth Chance, California Polytechnic State University Chair(s): Beth Chance, California Polytechnic State University

- 8:35 a.m. Japanese Lesson Study: an Application to Upper-level Undergraduate Statistics—✦ Paul J. Roback, St. Olaf College
- 9:00 a.m. Lesson Study as a Vehicle for Studying and Improving the Mathematical Preparation of Prospective Teachers—◆ Dawn Berk, University of Delaware
- **9:25 a.m.** The Impact of Japanese Lesson Study on Teachers of Statistics—Joan Garfield, University of Minnesota; ◆ Robert delMas, University of Minnesota; Beth Chance, California Polytechnic State University
- 9:50 a.m. Lessons on Lesson Study—◆ Gail Burrill, Michigan State University
- 10:15 a.m. Floor Discussion

84

85

MCC-200 DE

* 🛠 Pharmacogenomics—Invited

Biopharmaceutical Section, ENAR, WNAR, Biometrics Section

Organizer(s): Xiaohua Zhang, Merck Research Laboratories

Chair(s): Xiaohua Zhang, Merck Research Laboratories

- 8:35 a.m. Haplotype Mapping in Pharmacogenetics — David B. Goldstein, University College London
- Using Linkage To Inform Positional Cloning + Mary 9:00 a.m. Sara McPeek, The University of Chicago
- Likelihood-based Analysis for Mixture Models with 9:25 a.m. Applications to Genetic Linkage and Association Studies— + Yongzhao Shao, New York University
- 9:50 a.m. Genetic Association Studies Using False Discovery Control with P-value Weighting — + Kathryn Roeder, Carnegie Mellon University
- 10:15 a.m. Floor Discussion

MCC-200 F

* 🖈 Recent Innovations in Clinical Trial Design—Invited

ENAR, Biopharmaceutical Section, WNAR, Biometrics Section

Organizer(s): Peter F. Thall, The University of Texas M. D. Anderson Cancer Center

Chair(s): Peter F. Thall, The University of Texas M. D. Anderson Cancer Center

- 8:35 a.m. Designs for Dynamic Treatment Regimes— + Philip W. Lavori, Stanford University; Ree Dawson, Frontier Science
- 9:05 a.m. Dose-finding Based on Multiple Ordinal Toxicities in Phase I Oncology Trials— + Benjamin Neby Bekele, The University of Texas M. D. Anderson Cancer Center; Peter F. Thall, The University of Texas M. D. Anderson Cancer Center

Looking for a good place to eat?

Visit the

Restaurant Reservations/ Information Desk

MCC-Level 1, Registration Lobby

9:35 a.m. Group Sequential Clinical Trials with Multiple Primary Endpoints— Michael Kosorok, University of Wisconsin, Madison; Shuangge Ma, University of Washington

10:05 a.m. Floor Discussion

86

* A Nonstationary and Nonlinear Time-series Models— Invited

MCC-211 D

Business and Economics Statistics Section

Organizer(s): Sastry G. Pantula, North Carolina State University Chair(s): John F. Monahan, North Carolina State University

- 8:35 a.m. Model Diagnosis for SETAR Time Series— + Hira L. Koul, Michigan State University; Winfried Stute, Michigan State University; Fang Li, University of Giessen
- 9:00 a.m. **On Deformations Reducing Nonstationary Stochastic** Processes to Stationarity---- Marc G. Genton, Texas A&M University
- 9:25 a.m. Two Nonlinear Models for Time Series—

 A David A. Dickey, North Carolina State University
- Bavesian Analysis of Threshold Autoregressive 9:50 a.m. **Models**— Hamparsum Bozdogan, University of Tennessee; Yongiae Kwon, BBT: Halima Bensmail, University of Tennessee

10:15 a.m. Floor Discussion

87

MCC-209 AB Statistical Models and Methods for Microarray Data— Invited

IMS, Section on Nonparametric Statistics, WNAR, Section on Statistical Graphics, Biometrics Section

Organizer(s): Cun-Hui Zhang, Rutgers, The State University of New Jersev

Chair(s): Cun-Hui Zhang, Rutgers, The State University of New Jersey

- Large-p, Small-n Asymptotics for Significance 8:35 a.m. Analysis in High-throughput Screening-Michael Kosorok, University of Wisconsin, Madison; + Shuangge Ma, University of Washington
- 9:00 a.m. Penalized Estimation for Sparse Gaussian Concentration Graphs with Applications to Inference of Genetic Regulatory Networks — + Hongzhe Li, University of California, Davis; Jiang Gui, University of California, Davis
- 9:25 a.m. A Two-way, Semilinear Model for Normalization and Analysis of Microarray Data—+ Jian Huang, The University of Iowa; Cun-Hui Zhang, Rutgers, The State University of New Jersey
- Disc: Jianging Fan, Princeton University 9:50 a.m.
- 10:10 a.m. Floor Discussion

GENERAL PROGRAM SCHEDULE H-Hilton Minneapolis HY-Hyatt Regency Minneapolis

Invited Panels 8:30 a.m.-10:20 a.m.

88

MCC-103 D

\Rightarrow National Security Issues in the Design and Analysis of Social Network Studies—Invited

Section on Statisticians in Defense and National Security, Social Statistics Section

Organizer(s): Peter Hoff, University of Washington

Chair(s): Peter Hoff, University of Washington

- - ✦ Steven Fienberg, Carnegie Mellon University
 - David Banks, Duke University
 - ✦ Kathleen Carley, Carnegie Mellon University

10:15 a.m. Floor Discussion

Topic Contributed Sessions 8:30 a.m.-10:20 a.m.

89

MCC-202 AB

Semiparametric Transformation Models in Survival Analysis—Topic Contributed

Biometrics Section, WNAR

Organizer(s): Yunling (Evelyn) Du, Albert Einstein College of Medicine

Chair(s): Yunling (Evelyn) Du, Albert Einstein College of Medicine

- 8:35 a.m. The Generalized Estimating Equations for Transformation Models—◆ Kani Chen, Hong Kong University of Science and Technology
- 8:55 a.m. Combining Markers for Predicting Event Times with Nonparametric Transformation Model— Tianxi Cai, Harvard University
- 9:15 a.m. Marginal Regression of Multivariate Event Based on Linear Transformation Models—✦ Wenbin Lu, North Carolina State University
- 9:35 a.m. On the Accelerated Failure Time Model for Current Status and Interval-censored Data—◆ Lu Tian, Northwestern University; Tianxi Cai, Harvard University
- 9:55 a.m. Floor Discussion

90

MCC-200 J

* Statistical Issues in Contraceptive Devices-Topic Contributed

Biopharmaceutical Section, WNAR

Organizer(s): Rosalie Dominik, Family Health International Chair(s): Stuart A. Gansky, University of California, San Francisco

- 8:35 a.m. A Selection Model for Survival Data with Possible Nonrandom Censoring: an Illustration of Time-topregnancy Sensitivity Analysis— → Pai-Lien Chen, Family Health International; Marlina Nasution, Family Health International
- 8:55 a.m. Design and Analysis of Noninferiority Condom Failure Studies When Control Event Rates Are Expected To Approach Zero— → Douglas Taylor, Family Health International
- 9:35 a.m. Historical Control Analysis Using Propensity Scores To Test Noninferiority of a Contraceptive Device: Do Results Agree with an RCT?—◆ Rosalie Dominik, Family Health International
- 9:55 a.m. Disc: Mark Weaver, Rho, Inc.
- 10:15 a.m. Floor Discussion

91

MCC-103 F

** Optimal Experimental Design—Topic Contributed

General Methodology, Biometrics Section, Biopharmaceutical Section

Organizer(s): Weng Kee Wong, University of California, Los Angeles Chair(s): Weng Kee Wong, University of California, Los Angeles

- 8:55 a.m. Optimal Design of Pharmacokinetic Studies Described by Stochastic Differential Equations—◆ Sergei Leonov, GlaxoSmithKline; Valerii Fedorov, GlaxoSmithKline; Vladimir Anisimov, GlaxoSmithKline

- 9:55 a.m. Item Calibration in Computerized Adaptive Testing Using Minimal Information Loss—◆ Steven Buyske, Rutgers, The State University of New Jersey

10:15 a.m. Floor Discussion

92

MCC-208 C

* 🖈 Recent Development in Bayesian Methods with Missing Data—Topic Contributed

Section on Bayesian Statistical Science, Section on Statistics in Epidemiology, ENAR, Biometrics Section, WNAR, Biopharmaceutical Section

Organizer(s): Ming-Hui Chen, University of Connecticut

Chair(s): Joseph Hogan, Brown University

- Small Sample and Asymptotic Relationships between 8:35 a.m. Multiple Imputation, Maximum Likelihood, and Fully Bayesian Methods for Missing Data in Linear Regression Models — + Qingxia Chen, The The University of North Carolina at Chapel Hill; Joseph G. Ibrahim, The University of North Carolina at Chapel Hill
- Bayesian Regression Models of Nonignorable 8:55 a.m. Nonresponse— → Jai W. Choi, National Center for Health Statistics; Balgobin Nandram, Worcester Polytechnic Institute
- 9:15 a.m. Sensitivity Analysis and Informative Priors for Longitudinal Binary Data with Outcome-related Dropout-✤ Joo Yeon Lee, Brown University
- Bayesian Analysis of the Mixed Models for Repeated 9:35 a.m. Binary Response and Time-dependent Missing **Covariates**— Lan Huang, National Cancer Institute; Ming-Hui Chen, University of Connecticut; Paul R. Neal, University of Connecticut; Gregory J. Anderson, University of Connecticut
- Flexible Modeling of the Dependence Structure in 9:55 a.m. Missing Data Problems — + John Boscardin, University of California, Los Angeles; Xiao Zhang, University of California, Los Angeles
- 10:15 a.m. Floor Discussion

93

MCC-208 D

* 🖈 Bavesian Spatial and Functional Modeling— **Topic Contributed**

Section on Bayesian Statistical Science, ENAR, WNAR, **Biometrics Section**

Organizer(s): Herbert Lee, University of California, Santa Cruz Chair(s): Robert B. Gramacy, University of California, Santa Cruz

- 8:35 a.m. Bayesian Modeling of Multicategory Spatial Data— ♦ Catherine Calder, The Ohio State University
- A Posteriori Analysis of Climate System Properties-8:55 a.m. ♦ Charles T. Curry, University of California, Santa Cruz; Bruno Sansó, University of California, Santa Cruz; Chris E. Forest, Massachusetts Institute of Technology
- Bayesian Inference on Mixture-of-experts for Estimation 9:15 a.m. of Stochastic Volatility — + Gabriel Huerta, The University of New Mexico

- **Default Priors for Neural Networks**—+ Herbert Lee, 9:35 a.m. University of California, Santa Cruz
- Mixtures of Self Modeling Bayesian Regression 9:55 a.m. **Splines**— Kert Viele, University of Kentucky; Mark Lancaster, University of Kentuckv
- 10:15 a.m. Floor Discussion

94

MCC-102 B

Nonparametric Statistics in Biomedical Research— **Topic Contributed**

Section on Nonparametric Statistics, ENAR, **Biometrics Section**

Organizer(s): Cheng Cheng, St. Jude Children's Research Hospital Chair(s): Cheng Cheng, St. Jude Children's Research Hospital

- 8:35 a.m. Generalized Linear Models with Images as Predictors— Philip Reiss, Columbia University; Todd Ogden, Columbia University
- 8:55 a.m. On Averaging Power for Genetic Association and Linkage Studies — + Jungnam Joo, National Heart, Lung, and Blood Institute; Gang Zheng, National Heart, Lung, and Blood Institute; Santhi K. Ganesh, National Heart, Lung, and Blood Institute; Elizabeth G. Nabel, National Heart, Lung, and Blood Institute; Nancy L. Geller, National Heart, Lung, and Blood Institute
- 9:15 a.m. Sample-size Determination for the False Discovery Rate— + Stanley Pounds, St. Jude Children's Research Hospital; Cheng Cheng, St. Jude Children's Research Hospital
- 9:35 a.m. **Detecting Gene-gene Interactions Using Multifactor Dimensionality Reduction**— Marylyn Ritchie, Vanderbilt University
- Crossvalidated and Bagged Partitioning Estimators 9:55 a.m. with Variable Importance— Annette Molinaro, NCI/Yale University
- 10:15 a.m. Floor Discussion

95

MCC-205 A

* 🕆 Recent Statistical Contributions to Genetics and Epidemiology—Topic Contributed

Biometrics Section, WNAR

Organizer(s): Tian Zheng, Columbia University

Chair(s): Cavan Reilly, University of Minnesota

- 8:35 a.m. Statistical Methods for Genetic Association Studies in Isolated Populations— + Ning Sun, Yale University
- 8:55 a.m. Mapping Quantitative Trait Loci with Time-to-event Data from a Population of Mixed Susceptibility-Mengling Liu, New York University; Wenbin Lu, North

Carolina State University; Yongzhao Shao, New York University

GENERAL PROGRAM SCHEDULE H-Hilton Minneapolis HY-Hyatt Regency Minneapolis

- 9:15 a.m. Nonparametric Estimation of Genotype-specific, Age-atonset Distributions from Censored Kin-cohort Studies—◆ Yuanjia Wang, Columbia University
- **9:35 a.m.** Final Outcome of an Endemic Infection— Regina Dolgoarshinnykh, Columbia University
- 9:55 a.m. A Nonparametric Multipoint Screening Method for QTL Mapping—◆ Tian Zheng, Columbia University; Hui Wang, Columbia University; Shaw-Hwa Lo, Columbia University
- 10:05 a.m. Floor Discussion

96

MCC-102 E

* Statistical Methods Research in the Medical Expenditure Survey—Topic Contributed

Section on Survey Research Methods

Organizer(s): Trena M. Ezzati-Rice, Agency for Healthcare Research and Quality

Chair(s): Leyla Mohadjer, Westat

8:35 a.m. Investigation of the Impact of Imputation on Variance Estimation in the Medical Expenditure Panel Survey—Robert M. Baskin, Agency for Healthcare Research and Quality; John Sommers, Agency for Healthcare Research and Quality; Marc W. Zodet, Agency for Healthcare Research and Quality; Trena M. Ezzati-Rice, Agency for Healthcare Research and Quality

- 8:55 a.m. Investigation of Random-effects Models for Timevarying Variables with Missing Values in the Medical Expenditure Panel Survey— ◆ Robert M. Baskin, Agency for Healthcare Research and Quality; Sourish Saha, Agency for Healthcare Research and Quality; John Fleishman, Agency for Healthcare Research and Quality
- 9:15 a.m. Full Sample Assessment of Methods for Adjusting Weights to Compensate for Dwelling Unit Nonresponse in the Medical Expenditure Panel Survey (MEPS)— Lap-Ming Wun, Agency for Healthcare Research and Quality; Trena M. Ezzati-Rice, Agency for Healthcare Research and Quality; ↑ Nuria Diaz-Tena, Mathematica Policy Research, Inc.; Janet Greenblatt, Agency for Healthcare Research and Quality
- 9:35 a.m. Using Data from the National Health Interview Survey (NHIS) To Assess the Effectiveness of Nonresponse Adjustment in the Medical Expenditure Panel Survey (MEPS)— ↓ Lap-Ming Wun, Agency for Healthcare Research and Quality; Trena M. Ezzati-Rice, Agency for Healthcare Research and Quality; Ralph DiGaetano, Westat; Huseyin Goksel, Westat; Hongsheng Hao, Westat

Call for articles:

www.iospress.nl

(First issue: 2005)

Model Assisted Statistics and Applications

(MASA) -- An international journal

Editor-in-Chief:

Dr. Sarjinder Singh Department of Statistics St. Cloud State University, St. Cloud, MN 56301, USA. E-mail:sarjinder@yahoo.com sarjinder@gmail.com

Associate Editors:

Sampling:

Dr. R. Arnab (S. Africa) Dr. M.L. Bansal (India) Dr. N.S. Mangat (Canada) Dr. S.S. Osahan (USA) Dr. S.R. Puertas (Spain) Dr. H.P. Singh (India) Dr. Guohua Zou (China) Managing Editor: Mr. Stephen Horn (Australia)

Treasurer: Dr. Sylvia R. Valdes (USA)

Econometrics:

Dr. B.R. Garg (India) Dr. M.L. King (Australia)

Time Series: Dr. B. Gill (USA) Dr. S.K. Singla (India)

Design of Experiments: Dr. M. Khoshnevisan (Australia) Dr. M.S. Virk (India) Multivariate Analysis: Dr. Anwar Joarder (S. Arabia)

Special Topics:

Applications and Simulations Dr. Ross Corkrey (Australia) Dr. Balbinder Deo (Canada) Dr. Munir Mahmood (Australia) Dr. Leonard C. Onyiah (USA) Dr. P. Ramalingam (USA)

Dr. Tejwant Singh (India) Dr. Sylvia R. Valdes (USA)

Model: $y \equiv f(X) \neq e$

ISSN: 1574-1699

The Journal will be published by IOS Press. Authors are requested to submit their article electronically either in PDF or Word format by e-mail to the Editor-in-Chief. For details, please visit www.iospress.nl

> Assistant Editor: Mr. Michael Scheltgen (Canada)

> > Editorial Board Members: Dr. Prem Chandra (India) Dr. Inderjeet Grewal (India) Dr. Jong-Min Kim (USA) Dr. S.S. Sidhu (India) Dr. Jaswinder Singh (USA)

Confidence Intervals for Skewed Health Care 9:55 a.m. Expenditure Data from the Medical Expenditure Panel Survey (MEPS) — William Yu, Agency for Healthcare Research and Quality

10:15 a.m. Floor Discussion

Topic Contributed Panels 8:30 a.m.-10:20 a.m.

97

MCC-205 D

* Privacy and Data Use in the New Technological **Environment—Topic Contributed**

Section on Government Statistics. Social Statistics Section, Section on Statisticians in Defense and **National Security**

Organizer(s): Wendy Alvey, U.S. Census Bureau; Irma F. Harahush, U.S. Census Bureau

Chair(s): Charles Louis Kincannon, U.S. Census Bureau

Panelists: + Wendy Alvey, U.S. Census Bureau

- ✤ Vincent P. Barabba, Synthesis Alliance
- ✦ Rochelle Martinez, U.S. Census Bureau
- ✦ Gerald Gates, U.S. Census Bureau
- ✦ Lisa Blumerman, U.S. Census Bureau

10:15 a.m. Floor Discussion

Regular Contributed Sessions 8:30 a.m.-10:20 a.m.

98

MCC-205 B

Topics in Multiple Testing—Contributed

Biometrics Section, WNAR

Chair(s): Thomas Nichols, University of Michigan

- Generalized Family-wise Error Rates for Threshold 8:35 a.m. Step-down Multiple Testing Procedures— Alexander Y. Gordon, University of Rochester
- Hyperdependency in Multiple Dependent Analyses-8:50 a.m. ✦ Sarah Baraniuk, The University of Texas Health Science Center at Houston; Lemuel Moye, The University of Texas Health Science Center at Houston
- 9:05 a.m. Control of Some Type I Error Rates in the Presence of General Augmentation Procedures in Multiple Testing and Some Applications — Marepalli Rao, University of Cincinnati; Wenge Guo, University of Cincinnati
- 9:20 a.m. What Is Type II Error in Multiple Testing?- Mohammed Alam, University of Cincinnati; Marepalli Rao, University of Cincinnati

- 9:35 a.m. Distributional Aspects of P-values and Their Use in Multiple Testing Situations— Xiaojun Hu, University of Missouri, Rolla; Gary Gadbury, University of Missouri, Rolla
- Simultaneous Confidence Bounds for Ratios of Linear 9:50 a.m. Combinations of General Linear Model Parameters- David Hare, University of Louisiana, Monroe; John Spurrier, University of South Carolina
- **10:05 a.m.** Relating Genotype to Phenotype: Resampling-based Multiple Hypothesis Testing Using Order Statistics-✦ Jennifer Schumi, Harvard School of Public Health: Victor DeGruttola, Harvard School of Public Health

MCC-208 B

* 🛠 Biomedical Nonlinear Models—Contributed

Biometrics Section. WNAR

99

Chair(s): Jeff Qin, Georgia State University

- 8:35 a.m. Poisson-binomial Models for Aseptic Packaging of Foods— ← Robert J. Blodgett, U.S. Food and Drug Administration
- 8:50 a.m. Modeling Predictors for Blood Transfusion in Patients with Small and Large Bowel Procedures— + Yen-Hong Kuo, Jersey Shore University Medical Center; John M. Davis, Jersey Shore University Medical Center
- The Stochastic Modeling of the Sleep-wakefulness 9:05 a.m. Process with the Development of a Sleep Index for Clinical Applications — A Marilisa Gibellato, The Ohio State University; Haikady Nagaraja, The Ohio State University
- A Markov Model for Repeated Sexually Transmitted 9:20 a.m. Infections-+ Wanzhu Tu, Indiana University School of Medicine
- Prediction of Survival for Patients Awaiting Liver 9:35 a.m. Transplantation — + Chung-Chou Chang, University of Pittsburgh; Zekarias Berhane, Drexel University; Lisa Weissfeld, University of Pittsburgh
- Spatial Statistical Analysis of Plasma Membrane Sterol 9:50 a.m. **Distribution**— Weimin Zhang, Texas A&M University; Avery L. McIntosh, Texas A&M University; Jyh-Charn Liu, Texas A&M University; Suojin Wang, Texas A&M University
- 10:05 a.m. Confidence Intervals for the Ratio of Two Proportions: a Review and Evaluation of Methods— + James Lymp, Child Health Institute; Ross A. Dierkhising, Mayo Clinic

GENERAL PROGRAM SCHEDULE H-Hilton Minneapolis HY-Hyatt Regency Minneapolis

MCC-Minneapolis Convention Center

100

MCC-200

* 🛠 Analysis of Time-to-event Data—Contributed

Biopharmaceutical Section. WNAR

Chair(s): Patrick Peterson, Eli Lilly and Company

- 8:35 a.m. Estimating the Mixing Proportion in a Semiparametric Mixture Model from Censored Time-to-event Data-✤ Xi Zhang, Columbia University
- 8:50 a.m. Using Kaplan-Meier Method To Predict Clinical Response Rate by Baseline Drug Resistance— ✦ Jen-Fue Maa, Bristol-Myers Squibb Company; Daniel Seekins, Bristol-Myers Squibb Company
- A Censored Data Solution for Crossover Studies— 9:05 a.m. David Burt, Abbott Laboratories
- 9:20 a.m. Analysis of Time-to-event Data with Application to HIV Clinical Trials —
 Qiming Liao, GlaxoSmithKline
- 9:35 a.m. On Asymptotic Normality of the Randomization-based Logrank Test— + Yangiong Zhang, Merck & Co., Inc.; William Rosenberger, University of Maryland Baltimore County
- Efficiencies and Challenges of Two-stage Randomization 9:50 a.m. **Designs**— Jeffrev Helterbrand, Genentech, Inc.
- **10:05 a.m.** Hypothesis Testing for Current Leukemia-free **Survival**— Leivan Lu, Medical College of Wisconsin; John P. Klein, Medical College of Wisconsin

101

MCC-211 C

Econometric Methods and Applications—Contributed Business and Economics Statistics Section

Chair(s): Jeffrey Racine, McMaster University

- 8:35 a.m. Aspects of the Exact Finite Sample Distribution of the Bootstrap— + Lawrence Marsh, University of Notre Dame
- 8:50 a.m. Bayesian Model Averaging with Instrumental Variables: an Application to Aid and Growth-+ Roberto Leon Gonzalez, University of Leicester; Daniel Montolio, Universitat de Barcelona; Paul Mosley, University of Sheffield
- Robust- and Misspecification-resistant Multivariate 9:05 a.m. Regression Models Hybridized with Genetic Algorithms and Information Complexity — + Yan Liu, University of Tennessee; Hamparsum Bozdogan, University of Tennessee
- Numerical Approximations for Singular Stochastic 9:20 a.m. Control Problems — + Kevin Ross, The The University of North Carolina at Chapel Hill
- 9:35 a.m. Sizes of Two Bootstrap-based Nonparametric Specification Tests for the Drift Function in Continuous Time Models— Myung Suk Kim, Texas A&M University; Suojin Wang, Texas A&M University

9:50 a.m. Improved Nonparametric Inference for the Mean of a Bounded Random Variable with Application to Poverty **Measures**— Mame Astou Diouf, University of Montreal; Jean-Marie Dufour, University of Montreal

10:05 a.m. Floor Discussion

102

MCC-211 B

* 🛠 Bayesian Modeling and Analysis of Medical and **Environmental Data—Contributed**

Section on Bayesian Statistical Science, WNAR, ENAR, Section on Statistics in Epidemiology, **Biopharmaceutical Section, Section on Statistics** and the Environment, Biometrics Section

Chair(s): Seongho Song, University of Connecticut

- Bayesian Inference of Hepatoxicity— Aliangiu Li, The 8:35 a.m. Ohio State University; Xiaotong Shen, University of Minnesota; Dennis Pearl, The Ohio State University
- 8:50 a.m. Bayesian Sensitivity Analyses of Confounded Treatment Effects-+ Xuemei Wang, The University of Texas M. D. Anderson Cancer Center; Peter F. Thall, The University of Texas M. D. Anderson Cancer Center
- 9:05 a.m. Bayesian Hierarchical Model in Estimating Ordinal Data **Nested in Categorical Data**— • Xian Zhou, The University of Texas M. D. Anderson Cancer Center; Peter Mueller, The University of Texas M. D. Anderson Cancer Center; Benjamin Neby Bekele, The University of Texas M. D. Anderson Cancer Center
- 9:20 a.m. Hierarchical Bayesian Approach to Location Estimation of Seismic Events— William G. Hanley, Lawrence Livermore National Laboratory; Gardar Johannesson, Lawrence Livermore National Laboratory; Stephen C. Myers, Lawrence Livermore National Laboratory
- A Bayesian Hierarchical Modeling Approach to Glacier 9:35 a.m. **Dynamics**— Rajib Paul, The Ohio State University; Mark Berliner, The Ohio State University; Noel Cressie, The Ohio State University; Kenneth Jezek, The Ohio State University
- 9:50 a.m. Bayesian Inference on Multiresolutional State Space Model with a Climate Data Example— + Yongku Kim, The Ohio State University: Mark Berliner, The Ohio State Universitv

10:05 a.m. Floor Discussion

103

IMS

MCC-210 AB New Developments in Robust Estimation—Contributed

Chair(s): Xiaohong Davis, Centers for Disease Control and Prevention

8:35 a.m. Confidence Intervals for Extreme-tail Probabilities of a Heavy-tailed Distribution— + Yongcheng Qi, University of Minnesota; Xiaoyue Niu, University of Minnesota

- On the Accuracy of Bootstrapping Sample Quantiles of 8:50 a.m. Strongly Mixing Sequences— Shuxia Sun, Wright State University
- 9:05 a.m. Multivariate Spatial U-quantile Functions with **Examples**— Weihua Zhou, The University of Texas Southwestern Medical Center at Dallas; Robert Serfling, The University of Texas Southwestern Medical Center at Dallas
- Inference for Extremal Quantile Regression Models with 9:20 a.m. an Application to Birth Weights — + Victor Chernozhukov, Massachusetts Institute of Technology
- Multivariate L-moments + Peng Xiao, The University of 9:35 a.m. Texas Southwestern Medical Center at Dallas; Robert Serfling, The University of Texas Southwestern Medical Center at Dallas
- Nonparametric Depth-based Multivariate Outlier 9:50 a.m. Identifiers and Robustness Properties— Xin Dang, The University of Texas Southwestern Medical Center at Dallas; Robert Serfling, The University of Texas Southwestern Medical Center at Dalla

10:05 a.m. Floor Discussion

104

* Weighting Issues—Contributed

Section on Survey Research Methods, Social Statistics Section

MCC-102 D

Chair(s): Allan McCutcheon, UNL-Gallup Research Center

- 8:35 a.m. Calibration Weights for Estimating Longitudinal Differences in the National Longterm Care Survey-Stephen Ash, U.S. Census Bureau
- 8:50 a.m. Multidimensional Control Totals for Poststratified Weights-+ Darryl Creel, RTI International: Mansour Fahimi. **RTI** International
- 9:05 a.m. Comparison of Two Weighting Schemes for Sampling with Minimal Replacement — + Pedro J. Saavedra, ORC Macro International, Inc.
- 9:20 a.m. Trimming or Not To Account for Sampling Design-✦ Zhanyun Zhao, Mathematica Policy Research, Inc.; Frank Potter, Mathematica Policy Research, Inc.
- 9:35 a.m. More Outlier Weight Issues in REACH 2010- Steven Pedlow, NORC at the University of Chicago; Yongyi Wang, NORC at the University of Chicago; Ellen Scheib, NORC at the University of Chicago; Hee-Choon Shin, NORC at the University of Chicago
- A New Model-assisted, Chi-square Distance Function 9:50 a.m. for Calibration of Design Weights-Matthew Stearns, St. Cloud State University; Sarjinder Singh, St. Cloud State University

10:05 a.m. Floor Discussion

105 MCC-103 C *** Questionnaire Cognitive Issues II—Contributed**

Section on Survey Research Methods, Social Statistics Section

Chair(s): Rachel Caspar, RTI International

- 8:35 a.m. The Effect of Data Collection Software on the Cognitive Survey Response Process— Rebecca L. Morrison, U.S. Census Bureau; Amy E. Anderson, U.S. Census Bureau
- Cognitive Testing of New Forms for the Current 8:50 a.m. Employment Statistics Survey— Kathy Downey, Bureau of Labor Statistics; Karen Goldenberg, Bureau of Labor Statistics; Rick Rosen, Bureau of Labor Statistics; Tony Gomes, Bureau of Labor Statistics; Chris Manning, Bureau of Labor Statistics
- 9:05 a.m. Model-based Testing of Survey Instruments-Douglas Willson, National Analysts, Inc.; + Ella Zelichonok, National Analysts, Inc.
- A Comparison of Various Health Care Disciplines' 9:20 a.m. Satisfaction with Clinical Training—+ Stephen J. Dienstfrey, Schulman, Ronca & Bucuvalas, Inc.; Evert Milander, U.S. Department of Veterans Affairs
- 9:35 a.m. An Improved Randomized Response Model: Estimation of Mean- Christopher Giestvang, St. Cloud State University; Sarjinder Singh, St. Cloud State University
- Floor Discussion 9:50 a.m.

106 MCC-205 C Spatial Statistics and Disease Clustering—Contributed

Section on Statistics in Epidemiology, ENAR, WNAR, **Biometrics Section**

Chair(s): Eric Tassone, Emory University

- 8:35 a.m. A Multiscale Approach to Testing Areas for Elevated Disease Risk— Mary M. Louie, National Center for Health Statistics; Eric Kolaczyk, Boston University
- The Use of Multivariate Control Charts To Detect 8:50 a.m. Changes in the Spatial Patterns of Disease-✤ Michael D. Joner, Virginia Polytechnic Institute and State University; William H. Woodall, Virginia Polytechnic Institute and State University; Marion R. Reynolds, Jr., Virginia Polytechnic Institute and State University
- Local Likelihood Disease Clustering: Development and 9:05 a.m. **Evaluation**— Monir Hossain, University of South Carolina; Andrew Lawson, University of South Carolina
- Disease Clustering in an Analysis of Childhood 9:20 a.m. Langerhans Cell Histiocytosis— + Chih-Chieh Wu, The University of Texas M. D. Anderson Cancer Center

GENERAL PROGRAM SCHEDULE H-Hilton Minneapolis HY-Hyatt Regency Minneapolis

- Detection of Spatial Clustering Using Case-control Data 9:35 a.m. in the Presence of Covariates— + Ronald Gangnon, University of Wisconsin, Madison
- Longitudinal Analysis and Modeling Approach for 9:50 a.m. Mammographic Percent Density and Dense Area-✦ Carol A. Janney, Mayo Clinic; Celine Vachon, Mayo Clinic; James Cerhan, Mayo Clinic; V. Shane Pankratz, Mayo Clinic; Zach Fredericksen, Mayo Clinic; Terry M. Therneau, Mayo Clinic: Thomas A, Sellers, H, Lee Moffitt Cancer Center
- 10:05 a.m. Floor Discussion

107

MCC-208 A

☆ Environmental Sampling, Standards, and Risk **Analysis**—Contributed

Section on Statistics and the Environment, WNAR Chair(s): Philip Dixon, Iowa State University

- 8:35 a.m. Using Log-ratio-log Plots To Assess the Association between Chemical Species in Environmental Samples- Michael Ginevan, Exponent, Inc.
- Infection Transmission Model for Risk Assessment of 8:50 a.m. Waterborne Pathogens in Drinking Water-+ Zhenxu J. Ma, Battelle; Pam J. Rodgers, Battelle; Mark E. Kelley, Battelle; Brenda Boutin, U.S. Environmental Protection Agency
- The Applications of Matric t Distribution in Predictive 9:05 a.m. Inference for a Multivariate Linear Model— B. M. Golam Kibria, Florida International University
- 9:20 a.m. A Toxicokinetic-based Survival Model for Analysis of **Toxicity Data with Changing Stress**— Xia Xu, Iowa State University; Philip Dixon, Iowa State University
- On Methods for Handling Biomarker Data below the 9:35 a.m. Analytic Limit of Detection— Stephen Looney, Louisiana State University; Joseph L. Hagan, Louisiana State University
- 9:50 a.m. A Model for Corn Pollen Dispersion— + Petruta Caragea, Iowa State University
- **10:05 a.m.** Light Availability and Juvenile Tree Distributions in a Temperate Rain Forest: Why Do Different Species Coexist on the Same Resources?— + Glenn Hofmann. Household International; Chris Lusk, University of Concepcion; Robin Chazdon, University of Connecticut

108

MCC-102 C *** Modeling for Nonstandard Systems—Contributed**

Section on Statistical Computing

Chair(s): Li Qin, Fred Hutchinson Cancer Research Center

- 8:35 a.m. Agent-based Modeling of Invasive Species— ✤ Weijie Cai, George Mason University; James Gentle, George Mason University; Jeffrey Morisette, NASA Goddard Space Flight Center
- 8:50 a.m. Methods for Evaluating Spatial Fire Potential **Indicators**— Jonathan Graham, University of Montana; Patricia L. Andrews, USDA Forest Service
- Adaptive GaSP Integration Karuri Stella, University of 9:05 a.m. Waterloo; William J. Welch, University of British Columbia
- 9:20 a.m. Functional Data Analysis for the Growth Curve Model: a Closed-form EM Algorithm- Victor Solo, University of Michigan
- Floor Discussion 9:35 a.m.

109

MCC-103 E

Degradation Modeling and Crack Propogation— Contributed

Section on Physical and Engineering Sciences, Section on Quality and Productivity

Chair(s): Sarah Michalak, Los Alamos National Laboratory

- On Yield Modeling in the Semiconductor Industry-8:35 a.m. ✤ Kevin Anderson, Intel Corporation
- Time Series Modeling of Daily Accumulated 8:50 a.m. **Degradation Due to Outdoor Weathering**— +Victor Chan, Western Washington University; William Q. Meeker, Iowa State Universitv
- Estimation Error Comparisons of Failure Distribution 9:05 a.m. for Accelerated Degradation Tests—+ Shuen-Lin Jeng, Tunghai University
- Degradation Models and Implied Lifetime 9:20 a.m. Distributions— Paul Kvam, Georgia Institute of Technology; Suk Joo Bae, University of Tennessee
- 9:35 a.m. Hovey, University of Dayton; Alan P. Berens, University of Dayton
- A New Compound Fading Model for Wireless 9:50 a.m. **Communication Systems**— Kaisheng Song, Florida State Universitv
- 10:05 a.m. Advanced Statistical Methods for Assessment of Probability of Detection— Yurong Wang, Iowa State University; William Q. Meeker, Iowa State University

Special Presentation 10:30 a.m.-12:20 p.m.

110

MCC-200 ABC

Introductory Overview Lecture on Multivariate Probability Density Estimation

ASA, IMS, ENAR, WNAR, SSC, Section on Statisticians in Defense and National Security, Section on Bayesian **Statistical Science, Biometrics Section**

Organizer(s): Wendy Martinez, Office of Naval Research

Chair(s): Edward J. Wegman, George Mason University

- 10:35 a.m. Multivariate Probability Density Estimation + David Scott, Rice University
- **11:25 a.m.** Model-based Clustering Probability Density Estimation- Adrian E. Raftery, University of Washington
- 12:15 p.m. Floor Discussion

Invited Sessions 10:30 a.m.-12:20 p.m.

111

MCC-200 F

JASA Theory and Methods Invited Paper Session— Invited

JASA, Theory and Methods

Organizer(s): Francisco J. Samaniego, University of California, Davis Chair(s): Francisco J. Samaniego, University of California, Davis

- **10:35 a.m.** Semilinear High-dimensional Models for Normalization of Microarray Data: Theoretical Analysis and Partial **Consistency**— Jianging Fan, Princeton University; Heng Peng, Princeton University; Tao Huang, Yale Universit
- **11:20 a.m.** Disc: Michael Kosorok, University of Wisconsin, Madison
- **11:35 a.m.** Disc: Heping Zhang, Yale University
- 12:05 p.m. Floor Discussion

112

MCC-211 D

☆ Statistical Learning and Data Mining—Invited

Section on Nonparametric Statistics. Business and **Economics Statistics Section**

Organizer(s): Yi Lin, University of Wisconsin, Madison

Chair(s): Yi Lin, University of Wisconsin, Madison

- 10:35 a.m. Model Assessment Xiaotong Shen, University of Minnesota; Hsin-Cheng Huang, Institute of Statistical Science, Academia Sinica
- **11:05 a.m.** Nonlinear Dimension Reduction— Andreas Buja, University of Pennsylvania

11:35 a.m. Model Selection and Estimation in Regression with Grouped Variables— Ming Yuan, Georgia Institute of Technology; Yi Lin, University of Wisconsin, Madison

12:05 p.m. Floor Discussion

113

* Sequential Monte Carlo—Invited

Section on Statistical Computing, Section on Bayesian **Statistical Science**

Organizer(s): Susan Holmes, Stanford University

Chair(s): Samuel Kou, Harvard University

- 10:35 a.m. Sequential Monte Carlo: Past and Present-+ Jun S. Liu, Harvard University
- **11:45 a.m.** Disc: Arnaud Doucet, Cambridge University
- 12:05 p.m. Floor Discussion

114

MCC-205 C

MCC-211 C

Aggregation in Nonparametric Models—Invited

IMS, Section on Bayesian Statistical Science, Section on Nonparametric Statistics

Organizer(s): Florentina Bunea, Florida State University

Chair(s): Florentina Bunea, Florida State University

- **10:35 a.m.** Boosting, Lasso, and Model Selection— Hin Yu, University of California, Berkeley
- **11:00 a.m.** Model List Selection for Prediction— Hertrand Clarke. University of British Columbia

11:25 a.m. Aggregation for Regression Learning— Arten H. Wegkamp, Florida State University; Florentina Bunea, Florida State University; Alexandre B. Tsybakov, University Paris VI

- 11:50 a.m. Some Bayesian Perspectives on Combining Models— Merlise Clyde, Duke University; Edwin Iversen, Duke University; Jennifer Pittman, Duke University; Rosy Luo, Duke University
- 12:15 p.m. Floor Discussion

115

MCC-200 DE

* A Improving Quality and Access to Federal Data— Memorial Session in Honor of Pat J. Doyle—Invited

Memorial. Section on Government Statistics. Social **Statistics Section**

Organizer(s): Wendy Alvey, U.S. Census Bureau; John Czajka, Mathematica Policy Research, Inc.; Nancy A. Bates, U.S. Census Bureau

Chair(s): Constance Citro, National Academy of Sciences

10:35 a.m. Improving Our Ability To Estimate the Impact of Changes to the Transfer System and Measure Economic Well-being: the Legacy of Pat Doyle's Early Work-

Harold Beebout, Child and Family Services Agency; + John Czajka, Mathematica Policy Research, Inc.

- **11:00 a.m.** Striving for Data Quality: Pat Doyle's Legacy at the U.S. Census Bureau— ◆ Jeffrey Moore, U.S. Census Bureau; Chester Bowie, Government Foundation & Academic Research Market Strategies, Inc.
- **11:25 a.m.** Potential Solutions to Meeting Data User Needs— → Julia Lane, National Science Foundation
- **11:50 a.m.** Disc: Stephanie Shipp, National Institute of Standards and Technology
- 12:10 p.m. Floor Discussion

116

MCC-208 B

Medallion Lecture 2—Invited

IMS

Organizer(s): David Madigan, Rutgers, The State University of New Jersey

Chair(s): Aad van der Vaart, Vrije University

12:00 p.m. Floor Discussion

117

MCC-103 C

MCC-208 C

Statistical Phylogenetics—Invited WNAR, ENAR, Biometrics Section

Organizer(s): Bret Larget, University of Wisconsin, Madison Chair(s): Bret Larget, University of Wisconsin, Madison

- 10:35 a.m. Prospects and Pitfalls of Whole-genome Phylogeny Based on DNA Sequences— → Laura Salter Kubatko, The University of New Mexico; James Degnan, The University of New Mexico
- **11:00 a.m.** Detection of Extensive Recombination in Whole-genome Alignments of *E. Coli*→ Bob Mau, University of Wisconsin, Madison
- **11:25 a.m.** Applications of Distances between Phylogenetic Trees—◆ Susan Holmes, Stanford University
- 11:50 a.m. Disc: Cecile Ane, University of Wisconsin, Madison
- 12:05 p.m. Floor Discussion

118

$\star{lineski} \Rightarrow$ Bayesian Techniques in Functional Genomics— Invited

Section on Bayesian Statistical Science, ENAR, Biopharmaceutical Section, WNAR, Biometrics Section

Organizer(s): Michael Newton, University of Wisconsin, Madison Chair(s): Michael Newton, University of Wisconsin, Madison

- 10:35 a.m. Posterior Inference on the Stem Cell Population of the Human Colon through Analysis of Methylation Patterns—◆ Simon Tavare, University of Southern California; P. Nicolas, University of Southern California; D. Shibata, University of Southern California
- **11:05 a.m.** Boltzman Weighted Ensembles of RNA Secondary Structures—♦ Charles Lawrence, Brown University
- **11:35 a.m.** Bayesian Haplotype Inference via the Dirichlet Process—◆ Eric P. Xing, Carnegie Mellon University; Roded Sharan, ICSI, Berkeley
- 12:10 p.m. Floor Discussion

119

MCC-103 B

Monday

**** Bayes and Empirical Bayes Approaches for Largescale Simultaneous Hypothesis Testing—Invited**

ENAR, Section on Bayesian Statistical Science, Business and Economics Statistics Section, WNAR, Biometrics Section

Organizer(s): Laura H. Gunn, Georgia Southern University

Chair(s): Laura H. Gunn, Georgia Southern University

- 10:35 a.m. Incorporating Biological Information in Hierarchical Modeling of Many Genetic Disease Markers and Safety Data in Drug Studies— ◆ Donald A. Berry, The University of Texas M. D. Anderson Cancer Center
- **11:10 a.m.** Local False-discovery Rates—◆ Bradley Efron, Stanford University
- 11:45 a.m. Disc: Chiara Sabatti, University of California, Los Angeles
- 12:10 p.m. Floor Discussion

120

MCC-102 C

** Importance of 'P-values' in the Drug Approval Process—Pros and Cons—Invited

Biopharmaceutical Section, Section on Statistical Education, WNAR

Organizer(s): Ramachandran Suresh, Schering-Plough

Chair(s): Ramachandran Suresh, Schering-Plough

- **10:35 a.m.** What Would Fisher or Neyman Say?—◆ David Salsburg, Statistical Consultant
- **11:00 a.m.** Assess the Strength of Statistical Evidence, Not the P-value— → Jeffrey D. Blume, Brown University
- **11:25 a.m.** Can We Do More Than P-values in Drug Evaluation?— ◆ Lee-Jen Wei, Harvard University
- 11:50 a.m. Disc: Robert O'Neill, U.S. Food and Drug Administration
- 12:10 p.m. Floor Discussion

121

MCC-200 H

* Communicating Information to Students and Teachers—Invited

Social Statistics Section

Organizer(s): Robert H. Rutchik, U.S. Department of Energy Chair(s): John Bosley, Bureau of Labor Statistics

- **10:35 a.m.** Evolution of the EIA Energy Kid's Page— Robert H. Rutchik, U.S. Department of Energy; Howard Bradsher-Fredrick, Energy Information Administration: Colleen Blessing, Energy Information Administration; Herbert Miller, Energy Information Administration; Renee Miller, Energy Information Administration
- 11:00 a.m. Hennepin County Library: Online Services to Youth-✤ Marilyn Turner, Hennepin County Library; Margaret Canada, Hennepin County Library; Ann Melrose, Hennepin County Library
- 11:25 a.m. The American Statistical Association Guidelines for Instruction in Statistics Education (GAISE) for Pre K-12: What Does This Mean for Students and Teachers?----Christine A. Franklin, University of Georgia
- 11:50 a.m. Disc: Richard Omanson, User Centric, Inc.
- 12:15 p.m. Floor Discussion

American Statistical Association

Mugs, hats, ASA apparel, children's shirts, JSM shirts, and more!

LOCATED IN THE MAIN **REGISTRATION AREA OF THE** MINNEAPOLIS CONVENTION CENTER

see page 21 for hours of operation

Invited Panels 10:30 a.m.-12:20 p.m.

122

* Statistics and the College Football Championship— Invited

The American Statistician, Section on Statistics in Sports, Section on Statistical Education

Organizer(s): James Albert, Bowling Green State University

Chair(s): James Albert, Bowling Green State University

- **Panelists:** + Hal Stern, University of California, Irvine
 - ◆ David Harville, IBM Thomas J. Watson Research Center

MCC-103 D

- ✤ David Mease, University of California, Berkeley
- ♦ Kenneth Massey, Virginia Polytechnic Institute and State University

12:15 p.m. Floor Discussion

Topic Contributed Sessions 10:30 a.m.-12:20 p.m.

123

MCC-200 * 🛠 Section on Health Policy Statistics Student Awards

Session—Topic Contributed

Section on Health Policy Statistics, Section on **Bayesian Statistical Science, WNAR**

Organizer(s): Chris Schmid, Tufts New England Medical Center Chair(s): Therese Stukel, Institute for Clinical Evaluative Sciences

10:35 a.m. A Hierarchical, Multivariate, Two-part Model for Profiling Providers' Effects on Health Care Charges-

> ✤ John Robinson, Johns Hopkins University; Scott Zeger, Johns Hopkins University; Christopher Forrest, Johns Hopkins University

10:55 a.m. Do Antidepressants Cause Suicide in Children? A Bayesian Metaanalysis— + Eloise Kaizar, Carnegie Mellon University; Joel Greenhouse, Carnegie Mellon University; Howard Seltman, Carnegie Mellon University

11:15 a.m. A Comparison of Estimators of Population Slope under Informative Dropout—+ Hai (Kevin) Lin, The University of Texas M. D. Anderson Cancer Center: Elizabeth Slate, Medical University of South Carolina

11:35 a.m. On the Utility of Stochastic Models of Chronic **Obstructive Pulmonary Disease**— + Rebecca Boehm, Medical University of South Carolina; Kristin Highland, Medical University of South Carolina; Kit Simpson, Medical University of South Carolina; Robert Woolson, Medical University of South Carolina

♦ Presenter MCC-Minneapolis Convention Center H-Hilton Minneapolis HY-Hyatt Regency Minneapolis

- 11:55 a.m. Optimal Bayesian Design for Patient Selection in a Clinical Trial — Manuela Buzoianu, Carnegie Mellon University; Joseph B. Kadane, Carnegie Mellon University
- 12:15 p.m. Floor Discussion

124

MCC-102 B

* Analysis of Responder Data—Topic Contributed

Biopharmaceutical Section, WNAR

Organizer(s): Yi Tsong, U.S. Food and Drug Administration Chair(s): Thomas Kelleher, Bristol-Myers Squibb Company

- 10:35 a.m. Responder Analysis: You Can Have It Both Ways- Thomas Permutt, U.S. Food and Drug Administration; Joan Buenconsejo, U.S. Food and Drug Administration
- 10:55 a.m. Odds Ratios for a Continuous Outcome Variable Without Dichotomizing— → Barry K. Moser, Duke University; Laura Coombs, George Washington University
- **11:15 a.m.** 'Responder Analysis' of Clinical-relevant Evidence of Trials— + Yi Tsong, U.S. Food and Drug Administration
- 11:35 a.m. Assessing Treatment Differences Using a Weighted Responder Analysis—Ling Chen, U.S. Food and Drug Administration
- **11:55 a.m.** Disc: Ralph D'Agostino, Boston University
- 12:15 p.m. Floor Discussion

125

MCC-103 A

* New Developments in Response Surface Methodology—Topic Contributed

Section on Quality and Productivity, Section on **Physical and Engineering Sciences**

Organizer(s): G. Geoffrey Vining, Virginia Polytechnic Institute and State University

Chair(s): Christine Anderson-Cook, Los Alamos National Laboratory

- 10:35 a.m. Exact Inference for Response Surface Designs within a Split-plot Structure Scott Kowalski, Minitab Inc.; G. Geoffrey Vining, Virginia Polytechnic Institute and State University
- **10:55 a.m.** Partially Rotatable Split-plot Response Surface **Design**— ← Li Wang, Virginia Polytechnic Institute and State University; G. Geoffrey Vining, Virginia Polytechnic Institute and State University
- **11:15 a.m.** Residual Estimation for the Analysis of Dispersion Effects in Unreplicated, Two-level, Fractional Factorial Split-plot Designs — Andre L. Pinho, Universidade Federal do Rio Grande do Norte; Carla A. Vivacqua, Universidade Federal do Rio Grande do Norte; Soren Bisgaard, University of Massachusetts; Harold J. Steudel, University of Wisconsin, Madison

- **11:35 a.m.** Nonparametric Approaches to Response Surface Methodology — Stephanie Pickle, Virginia Polytechnic Institute and State University; Jeffrey B. Birch, Virginia Polytechnic Institute and State University; Timothy J. Robinson, University of Wyoming
- **11:55 a.m.** Disc: G. Geoffrey Vining, Virginia Polytechnic Institute and State Universitv
- 12:15 p.m. Floor Discussion

126

MCC-200 G * Enhancements in Price Programs and Other Statistical **Issues—Topic Contributed**

Section on Government Statistics

Organizer(s): Moon J. Cho, Bureau of Labor Statistics

Chair(s): Sylvia G. Leaver, Bureau of Labor Statistics

- 10:35 a.m. The Air Travel Price Index: Take-off and Flight Path-✦ Steven Anderson, U.S. Department of Transportation; Janice Lent, U.S. Department of Transportation
- **10:55 a.m.** Comparing Weighting Methods in the International Price **Program**— Patrick A. Bobbitt, Bureau of Labor Statistics; Moon J. Cho, Bureau of Labor Statistics; Robert M. Eddy, Bureau of Labor Statistics
- **11:15 a.m.** The Effect of Attrition on Variance and Index Estimates in the Housing Component of the Consumer Price Index— William Larson, Bureau of Labor Statistics
- 11:35 a.m. Comparison between Chained CPI-U and Regular CPI-U: All-U.S. Indices at Lower Item-aggregate Levels (2000–2003)— Owen Shoemaker, Bureau of Labor Statistics
- **11:55 a.m.** Disc: Marshall Reinsdorf, Bureau of Economic Analysis
- 12:15 p.m. Floor Discussion

127

MCC-209 AB

Some Applications of Ranked Set Sampling—Topic Contributed

Section on Nonparametric Statistics, Section on **Survey Research Methods**

Organizer(s): Omer Ozturk, The Ohio State University Chair(s): Edsel Pena, University of South Carolina

10:35 a.m. Nonparametric Tests for Perfect Judgment Rankings— ♦ Omer Ozturk, The Ohio State University; Jesse Frey, The Ohio State University; Jayant V. Deshpande, University of Pune

- 10:55 a.m. Some Applications of Ranked Set Sampling-✤ Barry D. Nussbaum, U.S. Environmental Protection Agency; Bimal K. Sinha, University of Maryland Baltimore County
- 11:15 a.m. Judgment Poststratification for Designed **Experiments**— Juan Du, The Ohio State University; Steven N. MacEachern, The Ohio State University

🖈 Themed Session 🛭 🕷 Applied Session 🔶 Presenter 🛛 MCC-Minneapolis Convention Center 🛛 H-Hilton Minneapolis 🛛 HY-Hyatt Regency Minneapolis

- **11:35 a.m.** Confidence Intervals for Quantiles and Tolerance Intervals Based on Ordered Ranked Set Samples-◆ Tao Li, McMaster University; Narayanaswamy Balakrishnan, McMaster University
- **11:55 a.m.** Minimum Disparity Estimation in Ranked Set **Sampling**— → Roxana Alexandridis, The Ohio State University; Omer Ozturk, The Ohio State University
- 12:15 p.m. Floor Discussion

128

MCC-103 E

Degradation Modeling, Analysis, and Test Planning— **Topic Contributed**

Section on Physical and Engineering Sciences. Section on Quality and Productivity

Organizer(s): Angela Dean, The Ohio State University

Chair(s): Janet P. Buckingham, Southwest Research Institute

- 10:35 a.m. Accelerated Destructive Degradation Test Planning— ✦ Luis Escobar, Louisiana State University; William Q. Meeker, Iowa State University
- 10:55 a.m. The Use of Accelerated Testing To Develop a Cumulative Damage Model To Predict Service Life of Materials Subjected to Outdoor Weathering-✤ William Q. Meeker, Iowa State University
- 11:15 a.m. Engineering Physics-based Degradation Models— ✤ J. C. Lu, Georgia Institute of Technology; Shuen-Lin Jeng, Tunghai University; P. Papush, Georgia Institute of Technology
- 11:35 a.m. A Class of Degradation Models for Reliability Inference Based on Nonhomogeneous Gaussian Processes-✤ Xiao Wang, University of Michigan; Vijayan Nair, University of Michigan
- **11:55 a.m.** Toward Unit-specific Degradation Modeling— Brock Osborn, GE Global Research; Hui Fan, Rensselaer Polytechnic Institute; Thomas Willemain, Rensselaer Polytechnic Institute; Pasquale Sullo, Rensselaer Polytechnic Institute
- **12:15 p.m.** Floor Discussion
- 129

MCC-200 J

* Spectral-based Methods of Data Analysis— **Topic Contributed**

Section on Statisticians in Defense and National Security

Organizer(s): Jeffrey L. Solka, Naval Surface Warfare Center, Dahlgren Division

Chair(s): John Rigsby, Naval Surface Warfare Center, Dahlgren Division

10:35 a.m. Recursive Bipartite Spectral Clustering for Document Categorization — + Jeffrey L. Solka, Naval Surface Warfare Center, Dahlgren Division; Avory C. Bryant, Naval Surface

Warfare Center, Dahlgren Division; Edward J. Wegman, George Mason University

10:55 a.m. Deriving Meaningful Biological Structure from Spectral **Embedding and Clustering**— Hrandon Higgs, George Mason University; Jeffrey L. Solka, Naval Surface Warfare Center, Dahlgren Division; Jennifer Weller, George Mason Universitv

11:15 a.m. Communication Graphs and Text Analysis of Email— ✦ Elizabeth Leeds, Naval Surface Warfare Center, Dahlgren Division; David Marchette, Naval Surface Warfare Center. Dahloren Division

- 11:35 a.m. Modeling and Event Identification Based on Spectraltemporal Data— Monica Reising, Iowa State University; Stephen Vardeman, Iowa State University; Max Morris, Iowa State University; Shawn Higbee, Air Force Research Laboratory/SNH
- **11:55 a.m.** Disc: Patricia Carter, Naval Surface Warfare Center, Dahlgren Division
- 12:15 p.m. Floor Discussion

130

MCC-208 D

★ Bayesian Methods and MCMC in Industry and **Engineering—Topic Contributed**

Section on Bavesian Statistical Science. Section on **Survey Research Methods**

Organizer(s): Patrick J. Wolfe, Harvard University; Keying Ye, Virginia Polytechnic Institute and State University

Chair(s): Keying Ye, Virginia Polytechnic Institute and State University

- 10:35 a.m. A Bayesian Reliability Approach to Multiple Response **Surface Optimization**— John Peterson, GlaxoSmithKline; Guillermo Miro-Quesada, Eli Lilly and Company; Enrique del Castillo, The Pennsylvania State University
- **10:55 a.m.** The Application of Bayesian Hierarchical Models in Dual **Response Surface**— Younan Chen, Virginia Polytechnic Institute and State University; Keying Ye, Virginia Polytechnic Institute and State University
- **11:15 a.m.** Bayesian Separation of Harmonic Sources— Manuel Davy, LAGIS/CNRS
- **11:35 a.m.** Bayesian 3-D Reconstruction of Chemical Composition from 2-D Spectra—+ Juan Soto, National Institute of Standards and Technology; Donald Malec, U.S. Census Bureau/National Institute of Standards and Technology
- 11:55 a.m. A Bayesian Approach to Imputation of Missing Data Values in Audio Time Series— + Patrick J. Wolfe, Harvard University
- 12:15 p.m. Floor Discussion

🖈 Themed Session 🛭 🕷 Applied Session 🔶 Presenter 🛛 MCC-Minneapolis Convention Center 🛛 H-Hilton Minneapolis 🛛 HY-Hyatt Regency Minneapolis

131

MCC-102 D

$\label{eq:maging} \mbox{ \sc Modeling for Brain Imaging Data} \mbox{ \sc Topic Contributed}$

Biometrics Section, WNAR

Organizer(s): Todd Ogden, Columbia University

Chair(s): Todd Ogden, Columbia University

- **10:35 a.m.** Modeling Spatial Correlations in Functional Neuroimaging Data—◆ F. DuBois Bowman, Emory University
- **10:55 a.m.** P-value Adaptive Thresholding Procedure—♦ Martina Pavlicova, Columbia University
- 11:15 a.m. Far Casting Crossvalidation in Correlated Data Model Selection → Patrick Carmack, The University of Texas Southwestern Medical Center at Dallas; William R. Schucany, Southern Methodist University; Richard Gunst, Southern Methodist University; Jeffrey Spence, The University of Texas Southwestern Medical Center at Dallas; Qihua Lin, Southern Methodist University
- 11:35 a.m. Mixture Modeling for PET Neuroreceptor Studies—
 ◆ Huiping Jiang, Columbia University; Todd Ogden, Columbia University
- **11:55 a.m.** Model Selection for Functional Magnetic Resonance Imaging—◆ Nicole Lazar, University of Georgia
- 12:15 p.m. Floor Discussion

132

MCC-201 AB

** Issues in Quantifying Measurement Error— Topic Contributed

Section on Survey Research Methods

Organizer(s): Barry Johnson, U.S. Internal Revenue Service Chair(s): Mary Batcher, Ernst & Young LLP

- 10:35 a.m. Measuring Nonsampling Error in the SOI Individual Tax Return Study— → Jana Scali, U.S. Internal Revenue Service; Valerie Testa, U.S. Internal Revenue Service; Maureen Kahr, U.S. Internal Revenue Service; Michael Strudler, U.S. Internal Revenue Service
- **10:55 a.m.** A Model Prediction Approach to Measuring Nonsampling Error—◆ Kimberly Henry, U.S. Internal Revenue Service; Yahia Ahmed, U.S. Internal Revenue Service
- **11:15 a.m.** Corporation Super Critical Cases: How Do Imputed Returns on the Corporate File Compare to the Actual Returns?—◆ Lucy Altounian, U.S. Internal Revenue Service
- **11:35 a.m.** The Impact of the Follow-up Process on the Tax Year 2002 Foreign Tax Credit Data— → Melissa A. Redmiles, U.S. Internal Revenue Service; Harry Singmaster, U.S. Internal Revenue Service
- **11:55 a.m.** Disc: Steve Miller, Bureau of Labor Statistics
- 12:15 p.m. Floor Discussion

Topic Contributed Panels 10:30 a.m.-12:20 p.m.

133

MCC-205 D

Examining the Introductory Statistics Course for Business and Economics through It's Textbooks—Topic Contributed

Section on Statistical Education

Organizer(s): John McKenzie, Jr., Babson College

Chair(s): Paul Velleman, Cornell University

Panelists: ◆ John McKenzie, Jr., Babson College
 ◆ Jay Devore, California Polytechnic University
 ♦ Keith Ord, Georgetown University
 ♦ Edward Mansfield, The University of Alabama

12:15 p.m. Floor Discussion

Regular Contributed Sessions 10:30 a.m.-12:20 p.m.

134 MCC-102 E ☆ Nucleotides, Genes, and Chromosomes—Contributed

Biometrics Section. WNAR

Chair(s): Swati Biswas, The University of Texas M. D. Anderson Cancer Center

- **10:35 a.m.** A Statistical Method for Chromatographic Alignment of LC-MS Data—◆ Pei Wang, Fred Hutchinson Cancer Research Center; Marc Coram, The University of Chicago; Hua Tang, Fred Hutchinson Cancer Research Center
- 10:50 a.m. Simultaneous Calibration and Peak-picking Algorithm for LC-ESI-FT-ICR Mass Spectrometry Data— Jeanette Eckel-Passow, Mayo Clinic; Terry M. Therneau, Mayo Clinic; Ann Oberg, Mayo Clinic; David Muddiman, Mayo Clinic; Christopher Mason, Mayo Clinic
- 11:05 a.m. Statistical Approaches To Estimate Biologic Variation of Protein Expression in Human Serum Using Twodimensional Gel Electrophoresis— ◆ Jodi Lapidus, Oregon Health & Science University; Xinfang Lu, Oregon Health & Science University; Thomas Jacob, Oregon Health & Science University; Srinivasa Nagalla, Oregon Health & Science University
- 11:20 a.m. Space-dependence of Substitution Rates: an Application of GEE and Composite Likelihood Methods—◆ Ling Deng, Temple University/Novo Nordisk; Dirk F. Moore, University of Medicine and Dentistry of New Jersey

11:50 a.m. Statistical Methods for the Identification of Microdeletions of Chromosome Segments—

✦ Yan Li, The University of Chicago

12:05 p.m. Floor Discussion

MCC-208 A

Statistical Theory with Applications from Astronomy to **Microarrays**—Contributed

IMS

135

Chair(s): Sudeshna Adak, GE Global Research

- 10:35 a.m. A Union-intersection Censored Data Test for the Equality of Exponential Distribution Location Parameters-✦ Jeffrey Green, Ball State University; Roger Nelson, Ball State University
- 10:50 a.m. A Characterization of Multivariate Normal Distribution with Special Covariance Structure—+ Dhanuja Kasturiranta, Bowling Green State University; Truc T. Nguyen, Bowling Green State University; Arjun K. Gupta, Bowling Green State University
- Schmegner, DePaul University; Michael Baron, The University of Texas Southwestern Medical Center at Dallas
- **11:20 a.m.** Higher Criticism Statistic: Theory and Applications in Cosmology and Astronomy— + Jiashun Jin, Purdue University
- 11:35 a.m. Sharp Simultaneous Intervals for the Means of Selected Populations with Application to Microarray Data Analysis-+ Jing Qiu, University of Missouri, Columbia
- 11:50 a.m. Data Integration Method for High-throughput Data-✤ Joseph Beyene, University of Toronto; Pingzhao Hu, University of Toronto, Hospital for Sick Children; Celia C. M. Greenwood, University of Toronto, Hospital for Sick Children
- 12:05 p.m. Model Selection Using the Discrimination Sample Size- Jiawei Liu, Georgia State University; Bruce G. Lindsay, The Pennsylvania State University

136

MCC-211 B

* 🛠 Bayesian Methods in Biological and Ecological Studies—Contributed

Section on Bayesian Statistical Science, ENAR, Section on Statistical Education, Biometrics Section Chair(s): Cyr Emile M'Lan, University of Connecticut

- **10:35 a.m.** Global Bayesian Approach to Identifying Biomarkers from MALDI-MS Data— + Junfeng Liu, Yale University
- **10:50 a.m.** Bayesian Analysis of High-throughput Data with Ordinal Outcomes To Identify Prostate Cancer Biomarkers-Deukwoo Kwon, Texas A&M University; Mahlet G. Tadesse,

University of Pennsylvania; Naijun Sha, The University of Texas at El Paso: Marina Vannucci, Texas A&M Universitv

- **11:05 a.m.** Mixture Models, SEMOR, and BARS— Mark Lancaster, University of Kentucky; Kert Viele, University of Kentucky
- 11:20 a.m. Bayesian Models and Model Selection in Closedpopulation, Capture-recapture Experiments-✤ Ross Gosky, Bucknell University; Sujit K. Ghosh, North Carolina State University
- 11:35 a.m. Assessing the Stability of Likelihood-based Models Incorporating Dynamic Biological Components-Michael Brimacombe, New Jersey Medical School
- **11:50 a.m.** Contextual Effects in Ecological Inference— Ying Lu, Princeton University; Kosuke Imai, Princeton University
- 12:05 p.m. Estimating Model Complexity for Bayesian Networks— Avraham Salzman, University of Rochester; Anthony Almudevar, University of Rochester

137

MCC-213 AB Bootstrapping and Simulation—Contributed

Section on Nonparametric Statistics

Chair(s): Ping Ma, Harvard University

- 10:35 a.m. Estimation of Employee Turnover Based on Tenure-todate-+ Richard Madsen, University of Missouri, Columbia
- 10:50 a.m. Bootstrapping for Dimension Assessment in Regression — + Santiago Velilla, Universidad Carlos III de Madrid
- 11:05 a.m. Bootstrap Confidence Bands for Infinite Order Nonparametric Regression Estimates— Timothy McMurry, DePaul University; Dimitris Politis, University of California, San Diego
- 11:20 a.m. Empirical Process Approach to Some Two-sample Problems Using Ranked Set Samples— Kaushik Ghosh, George Washington University; Ram C. Tiwari, National Cancer Institute
- 11:35 a.m. Permutation Methods for Comparing Process Capabilities — Alan Polansky, Northern Illinois University
- 11:50 a.m. Multi-step Forecasting with Functional Coefficient-✦ Jane Harvill, Mississippi State University
- 12:05 p.m. Transforming Skewed Data and the Bootstrap— ✤ Abu Minhajuddin, The University of Texas Southwestern Medical Center at Dallas; Nasratun Naveem, Southern Methodist University; William R. Schucany, Southern Methodist University

🖈 Themed Session 🛭 🕷 Applied Session 🔶 Presenter 🛛 MCC-Minneapolis Convention Center 🛛 H-Hilton Minneapolis 🛛 HY-Hyatt Regency Minneapolis

138

MCC-102 A

* QT and Randomization Issues—Contributed

Biopharmaceutical Section, WNAR

Chair(s): Thomas Liu, Amgen Global Biostatistics

- 10:35 a.m. Statistical Properties of Maximal Mean Change in Evaluating QT Prolongation—→ Genming Shi, Schering-Plough; Bo Yang, Schering-Plough; Ferdous Gheyas, Schering-Plough; Ramachandran Suresh, Schering-Plough

- **11:20 a.m. Effects from Treatment Confounding Factors in Randomized Controlled Clinical Trials** Boll Wu, Sanofi-Aventis; Ray Zhu, Sanofi-Aventis
- **11:35 a.m.** A Note on Postrandomization Covariates Adjustment—
 Minzhi Liu, Merck & Co., Inc.
- 12:05 p.m. Impact of QT Correction Methods on the Assessment of QT Prolongation Potential of Drugs— → Navdeep Boparai, Schering-Plough; Genming Shi, Schering-Plough; Ferdous Gheyas, Schering-Plough

139 MCC-211 A Applications in Business and Economics I—Contributed

Business and Economics Statistics Section

Chair(s): Wanli Min, IBM

- **10:35 a.m.** Class of Counting Distribution and the Number of Claims Distribution—◆ Min Deng, Maryville University, St. Louis
- 10:50 a.m. Predictive Modeling in Property and Casualty Insurance: Case Study for Identifying the Worst Insurance Risks among Small Businesses— ♦ Vladimir Ladyzhets, Babson Capital Management LLC; Martin Couture, St. Paul Travelers Insurance Company
- **11:05 a.m.** A Dynamic Hazard Model and Model Change Detection System for Predicting Corporate Distress— Shu-Hui Yu, National Chi Nan University
- 11:20 a.m. Competitiveness of Different Groups of Italian Enterprises Detected Using Robust Classification Methods— ↑ Matilde Bini, Università degli Studi di Firenze; Bruno Bertaccini, Università degli Studi di Firenze
- **11:35 a.m.** Building Uncorrelated Models for Consumer Lending: a Practitioner's Review of Applications— Alex Strounine

- **11:50 a.m.** Applying Smoothing Spine and EM Algorithm to Airline Performance Modeling— → Yufeng Tu, University of Maryland; Michael Ball, University of Maryland; Wolfgang Jank, University of Maryland
- 12:05 p.m. Optimal Prediction under Linex Loss: a Monte Carlo Study—◆ Yasemin (Uu) Bardakci, American University of Beirut

140

MCC-205 A

***** Issues in Study Design—Contributed

General Methodology, Biopharmaceutical Section, Section on Bayesian Statistical Science

Chair(s): Luen Lee, Novartis Pharmaceuticals

- 11:05 a.m. Optimal Two-stage Designs in Phase II Trials—
 ◆ Anindita Banerjee, North Carolina State University; Anastasios A. Tsiatis, North Carolina State University
- **11:20 a.m.** Suggested Sample-size-to-variable Ratios for Discriminant Analysis— ♦ Mercedes Schneider, Ball State University; Holmes Finch, Ball State University
- **11:35 a.m.** Bayesian Construction of Improved Nonrandomized Tests for One-sided Hypotheses about Discrete Distributions—◆ Stefan Wellek, CIMH/University of Heidelberg
- **11:50 a.m.** Power Analysis for Correlations from Clustered Study Designs—◆ Xin Tu, University of Rochester
- **12:05 p.m.** Sample Sizes When Using Multiple Linear Regression for Prediction—◆ Gregory Knofczynski, Armstrong Atlantic State University

141

Time Series—Contributed

General Methodology Chair(s): Sujata Patil, The Children's Hospital of Philadelphia

- **10:50 a.m. Detrending Categorical Time Series** A Monnie McGee, Southern Methodist University; Ian Harris, Southern Methodist University
- **11:05 a.m.** On the Unique Representation of Non-Gaussian Multivariate Linear Processes— Lop-hing Ho, Wichita State University; Kung-Sik Chan, The University of Iowa

MCC-212 AB



springeronline.com

Springer at JSM 2005



Visit the Springer booths 504-507 at the 2005 Joint Statistical Meeting

Statistical Demography and Forecasting

J. Alho, B. Spencer

2005. XX, 404 p. 34 illus. (Springer Series in Statistics) Hardcover ISBN 0-387-23530-2 ► **\$89.95** Softcover ISBN 0-387-22538-2 ► **\$49.95**

Sampling Methods: Exercises and Solutions

P. Ardilly, Y. Tillé

2005. Approx. 390 p. Softcover ISBN 0-387-26127-3 approx. ► \$59.95

Space, Structure and Randomness

Contributions in Honor of Georges Matheron in the Fields of Geostatistics, Random Sets, and Mathematical Morphology

M. Bilodeau, F. Meyer, M. Schmitt (Eds.)

2005. Approx. 416 p. (Lecture Notes in Statistics, Vol. 183) Softcover ISBN 0-387-20331-1 approx. ► **\$59.95**

Modern Multidimensional Scaling

Theory and Applications

I. Borg; P. J. F. Groenen

2nd ed. 2005. Approx. 632 p. 176 illus. Hardcover ISBN 0-387-25150-2 approx. ► \$84.95

Branch-and-Bound Applications in Combinatorial Data Analysis M. Brusco; S. Stahl

2005. Approx. 200 p. (Statistics and Computing) Hardcover ISBN 0-387-25037-9 ► **\$69.95**

The Evaluation of Surrogate Endpoints

T. Burzykowski, G. Molenberghs, M. Buyse (Eds.)

2005. XXIV, 416 p. Hardcover ISBN 0-387-20277-3 ► \$74.95

Inference in Hidden Markov Models

O. Cappé, E. Moulines, T. Ryden

2005. Approx. 664 p. 78 illus. Hardcover ISBN 0-387-40264-0 approx. ► \$89.95

Functional Data Analysis User's Guide

D.B. Clarkson, C. Fraley, C.C. Gu, J.O. Ramsay

2005. 206 pp., 79 illus. Softcover ISBN 0-387-24969-9 ► \$49.95

A Modern Introduction to Probability and Statistics

Understanding Why and How

F.M. Dekking, C. Kraaikamp, H.P. Lopuhaä, L.E. Meester

2005. XVI, 488 p. 120 illus. Hardcover ISBN 1-85233-896-2 ► **\$49.95**

Data Monitoring in Clinical Trials

A Case Studies Approach D.L. DeMets, C.D. Furberg, L. Friedman (Eds.)

2005. XVI, 288 p. Softcover ISBN 0-387-20330-3 approx. ► \$49.95

Computational Genome Analysis

An Introduction

R. C. Deonier, S. Tavaré, M. S. Waterman

2005. Approx. 512 p. 100 illus., 19 in color. Hardcover ISBN 0-387-98785-1 ► **\$79.95**

An R and S-Plus® Companion to Multivariate Analysis

B. S. Everitt

2005. XIII, 221 p. 59 illus. Hardcover ISBN 1-85233-882-2 ► **\$69.95**

Statistical Methods in Bioinformatics

An Introduction

W. J. Ewens, G. Grant

2nd ed. 2005. XX, 597 p. 30 illus. Hardcover ISBN 0-387-40082-6 ► **\$89.95**

Bioinformatics and Computational Biology Solutions Using R and Bioconductor

R. Gentleman, V. Carey, W. Huber, R. Irizarry, S. Dudoit (Eds.)

2005. Approx. 464 p. Hardcover ISBN 0-387-25146-4 ► \$89.95

Using SPSS for Windows

Data Analysis and Graphics

S. B. Gerber, K. V. Finn

2nd ed. 2005. XII, 228 p. 95 illus. Softcover ISBN 0-387-40083-4 ► **\$49.95**

Permutation, Parametric, and Bootstrap Tests of Hypotheses P. Good

3rd ed. 2005. XIX, 315 p. 22 illus. Hardcover ISBN 0-387-20279-X ► \$84.95

Probability

A Graduate Course A. Gut

2005. 620 p. Hardcover ISBN 0-387-22833-0 ► \$79.95

Easy Ways to Order ► Write: Springer Order Department, PO Box 2485, Secaucus, NJ 07096-2485, USA ► Call: (toll free) 1-800-SPRINGER ► Fax: (201)348-4505 ► Email: orders-ny@springer-sbm.com · VISIT: Your local scientific bookstore or urge your librarian to order for your department. Prices subject to change without notice. d&p · 011812x_left



the language of science

Binomial Models in Finance

J. van der Hoek, R. J. Elliott

2005. XIII, 307 p. Hardcover ISBN 0-387-25898-1 approx. ► \$79.95

Probabilistic Symmetries and Invariance Principles ^{0. Kallenberg}

2005. Approx. 535 p. Hardcover ISBN 0-387-25115-4 ► \$89.95

Applied Mathematical Demography

N. Keyfitz, H. Caswell

3rd ed. 2005. XXIII, 555 p. 74 illus. Hardcover ISBN 0-387-22537-4 ► **\$84.95**

Survival Analysis A Self-Learning Text

D. Kleinbaum, M. Klein

2nd ed. 2005. XVII, 568 p. 107 illus. Hardcover ISBN 0-387-23918-9 ► **\$84.95**

The Basics of S-PLUS

A. Krause, M. Olson

4th ed. 2005. Approx. 460 p. Softcover ISBN 0-387-26109-5 ► \$59.95

Testing Statistical Hypotheses

E.L. Lehmann, J. P. Romano

3rd ed. 2005. XII, 786 p. Hardcover ISBN 0-387-98864-5 ► \$89.95

Developing Statistical Software in Fortran 95

D. R. Lemmon, J. L. Schafer

2005. XVI, 328 p. Softcover ISBN 0-387-23817-4 ► \$59.95

Linear Models for Optimal Test Design

W.J. van der Linden

2005. XXIV, 408 p. 44 illus. Hardcover ISBN 0-387-20272-2 ► **\$79.95**

Missing Data and Small-Area Estimation

Modern Analytical Equipment for the Survey Statistician

N. T. Longford

2005. XV, 360 p. 45 illus. Hardcover ISBN 1-85233-760-5 ► **\$79.95**

Theory of Random Sets I. Molchanov

2005. XVIII, 494 p. 33 illus. Hardcover ISBN 1-85233-892-X ► **\$89.95**

Models for Discrete Longitudinal Data

G. Molenberghs, G. Verbeke

2005. XXX, 714 p. 61 illus. Hardcover ISBN 0-387-25144-8 ► **\$89.95**

Statistical Monitoring of Clinical Trials

Fundamentals for Investigators L. A. Moyé

2005. Softcover approx. ► **\$49.95**

Statistical Methods in Molecular Evolution

R. Nielsen (Ed.)

2005. Approx. 516 p. Hardcover ISBN 0-387-22333-9 ► **\$89.95**

Functional Data Analysis

J. Ramsay, B. W. Silverman

2nd ed. 2005. Approx. 436 p. 98 illus. Hardcover ISBN 0-387-40080-X ► **\$79.95**

Modern Portfolio Optimization with NuOPT, S-PLUS and S+Bayes

B. Scherer, D. Martin

2005. VIII, 412 p. Hardcover ISBN 0-387-21016-4 ► \$79.95

Mathematical Statistics

Exercises and Solutions

J. Shao

2005. XXVIII, 359 p. Softcover ISBN 0-387-24970-2 ► \$49.95

Estimation in Conditionally Heteroscedastic Time Series Models

D. Straumann

2005. XVI, 228 p. Softcover ISBN 3-540-21135-7 ► \$79.95

Regression Methods in Biostatistics

Linear, Logistic, Survival, and Repeated Measures Models

E. Vittinghoff, D. V. Glidden, S. C. Shiboski, C. E. McCulloch

2005. XV, 340 p. 54 illus. Hardcover ISBN 0-387-20275-7 ► **\$79.95**

Statistical and Inductive Inference by Minimum Message Length

C.S. Wallace

2005. XVI, 424 p. 22 illus. Hardcover ISBN 0-387-23795-X ► **\$79.95**

All of Nonparametrics

L. Wasserman

2005. Approx. 280 p. 52 illus. Hardcover ISBN 0-387-25145-6 ► **\$74.95**

Modeling Longitudinal Data

R. E. Weiss

2005. Approx. 350 p. Hardcover ISBN 0-387-40271-3 ► \$84.95

The Grammar of Graphics

2nd ed. 2005. XVIII, 678 p. 410 illus., 319 in color.Hardcover ISBN 0-387-24544-8 ► **\$79.95**

Easy Ways to Order ► Write: Springer Order Department, PO Box 2485, Secaucus, NJ 07096-2485, USA ► Call: (toll free) 1-800-SPRINGER ► Fax: (201)348-4505 ► Email: orders-ny@springer-sbm.com · VISIT: Your local scientific bookstore or urge your librarian to order for your department. Prices subject to change without notice. d&p · 011812x_right

springeronline.com

- **11:20 a.m.** Shapes of Stationary Autocovariances— + Ying Zhao, University of Georgia; Robert Lund, Clemson University
- **11:35 a.m.** Moment Convergence of Nonlinear Least Squares Estimates with Applications to Time-series Forecasting — + Ching-Kang Ing, Institute of Statistical Science, Academia Sinica
- **11:50 a.m.** Observation-driven Models for Time Series Regression with Serial Dependence— + William Dunsmuir, University of New South Wales
- **12:05 p.m.** Nonlinear Renewal Theory with Stationary and Slowly **Changing Perturbations**— Dong-Yun Kim, Illinois State Universitv

142

MCC-103 F

Design of Experiments II—Contributed

Section on Physical and Engineering Sciences. Section on Quality and Productivity

Chair(s): Robert Easterling, Itinerant Professor

- **10:35 a.m.** Building Equivalent Estimation Split-plot Designs for **Response Surface Investigations**— Peter Parker, NASA; Scott Kowalski, Minitab Inc.; G. Geoffrey Vining, Virginia Polytechnic Institute and State University
- **10:50 a.m.** Multivariate Analysis of a Computer Experiment for Data **Center Thermal Distribution**— + Yasuo Amemiya, IBM
- 11:05 a.m. Statistical Models for Computer Experiment Output Having Qualitative Input Variables— + Gang Han, The Ohio State University; Thomas J. Santner, The Ohio State University; William I. Notz, The Ohio State University
- 11:20 a.m. A New Approach for Predicting the Mean Response in Computer Experiments with Control and Noise Variables—
 Ofelia Marin, The Ohio State University; William I. Notz, The Ohio State University
- 11:35 a.m. Estimation of Transmitted Errors in Computer **Experiments**— Richard McGrath, Bowling Green State University; Arthur B. Yeh, Bowling Green State University; Yu Zheng, University of Florida
- 11:50 a.m. Floor Discussion

143

MCC-210 AB

Algorithms and Software—Contributed

Section on Statistical Computing

Chair(s): Murali Haran, The Pennsylvania State University

- **10:35 a.m.** An Optimization Approach for the Parameter Estimation of the Nonlinear Mixed-effects Models— + Jing Wang, Louisiana State University
- **10:50 a.m.** Multiplicative Interaction Models in R—+ Heather Turner, The University of Warwick; David Firth, The University of Warwick

- 11:05 a.m. Fitting Generalized Linear Mixed Effects Models to Very Large Telecommunications Datasets— Ka Wong, University of California, Los Angeles; Fei Chen, Fair Isaac Corporation; Mark H. Hansen, University of California, Los Anaeles
- **11:15 a.m.** Estimating Correlation Coefficient between Two Variables with Repeated Observations Using Mixed Effects Model — Anuradha Roy, The University of Texas at San Antonio
- 11:35 a.m. A Comparison of Computer Software Programs for **Calculating the ICC**— Sandra Hall, University of Kansas Medical Center; Qingjiang Hou, University of Kansas Medical Center; Matthew S. Mayo, University of Kansas Medical Center
- **11:50 a.m.** Query System with the Integration of Statistics, Programming, Confidentiality, and Teamwork-✤ Rong Huang, University of California, Los Angeles; Hongjian Yu, University of California, Los Angeles; Jeff Luck, University of California, Los Angeles
- 12:05 p.m. Floor Discussion

144

MCC-102 F

Innovative Approaches to Longitudinal and Survival Data Analysis—Contributed

Section on Statistics in Epidemiology, WNAR

Chair(s): Maya Sternberg, U.S. Centers for Disease Control and Prevention

- **10:35 a.m.** Modeling Correlated Longitudinal Processes in Aging with Some Processes Partially Observed — + Qilu Yu, University of California, Davis; Laurel A. Beckett, University of California, Davis: David A. Bennett, Rush Alzheimer's Disease Center: Robert S. Wilson, Rush Alzheimer's Disease Center
- 10:50 a.m. A Nonparametric Agreement Measure for Discrete Survival Outcomes— + Ying Guo, Emory University; Amita K. Manatunga, Emory University
- **11:05 a.m.** Use of the Local Knox Statistic for the Prospective Monitoring of Disease Occurrences in Space and Time-+ J. Brooke Marshall, Virginia Polytechnic Institute and State University; Dan Spitzner, Virginia Polytechnic Institute and State University; William H. Woodall, Virginia Polytechnic Institute and State University
- 11:20 a.m. Case-cohort Designs and Analysis for Clustered Failure Time Data — Shou-En Lu, University of Medicine and Dentistry of New Jersey; Joanna H. Shih, National Cancer Institute
- 11:35 a.m. A Comparison of Maximum Likelihood and GEE Estimators of Marginal Pairwise Associations in a Multiple Source Setting— Liam O'Brien, Colby College; Garrett M. Fitzmaurice, Harvard School of Public Health; Nicholas J. Horton, Smith College

MCC-205 B

- 11:50 a.m. Modeling Lung Cancer Risk in Case-control Studies Using a New Dose Metric of Smoking—◆ Sally W. Thurston, University of Rochester; Geoffrey Liu, Harvard School of Public Health; David P. Miller, Harvard School of Public Health; David C. Christiani, Harvard School of Public Health
- 12:05 p.m. Score Test for Association between Longitudinal Genearray and Ordinal Event Data— → Natasa Rajicic, Harvard School of Public Health; Dianne Finkelstein, MGH Biostatistics; David Schoenfeld, MGH Biostatistics

145

MCC-202 AB

* Estimation with Survey Data—Contributed Section on Survey Research Methods, Social Statistics Section

Chair(s): Jong-Min Kim, University of Minnesota

- 10:35 a.m. Showcasing Undergraduate Students' Projects Based on Independent Sample Surveys: Design Issues and Aggregation of Survey Results—✦ Raymond Okafor, University of Lagos, Nigeria
- 10:50 a.m. Use of Estimating Equations and Quadratic Inference Functions in Complex Surveys— → Leigh Harrod, Oregon State University; Virginia Lesser, Oregon State University; Annie Qu, Oregon State University
- 11:05 a.m. Simulation Comparison of Variable Selection and Classification Methods → Jun Liu, RTI International; Shiying Wu, RTI International; Robert Morris, RTI International; Seungho Huh, RTI International; Jiantong Wang, RTI International; James Raymer, RTI International; Ye Hu, RTI International; Larry Michael, RTI International
- **11:35 a.m.** A Comparison of Test Statistics for Complex Survey Data when the Degrees of Freedom Is Small—◆ Lester Curtin, U.S. Centers for Disease Control and Prevention; Barry Graubard, National Cancer Institute
- 11:50 a.m. Regression Estimator with Estimated Population Quantities and Its Use in Two-phase Sampling—
 ◆ Mingue Park, University of Nebraska

146

*** Item Imputation—Contributed**

Section on Survey Research Methods, Social Statistics Section

Chair(s): Liza M. Nirelli, Iowa State University

- **10:35 a.m.** Item Imputation Made Easy—✦ Andrea R. Piesse, Westat; David R. Judkins, Westat; Zizhong Fan, Westat
- **10:50 a.m. Mass Imputation** → Karol Krotki, RTI International; Darryl Creel, RTI International
- **11:05 a.m.** Evaluation of Imputation Methods for Complex Measures— → Jan Goebel, DIW Berlin
- **11:20 a.m.** Evaluation of PCA/CHAID for the Creation of Imputation Classes—◆ Marcus Berzofsky, RTI International; June Cong, RTI International; Roy Whitmore, RTI International
- **11:35 a.m.** Multiple Imputation under Multivariate gh Family of Distributions—◆ Yulei He, University of Michigan; Raghunathan E. Trivellore, University of Michigan
- 11:50 a.m. The Fragile Families and Child Well-being Study: Multiple Imputations for the Missing Fathers—
 ♦ Soma Roy, The Ohio State University; Elizabeth A. Stasny, The Ohio State University
- 12:05 p.m. Floor Discussion

Contributed Posters 10:30 a.m.-12:20 p.m.

147 MCC-Level Two Lobby B Contributed Poster Session 2—Contributed

General Methodology, Section on Statistical Education, Section on Statistics in Sports, Section on Teaching Statistics in the Health Sciences, Section on Health Policy Statistics, Section on Survey Research Methods, Section on Statistics in Epidemiology, Social Statistics Section

Organizer(s): Ying Kuen Cheung, Columbia University

Chair(s): Ying Kuen Cheung, Columbia University

General

- 01 Applying Pareto's Law to Statistics: a General Investigation— ◆ Patrick Bartshe, Arizona State University
- O2 Demonstration of Multivariate Analysis Techniques Using Dentistry Application Information and Their National Board Scores—◆ Derek Blankenship, University of Oklahoma Health Sciences Center; Barbara Neas, University of Oklahoma Health Sciences Center

Health Policy, Public Health

- 03 Arkansas Act 1220 Evaluation: Multistage Stratified Surveys with PPS Sampling- C. Heath Gauss, University of Arkansas for Medical Sciences; Zoran Bursac, University of Arkansas for Medical Sciences; Martha Phillips, University of Arkansas for Medical Sciences; LeaVonne Pulley, University of Arkansas for Medical Sciences; Delia West, University of Arkansas for Medical Sciences; James Raczynski, University of Arkansas for Medical Sciences
- 04 Evaluation of Smoothing Methods for Estimating Mortality Dynamics over Age and Time with Application to U.S. Mortality — Kirill Andreev, Queen's University
- 05 Integration of Computed Patient Anatomic and Case Data with Clinical Insight: an Ontology for 'Case Type,' Combining Computed Statistics with Clinician-provided Text, and Diagnoses-Christopher Overton, Align Technology; Michael Zakharevich, Align Technoloav

Sampling and Survey Methodology

- The Construction of Confidence Intervals for Extreme 06 Percentiles— Margaret Carroll, National Center for Health Statistics
- Sampling Excluding Units in Species Diversity Study-07 ✤ Kyoungah See, Miami University; A. John Bailer, Miami University; Tom Crist, Miami University
- 08 An Empirical Comparison of Multivariate Sample Allocation Methods—Kimberly Henry, U.S. Internal Revenue Service; + Yahia Ahmed, U.S. Internal Revenue Service
- 09 Use of a Web-based Sample Replacement Software Application for Data Collectors in the Field — Andrey Vinokurov, ORC Macro International, Inc.; Daniel Geller, ORC Macro International, Inc.; Pedro J. Saavedra, ORC Macro International, Inc.; Tamara Martin, U.S. Department of State
- 10 Mode Effects in a Safety and Health Survey of Health Care Workers: Findings from a Pilot Test at a Regional Medical Center-+ Karl Sieber, National Institute of Occupational Safety and Health; James M. Boiano, National Institute of Occupational Safety and Health; Gregory M. Piacitelli, National Institute of Occupational Safety and Health; James D. Catalano, Battelle Centers for Public Health Research and Evaluation; Nicholas J. Heyer, Battelle Centers for Public Health Research and Evaluation; Payn Betsy, Battelle Centers for Public Health Research and Evaluation

Social and Behavioral Science

- Estimating and Testing Parameters in the Presence of 11 Measurement Error: a Comparison of Approaches—+ Todd Bodner, Portland State University
- 12 A Measurement of Missouri School Board Member Training-♦ Angela Walmsley, St. Louis University; Carol Lupardus, St. Louis Community College
- 13 Clinical Ethics Consultation — + Terry Tomazic, St. Louis University; Emily Anderson, St. Louis University; Valerie Badro, St. Louis University; Barry Katz, St. Louis University

- 14 Transitioning the Equal Employment Opportunity (EEO) File from the Decennial Census to the American Community Survey (ACS) — + Katharine Earle, U.S. Census Bureau
- 15 A Multivariate Statistical Analysis of Crime Rate in U.S. Cities— Alph Gedeon, University of Florida; Kendall Williams, Howard University

Sports, Art, Entertainment

The Effects of Elevation on Slugging Percentage in Major 16 **League Baseball**— Jay Schaffer, University of Northern Colorado; Erik Heiny, University of Northern Colorado

Teaching, Training, Consulting

- Rapid-feedback Quizzing and Methods of Implementation: 17 Rowan University; John Chen, Rowan University; Jennifer Kadlowec, Rowan University
- Assessment of Introductory Statistics and Statistics 18 **Programs**— Julia Norton, California State University, East Bay; Jean C. Ellis, California State University, East Bay; Jaimyoung Kwon, California State University, East Bay
- 19 Using Standard Statistical Software Packages To Make Statistical Inferences about a Linear Combination of Regression Miami University of Ohio
- 20 Educating the States: a Multivariate Statistical Analysis of Education- Sara Blight, University of Arizona; Nick Imholte, Xavier University
- 21 A Biostatistics Workbook for Medical Students— Goldsmith, University of Louisville, Elizabeth S. Goldsmith
- 22 The Statistics Concept Inventory: a Tool for Measuring Learning in Introductory Statistics— Kirk Allen, University of Oklahoma; Andrea Stone, University of Oklahoma; Maria Cohenour, University of Oklahoma; Teri Reed Rhoads, University of Oklahoma; Teri J. Murphy, University of Oklahoma; Robert Terry, University of Oklahoma

Speaker Luncheon 12:30 p.m.-1:50 p.m.

MCC-206 AB

Statistics in Sports Section Speaker Luncheon (fee event)—Luncheons

Section on Statistics in Sports

148

Organizer(s): James J. Cochran, Louisiana Tech University

MLOO Baseball's Best Batters: a Comparison of Models— ✤ Michael J. Schell, The University of North Carolina at Chapel Hill

🖈 Themed Session 🛛 🕷 Applied Session 🔶 Presenter 🛛 MCC-Minneapolis Convention Center 🛛 H-Hilton Minneapolis 🛛 HY-Hyatt Regency Minneapolis

Roundtable Luncheons 12:30 p.m.-1:50 p.m.

149

MCC-Ballroom B

Biopharmaceutical Section Roundtable Luncheons (fee event)—Luncheons

Organizer(s): B. Christine Clark, ICON Clinical Research

- ML01 Issues in the Use and Interpretation of Subgroup Analyses in Clinical Trials Cristiana Gassmann-Mayer, Johnson & Johnson
- MLO2 Data Mining Clinical Trial Data: Dredging or Innovative Exploration?— Mani Lakshminarayanan, Pfizer, Inc.; Jose Alvir, Pfizer, Inc.
- ML03 Sample Size Reestimation and Other Innovative Adaptive Designs in Clinical Trials— Jeff Maca, Novartis Pharmaceuticals
- ML04 Data-intensive Strategies in Drug Discovery: Opportunities for Statisticians—✦ Keith Soper, Merck & Co., Inc.
- ML05 Statistical Issues Related to Development of Prevention Drugs—◆ James T. Symanowski, Eli Lilly and Company
- ML06 Last-observation-carried-forward: Primary, Secondary, or Unnecessary Analysis? — Bruce Binkowitz, Merck Research Laboratories
- ML07 Metaanalyses: Past, Present, and Future— + Charles Anello, U.S. Food and Drug Administration

MCC-Ballroom B

Section on Bayesian Statistical Science Roundtable Luncheon (fee event)—Luncheons

Organizer(s): Steven N. MacEachern, The Ohio State University

151

150

MCC-Ballroom B

Section on Government Statistics Roundtable Luncheon (fee event)—Luncheons

Organizer(s): Michael P. Cohen, Bureau of Transportation Statistics

ML09 Measuring Processes in Statistical Agencies— → John M. Bushery, U.S. Census Bureau

152

MCC-Ballroom B

Section on Health Policy Statistics Roundtable Luncheons (fee event)—Luncheons

Organizer(s): Chris Schmid, Tufts New England Medical Center

ML10 Patient Centeredness and Women and Men of Diverse Background— Harvey A. Schwartz, Agency for Healthcare Research and Quality

- ML11 Clinical Risk Adjustment of Patient Outcomes When Sample Size Is Small— James Cubellis, Hoag Memorial Hospital Presbyterian; Martin Kleinbart, Hoag Memorial Hospital Presbyterian
- ML12 Perspectives on the Collection, Analysis, and Implications of Statistical Data on Race/Ethnicity— Mark C. Fulcomer, Richard Stockton College of New Jersey; S. David Kriska, Restat Systems, Inc.; Marcia M. Sass, UMDNJ School of Public Health
- ML13 Analysis of Cost Effectiveness Data— John G. Jiang, Cephalon, Inc.

153

MCC-Ballroom B

Section on Physical and Engineering Sciences Roundtable Luncheon (fee event)—Luncheons

Organizer(s): Thomas Loughin, Kansas State University

ML14 Statistics in Internetland— James Marron, The The University of North Carolina at Chapel Hill

154

MCC-Ballroom B

Section on Quality and Productivity Roundtable Luncheons (fee event)—Luncheons

Organizer(s): Martha Gardner, GE Global Research

- ML15 Successful Strategies for Screening DOEs— Shari Kraber, Stat-Ease, Inc.
- ML16 Statistics in Nanotechnology—✦ J. C. Lu, Georgia Institute of Technology

155

MCC-Ballroom B

Section on Statistical Graphics Roundtable Luncheon (fee event)—Luncheons

Organizer(s): Juergen Symanzik, Utah State University

ML17 Statistical Visualization for Trees and Forests—
Michael Minnotte, Utah State University

156

MCC-Ballroom B

Section on Statistics and the Environment Roundtable Luncheon (fee event)—Luncheons

Organizer(s): Estelle Russek-Cohen, U.S. Food and Drug Administration

ML18 Statistics for Research in the Polar and Boreal Regions of the Globe— → Timothy G. Gregoire, Yale University

157

MCC-Ballroom B

Section on Statistics in Epidemiology Roundtable Luncheon (fee event)—Luncheons

Organizer(s): Lisa Sullivan, Boston University

ML19 Hypothesis Versus Data-driven Modeling—
A Paola Sebastiani, Boston University

158

MCC-Ballroom B

Section on Survey Research Methods Roundtable Luncheons (fee event)—Luncheons

Organizer(s): David R. Judkins, Westat

- ML20 The American Community Survey (ACS) Challenges for **Replacing the Census Long Form**— Rajenda P. Singh, U.S. Census Bureau
- ML21 Sample Design Challenges in International Surveys— Sheila A, Krawchuk, Westat

159 **MCC-Ballroom B**

Social Statistics Section Roundtable Luncheon (fee event)—Luncheons

Organizer(s): Juanita Tamayo Lott, U.S. Census Bureau

ML22 Frontline View of Data Collection Operations—+ Kathleen Ludgate, U.S. Census Bureau

160 **MCC-Ballroom B** Section on Teaching of Statistics in the Health Sciences **Roundtable Luncheon (fee event)—Luncheons**

Organizer(s): Janet Tooze, Wake Forest University School of Medicine

ML23 Assessment of Medical Students and Postgraduate Physicians in Biostatistics Courses— Reena Deutsch, University of California, San Diego

MCC-Ballroom B 161

Section on Statistical Education Roundtable Luncheons (fee event)—Luncheons

- ML24 The Statistical Preparation of Preservice Teachers— ✤ John Gabrosek, Grand Valley State University
- ML25 Inquiry-based Learning in the Introductory Statistics Classroom— Deborah Rumsey, The Ohio State University
- 'How-squared' to Implement Writing Assignments in a ML26 Statistics Classroom— Amy Phelps, Duquesne University

162

MCC-Ballroom B

Section on Risk Analysis Roundtable Luncheon (fee event)—Luncheons

Organizer(s): Ingo Ruczinski, Johns Hopkins University

Johns Hopkins University

163

MCC-Ballroom B

Section on Statistical Consulting Roundtable Luncheon (fee event)—Luncheons

Organizer(s): Todd G. Nick, Cincinnati Children's Hospital Medical Center

ML28 Working with Clients and Researchers: Communication Is the Key—◆ Thomas Loughin, Kansas State University

Special Presentation 2:00 p.m.-3:50 p.m.

164

MCC-200 ABC

Late Breaking Session 1: Bias in Exit Polls

The ASA, ENAR, IMS, SSC, WNAR

Organizer(s): Clyde Tucker, Bureau of Labor Statistics Chair(s): Clyde Tucker, Bureau of Labor Statistics

- 2:05 p.m. Exit Poll Bias in the 2004 U.S. General Election— Warren Mitofsky, Mitofsky International
- **Ohio Election Analysis** Mary Batcher, Ernst & 2:25 p.m. Young LLP
- 2:45 p.m. Exit Polls in the Ukraine— Anna Andreenkova, CESSI, Ltd.
- 3:05 p.m. Investigating Causes of within-Precinct Error in Exit Polls: Confounds and Controversies—Elizabeth Liddle, University Nottingham;
 Mark Lindeman, Bard College
- Searching for Errors in Exit Polls: Interviewer-3:25 p.m. respondent Interactions— Kathleen Frankovic, **CBS** News
- **3:45 p.m.** Floor Discussion

Invited Sessions 2:00 p.m.-3:50 p.m.

165

Medallion Lecture 3—Invited

IMS

Organizer(s): David Madigan, Rutgers, The State University of New Jersev

Chair(s): Jonathan Taylor, Stanford University

- 2:05 p.m. A Quasi-Monte Carlo Metropolis Algorithm— + Art B. Owen, Stanford University
- 3:35 p.m. Floor Discussion

166

MCC-200 DE

MCC-200 F

* Inference and Prediction under Kullback-Leibler Loss—Invited

IMS, Section on Bayesian Statistical Science Organizer(s): Edward I. George, University of Pennsylvania Chair(s): Xinyi Xu, University of Pennsylvania

- 2:05 p.m. Bayesian Prediction under Relative Entropy Regret— ✤ Trevor J. Sweeting, University College London
- Asymptotic Admissibility of Parametric Density 2:35 p.m. Estimators— John A. Hartigan, Yale University; Mihaela Aslan, Yale University

- **3:05 p.m.** High-dimensional Predictive Estimation—◆ Edward I. George, University of Pennsylvania; Lawrence Brown, University of Pennsylvania; Feng Liang, Duke University; Xinyi Xu, University of Pennsylvania
- **3:35 p.m.** Floor Discussion

167

MCC-102 A

\Rightarrow The Pollution Blame Game: Quantifying the Impact and Composition of Pollution Sources—Invited

Section on Statistics and the Environment, WNAR Organizer(s): William F. Christensen, Brigham Young University Chair(s): Dale Zimmerman, The University of Iowa

- 2:30 p.m. Assessment of Model Uncertainty in Multivariate Receptor Modeling—◆ Eun Sug Park, Texas Transportation Institute
- 2:55 p.m. Application of Multiway Factor Analysis to Airborne Particle Composition Data— → Philip K. Hopke, Clarkson University; Emma P. Treplet, University of Barcelona
- **3:20 p.m.** Disc: Clifford Spiegelman, Texas A&M University/Texas Transportation Institute
- 3:40 p.m. Floor Discussion

168

MCC-102 B

* Statistical Issues in High-throughput Chemistry— Invited

Section on Physical and Engineering Sciences

Organizer(s): Jacqueline M. Hughes-Oliver, North Carolina State University

Chair(s): Jacqueline M. Hughes-Oliver, North Carolina State University

- 2:05 p.m. How Does One Describe a Molecule to a Computer?— ◆ Yvonne Martin, Abbott Laboratories
- 2:30 p.m. A Three-block Analysis of Chemical Reaction Data— ◆ S. Stanley Young, National Institute of Statistical Sciences; Kejun Liu, GlaxoSmithKline; Salvadore Profeta, Jr., University of South Carolina; Sean Ge, Sanofi-Aventis
- 3:20 p.m. Disc: Douglas M. Hawkins, University of Minnesota
- 3:40 p.m. Floor Discussion

169

170

Mapping Data—Invited

IMS, WNAR, Section on Statistical Graphics Organizer(s): Mark H. Hansen, University of California, Los Angeles Chair(s): Mark H. Hansen, University of California, Los Angeles

- **2:05 p.m.** Elsewhere Mapping— Janet Abrams, University of Minnesota
- 2:30 p.m. Enabling Statistics Tools and Techniques for Embedded Networked Sensing—→ William Kaiser, University of California, Los Angeles
- **2:55 p.m.** Mapping Social Landscapes— Judith Donath, Massachusetts Institute of Technology
- 3:45 p.m. Floor Discussion

MCC-212 AB

MCC-200 G

$* \Rightarrow$ Statistical Analysis and Modeling of Complex Traits—Invited

SSC, Section on Survey Research Methods

Organizer(s): Lei Sun, University of Toronto

Chair(s): Lei Sun, University of Toronto

- 2:05 p.m. Likelihood Inference of Disease Associations with a Genetic Factor and Independent Continuous Attribute from Case-control Data— → Ji-Hyung Shin, Simon Fraser University; Jinko Graham, Simon Fraser University; Brad McNeney, Simon Fraser University

- 3:20 p.m. Reduction of Effect Estimate Bias in Genomewide Studies by Resampling—◆ Shelley B. Bull, University of Toronto; Lei Sun, University of Toronto; Longyang Wu, Samuel Lunenfeld Research Institute
- 3:45 p.m. Floor Discussion

171

*** Streaming Graphics—Invited**

Section on Statistical Graphics

Organizer(s): Lee Wilkinson, Northwestern University

Chair(s): Lee Wilkinson, Northwestern University

- Streaming Graphics for Real-time Network Monitoring-2:05 p.m. Lorraine Denby, Avaya Labs Research; + James Landwehr, Avaya Labs Research; Akshay Adhikari, Avaya Labs Research; Jean Meloche, Avava Labs Research
- Change Detection and Visualization in Datastreams-2:35 p.m. ◆ Stephen G. Eick, University of Illinois, Chicago; Robert Grossman, University of Illinois, Chicago
- Interactive Visualization of Streaming Data— Andrew 3:05 p.m. A. Norton, SPSS Inc
- Floor Discussion 3:35 p.m.

172

MCC-205 C

MCC-211 D

* Recent Advances in Nonparametric and Semiparametric Estimation—Invited

Biometrics Section, Section on Nonparametric Statistics, ENAR

Organizer(s): David Ruppert, Cornell University

Chair(s): Douglas Nvchka. National Center for Atmospheric Research

- Hierarchical Functional Data: Semiparametric and 2:05 p.m. Nonparametric Methods for Modeling Functional Dependence with Application to Colonic Crypt Signaling — Raymond J. Carroll, Texas A&M University
- 2:30 p.m. Statistical Models for Complex Datasets—+ Grace Wahba, University of Wisconsin, Madison
- Extensions of Penalized Spline Regression for Natural 2:55 p.m. **Resource Monitoring Applications**— Jay Breidt, Colorado State University
- Disc: Jean D. Opsomer, Iowa State University 3:20 p.m.
- 3:40 p.m. Floor Discussion

173

MCC-102 D

* Secure Statistical Analysis of Distributed Databases— Invited

National Institute of Statistical Sciences, Section on **Statisticians in Defense and National Security, Section** on Government Statistics

Organizer(s): Alan F. Karr, National Institute of Statistical Sciences Chair(s): Alan F. Karr, National Institute of Statistical Sciences

2:05 p.m. Privacy Preserving Statistical Analysis for Horizontally Partitioned Datasets — Xiaodong Lin, University of Cincinnati/NISS

- Privacy-preserving Statistical Analyses of Distributed 2:35 p.m. Data Using Data Perturbations— Ashish P. Sanil, National Institute of Statistical Sciences
- 3:05 p.m. Statistical Analysis in the Presence of Matching **Uncertainty** Max-Louis Buot, Carnegie Mellon University
- 3:35 p.m. Floor Discussion

MCC-103 C 174 ★ Sample Surveys in Unsettled Situations—Invited

Section on Survey Research Methods. Social Statistics Section

Organizer(s): David Banks, Duke University

Chair(s): Demissie Alemayehu, Pfizer, Inc.

- 2:05 p.m. **Designing Questionnaires for Human Rights Violations** Measurement— Daniel Manrique, Pontificia Universidad Católica del Perú; Jana Asher, Carnegie Mellon University
- Interview Format and Sampling Strategies in Human 2:30 p.m. Rights Data Collection: Experiences and Results from East Timor and Sierra Leone—Patrick Ball, The Benetech Initiative; + Romesh Silva, The Benetech Initiative
- 2:55 p.m. Health and Human Rights in Developing Countries: What Surveys Do-and Don't!-+ Lara Wolfson, World Health Organization
- Floor Discussion 3:40 p.m.

175

MCC-102 E * A Statistical Methods for Customer Base Analysis— Invited

Section on Statistics and Marketing, Section on Physical and Engineering Sciences, Section on Quality and Productivity

Organizer(s): Wendy Moe, University of Maryland

Chair(s): Tom Shively, The University of Texas at Austin

- Simple Models for Customer-base Analysis-2:05 p.m. ✤ Bruce Hardie, London Business School; Peter Fader, University of Pennsylvania
- RFM and CLV: Using Iso-value Curves for Customer-2:25 p.m. **base Analysis**— + Peter Fader, University of Pennsylvania; Bruce Hardie, London Business School; Ka Lok Lee, Catalina Marketing
- A Hidden Markov Model of Customer Relationship 2:45 p.m. **Dynamics**— \blacklozenge Oded Netzer, Columbia University; James Lattin, Stanford University; V. Srinivasan, Stanford University
- A Multicategory View of Customer Relationships-3:05 p.m. Pradeep Chintagunta, The University of Chicago; Xiaojing Dong, Northwestern University:

 Puneet Manchanda, The University of Chicago

GENERAL PROGRAM SCHEDULE H-Hilton Minneapolis HY-Hyatt Regency Minneapolis

☆ Themed Session (* Applied Session) ◆ Presenter (MCC-Minneapolis Convention Center)

- 3:25 p.m. The Impact of a New Competitive Entry on an Incumbent's Customer Base: Structural Changes versus Dynamic Effects—✦ Wendy Moe, University of Maryland; Sha Yang, New York University; Tom Shively, The University of Texas at Austin
- 3:45 p.m. Floor Discussion

Topic Contributed Sessions 2:00 p.m.-3:50 p.m.

176

MCC-211 B

* ICH-E5 Application: to Date and the Future—Topic Contributed

Biopharmaceutical Section, WNAR

Organizer(s): Yoko Tanaka, Eli Lilly and Company

Chair(s): Yoko Tanaka, Eli Lilly and Company

- 2:05 p.m. Bridging: a Case Study with Raloxifene in a Japanese Population—◆ Steven Watts, Eli Lilly and Company
- **2:25 p.m.** Some Issues in Global Drug Development: from Bridging to Multinational Trials— Yoichi Ii, Pfizer Japan, Inc.

- **3:25 p.m.** Disc: Charles Anello, U.S. Food and Drug Administration
- **3:45 p.m.** Floor Discussion

177

MCC-201 AB

Business Consulting and Services Modeling—Topic Contributed

Business and Economics Statistics Section, Section on Statistical Graphics

Organizer(s): Yasuo Amemiya, IBM

Chair(s): Yasuo Amemiya, IBM

- 2:05 p.m. Statistical Models for Targeted Marketing of Services Engagements—✦ Bonnie Ray, IBM
- 2:25 p.m. Incremental Quantiles for Monitoring Business Services— → Scott Vander Wiel, Bell Labs, Lucent Technologies; Diane Lambert, Bell Labs, Lucent Technologies; John M. Chambers, Bell Labs, Lucent Technologies; David A. James, Bell Labs, Lucent Technologies
- 2:45 p.m. A Response Surface Method for Simulation-based Modeling and Optimization in Business Consulting— ◆ Zhiguang Qian, Georgia Institute of Technology

- 3:05 p.m. A Statistical Approach to Optimal Consolidation of Computer Workload—◆ Ta-Hsin Li, IBM
- 3:25 p.m. Discovery, Visualization, and Performance Analysis of Enterprise Workflow— → Ping Zhang, Avaya Labs Research; Patrick H. Tendick, Avaya Labs Research
- 3:45 p.m. Floor Discussion

178

MCC-202 AB

* 🛠 Savage Award 2004 Winners—Topic Contributed

Section on Bayesian Statistical Science

Organizer(s): Merlise Clyde, Duke University

Chair(s): Merlise Clyde, Duke University

- 2:05 p.m. Bayesian Models for Regulatory Motif Discovery and Clustering—◆ Shane Jensen, University of Pennsylvania

- 3:05 p.m. Decision Models for Data Disclosure Limitation Problems—◆ Trottini Mario, University of Alicante
- 3:25 p.m. Stationary Models via a Bayesian Approach— ◆ Ramsés H. Mena, IIMAS-UNAM
- 3:45 p.m. Floor Discussion

179

MCC-205 A

Statistical Literacy 2005—Topic Contributed

Section on Statistical Education, Social Statistics Section

Organizer(s): Milo Schield, Augsburg College

Chair(s): Milo Schield, Augsburg College

2:05 p.m.	Epidemiology as a Context for Teaching Confounding in Elementary Statistics— Chris Olsen, Cedar Rapids Community Schools
2:25 p.m.	Toys, Tales, and a Journalist's View of Statistics—
2:45 p.m.	 What Can 'CSI' Teach Us about Statistical Literacy?— Jane Miller, Rutgers, The State University of New Jersey
3:05 p.m.	Statistical Literacy Online at Capella University— Marc Isaacson, Augsburg College
3:25 p.m.	A Grammar-parsing Program for Descriptions and Comparisons of Percentages and Rates—
3:45 p.m.	Floor Discussion

180

181

MCC-102 C

* Quality Management in Statistical Organizations I— **Topic Contributed**

Section on Quality and Productivity, Section on Survey **Research Methods, Social Statistics Section**

Organizer(s): John M. Bushery, U.S. Census Bureau

Chair(s): John M. Bushery, U.S. Census Bureau

- 2:05 p.m. Rotz, Ernst & Young LLP; Mary Batcher, Ernst & Young LLP
- Quality and the Product Development Cycle-+ Eugene 2:25 p.m. Burns, Bureau of Transportation Statistics
- 2:45 p.m. Quality Audits at Statistics Sweden — + GunLög Eiderbrant-Nilsson, Statistics Sweden
- Disc: Nancy Kirkendall, Energy Information Administration 3:05 p.m.
- Disc: Cynthia Z. F. Clark, Office for National Statistics 3:25 p.m.
- 3:45 p.m. Floor Discussion

MCC-205 B

★ Time Series: a Bayesian Gaze at the Past, Present, and Future—Topic Contributed

Section on Bayesian Statistical Science

Organizer(s): Nalini Ravishanker, University of Connecticut

Chair(s): Nalini Ravishanker, University of Connecticut

- 2:05 p.m. Adaptive Simulation Methods for Time-series **Models**— → Robert Kohn, University of New South Wales; Paolo Giordani, University of New South Wales
- 2:25 p.m. Time-varying Covariances: a Cholesky Decomposition **Approach**— → Hedibert F. Lopes, The University of Chicago; Robert McCulloch, The University of Chicago; Ruey Tsay, The University of Chicago
- 2:45 p.m. Bayesian Time Series Analyses of International **Conflicts**— John Freeman, University of Minnesota
- 3:05 p.m. Sequential Parameter Estimation in Stochastic Volatility Models with Jumps— + Jonathan Stroud, University of Pennsylvania; Michael Johannes, Columbia University; Nicholas Polson, The University of Chicago
- KFC: a Kalman Filtering Approach To Monitor 3:25 p.m. Labs-Research; Colin Goodall, AT&T Labs-Research; William DuMouchel, Lincoln Technologies
- Floor Discussion 3:45 p.m.

182

Monitoring Data Quality in a Federal Statistical Agency: **NCES**—Topic Contributed

Section on Government Statistics, Social Statistics Section

Organizer(s): Marilyn Seastrom, National Center for Education Statistics

Chair(s): Brian A. Harris-Kojetin, Office of Management and Budget

- 2:05 p.m. Monitoring Data Quality in a Federal Statistical Agency: NCES— ← Marilyn Seastrom, National Center for Education Statistics
- 2:25 p.m. Monitoring Data Quality at a Federal Agency—+ Susan Lapham, Education Statistics Services Institute
- Reports from NCES on the Use of Incentives in Data 2:45 p.m. Collection and the Timeliness of Data Collection and **Reporting**— Pia Peltola, Education Statistics Services Institute
- Monitoring Data Quality at a Federal Agency— 3:05 p.m. ✤ Deven Carlson, American Institutes for Research
- Quality Profiles: a Tool To Monitor the Quality of Survey 3:25 p.m. **Programs**— Sameena M. Salvucci, Mathematica Policy Research, Inc.; Nancy Clusen, Mathematica Policy Research, Inc.; Tiffany Waits, Mathematica Policy Research, Inc.; Marilyn Seastrom, National Center for Education Statistics

Floor Discussion 3:45 p.m.

183

MCC-205 D

MCC-103 E

🕷 🕁 Statistical Advances in Human Brain Mapping— **Topic Contributed**

Biometrics Section, WNAR

Organizer(s): Martina Pavlicova, Columbia University

Chair(s): Martina Pavlicova, Columbia University

- Mining Huge-p, Small-n Data and New Image 2:05 p.m. **Registration Procedures**— Xiaofeng Wang, Case Western Reserve University; Jiayang Sun, Case Western Reserve University; Kath Bogie, The Cleveland FES Center
- Magnitude and Phase Modeling for fMRI Brain 2:25 p.m. Activation — Aniel B. Rowe, Medical College of Wisconsin
- Block Kriging in SPECT/PET Brain Images: Defining 2:45 p.m. Blocks— Jeffrey Spence, The University of Texas Southwestern Medical Center at Dallas; Patrick Carmack, The University of Texas Southwestern Medical Center at Dallas; Richard Gunst, Southern Methodist University; William R. Schucany, Southern Methodist University; Qihua Lin, Southern Methodist University
- Making Group Inferences with Functional Magnetic 3:05 p.m. **Resonance Imaging Data Using Spatiotemporal Models**— Qihua Lin, Southern Methodist University;

GENERAL PROGRAM SCHEDULE H-Hilton Minneapolis HY-Hyatt Regency Minneapolis

Patrick Carmack, The University of Texas Southwestern Medical Center at Dallas; Richard Gunst, Southern Methodist University; William R. Schucany, Southern Methodist University; Jeffrey Spence, The University of Texas Southwestern Medical Center at Dallas

- **3:25 p.m.** Time-frequency Functional Linear Models— ↓ Li Qin, Fred Hutchinson Cancer Research Center; Wensheng Guo, University of Pennsylvania; Brian Litt, University of Pennsylvania
- 3:45 a.m. Floor Discussion

184

MCC-209 AB

Multiple Analyses and Multiple Assays in Diagnostic Medicine—Topic Contributed

Section on Statistics in Epidemiology, Biopharmaceutical Section, WNAR

Organizer(s): Michael Lu, Edwards Lifesciences; Estelle Russek-Cohen, U.S. Food and Drug Administration

Chair(s): Estelle Russek-Cohen, U.S. Food and Drug Administration

- 2:05 p.m. Functional Sensitivity: Definition, Theory, and Evaluation Method— ◆ Patrick Meyers, Abbott Laboratories; Suha Sari, Abbott Laboratories
- **2:25 p.m.** Multiple Assay Methods Comparison— Abha Sharma, Roche
- 2:45 p.m. Statistical Methods in Genetic Risk Assessment for Venous Thrombosis by a 25 Plex PCR Assay— ◆ Shiaohong Ran, Abbott Laboratories
- 3:05 p.m. Microarray Gene Expression Using Resonance Light Scattering Nanoparticles—◆ Samir Lababidi, U.S. Food and Drug Administration; Daya G. Ranamukhaarachchi, U.S. Food and Drug Administration
- 3:25 p.m. Disc: Arthur Devault, Roche Molecular Systems
- 3:45 p.m. Floor Discussion

185

MCC-103 B

* Coverage Improvement Research for the Decennial Census—Topic Contributed

Section on Survey Research Methods, Social Statistics Section

Organizer(s): Danny R. Childers, U.S. Census Bureau

Chair(s): Dave Sheppard, U.S. Census Bureau

- 2:25 p.m. Operational Assessment of the 2004 Coverage Research Followup—Lisa Knight, U.S. Census Bureau; Jeff Behler, U.S. Census Bureau; ◆ Frank Vitrano, U.S. Census Bureau

- 2:45 p.m. Results of Coverage Followup in the 2004 Census Test—✦ Elizabeth Krejsa, U.S. Census Bureau; Dave Sheppard, U.S. Census Bureau
- **3:05 p.m.** Design of the Census 2004 Coverage Research Followup Questionnaire— ← Leann Karl, U.S. Census Bureau; Ashley Landreth, U.S. Census Bureau
- **3:25 p.m.** Unduplication of Persons and Housing Units in the 2004 Census Test—✦ Robin Pennington, U.S. Census Bureau
- 3:45 p.m. Floor Discussion

Topic Contributed Panels 2:00 p.m.-3:50 p.m.

186

MCC-103 D

Designing Products for the American Community Survey—Topic Contributed

Section on Government Statistics, Social Statistics Section, Section on Survey Research Methods

Organizer(s): Patricia Becker, APB Associates/SEMCC Chair(s): Edward Spar, COPAFS

Panelists: Preston J. Waite, U.S. Census Bureau

♦ Patricia Becker, APB Associates/SEMCC

- ✦ Ken Hodges, Claritas
- ✦ Leonard Gaines, Empire State Development
- ✤ Lisa Neidert, University of Michigan

3:45 p.m. Floor Discussion

Regular Contributed Sessions 2:00 p.m.-3:50 p.m.

187

MCC-208 B

Topics in Clustering and Heterogeneity—Contributed Biometrics Section, WNAR

Chair(s): Ronald Gangnon, University of Wisconsin, Madison

- 2:05 p.m. Kernel Principal Component Analysis and Dimension Reduction Using Kernel Regularization—◆ Fan Lu, University of Wisconsin, Madison; Grace Wahba, University of Wisconsin, Madison; Stephen Wright, University of Wisconsin, Madison; Sunduz Keles, University of Wisconsin, Madison
- **2:20 p.m.** Penalized and Weighted K-means—◆ George C. Tseng, University of Pittsburgh

Themed Session * Applied Session + Presenter

MCC-Minneapolis Convention Center H-Hilton Minneapolis HY-Hyatt Regency Minneapolis

- **2:50 p.m.** Variance Estimation for GEE Estimator— Shenghai Zhang, Centre for Infectious Disease Prevention and Control
- 3:05 p.m. Stratification on Baseline Measure: the Variance Effect—♦ Misook Park, Virginia Commonwealth University; Robert E. Johnson, Virginia Commonwealth University
- 3:20 p.m. A Cost-effective Design for Longitudinal or Cluster Studies— → Yajun Mei, Fred Hutchinson Cancer Research Center; Sarah Holte, Fred Hutchinson Cancer Research Center
- **3:35 p.m.** Comparing Confidence Interval Methods Based on the Horvitz-Thompson Estimator under Adaptive Cluster Sampling— Timothy Perez, Monsanto; Jeffrey S. Pontius, Kansas State University

MCC-208 A

188

Detecting Differential Gene Expression—Contributed

Biometrics Section, WNAR

Chair(s): Charalampos Papachristou, The Ohio State University

2:05 p.m. Statistically Designing Microarray Experiments and Analyzing Gene Expression Data— Jane Chang, Bowling Green State University; Jason Hsu, The Ohio State University; Tao Wang, The Ohio State University

- 2:35 p.m. A New Efficient Statistical Method for Detecting Differentially Expressed Genes— Sunil Mathur, The University of Mississippi
- 2:50 p.m. Power and Type I Error in a Global Test of Differential Genetic Expression—◆ Gary Gadbury, University of Missouri, Rolla; Wanrong Yin, University of Missouri, Rolla; V. A. Samaranayake, University of Missouri, Rolla
- 3:20 p.m. Sample Size Calculation for Multiple Testing in Microarray Data Analysis— → Heejung Bang, Cornell University; Sin-Ho Jung, Duke University; S. Stanley Young, National Institute of Statistical Sciences
- **3:35 p.m.** Probabilities of Spurious Connections in Gene Networks: Application to Expression Time Series— → David Bickel, Pioneer Hi-Bred International

Longtime Member Reception

by invitation only

Monday, August 8, 6:30 p.m. to 7:30 p.m.

If you joined the ASA 35 or more years ago, the American Statistical Association would like to thank you for your longtime support.

Please join us for a reception in your honor.

Sponsored by the ASA Membership Committee.

MCC-208 D

Convention Center H-Hilton Minneapolis HY-Hyatt Regency Minneapolis

189

* 🖈 Survival Analysis and Risk Assessment—Contributed

Biometrics Section, Biopharmaceutical Section, WNAR *Chair(s): Alex Tsodikov, University of California, Davis*

- 2:50 p.m. A Self-consistent Estimator in the Competing Risk Model with One Arm Subject to Interval Censoring—
 ★ Xiaodong Luo, Columbia University; Wei-Yann Tsai, Columbia University; Louise Kuhn, Columbia University
- 3:05 p.m. A Novel Approach to Testing Equality of Survival Distributions When the Group Memberships Are Censored— → Dipankar Bandyopadhyay, University of Georgia; Somnath Datta, University of Georgia
- 3:20 p.m. Multiplicity-adjusted Inferences in Risk Assessment: Benchmark Analysis with Quantal Response Data—
 ◆ Daniela Nitcheva, South Carolina Cancer Center; Walter W. Piegorsch, University of South Carolina; Webster West, University of South Carolina; Ralph Kodell, National Center for Toxicological Research
- 3:35 p.m. Confidence Regions for Jointly Measuring Benefit and Risk—◆ Michele L. Shaffer, Pennsylvania State College of Medicine; Kristi L. Watterberg, The University of New Mexico

190

MCC-200 I

* Coarsened, Mismeasured, or Missing Data—Contributed

General Methodology, Social Statistics Section, Section on Survey Research Methods, ENAR, Section on Statistics in Epidemiology, Section on Statistical Education, Biometrics Section

Chair(s): Dawei Xie, University of Pennsylvania

- 2:05 p.m. Parameter Estimation in the Presence of Coarsened Data—◆ Sergey S. Tarima, University of Kentucky; Richard Kryscio, University of Kentucky; Yuriy Dmitriev, Tomsk State University
- 2:20 p.m. Extension of Penalized Spline Propensity Prediction Method—◆ Guangyu Zhang, University of Michigan; Roderick J. Little, University of Michigan

- 2:35 p.m. Robust Model-based Analysis of General Pattern Missing Data—◆ Hyonggin An, The University of Iowa; Roderick J. Little, University of Michigan
- 2:50 p.m. Estimation of Missing Values Using Multivariate Normal Copula → Rahul Parsa, Drake University; Alain Desgagne, Drake University
- 3:05 p.m. Partial Linear Logistic Model with Measurement Error Using Sufficiency Scores— Lian Liu, Texas A&M University
- 3:20 p.m. Model Misspecification and Goodness-of-fit in Latent Variable and Structural Equations Models—◆ Brisa N. Sanchez, Harvard School of Public Health; Louise Ryan, Harvard University
- **3:35 p.m.** Full Matching with Propensity Scores—◆ Ben B. Hansen, University of Michigan

191

MCC-200 J

**** Statistical Applications—Contributed**

General Methodology

Chair(s): Minge Xie, Rutgers, The State University of New Jersey

- 2:05 p.m. Effect of Spatial Scale on Modeling and Predicting Mean Cavity Tree Density—◆ Stephen S. Lee, University of Idaho; Zhaofei Fan, University of Missouri, Columbia; Stephen Shifley, USDA Forest Service
- 2:35 p.m. The Role of Viral Load Measures in the Costeffectiveness Analysis of ART—♦ Martha Lee, Georgetown University; Juwon Song, The University of Texas Health Science Center at Houston
- 2:50 p.m. A Comparison Study of Models for the Human Sex Ratio—✤ Sibabrata Banerjee, New Jersey Institute of Technology; Wonsuk Yoo, New Jersey Institute of Technology
- 3:05 p.m. Estimating the Effect of a Disease Outbreak: an Application of Generalized Additive Models—
 ◆ Garrick L. Wallstrom, University of Pittsburgh; William R. Hogan, University of Pittsburgh; Michael M. Wagner, University of Pittsburgh
- **3:20 p.m.** Predicting Session Attendance at the 2005 JSM—

 \Implies Ye Zhong, University of Pennsylvania; Michael R. El- liott, University of Pennsylvania; John Kolassa, Rutgers, The State University of New Jersey; Daniel Heitjan, University of Pennsylvania

3:35 p.m. Floor Discussion

192

MCC-211 A

Issues in Clinical Trials—Contributed WNAR, Biopharmaceutical Section

Chair(s): Jing Zhao, Merck & Co., Inc.

- 2:05 p.m. The Construction of Composite Scores in Analgesia **Studies**— David Bristol, Purdue Pharma LP; Genming Shi, Schering-Plough
- 2:20 p.m. Analysis of Repeated Measures Analgesic Studies— Guoyong Jiang, Cephalon, Inc.; Lilliam Kingsbury, Cephalon, Inc.
- Propensity Score Comparison of Antibiotic Therapy from 2:35 p.m. Inpatient Data — Michael A. O'Connell, Waratah Corp.
- Simulation Comparison of SAS Proc Multitest 2:50 p.m. Permutation Adjustment Option for the Analysis of Multiple Measurements in the Two-period Crossover **Design**— Mark Burgert, GlaxoSmithKline
- Robust Estimate of Confidence Interval of Treatment 3:05 p.m. Effect-+ Kao-Tai Tsai, Aventis Pharmaceuticals
- 3:20 p.m. Bootstrap Confidence Intervals for Probability of Better **Outcome**— Haitao Gao, Eli Lilly and Company
- Issues in Mega Clinical Trials— + Lu Cui, Aventis 3:35 p.m. Pharmaceuticals

193 **MCC-208 C**

Classification and Genomics—Contributed

Section on Nonparametric Statistics, ENAR, WNAR, **Biometrics Section**

Chair(s): Hui Xie, Boston University

- 2:05 p.m. Adaptive Control and Significance Threshold: Extension of False Discovery Rate Control — + Cheng Cheng, St. Jude Children's Research Hospital; Stanley Pounds, St. Jude Children's Research Hospital
- Choice of Neighbor Order in Nearest-neighbor 2:20 p.m. Classification and a Comparison with Bagged Nearestneighbor Methods— Richard Samworth, Centre for Mathematical Sciences
- Multicategory Psi-learning— + Yufeng Liu, The University 2:35 p.m. of North Carolina at Chapel Hill
- Determining the Copy Number States from Array CGH 2:50 p.m. Center; Adam Olshen, Memorial Sloan-Kettering Cancer Center
- Stochastic Linear Hypotheses for Nonparametric 3:05 p.m. Inference of High-dimensional Data— + Jeanne Kowalski, Johns Hopkins University

- Discrimination and Clustering Based on Nonparametric 3:20 p.m. Hypothesis Testing— George von Borries, Kansas State University; Haiyan Wang, Kansas State University
- Floor Discussion 3:35 p.m.

194

* Multilevel Modeling—Contributed

Section on Health Policy Statistics, Section on **Bayesian Statistical Science, Social Statistics Section, WNAR**

Chair(s): James O'Malley, Harvard Medical School

- **2:05 p.m.** A Hierarchical Model for Multiple Binary Process Measures— Robert B. Gerzoff, U.S. Centers for Disease Control and Prevention; Theodore J. Thompson, U.S. Centers for Disease Control and Prevention
- A Bayesian Logistic-mixture of Normal Distributions 2:20 p.m. Hierarchical Model for Hospital Mortality-+ Peter Austin, Institute for Clinical Evaluative Sciences
- 2:35 p.m. GEE Diagnostics for Marginal Association Models-✤ John S. Preisser, The University of North Carolina at Chapel Hill
- 2:50 p.m. Repeated Events Survival Models: the Conditional Frailty Model—◆ Janet Box-Steffensmeier. The Ohio State University; Suzanna DeBoef, The Pennsylvania State University
- 3:05 p.m. Modeling Onset and Recovery of Posttraumatic Stress Disorder for Longitudinal Data with Dropouts-✦ Haekyung Jeon-Slaughter, University of Oklahoma Health Sciences Center; Carol S. North, Washington University School of Medicine; Betty Pfefferbaum, University of Oklahoma Health Sciences Center
- 3:20 p.m. Different from the Start: Profiling Minnesota Kindergarten Students in Six Kindergarten Program **Types**— Theresa J. Gromala, University of Minnesota
- 3:35 p.m. Floor Discussion

195

MCC-200 H

Inference, Applied Probability, and Stochastic Models— Contributed

IMS. Section on Statistical Education

Chair(s): Michael Fugate, Los Alamos National Laboratory

- 2:05 p.m. A Comparison of Automated Investment Strategies— ✦ Alexander White, American University: Fotios Kokkotos. American University
- The Lifetime of a Random Set— + Peter Kiessler, Clemson 2:20 p.m. Universitv
- 2:35 p.m. Method of Gambling Teams and Waiting Times for Patterns— Vladimir Pozdnyakov, University of Connecticut; Joseph Glaz, University of Connecticut; Martin Kulldorff,

MCC-102 F

MCC-103 A

Harvard Medical School/Harvard Pilgrim Hospital; Michael Steele, University of Pennsylvania

- 2:50 p.m. Occupation Times for a Class of Nonstationary Markov Chains— → Zachariah Dietz, Tulane University; Sunder Sethuraman, Iowa State University
- **3:05 p.m.** Two Computational Algorithms with Applications in Order Statistics and Nonparametrics— Jesse Frey, The Ohio State University
- **3:20 p.m.** Fiducial Generalized Confidence Intervals— Jan Hannig, Colorado State University
- 3:35 p.m. Optimal Controls for Stochastic Networks in Heavy Traffic—◆ Arka Ghosh, The The University of North Carolina at Chapel Hill

196

MCC-103 F

** Statistics in the Public Arena: Politics, the Media, and Public Policy—Contributed

Social Statistics Section

Chair(s): Robert H. Rutchik, U.S. Department of Energy

- 2:05 p.m. Could Kerry Have Won? Optimal Political Platform Design: a Special Case of the Share-of-choices Problem—◆ James J. Cochran, Louisiana Tech University; Jeffrey D. Camm, Dartmouth University; David J. Curry, University of Cincinnati; Jon Pinnell, MarketVision Research; Rajesh Radhakrishnan, Transfreight LLC
- 2:20 p.m. Mediaphysics: Statistical Physics of Media Processes— ◆ Dmitri Kuznetsov, Media Planning Group; Igor Mandel, Media Planning Group
- 2:35 p.m. Modeling Change in Municipal Fiscal Policy Using Mayoral Expenditure Data—◆ Lori Thombs, University of Missouri, Columbia; Charles Sampson, University of Missouri, Columbia
- 2:50 p.m. The Effect of Welfare Reform on Low-income Single Mother's Use of Income Packaging: Paid Work, Program Participation, and Network Support—◆ Katherine Walker, U.S. Census Bureau
- 3:05 p.m. Hierarchical Models for a Time Series on Marijuana Abuse among Hospital Emergency Room Admissions—
 ◆ Li Zhu, Texas A&M University; Dennis Gorman, Texas A&M University; Scott Horel, Texas A&M University
- 3:20 p.m. School Accountability via Hierarchical Linear Models— ◆ Stephen Ponisciak, Consortium on Chicago School Research; Anthony S. Bryk, Stanford University; Stephen Raudenbush, University of Michigan
- 3:35 p.m. Floor Discussion

197

* Questionnaires and Cognitive Issues I—Contributed

Section on Survey Research Methods, Social Statistics Section

Chair(s): Kara Norman, Energy Information Administration

- 2:05 p.m. Modeling Context Effects in the National Survey on Drug Use and Health (NSDUH)—◆ Kevin Wang, RTI International; Rodney Baxter, RTI International; Dicy Painter, Substance Abuse and Mental Health Services Administration
- 2:20 p.m. An Overview of the Respondent-generated Intervals (RGI) Approach to Sample Surveys—S. James Press, University of California, Riverside; ✦ Judith Tanur, SUNY, Stony Brook
- 2:50 p.m. Negatively Worded Questions Cause Respondent Confusion—✦ Robert Colosi, U.S. Census Bureau
- **3:05 p.m.** When More Is Less: a Study on the Effects of Providing Definitions to Everyday Terms on Data Quality— Ting Yan, University of Maryland
- 3:35 p.m. Floor Discussion

198

MCC-210 AB

Missing Data, Imputation, and Measurement Error Adjustment—Contributed

Section on Statistics in Epidemiology, ENAR, WNAR, Biometrics Section

Chair(s): Robert Lyles, Emory University

- **2:05 p.m.** Associations of LDL Cholesterol in the Presence of Lipid-lowering Medications: an Imputation Approach—
 ◆ Robyn McClelland, University of Washington; Richard A. Kronmal, University of Washington
- 2:20 p.m. Analysis of Missing Covariate Data in Individuallymatched Case-control Studies—◆ Mulugeta Gebregziabher, University of Southern California; Bryan Langholz, University of Southern California
- 2:35 p.m. To Impute or Weight: Handling Missing Data in Complex Epidemiologic Survey— Hoang T. Nguyen, The University of Texas Medical Branch

🖈 Themed Session 🛛 🕷 Applied Session 🔶 Presenter 🛛 MCC-Minneapolis Convention Center 🛛 H-Hilton Minneapolis 🛛 HY-Hyatt Regency Minneapolis

Utilizing Race Data in an Active Public Health 2:50 p.m.

Surveillance System— + Elizabeth Zell, U.S. Centers for Disease Control and Prevention

- Regression with Error in Both Variables: Adjustment via 3:05 p.m. Nonlinear Transformation of Replicates— + Peter Holck, University of Hawaii; John Grove, University of Hawaii, Manoa
- 3:20 p.m. Modeling Association between Menstrual Length Characteristics and Reproductive Outcomes- Amita K, Manatunga, Emory University: Robert Lyles, Emory University; Ying Guo, Emory University; Chanley Small, Emory University: Michele Marcus, Emory University
- Measurement Error Correction for Nutritional Exposures 3:35 p.m. with Correlated Measurement Error: Use of the Method of Triads in a Longitudinal Setting — + Bernard Rosner, Harvard Medical School

199

MCC-211 C

Multivariate Methods—Contributed Section on Statistical Computing

Chair(s): Jing Wang, Louisiana State University

- 2:05 p.m. Finding Effective Points by Basis Representation Methodology — Ray-Bing Chen, National University of Kaohsiung; Weichung Wang, National University of Kaohsiung; Fuhung Tsai, National University of Kaohsiung
- 2:20 p.m. A Fast Kernel Density Estimation Algorithm for Independent Component Analysis — + Aiyou Chen, Bell Labs, Lucent Technologies; Peter J. Bickel, University of California, Berkeley
- Extreme Multidimensional Scaling— Michael W. 2:35 p.m. Trosset, College of William & Mary; Patrick J. F. Groenen, Erasmus University Rotterdam
- 2:50 p.m. Image Reconstruction: an Information-theoretic **Approach** Amos Golan, American University; Avinash Bhati, The Urban Institute; Bahattin Buyuksahin, World Bank
- Componentwise Iterative Optimization for Large 3:05 p.m. Data— + Yachen Lin, Certegy
- New Approaches for Finding the Minimum Volume 3:20 p.m. Ellipsoid — + J. Brian Gray, The University of Alabama; Eric B. Howington, Coastal Carolina University
- 3:35 p.m. Enhanced Probability Plots for Testing for Multivariate **Normality**— Jeff Szychowski, The University of Alabama; Michael Conerly, The University of Alabama; Bruce Barrett, The University of Alabama

Contributed Posters 2:00 p.m.-3:50 p.m.

MCC-Level Two Lobby B 200 **Contributed Poster Session 3—Contributed**

Business and Economics Statistics Section. Biometrics Section, Biopharmaceutical Section, ENAR, Section on Statistics in Epidemiology, Section on Statistics and the Environment, General Methodology

Organizer(s): Ying Kuen Cheung, Columbia University Chair(s): Ying Kuen Cheung, Columbia University

Biometrics, Biostatistics, Epidemiology

- 01 Group Testing Model Estimation and Inference-Christopher R. Bilder, University of Nebraska
- Latent Class Models for Medical Studies with Replicate 02 **Observations: Alternative Latent Structures for Observer** Agreement and Diagnostic Accuracy— Andrew Baughman, U.S. Centers for Disease Control and Prevention; Michael Haber, Emory University; Huiman X. Barnhart, Duke University
- 03 Modeling Reporting Delays and Corrections in Cancer Registry Data— Limin Clegg, National Cancer Institute; Eric Feuer, National Cancer Institute: Douglas Midthune. National Cancer Institute: Michael Fay, National Institutes of Health; Benjamin Hankey, National Cancer Institute; Brenda Edwards, National Cancer Institute
- 04 Does It Fit? Comparing Different Measures of Model Adequacy in Logistic Regression— + Leann Myers, Tulane University; Hui-vi Lin, Louisiana State University
- 05 Two-part Models for Longitudinal Data: Comparing GEE and Random-effects Approaches—Leann Myers, Tulane University; ✦ Yeonioo Yi, Tulane University
- 06 Nonparametric Tests for a Common Risk Factor—+ Fanesca Young, Columbia University
- 07 The Summary Density: a Graphical Tool for Metaanalytic Diagnostics— David Svendsgaard, National Center & Caucus on Black Aged, Inc.
- 08 The Distribution of the Product of Correlated P-values and Its Application to Sequence Homology Searches— + Yan Xie, University of Kentucky; Richard Kryscio, University of Kentucky

Business, Financial, and Marketing Statistics

Outliers and Time Series Data Mining-Lon-Mu Liu, University of 09 Illinois, Chicago; + William J. Lattyak, Scientific Computing Associates Corp.; John L. Harris, Progress Energy, Inc.

Clinical Trials, Drug Discovery

A Randomization Design Software for Clinical Trial-10 Chunshen Pan, Biovail Contract Research; Juan He, Biovail Contract Research; Corinne Campanella, Biovail Contract Research; Tat Chan, **Biovail Corporation**

- Improved Methods for Establishing Noninferiority in Clinical 11 Trials— Farid Kianifard, Novartis Pharmaceuticals; Michael Chen, Novartis Pharmaceuticals; Sunil K. Dhar, New Jersey Institute of Technology
- 12 BANOVA for Repeated Measurements of Binary Data: Exact Inference for Parallel Group Design—
 Dar Shong Hwang, B.R.S.I.; James S. Lee, Sankyo Pharma Development
- 13 Noninferiority Hypothesis with Binary Endpoints- Tie-Hua Ng, U.S. Food and Drug Administration

Environmetrics, Ecology, Agriculture, Wildlife Management

- 14 Model-based Tests for Evaluation of Water Quality-✤ Zhengrong Li, Virginia Polytechnic Institute and State University; Eric P. Smith, Virginia Polytechnic Institute and State University
- 15 Nonlinear Stochastic Modeling of Aphid Population Growth-✤ James Matis, Texas A&M University; Thomas R. Kiffe, Texas A&M University; Tim I. Matis, New Mexico State University
- Expedient Methods in Environmental Indexing- Kobi 16 Abayomi, Columbia University
- 17 On Transformations of Count Data for Tests of Interaction in Factorial and Split-plot Experiments— + Mark Payton, Oklahoma State University; Scott J. Richter, University of North Carolina, Greensboro

Neuroscience, Brain Imaging

Bedside Analysis of Cerebral Autoregulation in Very-low-18 Medical Sciences: C. Heath Gauss, University of Arkansas for Medical Sciences: Jeff Kaiser, University of Arkansas for Medical Sciences

Spatial Statistics, Time Series, Spatio-temporal Modeling

- 19 Compact Output for Quickly Analyzing Seasonal Adjustment **Diagnostics** — Thomas Evans, Bureau of Labor Statistics
- Space-time Models on Spheres and Their Application to Total 20 Column Ozone Levels ---- Mikyoung Jun, The University of Chicago; Michael Stein, The University of Chicago

Invited Sessions 4:00 p.m.-5:50 p.m.

201

MCC-Ballroom A

President's Invited Address—Invited The ASA, ENAR, IMS, SSC, WNAR, Biometrics Section Organizer(s): Fritz J. Scheuren, The University of Chicago

Chair(s): Fritz J. Scheuren, The University of Chicago

- **4:05 p.m.** A Bayes/Frequentist Roadmap— A Roderick J. Little, University of Michigan
- 5:40 p.m. Floor Discussion

Invited Sessions 8:00 p.m.-9:15 p.m.

MCC-200 ABC IMS Presidential Address and Awards—Invited

IMS

202

Organizer(s): Terence P. Speed, University of California, Berkeley Chair(s): Terence P. Speed, University of California, Berkeley

- The Poisson Paradigm—+ Louis H. Y. Chen, National 8:05 p.m. University of Singapore
- 9:00 p.m. Floor Discussion



American Statistical Association's STUDEN'

Monday, August 8 6:00 p.m.-7:00 p.m. Hilton-Conrad A Room

Sponsored by: Novartis Pharmaceuticals, IBM T. J. Watson Research Center, and The ASA Membership and Recruitment Committee

Monday

THE SUCCESS OF OUR COMPANIES STARTS WITH THE individual

At the Johnson & Johnson companies, we believe everyone has something to contribute, and we empower them to have an impact.

You'd like to find an organization that values your own experience, thinking style, and perspective. You want to work for a trusted company, within a culture that fosters teamwork. At the same time, you need an organization that encourages community and professional involvement.

At the Johnson & Johnson companies, we celebrate and promote small-company environments that support the needs of individuals, families, and communities—with deeply rooted values that enhance leadership opportunity for every qualified person. Through our global organization of over 200 companies, selling products in more than 175 countries, we enable each employee to take part in shaping global health care. Our decentralized, adaptive organization reflects the diversity of a dynamic, global environment.

Discover how your individual talents can drive success within the Johnson & Johnson Family of Companies.

find more

Conference attendees can visit Johnson & Johnson at booth #118.

D Johnson & Johnson Services, Inc. 2005. Johnson & Johnson companies are equal opportunity employers SMALL-COMPANY ENVIRONMENT/BIG-COMPANY IMPACT is a service mark of Johnson & Johnson

small-company environment big-company impact



Johnson & Johnson Services, Inc. is a member of the Johnson & Johnson Family of Companie

🖈 Themed Session 🔹 Applied Session 🔶 Presenter 🛛 MCC-Minneapolis Convention Center 🛛 H-Hilton Minneapolis 🛛 HY-Hyatt Regency Minneapolis

TUESDAY, AUGUST 9

Tours

1:00 p.m.–4:00 p.m. MCC-Main Entrance, 2nd Avenue TR10 - St. Paul's Notorious Past

Committee/Business Meetings & Other Activities

5:15 a.m.–7:00 a.m. Off Property-Location TBD Gertrude Cox Scholarship Race

7:00 a.m.–8:30 a.m. H-Board Room 2 SPAIG Committee Meeting (closed) Chair(s): Ronald Fecso, National Science Foundation

7:00 a.m.–8:30 a.m. H-Director's Row 1 Committee on Privacy and Confidentiality Chair(s): Alvan O. Zarate, National Center for Health Statistics

7:00 a.m.–8:30 a.m. H-Board Room 3 Scientific and Public Affairs Advisory Committee (closed)

Chair(s): David Marker, Westat

7:00 a.m.–8:30 a.m. H-Director's Row 2 Business and Economics Statistics Section Executive Committee Meeting (closed)

Chair(s): Tom Shively, The University of Texas at Austin

7:00 a.m.–6:00 p.m. Speaker Work Room	MCC-204 A
7:00 a.m.–6:00 p.m. Speaker Work Room	MCC-204 B
7:00 a.m.–11:00 p.m.	MCC-Level 1, Registration Lobby

Cyber Café and Message Center 7:30 a.m.–8:30 a.m. H-Director's Row 3 The ASA/University of Connecticut Project on Filming of Distinguished Statisticians (closed) Organizer(s): Nitis Mukhopadhyay, University of Connecticut

7:30 a.m.–8:30 a.m. H-Nicollet **Technometrics Editorial Board Meeting (closed)** Chair(s): Randy Sitter, Simon Fraser University 7:30 a.m.–9:00 a.m. H-Carver Section on Defense and National Security Meeting Chair(s): Nancy L. Spruill, U.S. Office of the Secretary of Defense

7:30 a.m.–10:00 a.m. H-Rochester Council of Chapters Business Meeting and Breakfast (closed) Chair(s): Tom Capizzi, Merck Research Laboratories

7:30 a.m.–10:30 a.m. H-Redwing Room Section on Physical and Engineering Sciences Executive Committee Meeting (closed)

Chair(s): Joanne Wendelberger, Los Alamos National Laboratory

7:30 a.m.–10:30 a.m. H-Director's Row 4 Section on Quality and Productivity Tactical Planning Meeting (closed) Chair(s): Christina Mastrangelo, University of Washington

7:30 a.m.–11:30 a.m.

H-Conrad A

Biopharmaceutical Section Executive Committee Meeting (closed) Chair(s): Leonard Oppenheimer, Eisai Medical Research

7:30 a.m.-4:30 p.m. MCC-Level 1, Registration Lobby JSM Main Registration The ASA Communities Booth Special Assistance and Press Desk

8:00 a.m.–9:30 a.m. MCC-207 B Section on Risk Analysis Executive Committee (closed) Chair(s): David Banks, Duke University

8:00 a.m.–12:00 p.m. H-Conrad B Committee of Presidents of Statistical Societies (COPSS) Committee Meeting (closed) Organizer(s): Linda J. Young, University of Florida

8:00 a.m.-6:00 p.m.MCC-Exhibit Hall CCareer Placement ServiceMCC-Exhibit Hall C8:00 a.m.-6:00 p.m.MCC-Exhibit Hall CExhibitor LoungeMCC-Level 1, Registration Lobby9:00 a.m.-5:00 p.m.MCC-Level 1, Registration LobbyThe ASA Marketplace

10:00 a.m.–6:00 p.m. MCC-Level 1, Registration Lobby Minneapolis Restaurant Reservations Desk

9:00 a.m.–6:00 p.m. **EXPO 2005** MCC-Exhibit Hall C

9:00 a.m.-6:00 p.m. MCC-Exhibit Hall C The ASA Membership Booth #700

10:30 a.m.-3:30 p.m. H-Director's Row 3 **Council of Chapters Meeting with Vice Chairs** (closed) Chair(s): Tom Capizzi, Merck Research Laboratories

H-Director's Row 1 12:00 p.m.–1:30 p.m. JCGS Management Committee (closed) Chair(s): Dianne Cook, Iowa State University

12:00 p.m.–2:00 p.m. H-Director's Row 2 **CHANCE** Editors Meeting Chair(s): Michael Lavine, Duke University

H-Board Room 3 12:00 p.m.-2:00 p.m. Interface Foundation of North America (closed) Organizer(s): Tim C. Hesterberg, Insightful Corp.

12:30 p.m.-1:30 p.m. MCC-102 A IMS Business Meeting

Organizer(s): Elyse Gustafson, Institute of Mathematical Statistics

MCC-207 B 12:30 p.m.–2:00 p.m. The ASA/SRCOS Statistical Summer Research Committee

Chair(s): Jiayang Sun, Case Western Reserve University

12:30 p.m.-2:00 p.m. H-Board Room 2 The American Statistician Editorial Board Meeting (closed)

Chair(s): James Albert, Bowling Green State University

H-Director's Row 4 12:30 p.m.–2:00 p.m. **Deming Lectureship Committee Speaker Luncheon** (closed)

Chair(s): Randall K. Spoeri, Cerner Corporation

MCC-207 A 12:30 p.m.-2:00 p.m. **Committee on Gay and Lesbian Concerns Business** Meeting Chair(s): Barry Johnson, U.S. Internal Revenue Service

12:30 p.m.-2:00 p.m.

H-Rochester

JASA Editorial Board Meeting (closed) Chair(s): Mark S. Kaiser, Iowa State University

MCC-L100 J 12:30 p.m.-4:30 p.m. ENAR RAB/RECOM Luncheon (closed—by invitation only) Organizer(s): Kathy Hoskins, ENAR

MCC-Ballroom A 1:30 p.m.–2:30 p.m. The ASA Presidential Address and Awards Session Rehearsal

2:30 p.m.-3:30 p.m. H-Director's Row 1 **Council of Chapters Traveling Course** Chair(s): Delray Schultz, Millersville University

MCC-207 A 2:30 p.m.-4:00 p.m. The ASA Finance Committee Meeting (closed) Chair(s): Sastry G. Pantula, North Carolina State University

H-Board Room 3 3:30 p.m.–5:00 p.m. **JBES** Editorial Board Meeting (closed) Chair(s): Torben G. Andersen, Northwestern University

H-Rochester 4:00 p.m.–6:00 p.m. **Council of Chapters Workshop and Reception** (closed) Chair(s): Ronald L. Wasserstein, Washburn University

MCC-L100 I 4:00 p.m.-6:00 p.m. **Biometrics Editorial Board (closed)** Organizer(s): Ann Hanhart, The University of Texas at Arlington

5:00 p.m.-6:00 p.m. MCC-102 C JSM 2007 Program Committee Orientation Meeting Chair(s): Allan J. Rossman, California Polytechnic State University

5:00 p.m.-7:00 p.m. H-Redwing Room North Carolina State University Reception for Alumni and Friends Organizer(s): Tom Gerig, North Carolina State University

5:00 p.m.-7:30 p.m. H-Board Room 2 Annual Meeting and Group Discussion of Statistical **Issues in Veterinary Vaccines**

Organizer(s): Brian Fergen, U.S. Department of Agriculture

5:15 p.m.–6:45 p.m. HY-Mirage Room **IMS Student and New Member Reception** Organizer(s): Elyse Gustafson, Institute of Mathematical Statistics

5:30 p.m.–6:30 p.m. MCC-L100 F **Business and Economic Statistics Section Business** Meeting

Chair(s): Tom Shively, The University of Texas at Austin

5:30 p.m.–7:00 p.m.

MCC-102 B

Section on Bayesian Statistical Science Business Meeting and Mixer

Chair(s): Malay Ghosh, University of Florida Organizer(s): Susan M. Paddock, RAND Corporation 🖈 Themed Session 🔹 Applied Session 🔸 Presenter 🛛 MCC-Minneapolis Convention Center 🛛 H-Hilton Minneapolis 🛛 HY-Hyatt Regency Minneapolis

5:30 p.m.–7:00 p.m. MCC-102 F Section on Government Statistics Business Meeting Chair(s): Chester Bowie, Market Strategies, Inc.

5:30 p.m.–7:00 p.m. MCC-102 E Section on Nonparametric Statistics Business Meeting

Chair(s): Jeff Hart, Texas A&M University

5:30 p.m.–7:30 p.m. MCC-102 D Biopharmaceutical Section Business Meeting Chair(s): Leonard Oppenheimer, Eisai Medical Research

5:30 p.m.–7:30 p.m. MCC-103 A ENAR Business Meeting (open to all ENAR members) Organizer(s): Kathy Hoskins, ENAR

5:30 p.m.–7:30 p.m. H-Carver University of Michigan Biostatistics and Statistics Departments Joint Alumni Reception (closed) Organizer(s): Amanda Ring, University of Michigan Joint Section on Physical and Engineering Sciences

and Section on Quality and Productivity Business Meeting and Mixer

Chair(s): Joanne Wendelberger, Los Alamos National Laboratory; Christina Mastrangelo, University of Washington

6:00 p.m.–8:00 p.m. MCC-207 B Committee on Minorities in Statistics Reception Chair(s): Nagambal Shah, Spelman College

6:30 p.m.–7:30 p.m. The ASA New Fellows Reception (closed—by invitation only)


MCC-Ballroom B

6:30 p.m.–8:30 p.m. MCC-L100 D Joint Business and Economic Statistics Section Marketing Section Mixer

Chair(s): Tom Shively, The University of Texas at Austin; Thomas W. Miller

9:30 p.m.-12:00 a.m. JSM Informal Dance Party MCC-Ballroom B

luesday



5:30 p.m.–7:30 p.m.



🖈 Themed Session 🛛 🕷 Applied Session 🔶 Presenter 🛛 MCC-Minneapolis Convention Center 🛛 H-Hilton Minneapolis 🛛 HY-Hyatt Regency Minneapolis

Continuing Education (Fee Events)

CE 21C

8:00 a.m.-12:00 p.m.

Statistical Data Mining

The ASA

Instructor(s): Edward J. Wegman, George Mason University

CE 22C 8:00 a.m.-4:00 p.m.

Applied Recurrent Events Data Analysis

The ASA, Section on Physical and Engineering **Sciences**

Instructor(s): Wayne Nelson, Wayne Nelson Stat Consulting

CE 23C 8:00 a.m.-4:00 p.m. MCC-L100 G

MCC-L100 I

MCC-L100 F

Bayesian Inference

8:15 a.m.-4:15 p.m.

The ASA, Section on Bayesian Statistical Science Instructor(s): Bruno Sansó, University of California, Santa Cruz

CE 24C

MCC-L100 A

Monte Carlo Methods in Bayesian Modeling with **Applications to Bioinformatics**

The ASA, Section on Bayesian Statistical Science Instructor(s): Jun S. Liu, Harvard University

Looking for **Someone?**

Search our list of registered attendees at www.amstat.org/meetings/jsm/2005.

CE 25C

8:15 a.m.-4:15 p.m.

Categorical Data Analysis

The ASA, Biometrics Section Instructor(s): Charles S. Davis, Elan Pharmaceuticals

CE 26C

MCC-L100 E

MCC-L100 C

8:15 a.m.-4:15 p.m. **Semiparametric Regression**

The ASA, Section on Statistics and the Environment Instructor(s): David Ruppert, Cornell University; Ciprian Crainiceanu, Johns Hopkins University

Special Presentation 8:30 a.m.-10:20 a.m.

203

MCC-200 ABC

Introductory Overview Lecture on Data Confidentiality

The ASA, IMS, ENAR, WNAR, SSC, Social Statistics Section. Section on Statisticians in Defense and National Security, Section on Government Statistics, Section on Survey Research Methods, Biometrics Section

Organizer(s): Jerome Reiter, Duke University

Chair(s): Jerome Reiter, Duke University

- 8:35 a.m. Data Confidentiality Issues from a Federal Agency Perspective — Laura Zayatz, U.S. Census Bureau
- Introduction to Statistical Disclosure Limitation or 'How 9:25 a.m. to Release Useful Data Without Violating Promises of Confidentiality'— + Stephen Fienberg, Carnegie Mellon University

10:15 a.m. Floor Discussion

Invited Sessions 8:30 a.m.-10:20 a.m.

204

MCC-211 B

* Interactions in Hierarchical Models—Invited IMS

Organizer(s): Andrew Gelman, Columbia University Chair(s): Tian Zheng, Columbia University

Smoothing ANOVA Interactions by Conditioning on 8:35 a.m. Degrees of Freedom—Yue Cui, University of Minnesota; James Hodges, University of Minnesota

A Nonlinear Hierarchical Model for Estimating 9:00 a.m. Prevalence Rates with Small Samples— + Xiao-Li Meng, Harvard University; Margarita Alegria, Cambridge Health

🖈 Themed Session 🛭 🕷 Applied Session 🔶 Presenter 🛛 MCC-Minneapolis Convention Center 🛛 H-Hilton Minneapolis 🛛 HY-Hyatt Regency Minneapolis

Alliance; Chih-nan Chen, Cambridge Health Alliance; Jingchen Liu, Harvard University

- **9:25 a.m.** Partial Pooling of Interactions— Andrew Gelman, Columbia University; Samantha R. Cook, Columbia University; Shouhao Zhao, Columbia University
- **9:50 a.m.** Disc: Peter Hoff, University of Washington
- **10:15 a.m.** Floor Discussion

205

MCC-208 C

Qualitative Restrictions in Nonparametric Estimation— Invited

IMS, Section on Nonparametric Statistics

Organizer(s): Jon Wellner, University of Washington

Chair(s): Jon Wellner, University of Washington

- 8:35 a.m. Nonparametric Estimation of a K-monotone Density: Asymptotic Distribution Theory— Fadoua Balabadaoui, Institut fuer Mathematische Stochastik
- 9:05 a.m. Another Shape Constraint and Multiscale Methods for Density Estimation—◆ Lutz Duembgen, University of Bern
- 9:35 a.m. Oracle Estimators in Asymptotic Theory— ◆ Piet Groeneboom, Delft University of Technology
- 10:05 a.m. Floor Discussion

206

MCC-103 D

$\ref{eq:product} \label{eq:product}$ Patterns and Scans for Biomedical Applications— Invited

SSC, Section on Nonparametric Statistics, Section on Health Policy Statistics

Organizer(s): Wendy Lou, University of Toronto

Chair(s): Wendy Lou, University of Toronto

- 8:35 a.m. Maximum Scan Score-type Statistics— Joseph Glaz, University of Connecticut; Zhenkui Zhang, University of Connecticut
- 9:00 a.m. Waiting Times for Structured Motifs in Random Sequences— Valeri Stefanov, The University of Western Australia; Stephane Robin, Institut National Agronomique; Sophie Schbath, INRA
- 9:50 a.m. Bivariate Markov Chain Embeddable Variables of Polynomial Type and Applications—✦ Markos Koutras, University of Piraeus; D. L. Antzoulakos, University of Piraeus; S. Bersimis, University of Piraeus

10:15 a.m. Floor Discussion

207

208

* JBES Invited Session—Invited

Journal of Business and Economic Statistics (JBES) Organizer(s): Torben G. Andersen, Northwestern University Chair(s): Torben G. Andersen, Northwestern University

8:35 a.m. Realized Variance and Market Microstructure Noise— ◆ Peter R. Hansen, Stanford University; Asger Lunde, Aarhus School of Business

10:05 a.m. Floor Discussion

MCC-211 C

MCC-200 DE

** The Federal Committee on Statistical Methodology (FCSM): Responding to the Needs of the Federal Statistical Community, 1975 to Present—Invited

Section on Government Statistics, Social Statistics Section

Organizer(s): Robert E. Fay, U.S. Census Bureau

Chair(s): Robert E. Fay, U.S. Census Bureau

- 8:35 a.m. The Federal Committee on Statistical Methodology: Past Accomplishments, Present Activities, and Future Directions—◆ Katherine Wallman, U.S. Office of Management and Budget; Brian A. Harris-Kojetin, Office of Management and Budget
- 9:00 a.m. The Role of FCSM in the Larger Context of the Decentralized Federal Statistical System— Hermann Habermann, U.S. Census Bureau; ◆ Rich Allen, U.S. Department of Agriculture
- 9:25 a.m. FCSM at 30 Years: the Perspective from the Committee on National Statistics—✦ Constance Citro, National Academy of Sciences
- 9:50 a.m. Disc: Robert Groves, University of Michigan
- 10:10 a.m. Floor Discussion

209

🏶 🛠 Data and the Digital Arts—Invited

Section on Statistical Graphics

Organizer(s): Mark H. Hansen, University of California, Los Angeles Chair(s): Dianne Cook, Iowa State University

- 9:05 a.m. Computational Information Design-+ Ben Fry, MIT
- **9:35 a.m.** Visual Explorations of Datastreams: beyond Point and Click— Martin Wattenberg, IBM T. J. Watson Research Center
- 10:05 a.m. Floor Discussion

MCC-103 E

Flourish in any environment with SAS®!

Whether you are new to the workforce or an experienced professional, you need a way to distinguish yourself in this rapidly changing and competitive job market. SAS can help you do just that with a wide range of resources, from software to online training to publications.

Build Your SAS Skills with SAS Learning Edition

SAS Learning Edition is your personal learning version of the world's leading business intelligence and analytic software. It provides a unique opportunity to gain hands-on experience and learn how SAS gives you the power to perform.

support.sas.com/LE

Personalize Your Training with SAS Self-Paced e-Learning

You are in complete control of your learning environment with SAS Self-Paced e-Learning! Gain immediate 24/7 access to SAS training directly from your desktop, using only a standard Web browser.

support.sas.com/selfpaced

Expand Your Knowledge with SAS Documentation

SAS Press offers user-friendly books for all skill levels, covering such topics as univariate and multivariate statistics, linear models, mixed models, fixed effects regression and more. View our complete catalog and get free access to the latest reference documentation by visiting us online. **Support.sas.com/pubs**



SAS and all other SAS institute inc, product or service names are registered trademarks or trademarks or tASA institute inc, in the USA and other countries, evindicates USA registra Other brand and product names are trademarks of their respective companies, © 2005 SAS institute inc, All rights reserved, 334014US,0605

Helping institutions of higher learning incorporate SAS technology into their academic programs.

SAS Higher Education Consulting provides the following products and services:

- · Academic Trainer's Kits
- · Curriculum Consulting
- · Guest Speakers
- · Certificate Programs
- · SAS Data Set Libraries
- · Co-authorship of Academic Publications
- SAS Learning Edition
- · Summer Data Mining Training Program for Educators
- ...and more.

Learn more about the program by visiting booth number 110, or visit our Web site.

www.sas.com/heconsulting



Take quality to the next level with Design Institute for Six Sigma.



Transform your process into profit.

Design Institute for Six Sigma offers extensive training, consulting and mentoring services, with separate learning tracks for various experience levels and types of organizations. Our team of experts can provide an endto-end solution-from strategy through implementation-that will ensure a measurable increase in revenue, efficiency and customer satisfaction.

For more information on our Six Sigma services, visit booth number 110, or visit our Web site.

support.sas.com/difss



210

* A Statistical Issues and Methodologies for the New **Biomolecular Technology Age—Invited**

Biopharmaceutical Section, WNAR

Organizer(s): Amit Bhattacharyya, GlaxoSmithKline

Chair(s): Raymond L. Lam, Centacor

- Dimensionality Reduction and Bias in the Estimation of 8:35 a.m. Misclassification Rates — + Doris Damian, BG Medicine, Inc.; Amir Handzel, BG Medicine, Inc.; Raji Balasubramanian, BG Medicine. Inc.
- 8:55 a.m. Statistical Design and Analysis in Systems Biology-✦ Lei Zhu, GlaxoSmithKline; Raymond L. Lam, Centacor; Amit Bhattacharyya, GlaxoSmithKline; Kwan R. Lee, GlaxoSmithKline
- Statistical Mining of Biomarkers: Applications in the 9:15 a.m. **Preclinical and Clinical Environment**— Peter Grass, Novartis Pharmaceuticals
- 9:35 a.m. Phenotype Characterization Using Systems Biology-Matej Oresic, VTT Biotechnology
- Joint Optimization of Continuous and Discrete 9:55 a.m. Parameters and an Application to Biological Classification Without Selection Bias— + James A. Garrett. Becton Dickinson
- 10:15 a.m. Floor Discussion

211

MCC-208 D

☆ Applications of Mixture Models—Invited

IMS. Section on Bayesian Statistical Science, Section on Statistical Graphics

Organizer(s): Robert Kohn, University of New South Wales Chair(s): Robert Kohn, University of New South Wales

- **8:35 a.m.** A New Class of Conjugate Priors for Decomposable Graphical Gaussian Models— Helene M. Massam, York University; Gerald Letac, Universite Paul Sabatier
- Methods for Constructing Priors for Bayesian 9:00 a.m. Covariance Matrix Estimation — + Christopher K. Carter, CSIRO
- Variable Selection and Model Averaging in 9:25 a.m. Heteroscedastic and Overdispersed Generalized Linear **Models**—→ Remy Cottet, University of New South Wales; Robert Kohn, University of New South Wales; David Nott, University of New South Wales
- 9:50 a.m. Spatially Adaptive Nonparametric Binary Regression— ✦ Sally A. Wood, Australian Graduate School of Management; Robert Kohn, University of New South Wales; Martin Tanner, Northwestern University; Wenxin Jiang, Northwestern University

10:15 a.m. Floor Discussion

MCC-200 G 212

Service Learning in Undergraduate and Graduate Statistics Education—Invited

Section on Statistical Education

Organizer(s): Thomas H. Short, Indiana University of Pennsylvania Chair(s): Thomas H. Short, Indiana University of Pennsylvania

Service Learning through a Student-run Consulting 8:35 a.m. Program—Nilupa S. Gunaratna, Purdue University; + Craig A. Johnson, Brigham Young University, Idaho; John R. Stevens, Purdue University

9:00 a.m. Community Service Learning in Statistics: Course **Design and Assessment**— Debra L. Hydorn, University of Mary Washington

- Service Learning with Undergraduates— + Brian Jersky, 9:25 a.m. Sonoma State University
- **9:50 a.m.** Disc: K. B. Boomer, The Pennsylvania State University
- 10:15 a.m. Floor Discussion

213

```
MCC-200 J
```

MCC-103 A

**** Topics in the Analysis of Longitudinal Data—Invited**

WNAR, Section on Nonparametric Statistics, Social Statistics Section, Section on Survey Research Methods, Section on Statistics in Epidemiology, **Biopharmaceutical Section, Biometrics Section**

Organizer(s): Michael Daniels, University of Florida

Chair(s): Jason Roy, University of Rochester

- 8:35 a.m. Marginalized Models for Multivariate Longitudinal Binary Data — Michael Daniels, University of Florida
- Informative Priors, Sensitivity Analysis, and the Role of 9:05 a.m. **Bayesian Inference for Handling Dropout**— Joseph Hogan, Brown University; Joo Yeon Lee, Brown University
- Semiparametric Regression for Longitudinal Data Using 9:35 a.m. Mixed Likelihood— Daowen Zhang, North Carolina State University
- 10:05 a.m. Floor Discussion

214

MCC-200 F

Recent Advances in Causal Inference—Invited

Biometrics Section, ENAR, Section on Health Policy Statistics, Section on Statistics in Epidemiology Organizer(s): Mark van der Laan, University of California, Berkeley Chair(s): Mark van der Laan, University of California, Berkeley

8:35 a.m. History-adjusted Marginal Structural Models for the Estimation of Causal Effect Modification by Timedependent Covariates — + Maya L. Petersen, University of California, Berkeley; Mark van der Laan, University of California, Berkeley

- 9:05 a.m. Estimation of Treatment Effects in Randomized Trials with Noncompliance and a Binary Outcome— ◆ Nicholas Jewell, University of California, Berkeley
- 9:35 a.m. Experiments and Dynamic Treatment Regimes— ◆ Susan Murphy, University of Michigan; Derek Bingham, Simon Fraser University; Linda Collins, The Pennsylvania State University
- 10:05 a.m. Floor Discussion

215

MCC-103 C

$\label{eq:statistics} \texttt{SAMSI} \ \texttt{Session} \ \texttt{on} \ \texttt{Latent} \ \texttt{Variables} \ \texttt{in} \ \texttt{Science} \ \texttt{and} \ \texttt{Statistics} \ \texttt{-Invited}$

Statistical and Applied Mathematical Sciences Institute

Organizer(s): James Berger, Duke University

Chair(s): James Berger, Duke University

- 9:15 a.m. Multiple Scales and Hidden Variables in Immunological Modeling—✦ Thomas B. Kepler, Duke University
- 9:40 a.m. A General Framework for Adaptive Observations in Geophysical Prediction—◆ Shree P. Khare, Statistical and Applied Mathematical Sciences Institute; Chris Jones, The The University of North Carolina at Chapel Hill
- 10:05 a.m. Floor Discussion

216

MCC-102 F

★ ☆ Recent Developments in Bayesian Survival Analysis—Invited

Section on Bayesian Statistical Science, Biopharmaceutical Section

Organizer(s): Joseph G. Ibrahim, The The University of North Carolina at Chapel Hill

Chair(s): Dipak Dey, University of Connecticut

- 9:35 a.m. Issues of Robustness and Model Flexibility in Bayesian Survival Analysis—✦ Paul Gustafson, University of British Columbia
- 9:00 a.m. Theory and Inference for the Cox Model with Missing Covariates—◆ Joseph G. Ibrahim, University of North Carolina at Chapel Hill; Ming-Hui Chen, University of Connecticut; Qi-Man Shao, University of Oregon
- 9:25 a.m. Disc: Steven N. MacEachern, The Ohio State University
- 9:50 a.m. Floor Discussion

Topic Contributed Sessions 8:30 a.m.-10:20 a.m.

217

MCC-205 C

Statistical Methods for HIV/AIDS Surveillance and Research Data—Topic Contributed

Section on Statistics in Epidemiology, WNAR

Organizer(s): Timothy Green, U.S. Centers for Disease Control and Prevention

Chair(s): Lillian S. Lin, U.S. Centers for Disease Control and Prevention

- 8:35 a.m. Uncertainties Associated with Incidence Estimates of HIV/AIDS Diagnoses Adjusted for Reporting Delay and Risk Redistribution—◆ Ruiguang Song, U.S. Centers for Disease Control and Prevention; H. Irene Hall, U.S. Centers for Disease Control and Prevention; Robert Frey, U.S. Centers for Disease Control and Prevention
- 8:55 a.m. Handling Missing Data in HIV Research—◆ Ramses Sadek, U.S. Centers for Disease Control and Prevention; Roman Gvetadze, Northrop Grumman
- 9:15 a.m. Using Occupancy Models To Estimate the Number of Duplicate Cases in a Surveillance System Without Unique Identifiers—◆ Timothy Green, U.S. Centers for Disease Control and Prevention; Ruiguang Song, U.S. Centers for Disease Control and Prevention; Matthew McKenna, U.S. Centers for Disease Control and Prevention; M. Kathleen Glynn, U.S. Centers for Disease Control and Prevention
- 9:35 a.m. Evaluating Racial Disparities in the Clinical Course of HIV Infection as Time-to-event Data Using Standardized Kaplan-Meier Estimation—◆ Felicia Hardnett, U.S. Centers for Disease Control and Prevention; John Karon, Emergint Corporation; Lorena Espinoza, U.S. Centers for Disease Control and Prevention
- 9:55 a.m. New Methods for Back-calculating the Number of HIV Infections in the United States → Philip Rhodes, U.S. Centers for Disease Control and Prevention; M. Kathleen Glynn, U.S. Centers for Disease Control and Prevention

10:15 a.m. Floor Discussion

218

MCC-201 AB

$\mbox{$\stackrel{$}{$$$$}}$ Innovative Designs and Analysis in Clinical Trials— Topic Contributed

Biometrics Section, Section on Bayesian Statistical Science, Biopharmaceutical Section, WNAR

Organizer(s): Yi Cheng, Indiana University, South Bend

Chair(s): Heejung Bang, Cornell University

8:30 a.m. Innovative Designs and Analysis of Clinical Trials— Yu Shen, The University of Texas M. D. Anderson Cancer Center

- The Importance of Assessing Discordance Probabilities 8:55 a.m. of Interim Analysis Procedures for Clinical Trials- Ming Tan, University of Maryland; Xiaoping Xiong, St. Jude Children's Research Hospital
- Adjusted Estimates for Time-to-event Endpoints-9:15 a.m. ✦ Ted Gooley, Fred Hutchinson Cancer Research Center
- 9:35 a.m. **Optimal Bayesian Randomized Designs for Clinical** Trials—◆ Yi Cheng, Indiana University, South Bend; Donald A. Berry, The University of Texas M. D. Anderson Cancer Center
- When Is Statistics Not the Answer: Allowing for 9:55 a.m. Flexibility in Phase II Clinical Trial Design—+ Daniel Sargent, Mayo Clinic; Susan Geyer, Mayo Clinic
- 10:15 a.m. Floor Discussion

219

MCC-102 A

Response Surfaces and Related Issues—Topic Contributed Section on Physical and Engineering Sciences,

Section on Quality and Productivity

Organizer(s): Sudhir C. Gupta, Northern Illinois University Chair(s): André I. Khuri, University of Florida

- 8:35 a.m. Quantile Dispersion Graphs for Comparing Designs for Multivariate Generalized Linear Models- Siuli Mukhopadhyay, University of Florida; André I. Khuri, University of Florida
- 8:55 a.m. Space-filling Mixture Designs for Highly Constrained Mixture Experiments-+ John Borkowski, Montana State University
- Efficient Control of Experiments: Models and Algorithms-9:15 a.m. Anatoly Naumov, Novosibirsk State Technical University
- 9:35 a.m. Design Assessment for Split-plot Designs Incorporating Cost—+ Christine Anderson-Cook, Los Alamos National Laboratory; Li Liang, Virginia Polytechnic Institute and State University; Timothy J. Robinson, University of Wyoming
- 9:55 a.m. Disc: Sudhir C. Gupta, Northern Illinois University
- 10:15 a.m. Floor Discussion

220

MCC-211 A

**** Ongoing Enhancements o Estimation and Analytical** Strategies To Support Health Policy Research—Topic Contributed

Section on Health Policy Statistics, WNAR

Organizer(s): Trena M. Ezzati-Rice, Agency for Healthcare Research and Quality

Chair(s): Steven B. Cohen, Agency for Healthcare Research and Quality

- Using the Medical Expenditure Panel Survey To Estimate 8:35 a.m. Injuries and Associated Health Care Expenses in the Research and Quality
- Investigation of the Capacity for State-level Estimates in 8:55 a.m. the Medical Expenditure Panel Survey-+ John Sommers, Agency for Healthcare Research and Quality; Steven Machlin, Agency for Healthcare Research and Quality
- Evaluation of Panel In-time Effects on Utilization 9:15 a.m. **Estimates**— Janet Greenblatt, Agency for Healthcare Research and Quality; Lap-Ming Wun, Agency for Healthcare Research and Quality
- 9:35 a.m. Examination of Alternative Nonresponse Adjustments: an Application to Expenditure Data in the Household Component of the Medical Expenditure Panel Survey (MEPS-HC) — David Kashihara, Agency for Healthcare Research and Quality; John Sommers, Agency for Healthcare Research and Quality
- 9:55 a.m. Predicting Medical Expenditures Using the SF-12 and **Prior Expenditures**— Joel Cohen, Agency for Healthcare Research and Quality; John Fleishman, Agency for Healthcare Research and Quality
- 10:15 a.m. Floor Discussion

221

MCC-209 AB

* Nonparametric Function Estimation—Topic Contributed

IMS, Section on Bayesian Statistical Science Organizer(s): Moulinath Banerjee, University of Michigan Chair(s): Jayanta Pal, University of Michigan

- 8:35 a.m. A Bayesian Approach to Shape-restricted Inference— Mary Meyer, University of Georgia
- Testing under a General Convex Cone Alternative for 8:55 a.m. **Correlated Data**— Armani S. Pilla, Case Western Reserve University
- 9:15 a.m. Two-sided Brownian Motion with Quadratic Drift and Its Least Concave Majorant— + Christopher Carolan, East Carolina University
- 9:35 a.m. Inference for Conditionally Parametric Response
- Disc: Nick Hengartner, Los Alamos National Laboratory 9:55 a.m.
- 10:15 a.m. Floor Discussion

GENERAL PROGRAM SCHEDULE H-Hilton Minneapolis HY-Hyatt Regency Minneapolis

222

** Noninferiority: Paving the Way to the Future—Topic Contributed

Biopharmaceutical Section, WNAR

Organizer(s): Sofia Paul, Eli Lilly and Company Chair(s): Scott M. Berry, Berry Consultants LLC

- 8:55 a.m. Issues To Consider When Constructing a Noninferiority Analysis— Mark Rothmann, U.S. Food and Drug Administration
- 9:15 a.m. Arbitrary Noninferiority Margins for Active-controlled Trials—◆ Patrick Peterson, Eli Lilly and Company
- 9:35 a.m. Measuring Risk-benefit as Primary Endpoint To Assess Two Noninferior Drugs in Cancer Patients—✦ Sofia Paul, Eli Lilly and Company
- 9:55 a.m. Disc: Clet Niyikiza, GlaxoSmithKline
- 10:15 a.m. Floor Discussion

223 MCC-202 AB Imputation and Sensitivity Analysis for Missing Data— Topic Contributed

Biometrics Section, Biopharmaceutical Section, WNAR *Organizer(s): Hui Xie, Boston University*

Chair(s): Yajun Mei, Fred Hutchinson Cancer Research Center

- 8:35 a.m. Approximation to Locally Semiparametric Efficient Scores in Missing Data Problems through Likelihood Robustification—◆ Hua Yun Chen, University of Illinois, Chicago
- 8:50 a.m. Dependence of Local Sensitivity to Nonignorability on the Assumed Dropout Mechanism— → Hui Xie, Boston University; Daniel Heitjan, University of Pennsylvania
- 9:15 a.m. Use of Multiple Imputation and Other Techniques To Assess Impact of Censoring by Loss to Followup in Clinical Trials—◆ Barry Davis, The University of Texas Health Science Center at Houston
- 9:35 a.m. Multiple Imputation and Semiparametric Estimators for the Regression Coefficients in the Linear Transformation Competing Risks Model with Missing Cause of Failure—✦ Guozhi Gao, North Carolina State University; Anastasios A. Tsiatis, North Carolina State University
- 9:55 a.m. Imputation for Nonmonotone, Nonignorable Missing Values—◆ Lin Wang, University of Wisconsin, Madison; Mari Palta, University of Wisconsin, Madison; Jun Shao, University of Wisconsin, Madison
- **10:15 a.m.** Floor Discussion

224

MCC-200 H

* Developing, Implementing, and Using Transportation Surveys—Topic Contributed

Section on Survey Research Methods

Organizer(s): Julie Trepanier, Statistics Canada

Chair(s): Julie Trepanier, Statistics Canada

- 8:35 a.m. Developing a Sustainable and Flexible Long-distance Travel Survey— Lee Giesbrecht, Bureau of Transportation Statistics; Jonaki Bose, Bureau of Transportation Statistics
- 8:55 a.m. Incorporating Past Methodological Lessons into the 2007 Commodity Flow Survey— Joy Sharp, Bureau of Transportation Statistics; Jock R. Black, U.S. Census Bureau
- 9:15 a.m. Editing and Imputation Strategy for a Fuel Consumption Supplement to the Canadian Vehicle Survey—
 ♦ Sebastien Landry, Statistics Canada
- 9:35 a.m. The Estimation Methodology of the Redesigned Canadian Vehicle Survey— Martin Beaulieu, Statistics Canada
- **9:55 a.m.** Measuring the Risk of Road Crashes— Aline Chouinard, Transport Canada; James Kelley, Transport Canada
- 10:15 a.m. Floor Discussion

Regular Contributed Sessions 8:30 a.m.-10:20 a.m.

225

Survivor Analysis—Contributed

Biometrics Section, Section on Bayesian Statistical Science, Biopharmaceutical Section, WNAR

Chair(s): Jay Mandrekar, Mayo Clinic

- 8:35 a.m. Stochastic Characterization of Compliance Indices— ◆ Junfeng Sun, The Ohio State University; Haikady Nagaraja, The Ohio State University; Nancy R. Reynolds, The Ohio State University
- 8:50 a.m. Bayesian Cure Rate Models: a Unified Approach— ◆ Guosheng Yin, The University of Texas M. D. Anderson Cancer Center; Joseph G. Ibrahim, The The University of North Carolina at Chapel Hill
- 9:05 a.m. Bayesian Survival Analysis Based on Imperfect Diagnostic Tests—◆ Peng Zhang, Harvard University; Stephen W. Lagakos, Harvard University

MCC-213 AB

MCC-205 B

- A New Approach to Testing for Sufficient Followup in 9:50 a.m. Cure-rate Analysis—Lev Klebanov, Charls University; Andrei Yakovlev, University of Rochester
- 10:05 a.m. Smooth Inference for Survival Functions with Arbitrarily Censored Data— Kirsten Doehler, North Carolina State University; Marie Davidian, North Carolina State University

226 **MCC-205** A

* A Classification in Microarray Analysis—Contributed

Biometrics Section, WNAR

Chair(s): George C. Tseng, University of Pittsburgh

- 8:35 a.m. CLASSIX: a New Classification Method Based on a Separation Index with Applications in Genomics-✦ Weiliang Qiu, Harvard Medical School; Mei-Ling T. Lee, Harvard University
- Gene Discovery and Pattern Recognition for Microarray 8:50 a.m. Time-course Experiments Using Regression Models— Hua Liu, University of Kentucky; Aaron S. Borders, University of Kentucky; Thomas V. Getchell, University of Kentucky; Sergey S. Tarima, University of Kentucky; Marilyn L. Getchell, University of Kentucky; Arnold J. Stromberg, University of Kentucky
- 9:05 a.m. Clustering Posterior Distributions: Application to Somatic Embryogenesis in Maize-+ Tanzy Love, Iowa State University; Alicia Carriquiry, Iowa State University
- Eigenanalysis-based Method for Gene Subset Selection 9:20 a.m. and Cancer Classification Using Microarray Data- Simin Hu, Case Western Reserve University; J. Sunil Rao, Case Western Reserve University
- 9:35 a.m. Genome Sequence Analysis Using Mixture Trees-✦ Shu-Chuan Chen, Arizona State University; Bruce G. Lindsay, The Pennsylvania State University
- 9:50 a.m. Searching Solution Space for SELDI-TOF Cancer Classifiers- Eric Siegel, University of Arkansas for Medical Sciences
- 10:05 a.m. Prediction Error Estimation: a Comparison of **Resampling Methods**— Ruth Pfeiffer, National Cancer Institute; Annette Molinaro, NCI/Yale University; Richard Simon, National Institutes of Health

227

MCC-102 E

* 🛠 Data Augmentation, EM, and Bayesian Methods with Missing Data—Contributed

Section on Bayesian Statistical Science, Section on Statistics in Epidemiology, Biopharmaceutical Section

Chair(s): Qingxia Chen, The University of North Carolina at Chapel Hill

8:35 a.m. Flexible and Efficient Data Augmentation Schemes— ✤ Taeyoung Park, Harvard University

- A Bayesian Model for Clustered Longitudinal Ordinal 8:50 a.m. Data Subject to Nonignorable Missing Data **Mechanism**— Niko Kaciroti, University of Michigan; Trivellore Raghunathan, University of Michigan
- 9:05 a.m. A Flexible Bayesian Generalized Linear Model for Dichotomous Response Data with an Application to Text Categorization — David Madigan, Rutgers, The State University of New Jersey; Susana Eyeramendy, Oxford Universitv
- Alternative Strategies for Variable Selection in Logistic 9:20 a.m. Regression Models with Missing Covariates-✦ Gang Liu, University of California, Los Angeles; Xiaowei Yang, BayesSoft, Inc.; Thomas R. Belin, University of California, Los Angeles
- Modeling Bivariate Nonlinear Tar Processes in the 9:35 a.m. Presence of Missing Data— + Fabio Nieto, Universidad Nacional de Colombia
- 9:50 a.m. Floor Discussion

228

MCC-211 D

* Poverty and Income—Contributed

Section on Government Statistics, Social Statistics Section, Section on Survey Research Methods

Chair(s): Leonard Gaines, Empire State Development

- Can the Survey of Income and Program Participation Be 8:35 a.m. Used for State-level Analysis Even Though It Is Not **Designed To Be State-representative?**— Arthur Jones, Jr., U.S. Census Bureau; Michael Davern, University of Minnesota; Gestur Davidson, University of Minnesota
- Using Medicaid Participant Data in the Estimation of 8:50 a.m. County Poverty Levels — David S. Powers, U.S. Census Bureau
- 9:05 a.m. Evaluation of School District Poverty Estimates: Predictive Models Using IRS Income Tax Data— ✦ Jerry Maples, U.S. Census Bureau
- 9:20 a.m. Assessment of Resources and Strategies for Obtaining Basic Living Necessities by Individuals Near the Poverty Guideline — JoAnn Kuchak, ORC Macro International, Inc.; George Fitzelle, U.S. Department of Veterans Affairs; Andrey Vinokurov, ORC Macro International, Inc.
- 9:35 a.m. Dominance in Income Distribution in Terms of Location and Dispersion — Subir Ghosh, University of California, Riverside
- Ecological Correlates of Family Income Nonresponse: 9:50 a.m. an Analysis of the National Health Interview Survey (NHIS) → John Pleis, National Center for Health Statistics; James Dahlhamer, National Center for Health Statistics
- 10:05 a.m. Floor Discussion

GENERAL PROGRAM SCHEDULE H-Hilton Minneapolis HY-Hyatt Regency Minneapolis

🖈 Themed Session 🛛 🏶 Applied Session 🔶 Presenter 🛛 MCC-Minneapolis Convention Center

MCC-103 F

229

Nonparametric Regression and Density Estimation— Contributed

Section on Nonparametric Statistics

Chair(s): Somesh Chattopadhyay, Florida State University

- 8:35 a.m. Nonparametric Regression Subject to a Monotonicity Constraint— → Matthew Schipper, University of Michigan; Jeremy Taylor, University of Michigan; Xihong Lin, Harvard University
- 8:50 a.m. Nonparametric Regression with Heteroscedastic Long Memory Errors— Hongwen Guo, Michigan State University
- 9:05 a.m. Minimum Distance Errors in Variables Regression Model Fitting—→ Weixing Song, Michigan State University
- 9:35 a.m. Nonparametric Estimation of Levy Densities Based on Continuous and Discrete Data—◆ Jose E. Figueroa-Lopez, Purdue University; Christian Houdre, Georgia Institute of Technology
- 10:05 a.m. Pattern Recognition Using Nonparametric Kernel Density Estimation Techniques— Abhishek Lall, Sam Houston State University; Cecil Hallum, Sam Houston State University

230

MCC-200 I

****** Analysis of Binary Data—Contributed

Biopharmaceutical Section, WNAR

Chair(s): Steven Watts, Eli Lilly and Company

- 8:50 a.m. Three Approaches to Modeling Binary Outcomes in Multicenter Clinical Trials with Clustering Due to Clinical Sites— ◆ Douglas Thompson, Maryland Medical Research Institute; William McCarthy, Maryland Medical Research Institute; Bruce Barton, Maryland Medical Research Institute
- **9:05 a.m.** Use of Inverse Binomial Sampling in Exact Test of Relative Risk for Rare Events in Clinical Trials— Xinwei D. Jia, Forest Research Institute; Dar Shong Hwang, B.R.S.I.

- 9:20 a.m. Multivariate Regression in Mixed Data Setting—Daniel C. Bonzo, Serono, Inc.; ◆ Welfredo R. Patungan, University of the Philippines Diliman
- 9:35 a.m. A Simple Method for Constructing Binomial Confidence Intervals with Near-nominal Coverage by Adding a Single, Imaginary Failure or Success—↓ Craig Borkowf, Centers for Disease Control and Prevention
- 10:05 p.m. Floor Discussion

231

MCC-102 D

Econometric Time-series Models—Contributed

Business and Economics Statistics Section

Chair(s): Yanqin Fan, Vanderbilt University

- 8:35 a.m. Optimality of GLS Estimates of Misspecified Regression Mean Functions of RegARIMA Time-series Models— ◆ David Findley, U.S. Census Bureau
- 8:50 a.m. Short- and Long-run Causality Measures—
 Abderrahim Taamouti, University of Montréal; Jean-Marie Dufour, University of Montréal
- 9:05 a.m. Business Cycle Asymmetries in Univariate Macroeconomic Forecasting—✦ Jose R. Cancelo, Universidade da Coruna
- 9:20 a.m. Simplified Order Selection and Efficient Linear Estimation for VARMA Models— Tarek Jouini, University of Montréal

10:05 a.m. Using Quantile Regression for Prediction Purposes—
 ◆ Subhash C. Narula, Virginia Commonwealth University; John F. Wellington, Indiana University-Purdue University, Fort Wayne

232

Classical Inference—Contributed

General Methodology, IMS

Chair(s): Wensheng Guo, University of Pennsylvania

MCC-208 B

- 8:50 a.m. Simple Estimators of the Three-parameter, Skewnormal Distribution— Jose Almer T. Sanqui, Appalachian State University; Arjun K. Gupta, Bowling Green State University; Truc T. Nguyen, Bowling Green State University
- 9:05 a.m. Fisher Information in Concomitants of Bivariate FGM Distribution—◆ Mohammad Ahsanullah, Rider University; Sana Buhamra, Kuwait University
- **9:20 a.m.** Minimax Asymptotic Mean-squared-error of M-estimators of Scale— Daniela Szatmari-Voicu, University of Calgary
- 9:35 a.m. On the Difference between Two Distribution Functions—◆ Charles Dunn, Miami University of Ohio
- 9:50 a.m. L²-based Homogeneity Tests for Mixtures with Structural Parameters— → Hongying Dai, University of Kentucky; Richard Charnigo, University of Kentucky
- **10:05 a.m.** Likelihood Inference under the General Response Transformation Model with Heteroscedastic Errors— ◆ Chih-Rung Chen, National Chiao-Tung University



On Sale NOW at the ASA Marketplace

233

Categorical Data Analysis—Contributed

General Methodology, Section on Statistics in Epidemiology, Biometrics Section

Chair(s): Igor Mandel, Media Planning Group

- 8:50 a.m. Dirichlet-multinomial Regression—→ Paulo Guimaraes, Medical University of South Carolina; Richard Lindrooth, Medical University of South Carolina
- **9:05 a.m.** Combining Averages and Single Measurements in a Lognormal Model—Nagraj Neerchal, University of Maryland Baltimore County; ◆ Bhramori Banerjee, Educational Testing Service
- **9:20 a.m.** Profile Confidence Intervals for Contingency Table Parameters— Joseph B. Lang, The University of Iowa
- **9:35 a.m.** Combining Loglinear Models— Lihua Chen, Iowa State University; Yuhong Yang, University of Minnesota
- **9:50 a.m.** Parameter Estimation in Poisson Regression via Modified Maximum Likelihood Method—◆ Evrim Oral, Middle East Technical University
- 10:05 a.m. Floor Discussion

234

MCC-102 B

MCC-208 A

* Current Research in Multivariate Quality Control— Contributed

Section on Quality and Productivity

Chair(s): Philip R. Scinto, The Lubrizol Corporation

- **8:35 a.m.** Multivariate Process Control for Improving Detection and Cause Identification— Amit Mitra, Auburn University
- 8:50 a.m. Statistical Monitoring of Dose-response Quality Profiles from High-throughput Screening— → James Williams, GE Company; Jeffrey B. Birch, Virginia Polytechnic Institute and State University; William H. Woodall, Virginia Polytechnic Institute and State University; Nancy Ferry, DuPont Crop Protection
- 9:05 a.m. High Breakdown Estimation Methods for Phase I Multivariate Control Charts— → Willis Jensen, Virginia Polytechnic Institute and State University; Jeffrey B. Birch, Virginia Polytechnic Institute and State University; William H. Woodall, Virginia Polytechnic Institute and State University
- 9:20 a.m. A Self-starting, Multivariate, Exponentially-weighted Moving Average Chart—◆ Edgard M. Maboudou-Tchao, University of Minnesota; Douglas M. Hawkins, University of Minnesota
- 9:35 a.m. A Multivariate Change Point Model for Statistical Process Control—◆ Kokou Zamba, The University of Iowa

GENERAL PROGRAM SCHEDULE H-Hilton Minneapolis HY-Hyatt Regency Minneapolis

- 9:50 a.m. Comparison of Multivariate Control Charts for Process Dispersion—◆ Jose A. Vargas, National University of Colombia

235

MCC-103 B

MCC-102 C

General Topics in Statistics Education—Contributed

Section on Statistical Education

Chair(s): Jimmy Doi, California Polytechnic State University

- **8:35 a.m.** Writing To Learn in Elementary Statistics— Ananda A. Jayawardhana, Pittsburg State University; Cynthia Woodburn, Pittsburg State University
- 8:50 a.m. Critical Values: Connecting Ethics, Statistics, and Social Justice To Lift Our World— Lawrence M. Lesser, The University of Texas at El Paso
- **9:05 a.m.** Designing a Statistical Literacy Textbook— Milo Schield, Augsburg College
- **9:20 a.m.** Analytic Excellence → Michael Round, Theory of Constraints for Education
- **9:35 a.m.** Preparing the Undergraduate Education Major To Teach Advanced Placement Statistics— Gwendolyn Applebaugh, University of Wisconsin, Eau Claire
- 9:50 a.m. I Got It. This Is So Cool. I Like This.—◆ Rossi Hassad, Mercy College

236

Bayesian Models for Environmental Data—Contributed

Section on Statistics and the Environment, ENAR, Section on Bayesian Statistical Science

Chair(s): Brian Gray, U.S. Geological Survey

- 8:35 a.m. A Bayesian Pathways Analysis of Personal Exposure to Arsenic—✦ Xiaoyi Dong, The Ohio State University
- 8:50 a.m. Measurement Error in Spatial Modeling of Environmental Exposures—◆ Christopher Paciorek, Harvard School of Public Health; Alexandros Gryparis, Harvard School of Public Health; Brent Coull, Harvard School of Public Health
- 9:05 a.m. Deriving Tree Diameter Distributions Using Bayesian Model Averaging—◆ Bronson Bullock, North Carolina State University; Edward Boone, University of North Carolina, Wilmington
- **9:20 a.m.** Calibration Model for Floodplain Modeling— John Grego, University of South Carolina

- 9:35 a.m. Approximate Likelihood and Bayesian Methods for Combining Multiple Data Sources— → Darryl Cooney, North Carolina State University; Montserrat Fuentes, North Carolina State University
- 9:50 a.m. Floor Discussion

237

MCC-205 D

Genetic Association, Familial Aggregation, and Gene-environmental Studies—Contributed

Section on Statistics in Epidemiology, ENAR, WNAR, Biometrics Section

Chair(s): Andrew S. Allen, Duke University

- 8:35 a.m. An Alternative Approach for Haplotype-based Association Analysis Using Genotype Data from Unrelated Individuals—◆ Jinbo Chen, National Cancer Institute
 8:50 a.m. Genetic Misclassification and Gene-environment
- Interactions in Case-control Studies— Christine Spinka, University of Missouri, Columbia; Raymond J. Carroll, Texas A&M University; Nilanjan Chatterjee, National Cancer Institute
- **9:05 a.m.** An Approach to Adjustment of the Penetrance Obtained from Case Proband Studies— Ilya Novikov, Gertner Institute for Epidemiology and Health Policy Research
- 9:20 a.m. A Novel Case-control Design: the GEM Study Experience— Amanda Hummer, Memorial Sloan-Kettering Cancer Center; Colin B. Begg, Memorial Sloan-Kettering Cancer Center; Marianne Berwick, The University of New Mexico
- **9:35 a.m.** Evolutionary-based Grouping of Haplotypes in Association Analysis— Jung-Ying Tzeng, North Carolina State University
- 9:50 a.m. Comprehensive Evaluation of Breast and Ovarian Cancer Risks—✦ Sining Chen, Johns Hopkins School of Medicine
- 10:05 a.m. Comparison of Three Statistical Methods To Estimate Genetic Ancestry and Control for Stratification in Genetic Association Studies among Admixed Populations—✦ Hui-Ju Tsai, University of California, San Francisco

MCC-212 AB

* Variance Estimation for Surveys I—Contributed

Section on Survey Research Methods, Social Statistics Section

Chair(s): Xiaoxi Li, Iowa State University

238

8:35 a.m. Generalized Variance Functions for Radio-schedule Gross Rating Point Estimators— Richard Griffiths, Arbitron

🖈 Themed Session 🛭 🕷 Applied Session 🔶 Presenter 🛛 MCC-Minneapolis Convention Center 🛛 H-Hilton Minneapolis 🛛 HY-Hyatt Regency Minneapolis

- Variance Estimation and Components of Variance for 8:50 a.m. the Medicare Current Beneficiary Survey— Annie Y. Lo, Westat: Adam Chu, Westat
- 9:05 a.m. Mean Square Error Analysis of Health Estimates from the Behavioral Risk Factor Surveillance System for Counties along the United States/Mexico Border **Region**— Joe Fred Gonzalez, Jr., National Center for Health Statistics; Machell Town, National Center for Chronic Diseases Prevention and Health Promotion; Jay J. Kim, National Center for Health Statistics
- 9:20 a.m. Analysis of Census 2000 Long Form Variances-✦ Eric L. Schindler, U.S. Census Bureau
- 9:35 a.m. Optimal Pairing for Stratum Collapse Methods with Interviewer-level Measurement Error Shared across Strata — Moon J. Cho. Bureau of Labor Statistics: John L. Eltinge, Bureau of Labor Statistics
- 9:50 a.m. Investigation of Alternative Variance Estimators for the **Quarterly Financial Report**— Andromache Howe, U.S. Census Bureau; Katherine J. Thompson, U.S. Census Bureau
- 10:05 a.m. Floor Discussion

239

MCC-210 AB

* Data Quality Issues—Contributed

Section on Survey Research Methods, Social Statistics Section

Chair(s): Limin Clegg, National Cancer Institute

- 8:35 a.m. Sufficient Quality for Official Statistics: the Swedish Ap-
- 8:50 a.m. Templates for Evaluating Survey Programs— Brenda G, Cox, Battelle: Nancy Kirkendall, Energy Information Administration
- 9:05 a.m. Statistical Methods Used To Detect Cell-level and Respondent-level Outliers in the 2002 Economic Census of the Services Sector— ← Richard Sigman, U.S. Census Bureau
- 9:20 a.m. Darkness Made Visible: Field Management and Nonresponse in the 2004 SCF-++ Arthur Kennickell. Federal Reserve Board
- Detecting Falsified Cases in SCF 2004 Using Benford's 9:35 a.m. **Law**— Yongyi Wang, NORC at the University of Chicago; Steven Pedlow, NORC at the University of Chicago
- Benford's Law and Validating Interviewer Data-9:50 a.m. ✤ Javier Porras, NORC at the University of Chicago
- 10:05 a.m. Floor Discussion

Special Presentation 10:30 a.m.-12:20 p.m.

240

MCC-205 A

The ASA Stat Bowl Session 1

The ASA, ENAR, WNAR, IMS, SSC

Organizer(s): Mark Payton, Oklahoma State University

Chair(s): Mark Payton, Oklahoma State University

10:35 a.m. Game 1— Ananya Roy, University of Florida; Ananya Roy, University of Florida; Sego, Virginia Polytechnic Institute and State University; ✦ Satrajit Roychoudhury, New Jersey Institute of Technology; ✦ Alicia Graziosi, Temple University

- **11:00 a.m. Game 2** Siuli Mukhopadhyay, University of Florida; Dipankar Bandyopadhyay, University of Georgia; Yuping Wu, University of South Carolina; Sourav Santra, Northern Illinois University
- **11:25 a.m.** Game 3— Jesse Frey, The Ohio State University; Abhyuday Mandal, Georgia Institute of Technology; Soumi Lahiri, New Jersey Institute of Technology; Susanta Tewari, University of Georgia
- 11:50 a.m. Game 4-+ Willis Jensen, Virginia Polytechnic Institute and State University; Tirthankar Dasgupta, Georgia Institute of Technology; + Samiran Ghosh, University of Connecticut; ✤ Pang Du, Purdue University

Invited Sessions 10:30 a.m.-12:20 p.m.

241 MCC-102 D *** Recent Work in Power and Sample Size—Invited**

Section on Statistical Consulting, Business and **Economics Statistics Section, Section on Survey Research Methods**

Organizer(s): John Castelloe, SAS Institute, Inc.

Chair(s): John Castelloe, SAS Institute, Inc.

- **10:35 a.m.** Accounting for Alignment, Uncertainty, and Bias in Choosing a Sample Size — + Michael R. Jiroutek, Salix Pharmaceuticals, Inc.; Keith E. Muller, The The University of North Carolina at Chapel Hill
- **11:00 a.m.** Using Internal Pilot Designs with Repeated Measures— Christopher S. Coffey, University of Alabama at Birmingham; Keith E. Muller, The The University of North Carolina at Chapel Hill
- **11:25 a.m.** Exploiting the Link between the Wilcoxon-Mann-Whitney **Test and a Simple Odds Parameter** Alph O'Brien, Cleveland Clinic Foundation: John Castelloe, SAS Institute, Inc.
- 11:50 a.m. Sample Size for Mixed Models—+ Russell V. Lenth, The University of Iowa
- 12:15 p.m. Floor Discussion

MCC-211 C

242

☆ Model Building via Mixtures: Recent Developments and Future Directions—Invited

IMS, Section on Statisticians in Defense and National Security, Business and Economics Statistics Section Organizer(s): Ramani S. Pilla, Case Western Reserve University Chair(s): Ramani S. Pilla, Case Western Reserve University

- **11:05 a.m.** On a Flexible Information Criterion for Order Selection in Semiparametric Mixture Models— ← Richard Charnigo, University of Kentucky; Ramani S. Pilla, Case Western Reserve University
- **11:35 a.m.** Local Likelihood and Mixture Modeling—→ Catherine Loader, Case Western Reserve University; Ramani S. Pilla, Case Western Reserve University
- 12:05 p.m. Floor Discussion

243

MCC-200 ABC

**** Biometrics Editor Invited Session—Invited**

ENAR, WNAR, International Biometric Society, Biometrics Section

Organizer(s): Xihong Lin, Harvard University

Chair(s): Xihong Lin, Harvard University

- 11:05 a.m. Disc: James M. Robins, Harvard University
- 11:25 a.m. Disc: Dave Demets, University of Wisconsin, Madison
- 11:35 a.m. Disc: David Freedman, University of California, Berkeley
- 11:45 a.m. Disc: Sander Greenland, University of California, Los Angeles
- 12:05 p.m. Floor Discussion

Medallion Lecture 4—Invited

244

MCC-213 AB

IMS

Organizer(s): David Madigan, Rutgers, The State University of New Jersey

Chair(s): Tilmann Gneiting, University of Washington

10:35 a.m. Inference for Deterministic Models in the Environmental Sciences—✦ Adrian E. Raftery, University of Washington

12:00 p.m. Floor Discussion

245

246

* Robustness of Inferences to Bifurcation—Invited

Business and Economics Statistics Section Organizer(s): Esfandiar Maasoumi, Southern Methodist University Chair(s): Esfandiar Maasoumi, Southern Methodist University

- **11:20 a.m.** A Time-frequency Analysis of the U.S. and European Business Cycles— Andrew Hughes Hallett, Vanderbilt University; Christian Richter, Loughborough University

12:05 p.m. Floor Discussion

MCC-200 J

MCC-103 C

\Rightarrow Statistical Methods for Cancer Research Data—Invited

WNAR, Section on Health Policy Statistics, Biopharmaceutical Section, Biometrics Section

Organizer(s): Jeremy Taylor, University of Michigan Chair(s): Jeremy Taylor, University of Michigan

Unair(s): Jeremy Taylor, University of Michigan

- **10:35 a.m.** Comparing Expression Responses in a Model System to Natural Covariation in Gene Expression—◆ Kerby Shedden, University of Michigan
- **11:35 a.m.** Statistical Methods for Inferring Epigenetic Phenomena Using Gene-expression Data—◆ Debashis Ghosh, University of Michigan
- 12:05 p.m. Floor Discussion

247

MCC-200 G

****** How Sports Can Help Teach Students and the Public about Statistics—Invited

Section on Statistics in Sports, Section on Statistical Education

Organizer(s): Jerome Reiter, Duke University

Chair(s): Shane Jensen, University of Pennsylvania

- **10:35 a.m.** An Honors Seminar on Statistics and Sports—✦ James Albert, Bowling Green State University
- **11:05 a.m.** Baseball's Highest Honor: Teaching Statistical Thinking Using the Baseball Hall of Fame—◆ Steve C. Wang, Swarthmore College
- 12:05 p.m. Floor Discussion

248

MCC-200 DE

*
 Dimensions of Health Care Quality—Invited Section on Health Policy Statistics, WNAR

Organizer(s): Bonnie Ghosh-Dastidar, RAND Statistics Group

Chair(s): Bonnie Ghosh-Dastidar, RAND Statistics Group

- 10:35 a.m. Dissatisfied Beneficiaries in a Satisfied World: Problemoriented Reporting in Medicare CAHPS- Marc Elliott, RAND Corporation
- 11:00 a.m. Quality Assessment Using Flexible Prior Distributions and Triple-goal Estimates in Hierarchical Models- Susan M. Paddock, RAND Corporation; Greg Ridgeway, RAND Corporation; Rongheng Lin, Johns Hopkins University; Thomas A. Louis, Johns Hopkins University
- **11:25 a.m.** Measuring the Process-outcome Link in Health Services **Research**— John Adams, RAND Corporation; Katherine Kahn, RAND Corporation; Diana Tisnado, University of California, Los Angeles; Honghu Liu, University of California, Los Angeles; Wen-Pin Chen, University of California, Los Angeles; Ashlee Hu, University of California, Los Angeles; Ron D. Hays, University of California, Los Angeles; Carol M. Mangione, University of California, Los Angeles; Cheryl L. Damberg, RAND Corporation

11:50 a.m. Disc: Dan McCaffrey, RAND Corporation 12:10 p.m. Floor Discussion

249

MCC-211 B


Discrete Choice and Conjoint Experiments—Invited

Section on Physical and Engineering Sciences. Section on Statistics and Marketing

Organizer(s): Angela Dean, The Ohio State University

Chair(s): Daniel T. Voss, Wright State University

- **10:35 a.m.** The Design of Stated Choice Experiments— + Warren F. Kuhfeld, SAS Institute, Inc.; Randall D. Tobias, SAS Institute, Inc.
- 11:00 a.m. Efficient Designs for Conjoint Analysis and Discrete Choice Experiments— Rainer Schwabe, Otto von Guericke University
- 11:25 a.m. An Integrated Model of Choice and Response Time with Applications to Conjoint Analysis—Greg M. Allenby, The Ohio State University; + Thomas Otter, The Ohio State University
- **11:50 a.m.** Disc: Stephen Jones, The Boeing Company
- 12:15 p.m. Floor Discussion



MCC-200 F

250

* 🛠 Topics in Automotive Risk Analysis—Invited

Section on Risk Analysis, Section on Government Statistics

Organizer(s): Duane Steffey, Exponent, Inc.

Chair(s): David Banks, Duke University

- 10:35 a.m. Assessing Speed as a Factor in Individual Road Accidents: Bayesian Accident Reconstruction and Casecontrol Analysis— → Gary A. Davis, University of Minnesota
- 11:00 a.m. Developing Exposure Measures To Evaluate Vehicle Accident Risk → Michael P. Cohen, Bureau of Transportation Statistics; Lee Giesbrecht, Bureau of Transportation Statistics; Jonaki Bose, Bureau of Transportation Statistics
- 11:25 a.m. Bayesian Multivariate Spatial Models for Roadway Traffic Crash Mapping— → Joon Jin Song, University of Massachusetts; Malay Ghosh, University of Florida; Shaw-Pin Miaou, Texas Transportation Institute; Bani Mallick, Texas A&M University
- 11:50 a.m. Vehicle Rollover Risk Analysis: Metrics and Methods—
 ◆ Duane Steffey, Exponent, Inc.; Alan Donelson, Consultant; Helene Grossman, Exponent, Inc.; Ke Zhao, Exponent, Inc.
- 12:15 p.m. Floor Discussion

251

MCC-102 C

** Stratification on Post-treatment Variables in Causal Inference—Invited

General Methodology, Section on Health Policy Statistics, WNAR, Biometrics Section

Organizer(s): Dylan Small, The University of Pennsylvania

Chair(s): Dylan Small, The University of Pennsylvania

- **10:35 a.m.** Causal Effects in Fetal Toxicology—◆ Michael R. Elliott, University of Pennsylvania
- **11:00 a.m.** Designs in Partially Controlled Studies: Messages from a Review and a New Direction—Fan Li, Johns Hopkins University; ◆ Constantine Frangakis, Johns Hopkins University
- **11:25 a.m.** Defining and Estimating Intervention Effects for Groups Who Will Develop an Auxiliary Outcome— Marshall M. Joffe, University of Pennsylvania
- 11:50 a.m. Sensitivity Analysis Comparing Outcomes Measured Only in a Subset Selected Post-randomization with Application to HIV Vaccine Trials—◆ Peter Gilbert, Fred Hutchinson Cancer Research Center; Bryan Shepherd, University of Washington; Yannis Jemiai, Harvard School of Public Health; Andrea Rotnitzky, Harvard School of Public Health
- 12:15 p.m. Floor Discussion

252

Semiparametric Latent Variable Methods with Biomedical Applications—Invited

Biometrics Section, Section on Bayesian Statistical Science, ENAR, Section on Statistics in Epidemiology, WNAR

Organizer(s): David Dunson, National Institute of Environmental Health Sciences

Chair(s): Bo Cai, National Institute of Environmental Health Sciences

 10:35 a.m. Bayesian Nonparametric Regression Analysis when Covariates Are Subject-specific Parameters in a Randomeffects Model for Longitudinal Measurements—
 ◆ Bani Mallick, Texas A&M University

- **11:00 a.m.** Clustering Based on Dirichlet Mixtures of Attribute Subsets—◆ Peter Hoff, University of Washington
- 11:25 a.m. Joint Modeling of Accelerated Failure Time and Longitudinal Data—◆ Jane-Ling Wang, University of California, Davis; Fushing Hsieh, University of California, Davis; Yi-Kuan Tseng, University of California, Davis
- **11:50 a.m.** Bayesian Latent Variable Density Regression with Applications in Molecular Epidemiology—◆ David Dunson, National Institute of Environmental Health Sciences

12:15 p.m. Floor Discussion

Invited Panels 10:30 a.m.-12:20 p.m.

253

★ Statistics, Education, and Research Methods after 'No Child Left Behind'—Invited

Section on Survey Research Methods, Social Statistics Section

Organizer(s): Mack C. Shelley, II, Iowa State University

Chair(s): Donsig Jang, Mathematica Policy Research, Inc.

 Panelists:
 ◆ Mack C. Shelley, II, Iowa State University

 ◆ Larry V. Hedges, University of Chicago

 ◆ Brian M. Hand, Iowa State University

12:10 p.m. Floor Discussion

MCC-208 A

254

MCC-205 D

* Cross National Comparison of Classifications of Race and Ethnicity—Invited

Social Statistics Section, Section on Survey Research **Methods**

Organizer(s): Mary Chamie, United Nations

Chair(s): Mary Chamie, United Nations

Panelists: + Charles Louis Kincannon, U.S. Census Bureau

- Douglas Norris, Statistics Canada
- Tukufu Zuberi, University of Pennsylvania
- ✤ Ann Morning, New York University
- ✤ Dallas Welch, Statistics New Zealand

12:10 p.m. Floor Discussion

Topic Contributed Sessions 10:30 a.m.-12:20 p.m.

255

MCC-201 AB

Advances in Mixed Model Selection—Topic Contributed

Biometrics Section, WNAR

Organizer(s): Matthew J. Gurka, University of Virginia

Chair(s): Matthew J. Gurka, University of Virginia

- 10:35 a.m. Selecting the Best Linear Mixed Model: the State of the Art for Longitudinal Data — + Lloyd J. Edwards, The University of North Carolina at Chapel Hill; Keith E. Muller, The The University of North Carolina at Chapel Hill; Matthew J. Gurka, University of Virginia; Paul W. Stewart, The University of North Carolina at Chapel Hill
- 10:55 a.m. Goodness-of-fit in Generalized Linear and Nonlinear Mixed-effects Models—◆ Edward Vonesh, Baxter Healthcare Corporation
- **11:15 a.m.** Healthy Akaike Information Criterion— + Eugene Demidenko, Dartmouth University
- 11:35 a.m. The Effect of Misspecified Baseline Characteristics on Inference for Longitudinal Trends in Linear Mixed **Models**— Geert Verbeke, Katholieke Universiteit Leuven; Steffen Fieuws, Katholieke Universiteit Leuven
- 11:55 a.m. Formal and Informal Mixed Model Selection When Data Universitair Centrum

12:15 p.m. Floor Discussion

256

☆ Student Paper Award Winners—Topic Contributed

Section on Statistical Computing, Section on Bayesian **Statistical Science, Section on Statistical Graphics**

Organizer(s): Jose Pinheiro, Novartis Pharmaceuticals

Chair(s): Jose Pinheiro, Novartis Pharmaceuticals

- 10:35 a.m. Estimation of Antenna Sensitivities for Parallel MRI-✤ Mingyu Cao, Carnegie Mellon University; Victor A. Stenger, University of Pittsburgh; William F. Eddy, Carnegie Mellon University
- 10:55 a.m. Singular Value Decomposition and Its Visualization— ✤ Lingsong Zhang, The University of North Carolina at Chapel Hill; James Marron, The University of North Carolina at Chapel Hill; Haipeng Shen, The University of North Carolina at Chapel Hill; Zhengyuan Zhu, The University of North Carolina at Chapel Hill
- **11:15 a.m.** Fully Bayesian Computing— Jouni Kerman, Columbia University; Andrew Gelman, Columbia University
- 11:35 a.m. Adaptive Exploration of Computer Experiment of California, Santa Cruz; Herbert Lee, University of California, Santa Cruz; William G, Macready, NASA Ames **Research** Center
- 11:55 a.m. Disc: Fei Chen, Fair Isaac Corporation
- 12:10 p.m. Floor Discussion

257

MCC-200

MCC-102 A

* 🛠 Statistical Issues in Medical Devices Studies—Topic Contributed

Biopharmaceutical Section, WNAR

Organizer(s): Roseann White, Guidant Corporation; Gregory Campbell, U.S. Food and Drug Administration

Chair(s): Charles Rowland, Celera Diagnostics

- **10:35 a.m.** The Design of the VA/NINDS Randomized Clinical Trial of Deep Brain Stimulation for Treatment of Parkinson's **Disease**— ← Domenic Reda, U.S. Department of Veterans Affairs; Kwan Hur, U.S. Department of Veterans Affairs; Kenneth Follett, University of Nebraska Medical Center; Frances Weaver, VA Hospital; Matthew Stern, VA Medical Center; Crystal Harris, VA Medical Center
- **10:55 a.m.** Normal Approximation to Binomial Distribution for Sample Size and Power Calculation in Equivalence **Trials**—→ Bipasa Biswas, U.S. Food and Drug Administration
- **11:15 a.m.** Comparison of Two Randomized Experimental **Designs**— Kyunghee Song, U.S. Food and Drug Administration; Kyung Lee, U.S. Food and Drug Administration
- 11:35 a.m. Disc: Philip Lavin, Averion, Inc.
- 11:55 a.m. Floor Discussion

🖈 Themed Session 🔹 Applied Session 🔶 Presenter 🛛 MCC-Minneapolis Convention Center 🛛 H-Hilton Minneapolis 🛛 HY-Hyatt Regency Minneapolis

258

MCC-103 A

Section on Bayesian Statistical Science, **Biopharmaceutical Section**

Organizer(s): Cyr Emile M'Lan, University of Connecticut Chair(s): Feng Liang, Duke University

- **10:35 a.m.** Bayesian Sample Size Determination for Case-control **Studies**— ← Cyr Emile M'Lan, University of Connecticut
- **10:55 a.m.** Bayesian Sample Size Computations in Longitudinal Models— ← Robert Weiss, University of California, Los Angeles; Wang Yan, Amylin Pharmaceuticals
- **11:15 a.m.** A Simulation-based Approach to Bayesian Sample Size **Determination: Examples and Issues**— + Fei Wang, Boston University
- 11:35 a.m. Testing Equality of Two Functions Using BARS— ✦ Sam Behseta, California State University, Bakersfield; Robert E. Kass, Carnegie Mellon University
- 11:55 a.m. Designing Studies Involving Nongold Standard **Diagnostic Tests** Andini Dendukuri, McGill University; Elham Rahme, McGill University; Patrick Belisle, McGill University; Lawrence Joseph, McGill University
- 12:15 p.m. Floor Discussion

259

MCC-102 E

* 🖈 Bayesian Student Competition Papers (Biological **Applications)**—Topic Contributed

Section on Bayesian Statistical Science, WNAR, **Biometrics Section**

Organizer(s): Ming-Hui Chen, University of Connecticut Chair(s): Hal Stern, University of California, Irvine

- 10:35 a.m. Detecting Patterns of Natural Selection in DNA Sequences Using Bayesian Generalized Linear Models— Daniel Merl, University of California, Santa Cruz; Raguel Prado, University of California, Santa Cruz
- **10:55 a.m.** Exploratory Bayesian Model Selection for High-order SNP-phenotype Associations — + Jing Zhao, Merck & Co., Inc.; Andrea S. Foulkes, University of Massachusetts; Edward I. George, University of Pennsylvania; Muredach Reilly, University of Pennsylvania; Daniel J. Rader, University of Pennsylvania
- 11:15 a.m. Ranking USRDS Provider-specific SMRs from 1998-**2001**— Rongheng Lin, Johns Hopkins University; Thomas A. Louis, Johns Hopkins University; Susan M. Paddock, RAND Corporation; Greg Ridgeway, RAND Corporation
- 11:35 a.m. Modeling Spatially Correlated Data for Individuals with Multiple Cancers- Ulysses Diva, University of Connecticut; Sudipto Banerjee, University of Minnesota; Dipak Dey, University of Connecticut

11:55 a.m. Metropolis Algorithms for Finding Ecological/ Environmental Relationships— David Farrar, Virginia Polytechnic Institute and State University

12:15 p.m. Floor Discussion

260

MCC-208 C

The Continual Maintenance of the U.S. Census Bureau's Address List—Topic Contributed

Section on Government Statistics, Social Statistics Section

Organizer(s): Maryann Chapin, U.S. Census Bureau

Chair(s): David L. Hubble, U.S. Census Bureau

- **10:35 a.m.** Evaluating Net Coverage on the Census Bureau's Master Address File Using Independent Housing Unit Estimates— + Christopher Johns, U.S. Census Bureau
- **10:55 a.m.** Deciphering the DSF: Which Addresses from the Delivery Sequence File Should Be Included in the Sampling Frames for Demographic Surveys?-✦ Clifford L. Loudermilk, U.S. Census Bureau; Timothy Lynn Kennel, U.S. Census Bureau
- 11:15 a.m. Updating the Master Address File: Analysis of Adding Addresses via the Community Address Updating **System**— Jared Dean, U.S. Census Bureau
- 11:35 a.m. Comparing the U.S. Census Bureau's Master Address File (MAF) to the Survey of Income and Program Participation Area Listings — Timothy Lynn Kennel, U.S. Census Bureau; Marjorie M. Corlett, U.S. Census Bureau
- 11:55 a.m. Quality and Coverage of Listings for Area Sampling-✦ Jeffrev M. Pearson, U.S. Census Bureau
- 12:15 p.m. Floor Discussion

261 **MCC-202 AB** * 🛠 Recent Development in Sufficient Dimension **Reduction—Topic Contributed**

Biometrics Section, WNAR

- Organizer(s): Xiangrong Yin, University of Georgia
- Chair(s): Lexin Li, University of California, Davis
- 10:35 a.m. Hybrid Methods of Inverse Regression-based Algorithms— + Lixing Zhu, The University of Hong Kong

10:50 a.m. Shrinkage in Sufficient Dimension Reduction— ✤ Ligiang Ni, University of Central Florida; R. D. Cook, University of Minnesota; Chih-Ling Tsai, University of California, Davis

- **11:15 a.m.** K-means Inverse Regression— Messan Setodji, RAND Corporation
- 11:35 a.m. Transformation Methods for Dimension Reduction— ♦ Shaoli Wang, Yale University; Bing Li, The Pennsylvania State University

Tuesday

11:55 a.m. Mixed Factors Analysis with the Application to

Clustering of DNA Microarray Experiments— ✤ Ryo Yoshida, Institute of Statistical Mathematics; Tomoyuki Higuchi, Institute of Statistical Mathematics; Seiya Imoto, University of Tokyo

12:05 p.m. Floor Discussion

262

MCC-208 D

* Disclosure Techniques: Thirty Years to Today—Topic Contributed

Section on Government Statistics, Social Statistics Section, Section on Survey Research Methods

Organizer(s): Steve Cohen, Bureau of Labor Statistics

Chair(s): Arnold Reznek, U.S. Census Bureau

- 10:35 a.m. An Update on Statistical Disclosure Avoidance Methodologies for Tabular and Microdata Files-✦ Jacob Bournazian, Energy Information Administration
- 10:55 a.m. A Comparative Assessment of Methods for Protecting Confidentiality — David Wilson, RTI International
- 11:15 a.m. Preserving Confidentiality While Sharing Vertically **Partitioned Data** + Christine Kohnen, Duke University; Jerome Reiter, Duke University
- 11:35 a.m. Modeling and Quality of Masked Microdata + William Winkler, U.S. Census Bureau
- 11:55 a.m. Procedures To Reduce the Risk of Disclosure in the Microdata Files from a Health Survey— Meena Khare, National Center for Health Statistics; Michael Battaglia, Abt Associates, Inc.
- 12:15 p.m. Floor Discussion

263

MCC-208 B

* 🛠 Statistical Methodological Developments in Natural **Resources Surveys—Topic Contributed**

Section on Survey Research Methods, Section on **Statistics and the Environment**

Organizer(s): Michael D. Larsen, Iowa State University

Chair(s): Jennifer A. Hoeting, Colorado State University

- 10:35 a.m. Estimating Trend in Oregon Coastal Coho Salmon Populations Using a Multipanel Sampling Design-✤ Don Stevens, Jr., Oregon State University; William Gaeuman, Oregon State University
- 10:55 a.m. County-level Estimates of Cover and Crop Management Factor for the National Resources Inventory— + Pushpal Mukhopadhyay, Iowa State University; Tapabrata Maiti, Iowa State University; Wayne A. Fuller, Iowa State University
- 11:15 a.m. Estimation for Longitudinal Surveys with Repeated Panels of Observations — + Jason C. Legg, Iowa State

University; Wayne A. Fuller, Iowa State University; Sarah Nusser, Iowa State University

- **11:35 a.m.** Estimating the Number of Bald Eagle Breeding Pairs in Maine Using Dual Frames and Double Observers-✤ Mark Otto, U.S. Fish and Wildlife Service; John R. Sauer, U.S. Geological Survey; Charlie Todd, Maine Department of Fisheries & Wildlife
- **11:55 a.m.** Challenges to Resolving Statistical Issues for an Upper Mississippi River Ecological Monitoring Program-✤ Brian Gray, U.S. Geological Survey

12:15 p.m. Floor Discussion

Topic Contributed Panels 10:30 a.m.-12:20 p.m.

264

MCC-103 D

Nuts and Bolts of Classroom Assessment—Topic Contributed

Section on Statistical Education

Organizer(s): Joy Jordan, Lawrence University

Chair(s): Joy Jordan, Lawrence University

- **Panelists:** + E. Jacquelin Dietz, Meredith College
 - ✤ Robert Gould, University of California, Los Angeles
 - ✤ Brad Hartlaub, Kenyon College
 - ✦ Allan J. Rossman, California Polytechnic State University

12:15 p.m. Floor Discussion

Regular Contributed Sessions 10:30 a.m.-12:20 p.m.

265

MCC-212 AB

Modeling, Inference, and Monte Carlo Methods-Contributed

IMS, Section on Bayesian Statistical Science Chair(s): Patricia Carter, Naval Surface Warfare Center, Dahlgren Division

- **10:35 a.m.** Filtering with a Marked Point Process Observation: Applications to the Econometrics of Ultra-highfrequency Data— + Yong Zeng, University of Missouri, Kansas City
- 10:50 a.m. Inference for Very Heavy-tailed Distributions Using Trimmed L-moments — + J. R. M. Hosking, IBM
- **11:05 a.m.** Monte Carlo Methods for Maximizing Intractable Likelihood Functions — + Ronald Neath, University of Minnesota; Galin Jones, University of Minnesota

MCC-103 B

- 11:20 a.m. New Perfect Sampling Algorithms with Applications to Bayesian Computations, Engineering, and Finance—
 ◆ Jose Blanchet, Harvard University; Peter W. Glynn, Stanford University; Xiao-Li Meng, Harvard University
- 11:35 a.m. Hierarchical Bayesian Analysis of Genetic Diversity in Geographically Structured Populations—→ Seongho Song, University of Connecticut; Dipak Dey, University of Connecticut; Kent E. Holsinger, University of Connecticut
- **11:50 a.m.** Online Learning of Dynamic Graphical Models via Particle Filters— Makram Talih, Hunter College, CUNY
- 12:05 p.m. Floor Discussion

266

MCC-200 H

** PK, Bayesian, and Metaanalysis—Contributed

Biopharmaceutical Section, Section on Bayesian Statistical Science, WNAR

Chair(s): Robert A. Smith, Bristol-Myers Squibb Company

- 10:35 a.m. Statistical Evaluation of Two-compartment Mathematical Models for Prediction of Parasite Clearance in Cerebral Malaria → Wayne Chen, Minnesota State University Moorhead; Christine McLaren, University of California, Irvine; Wen-Pin Chen, Chao Family Comprehensive Cancer Center; Sornchai Looareesuwan, Mahidol University; Gary M. Brittenham, Columbia University
- **10:50 a.m.** Comparison of Models for Average Bioequivalence in Replicated Crossover Designs—◆ Susan Willavize, Pfizer, Inc.; Elizabeth A. Morgenthien, The Quincunx Group
- 11:05 a.m. Bayesian Inference for Nonlinear Models Involving ODEs—◆ Lovely Goyal, North Carolina State University; Sujit K. Ghosh, North Carolina State University
- 11:20 a.m. Use of Prior Distributions for Bayesian Evaluation of Bridging Studies— ◆ Chinfu Hsiao, National Health Research Institutes; Jen-Pei Liu, National Taiwan University; Yu-Yi Hsu, National Health Research Institutes
- **11:35 a.m.** A Range Test for Bioequivalence under Heteroscedasticity—✦ Shun-Yi Chen, Tamkang University
- 11:50 a.m. A Bayesian Pharmacokinetic Metaanalysis for Published Sample Mean Data: a Ketoconazole-Midazolam Example in Drug-drug Interaction Research— ↓ Lang Li, Indiana University; Menggang Yu, Indiana University; Aroonrut Lucksiri, Indiana University; Stephen D. Hall, Indiana University
- 12:05 p.m. New Advances in Metaanalysis— ← Ehsanes A. K. Saleh, Carleton University; Khatab Hassanein, University of Kansas Medical Center; Ruth Hassanein, University of Kansas Medical Center; H. M. Kim, University of Alberta

267

Financial Time-series Models—Contributed

Business and Economics Statistics Section *Chair(s): Lawrence Marsh, University of Notre Dame*

- **10:50 a.m.** Nonparametric Estimation of Volatility Models with Serially Dependent Innovations— ♦ Michael Levine, Purdue University; Christian M. Dahl, Purdue University
- 11:20 a.m. The Dynamics of the London Gold Fix Volatility: an APARCH Analysis— ◆ Stephen Pollard, California State University, Los Angeles; Giorgio Canarella, California State University, Los Angeles
- 11:35 a.m. Option Pricing and Hedging for Stock Prices with Discrete Jumps and Stochastic Intensity Rate—
 ◆ Rituparna Sen, University of California, Davis
- 11:50 a.m. Modeling the Dynamic Dependence Structure in Multivariate Financial Time Series—◆ Mihaela Serban, Carnegie Mellon University; John Lehoczky, Carnegie Mellon University; Anthony E. Brockwell, Carnegie Mellon University; Sanjay Srivastava, Carnegie Mellon University
- 12:05 p.m. Floor Discussion

268

Regression I—Contributed

Section on Nonparametric Statistics

Chair(s): Ionut Florescu, Stevens Institute of Technology

- 10:35 a.m. Optimal Sufficient Dimension Reduction of Predictors and Responses for the Multivariate Conditional Mean—

 Jae Keun Yoo, University of Minnesota
- 10:50 a.m. A Test for the Linear Single-index Model— K. B. Kulasekera, Clemson University; ◆ Wei Lin, Clemson University
- **11:05 a.m.** A New Method for Partial Sufficient Dimension Reduction by Using Intraslice Information—✦ Xuerong Wen, University of Minnesota

MCC-211 D

- **11:35 a.m.** Testing for Nonlinearity in Censored Median Regression Model When the Alternative Is Smooth— + Lan Wang, University of Minnesota
- **11:50 a.m.** Dimension Estimation and Variable Selection via University of Minnesota
- 12:05 p.m. Tutorial on Regression Splines—+ Jill McCracken, Booz Allen Hamilton; Pier Bobys, Booz Allen Hamilton; Yasmin Said, George Mason University: Carlos Alzola

269 **MCC-209 AB** * Part I: Sample Allocation; Part II, NCS Redesign— Contributed

Section on Survey Research Methods

Chair(s): Yahia Ahmed, U.S. Internal Revenue Service

- **10:35 a.m.** Results of the Variance Component Analysis of Sample Allocation by Age in the National Survey of Drug Use and Health— Susan Hunter, RTI International; Katherine Bowman, RTI International; James Chromy, RTI International
- 10:50 a.m. Alternative Sample Allocations for the U.S. Current Bureau of Labor Statistics; Larry L. Huff, Bureau of Labor Statistics; Julie B. Gershunskaya, Bureau of Labor Statistics
- **11:05 a.m.** Composite Stratum Variance Estimation for Agriculture Area Frame Sample Allocation— + Raj Chhikara, University of Houston, Clear Lake; Charles R. Perry, National Agricultural Statistics Service; Floyd M. Spears, Harding University
- 11:20 a.m. Efficient Sampling Design and Estimation in Audit Data (II) — Yan Liu, Ernst & Young LLP; Mary Batcher, Ernst & Young LLP; Fritz J. Scheuren, The University of Chicago
- **11:35 a.m.** Phase-in of the Redesigned National Compensation Survey Area Sample- Jason Tehonica, Bureau of Labor Statistics; Lawrence R. Ernst, Bureau of Labor Statistics; Chester H. Ponikowski, Bureau of Labor Statistics
- **11:50 a.m.** Update on the Redesign of the National Compensation Survey- Yoel Izsak, Bureau of Labor Statistics; Lawrence R. Ernst, Bureau of Labor Statistics; Erin McNulty, Bureau of Labor Statistics; Steven P. Paben, Bureau of Labor Statistics; Chester H. Ponikowski, Bureau of Labor Statistics; Glenn Springer, Bureau of Labor Statistics; Jason Tehonica, Bureau of Labor Statistics
- **12:05 p.m.** Reducing Sample Sizes in the National Compensation Survey in Response to Budget Cuts—+ Christopher J. Guciardo, Bureau of Labor Statistics: Lawrence R. Ernst. Bureau of Labor Statistics; Gwyn R. Ferguson, Bureau of Labor Statistics; Yoel Izsak, Bureau of Labor Statistics; Erin McNulty, Bureau of Labor Statistics

270

Nonparametrics/Robust Methods—Contributed

General Methodology, Section on Nonparametric Statistics

Chair(s): Jing Cheng, University of Pennsylvania

- **10:35 a.m.** Reweighting the Lasso— + Peter Radchenko, The University of Chicago
- **10:50 a.m.** Lasso, MR-Lasso, and RA-Lasso— Chih-Ling Tsai, University of California, Davis
- 11:05 a.m. Nonparametric Regression Using Kernel Estimating Equations for Correlated Failure Time Data-✦ Zhangsheng Yu, University of Michigan; Xihong Lin, Harvard Universitv
- 11:20 a.m. ANOVA Boosting- Yongdai Kim, Seoul National University; Jinseog Kim, Seoul National University
- 11:35 a.m. Resampling Spatial Processes Using Marks-+ Ji Meng Loh, Columbia University
- **11:50 a.m.** A Self-building System for Ranked Set Sampling— ◆ Tao Yu, University of Cincinnati; Ran He, University of Cincinnati; Marepalli Rao, University of Cincinnati
- 12:05 p.m. Assessing Isotropy for Spatial Point Patterns— Michael Sherman, Texas A&M University

271

MCC-102 F

MCC-102 B

* 🛠 Recent Development in Bayesian Model Checking, **Comparison, and Selection—Contributed**

Section on Bayesian Statistical Science

Chair(s): Lan Huang, National Cancer Institute

- **10:35 a.m.** IRT Model-checking Strategies from a Bayesian Perspective — + Sherwin Toribio, Bowling Green State University; James Albert, Bowling Green State University
- 10:50 a.m. Accuracy Comparison of State Estimation and Parameter Identification by Particle and Ensemble Kalman Filters for Nonlinear Observation System-✤ Kazuyuki Nakamura, The Institute of Statistical Mathematics; Tomoyuki Higuchi, Institute of Statistical Mathematics
- 11:05 a.m. A Partition Model for Bayesian Multiple Comparisons-✦ Jie Yang, The University of Chicago; Peter McCullagh, The University of Chicago
- **11:20 a.m.** Estimation and Model Choice in Nonparametric Additive **Regression**— Ivan Jeliazkov, University of California, Irvine; Siddhartha Chib, Washington University in St. Louis
- 11:35 a.m. A Bayesian Inference of Key Comparisons with Unstable Traveling Standards: with Applications to CCM.M-K1-+ Hung-Kung Liu, National Institute of Standards and Technology; Zeina Jabbour, National Institute of Standards and Technology

Statistics Journals from () Blackwell Publishing

Published on behalf of the **Royal Statistical Society**



AVAILABLE ONLINE EARLY FROM 2005

Journal of the **Royal Statistical Society: Series A** (Statistics in Society) www.blackwellpublishing.com/rssa



AVAILABLE ONLINE EARLY FROM 2005 NOW 5 ISSUES PER YEAR Journal of the **Royal Statistical Society: Series B**

(Statistical Methodology) www.blackwellpublishing.com/rssb



AVAILABLE ONLINE EARLY FROM 2005 NOW 5 ISSUES PER YEAR Journal of the

Royal Statistical Society: Series C (Applied Statistics) www.blackwellpublishing.com/rssc



Significance

Statistics making sense The magazine of the Royal Statistical Society www.blackwellpublishing.com/sign



Australian & New Zealand Journal of Statistics

Published on behalf of the Statistical Society of Australia Inc. and the New Zealand Statistical Association www.blackwellpublishing.com/anzs

Pia	mate	in.	
Dia		-	
		81	
100			

Biometrics: Journal of the International Biometric Society Published on behalf of the International Biometric Society

www.blackwellpublishing.com/biom



Journal of Time Series Analysis www.blackwellpublishing.com/jtsa



Mathematical Finance An International Journal of Mathematics, Statistics and Financial Economics www.blackwellpublishing.com/mafi





Scandinavian Journal of Statistics

Published on behalf of the Danish Society for Theoretical Statistics, the Finnish Statistical Society, the Norwegian Statistical Society and the Swedish Statistical Association www.blackwellpublishing.com/sjos



Statistica Neerlandica

Published on behalf of the Netherlands Society for Statistics and Operations Research www.blackwellpublishing.com/ iournals/stan



Studies in Applied Mathematics

Published on behalf of the Massachusetts Institute of Technology www.blackwellpublishing.com/sapm



Teaching Statistics Published on behalf of the Teaching Statistics Trust

www.blackwellpublishing.com/test

Also of related interest

Econometrica: The Journal of the **Econometric Society**

The Econometrics Journal Financial Markets: Institutions & Instruments Risk Analysis: An International Journal **Risk Management & Insurance Review** Journal of Risk & Insurance Sociological Methodology

For further details of our journals and statistics books visit www.blackwellpublishing.com

11:50 a.m. Bayesian Variable Selection for the Analysis of Highdimensional Censored Data — + Naijun Sha, The University of Texas at El Paso; Mahlet G. Tadesse, University of

Pennsylvania; Marina Vannucci, Texas A&M University

12:05 p.m. Floor Discussion

272

MCC-103 E

***** Issues and Methods of Program and Course **Development in Teaching Statistics for the Health** Sciences—Contributed

Section on Teaching Statistics in the Health Sciences. Section on Statistical Education

Chair(s): Patrick G. Arbogast, Vanderbilt University

- **10:35 a.m.** Using an Empirical Problem-solving Framework as a Basis for a Research Methods Short Course **Curriculum**— Rhonda Rosychuk, University of Alberta
- 10:50 a.m. Using Item Response Theory and an Anchor Item Test Design To Develop Local Test Score Norms and Content Evaluations for an Introductory Biostatistics Course-✦ Gerald Arnold, American College of Physicians
- **11:05 a.m.** Experience of Using Stata Software in Teaching an Introductory Biostatistics Course for MSc Nutrition Students from 2002–2004— Novie Younger, University of the West Indies; Ian Hambleton, NIMR/AMREF/LSHTM Collaborative Projects; Kadene Clarke, University of the West Indies; Christine Powell, University of the West Indies
- **11:20 a.m.** Integration of Advanced Statistical Topics into the Graduate Dental Curriculum— → Deborah V. Dawson, The University of Iowa
- **11:35 a.m.** Transdisciplinary Approaches to the Teaching of 'Applied' Statistics: 'Similar Strokes for Different Folks'-+ Mark C. Fulcomer, Richard Stockton College of New Jersey; Jennifer Lyke, Richard Stockton College of New Jersey; Merydawilda Colon, Richard Stockton College of New Jersey; Marcia M. Sass, UMDNJ School of Public Health; S. David Kriska, Restat Systems, Inc.
- **11:50 a.m.** Teaching the Teacher: an Active-learning Exercise To Train Biostatistics Teaching Assistants—+ Felicity Boyd Enders, Mayo Clinic: Marie Diener-West, Johns Hopkins Universitv
- 12:05 p.m. Floor Discussion

273

* Statistical Methodology Applied to the Study of Neighborhoods, Migration, and Immigration-Contributed

Social Statistics Section, Section on Survey Research Methods

- Chair(s): Daniel Beckler, National Agricultural Statistics Service
- **10:35 a.m.** Experimental Analysis of Neighborhood Effects on Youth—→ Jeffrey Kling, Princeton University; Jeffrey Liebman, Harvard University
- **10:50 a.m.** Measurement Error of Group-level Means in Multilevel Modeling: Estimation and Study Design—+ Jouni Kuha, London School of Economics
- **11:05 a.m.** Movers, Stayers, and Lifers: a Structural Equation Analysis of the Likelihood of Spending the Rest of Your Life in Your Current Home Community—Mack C. Shelley, II, Iowa State University; Sue Crull, Iowa State University; Christine Cook, Iowa State University; + Qi Jiang, Iowa State University; Seongyeon Auh, Iowa State University
- **11:20 a.m.** The Migration Component in a Population Projections Madison; David Egan-Robertson, Wisconsin Department of Administration; Balkrishna Kale, University of Wisconsin, Madison; Paul Voss, University of Wisconsin, Madison
- **11:35 a.m.** Difficulties and Solutions for Surveying Refugees: Bosnian Refugees in St. Louis— Hisako Matsuo, St. Louis University; Terry Tomazic, St. Louis University; Kevin McIntyre, St. Louis University
- 11:50 a.m. Floor Discussion

274

MCC-210 AB

MCC-205 C

* Nonresponse Bias—Contributed

Section on Survey Research Methods, Social Statistics Section

Chair(s): Inho Park, Westat

- 10:35 a.m. Identifying and Reducing Nonresponse Bias throughout the Survey Process— Thomas R. Krenzke, Westat; Levla Mohadier, Westat; Wendy Van De Kerckhove, Westat
- **10:50 a.m.** Nonresponse Bias in Surveys of Low-income Households— Karen Masken, U.S. Internal Revenue Service; Kerry Levin, Westat; Cynthia Helba, Westat
- **11:05 a.m.** Bayesian Adjustments for Nonignorable Nonresponse in Choi, Korea University: YouSung Park, Korea University
- 11:20 a.m. An Analysis of Nonresponse Bias in the World Trade Center Health Registry— + Joe Murphy, RTI International: Robert Brackbill, New York City Department of Health and Mental Hygiene; James H. Sapp, II, Agency

MCC-211 A

for Toxic Substances and Disease Registry; Lisa Thalji, RTI International; Paul Pulliam, RTI International

- **11:35 a.m.** Enhancement of the Nonresponse Undercoverage Adjustment Factors for New Home Sales—✦ Bonnie Kegan, U.S. Census Bureau
- 11:50 a.m. Spreading the Gain: How an Abbreviated Nonresponse Follows Up Can Improve Overall Survey Accuracy—
 ◆ Vincent lannacchione, RTI International; Jill Dever, Joint Program in Survey Methodology; Elizabeth Federman, RTI International; Lori Ebert, RTI International; Avinash C. Singh, Statistics Canad
- 12:05 p.m. Floor Discussion

275

MCC-205 B

Model Building, Model Assessment, and Propensity Score-based Methods—Contributed

Section on Statistics in Epidemiology, ENAR, Biometrics Section

Chair(s): Zheng Zhang, Emory University

- 10:35 a.m. Hybrid Matching in Observational Studies: Combining Simple Matching with Propensity Score-based Matching Methods—◆ Daniel Parks, GlaxoSmithKline; Kwan R. Lee, GlaxoSmithKline; Bong Kim, Newmann College
- **10:50 a.m.** Raking as a Form of Propensity Scoring— A David R. Judkins, Westat
- 11:05 a.m. Simplifying Measurement of Cardiovascular Risk in Urban Jamaica: the Role of Multivariate Methods—
 ◆ Tamika Royal, University of the West Indies; Novie Younger, University of the West Indies; Terrence Forrester, University of the West Indies; Richard Cooper, Loyola University Medical Center; Rainford Wilks, University of the West Indies
- 11:20 a.m. Navigating around a Large Statistical Blindspot: Inferring Clinical Outcomes for Undersampled Populations of Orthodontics Cases from Results Sampled from Different Populations—Christopher Overton, Align Technology; ◆ Xiaorong Chen, Align Technology
- 11:35 a.m. Properties of R-square Statistics for Logistic Regression—◆ Bo Hu, University of Wisconsin, Madison; Mari Palta, University of Wisconsin, Madison; Jun Shao, University of Wisconsin, Madison
- 11:50 a.m. A Comparison of Two Models with Full Bayesian Framework for Early Detection of Prostate Cancer—
 ♦ Wonsuk Yoo, New Jersey Institute of Technology; Elizabeth Slate, Medical University of South Carolina

12:05 p.m. Floor Discussion

276

**** Topics in Quality and Productivity—Contributed**

Section on Quality and Productivity, Section on Physical and Engineering Sciences

Chair(s): Sharad Prabhu, SAS Institute, Inc.

- 10:35 a.m. Using Automation To Improve the Quality of the Nonresponse Followup Operation in the United States Decennial Census— Broderick Oliver, U.S. Census Bureau
- 11:05 a.m. Semiparametric Models with Estimating Equations for Accelerated Life Test Data—J. C. Lu, Georgia Institute of Technology; ◆ Ni Wang, Georgia Institute of Technology; Paul Kvam, Georgia Institute of Technology; Dion Chen, UCB Pharma, Inc.; Shu Chuan Lin, Georgia Institute of Technology
- 11:20 a.m. A Simulation Study To Test the Accuracy of Using Maximum Likelihood Predictive Density in Quality Control Assuming the Power Rule Model and the Exponential Distribution— Adam Pintar, Iowa State University; Ananda A. Jayawardhana, Pittsburg State University
- **11:35 a.m.** Analysis of Designs with a Strip-plot Structure—
 ◆ Carla A. Vivacqua, Universidade Federal do Rio Grande do Norte; Soren Bisgaard, University of Massachusetts; Harold J. Steudel, University of Wisconsin, Madison

11:50 a.m. Floor Discussion

Regular Contributed Posters 10:30 a.m.-12:20 p.m.

277 MCC-Level Two Lobby B Contributed Poster Session 4—Contributed

IMS, General Methodology, Section on Bayesian Statistical Science, Biometrics Section, Biopharmaceutical Section, Section on Statistical Computing, Section on Statistical Consulting, Section on Nonparametric Statistics, Section on Quality and Productivity

Organizer(s): Ying Kuen Cheung, Columbia University

Chair(s): Ying Kuen Cheung, Columbia University

Bayesian Statistics, Hierarchical Models

- **02** Discrete Time Unobserved Components Models— → Miguel Alamo, Bayes Inference, S. A.; Miguel Arranz, Bayes Inference, S. A.

Biometrics, Biostatistics, Epidemiology

- The Probability of Type I Error When Maximizing Multipoint Lod 03 Scores over Model Parameters: a Simulation Study—+ Chao Xing, Case Western Reserve University; Robert C. Elston, Case Western Reserve University
- 04 Behavior of Agreement Measures in the Presence of Zeroes in Cells and Biased Marginal Distributions- Shankar Viswanathan, The The University of North Carolina at Chapel Hill; Shrikant Bangdiwala, The The University of North Carolina at Chapel Hill
- Inter and Intralaboratory Reproducibility of In Vitro 05 Toxicological Assays— Christina Bromley, BioStat Solutions, Inc.; Nicola Richardson-Harman, BioStat Solutions, Inc.; Brigitte Beer, Southern Research Institute; James Cummins, Southern Research Institute; Carol Lackman-Smith, Southern Research Institute; Ron Bromley, BioStat Solutions, Inc.; Patricia Reichelderfer, National Institutes of Health

Cognitive Science, Linguistics, Artificial Intelligence

Semisupervised Machine Learning Technique—+ Morteza 06 Marzjarani, Saginaw Valley State University

Computational Statistics and Numerical Methods

07 Interval Estimation of a Finite Mixture Model: Modeling a Distribution of P-values— Qinfang Xiang, University of Missouri, Rolla; Gary Gadbury, University of Missouri, Rolla; Jode Edwards, Iowa State University

General

Density Power Divergence — + Ian Harris, Southern Methodist 08 Universitv

Genetics, Bioinformatics, Computational Biology

- Multiple Imputation Method for SNP Typing Data in Linkage 09 Disequilibrium Mapping of Polygenic Traits—+ Yasunori Sato, Tokyo University of Science; Hidekazu Ando, Tokyo University of Science; Akihiro Hirakawa, Tokyo University of Science; Hideki Suganami, Tokyo University of Science; Chikuma Hamada, Tokyo University of Science; Isao Yoshimura, Tokyo University of Science; Teruhiko Yoshida, National Cancer Center Research Institute; Kimio Yoshimura, National Cancer Center Research Institute
- Comparative Heterogeneity by Comparative Correlations-10 Amanda Blackford, Johns Hopkins University; Jeanne Kowalski, Johns Hopkins University; Jyoti Mehrotra, Johns Hopkins University; Marianna Zahurak, Johns Hopkins University; Saraswati Sukumar, Johns Hopkins University
- 11 Accelerating the EM Algorithm for Haplotype Reconstruction from Population Genotype Data—+ Hormuzd Katki, National Cancer Institute; Ravi Varadhan, Johns Hopkins University; Christophe Roland, Université des Sciences et Technologies de Lille; Bingshu E. Chen, National Institutes of Health; Philip S. Rosenberg, National Cancer Institute
- 12 The Analysis of Oligonucleotide Microarray Data at the Raw Image Level— + Jeff Palmer, Carnegie Mellon University

- Holding the Specified False Discovery Rate in Differential 13 Expression Testing Using the Local Pooled Error Method-Michael O'Connell, Insightful Corp.; + Stephen Kaluzny, Insightful Corp.
- 14 Hierarchical Bayesian Analysis for Temporal Microarray Gene Expression Data— Xueya Cai, University at Buffalo; Yulan Liang, University at Buffalo; Yue Li, University of Rochester
- 15 Modeling Correlated Structures in Sequence Motif Problems-♦ Qing Zhou, Harvard University; Wing Hung Wong, Stanford University

Linear Models, GLMs, Parametric Methods

- 16 Generalized Confidence Intervals for Variance Components in Mixed Linear Models— Henry Brent Burch, Northern Arizona University
- 17 The General Definition and Utility of Correlation Coefficients-Rudy Gideon, University of Montana
- 18 Building Variance Models for Regression with Heteroscedasticity— ← Fassil Nebebe, Concordia University; Tak K. Mak. Concordia University
- Comparison between the Lasso and the Parametric Stepwise 19 Selection Methods in the Context of Linear Regression-✤ Won Sun Chen, Clinical Research Center, Ministry of Health Malaysia; Jeremy Nadolski, Benedictine University

Semiparametric, Nonparametric Methods

- Multiple Comparisons of Medians Using Permutation Tests-20 ♦ Scott J. Richter, University of North Carolina, Greensboro; Melinda McCann, Oklahoma State University
- Sieve Maximum Likelihood in Survival Analysis— + Yonggang 21 Zhao, i3 Statprobe; Xiaotong Shen, University of Minnesota; Dennis Pearl, The Ohio State University
- 22 Classification Based on Data Depth— Asuman Turkmen, Auburn University; Sai V. Nudurupati, Auburn University; Asheber Abebe, Auburn University; Nedret Billor, Auburn University

Speaker Luncheon 12:30 p.m.-1:50 p.m.

MCC-206 AB

278

Economic Outlook Speaker Luncheon (fee event)— Luncheons

Business and Economics Statistics Section Organizer(s): Margaret Land, Texas A&M University

TL00 Rising Gas Consumption, Rising Temperatures: U.S. Global Warming Policy in the Age of the Sport Utility Vehicle-✦ Sarah E. West, Macalester College

Roundtable Luncheons 12:30 p.m.-1:50 p.m.

279

MCC-Ballroom B **Biopharmaceutical Section Roundtable Luncheons (fee**

event)—Luncheons

Organizer(s): B. Christine Clark, ICON Clinical Research

- **TL01** Longitudinal Data Analysis: Some Practical **Recommendations**— Devan Mehrotra, Merck Research Laboratories
- **TL02** Operational Aspects of Data Monitoring Committees: Industry Perspective — Kannan Natarajan, Bristol-Myers Squibb Company
- **TL03** Reliability: Intraclass Correlation between and within Readers in Clinical Trials— + Girish Aras, Amgen Inc.
- **TL04** Significant Sequence Effect in a Crossover Design — + Anna Nevius, U.S. Food and Drug Administration
- Screening or Diagnostic Imaging Devices: Statistical **TL05** Assessment of Effectiveness— Harry Bushar, U.S. Food and Drug Administration
- **TL06 Careers in Statistics**— Katherine Monti, Rho, Inc.
- Proof of Concept in Exploratory Development— Alfred **TL07** Balch, Novartis Pharmaceuticals

280 **MCC-Ballroom B**

Section on Bayesian Statistical Science Roundtable Luncheon (fee event)—Luncheons

Organizer(s): Steven N. MacEachern, The Ohio State University

TL08 Bayesian Statistics and Marketing—+ Greg M. Allenby, The Ohio State University

281 **MCC-Ballroom B**

Section on Government Statistics Roundtable Luncheon (fee event)—Luncheons

Organizer(s): Michael P. Cohen, Bureau of Transportation Statistics

Statistical Issues Arising in Transportation — + Promod **TL09** Chandhok, Bureau of Transportation Statistics

282

MCC-Ballroom B

Section on Health Policy Statistics Roundtable Luncheons (fee event)—Luncheons

Organizer(s): Chris Schmid, Tufts New England Medical Center

- Secondary Data Analysis: Major Health-related Datasets and TL10 How To Use Them—→ Sarah E. Boslaugh, Washington University School of Medicine
- TL11 Statistics as Used in Physician Membership Associations-Ronald Tolleson, American Academy of Family Physicians

- Longitudinal Data: Basic Concepts— + Joseph Cappelleri, TL12 Pfizer, Inc.
- **TL13** Integrated Survey Designs: Improving Efficiency—

 Marc Berk, NORC at the University of Chicago; Steven B. Cohen, Agency for Healthcare Research and Quality

283

MCC-Ballroom B

Section on Physical and Engineering Sciences Roundtable Luncheon (fee event)—Luncheons

Organizer(s): Thomas Loughin, Kansas State University

The Role of Statistical Science in Understanding Climate **TL14 Change** Douglas Nychka, National Center for Atmospheric Research

284

285

286

MCC-Ballroom B

Section on Quality and Productivity Roundtable Luncheon (fee event)—Luncheons

Organizer(s): Martha Gardner, GE Global Research

TL15 Coming to Terms with DOE Models— Rob Kelly, Minitab Inc.

MCC-Ballroom B

Section on Statistical Graphics Roundtable Luncheon (fee event)—Luncheons

Organizer(s): Juergen Symanzik, Utah State University

TL16 Data Visualization in GGobi— → Deborah Swayne, AT&T Labs-Research

MCC-Ballroom B

Section on Statistics and the Environment Roundtable Luncheons (fee event)—Luncheons

Organizer(s): Estelle Russek-Cohen, U.S. Food and Drug Administration

- **TL17** Russek-Cohen, U.S. Food and Drug Administration
- **TL18 Setting Environmental Standards**— Peter Guttorp, University of Washington

287

MCC-Ballroom B

Section on Survey Research Methods Roundtable Luncheons (fee event)—Luncheons

Organizer(s): David R. Judkins, Westat

- Bridging the Gap: Moving to the 1997 Standards for **TL19** Collecting Data on Race and Ethnicity — Jennifer Madans, National Center for Health Statistics
- **TL20** Survey Methods in Biostatistics— + Julia Bienias, Rush University Medical Center
- **TL21** The Second International Conference on Telephone Survey Methodology — + Clyde Tucker, Bureau of Labor Statistics

288

MCC-Ballroom B

Social Statistics Section Roundtable Luncheon (fee event)—Luncheons

Organizer(s): Juanita Tamayo Lott, U.S. Census Bureau

A Multigenerational Conversation among Statisticians— TL22 ✦ Gladys Reynolds, U.S. Centers for Disease Control and Prevention

289

MCC-Ballroom B

Section on Teaching of Statistics in the Health Sciences **Roundtable Luncheon (fee event)—Luncheons**

Organizer(s): Janet Tooze, Wake Forest University School of Medicine

TL23 Integrating Statistical Software into Health Sciences Graduate Courses — + Jodi Lapidus, Oregon Health & Science University

290

MCC-Ballroom B

Section on Statistics in Defense and National Security **Roundtable Luncheon (fee event)—Luncheons**

Organizer(s): Wendy Martinez, Office of Naval Research

Issues in Syndromic Surveillance for Homeland Security-**TL24** Ronald Fricker, Naval Postgraduate School

291 **MCC-Ballroom B**

Section on Statistical Education Roundtable Luncheons (fee event)—Luncheons

Organizer(s): Paul J. Roback, St. Olaf College

- Research on the Effect of Technology on Statistical **TL25** Learning—— Monnie McGee, Southern Methodist University
- **TL26** K-12 Statistics Is a Key to Career and Life Decisions— Arnold Goodman, UCI Center for Statistical Consulting
- **TL27** The Second Course in Statistics— + Laura Chihara, Carleton College

292

MCC-Ballroom B

Section on Risk Analysis Roundtable Luncheon (fee event)—Luncheons

Section on Risk Analysis

Organizer(s): Ingo Ruczinski, Johns Hopkins University

Risk Assessment for Natural Disasters— Sarah Michalak, **TL28** Los Alamos National Laboratory

Special Presentation 2:00 p.m.-3:50 p.m.

293

The ASA Stat Bowl Session 2

The ASA, ENAR, WNAR, IMS, SSC Organizer(s): Mark Payton, Oklahoma State University Chair(s): Mark Payton, Oklahoma State University

Invited Sessions 2:00 p.m.-3:50 p.m.

294

MCC-103 F

MCC-205 A

* Building Historical Social Science Infrastructure: the Data Integration Projects of the Minnesota Population Center—Invited

Census Advisory Committee, Business and Economics Statistics Section, Section on Government Statistics, **Social Statistics Section**

Organizer(s): Michael Davern, University of Minnesota

Chair(s): John Czajka, Mathematica Policy Research, Inc.

- 2:05 p.m. Challenges of Census Data Harmonization: the Integrated Public Use Microdata Series—+ Matthew Sobek, University of Minnesota
- 2:30 p.m. Minnesota Population Center Data Integration Projects— Steven Ruggles, University of Minnesota
- Creating New Historical Census Samples from 2:55 p.m. Manuscript Records— Ronald Goeken, University of Minnesota
- Bridging the Gaps: Dealing with Major Survey Changes 3:20 p.m. in Dataset Harmonization — Michael Davern, University of Minnesota; Miriam King, University of Minnesota
- 3:45 p.m. Floor Discussion

295

MCC-200 F

* Recent Advances in Bayesian Reliability—Invited

Section on Quality and Productivity, SPAIG Committee, Section on Bayesian Statistical Science, Section on **Physical and Engineering Sciences**

Organizer(s): Ramon V. Leon, University of Tennessee

Chair(s): William Q. Meeker, Iowa State University

2:05 p.m. Bayesian Modeling of Accelerated Life Tests with Random Effects— Ramon V. Leon, University of Tennessee; Avery J. Ashby, BlueCross BlueShield; Javanth Thyagarajan, Comscore Networks, Inc.; Jun Ding, University of Tennessee

GENERAL PROGRAM SCHEDULE H-Hilton Minneapolis HY-Hyatt Regency Minneapolis

- 2:55 p.m. A Hierarchical Model for the Reliability of an Antiaircraft Missile System Based on Lifetime Data—◆ C. Shane Reese, Brigham Young University
- 3:20 p.m. Disc: David Mease, University of California, Berkeley
- 3:40 p.m. Floor Discussion

296

MCC-103 E

Committee on Women in Statistics, Business and Economics Statistics Section, Social Statistics Section, The Caucus for Women in Statistics

Organizer(s): Elizabeth Margosches, U.S. Environmental Protection Agency

Chair(s): Amita K. Manatunga, Emory University

- 2:05 p.m. Delivering Societal Benefits: the Advanced Technology Program—◆ Stephanie Shipp, National Institute of Standards and Technology; Jeanne Powell, National Institute of Standards and Technology
- 2:30 p.m. Semiparametric Regression for High-dimensional Data with Applications in Microarrays: Least Square Kernel Machines and Linear Mixed Models—✦ Xihong Lin, Harvard University; Dawei Liu, University of Michigan; Debashis Ghosh, University of Michigan
- 2:55 p.m. The Changing Role of Statistics in Medical Research: Experiences from the Past and Directions for the Future—↓ Judith D. Goldberg, New York University School of Medicine
- 3:45 p.m. Floor Discussion

297

MCC-205 D

Seymour Geisser Memorial Session—Invited

Memorial, WNAR, Section on Bayesian Statistical Science, Biometrics Section

Organizer(s): Wes Johnson, University of California, Davis

Chair(s): Wes Johnson, University of California, Davis

2:05 p.m. The Life and Times of Seymour Geisser: a Subjective Interpretation—✦ Ronald Christensen, The University of New Mexico

- 2:30 p.m. The Limits of Prediction: Ontological Uncertainty and Action— David A. Lane, University of Modena and Reggio Emilia
- 2:55 p.m. Some Recent Perspectives on a Classical Prediction Problem—✦ Morris L. Eaton, University of Minnesota
- **3:20 p.m.** Seymour Geisser: a Multivariate Statistician (1929– 2004)—◆ S. James Press, University of California, Riverside
- 3:45 p.m. Floor Discussion

MCC-201 AB

Issues in Semisupervised Learning—Invited

IMS

299

298

Organizer(s): Ji Zhu, University of Michigan

Chair(s): Ji Zhu, University of Michigan

- 2:05 p.m. Unlabeled Data in Statistical Language Processing—
 ◆ David D. Lewis, David D. Lewis Consulting & Ornarose, Inc.
- 3:05 p.m. Inferring Label Sampling Mechanisms and Automatic Bayes Carpentry Using Unlabeled Data—✦ Hui Zou, Stanford University; Saharon Rosset, IBM; Ji Zhu, University of Michigan; Trevor Hastie, Stanford University

3:35 p.m. Floor Discussion

MCC-200 G

** Nonparametric Approaches to Learning in Computer Vision and Image Understanding—Invited

Section on Nonparametric Statistics, Section on Statistical Graphics

Organizer(s): Eric Chicken, Florida State University

Chair(s): Anuj Srivastava, Florida State University

- **2:05 p.m.** Algorithms for Nonparametric Inference on Shape Manifolds— Victor Patrangenaru, Texas Tech University; Ananda Bandulasiri, Texas Tech University
- 2:55 p.m. Lookup Table Decision Trees for Real-time Pattern Recognition—♦ Xiuwen Liu, Florida State University
- 3:20 p.m. Nonparametric and Information Theoretic Approaches for Sensor Resource Management— → John W. Fisher, Massachusetts Institute of Technology; Jason L. Williams, Massachusetts Institute of Technology; Alan S. Wilsky, Massachusetts Institute of Technology
- **3:45 p.m.** Floor Discussion



Professional Niche Recruiting

Statisticians SAS Programmers Monitors and CRA'S Data Managers Medical Writers Laboratory Staff

800-256-4625

See Open Positions at www.medfocus.com

Managers: Need a great consultant?

Contact David Hands, Dhands@medfocus.com

Candidates: Need a great job?

Contact our recruiters at careers14@medfocus.com

"What we really need now is a biometrics research partner that knows how to make it happen — efficiently and on time!"



How's *your* CRO doing with your statistical and data management functions? Are you where you'd like to be in the process?

Functional Outsourcing for Statistics and Data Management

Protocol design & writing • CRF design • Database design Double data entry • Data management, including coding Statistical analysis & programming • Integrated clinical-statistical report writing • Electronic NDA submission

What makes us different? Talk to our client references. You'll hear them speak about our impeccable track record of:

Close integration of in-house data management, statistical & medical expertise • Personalized, user-friendly attention • Flexibility and responsiveness • 100% deadline compliance • Long-term staff with near-zero turnover



Because So Much Depends on Your Data

Call us at: (410) 785-3860 Eugenia Henry, PhD, ext. 514 Mark Schactman, MHS, ext. 515 Earl Henry, MD, ext. 516

HHI Clinical Research & Statistical Services, LLC (410) 785.3860 • Fax (410) 785.3865 • www.hhiclinical.com 224 Schilling Circle • Suite 160 • Hunt Valley, MD 21031

A Smith Hanley/Ventiv Health Company

GENERAL PROGRAM SCHEDULE r H-Hilton Minneapolis HY-Hyatt Regency Minneapolis

300

MCC-208 B

Sampling Issues in Risk Factor Studies—Invited

Section on Statistics in Epidemiology, Section on Survey Research Methods, WNAR

Organizer(s): Jaya Satagopan, Memorial Sloan-Kettering Cancer Center

Chair(s): Jaya Satagopan, Memorial Sloan-Kettering Cancer Center

- 2:05 p.m. Quantitative Trait Mapping Study Design from an Information Perspective— ◆ Saunak Sen, University of California, San Francisco; Jaya Satagopan, Memorial Sloan-Kettering Cancer Center; Gary Churchill, The Jackson Laboratory
- 2:55 p.m. Sampling Issues in Human Quantitative Trait Locus Mapping—✦ Eleanor Feingold, University of Pittsburgh
- 3:45 p.m. Floor Discussion

301

MCC-205 C

Nearest Neighbor Estimation Techniques for Environmental Applications—Invited

Section on Statistics and the Environment, WNAR Organizer(s): Ronald E. McRoberts, USDA Forest Service Chair(s): Ronald E. McRoberts, USDA Forest Service

- 2:05 p.m. Predictive Mapping of Forest Composition and Structure with Direct Gradient Analysis and Nearest-neighbor Imputation for Regional Policy Analysis and Ecological Research—◆ Janet L. Ohmann, USDA Forest Service
- 2:35 p.m. Exact Bagging k-NN Predictors of Continuous Variables—◆ David Patterson, University of Montana; Brian Steele, University of Montana
- 3:05 p.m. Use of Canonical Regression in Most Similar Neighbor Inference Evaluated by Partitioning Imputation Error— Nicholas L. Crookston, Rocky Mountain Research Station; ◆ Albert R. Stage, Rocky Mountain Research Station
- 3:35 p.m. Floor Discussion

302

Geographic Information Systems and Survey Research—Invited

Section on Survey Research Methods, Social Statistics Section, Section on Statistical Graphics

Organizer(s): Edward M. English, NORC at the University of Chicago Chair(s): Andrea G. Johnson, U.S. Census Bureau

- **2:05 p.m. TIGER: a Resource for Survey Research** A Robert A. LaMacchia, U.S. Census Bureau
- 2:30 p.m. Computer-assisted Methods for Collecting Geographic Data Using Photographic Backdrops—✦ Sarah Nusser, Iowa State University
- 2:55 p.m. Using GIS To Improve Field Interviewing Efficiency: Enhanced Interviewer Selection and Sample Allocation—◆ Edward M. English, NORC at the University of Chicago; Steven Pedlow, NORC at the University of Chicago
- **3:20 p.m.** Disc: David Blough, University of Wisconsin, Madison
- 3:40 p.m. Floor Discussion

303

MCC-205 B

MCC-102 D

* 🛠 The Generalized Method of Moments, Estimating Functions, and Empirical Likelihoods—Invited

IMS, Section on Nonparametric Statistics, ENAR, Business and Economics Statistics Section, Biometrics Section

Organizer(s): Annie Qu, Oregon State University

Chair(s): Runze Li, The Pennsylvania State University

- 2:05 p.m. GMM and Estimating Functions in Longitudinal Data—◆ Annie Qu, Oregon State University
- 2:35 p.m. Estimating Equations for Marginal Regression Analysis of Longitudinal Data with Time-dependent Covariates—
 ◆ Dylan Small, The University of Pennsylvania; Tze L. Lai, Stanford University
- **3:05 p.m.** Many Weak Moment Asymptotics for Generalized Empirical Likelihood Estimators— Whitney Newey, Massachusetts Institute of Technology
- **3:35 p.m.** Floor Discussion

304

* 🛠 Statistical Computation and Knowledge Distilling in Genomic Research—Invited

Section on Statistical Computing, WNAR, Biometrics Section

Organizer(s): Ker-Chau Li, University of California, Los Angeles Chair(s): Ker-Chau Li, University of California, Los Angeles

- 2:05 p.m. Equi-energy Sampling: Exploiting Energy-temperature Duality in Monte Carlo — Wing Hung Wong, Stanford University; Samuel Kou, Harvard University; Qing Zhou, Harvard University
- Statistical Problems in Protein Interaction Networks-2:35 p.m. ✦ Fengzhu Sun, University of Southern California; Ting Chen, University of Southern California
- An Online Integrated System for Genome-wide 3:05 p.m. Coexpression Study by Liquid Association-Shinsheng Yuan, University of California, Los Angeles
- 3:35 p.m. Floor Discussion

305

MCC-200 ABC

MCC-102 A

* Assessing Information in Clinical Trials To Enable **Better Development Decisions—Invited**

Biopharmaceutical Section, WNAR

Organizer(s): Brenda L. Gaydos, Eli Lilly and Company Chair(s): Stacy R. Lindborg, Eli Lilly and Company

- 2:05 p.m. Defining, Evaluating, and Integrating Clinical Success Factors— Hernda L. Gaydos, Eli Lilly and Company
- 2:30 p.m. Utilizing Decision Science to Optimize Clinical **Development Plans**— David J. Swank, Bristol-Myers Squibb Company
- 2:55 p.m. Probability in Decisionmaking and Bayesian Inference— + John Seaman, Baylor University; Stacy R. Lindborg, Eli Lilly and Company
- Disc: Frank C. Shen, Bristol-Myers Squibb Company 3:20 p.m.
- 3:40 p.m. Floor Discussion

306

MCC-212 AB

☆ National Systems for Biosurveillance—Invited

Section on Statisticians in Defense and National Security

Organizer(s): Colin Goodall, AT&T Labs-Research

Chair(s): Colin Goodall, AT&T Labs-Research

BioSense and the Statistical Challenges of National 2:05 p.m. Biosurveillance + Henry Rolka, U.S. Centers for Disease Control and Prevention

National Biosurveillance with Electronic Lab Data-2:30 p.m. Eileen Koski, Quest Diagnostics, Inc.; Colin Goodall, AT&T Labs-Research

Statistical Management Strategies for Monitoring 2:55 p.m. Multiple Complex Data Sources in ESSENCE Biosurveillance Systems—+ Howard Burkom, Johns Hopkins University

- Disc: David Madigan, Rutgers, The State University of 3:20 p.m. New Jersev
- Floor Discussion 3:40 p.m.

307

MCC-200 J

* 🖈 Technometrics Invited Paper Session—Invited

Technometrics. Section on Physical and Engineering Sciences, Section on Quality and Productivity

- Organizer(s): Randy Sitter, Simon Fraser University
- Chair(s): Randy Sitter, Simon Fraser University
- 2:05 p.m. Some Simple Data Analytic Tools for Understanding Random Field Regression Models—
 David M. Steinberg, Tel Aviv University: Dizza Bursztvn, Ashkelon College
- 2:55 p.m. Computer Experiments Using Penalized Likelihood in Gaussian Kriging Models — Agus Sudjianto, Bank of America; Runze Li, The Pennsylvania State University
- Floor Discussion 3:45 p.m.

308

MCC-200 DE

☆ Survival Analysis in Genetics and Genomics—Invited

ENAR, Section on Nonparametric Statistics, **Biopharmaceutical Section, WNAR, Biometrics Section** Organizer(s): Anastasios A. Tsiatis, North Carolina State University Chair(s): Anastasios A. Tsiatis, North Carolina State University

- Semiparametric Estimation of Marginal Hazard 2:30 p.m. Functions from Case-control Family Studies—+ Li Hsu. Fred Hutchinson Cancer Research Center
- Case-control and Case-only Designs with Genotype 2:35 p.m. and Family History Data: Estimating Relative Risk, Cumulative Genotype-specific Risk, and Familial Aggregation—Nilanjan Chatterjee, National Cancer Institute; Zeynep Kalaylioglu, Information Management Services, Inc.; Joanna H. Shih, National Cancer Institute; + Mitchell H. Gail, National Cancer Institute

2:55 p.m. Efficient Semiparametric Estimation of Haplotypedisease Associations in Cohort Studies—+ Danyu Lin, The The University of North Carolina at Chapel Hill; Donglin Zenq,

The The University of North Carolina at Chapel Hill

- 3:20 p.m. Disc: David Glidden, University of California, San Francisco
- 3:40 p.m. Floor Discussion

🖈 Themed Session 🔹 Applied Session 🔶 Presenter 🛛 MCC-Minneapolis Convention Center 🛛 H-Hilton Minneapolis 🛛 HY-Hyatt Regency Minneapolis

Topic Contributed Sessions 2:00 p.m.-3:50 p.m.

309

MCC-208 C

Analyzing Quality-of-life Data in Clinical Trials—Topic Contributed

Biometrics Section, Biopharmaceutical Section, WNAR Organizer(s): Andrea B. Troxel, University of Pennsylvania Chair(s): Daniel Sargent, Mayo Clinic

- 2:05 p.m. Parametric Frailty Models for Quality-of-life in Oncology—◆ Andrea B. Troxel, University of Pennsylvania
- 2:25 p.m. A Comparison of EuroQoL and SF-36 Utilities in End-stage Heart Failure Patients—◆ Huiling Li, Merck & Co., Inc.; Daniel Heitjan, University of Pennsylvania
- 2:45 p.m. Assessing Clinical Significance for Quality-of-life Measures—♦ Jeff Sloan, Mayo Clinic
- 3:05 p.m. Analyses of Short- and Long-term Treatment Effects on Longitudinal Quality of Life— ◆ Donna Ankerst, Sylvia Lawry Centre for Multiple Sclerosis Research; Caroline Jiang, The Queen's Medical Center
- 3:25 p.m. Disc: Wayne Weng, Novo Nordisk, Inc.
- 3:45 p.m. Floor Discussion

310

MCC-208 D

Verification and Missclassification in Statistics: Applications in Medicine, Meteorology, and Other Fields—Topic Contributed

Biometrics Section, WNAR

Organizer(s): Matt Pocernich, National Center for Atmospheric Research

Chair(s): Matt Pocernich, National Center for Atmospheric Research

- 2:25 p.m. Goodness-of-fit of Longitudinal Growth Charts— ◆ Ying Wei, Columbia University
- 2:45 p.m. Diagnostic Evaluation of Spatial Weather Forecasts Using an Object-based Approach—→ Barbara Brown, National Center for Atmospheric Research; Randy Bullock, National Center for Atmospheric Research; Christopher Davis, National Center for Atmospheric Research; Eric Gilleland, National Center for Atmospheric Research
- **3:05 p.m.** Item Reduction in Screening Scales: a Nonparametric Approach— Xinhua Liu, Columbia University; Zhezhen Jin, Columbia University

- **3:25 p.m.** Disc: Harold Brooks, National Oceanic and Atmospheric Administration
- 3:45 p.m. Floor Discussion

311

MCC-103 B

** Quality Issues with Disclosure Techniques: Limitations on Protection, Limitations on Data Utility—Topic Contributed

Section on Government Statistics, Social Statistics Section

Organizer(s): Steve Cohen, Bureau of Labor Statistics

Chair(s): Barry Johnson, U.S. Internal Revenue Service

- 2:05 p.m. Statistical Disclosure Control of Sensitive Tabular Data by Complementary Cell Suppression: Myth and Reality— Ramesh A. Dandekar, Energy Information Administration
- 2:25 p.m. Comparing Ways of Using 'Protection Flow' To Protect Magnitude Data Tables from Disclosures—✦ Paul B. Massell, U.S. Census Bureau
- 3:05 p.m. Assessing Disclosure Risk for the California Health Interview Survey Public Use Files: Practical Considerations and Current Methods— → M. Leeann Habte, University of California, Los Angeles; Jenny Chia, University of California, Los Angeles; Hongjian Yu, University of California, Los Angeles; Brandon Traudt, University of California, Los Angeles
- **3:25 p.m.** Disc: J. Neil Russell, Bureau of Transportation Statistics
- **3:45 p.m.** Floor Discussion

312

MCC-211 C

Section on Bayesian Statistical Science, Section on Statistics in Epidemiology, Biopharmaceutical Section, WNAR, Biometrics Section

Organizer(s): Catherine Crespi, University of California, Los Angeles Chair(s): Daniel Gillen, University of California, Irvine

2:05 p.m. Hierarchical Density Regression Using the Grid Mixture Model with Spatial Smoothing—◆ Tyson Rogers, University of Minnesota; Robert Weiss, University of California, Los Angeles

Themed Session * Applied Session + Presenter

- 2:25 p.m. Outlier Detection in Spatially Correlated Longitudinal Data with Application to Glaucoma Progression Identification—◆ Luohua Jiang, University of California, Los Angeles; Gang Li, University of California, Los Angeles; Robert Weiss, University of California, Los Angeles
- 2:45 p.m. Periodontal Disease: a Two-way Random Effects Analysis— → Lei Qian, University of California, Los Angeles; Vladimir Spolsky, University of California, Los Angeles; Robert Weiss, University of California, Los Angeles
- 3:05 p.m. A Bayesian Model Selection Approach for Clustering Treatment Groups—◆ Susan Alber, University of California, Los Angeles; Robert Weiss, University of California, Los Angeles
- 3:25 p.m. Bayesian Spatial Hierarchical Modeling for Asthmatic Patients and Nonasthmatic Adults— → Hyun Kim, University of California, Los Angeles; Robert Weiss, University of California, Los Angeles; Jonathan Goldin, University of California, Los Angeles
- 3:45 p.m. Floor Discussion

313

MCC-211 D

Section on Bayesian Statistical Science

Organizer(s): Ming-Hui Chen, University of Connecticut

Chair(s): Steven N. MacEachern, The Ohio State University

- 2:05 p.m. Variable Selection in Clustering via Dirichlet Process Mixture Models— → Sinae Kim, Texas A&M University; Mahlet G. Tadesse, University of Pennsylvania; Marina Vannucci, Texas A&M University

Pick up Wednesday's **JSM Highlights**

for the 2005 Cox Race Results

- 2:45 p.m. Bayesian Regression in Longitudinal Studies with Outcome-dependent Followup—◆ Duchwan Ryu, Texas A&M University; Debajyoti Sinha, Medical University of South Carolina; Bani Mallick, Texas A&M University
- 3:05 p.m. Bayesian Applications on Budget Impact Analysis in Economic Evaluations—◆ Shu Han, Rice University; Ya-Chen Tina Shih, The University of Texas M. D. Anderson Cancer Center
- 3:45 p.m. Floor Discussion

314

MCC-210 AB

$\boldsymbol{\Im}$ Bayesian Shrinkage and Prediction—Topic Contributed

Section on Bayesian Statistical Science, Section on Statistics in Epidemiology

Organizer(s): Feng Liang, Duke University

Chair(s): Woncheol Jang, Duke University

- 2:05 p.m. Minimax Predictive Priors—+ Feng Liang, Duke University
- **2:25 p.m.** High-dimensional Predictive Densities— Xinyi Xu, University of Pennsylvania
- 2:45 p.m. Comparison of Bayesian and Bootstrap Prediction Techniques—◆ Snigdhansu Chatterjee, University of Minnesota
- **3:05 p.m.** Shrinkage Estimation of Multivariate Normal Mean under Hellinger Loss—✦ Victor Mergel, University of Florida; Malay Ghosh, University of Florida
- **3:25 p.m.** A Double-shrinkage Estimator and Its Implementation—
 ◆ Dabao Zhang, University of Rochester
- 3:45 p.m. Floor Discussion

315

MCC-200 I

Biopharmaceutical Section, WNAR

Organizer(s): Yili Pritchett, Eli Lilly and Company

Chair(s): Kannan Natarajan, Bristol-Myers Squibb Company

- **2:05 p.m.** Benefit to Risk: Why, What, and How?— A Christy Chuang-Stein, Pfizer, Inc.
- 2:25 p.m. The Application of Global Benefit-risk Score in Clinical Trial Design and Some Statistical Considerations of the Method—✦ Yili Pritchett, Eli Lilly and Company; Roy Tamura, Eli Lilly and Company
- **2:45 p.m.** Global Benefit-risk Measure as a Tool for Drug Assessment— Richard Entsuah, Wyeth

GENERAL PROGRAM SCHEDULE H-Hilton Minneapolis HY-Hyatt Regency Minneapolis

🖈 Themed Session 🛛 🏶 Applied Session 🔶 Presenter 🛛 MCC-Minneapolis Convention Center

- **3:25 p.m.** Disc: Rodney Sparapani, Medical College of Wisconsin
- 3:45 p.m. Floor Discussion

316

MCC-211 A

**** Test Power and Sample Size Determination for** Microarray Studies—Topic Contributed

ENAR, WNAR, Biometrics Section

Organizer(s): Wenjiang Fu, Michigan State University Chair(s): Michael Speed, Texas A&M University

- 2:05 p.m. How Many Samples Are Needed To Build a Classifier? A General Sequential Approach → Wenjiang Fu, Michigan State University; Edward Dougherty, Texas A&M University; Bani Mallick, Texas A&M University; Raymond J. Carroll, Texas A&M University
- 2:45 p.m. Microarray Experimental Design: Power and Sample Size Considerations— James J. Yang, Henry Ford Health Sciences Center
- 3:25 p.m. Disc: T. Mark Beasley, University of Alabama at Birmingham
- **3:45 p.m.** Floor Discussion

317

MCC-103 C

* \Rightarrow Statistical Issues in Driving Studies—Topic Contributed

General Methodology, Social Statistics Section Organizer(s): Jeffrey Dawson, The University of Iowa Chair(s): Jeffrey Dawson, The University of Iowa

- 2:25 p.m. Sensitivity and Specificity of Setting Triggers To Evaluate Continuously-collected Data—◆ Jeremy Sudweeks, Virginia Polytechnic Institute and State University
- 2:45 p.m. Accounting for the Covariate Effects in Driving Simulator Studies—Linda N. Boyle, The University of Iowa; ◆ Birsen Donmez, The University of Iowa; David M. Neyens, The University of Iowa; John D. Lee, The University of Iowa
- **3:05 p.m.** Defining and Assessing Endpoints in Driving Simulator Tasks—◆ Qian Shi, The University of Iowa; Laura Stierman, Northwestern University; Jeffrey Dawson, The University of Iowa; Matthew Rizzo, The University of Iowa

- 3:25 p.m. Research Challenges in Automotive Demand Sensing—→ Lynn Truss, General Motors R&D; Peiling Wu, General Motors R&D
- 3:45 p.m. Floor Discussion

318

MCC-102 E

* 🛠 Collecting Data from Health Care Establishments in the Post HIPAA Era: Some CDC-RTI Experiences—Topic Contributed

Section on Survey Research Methods, Section on Statistics in Epidemiology

Organizer(s): Paul Levy, RTI International; Elizabeth Zell, U.S. Centers for Disease Control and Prevention

Chair(s): Elizabeth Zell, U.S. Centers for Disease Control and Prevention

- 2:05 p.m. Post-HIPAA Medical Charts Review To Assess Perinatal Testing Rates— ◆ John Loft, RTI International; Stephanie Sansom, U.S. Centers for Disease Control and Prevention; Elizabeth Zell, U.S. Centers for Disease Control and Prevention; Paul Levy, RTI International
- 2:25 p.m. Surveys of Workers Possibly Exposed to Anthrax and Obtaining Medical Records from Their Health Care Providers before and after the Revised HIPAA Regulations—◆ Brian Burke, RTI International; Thomas Clark, U.S. Centers for Disease Control and Prevention; Brian Evans, RTI International; Sonal Pathak, U.S. Centers for Disease Control and Prevention; Elizabeth Zell, U.S. Centers for Disease Control and Prevention
- 2:45 p.m. Data Acquisition Issues in a Survey of Health Care Professionals in Hospitals and Local Health Departments Invited To Participate in the U.S. Smallpox Immunization Program— → Brian Evans, RTI International; Paul Levy, RTI International; Brian Burke, RTI International; Pascale Worthy, U.S. Centers for Disease Control and Prevention; Ben Schwartze, U.S. Centers for Disease Control and Prevention; Linda Quick, U.S. Centers for Disease Control and Prevention
- 3:15 p.m. Assessing the Accuracy of Parent Recall of the Hepatitis A Immunization Status of Their Children: Data Collection Issues in a Telephone Survey Combined with Provider Record Check—◆ Lisa Carley-Baxter, RTI International; Paul Levy, RTI International; Anthony Fiore, U.S. Centers for Disease Control and Prevention; Susan Twiddy, RTI International
- **3:25 p.m.** Disc: Amy Ferketich, The Ohio State University
- **3:45 p.m.** Floor Discussion

🖈 Themed Session 🛭 🕷 Applied Session 🔶 Presenter 🛛 MCC-Minneapolis Convention Center 🛛 H-Hilton Minneapolis 🛛 HY-Hyatt Regency Minneapolis

Topic Contributed Panels 2:00 p.m.-3:50 p.m.

319

MCC-208 A Implementing the GAISE Guidelines in College Statistics **Courses—Topic Contributed**

Section on Statistical Education

Organizer(s): Joan Garfield, University of Minnesota

Chair(s): Joan Garfield, University of Minnesota

Panelists: Andrew Zieffler, University of Minnesota

- ✦ Sharon Lane-Getaz, University of Minnesota
 - Michelle Everson, University of Minnesota
 - Ann Ooms, University of Minnesota
 - Robin Lock, St. Lawrence University

Floor Discussion 3:45 p.m.

Regular Contributed Sessions 2:00 p.m.-3:50 p.m.

320

MCC-211 B

* 🖈 Nonlinear Normal and Linear Nonnormal Longitudinal Models—Contributed

Biometrics Section. WNAR

Chair(s): Qiu Yu, North Carolina State University

- **2:05 p.m.** A Random Longitudinal Spline Model of the Effects of Partial Reinforcement on Rats—+ Wenhua Hu, University of California, Los Angeles
- Marginalized Transition Models for Longitudinal 2:20 p.m. Categorical Data— Keunbaik Lee, University of Florida; Michael Daniels, University of Florida
- 2:35 p.m. Modeling of Runaway Trajectories of Adolescents Using Zero-inflated Count Data — + Hayrettin Okut, University of Yuzuncu Yil; Terry E. Duncan, Oregon Research Institute; Susan W. Duncan, Oregon Research Institute
- Assessing Carryover Effects from Multiple Crossover 2:50 p.m. Trials — Mary Putt, University of Pennsylvania
- GEE Diagnostics for Binomial and Count Response 3:05 p.m. Models— + Yuxiao Tang, Rush University Medical Center; Julia Bienias, Rush University Medical Center; Carlos F. Mendes de Leon, Rush University Medical Center; Denis A. Evans, Rush University Medical Center
- **Comparison of Wang-Carey Estimation Versus** 3:20 p.m. Quasi-least Squares— Wenguang Sun, University of Pennsylvania; Justine Shults, University of Pennsylvania
- Nonparametric Quasi-likelihood in Longitudinal Data 3:35 p.m. Analysis— Xiaoping Jiang, U.S. Food and Drug Administration

321

* Sample Design Issues—Contributed

Section on Survey Research Methods

Chair(s): Brenda G. Cox, Battelle

- 2:05 p.m. Bayesian Methods for Estimating Sample Size in Surveys with Multiple Levels of Screening, Eligibility, and Nonresponse— Kristen Olson, University of Michigan; Trivellore Raghunathan, University of Michigan
- 2:20 p.m. On Reuse of Clusters from Master Sample in Repeated Studies— + Stanislav Kolenikov, The The University of North Carolina at Chapel Hill; Gustavo Angeles, The University of North Carolina at Chapel Hill
- 2:35 p.m. Model-based Sampling Selection under an Anisotropic Population — Chang-Tai Chao, National Cheng Kung University; Feng-Min Lin, National Cheng Kung University
- An Empirical Comparison of Efficiency between 2:50 p.m. Optimization and Nonoptimization Probability Sampling of Two Units from a Stratum— + Sun-Woong Kim, Dongguk University; Steven G. Heeringa, University of Michigan; Peter S. Solenberger, University of Michigan
- Efficiency of Multiple Response Adaptive Estimators-3:05 p.m. ✦ Paul Mosquin, RTI International
- **Resampling** + Hong Xu, The Pennsylvania State University 3:20 p.m.
- Floor Discussion 3:35 p.m.

322

Estimation—Contributed

Section on Nonparametric Statistics

Chair(s): Nels Grevstad, Metropolitan State College of Denver

- 2:05 p.m. Multivariate Quantile Estimation with Convex Hull Peeling for Streaming Data—+ Hyunsook Lee, The Pennsylvania State University; G. Jogesh Babu, The Pennsylvania State University
- 2:20 p.m. Estimation of Shape-restricted Functions: Shape Modification via Constrained Uniform Approximation-✤ Johan Lim, Texas A&M University
- 2:35 p.m. Nonparametric Survival Analysis on Time-dependent University; Chunfeng Huang, North Dakota State University
- 2:50 p.m. Confidence Balls for Nonparametric Function Estimation in Measurement Error Problems-✤ Julie McIntyre, Carnegie Mellon University
- 3:05 p.m. A Hodges-Lehmann Estimator of Preferred Direction for Circular Data— + B. Sango Otieno, Grand Valley State University; Christine Anderson-Cook, Los Alamos National Laboratory

MCC-202 AB

MCC-102 F

GENERAL PROGRAM SCHEDULE H-Hilton Minneapolis HY-Hyatt Regency Minneapolis

🖈 Themed Session 🛛 🏶 Applied Session 🔶 Presenter 🛛 MCC-Minneapolis Convention Center

- **3:20 p.m.** On Nelson-Aalen's Type Estimation in the Partial Koziol-Green Model— → Haimeng Zhang, Concordia College; Marepalli Rao, University of Cincinnati
- 3:35 p.m. Floor Discussion

323

MCC-200 H

Missing Data Issues—Contributed

Biopharmaceutical Section, WNAR

Chair(s): Ivan S.F. Chan, Merck Research Laboratories

- 2:05 p.m. A Comparison of Imputation Methods for Missing Data on Clinical Laboratory Assessments—→ Kapildeb Sen, Bristol-Myers Squibb Company; Chen-Sheng Lin, Bristol-Myers Squibb Company; Kannan Natarajan, Bristol-Myers Squibb Company
- 2:20 p.m. Including Adverse Event Data in Multiple Imputation of Efficacy Outcomes— → Shuyi Shen, Eli Lilly and Company; Craig Mallinckrodt, Eli Lilly and Company; Xue Xin, Eli Lilly and Company; Hua Deng, Eli Lilly and Company; Ilya Lipkovich, Eli Lilly and Company; Geert Molenberghs, Limburgs Universitair Centrum
- **2:35 p.m.** Does Imputation Help Your Power?— John Johnson, Rho, Inc.
- 3:05 p.m. A Bias Correction in Testing Treatment Efficacy under Informative Drop-out in Clinical Trials—→ Fanhui Kong, U.S. Food and Drug Administration; Yeh-Fong Chen, U.S. Food and Drug Administration; Kun Jin, U.S. Food and Drug Administration
- **3:20 p.m.** Missing Data in Safety Evaluation: Analyses and Issues—◆ Satish Misra, U.S. Food and Drug Administration
- 3:35 p.m. Floor Discussion

324

MCC-213 AB

Financial Markets—Contributed Business and Economics Statistics Section

Chair(s): Mervyn Silvapulle, Monash University

- **2:05 p.m.** Detecting a Shift in Location in a Random Sequence: a Review and Applications— Prem Talwar, University of Alberta
- 2:35 p.m. War Impact on Microstructure of U.S. Stock Market— ◆ Lei Zhang, Syracuse University; Raja Velu, Syracuse University; Amber Anand, Syracuse University

- 2:50 p.m. Asymmetric Nonlinear Shrinkage Estimation in Optimal Portfolio Selection—✦ Andrew Siegel, University of Washington
- **3:20 p.m.** Floor Discussion

325

MCC-102 B

Monte Carlo Methods—Contributed

Section on Statistical Computing, Section on Bayesian Statistical Science

Chair(s): Sandra Hall, University of Kansas Medical Center

- 2:05 p.m. The Impact of Parameters Values and Sample Sizes on P(Y< X): a Simulation Study, Part I—◆ Mohammed Shayib, Prairie View A&M University
- 2:20 p.m. A Method for Simulating Multivariate Nonnormal Distributions from the Generalized Lambda Distribution— ◆ Todd C. Headrick, Southern Illinois University, Carbondale; Abdel Mugdadi, Southern Illinois University, Carbondale
- **2:50 p.m.** Updating Autocovariance Estimates— Patrick Gaffney, Imclone Systems
- **3:05 p.m.** A Computationally Quick Bootstrap Procedure for Semiparametric Models—↓ John R. Dixon, Florida State University
- 3:35 p.m. Floor Discussion

326

MCC-102 C

* Exploring, Clustering, and Presenting—Contributed

Section on Statistical Graphics

Chair(s): Simon Urbanek, AT&T Labs-Research

- 2:05 p.m. Exploring Data Structures Using Probability Plots, Animation, and Ternary Plots—Fred Spiring, University of Manitoba; ◆ Bartholomew Leung, Hong Kong Polytechnic University
- 2:20 p.m. Hexagon Binning and Smoothing for Visualizing Densities and Point Sets— ♦ Nicholas Lewin-Koh, Eli Lilly and Company; Martin Maechler, Eidgenössische Technische Hochschule Zürich
- 2:35 p.m. Hexagonal Layouts for Interactive Views of Clustering— ◆ Ru Sun, Ernst & Young LLP

Tuesday

- Cluster Detection and Visualization via Tomographic 2:50 p.m. Methods— Al Ozonoff, Boston University; Marcello Pagano, Harvard School of Public Health; Laura Forsberg, Harvard School of Public Health; Caroline Jeffery, Harvard School of Public Health
- 3:05 p.m. A Visualization System To Monitor Rater Reliability in Large-scale Computer- and Paper-based Systems-Chris Chiu, Law School Admission Council
- Improving Some Published Graphs—+ Charles H. Gold-3:20 p.m. smith. McMaster University
- Floor Discussion 3:35 p.m.

327

MCC-103 D

* Measuring Customer Preferences—Contributed

Section on Statistics and Marketing, Section on **Physical and Engineering Sciences**

Chair(s): Bruce Hardie, London Business School

- Designing Conjoint Choice Experiments Using 2:05 p.m. Confounded Factorial Designs—Chin Khian Yong, University of Nebraska; Kent Eskridge, University of Nebraska
- Application of the Poisson Race Model to Conjoint 2:20 p.m. Analysis in Marketing-+ Shiling Ruan, The Ohio State University; Steven N. MacEachern, The Ohio State University; Angela Dean, The Ohio State University
- Ordinal Regressions in Price Sensitivity Modeling-2:35 p.m. ◆ Stan Lipovetsky, GfK Custom Research, Inc.; Michael Conklin, GfK Custom Research, Inc.
- 2:50 p.m. How Good Is My Top-of-mind Awareness Number?----✤ Michael Conklin, GfK Custom Research, Inc.; Stan Lipovetsky, GfK Custom Research. Inc.
- A Two-stage, Distribution-free Method To Compare 3:05 p.m. Relative Predictors of the Order of Brand Recall- Nobuyuki Fukawa, University of Georgia; Sunil Erevelles, The University of North Carolina at Chapel Hill
- 3:20 p.m. Cumulative and Unfolding IRT Models and Consumer Attitude-behavior Consistency — + Lynd Bacon, Sighthound Solutions, Inc.; Peter J. Lenk, University of Michigan
- Floor Discussion 3:35 p.m.

328

Methodological Developments for Linkage Analysis-Contributed

Section on Statistics in Epidemiology, ENAR, WNAR, **Biometrics Section**

Chair(s): Rajan Patel, Emory University

- **2:05 p.m.** A Confident Set Procedure for the Localization of a Disease Gene with General Pedigree Data— + Shuvan Wan, The Ohio State University; Shili Lin, The Ohio State Universitv
- Multipoint Confidence Set Inference Procedures and 2:20 p.m. Applications— Charalampos Papachristou, The Ohio State University: Shili Lin. The Ohio State University
- 2:35 p.m. A Bayesian Approach for Incorporating Variable Rates of Heterogeneity in Linkage Analysis— + Swati Biswas, The University of Texas M. D. Anderson Cancer Center; Shili Lin, The Ohio State University
- Exploring Positional Candidate Genes: Linkage 2:50 p.m. Conditional on SNP Genotypes— Yi-Chen Wu, University of Minnesota; Na Li, University of Minnesota
- 3:05 p.m. Parametric Linkage Analysis and Maximum Likelihood **Principle**— → Qimei He, Pacific Health Research Institute
- Linkage Mapping of Multicenter Data Using 3:20 p.m. **Metaanalysis**— Weihua Guan, University of Michigan; Michael Boehnke, University of Michigan
- 3:35 p.m. Floor Discussion

329

MCC-103 A

MCC-209 AB

* Response Rates: Calculation and Response Improvement—Contributed

Section on Survey Research Methods, Social Statistics Section

Chair(s): Virginia Lesser, Oregon State University

- Comments on Weighted and Unweighted Response 2:05 p.m. **Rates**— + Frank Potter, Mathematica Policy Research, Inc.
- Survival Analysis Estimation of an Eligibility Rate of 2:20 p.m. Samples Whose Eligibility Statuses Are Unknown: a **Study of the Variance**— Hiroaki Minato, NORC at the University of Chicago
- Respondents' Reasons for Participation in Telephone 2:35 p.m. Surveys: 10-year Trends and Implications for Survey Design— → Nadra Garas, American University; Johnny Blair, Abt Associates, Inc.
- 2:50 p.m. The Value of the Increasing Effort To Maintain High **Response Rates in Telephone Surveys**—+ Barbara L. Carlson, Mathematica Policy Research, Inc.; Richard Strouse, Mathematica Policy Research, Inc.

- 3:20 p.m. Efficacy of Prenotification Letters in Improving Response Rates in the Telephone Point-of-purchase Survey—◆ Cassandra Yocum, Bureau of Labor Statistics
- 3:35 p.m. Longitudinal Attrition in an RDD Survey of Adolescents— ◆ Thanh Le, Westat; Charles Carusi, Westat; Susan Swain, Westat

Regular Contributed Posters 2:00 p.m.-3:50 p.m.

330 MCC-Level Two Lobby B Contributed Poster Session 5—Contributed

Social Statistics Section, General Methodology, Biopharmaceutical Section, Section on Bayesian Statistical Science, Section on Quality and Productivity, Section on Physical and Engineering Sciences, Section on Statistical Computing, Business and Economics Statistics Section

Organizer(s): Ying Kuen Cheung, Columbia University

Chair(s): Ying Kuen Cheung, Columbia University

Biometrics, Biostatistics, Epidemiology

01 Implementation and Performance of Exact Methods in Six Statistical Software Packages—◆ Robert Oster, University of Alabama at Birmingham; Joseph Hilbe, Arizona State University

Computational Statistics and Numerical Methods

- O2 A Simple, More General Boxplot Method for Identifying Outliers—
 ◆ Neil Schwertman, California State University, Chico; Margaret A.
 Owens, California State University, Chico; Robiah Adnan, University of Technology, Malaysia
- **O4** Java Applets for Data Mining Tools—Morteza Marzjarani, Saginaw Valley State University; Adam Marculewicz, Saginaw Valley State University

Engineering and Physical Sciences, Chemometrics

O6 A Predictive Model for Tensile Strength of Alloy 7075-T6 after Retrogression and Re-aging—◆ Gerald Shaughnessy, University of Dayton

Environmetrics, Ecology, Agriculture, Wildlife Management



JSM INFORMAL DANCE PARTY

featuring THE SPACE HEATERS

with special guests **IMSISBA** and the **ASA All-Stars!**

August 9, 9:30 p.m.–Midnight Minneapolis Convention Center Ballroom B

Experimental Design

- 2⁽⁴⁻¹⁾ Factorials for the Rest of Us— Albert J. Starshak, 08 Dunwoody College of Technology
- 09 Honeycomb Designs and Analysis Software— Andy Mauromoustakos, University of Arkansas; Kevin Thompson, University of Arkansas; Vasilia Fasoula, University of Georgia; D. P. Batzios, Cotton and Industrial Plants Institute; Dimitris Roupakias, Aristotle University of Thessaloniki

QC, Operation Research, Risk Assessment

- Optimization of Trivalent FluMist® Product Blending—+ Harry 10 Yang, Medlmmune, Inc.; Ryan Yamagata, Medlmmune Vaccines, Inc.; Iksung Cho, MedImmune, Inc.
- 11 Large Common-cause Variation in Multivariate SPC-+ John Young, McNeese State University; Robert L. Mason, Southwest Research Institute; Youn-Min Chou, The University of Texas at San Antonio
- 12 **Bobust Control Charts Based on Absolute Deviations from the Mean and Median**— Canan Bilen-Green. North Dakota State University; Raghavendra D. Adharapurapu, North Dakota State Universitv

Reliability and Survival Modeling

- Fitting Parametric Families of Quantile Functions to the Sample 13 Quantile Function—Dean Fearn, California State University, Hayward; Elliott Nebenzahl, California State University, Hayward
- Modeling of Hybrid Systems + William Griffith, University of 14 Kentucky

Simulation and Monte Carlo Methods

- Application of Monte Carlo Simulation Methods in Quality-15 control Areas — + Ryan Yamagata, MedImmune Vaccines, Inc.; Harry Yang, Medlmmune, Inc.; Andrew Chen, Medlmmune, Inc.; Iksung Cho, MedImmune, Inc.
- 16 Minimum Sample Size Requirements for Two-way MANOVA-✤ Daniel Mundfrom, University of Northern Colorado; John Young, III, University of Northern Colorado
- 17 Likelihoods from Summary Statistics: Recent Divergence **between Species**— Scotland Leman, Duke University
- 18 Accelerated Simulation with Finitized Power Series Distributions — Martin Levy, University of Cincinnati; Saeed Golnabi; James J. Cochran, Louisiana Tech University
- 19 Robustness in Metaanalysis: an Empirical Comparison of Point and Interval Estimates of Standardized Mean Differences and Cliff's Delta—Jeffrey Kromrey, University of South Florida: + Kristine Hogarty, University of South Florida: John Ferron, University of South Florida: Constance Hines, University of South Florida: Melinda Hess. University of South Florida

Actuarial Mathematics and Insurance

20 Modeling Heavy-tailed Distributions— Annapurna Ravi, Sam Houston State University; Ferry Butar Butar, Sam Houston State University

Invited Sessions 4:00 p.m.-5:50 p.m.

331 Wald I—Invited IMS

Organizer(s): David Madigan, Rutgers, The State University of New Jersey

Chair(s): Steven Lalley, The University of Chicago

- **4:05 p.m.** Large Deviations in Different Contexts— S.R. Srinivasa Varadhan, New York University
- 5:30 p.m. Floor Discussion

332

MCC-Ballroom A

MCC-102 A

**** Deming Lecture—Invited**

The ASA, ENAR, WNAR, IMS, SSC, Deming Lectureship **Committee, Section on Physical and Engineering Sciences. Biometrics Section**

Organizer(s): Randall K. Spoeri, Cerner Corporation

Chair(s): Randall K. Spoeri, Cerner Corporation

- **4:05 p.m.** Statistics, Quality, and Organizational Excellence— ✤ A. Blanton Godfrey, North Carolina State University
- 5:35 p.m. Floor Discussion

Invited Sessions 8:00 p.m.-9:30 p.m.

MCC-Ballroom A 333 ASA Presidential Address and Awards—Invited

The ASA

Organizer(s): Fritz J. Scheuren, The University of Chicago Chair(s): Bradley Efron, Stanford University

- 8:00 p.m. Presentation of Awards—+ Bradley Efron, Stanford University
- 8:30 p.m. Presidential Address—Statistics: a Rights Discipline— ✤ Fritz J. Scheuren, The University of Chicago
- 9:00 p.m. Presentation of Founders Awards and New ASA Fellows—→ Bradley Efron, Stanford University

American Statistical Association

Presidential Address & Awards Session



Fritz J. Scheuren, ASA President Tuesday, August 9, 2005, 8:00 p.m. Minneapolis Convention Center Ballroom A

Is your associate, professor, student, colleague, friend, or organization being recognized at the Joint Statistical Meetings in Minneapolis?



Samuel S. Wilks Memorial Award



Edward C. Bryant Scholarship



Gertrude M. Cox Scholarship



Gottfried E. Noether Awards



W.J. Youden Award in Lab Testing

- ★ Statistics in Chemistry Award
- ***** ASA Fellows
- **★** Founders Award
- ★ Outstanding Statistical Application Award
- ★ Statistical Partnerships Among Academe, Industry, and Government (SPAIG) Award

Plan to attend the ASA Presidential Address and Awards Session for the recognition of the ASA's most distinguished members.

www.rti.org



turning knowledge into practice

RTI International is an independent, nonprofit organization dedicated to conducting research and development that improves the human condition. With a staff of more than 2,500 people, RTI offers innovative research and technical solutions to governments and businesses worldwide in the areas of health and pharmaceuticals, advanced technology, surveys and statistics, education and training, economic and social development, and the environment. For more information, visit www.rti.org



For more information, please contact:

Michael E. Samuhel, Ph.D. RTI International phone: 919-541-5803 e-mail: samuhel@rti.org

P.O. Box 12194 3040 Cornwallis Rd. Research Triangle Park, NC 27709-2194

SUDAAN[®] is a registered trademark of Research Triangle Institute. RTI International is a trade name of Research Triangle Institute.

All brand names and product names used are trademarks, registered trademarks, or trade names of their respective holders. The following terms are trademarks or registered trademarks of other organizations: Microsoft Windows is a registered trademark of Microsoft Corporation. Solaris is a trademark of Sun Microsystems. SAS is a registered trademark of Sta Microsoft Solaris, the Inc. SPSS is a registered trademark of SPSS, Inc.

Statistical Research at RTI International

FOT OVET 40 YEATS, RTI statisticians have invented and applied scientifically accepted statistical methodologies to help our clients address major national and global public policy issues. We offer:

- industry-leading methods in survey design and management, research computing, sample design, and statistical analysis
- data warehousing and research analysis, including genomics and health care informatics
- expertise in information capture, processing, analysis, and dissemination, including new techniques to address data disclosure avoidance
- international expertise in health, governance, and education
- domain expertise in health, health security, economic and social development, education and training, and natural resources and the environment.

SUDAAN 9 - experience the power of 9

RTI's internationally recognized SUDAAN statistical software package provides both descriptive and modeling procedures for analyzing survey and other cluster-correlated data encountered in epidemiological studies, clinical trials, experimental studies, and longitudinal studies. SUDAAN is an essential addition to your software library and a useful complement to SAS and SPSS. We offer:

- SAS-Callable and Standalone versions of SUDAAN for Windows, Sun/Solaris,
- and DOS platforms (SAS-Callable SUDAAN allows SUDAAN procedures to work seamlessly within users' current SAS programs. SUDAAN is now available for Linux users.)
- permanent and annual renewable licenses and short-term, fixed licenses (60 days and 4 months)
- 2005 training courses in Research Triangle Park, NC; Washington, DC; Los Angeles, CA; and Chicago, IL
- two new courses: a 3-day SUDAAN Descriptive Procedure Course and a 3-day SUDAAN Modeling Procedures Course
- SUDAAN manuals at a reduced rate (ASA members receive an additional 10% off by using this promotional code: AMSTAT5)
 - SUDAAN T-shirts (see them at the 2005 JSM Meeting)

Additional information about SUDAAN can be found at www.rti.org/sudaan or by calling 919-541-6602.

WEDNESDAY, AUGUST 10

Tours

1:00 p.m.–4:30 p.m. MCC-Main Entrance, 2nd Avenue TR12 - Summit Avenue Walking Tour

1:00 p.m.–5:00 p.m. MCC-Main Entrance, 2nd Avenue **TR13 - Lake Minnetonka Cruise**

Committee/Business Meetings & Other Activities

7:00 a.m.–8:15 a.m.	MCC-L100 G	
The Caucus for Women in Statistics Roundtable		
Discussions/Breakfast		
Organizar(a); Julia Dianian Duch Llain	araity Madical Cantor	

Organizer(s): Julia Bienias, Rush University Medical Center

7:00 a.m.–8:30 a.m.	MCC-207 A
Committee on Meetings (closed)	
Chair(s): Kim McGuigan, Pfizer, Inc.	

7:00 a.m.–8:30 a.m. MCC-L100 J Journal of Computational and Graphical Statistics (JCGS) Editorial Board (closed)

Chair(s): Luke Tierney, The University of Iowa

7:00 a.m.–8:30 a.m. H-Board Room 2 Committee on Career Development (closed) Chair(s): Janice Lent, U.S. Department of Transportation

7:00 a.m.–8:30 a.m. H-Director's Row 1 The ASA/AMATYC Joint Committee Meeting Chair(s): Brian E. Smith, McGill University

7:00 a.m.–9:00 a.m. MCC-L100 I Friends and Alumni of Brigham Young University Open House/Breakfast

Organizer(s): Howard Christensen, Brigham Young University; Kathi Carter, Brigham Young University

7:00 a.m.–6:00 p.m. Speaker Work Room	MCC-204 B
7:00 a.m.–6:00 p.m. Speaker Work Room	MCC-204 A

7:00 a.m.–11:00 p.m. MCC-Level 1, Registration Lobby Cyber Café and Message Center

7:30 a.m.–8:30 a.m. H-Director's Row 2 **Mu Sigma Rho Executive Committee Meeting** Organizer(s): Marcia Gumpertz, North Carolina State University

7:30 a.m.–9:00 a.m. MCC-207 B Noether Award Committee (closed)

Chair(s): Regina Liu, Rutgers, The State University of New Jersey

7:30 a.m.–9:30 a.m. H-Board Room 3 Sequential Analysis Journal's Editorial Board's Breakfast Meeting (closed) Organizer(s): Nitis Mukhopadhyay, University of Connecticut

7:30 a.m.-4:30 p.m. MCC-Level 1, Registration Lobby JSM Main Registration The ASA Communities Booth Special Assistance and Press Desk

8:00 a.m.–6:00 p.m. Career Placement Service MCC-Exhibit Hall C

8:00 a.m.–6:00 p.m. Exhibitor Lounge MCC-Exhibit Hall C

9:00 a.m.-10:30 a.m. H-Director's Row 2 Council of Sections Publications and Editors (closed) Chair(s): E. Jacquelin Dietz, Meredith College

9:00 a.m.–11:30 a.m. MCC-207 A Committee on Outreach Education (closed) Chair(s): Wendy Martinez, Office of Naval Research

9:00 a.m.-2:00 p.m. EXPO 2005

MCC-Exhibit Hall C

9:00 a.m.–2:00 p.m. ASA Membership Booth #700 MCC-Exhibit Hall C

9:00 a.m.–5:00 p.m. MCC-Level 1, Registration Lobby Minneapolis Restaurant Reservations Desk

9:00 a.m.–5:00 p.m. MCC-Level 1, Registration Lobby The ASA Marketplace

 10:00 a.m.-11:30 a.m.
 H-Board Room 3

 The ASA-MAA Joint Committee on Undergraduate

 Statistics

 Chair(s): Madhuri Mulekar, University of South Alabama

10:30 a.m.-12:00 p.m. MCC-L100 F **Organizational Meeting for Special Interest Group** on Statistical Volunteerism

Chair(s): Jonathan L. Kurlander, JLK Consulting, Inc.

12:30 p.m.-2:00 p.m. H-Director's Row 1 **Noether Award Committee Luncheon (closed)** Chair(s): Regina Liu, Rutgers, The State University of New Jersey

12:30 p.m.-2:30 p.m.

ENAR 2006 Spring Meetings Planning Committee Meeting (closed—by invitation only)

Organizer(s): Kathy Hoskins, ENAR

2:00 p.m.–8:00 p.m. Exhibitor Move out	MCC-Exhibit Hall C	
3:40 p.m.–4:00 p.m. Roger Herriot Award	MCC-103 A	
5:00 p.m.–6:30 p.m.	MCC-207 B	

Committee on Statistics and Disability (closed) Chair(s): Joan L. Turek, U.S. Department of Health and Human

Services

5:30 p.m.-6:30 p.m. MCC-103 A International Chinese Statistical Association (ICSA) **Annual Members Meeting**

Organizer(s): Ivan S.F. Chan, Merck Research Laboratories

5:30 p.m.-7:00 p.m. MCC-103 B The Caucus for Women in Statistics Business Meeting

Organizer(s): Julia Bienias, Rush University Medical Center

5:30 p.m.-7:00 p.m. MCC-103 C Section on Statistical Education Business Meeting Chair(s): Robin Lock, St. Lawrence University

MCC-103 D 5:30 p.m.-7:00 p.m. **Section on Survey Research Methods Business** Meeting


Chair(s): Sarah Nusser, Iowa State University

5:30 p.m.-7:30 p.m.

MCC-207 A

Section on Statistics in Epidemiology Business Committee

Organizer(s): Maya Sternberg, U.S. Centers for Disease Control and Prevention



MCC-207 B

6:00 p.m.-7:30 p.m. H-Imperial Suite 2005 ACCE/JSM Program Committee/Committee

on Meetings Reception (by invitation only)

6:00 p.m.–9:00 p.m.

HY-Lake Superior B

IMS 2nd Council Meeting Organizer(s): Elyse Gustafson, Institute of Mathematical Statistics

Continuing Education (Fee Events)

CE 27T

8:00 a.m.-9:45 a.m.

MCC-L100 A

Power and Sample Size Analysis Using SAS/STAT Software-Continuing Education

The ASA Instructor(s): John Castelloe, SAS Institute, Inc.

CE 28T

MCC-L100 C

8:00 a.m.-9:45 a.m.

Introduction to CART: Data Mining with Decision **Trees**-Continuing Education

The ASA

Instructor(s): Dan Steinberg, Salford Systems; Mikhail Golovnya, Salford Systems

CE 29T

8:00 a.m.-9:45 a.m.

East v4: a Comprehensive Package for Adaptive and Group Sequential Design, Interim Monitoring, and Simulation – Continuing Education

The ASA

Instructor(s): Cyrus R. Mehta, Cytel Software

CE 30T 10:00 a.m.-11:45 a.m. MCC-L100 A

MCC-L100 E

Statistical Analysis with the GLIMMIX Procedure – **Continuing Education**

The ASA Instructor(s): Oliver Schabenberger, SAS Institute, Inc.

CE 31T

10:00 a.m.-11:45 a.m.

MCC-L100 C

Introduction to MARS: Predictive Modeling with Non-linear Automated Regression Tools – **Continuing Education**

The ASA

Instructor(s): Dan Steinberg, Salford Systems; Mikhail Golovnya, Salford Systems

CE 32T

10:00 a.m.-11:45 a.m.

Complex Samples in SPSS-Continuing Education The ASA

Instructor(s): Damir Spisic, SPSS Inc.

CE 33T

MCC-L100 A

MCC-L100 E

1:00 p.m.-2:45 p.m. **Robust Regression and Quantile Regression Using** SAS/STAT Software—Continuing Education

The ASA

Instructor(s): Colin (Lin) Chen, SAS Institute, Inc.; Ying Wei, Columbia University

CE 34T 1:00 p.m.–2:45 p.m.

MCC-L100 C

Advances in Data Mining: Jerome Friedman's MART and Leo Breiman's Random Forests-Continuing Education

The ASA

Instructor(s): Dan Steinberg, Salford Systems; Mikhail Golovnya, Salford Systems

CE 35T 1:00 p.m.–2:45 p.m.

MCC-L100 E

Metaanalysis-New Software for Computing Treatment Effects, Running Analyses, and **Creating Forest Plots – Continuing Education**

The ASA

Instructor(s): Michael Borenstein, Biostat, Inc.; Hannah R. Rothstein, Biostat, Inc.

CE 36T

MCC-L100 A

3:00 p.m.-4:45 p.m. **Design and Analysis of Experiments Using the ADX**

The ASA

Instructor(s): Sharad Prabhu, SAS Institute, Inc.

MCC-L100 C

3:00 p.m.-4:45 p.m. From Software to Solutions in Statistics and Risk Analysis-Continuing Education

The ASA

Instructor(s): Shawn Harahush, Palisade Corporation

Interface in SAS Software—Continuing Education

CE 37T

MINNEAPOLIS * 157

☆ Themed Session
※ Applied Session

CE 38T

3:00 p.m.-4:45 p.m.

How the Dynamic Manipulation Capabilities of Fathom 2 Can Improve Students' Learning Experiences in Intro Stats and Stats II Courses-**Continuing Education**

The ASA

Instructor(s): William F. Finzer, KCP Technologies; Robin Lock, St. Lawrence University

Special Presentation 8:30 a.m.-10:20 a.m.

334

MCC-200 ABC

MCC-L100 E

Introductory Overview Lecture on Recurrent Events Data **Analysis for Applications**

ASA, ENAR, IMS, SSC, WNAR, Biometrics Section Organizer(s): Wayne Nelson, Wayne Nelson Stat Consulting Chair(s): Terry M. Therneau, Mayo Clinic

8:35 a.m. Graphical Analysis of Recurrent Events Data— ✤ Wayne Nelson, Wayne Nelson Stat Consulting; Jerry Lawless, University of Waterloo

Regression Analysis of Recurrent Events Data— 9:25 a.m. ✦ Jerry Lawless, University of Waterloo; Wayne Nelson, Wayne Nelson Stat Consulting

10:15 a.m. Floor Discussion

Invited Sessions 8:30 a.m.-10:20 a.m.

335

MCC-200 F

* 🛠 Semiparametric Modeling in Action—Invited

IMS, Section on Nonparametric Statistics

Organizer(s): Su-Chun Cheng, University of California, San Francisco

Chair(s): Su-Chun Cheng, University of California, San Francisco


- 8:35 a.m. Partially Nonlinear Models and Their Applications— Runze Li, The Pennsylvania State University; Lei Nie, University of Maryland Baltimore County
- 9:00 a.m. Analyzing Generalized Longitudinal Data with Latent Gaussian Processes and Functional Principal **Components**— + Hans-Georg Mueller, University of California, Davis; Peter Hall, Australian National University; Fang Yao, Colorado State University

Order Your 2005 Proceedings

Each year, the ASA Sections sponsor publication of select JSM papers that can be ordered when you register. Proceedings from 2001–2004 also are available.

Please indicate your selections on the Registration Form.

For more information, visit the ASA Communities Booth (MCC-Level 1, Registration Lobby), the ASA Membership Exhibit Booth (MCC-Hall E, Booth 700), or call 1 (888) 231-3473.



MCC-Minneapolis Convention Center H-Hilton Minneapolis HY-Hyatt Regency Minneapolis ♦ Presenter

- A Semiparametric Mixing Modeling Approach To 9:25 a.m. Relate DNA Adduct Damage to bcl-2 Gene Expression Level- Naisyin Wang, Texas A&M University; Zonghui Hu, Texas A&M University
- Semiparametric Expectancy Regression— + Ying Q. 9:50 a.m. Chen, Fred Hutchinson Cancer Research Center
- 10:15 a.m. Floor Discussion

336

MCC-200 DE

Statistics in High-frequency Data—Invited

IMS. Business and Economics Statistics Section. **Section on Statistical Graphics**

Organizer(s): Brani Vidakovic, Georgia Institute of Technology Chair(s): Peter Mueller, The University of Texas M. D. Anderson Cancer Center

- Wavelet Sizer Analysis of Internet Traffic—

 James 8:35 a.m. Marron, The University of North Carolina at Chapel Hill
- The SLEX Methods for Discriminating and Clustering 9:00 a.m. Massive Nonstationary Signals — + Hernando Ombao, University of Illinois, Urbana-Champaign
- 9:25 a.m. Is Daily Temperature Data Overkill?— + Robert Lund, Clemson University
- Wavelet-based Methods for the Analysis of Large-scale 9:50 a.m. Data—→ Marina Vannucci, Texas A&M University
- 10:15 a.m. Floor Discussion

337

MCC-200 J

* The Use of Complex Models for Environmental Risk Assessment—Invited

ENAR. Section on Statistics and the Environment. **WNAR**

Organizer(s): Louise Ryan, Harvard University

Chair(s): Louise Ryan, Harvard University

- 8:35 a.m. Combining Multimodel Numerical Experiments for Climate Change — Douglas Nychka, National Center for Atmospheric Research; Reinhard Furrer, National Center for Atmospheric Research
- 9:00 a.m. Estimating Risk Probabilities for Wildland Fires-✦ Haiganoush K. Preisler, Pacific Southwest Research Station
- 9:25 a.m. Estimating Space-time Trends Combining Stochastic Models and Numerical Models— Montserrat Fuentes. North Carolina State University
- 9:50 a.m. Disc: David R. Brillinger, University of California, Berkeley
- 10:15 a.m. Floor Discussion

338

MCC-103 B * ightarrow Measuring Child Well-being: the Pros and Cons of **Composite Indices—Invited**

Social Statistics Section, Business and Economics **Statistics Section**

Organizer(s): Kenneth C. Land, Duke University

Chair(s): Susan Schechter, Office of Management and Budget

- Constructing Summary Indices of Social Well-being: 8:35 a.m. a Model for the Effect of Heterogeneous Importance Weights — Michael R. Hagerty, University of California, Davis; Kenneth C. Land, Duke University
- An Evidence-based Approach to the Construction of 8:55 a.m. **Composite Child Well-being Indices**— Kenneth C. Land, Duke University
- Ranking States Based on Improvements in Child Well-9:15 a.m. being during the 1990s— + William P. O'Hare, Annie E. Casey Foundation; Vicki L. Lamb, Duke University
- 9:35 a.m. An Index of the Condition of Children: the Ideal and a Less-than-ideal Example- Kristin A. Moore, Child Trends, Inc.
- 9:55 a.m. Disc: Matthew W. Stagner, The Urban Institute

10:15 a.m. Floor Discussion

339

MCC-102 D * Using Survey Information in Seasonal Time Series— Invited

Section on Survey Research Methods, Section on **Government Statistics**

Organizer(s): Stuart Scott, Bureau of Labor Statistics Chair(s): David Findley, U.S. Census Bureau

- Variance Measures for X-11 Seasonal Adjustment: 8:35 a.m. a Summing Up of Empirical Research—+ Stuart Scott, Bureau of Labor Statistics; Michael Sverchkov, Bureau of Labor Statistics; Daniel Pfeffermann, Hebrew University & University of Southampton
- 9:00 a.m. Investigation of Variances for Model-based Seasonal Adjustments — William Bell, U.S. Census Bureau
- 9:25 a.m. Model-based Seasonal Adjustment of Survey Series Subject To Benchmark Constraints with a State-space Smoothing Algorithm— Richard Tiller, Bureau of Labor Statistics; Daniel Pfeffermann, Hebrew University and University of Southampton
- Disc: William P. Cleveland, Federal Reserve Board 9:50 a.m.

10:10 a.m. Floor Discussion

New from OXFOR

Forthcoming!



Celebrating Statistics

Papers in Honour of Sir David Cox on his 80th birthday


Edited by ANTHONY C. DAVISON, Swiss Federal Institute of Technology, Lausanne, YADOLAH DODGE, Universite de Neuchâtel, and NANNY WERMUTH. Chalmers

Originating from a meeting celebrating the 80th birthday of Sir David Cox, the emi-

nent Oxford Scholar whose many important and penetrating contributions to modern statistics have had an extraordinary impact, this collection of papers by major statistical researchers provides an overview of current developments across a wide range of research areas.

(Oxford Statistical Science Series)

October 2005 0-19-856654-9 350 pp. \$74.50/ \$59.60




Mathematics of Evolution and Phylogeny

Edited by OLIVIER GASCUEL, Centre National de la Recherche Scientifique

This book considers evolution at different scales: sequences, genes, gene families, organelles, genomes and species. The focus is on the mathematical and computational tools and concepts, which form an essential basis of evolutionary studies, indicate their

limitations, and give them orientation. Aimed at graduates and researchers in phylogenetics, this book will be of interest to both mathematicians and biologists.

2005 0-19-856610-7 448 pp. \$89.50/ \$71.60



A History of Mathematics

From Mesopotamia to Modernity LUKE HODGKIN, King's College, London

A History of Mathematics covers the evolution of mathematics through time and across the major Eastern and Western civilizations. Containing more than 100 illustrations and figures, this text, aimed at advanced undergraduates and postgraduates, addresses the

methods and challenges associated with studying the history of mathematics.

July 2005 0-19-852937-6 350 pp. \$74.50/\$59.60

Forthcoming! Stochastic Processes and Models

DAVID STIRZAKER, Oxford University

A concise and lucid introduction to simple stochastic processes and models. Including numerous exercises, problems and solutions, it is ideal for an undergraduate second course in probability. 370 pp.

November 2005 0-19-856814-2

paper \$59.50/\$47.60



Gene Genealogies, Variation and Evolution


A Primer in Coalescent Theory JOTUN HEIN, University of Oxford, MIKKEL H. SCHIERUP and CARSTEN WIUF, both at the University of Aarhus, Denmark

The aim of this book is provide an accessible introduction to Coalescent Theory

with a view towards data analysis. This textbook, rich in examples and illustrations, is suitable for a graduate course in statistics, population, molecular, and medical genetics.

296 pp.; 140 line illus.

2005 0-19-852995-3 0-19-852996-1



Oxford Users' Guide to Mathematics

Edited by EBERHARD ZEIDLER, Max Planck Institute for Mathematics in the Sciences, Leipzig, Germany

Translated and typeset by BRUCE HUNT

The Oxford Users' Guide to Mathematics represents a comprehensive handbook on mathematics. It emphasizes the relations

between the different branches of mathematics and the applications of mathematics in engineering and the natural sciences. The book addresses students in engineering, mathematics, computer science, natural sciences, high-school teachers, as well as a broad spectrum of practitioners in industry and professional researchers.

2004 1308 pp.; 316 line illus. 0-19-850763-1 flexicover \$49.95/\$39.96

Forthcoming! Theory of Neural Information Processing Systems

A. C. C. COOLEN, R. KUEHN, and P. SOLLICH, all at King's College, London

This interdisciplinary graduate text gives a full, explicit, coherent and up-to-date account of the modern theory of neural information processing systems and is aimed at student with an undergraduate degree in any quantitative discipline (e.g. computer science, physics, engineering, biology, or mathematics). The book covers all the major theoretical developments from the 1940s to the present day, using a uniform and rigorous style of presentation and of mathematical notation.

500 pp. September 2005 0-19-853023-4 cloth \$149.50/\$119.60 0-19-853024-2 paper \$59.50/\$47.60

Prices are subject to change and apply only in the US. To order, please call 1-800-451-7556. In Canada, call 1-800-387-8020. Visit the Oxford Booth #'s 203 and 205 and save 20%! Visit www.oup.com/us and enter promo code 24661 to receive the discount online. Never miss an Oxford sale! See our web site for details. Satisfaction Guaranteed or your money back.



cloth \$124.50/\$99.60 paper \$59.50/\$47.60

GENERAL PROGRAM SCHEDULE H-Hilton Minneapolis HY-Hyatt Regency Minneapolis

340

MCC-208 D

* \Rightarrow The Travails of a Statistical Scientist—Invited

Council of Chapters

Organizer(s): Winston A. Richards, The Pennsylvania State University

Chair(s): Winston A. Richards, The Pennsylvania State University

- 9:00 a.m. Methodological Issues Encountered in the Review of the TPA Trials: a Statistical and Neurological Enterprise—
 ◆ W. Michael O'Fallon, Mayo Clinic; Thomas A. Louis, Johns Hopkins University; Vicki S. Hertzberg, Emory University; Teresa J. H. Christianson, Mayo Clinic; Timothy J. Ingall, Mayo Clinic; Kjell Asplund, National Board of Health and Welfare; Lewis R. Goldfrank, New York University
- 9:25 a.m. Disc: Jeffrey Wilson, Arizona State University
- 9:50 a.m. Disc: James L. Rosenberger, The Pennsylvania State University
- 10:15 a.m. Floor Discussion

MCC-102 A

Massive Multiple Comparisons—Invited

IMS, Section on Physical and Engineering Sciences, Section on Bayesian Statistical Science

Organizer(s): Peter Mueller, The University of Texas M. D. Anderson Cancer Center

Chair(s): Kim-Anh Do, The University of Texas M. D. Anderson Cancer Center

- 9:05 a.m. Bayesian and Frequentist Approaches to Multiple Testing— ♦ M. J. Bayarri, University of Valencia; James Berger, Duke University
- 9:35 a.m. False Discovery Rate for Infinitely Many Comparisons— ◆ Peter Westfall, Texas Tech University
- 10:05 a.m. Floor Discussion

342

341

MCC-103 F

$\$ \Rightarrow The Importance of Income Data in Policy Analysis of Health Statistics—Invited

Section on Health Policy Statistics, Business and Economics Statistics Section, Social Statistics Section, Section on Government Statistics, WNAR

Organizer(s): Joan L. Turek, U.S. Department of Health and Human Services

Chair(s): Michael Davern, University of Minnesota

8:35 a.m. Income and Health Estimates from Major National Surveys—✦ Joan L. Turek, U.S. Department of Health and

Human Services; Gabrielle Denmead, Denmead Services & Consulting

- 9:25 a.m. Income Measurement in the Medical Expenditure Panel Survey— → Jessica Banthin, Agency for Healthcare Research and Quality; Thomas M. Selden, Agency for Healthcare Research and Quality; Didem Bernard, Agency for Healthcare Research and Quality
- 9:50 a.m. Disc: Constance Citro, National Academy of Sciences
- 10:10 a.m. Floor Discussion

343

MCC-208 C

$* \Rightarrow$ Stats, Maps, Geography, and People—Invited

Section on Statistical Graphics, Section on Statisticians in Defense and National Security, Social Statistics Section, WNAR, Biometrics Section

Organizer(s): Graham J. Wills, SPSS Inc.

Chair(s): Daniel B. Carr, George Mason University

- 9:05 a.m. Interactive Statistical Analysis of Geographically Referenced Data—✦ Martin Theus, University of Augsburg
- 10:05 a.m. Floor Discussion

344

MCC-208 B

* Applications of Sequential Monte Carlo Methods in Statistics—Invited

Section on Statistical Computing, Section on Bayesian Statistical Science, Business and Economics Statistics Section

Organizer(s): Arnaud Doucet, Cambridge University

Chair(s): Arnaud Doucet, Cambridge University

- 8:35 a.m. Maximum Likelihood Parameter Estimation in General State-space Models Using Particle Methods—
 ◆ Sumeetpal S. Singh, Cambridge University; George Poyiadjis, Cambridge University; Arnaud Doucet, Cambridge University
- 9:05 a.m. Particle Filter Methods for High-frequency Data— → Michael Pitt, The University of Warwick

Convergence of Adaptative Importance Sampling 9:35 a.m. Algorithms— Jean-Michel Marin, University Paris-Sud and CEREMADE; Christian Robert, University Paris-Sud and CEREMADE

10:05 a.m. Floor Discussion

345

MCC-200 G

* A Proof of Concept Strategies—Aspects of Study **Design and Analysis—Invited**

Biopharmaceutical Section. Section on Physical and Engineering Sciences, WNAR

Organizer(s): Michael Branson, Novartis Pharmaceuticals

Chair(s): Michael Branson, Novartis Pharmaceuticals

- 8:35 a.m. Decisions in a Proof of Concept Strategy: a Union between Pharmacology and Statistics — + Amy Racine, Novartis Pharmaceuticals AG
- 9:00 a.m. Adaptive Designs for Proof of Concept and Dose Finding Trials-+ Michael Smith, Pfizer, Ltd.
- 9:24 a.m. Role of Mechanistically-based PK/PD Models in Drug **Development: a Case Study** Niclas Jonsson, Uppsala Universitv
- Disc: Donald A. Berry, The University of Texas M. D. Anderson 9:50 a.m. Cancer Center
- 10:10 a.m. Floor Discussion

346

MCC-102 C

Modeling of Computer Communications Network— Invited

Section on Physical and Engineering Sciences, Section on Quality and Productivity

Organizer(s): Angela Dean, The Ohio State University

Chair(s): William I. Notz, The Ohio State University

- Developments in Network Tomography—Earl Lawrence, 8:30 a.m. University of Michigan; + George Michailidis, University of Michigan; Vijayan Nair, University of Michigan
- 9:05 a.m. Statistical Estimation in Network Tomography—

 Gang Liang, University of California, Irvine; Bin Yu, University of California, Berkeley
- 9:35 a.m. Voice over the Internet: the Statistics of Calls, Packets, and Silence Suppression— William S. Cleveland, Purdue University; Hui Chen, Purdue University; Bowei Xi, Purdue University
- 10:05 a.m. Floor Discussion

Invited Panels 8:30 a.m.-10:20 a.m.

347

MCC-205 D

☆ The Promise and Pitfalls of Data Mining—Invited

Committee on Privacy and Confidentiality, Business and Economics Statistics Section, Social Statistics Section, Section on Government Statistics, Committee on Professional Ethics, Scientific and Public Affairs **Advisory Committee**

Organizer(s): Alvan O. Zarate, National Center for Health Statistics Chair(s): Fritz J. Scheuren, University of Chicago

Panelists: + William Seltzer, Fordham University

- ✤ David Hand, Imperial College
 - ✦ Sam Hawala, U.S. Census Bureau
 - William F. Eddy, Carnegie Mellon University

10:10 a.m. Floor Discussion

Topic Contributed Sessions 8:30 a.m.-10:20 a.m.

348 **MCC-201 AB**

Bayesian Methods in Health Sciences—Topic Contributed

Biometrics Section, Section on Bayesian Statistical Science, WNAR

Organizer(s): Carlos D. Paulino, IST, Technical University of Lisbon Chair(s): Alicia Carriquiry, Iowa State University

8:35 a.m. Identification of Differentially Expressed Genes: Two Bayesian Approaches— Lisete de Sousa, University of Lisbon; Maria A. Turkman, FCUL, DEIO; Luka Clarke, FCUL, DQB; Margarida Amaral, FCUL, DQB

- Loglinear Models for Incomplete Categorical Data— 8:55 a.m. ✦ Paulo Soares, Instituto Superior Técnico, UTL; Carlos D. Paulino, IST, Technical University of Lisbon
- New Statistical Models for Joint Action of Two Loci in 9:15 a.m. Complex Binary Traits and Their Analysis by MCMC Ciência; Carlos D. Paulino, IST, Technical University of Lisbon; Carlos Penha-Gonçalves, Instituto Gulbenkian de Ciência
- 9:35 a.m. Bayesian Analysis for the Multinomial Probit Model-✤ Xiao Zhang, University of California, Los Angeles; John Boscardin, University of California, Los Angeles; Thomas R. Belin, University of California, Los Angeles

Floor Discussion 9:55 a.m.

349

MCC-200 H

Interpretation and Inference on Treatment Effects in Multiple-visit Clinical Trials with Dropouts—Topic Contributed

Biopharmaceutical Section, ENAR, WNAR, Biometrics Section

Organizer(s): Bob Zhong, Centocor, Johnson & Johnson Chair(s): Scott Clark, Eli Lilly and Company

- 8:35 a.m. Last Observation Analysis in ANOVA and ANCOVA— ✤ Jun Shao, University of Wisconsin, Madison; Bin Cheng, Columbia University; Bob Zhong, Eli Lilly and Company
- 8:55 a.m. Robust Analysis of Incomplete Longitudinal Data in Clinical Trials— Devan Mehrotra, Merck Research Laboratories; Robin Mogg, Merck Research Laboratories
- Considerations in the Use of Composite versus 9:15 a.m. Component Endpoints in Clinical Trials with Dropout- Craig Mallinckrodt, Eli Lilly and Company; Christopher J. Kaiser, Eli Lilly and Company
- 9:35 a.m. On the Treatment Effect in Clinical Trials with Dropout-✤ Bob Zhong, Eli Lilly and Company; Jun Shao, University of Wisconsin, Madison
- 9:55 a.m. Disc: H.M. James Hung, U.S. Food and Drug Administration 10:15 a.m. Floor Discussion

350

MCC-211 B

* 🛠 Bayesian Modeling for Spatial and Environmental **Problems—Topic Contributed**

Section on Bayesian Statistical Science, ENAR, Section on Statistics and the Environment

Organizer(s): Mary K. Cowles, The University of Iowa Chair(s): Mary K. Cowles, The University of Iowa

- Bayesian Modeling of Marked Spatial Point Patterns-8:35 a.m. Matthew Bognar, The University of Iowa
- Modeling the Distribution of Environmental Radon 8:55 a.m. Levels in Iowa: Combining Multiple Sources of Spatially Misaligned Data — High Brian J. Smith. The University of Iowa
- 9:15 a.m. Hierarchical Modeling of Animal Movement and **Resource Selection Data**— Aaron Christ, Alaska Department of Fish and Game
- 9:35 a.m. Bayesian Model Selection for Geostatistical Regression **Data**— Devin S. Johnson, University of Alaska Fairbanks
- Spatial Stochastic Volatility— Jun Yan, The University 9:55 a.m. of lowa
- 10:15 a.m. Floor Discussion

351

MCC-211 A * A Bavesian Methods and Applications—Topic Contributed

Section on Bayesian Statistical Science Organizer(s): Jun Lu, American University Chair(s): Jun Lu, American University

- Bayesian Selection of Multivariate Stochastic Models-8:35 a.m. Shawn Ni, University of Missouri, Columbia; Dongchu Sun, University of Missouri, Columbia
- 8:55 a.m. A Hybrid MCMC/Importance Sampling Approach to Black Box Modeling — + John Molitor, University of Southern California; Paul Marjoram, University of Southern California
- Bayesian Hierarchical Models for Fecundability-9:15 a.m. ✦ Cuirong Ren, South Dakota State University; Dongchu Sun, University of Missouri, Columbia; Paul Speckman, University of Missouri, Columbia; Chong Z. He, University of Missouri, Columbia; Shanna Swan, University of Missouri, Columbia
- Bayesian Prediction Limits for Atlantic Tropical Storm 9:35 a.m. **Occurrences** + Valbona Beileri, American University; Alexander White, American University
- 9:55 a.m. Estimation of a Multivariate Normal Covariance Matrix with Staircase Pattern Data— Xiaogian Sun, University of Missouri, Columbia; Dongchu Sun, University of Missouri, Columbia

10:15 a.m. Floor Discussion

352

MCC-103 C

* Obtaining Timely Monthly Estimates of Natural Gas **Production: Challenges in Estimation from a New Sample** Survey—Topic Contributed

Section on Government Statistics

Organizer(s): Howard Bradsher-Fredrick, Energy Information Administration

Chair(s): Nancy Kirkendall, Energy Information Administration

- 8:35 a.m. EIA's Natural Gas Production Estimation Predicament and Proposed Solution— Kara Norman, Energy Information Administration
- Applicability of Sampling Methods to an Evolving 8:55 a.m. **Frame**— Inderjit Kundra, Energy Information Administration; Joseph Sedransk, Energy Information Administration
- Simulation of Sampling Methods to an Evolving 9:15 a.m. Frame— + Preston McDowney, Energy Information Administration

9:35 a.m. EIA 914 Gas Production Survey and Gas Production Estimates— John H. Wood, U.S. Department of Energy

9:55 a.m. Disc: Roy Whitmore, RTI International

10:05 a.m. Floor Discussion

353

MCC-205 A

Interpretation of Multireader Information for Studies **Relating to Human Health—Topic Contributed**

Section on Statistics in Epidemiology, WNAR

Organizer(s): Alan H. Feiveson, Johnson Space Center Chair(s): Alan H. Feiveson, Johnson Space Center

- 8:35 a.m. Latent Class Model for Space Decompression Sickness Diagnosis Accuracy — + Hsi-Guang Sung, USRA; Alan H. Feiveson, Johnson Space Center; Johnny Conkin, National Space Biomedical Research Institute
- A Novel Approach To Assess Rater Agreement with 8:55 a.m. **Target Values for Ordinal Data**— Theng Zhang, Emory Universitv
- 9:15 a.m. Statistics Issues in Combining Multiple Sensors— ✦ Carol Y. Lin, Emory University; Lance A. Waller, Emory University; Robert Lyles, Emory University
- Using Multiply-read Cultures to Improve Biotechnology 9:35 a.m. Identification — + Elizabeth Margosches, U.S. Environmental Protection Agency; Mark Segal, U.S. Environmental Protection Agency; P. De Vos, University of Gent; S. Dejsirilert, National Institute of Health, Thailand; P. Gillevet, George Mason University; D. Henry, University of British Columbia; M. Krichevsky, Bionomics International; J. Lalucat, University de les Illes Balears; E. Moore, Macaulay Research Institute; J. Tang, American Type Culture Collection; S. Whitehead, Children's & Women's Health Centre of B.C.: Y. Zhou, Chinese Academy of Sciences: H. Yu. Health Canada
- **9:55 a.m.** Disc: Mari Palta, University of Wisconsin, Madison
- 10:15 a.m. Floor Discussion

354

Functional Data Analysis—Topic Contributed

Section on Nonparametric Statistics, ENAR, **Biometrics Section**

Organizer(s): Rima Izem, Harvard University

Chair(s): Rima Izem, Harvard University

- 8:35 a.m. Hypothesis Testing for Heteroscedastic Functional Data— Haiyan Wang, Kansas State University; Akritas G. Michael, The Pennsylvania State University
- Detecting Differentially-expressed Time Course Gene 8:55 a.m. Expression Profiles — Xueli Liu, University of Florida; Rongling Wu, University of Florida; George Casella, University of Florida

Object-oriented Data Analysis: Sets of Trees—+ Haonan 9:15 a.m. Wang, Colorado State University; James Marron, The University of North Carolina at Chapel Hill

A Scale-based Approach to Finding Effective 9:35 a.m. **Dimensionality** Xiaohui Wang, University of Virginia; James Marron, The University of North Carolina at Chapel Hill

- 9:55 a.m. Perspectives on High-dimensional Inference in Polytechnic Institute and State University
- 10:15 a.m. Floor Discussion

355

MCC-202 AB

* 🛠 General Statistical Issues of Interest for Cancer— **Topic Contributed**

Biometrics Section, Biometrics Editorial Board, WNAR Organizer(s): Terry Hyslop, Thomas Jefferson University Chair(s): Terry Hyslop, Thomas Jefferson University

- 8:35 a.m. Clinical Trial Designs for Marker Validation Studies— Sumithra J. Mandrekar, Mayo Clinic; Daniel Sargent, Mayo Clinic
- Detection of Genomic Changes and the Association 8:55 a.m. with Clinical Parameters— + Chiang-Ching Huang, Northwestern University
- 9:15 a.m. Analysis of Randomized Phase II Trials— + Sin-Ho Jung, Duke Universitv
- 9:35 a.m. Applications of Monte Carlo Metaanalyses in Ovarian Cancer Diagnosis— + Ying Lu, University of California, San Francisco; Mei-Hsiu Chen, University of California, San Francisco; Karen Kinkle, Institut de Radiologie
- 9:55 a.m. Estimating the Quality-of-life-adjusted Gap Time Distribution of Successive Events Subject to Censoring-✦ Adin-Cristian Andrei, University of Michigan; Susan Murray, University of Michigan
- 10:15 a.m. Floor Discussion

356

MCC-211 D

MCC-102 E

Improving Imputation in the Decennial Census—Topic Contributed

Section on Survey Research Methods, Social Statistics Section

Organizer(s): Sally M. Obenski, U.S. Census Bureau

Chair(s): Jason D. Machowski, U.S. Census Bureau

Improving Imputation: the Plan To Examine Count, 8:35 a.m. Status, Vacancy, and Item Imputation in the Decennial **Census**— Gary Chappell, U.S. Census Bureau; Sally M. Obenski, U.S. Census Bureau

GENERAL PROGRAM SCHEDULE H-Hilton Minneapolis HY-Hyatt Regency Minneapolis

- The Development of Truth Decks for the 2010 Census 8:55 a.m. **Count Imputation Research**— Todd Williams. U.S. Census Bureau
- Measuring Discriminatory Power of Imputation Methods 9:15 a.m. in an Enumeration — Yves Thibaudeau, U.S. Census Bureau; Inez Chen, U.S. Census Bureau; Robert Sands, U.S. Census Bureau
- 9:35 a.m. Using Administrative Records for Imputation in the **Decennial Census**— James Farber, U.S. Census Bureau: Deborah Wagner, U.S. Census Bureau
- 9:55 a.m. Improving Census 2000 Imputation: Results and **Conclusions**— Sally M. Obenski, U.S. Census Bureau; Gary Chappell, U.S. Census Bureau
- 10:15 a.m. Floor Discussion

357

MCC-212 AB

* 🛠 Statistical Partnerships in Academe, Industry, and **Government—Topic Contributed**

SPAIG Committee, Section on Statistical Education, Section on Survey Research Methods, Section on **Physical and Engineering Sciences**

Organizer(s): Cynthia Z.F. Clark, Office for National Statistics

Chair(s): Cynthia Z.F. Clark, Office for National Statistics

- 8:35 a.m. ASA Board Membership Initiative: Addressing Barriers to Partnerships between Academe and Business, Industry, and Government— Robert Starbuck, Wyeth
- Data Needs for the Intelligent Design of University/ 8:55 a.m. Industry Partnerships— + Merrilea Mayo, The National Academies
- The Merck/Temple Partnership: a Mutually Successful 9:15 a.m. **Relationship**— Boris Iglewicz, Temple University; Joseph F. Heyse, Merck & Co., Inc.
- 9:35 a.m. NCSU Graduate Industrial Trainee Program—+ Tom Gerig, North Carolina State University
- Disc: Roger Tourangeau, Joint Program in Survey 9:55 a.m. Methodology
- 10:15 a.m. Floor Discussion

Regular Contributed Sessions 8:30 a.m.-10:20 a.m.

358

MCC-102 B

Testing Hypotheses and Goodness of Fit—Contributed

IMS, Section on Statistical Education

Chair(s): Elizabeth Leeds, Naval Surface Warfare Center, Dahlgren Division

8:35 a.m. P-values as Random Variables: Its Expectation and Median- Desale Habtzghi, University of Georgia

- The Weak Convergence of Empirical Processes from 8:50 a.m. Multivariate Normal Vectors for Goodness-of-fit Tests- Christopher Saunders, University of Kentucky; Constance L. Wood, University of Kentucky
- Using the Generalized Partitioning Principle To Control 9:05 a.m. Generalized Familywise Error Rate—+ Haiyan Xu, The Ohio State University
- Goodness-of-fit Tests for a Heavy-tailed Distribution-9:20 a.m. Liang Peng, Georgia Institute of Technology; Alex Koning, Erasmus University Rotterdam
- 9:35 a.m. Elementary Chis Squared— George Terrell, Virginia Polytechnic Institute and State University
- 9:55 a.m. Estimating a Distribution Less Peaked than Another— Hari Mukerjee, Wichita State University
- 10:05 a.m. Tukey's Compact Procedure of Comparing Two Means: a Simulation Study — + Yi-Kuan Jong, St. John and St. Mary Institute of Technology

359


MCC-103 E * Statistical Genetics and Machine Learning— Contributed

General Methodology, Biometrics Section

Chair(s): Joseph Beyene, University of Toronto

- Regularized Discriminant Analysis and Its Application 8:35 a.m. in Microarrays— + Yagian Guo, Stanford University; Trevor Hastie, Stanford University; Robert Tibshirani, Stanford University
- A Statistical Method for Analyzing SAGE Libraries— 8:50 a.m. ✦ Zailong Wang, The Ohio State University; Shili Lin, The Ohio State University; Magdalena Popesco, The Ohio State University; Andrej Rotter, The Ohio State University
- Instability of Multiple Testing Procedures in Microarray 9:05 a.m. Data Analysis— + Yuanhui Xiao, University of Rochester; Andrei Yakovlev, University of Rochester
- 9:20 a.m. Haplotype-based Association Studies on Multivariate **Responses**— The University of Chicago
- Evaluating the Performances of Several Approaches in 9:35 a.m. the Identification of Differentially Expressed Probesets in Affymetrix GeneChip® Analysis—+ Fenghai Duan, Yale University; Heping Zhang, Yale University
- 9:50 a.m. Comparison of Two Ways of Handling Replicates in the Context of Distance Measure of Time Course Microarray Gene Expression Data— + Yu Guo, Harvard School of Public Health; Cheng Li, Harvard School of Public Health

10:05 a.m. Floor Discussion



GENERAL PROGRAM SCHEDULE H-Hilton Minneapolis HY-Hyatt Regency Minneapolis

360

MCC-210 AB

Time Series and Forcasting—Contributed

Business and Economics Statistics Section

Chair(s): Tom Fullerton, The University of Texas at El Paso

- **8:35 a.m.** Statistical Inferences on Time Series with Dependent Innovations— Wanli Min, IBM
- 8:50 a.m. Identification of Time-series Models: Application to ARMA Processes— Burtschy Bernard, Telecom Paris University; Carole Toque, Telecom Paris University
- 9:05 a.m. Economic Phases via Velocity and Acceleration of GDP—◆ Stanley L. Sclove, University of Illinois, Chicago
- **9:20 a.m.** Power Transformations and Forecasting— Lon-Mu Liu, University of Illinois, Chicago; William J. Lattyak, Scientific Computing Associates Corp.; Chung Chen, Syracuse University
- 9:35 a.m. Effects of Temporal Aggregation on Cointegration Tests—Ceylan Yozgatligil, Temple University; William W. S. Wei, Temple University
- 9:50 a.m. Yield Analysis Approach and Problems of Return on Investment Estimation—Igor Mandel, Media Planning Group; ◆ David Hauser, Media Planning Group
- **10:05 a.m.** A Macro Risk Analysis with Applications to the Hospital Industry Sector— → Radu Neagu, GE Company

361

MCC-200 I

** \Rightarrow Drug Combination Studies and Design of Clinical Trials—Contributed

Biopharmaceutical Section, WNAR

Chair(s): Xiaohui Luo, Merck & Co., Inc.

- 8:50 a.m. Optimal Experimental Designs for Drug Synergism Studies— Donald White, The University of Toledo; William R. Greco, Roswell Park Cancer Institute

- 9:50 a.m. Significant Design Components in General Two-stage Adaptive Procedures—◆ Tatsuki Koyama, Vanderbilt

University; Allan R. Sampson, University of Pittsburgh; Leon J. Gleser, University of Pittsburgh

10:05 a.m. Designs for Phase II Window Studies— → Myron Chang, University of Florida; Meenakshi Devidas, University of Florida; James Anderson, University of Nebraska

362

MCC-211 C

Empirical and Maximal Likelihood—Contributed

Section on Nonparametric Statistics

Chair(s): Xiuwen Liu, Florida State University

- 8:35 a.m. Yield Analysis and Mixed Model—Eugene Demidenko, Dartmouth University; ◆ Igor Mandel, Media Planning Group
- 9:05 a.m. Nonparametric Estimation for Competing-risk, Currentstatus Data: Convex Minorant Characterizations and Algorithms—✦ Marloes Maathuis, University of Washington
- 9:20 a.m. Rank Regression Inference via Empirical Likelihood— ◆ Ellen Bishop, RTI International
- 9:50 a.m. Developing Empirical Likelihood under Long-range Dependence— → Daniel J. Nordman, University of Wisconsin, La Crosse; Soumendra N. Lahiri, Iowa State University
- 10:05 a.m. Weighted Empirical Likelihood Estimates and Their Robustness Properties— Nancy Glenn, University of South Carolina

363

MCC-209 AB

* 🛠 Bayesian Modeling and Inference—Contributed

Section on Bayesian Statistical Science

Chair(s): Patrick J. Wolfe, Harvard University

- 8:35 a.m. On the Mixture of Skew Normal Distributions—◆ Jack C. Lee, National Chiao-Tung University; Tsung-I Lin, Tunghai University
- 8:50 a.m. A Doubly Nested Hidden Markov Model for Internet Browsing Behavior—◆ Steven Scott, University of Southern California
- **9:20 a.m.** Estimation of Bayesian Hierarchical Models with ARIMA Noise— Miguel Arranz, Bayes Inference, S. A.
- 9:35 a.m. Bayesian Analysis of the Computer Model Validation— ◆ Fei Liu, Duke University

9:50 a.m. Bayesian Inference with Latent Variable Models—

Eric Loken, The Pennsylvania State University

10:05 a.m. Posterior Propriety for Hierarchical Models with Logconcave Likelihoods, Including Hierarchical Generalized Linear Models—◆ Sarah Michalak, Los Alamos National Laboratory; Carl N. Morris, Harvard University

364

MCC-103 D

Robust Regression Methods—Contributed

General Methodology, Section on Nonparametric Statistics

Chair(s): Jonas Ellenberg, University of Pennsylvania School of Medicine

- 8:35 a.m. Estimating Regression Parameters in Inventory Management— ◆ Samaradasa Weerahandi, Time Warner, Inc.; Martin Koschat, Time Warner, Inc.; Xiaolin Teng, Time Warner, Inc.
- 8:50 a.m. On an Extension of Woodruff's Method for Calculating Sampling Variability for Medians— A Claude Girard, Statistics Canada
- 9:05 a.m. Improved Estimation of Dissimilarities by Presmoothing Functional Data— → David B. Hitchcock, University of South Carolina; George Casella, University of Florida; James G. Booth, Cornell University
- 9:20 a.m. Ridge Trace Properties under Structured Correlation Matrices—✦ Racheal Zhang, Oakland University
- 9:35 a.m. Robustness in Structural Measurement Error Models— ◆ Xianzheng Huang, North Carolina State University; Leonard A. Stefanski, North Carolina State University; Marie Davidian, North Carolina State University

Wednesday, August 10, is your *last chance* to experience



- 9:50 a.m. Diagnostics for Machine Learning: Generalizing the Functional ANOVA—◆ Giles Hooker, McGill University
- **10:05 a.m.** Equal Leverage via Robust Regression Using a Weighted Projection Matrix— Tamekia Jones, University of Alabama at Birmingham; David T. Redden, University of Alabama at Birmingham

365

MCC-102 F

* Mode Effects and Issues with Nontraditional Modes— Contributed

Section on Survey Research Methods, Social Statistics Section

Chair(s): Ting Yan, University of Maryland

- 8:35 a.m. Latent Class Models for Studying Measurement-related Mode Effects in Mixed-mode Surveys—✦ Allan McCutcheon, UNL-Gallup Research Center
- 8:50 a.m. Comparison of Telephone versus Face-to-face Response in the U.S. Consumer Expenditures Survey— ◆ David McGrath, BAE Systems
- 9:05 a.m. Effectiveness of Address-based Sampling Frame Alternative to RDD: BRFSS Mail Survey Experiment Results— ◆ Michael W. Link, U.S. Centers for Disease Control and Prevention; Michael Battaglia, Abt Associates, Inc.; Martin R. Frankel, Abt Associates, Inc.; Pamela Giambo, Abt Associates, Inc.; Ali H. Mokdad, U.S. Centers for Disease Control and Prevention
- 9:20 a.m. An Evaluation of Respondent Selection Methods for Household Mail Surveys— ◆ Michael Battaglia, Abt Associates, Inc.; Michael W. Link, U.S. Centers for Disease Control and Prevention; Martin R. Frankel, Abt Associates, Inc.; Pamela Giambo, Abt Associates, Inc.; Ali H. Mokdad, U.S. Centers for Disease Control and Prevention
- 9:35 a.m. Combining Information from Multiple Modes To Evaluate and Reduce Nonresponse Bias— → Mick Couper, University of Michigan; Andy Peytchev, University of Michigan; Roderick J. Little, University of Michigan; Victor Strecher, University of Michigan; Kendra Rothert, Kaiser Permanente
- 9:50 a.m. Assessing Panel Bias in the Knowledge Networks Panel—◆ Vicki Pineau, Knowledge Networks, Inc.
- 10:05 a.m. Floor Discussion

366

MCC-205 B

Modeling Incidence Rates and Epidemics—Contributed

Section on Statistics in Epidemiology, WNAR Chair(s): Michael Haber, Emory University

8:35 a.m. Trends and Risk Factors in British Female Breast Cancer—◆ Patrick Carroll, PAPRI

- 8:50 a.m. BMI, Alcohol Consumption, and Risk of Prostate Cancer?—◆ Negasi Beyene, National Center for Health Statistics
- 9:05 a.m. A Comparison of Methods for the Surveillance of Congenital Malformations— → Landon Sego, Virginia Polytechnic Institute and State University; William H. Woodall, Virginia Polytechnic Institute and State University
- 9:20 a.m. Epidemiologic Comparison of Disease Incidence among Populations: the Person-years Approach—
 ♦ V. Shane Pankratz, Mayo Clinic; Robert Vierkant, Mayo Clinic; Shaun Maloney, Mayo Clinic; Lynn Hartmann, Mayo Clinic
- 9:35 a.m. Age-based Methods To Explore Time-related Variables in Occupational Epidemiologic Studies—↓ Janice Watkins, Oak Ridge Associated Universities
- **9:50 a.m.** Modeling a Computer Virus Epidemic— A Lawrence Lessner, SUNY/NYS Department of Health; Sanjay Gioel, University at Allbany, SUNY
- **10:05 a.m.** Floor Discussion

367

MCC-103 A

** Record Linkage, Disclosure Risk, and Confidentiality—Contributed

Section on Survey Research Methods, Section on Government Statistics, Social Statistics Section, Section on Statisticians in Defense and National Security

Chair(s): Mary Moien, National Center for Health Statistics

- 8:35 a.m. Advances in Record Linkage Theory—✦ Michael D. Larsen, Iowa State University
- 8:50 a.m. Disclosure Limitation of MCOD and NHIS-NDI Linked Files—◆ Wenxing Zha, National Center for Health Statistics; Paul D. Williams, National Center for Health Statistics; Jay J. Kim, National Center for Health Statistics
- 9:05 a.m. Multiple and Stochastic Swapping of Keys for Statistical Disclosure Control in Microdata—✦ Fang Liu, Merck Research Laboratories
- 9:20 a.m. A New Multiple-bootstrap-datasets Presentation Method for Confidentiality Protection— → Yan Li, National Center for Health Statistics; Paul D. Williams, National Center for Health Statistics
- **9:35 a.m.** Effects of Released Marginals and Conditionals in Multiway Tables on Disclosure Limitation— Aleksandra Slavkovic, The Pennsylvania State University
- 9:50 a.m. Disclosure Risks in Releasing Output Based on Regression Residuals— Arnold Reznek, U.S. Census Bureau; T. Lynn Riggs, U.S. Census Bureau

368

* Assessing the Performance of Marketing Models and Measures—Contributed

Section on Statistics and Marketing, Section on Bayesian Statistical Science

Chair(s): Lynd Bacon, Sighthound Solutions, Inc.

- 8:35 a.m. A Bayesian Approach to Linkage Research— Shon Magnan, GfK Custom Research, Inc.; Michael Conklin, GfK Custom Research, Inc.
- 8:50 a.m. Evaluating Data Collection Method Effects via Demographic Matching— → Robert Mezera, GfK Custom Research, Inc.; Shon Magnan, GfK Custom Research, Inc.
- 9:05 a.m. Bayesian Efficiency Components Analysis: Applications in Marketing—✦ Sanjog Misra, University of Rochester
- 9:20 a.m. Performance Comparison of State Space and RBF-based Models for Daily Sales of Small Restaurants—◆ Rui Yamaguchi, Kyushu University; Tomoyuki Higuchi, Institute of Statistical Mathematics
- 9:35 a.m. Increased Model Acceptance through Improved Reporting—✦ Audrey Lyke, Advance Magazine Group
- 9:50 a.m. Alternative Assessment Criteria for Gauging Performance of Database Response Models— ◆ Sam Koslowsky, Harte-Hanks, Inc.
- 10:05 a.m. Floor Discussion

369

MCC-205 C

MCC-213 AB

Ideas and Examples for Teaching Concepts in Statistics Classroom—Contributed

Section on Statistical Education

Chair(s): Mary Mortlock, California Polytechnic State University

- 8:35 a.m. Teaching the Consequences of Data Transformations— ◆ Christopher Malone, Winona State University; Brant Deppa, Winona State University
- 8:50 a.m. Illustrating Basic Probability Calculations Using the Dice Game 'Craps'—◆ Roger Johnson, South Dakota School of Mines & Technology
- 9:05 a.m. Some Illustrative Classroom Examples Regarding Sums of Discrete Random Variables with Finite Support— ◆ Jeff Terpstra, North Dakota State University
- **9:20 a.m.** What Is the Probability of 'Pigging Out'?— Mary Richardson, Grand Valley State University; David Coffey, Grand Valley State University

9:35 a.m.	The Statistical Ecology of Google Whacking-	
	 Woollcott Smith, Temple University 	

- **9:50 a.m.** Statistics before Your Eyes: Photographs of Statistical **Concepts**— Robert Jernigan, American University
- 10:05 a.m. The Flat Earth Guide to Probabilities and Statistics— ✦ John Turner, U.S. Naval Academy

370

MCC-208 A

☆ Methods and Models for Genomics—Contributed

Section on Statistical Computing

Chair(s): Patrick Gaffney, Imclone Systems

- 8:35 a.m. Application of a Hidden Markov Model To Calculate the Probability of Ancestral Origin of Partially Informative Markers— Stephen Kachman, University of Nebraska
- Likelihood-based Inference for Multicolor Optical 8:50 a.m. **Mapping Data**— Liping Tong, University of Washington; Mary Sara McPeek, The University of Chicago; Laurens Mets, The University of Chicago
- Bioinformatics Tools for Multivariate u-Statistics Applied 9:05 a.m. to Screening for Genetic Risk Factors of Cardiovascular
- Model Search in Highly Dimensional Constrained 9:20 a.m. Graphical Models with Application to Protein Backbone Vitek, Purdue University
- Matrix Reduction Information Measures for Microarray 9:35 a.m. Gene Expression and Other Applications — + Ehsan Soofi, University of Wisconsin, Milwaukee; Nader Ebrahimi, Northern Illinois University; Joseph J. Retzer, Maritz Research

9:50 a.m. Floor Discussion

Special Presentation 10:30 a.m.-12:20 p.m.

371

MCC-200 ABC

Late-breaking Session 2: The COX-2 Inhibitors Story: What Do (Should) We Know and When Do (Should) We Know It-and What Should We Do about It?

The ASA, ENAR, IMS, SSC, WNAR, Biopharmaceutical Section, Biometrics Section, Section on Risk Analysis,

Organizer(s): Susan Ellenberg, University of Pennsylvania

Chair(s): Susan Ellenberg, University of Pennsylvania

- **10:35 a.m.** A Metaanalysis of Effects of COX-2 Inhibitors— ✤ Patricia Kearney, University of Oxford
- **11:05 a.m.** Chronology of Clinically Important Cardiovascular (CV) Event Data in the Rofecoxib (VIOXX) Development Program—◆ Raymond Bain, Merck & Co., Inc.

- 11:35 a.m. Disc: Stephen J.W. Evans, London School of Hygiene and **Tropical Medicine**
- **11:50 a.m.** Disc: Robert O'Neill, U.S. Food and Drug Administration
- 12:05 p.m. Floor Discussion

Invited Sessions 10:30 a.m.-12:20 p.m.

372

MCC-200 DE

★ Noether Award Invited Session—Invited

Noether Award Committee

- 10:35 a.m. All Statistical Methods. Confidence Quantiles— Emanuel Parzen, Texas A&M University
- Claeskens, Katholieke Universiteit Leuven
- 12:05 p.m. Floor Discussion

373

MCC-205 A

Dealing with Bias in Observational Studies in the Health Sciences—Invited

Section on Statistics in Epidemiology, Section on **Health Policy Statistics, WNAR**

Organizer(s): Sander Greenland, University of California, Los Angeles

- 10:35 a.m. Extending Likelihood-based Algorithms and Inference to Nonidentified Bias Models— + Sander Greenland, University of California, Los Angeles
- 11:00 a.m. A Counterfactual Approach to Sensitivity Analysis for Unmeasured Confounding and Selection Bias-✤ Miguel A. Hernán, Harvard School of Public Health
- 11:25 a.m. Monte Carlo Correction for Misclassification with Imperfect Internal Validation Data— Timothy L. Lash, Boston University
- **11:50 a.m.** Disc: Paul Gustafson, University of British Columbia
- 12:15 p.m. Floor Discussion

374

MCC-102 C

* Statistics and Machine Learning—Invited

International Indian Statistical Association

Organizer(s): Malay Ghosh, University of Florida

Chair(s): Debashis Ghosh, University of Michigan

- 10:35 a.m. A New Multiclass Generalization of AdaBoost— ✤ Ji Zhu, University of Michigan
- 11:00 a.m. Support Vector Machine: Its Strength, Limitation, and Improvement— Yoonkyung Lee, The Ohio State University

- **11:25 a.m.** Bayesian Variable Selection in Neural Network and Support Vector Machine Models for Classification of Tumors Using Gene Expression Data—◆ Sounak Chakraborty, University of Florida; Malay Ghosh, University of Florida
- **11:50 a.m.** Variable Selection for SVM—◆ Hao H. Zhang, North Carolina State University
- 12:15 p.m. Floor Discussion

375

* ☆ Isotonic Methods in Toxicology and Risk—Invited

Section on Risk Analysis, WNAR, Biometrics Section Organizer(s): Laura H. Gunn, Georgia Southern University

Chair(s): Susan Simmons, University of North Carolina, Wilmington

- 10:35 a.m. A Survival-adjusted Test for Comparing Tumor Incidence Rates Using Historical Control Data— → Gregg E. Dinse, National Institute of Environmental Health Sciences; Shyamal D. Peddada, National Institute of Environmental Health Sciences; Grace E. Kissling, National Institute of Environmental Health Sciences
- 11:00 a.m. Bayesian Methods for Assessing Ordering in Hazard Functions— → Laura H. Gunn, Georgia Southern University; David Dunson, National Institute of Environmental Health Sciences
- 11:25 a.m. Applying Isotonic Regression To Identify the Ideal Recall Rate in Screening Mammography— ← Michael J. Schell, The University of North Carolina at Chapel Hill; William E. Barlow, University of Washington; Bahjat F. Qaqish, The U niversity of North Carolina at Chapel Hill; Bonnie C. Yankaskas, The University of North Carolina at Chapel Hill
- 11:50 a.m. Disc: A. John Bailer, Miami University

12:10 a.m. Floor Discussion

376

MCC-211 C

MCC-213 AB

* Robust Parameter Design: Past, Present, and Future— Invited

Section on Quality and Productivity, Section on Physical and Engineering Sciences

Organizer(s): Timothy J. Robinson, University of Wyoming Chair(s): John Borkowski, Montana State University

- 10:35 a.m. Robust Parameter Design: a Historical Perspective— ◆ Raymond Myers, Virginia Polytechnic Institute and State University

- 12:05 p.m. Floor Discussion

377

Complex Data Structures—Invited

SSC

378

Organizer(s): James Stafford, University of Toronto Chair(s): James Stafford, University of Toronto

10:35 a.m. LAGO: a Computationally Efficient Approach for Statistical Detection—✦ Mu Zhu, University of Waterloo

11:05 a.m. A Likelihood-based Approach— ◆ Jason Loeppky, University of British Columbia; Derek Bingham, Simon Fraser University; William J. Welch, University of British Columbia

- **11:35 a.m.** Extracting Correlation Information from the Gene Ontology Structures—◆ Rafal Kustra, University of Toronto
- 12:05 p.m. Floor Discussion

MCC-200 J

MCC-102 B

☆ Dynamic Treatment Regimes—Invited

ENAR, Biometrics Section

Organizer(s): Susan Murphy, University of Michigan

Chair(s): Susan Murphy, University of Michigan

- 10:35 a.m. Acute HIV Infection and Structured Treatment Interruption: Can Therapy Be Discontinued?—
 ◆ Eric S. Rosenberg, Massachusetts General Hospital/Harvard Medical School
- 11:00 a.m. Adaptive Multicourse Treatment Strategies in Two Oncology Trials— ◆ Peter F. Thall, The University of Texas M. D. Anderson Cancer Center
- **11:25 a.m.** Using Machine Learning to Approximate Dynamic Programming for Large-scale Sequential Decision Problems— Andrew Barto, University of Massachusetts
- 11:50 a.m. Estimating Mean Response as a Function of Treatment Duration, Where Treatment Duration May Be Informativecensored → Anastasios A. Tsiatis, North Carolina State University; Brent Johnson, The University of North Carolina at Chapel Hill

12:15 p.m. Floor Discussion

379

Wald II—Invited

IMS

Organizer(s): David Madigan, Rutgers, The State University of New Jersey

Chair(s): Sunder Sethuraman, Iowa State University

- **10:35 a.m. Large Deviations in Different Contexts** → S.R. Srinivasa Varadhan, New York University
- 12:00 p.m. Floor Discussion

MCC-211 B

380

MCC-102 D

* Accounting for Constraints in Optimization of Survey **Procedures**—Invited

Section on Survey Research Methods

Organizer(s): John L. Eltinge, Bureau of Labor Statistics

Chair(s): Jean D. Opsomer, Iowa State University

- **10:35 a.m.** Handling Program Constraints in the Sample Design for the Commodities and Services Component of the U.S. Consumer Price Index— + Sylvia G. Leaver, Bureau of Labor Statistics: Darin T. Solk, Bureau of Labor Statistics
- 11:00 a.m. Designing and Analyzing Surveys under Severe **Resource Constraints**— Stephen J. Haslett, Massey University
- 11:25 a.m. Sample Design for the FDIC's Asset Loss Reserve Project- David W. Chapman, Federal Deposit Insurance Corporation
- 11:50 a.m. Disc: John L. Eltinge, Bureau of Labor Statistics
- 12:10 p.m. Floor Discussion

381

MCC-103 D

*** Going Beyond ITT: Noncompliance in Randomized Trials**—Invited

General Methodology, WNAR, Biopharmaceutical Section, Biometrics Section

Organizer(s): Michael R. Elliott, University of Pennsylvania

Chair(s): Michael R. Elliott, University of Pennsylvania

10:35 a.m. CATE (Complier Average Treatment Effect) in Trials Involving Two Active Treatments— A Qi Long, University of Michigan; Roderick J. Little, University of Michigan; Xihong Lin, Harvard University

Pick up Wednesday's **JSM Highlights**

for the 2005 Founders Awards **Recipients**

- **11:00 a.m.** Bounds on Causal Effects in Three-arm Trials with **Noncompliance** Jing Cheng, University of Pennsylvania; Dylan Small, The University of Pennsylvania
- 11:25 a.m. Longitudinal Nested Compliance Class Model in the Presence of Time-varying Noncompliance-+ Julia Lin, University of Pennsylvania; Michael R. Elliott, University of Pennsylvania; Thomas T. Have, University of Pennsylvania
- **11:50 a.m.** Causal Effects of Observed Error-prone Exposure Measures in Randomized Clinical Trials— + Els J. Goetghebeur, Ghent University; Stijn Vansteelandt, Ghent Universitv
- 12:15 p.m. Floor Discussion

382

MCC-200 F

* 🛠 Statistical Methods in Environmental Exposure Assessment—Invited

Biometrics Section. Section on Statistics and the Environment, WNAR

Organizer(s): Amy H. Herring, University of North Carolina at Chapel Hill

Chair(s): Michael Pennell, The University of North Carolina at Chapel Hill/NIEHS

- 10:35 a.m. An Overview of Statistical Approaches to Assessing **Chemical Exposures**— Stephen M. Rappaport, The University of North Carolina at Chapel Hill
- **11:00 a.m.** Structural Equation Models in Environmental Epidemiology—→ Esben Budtz-Jorgensen, University of Copenhagen
- 11:25 a.m. Latent Variable Semiparametric Regression Models for Spatial-temporal Modeling of Mobile Source Pollution in the Greater Boston Area— Herent Coull, Harvard School of Public Health; Alexandros Gryparis, Harvard School of Public Health; Joel Schwartz, Harvard School of Public Health; Helen Suh, Harvard School of Public Health
- 11:50 a.m. Bayesian Methods for Characterizing Complex Multivariate Exposures — Amy H. Herring, The University of North Carolina at Chapel Hill
- 12:15 p.m. Floor Discussion

383

MCC-211 A

* 🛠 Statistics for Molecular-level Experiments—Invited

IMS, WNAR, Biometrics Section

Organizer(s): Zhan-Qian J. Lu, National Institute of Standards and Technology

Chair(s): Nell Sedransk, National Institute of Standards and Technology

10:35 a.m. Stochastic Modeling in Single Molecule Biophysics— ✦ Samuel Kou, Harvard University

GENERAL PROGRAM SCHEDULE H-Hilton Minneapolis HY-Hyatt Regency Minneapolis

- **11:25 a.m.** First Entrance of DNA into a Nanopore— Charles Hagwood, National Institute of Standards and Technology; Charles Hagwood, National Institute of Standards and Technology
- **11:50 a.m.** Disc: Kevin Coakley, National Institute of Standards and Technology
- 12:10 p.m. Floor Discussion

Invited Panels 10:30 a.m.-12:20 p.m.

384

MCC-205 D

Career Advice in Statistics Education: a Panel Discussion Including Waller Education Award Winners—Invited

Section on Statistical Education

Organizer(s): Allan J. Rossman, California Polytechnic State University Chair(s): Allan J. Rossman, California Polytechnic State University

- - ✤ John Holcomb, Cleveland State University
 - ✦ Ginger Rowell, Middle Tennessee State University
 - ✤ Thomas Moore, Grinnell College
 - ✦ Jessica Utts, University of California, Davis

12:10 p.m. Floor Discussion

Topic Contributed Sessions 10:30 a.m.-12:20 p.m.

385

MCC-212 AB

* Study Design for Genetic Epidemiology—Topic Contributed

Section on Statistical Consulting

Organizer(s): Stephen Lake, Harvard Medical School

Chair(s): Stephen Lake, Harvard Medical School

- **10:35 a.m.** Study Design Options for Assessing Gene-environment and Gene-gene Interaction → W. James Gauderman, University of Southern California
- **10:55 a.m.** Complex Diseases in Admixed Populations—◆ Hua Tang, Fred Hutchinson Cancer Research Center
- **11:35 a.m.** Estimation of Genetic Effect at a Candidate Gene for Family-based Association Studies— ♦ Mei-Chiung Shih, Harvard School of Public Health; Nan M. Laird, Harvard

School of Public Health; Christoph Lange, Harvard School of Public Health

- **11:55 a.m.** Genomic Screening in Family-based Association Testing—◆ Christoph Lange, Harvard School of Public Health; Kristel Van Steen, Harvard School of Public Health
- 12:15 p.m. Floor Discussion

386

MCC-103 B

** The American Time-use Survey: Findings and Methodological Issues—Topic Contributed

Section on Government Statistics, Social Statistics Section, Section on Survey Research Methods

Organizer(s): Polly Phipps, Bureau of Labor Statistics

Chair(s): Polly Phipps, Bureau of Labor Statistics

- **10:35 a.m.** How Do the Elderly Spend Their Time?— Achel Krantz-Kent, Bureau of Labor Statistics; Jay Stewart, Bureau of Labor Statistics
- **10:55 a.m.** Nonresponse in the American Time-use Survey— ◆ Grace O'Neill, Bureau of Labor Statistics
- 11:15 a.m. Pre-testing Sensitive Questions: Perceived Sensitivity, Comprehension, and Order Effects of Questions about Income and Weight— ✦ Margaret Vernon, Bureau of Labor Statistics
- **11:35 a.m.** The Relation between Response Propensity and Data Quality in the American Time-use Survey—◆ Scott Fricker, Bureau of Labor Statistics
- **11:55 a.m.** Disc: Roger Tourangeau, Joint Program in Survey Methodology
- 12:15 p.m. Floor Discussion

387

MCC-208 B

Section on Bayesian Statistical Science

Organizer(s): Iain Pardoe, University of Oregon

Chair(s): Ben B. Hansen, University of Michigan

10:55 a.m. Strategies for Building and Validating Bayesian Models— Mario Peruggia, The Ohio State University; Ilenia Epifani, Politecnico di Milano; Steven N. MacEachern, The Ohio State University

11:15 a.m. Modeling Dependence in Conjoint Choice Experiments—
 ◆ Steven N. MacEachern, The Ohio State University; Angela Dean, The Ohio State University; Shiling Ruan, The Ohio State University

🖈 Themed Session 🛛 🕷 Applied Session 🔶 Presenter 🛛 MCC-Minneapolis Convention Center 🛛 H-Hilton Minneapolis 🛛 HY-Hyatt Regency Minneapolis

- 11:35 a.m. Bayesian Approaches to Value-added Modeling of Teacher and School Effects— J. R. Lockwood, RAND Corporation; Dan McCaffrey, RAND Corporation; Louis T. Mariano, RAND Corporation
- **11:55 a.m.** Predicting Academy Award Winners Using Discrete Choice Modeling — Iain Pardoe, University of Oregon
- 12:15 p.m. Floor Discussion

388

MCC-208 C

* 🛠 Bayesian Design and Analysis in Medical Devices— **Topic Contributed**

Section on Bavesian Statistical Science.

Biopharmaceutical Section, WNAR, Biometrics Section

Organizer(s): Gregory Campbell, U.S. Food and Drug Administration: David Breiter, Guidant Corporation

Chair(s): Thomas A. Louis, Johns Hopkins University

- 10:35 a.m. Bayesian Experimental Design of Sequential and Nonsequential Medical Device Trials— George G. Woodworth, The University of Iowa; David Breiter, Guidant Corporation; Mah Jeng, Guidant Corporation
- 10:55 a.m. A Bayesian Adaptive Sample Design in Comparing Hazard Rates of Two Therapies— + Feng Tang, Medtronic,

Inc.; Lou Sherfesee, Medtronic, Inc.; Andrew Mugglin, Medtronic, Inc.

- 11:15 a.m. Comparing Several Methods for Estimating Sensitivity and Specificity in Medical Devices — + Wenji Pu, Medtronic, Inc.; Feng Tang, Medtronic, Inc.; Duo Zhou, Medtronic, Inc.
- 11:35 a.m. Bayesian Metaanalysis of Covered Stent and Drug Eluting Stent Trials-+ Yongyi Yu, Boston Scientific Corporation
- 11:55 a.m. Disc: Gregory Campbell, U.S. Food and Drug Administration
- 12:15 p.m. Floor Discussion

389

MCC-200 G

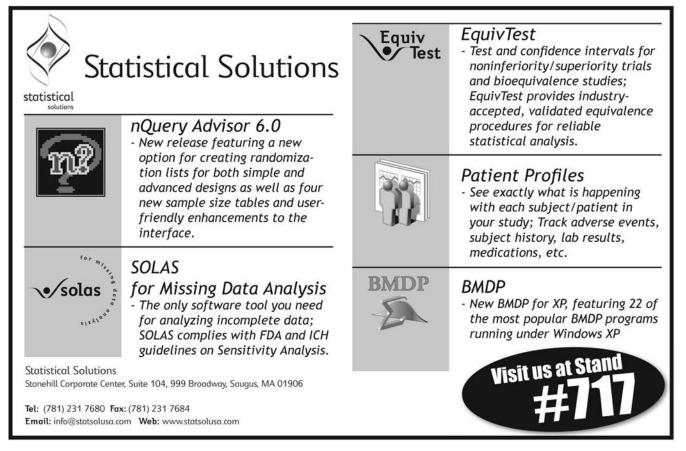
* Multiple Comparisons in Phase II Studies—Topic Contributed

Biopharmaceutical Section, WNAR

Organizer(s): Brian Wiens, Amgen Inc.; Alexei Dmitrienko, Eli Lilly and Company

Chair(s): Brian Wiens, Amgen Inc.

10:35 a.m. The Multistage Fallback Test for Clinical Trials with Multiple Objectives — Alexei Dmitrienko, Eli Lilly and Company; Brian Wiens, Amgen Inc.



- 10:55 a.m. Adaptive Design for Dose-response Studies Using the Partitioning Principle—Jason Hsu, The Ohio State University; Xiang Ling, The Ohio State University
- 11:15 a.m. A Modified Tukey Linear Trend Test in Dose-response Studies— ◆ Chao-Yin Chen, University of Minnesota; Lan Kong, University of Pittsburgh; Huei Wang, Amgen Global Biostatistics; Thomas Liu, Amgen Global Biostatistics; Brian Wiens, Amgen Inc.
- 11:35 a.m. Performance of Some Multiple Testing Procedures To Compare Three Doses of a Test Drug and Placebo—
 ◆ Lan Kong, University of Pittsburgh; Gary G. Koch, The University of North Carolina at Chapel Hill; Thomas Liu, Amgen Global Biostatistics; Huei Wang, Amgen Global Biostatistics
- 11:55 a.m. Multiple Inferences in Early Phase II Clinical Trials: Performance of Exact Methods for Dose Response—
 ◆ Alok Krishen, GlaxoSmithKline; Rafe Donahue, GlaxoSmithKline
- 12:15 p.m. Floor Discussion

390

MCC-201 AB

Biometrics Section, Biopharmaceutical Section, WNAR

Organizer(s): Thomas R. Belin, University of California, Los Angeles Chair(s): Samantha R. Cook, Columbia University

- 10:35 a.m. Addressing Alternative Missing-data Mechanisms in Multivariate Probit Models for Incomplete Ordinal Data → Jun Xing, University of California, Los Angeles; Alan Rong, Amgen Inc.; Thomas R. Belin, University of California, Los Angeles
- 10:55 a.m. A Shared Random-effects Transition Model for Longitudinal Binary Data with Informative Missingness— → Jinhui Li, University of California, Los Angeles; Yingnian Wu, University of California, Los Angeles; Xiaowei Yang, BayesSoft, Inc.
- **11:35 a.m.** Shared Parameter Model with Nonparametric Trajectories—◆ Sarah Ratcliffe, University of Pennsylvania; Wensheng Guo, University of Pennsylvania
- 11:55 a.m. Handling Missing Data by Deleting Completely Observed Records— ← Cuiling Wang, Albert Einstein College of Medicine of Yeshiva University; Myunghee Cho Paik, Columbia University
- 12:15 p.m. Floor Discussion

391

* 🛠 Topics in Causal Inference—Topic Contributed

Biometrics Section, WNAR

Organizer(s): Eva Petkova, Columbia University

Chair(s): Changxuan Mao, University of California, Riverside

- **10:35 a.m.** Explanatory Analyses of Randomized Dose Response Trials with Direct and Indirect Effects—◆ Long-Long Gao, University of Pennsylvania; Marshall M. Joffe, University of Pennsylvania
- **10:55 a.m.** Assessing Potential Mediator Variables via Structural Models—♦ Jeffrey Albert, Case Western Reserve University
- 11:15 a.m. A Formal Approach for Defining and Identifying the Fundamental Effects of Exposures on Disease from Experiments Conducted on Populations of Nonidentical Subjects—◆ Steven Mark, National Cancer Institute
- **11:55 a.m.** Covariate-adjusted Regression via Local Polynomial Modeling— → Danh Nguyen, University of California, Davis
- 12:15 p.m. Floor Discussion

392

MCC-102 E

MCC-202 AB

 ★ Conduct and Analysis of Surveys to Measure HIV, Risk, and Disease—Topic Contributed

Section on Survey Research Methods

Organizer(s): Lillian S. Lin, U.S. Centers for Disease Control and Prevention

Chair(s): Ramses Sadek, U.S. Centers for Disease Control and Prevention

10:35 a.m. Sampling Issues in National HIV Behavioral Surveillance of Injecting Drug Users → Michael Monsour, U.S. Centers for Disease Control and Prevention; Lillian S. Lin, U.S. Centers for Disease Control and Prevention; Myron Katzoff, National Center for Health Statistics; Steven Thompson, Simon Fraser University

10:55 a.m. Constructing a Sampling Frame of HIV Care Facilities for Clinical Surveillance of Persons in Care for HIV Infection in the United States— ◆ Maxine Denniston, U.S. Centers for Disease Control and Prevention; Kathleen Gallagher, U.S. Centers for Disease Control and Prevention; Martin Frankel, Baruch College, CUNY; S. Morton, RAND Corporation; Amy Drake, U.S. Centers for Disease Control and Prevention; Samuel Bozzette, RAND Corporation; Sandra H. Berry, RAND Corporation; Eyasu Teshale, U.S. Centers for Disease Control and Prevention; M. Shapiro, RAND Corporation; Patrick Sullivan, U.S. Centers for Disease Control and Prevention

- **11:15 a.m.** Detecting and Accounting for Clustering in Data from Time-space Sample (TSS) Surveys— + John Karon, **Emergint Corporation**
- 11:35 a.m. Goodness-of-fit and Multilevel Models: Application to Survey Data from the Community Intervention Trial for Youth (CITY) Project— DeMarc Hickson, Emory University; Lance A. Waller, Emory University
- **11:50 a.m.** Disc: Lillian S. Lin, U.S. Centers for Disease Control and Prevention
- 12:05 p.m. Floor Discussion

393

MCC-103 F

* Joint Social, Government Statistics, and Survey **Research Methods Sections Student Competition** Winners—Topic Contributed

Social Statistics Section. Section on Government **Statistics, Section on Survey Research Methods**

Organizer(s): Renee Miller, Energy Information Administration Chair(s): Rachel Harter, NORC at the University of Chicago

- **10:35 a.m.** Design Effects in the Analysis of Longitudinal Survey Data — Marcel de Toledo Vieira, University of Southampton
- **10:50 a.m.** Model-based Estimation in Network Sampling Using Samples Obtained by Subsampling— + Mike Kwanisai, NORC at the University of Chicago
- **11:15 a.m.** Research on Errors Associated with Period Reporters in Retail Trade Estimates— Kelly Dixon, U.S. Census Bureau
- **11:35 a.m.** Bayesian Models To Adjust for Response Bias in Survey Data: an Example in Estimating Rape and Domestic Violence from the NCVS— A Qingzhao Yu, The Ohio State University; Elizabeth A. Stasny, The Ohio State University
- **11:55 a.m.** Imputation of Missing Hourly Pay Data Using Data Augmentation in the Case of Nonignorable Itemnonresponse — + Gabriele Durrant, University of Southampton

12:15 p.m. Floor Discussion

Topic Contributed Panels 10:30 a.m.-12:20 p.m.

394

MCC-208 A

What We've Learned from Computer-based Learning at **Brigham Young University—Topic Contributed**

Section on Statistical Education

Organizer(s): Patti Collings, Brigham Young University Chair(s): Bruce Schaalje, Brigham Young University

- **Panelists:** + Patti Collings, Brigham Young University
 - ✦ Howard Christensen, Brigham Young University
 - ✦ Paul Fields, Brigham Young University
 - Dennis Eggett, Brigham Young University
- 12:15 p.m. Floor Discussion

Regular Contributed Sessions 10:30 a.m.-12:20 p.m.

395

MCC-211 D

Wavelets and Functional Data Analysis—Contributed

Section on Nonparametric Statistics. ENAR. **Biometrics Section**

Chair(s): John R. Dixon, Florida State University

- 10:35 a.m. Jump Reconstruction via Dilation Invariant Denoising-Eric Chicken, Florida State University
- 10:50 a.m. Minimax Estimation of Linear Functionals under Squared Error Loss— Meng Zhao, Clemson University; K. B. Kulasekera, Clemson University
- **11:05 a.m.** Change Point Detection by Unbalance Continuous Wavelet Analysis— + Maarten Jansen, Technische Universiteit Eindhoven
- 11:20 a.m. Wavelet-based Bootstrap for Long Memory Time Series- Priya Kulkarni; David Hinkley, University of California, Santa Barbara
- 11:35 a.m. Jump Detection in Regression Surfaces Using Both First-order and Second-order Derivatives-✤ Jingran Sun, University of Minnesota; Peihua Qiu, University of Minnesota
- **11:50 a.m.** Testing Equality of Curves— Thongfa Zhang, Case Western Reserve University; Jiayang Sun, Case Western Reserve University
- **12:05 p.m.** Diverging Moments, Wavelets, and Nonparametric Tail **Estimation**— Rudolf Riedi, Rice University; Paulo Goncalves, INRIA Rhone-Alpes

396

MCC-208 D

* 🛠 Bayesian Clustering and Classification—Contributed

Section on Bayesian Statistical Science, Social Statistics Section

Chair(s): Fang Yu, University of Connecticut

- 10:35 a.m. Model-based Clustering of Large Datasets Using Bayesian Computational Statistics — + Herbert Hoijtink, Universiteit Utrecht
- 10:50 a.m. Market Segmentation Using Bayesian Model-based **Clustering**— Pascal van Hattum, University Utrecht
- 11:05 a.m. On Population-based Methods of Clustering—+ Gopika Goswami, Harvard University

MCC-200 H

- **11:20 a.m.** A Bayesian Treed Approach To Form Poststrata for Capture-recapture Data—◆ Xinlei Wang, Southern Methodist University; Johan Lim, Texas A&M University; Lynne Stokes, Southern Methodist University
- **11:35 a.m.** A Comparative Evaluation on the Performance of Binary and Multiclass Support Vector Machines in the Analysis and Classification of Remotely Sensed Satellite Data—
 ◆ Sharath Tadepalli, Purdue University
- 11:50 a.m. Discriminant Analysis in Longitudinal Data through a Bayesian Semiparametric Model— → Rolando De la Cruz-Mesia, Pontificia Universidad Catolica de Chile; Fernando A. Quintana, Pontificia Universidad Catolica de Chile; Peter Müller, The University of Texas M. D. Anderson Cancer Center

397

MCC-103 C

* Analysis of Establishment Surveys—Contributed

Section on Government Statistics, Section on Survey Research Methods

Chair(s): Kathy Downey, Bureau of Labor Statistics

- 10:35 a.m. Historical Reconstruction of Employment Time Series for Metropolitan Areas in the Current Employment Statistics Program— Brian Dahlin, Bureau of Labor Statistics; Molly Garber, Bureau of Labor Statistics
- 10:50 a.m. Developing Annual Estimates of Hires and Separations—
 ◆ Brady Stephens, Bureau of Labor Statistics; Kim Riley, Bureau of Labor Statistics
- **11:20 a.m.** Data Modeling for a Simulation Study of the Quarterly Financial Report Estimator—◆ Donald M. Luery, U.S. Census Bureau
- 11:35 a.m. From Lab to Market: Understanding the Role of Mergers, Acquisitions, and Technology Transfer in the Innovation Process—◆ Gary Anderson, National Institute of Standards and Technology
- 11:50 a.m. Federal Funding of High-risk Research and Development: Findings from Multiple Award Competitions of the Advanced Technology Program— ◆ Stephen Campbell, National Institute of Standards and Technology; Andrew Wang, National Institute of Standards and Technology
- **12:05 p.m.** Generalized Variance Estimation for Business Surveys— → James Chipperfield, Australian Bureau of Statistics

398

****** Power, Selection Bias, Type I Error, and Measurement Error—Contributed

Biopharmaceutical Section, WNAR

Chair(s): Hongwei Wang, Merck & Co., Inc.

- **10:35 a.m.** Trials in Trials: Sample Size Planning—◆ Sue-Jane Wang, U.S. Food and Drug Administration; Hsien-Ming (James) Hung, U.S. Food and Drug Administration
- 10:50 a.m. A Mixed Nash Equilibrium Procedure for Minimizing Selection Bias in Clinical Trials—◆ William Grant, Duke University; Kevin Anstrom, Duke University; David Crosslin, Duke University; Kevin Schulman, Duke University
- 11:05 a.m. Addressing the Type I Error Inflation Problem in Cumulative Metaanalysis— → Mingxiu Hu, Pfizer, Inc.; K. Gordon Lan, Sanofi-Aventis; Joseph Cappelleri, Pfizer, Inc.
- **11:20 a.m.** A Directional Error Study of Two-sided Multiple Comparison Procedure— → Tianhui Zhou, Temple University; Sanat K. Sarkar, Temple University
- 11:35 a.m. An Alternative Weight Approach for the Least Squares Means—◆ Larry Ma, Merck & Co., Inc.; Anthony Rodgers, Merck & Co., Inc.
- 12:05 p.m. Evaluating the Sample Invariance Property of the Standard Error of Measurement—→ Samiran Ghosh, University of Connecticut; Joseph Cappelleri, Pfizer, Inc.; Andrew Bushmakin, Pfizer, Inc.; William R. Lenderking, Pfizer, Inc.

399

MCC-205 C

Seasonality and Time Series—Contributed Business and Economics Statistics Section

- Chair(s): Brian McCall, University of Minnesota
- 10:35 a.m. Comparing the Automatic ARIMA Model Selection Procedures of X-12-ARIMA Versions 0.2 and 0.3—
 ◆ Ayonda Dent, U.S. Census Bureau; Kathleen M. McDonald-Johnson, U.S. Census Bureau; Catherine H. Hood, U.S. Census Bureau; Roxanne Feldpausch, U.S. Census Bureau
- 10:50 a.m. Experiences with Indirect Seasonal Adjustment—
 ◆ Kathleen M. McDonald-Johnson, U.S. Census Bureau; Catherine H. Hood, U.S. Census Bureau; Roxanne Feldpausch, U.S. Census Bureau
- **11:05 a.m.** Statistical Properties of Signal Extraction Diagnostics— ◆ Tucker McElroy, U.S. Census Bureau

- 11:35 a.m. Model-based Analysis of Seasonal Heteroskedasticity in Census Bureau Construction Time Series — + Thomas M. Trimbur, U.S. Census Bureau
- 11:50 a.m. Issues in Estimating Easter Regressors Using regARIMA Models with X-12-ARIMA-+ Brian C. Monsell, U.S. Census Bureau; David Findley, U.S. Census Bureau; Kellie Wills, Corporate Executive Board
- 12:05 p.m. Floor Discussion

400

MCC-200 I

* Modeling Strategies to Accommodate Longitudinal/ **Spatial Correlations—Contributed**

ENAR. Section on Statistics in Epidemiology. WNAR. **Biometrics Section**

Chair(s): Erning Li, Texas A&M University

- 10:35 a.m. Seminonparametric Mixed Models for Longitudinal Data— Guei-Feng Tsai, Oregon State University; Annie Qu, Oregon State University
- 10:50 a.m. Nonparametric Correlation Estimation in Colon **Carcinogenesis**— • Yehua Li, Texas A&M University; Naisyin Wang, Texas A&M University; Raymond J. Carroll, Texas A&M University
- 11:05 a.m. Adjusted Quasi-least Squares for Analysis of Correlated Wenguang Sun, University of Pennsylvania
- **11:20 a.m.** A Continuous-time Markov Chain Approach to Data Analysis on Longitudinal Categorical Outcome-♦ Wenyaw Chan, The University of Texas Health Science Center at Houston; Yen-Peng Li, The University of Texas Health Science Center at Houston
- 11:35 a.m. Spatio-temporal Analysis of Emergency Room Visits for Ischemic Heart Disease in NSW, Australia — + Subharup Guha, Harvard School of Public Health; Louise Ryan, Harvard Universitv
- **11:50 a.m.** Defining a Reproducibility Statistic as a Function of a Continuous Variable in Biomarker Studies— + Irene B. Helenowski, Northwestern University: Edward Vonesh, Baxter Healthcare Corporation; Borko Jovanovic, Northwestern University; Vijayalakshmi Ananthanarayanan, Northwestern University; Peter H. Gann, Northwestern University
- 12:05 p.m. Floor Discussion

Photo Credits:

Waterfront photo on page 39 courtesy of the Minnesota Office of Tourism. Convention Center and sculpture garden photos on pages 1, 1 5, and 39 are courtesy of Colby Johnson, The American Statistical Association. All additional location photos are courtesy of The Greater Minneapolis Convention Center & Visitors Association. JSM 2004 Photos provided by Eric Sampson and Michael Campanile, The American Statistical Association.

401

Distributional Approximations—Contributed

General Methodology, IMS

Chair(s): Bo Yang, Schering-Plough

- **10:35 a.m.** A Halfgraph Depth for Functional Data— Sara Lopez-Pintado, Universidad Carlos III de Madrid; Juan Romo, Universidad Carlos III de Madrid
- **10:50 a.m.** Inversion Formulas of the Univariate C-characteristic Function and Their Applications— Thomas J. Jiang, National Chengchi University; Kun-Lin Kuo, National Chengchi University
- **11:05 a.m.** Developments in Weak Convergence— John Fresen, University of Limpopo
- **11:20 a.m.** An Iterative Procedure for General Probability Measures To Obtain I-Projections onto Intersections of Convex **Sets**— Haskar Bhattacharya, Southern Illinois University, Carbondale
- **11:35 a.m.** Simulation as an Alternative to the Delta Method— Patrick B. Johnston, Abt Associates, Inc.
- **11:50 a.m.** Improving the Delta Method for Nonlinear Functions— ✦ Paul Duty, University of Missouri, Columbia; Nancy Flournoy, University of Missouri, Columbia
- **12:05 p.m.** Nonstandard Asymptotics for Quantile Regression— Chuan Goh, University of Toronto

402

MCC-209 AB

MCC-103 E

Process Performance and Control—Contributed

Section on Physical and Engineering Sciences, Section on Quality and Productivity

Chair(s): Derek Bingham, Simon Fraser University

- 10:35 a.m. Lab Evaluation of Fiber Optic EFPI Sensors for Extreme **Environment Tests**— David Banaszak, Air Force Research Laboratory; Larry O. Kretz, Air Force Research Laboratory
- 10:50 a.m. Robust Parameter Design with Feedback Control— Tirthankar Dasgupta, Georgia Institute of Technology; Jeff Wu, Georgia Institute of Technology
- **11:05 a.m.** A New Nuclear Material Safeguard Method Based on **Fractal Dimension**— David Booth, Kent State University; Stephane Booth, Kent State University
- **11:20 a.m.** Integration of Multivariate Statistics and Design of Experiments To Identify Critical Process Variables for Pharmaceutical Process Analytical Technology (PAT) Applications — + Huiguan Wu, U.S. Food and Drug Administration; Ajaz S. Hussain, Office of Pharmaceutical Science
- **11:35 a.m.** Two Designs for Weak Quantum State Discrimination— Michael Frey, Bucknell University

🖈 Themed Session 🛭 🕷 Applied Session 🔶 Presenter 🛛 MCC-Minneapolis Convention Center 🛛 H-Hilton Minneapolis 🛛 HY-Hyatt Regency Minneapolis

- **11:50 a.m.** Optimal Estimation of Variance from Uniformly-spaced Data—◆ Thomas Bzik, Air Products and Chemicals
- 12:05 p.m. Floor Discussion

403

MCC-210 AB

Spatial and Spatio-temporal Modeling—Contributed

Section on Statistics and the Environment, ENAR, WNAR, Biometrics Section

Chair(s): Matthew Bognar, The University of Iowa

- 10:35 a.m. Assessing Spatial Point Process Models Using Weighted K-functions: Analysis of California Earthquakes—
 ♦ Alejandro Veen, University of California, Los Angeles; Frederic Paik Schoenberg, University of California, Los Angeles
- 11:05 a.m. Detecting Spatial Clustering in Matched-case Control Studies— ◆ Andrea Cook, Harvard School of Public Health; Yi Li, Dana-Farber Cancer Institute, Harvard School of Public Health
- 11:20 a.m. The Contest between MLE, GMM, and Subsampling for Huge Spatial Autoregressive Models— → Janette Walde, University of Innsbruck; Mario Larch, University of Innsbruck; Gottfried Tappeiner, University of Innsbruck
- 11:50 a.m. Calibration of Texas Radar Rainfall Estimates by Rain Gauge Data— → Bo Li, Texas A&M University; Michael Sherman, Texas A&M University; Raymond J. Carroll, Texas A&M University; Marian Eriksson, Texas A&M University; Raghavan Srinivasan, Texas A&M University
- 12:05 p.m. Testing and Modeling Lack of Symmetry in Spatialtemporal Processes— ◆ Man Sik Park, North Carolina State University; Montserrat Fuentes, North Carolina State University

404

MCC-205 B

Bayesian Approaches to Epidemiologic Data Analysis— Contributed

Section on Statistics in Epidemiology, Section on Bayesian Statistical Science, WNAR

Chair(s): Andrew Hill, Emory University

10:35 a.m. Methodological Issues in Modeling of Mental Functioning in the Australian Longitudinal Study of Ageing—

 Petra Graham, CSIRO; Louise Ryan, Harvard University; Mary Luszcz, Flinders University School of Psychology; Gary Andrews, University of South Australia

- 10:50 a.m. Bayesian Multistate Growth Processes with Unknown Initiation Times— James Slaughter, The University of North Carolina at Chapel Hill; Amy H. Herring, The University of North Carolina at Chapel Hill
- 11:05 a.m. A Gene-environment Independence in Case-control Study— ↓ Li Zhang, University of Florida; Bhramar Mukherjee, University of Florida; Malay Ghosh, University of Florida; Samiran Sinha, Texas A&M University
- 11:20 a.m. Identification of Treatment Responders in an Interstitial Cystitis Clinical Trial Using a Bayesian Multivariate Growth Curve Mixture Model— ◆ Benjamin Leiby, University of Pennsylvania; Mary Sammel, University of Pennsylvania; Thomas Ten Have, University of Pennsylvania; Kevin Lynch, University of Pennsylvania
- **11:35 a.m.** Semiparametric Classification of Longitudinal Trajectories with Application to Hormone Curves—
 ◆ Jamie Bigelow, National Institute of Environmental Health Sciences; David Dunson, National Institute of Environmental Health Sciences
- 11:50 a.m. Estimation in the Presence of Missing Data: an Application of Bayesian Methods to the Analysis of North Dakota Death Certificate Data— → Betsy L. Cadwell, U.S. Centers for Disease Control and Prevention; Edward F. Tierney, U.S. Centers for Disease Control and Prevention; Theodore J. Thompson, U.S. Centers for Disease Control and Prevention; James P. Boyle, U.S. Centers for Disease Control and Prevention

12:05 p.m. Floor Discussion

405

MCC-102 F


*** Telephone Survey Issues—Contributed**

Section on Survey Research Methods, Social Statistics Section

Chair(s): Joe Murphy, RTI International

- **10:35 a.m.** A List-assisted Telephone Sampling: Conjugate Pair Selection—◆ Hee-Choon Shin, NORC at the University of Chicago
- 10:50 a.m. Extensions to the Two-stratum Model for Sampling Rare Subpopulations in Telephone Surveys—William D. Kalsbeek, The University of North Carolina at Chapel Hill;
 ♦ Walter R. Boyle, RTI International
- 11:05 a.m. Optimizing Call Time Lags by Modeling the Probability of Call Outcomes— ◆ Brian Meekins, Bureau of Labor Statistics; Roberta Sangster, Bureau of Labor Statistics; John F. Meekins, Aerospace Corporation
- 11:20 a.m. Compensating for Noncoverage of Nontelephone Households Using the National Health Interview Survey—
 ◆ Karen Davis, National Center for Health Statistics; Meena Khare, National Center for Health Statistics

NEW FROM JOHN WILEY AND SONS



Statistics for Experimenters Design, Innovation, and Discovery, 2nd Edition

George E. P. Box, J. Stuart Hunter, William G. Hunter

Statistics for Experimenters, Second Edition is a complete revision and update of the premier guide and reference for the application of statistical methods as applied to experimental design. The first edition has been a guiding light for engineers, scientists and students for the past thirty years. Building on strength on the first edition, *Statistics for Experimenters, Second Edition* is poised to become the next industry standard.

ISBN: 0-471-71813-0 Pages: 633 (Paper) Price: \$99.95 Date: May 2005

Encyclopedia of Biostatistics 8-Volume Set, 2nd Edition

Peter Armitage, Theodore Colton

The Encyclopedia of Biostatistics, Second Edition comprises over 1300 articles presented in alphabetic sequence across eight volumes. Each contribution has been carefully commissioned, reviewed and cross-referenced. The Second Edition of the Encyclopedia provides a timely expansion and updating of this outstanding body of knowledge.

ISBN: 0-470-84907-X	Intro Price: \$2995 (10/31/05) Thereafter: \$3725
Pages: 6,100 (Paper)	Date: April 2005
Clinical Trials A Methodologic Pers	pective, 2nd Edition
Steven Piantadosi	
ISBN: 0-471-72781-4	Price: \$105.00

Pages: 720 (Paper) Date: J

Date: July 2005

Encyclopedia of Statistical Sciences 2nd Edition, 16-Volume Set

Samuel Kotz, Campbell B. Read, N. Balakrishnan, Brani Vidakovic

This new edition is designed to bring the encyclopedia in line with the latest topics and advances made in statistical science over the past decade—in areas such as computer-intensive statistical methodology, genetics, medicine, the environment, and other applications. Written by over 600 world-renowned experts the entries are self-contained and easily understood by readers with a limited statistical background. Up-to-date bibliographies, thorough cross-referencing and extensive indexing facilitate quick access to specific information and provide an indispensable platform for further study and research.

ISBN: 0-471-15044-4 Intro Price: \$3995 (10/31/05) Thereafter: \$4800 Pages: 10,752 (Paper) Date: October 2005

Bayesian Models for Categorical Data

Peter Congdon

ISBN: 0-470-09237-8 Price: \$115.00 Pages: 446 (Paper) Date: July 2005

Encyclopedia of Actuarial Science, 3-Volume Set

Jozef Teugels, Bjørn Sundt & Contributors

ISBN: 0-471-75497-8 Price: \$1,745.00 Pages: 1,944 (Paper) Date: November 2004

Encyclopedia of Statistics in Behavioral Science

Brian Everitt, David Howell

ISBN: 0-470-86080-4 Intro Price: \$1290 (08/30/05) Thereafter: \$1575 Pages:2,352 (Paper) Date: June 2005

Visit the Wiley Booth #709 for book discounts, sample journals and a <u>FREE</u> gift.



MCC-206 AB

♦ Presenter MCC-Minneapolis Convention Center H-Hilton Minneapolis HY-Hyatt Regency Minneapolis

- 11:35 a.m. Analysis of Behavioral Risk Factor Surveillance System Partial Completes and Terminations—+ Herbert F. Stackhouse, U.S. Centers for Disease Control and Prevention: Ziya Gizlice, North Carolina State Center for Health Statistics; Lina Balluz, U.S. Centers for Disease Control and Prevention
- 11:50 a.m. Assessing Representativeness in RDD Surveys: Coverage and Nonresponse in the Behavioral and Risk Factor Surveillance System — Sowmya R. Rao, Abt Associates, Inc.; Michael W. Link, Centers for Disease Control and Prevention; Michael Battaglia, Abt Associates, Inc.; Martin R. Frankel, Abt Associates, Inc.; Pamela Giambo, Abt Associates, Inc.; Ali H, Mokdad, U.S. Centers for Disease Control and Prevention

12:05 p.m. Floor Discussion

406

MCC-103 A

* Collecting and Reporting Race, Ethnicity, and **Gender**—Contributed

Section on Survey Research Methods. Social Statistics Section

Chair(s): Katie Joseph, George Washington University

- **10:35 a.m.** Race Reporting by Latin American Immigrants in Census 2000- Sharon R. Ennis, U.S. Census Bureau; Jorge del Pinal, U.S. Census Bureau
- 10:50 a.m. Self-reported Race and Ethnicity in School Surveys-✦ James G. Ross, ORC Macro International, Inc.; Ronaldo lachan, ORC Macro International, Inc.; William H. Robb, ORC Macro International, Inc.; Katherine H. Flint, ORC Macro International, Inc.; Alan Bloch, U.S. Centers for Disease Control and Prevention; Pedro J. Saavedra, ORC Macro International, Inc.
- **11:05 a.m.** Processing of Race and Ethnicity in the National Survey on Drug Use and Health— Fric Grau, RTI International; Peilan Martin, RTI International; Peter Frechtel, RTI International; Jeanne Snodgrass, RTI International; Rachel Caspar, RTI International
- **11:20 a.m.** Using Names To Check Accuracy of Race and Gender Coding in NAEP — Jennifer Czuprynski Kali, Westat; James Bethel, Westat; John Burke, Westat; David Morganstein, Westat; Sharon Hirabayashi, Westat
- 11:35 a.m. A Simulation Study of Cell Collapsing in Poststratification — Jav J. Kim. National Center for Health Statistics; Richard L. Valliant, University of Michigan; Linda Tompkins, National Center for Health Statistics
- **11:50 a.m.** Investigating the Role of Hispanic Origin in Estimating the Number of Uninsured— + Sharareh Craig, U.S. Census Bureau: Joanna M. Turner, U.S. Census Bureau

12:05 p.m. Floor Discussion

Speaker Luncheon 12:30 p.m.-1:50 p.m.

407

Section on Health Policy Statistics Speaker Luncheon (fee event)—Luncheons

Section on Health Policy Statistics

Organizer(s): Chris Schmid, Tufts New England Medical Center

WLOO A Miner's Guide to the United States Renal Data System— Robert N. Foley, United States Renal Data System

Roundtable Luncheons 12:30 p.m.-1:50 p.m.

408

MCC-Ballroom B **Biopharmaceutical Section Roundtable Luncheons (fee** event)—Luncheons

Organizer(s): B. Christine Clark, ICON Clinical Research

- WL01 Statistical Issues Related to the FDA Draft Guidance 'The Clinical Evaluation of QT/QTc Interval Prolongation and Proarrythmic Potential for Nonantiarrhythmic Drugs'-Lisa Hickey, Merck Research Laboratories
- WL02 Pharmacogenomics: the Critical Path to Personalized Medical **Products**— Alison Graham, GlaxoSmithKline; Xiaohua Zhang, Merck Research Laboratories: Amber Anderson, GlaxoSmithKline
- Registration of Trials and Reporting of Results: Old Concerns WL03 or New Trends?— C. V. DamarAju, Ortho-McNeil Pharmaceuticals, Johnson & Johnson
- WL04 **Diagnostic Medical Devices**— Lakshmi Vishnuvajjala, U.S. Food and Drug Administration
- Current Issues in the Design and Analysis of Dose-finding WL05 Studies: Multiple-comparison Procedures versus Modeling-✤ Jose Pinheiro, Novartis Pharmaceuticals
- The Biopharmaceutical Section: Learn What It Does, How To WL06 Become Involved, Offer Suggestions on Ways It Can Better Serve Its Members— + Leonard Oppenheimer, Eisai Medical Research
- WL07 Current Thinking on the Use of Bayesian Inference in the Drug-approval Process — Stacy R. Lindborg, Eli Lilly and Company

409

MCC-Ballroom B

Section on Bavesian Statistical Science Roundtable Luncheons (fee event)—Luncheons

Organizer(s): Steven N. MacEachern, The Ohio State University

- WL08 Bayesian Modeling of Spatial and Spatiotemporal Processes— Christopher K, Wikle, University of Missouri, Columbia
- WL09 Bayesian Evaluation of Surrogate Endpoints— + Mary K. Cowles. The University of Iowa

410 **MCC-Ballroom B**

Section on Government Statistics Roundtable Luncheon (fee event)—Luncheons

Organizer(s): Michael P. Cohen, Bureau of Transportation Statistics

WL10 A-76 Competitive Sourcing and Government Statistics— ✦ Arthur Kendall, Social Research Consultants

411

MCC-Ballroom B

Section on Physical and Engineering Sciences Roundtable Luncheons (fee event)—Luncheons

Organizer(s): Thomas Loughin, Kansas State University

- WL11 Surviving in Industry: Advice for Newcomers— Fred Hulting, General Mills, Inc.
- WL12 Designing Real Experiments: Tricks of the Trade—

 George Milliken, Kansas State University

412

MCC-Ballroom B

MCC-Ballroom B

Section on Quality and Productivity Roundtable Luncheon (fee event)—Luncheons

Organizer(s): Martha Gardner, GE Global Research

WL13 Statistical Models for Financial Applications— + Radu Neagu, GE Company

413

Section on Statistical Graphics Roundtable Luncheon (fee event)—Luncheons

Organizer(s): Juergen Symanzik, Utah State University

WL14 Just Because You Can, Doesn't Mean You Should: Better Charts with Excel— Naomi B. Robbins, NBR

414

MCC-Ballroom B

Section on Statistics and the Environment Roundtable Luncheon (fee event)—Luncheons

Organizer(s): Estelle Russek-Cohen, U.S. Food and Drug Administration

WL15 Nearest Neighbor Methods— Ronald E. McRoberts, USDA USDA Forest Service

415

MCC-Ballroom B

Section on Statistics in Epidemiology Roundtable Luncheons (fee event)—Luncheons

Organizer(s): Lisa Sullivan, Boston University

- WL16 Monitoring and Improving the Quality of U.S. Elections— ✦ Arlene Ash, Boston University
- Bridging the Gap: Statisticians Working as Principal WL17 Investigators of Epidemiology Studies— + Lisa Sullivan. Boston University: George Howard, University of Alabama at Birmingham: Kiang Liu, Northeastern University

416

417

418

MCC-Ballroom B

Section on Survey Research Methods Roundtable Luncheons (fee event)—Luncheons

Organizer(s): David R. Judkins, Westat

- WL18 Web-based Surveys: What Do We Know about Data
- WL19 The Transition from Graduate School to a Career in Chicago

MCC-Ballroom B

Social Statistics Section Roundtable Luncheon (fee event)—Luncheons

Organizer(s): Juanita Tamayo Lott, U.S. Census Bureau

WL20 Human Welfare and Population Trends— + Kelvin Pollard, Population Reference Bureau

MCC-Ballroom B

Section on Teaching of Statistics in the Health Sciences **Roundtable Luncheon (fee event)—Luncheons**

Organizer(s): Janet Tooze, Wake Forest University School of Medicine

WL21 Distance Education in Biostatistics— Scott Evans, Harvard University

419

MCC-Ballroom B

Section on Statistical Education Roundtable Luncheons (fee event)—Luncheons

Organizer(s): Paul J. Roback, St. Olaf College

- WL22 Preparing Students To Be Actuaries— A Richard Cleary, Bentley College
- WL23 Using Concept Mapping To Teach Statistics— Arjorie Bond, Monmouth College
- WL24 Integrating Ethics into Statistics Education —

 Mary Gray, American University

GENERAL PROGRAM SCHEDULE H-Hilton Minneapolis HY-Hyatt Regency Minneapolis

420

MCC-Ballroom B

****** Section on Statistics in Defense and National Security

Roundtable Luncheon (fee event)—Luncheons Organizer(s): Wendy Martinez, Office of Naval Research

421 MCC-Ballroom B

Section on Statistical Consulting Roundtable Luncheon (fee event)—Luncheons

Organizer(s): Todd G. Nick, Cincinnati Children's Hospital Medical Center

WL26 Delivering Client-focused Results—✦ Karl Heiner, SUNY, New Paltz

422

MCC-Ballroom B

Statistical Society of Canada Rountable Luncheons (fee event)—Luncheons

Organizer(s): Georgia R. Roberts, Statistics Canada

- WL27 Structural Equation Modeling: Where Do We Go from Here?—◆ David Binder
- WL28 The Canadian Model for Accreditation of Professional Statisticians—↓ Judy-Anne Chapman, Statistical Society of Canada

Invited Sessions 2:00 p.m.-3:50 p.m.

423

MCC-200 DE

Joseph Fleiss Memorial Session—Invited

Memorial, Biometrics Section, ENAR, WNAR

Organizer(s): Emilia Bagiella, Columbia University

Chair(s): Emilia Bagiella, Columbia University

- 2:05 p.m. Building on SMRP—+ Bruce Levin, Columbia University
- 2:35 p.m. Reliability as a Statistical Topic: the Impact of Joseph L. Fleiss on Studies of Medical and Psychiatric Diagnosis—◆ Patrick E. Shrout, New York University
- **3:35 p.m.** Floor Discussion

424

MCC-208 D

Modeling Abundance and Occurrence of Plants and Animals—Invited

Section on Statistics and the Environment, WNAR Organizer(s): Andy Royle, U.S. Geological Survey Chair(s): Jay Ver Hoef, Alaska Department of Fish and Game

- 2:30 p.m. Improving Removal-based Estimates of Local Abundance in a Metapopulation of Endangered Fishes—
 ◆ Robert M. Dorazio, U.S. Geological Survey; Howard L. Jelks, U.S. Geological Survey; Frank Jordan, Loyola University New Orleans
- 2:55 p.m. Hierarchical Bayesian Matrix Models for Describing the Spatio-temporal Population Dynamics of Invasive Species—◆ Mevin B. Hooten, University of Missouri, Columbia; Christopher K. Wikle, University of Missouri, Columbia
- **3:20 p.m.** Bayesian Estimation of Wildlife Population Sizes Using Noninformative Priors— → Chong Z. He, University of Missouri, Columbia; Xiaoyin Wang, Towson University
- 3:45 p.m. Floor Discussion

425

426

MCC-213 AB

EM Algorithm: Upgrading the Imputation Work Horse for Modern-day Computational Statistics Applications— Invited

Section on Statistical Computing

Organizer(s): Richard Levine, San Diego State University

Chair(s): Richard Levine, San Diego State University

- 2:05 p.m. Aitken and Step-lengthening Methods for EM-→ Tim C. Hesterberg, Insightful Corp.
- 3:05 p.m. EM as a Unifying Approach for Incomplete Data Structures—✦ Robert Shumway, University of California, Davis
- 3:35 p.m. Floor Discussion

MCC-200 J

JASA Applications and Case Studies Invited Paper Session—Invited

JASA, Applications and Case Studies Organizer(s): Mark S. Kaiser, Iowa State University Chair(s): Mark S. Kaiser, Iowa State University

- 2:05 p.m. Hidden Markov Models for Microarray Time-course Data in Multiple Biological Conditions—Ming Yuan, Georgia Institute of Technology; ◆ Christina Kendziorski, University of Wisconsin, Madison
- 2:40 p.m. Disc: Hongzhe Li, University of California, Davis
- **2:55 p.m.** Disc: John Storey, University of Washington

Themed Session 🛛 ** Applied Session 🔶 Presenter

3:10 p.m. Disc: Dan Nettleton, Iowa State University

3:35 p.m. Floor Discussion

WNAR, ENAR, Section on Statistics and the Environment, Biometrics Section

Organizer(s): Timothy G. Gregoire, Yale University

Chair(s): Timothy G. Gregoire, Yale University

- 2:35 p.m. Stratified Estimation for Forest Inventory Applications Using Satellite Imagery—◆ Ronald E. McRoberts, USDA USDA Forest Service
- 3:05 p.m. Estimation Strategies for Rapid Assessment of Changes in U.S. Forests from Wildfire— → Gretchen Moisen, USDA USDA Forest Service; Mark Finco, USDA USDA Forest Service; Ken Brewer, USDA USDA Forest Service
- 3:35 p.m. Floor Discussion

428

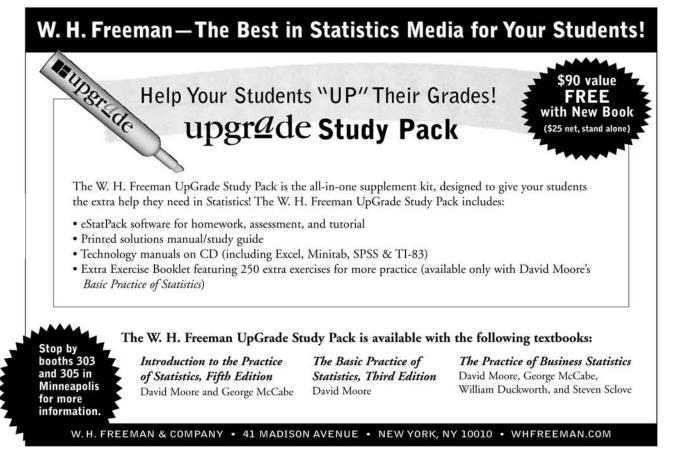
Advances in Nonparametric Econometrics—Invited

MCC-208 C

Business and Economics Statistics Section, Section on Nonparametric Statistics

Organizer(s): Aman Ullah, University of California, Riverside Chair(s): Aman Ullah, University of California, Riverside

- 2:25 p.m. New Grounds for Bandwidth Selection in Kernel Smoothing: the Univariate and Multivariate Cases— ◆ Ibrahim Ahmad, University of Central Florida
- 2:40 p.m. Combined Estimator of Time Series Conditional Hetroskedasticity—✦ Aman Ullah, University of California, Riverside; Santosh Mishra, Oregon State University; Liangjun Su, Peking University
- 3:00 p.m. A Nonparametric Wald Test of General Nonlinear Restrictions—◆ Jeffrey Racine, McMaster University
- 3:20 p.m. Disc: Victoria Zinde-Walsh, McGill University
- 3:40 p.m. Floor Discussion



GENERAL PROGRAM SCHEDULE H-Hilton Minneapolis HY-Hyatt Regency Minneapolis

429

MCC-205 C

***** Distance Learning in the Health Sciences—Invited

Section on Statistical Education, Section on Teaching Statistics in the Health Sciences

Organizer(s): Patrick G. Arbogast, Vanderbilt University Chair(s): Scott Evans, Harvard University

- 2:05 p.m. Basic Biostatistics Online: a Distance Education Success Story—↓ John McGready, Johns Hopkins University
- 2:30 p.m. Distance Learning from the Trenches: Lessons Learned—◆ Carol Bigelow, University of Massachusetts; Penelope Pekow, University of Massachusetts
- 2:55 p.m. Distance Learning in Statistical Training of Health Care Professionals Conducting Research—✦ Robert H. Riffenburgh, Naval Medical Center San Diego
- 3:20 p.m. Floor Discussion
- 430

MCC-211 C

MCC-103 C

$\mbox{$\stackrel{$}{$$$}$}$ Interface between Mathematics and Statistics—Invited

IMS

Organizer(s): André I. Khuri, University of Florida

Chair(s): Ramon Littell, University of Florida

- **2:05 p.m.** A Tutorial on MM Algorithms— Kenneth Lange, University of California, Los Angeles
- 2:55 p.m. Square-root N Consistent and Exhaustive Estimation of Dimension Reduction Space— → Bing Li, The Pennsylvania State University
- 3:20 p.m. Applications of Reproducing Kernel Hilbert Spaces in Statistics—◆ Randall L. Eubank, Texas A&M University
- 3:45 p.m. Floor Discussion

431

* Research Access to Confidential Data for Analysis— Invited

Section on Government Statistics, Social Statistics Section, Section on Statisticians in Defense and National Security, Section on Survey Research Methods

Organizer(s): Steve Cohen, Bureau of Labor Statistics

Chair(s): Jacob Bournazian, Energy Information Administration

- 2:05 p.m. Issues in Designing a Confidentiality-preserving Model Server—→ Philip Steel, U.S. Census Bureau
- **2:30 p.m.** Confidentiality Protection in the U.S. Census Bureau's Quarterly Workforce Indicators— John M. Abowd,

Cornell University/U.S. Census Bureau; Bryce Stephens, University of Maryland/U.S. Census Bureau; Lars Vilhuber, Cornell University

2:55 p.m. Methods of Secure Computation and Data Integration—◆ Jerome Reiter, Duke University

- **3:20 p.m.** Disc: Stephen F. Roehrig, Carnegie Mellon University
- 3:40 p.m. Floor Discussion

432

MCC-208 A

$\$ \Rightarrow Bayesian Methods for Cartographic Problems— Invited

Section on Bayesian Statistical Science, Section on Statistics and the Environment, Section on Statistical Graphics

Organizer(s): Alan E. Gelfand, Duke University

Chair(s): Bradley P. Carlin, University of Minnesota

- 2:05 p.m. Estimating Nonstationary Spatial Covariance Using Deformations— ◆ Peter Guttorp, University of Washington
 2:30 p.m. Gradients Gone Wild— ◆ Alan E. Gelfand, Duke University
- 2:55 p.m. Modeling Map Positional Error To Infer about True Feature Location— ◆ Jarrett J. Barber, Montana State University; Alan E. Gelfand, Duke University
- 3:20 p.m. Disc: Sudipto Banerjee, University of Minnesota
- **3:45 p.m.** Floor Discussion

433

MCC-103 A

* 🛠 Measuring Poverty: New Developments—Invited

Social Statistics Section, Section on Government Statistics, Section on Survey Research Methods Organizer(s): Susan Schechter, Office of Management and Budget Chair(s): Katherine Wallman, Office of Management and Budget

- **2:05 p.m.** NAS Workshop Summary Report— John Iceland, University of Maryland
- 2:30 p.m. Estimating Resources for Poverty Measurement— ◆ Kathleen S. Short, U.S. Census Bureau
- **2:55 p.m.** Developing Poverty Thresholds— Thesia I. Garner, Bureau of Labor Statistics
- 3:20 p.m. Disc: Timothy M. Smeeding, Syracuse University
- **3:40 p.m.** Floor Discussion

434

MCC-200 I

* Feature Extraction in Signals and Images via Nonparametric Methods—Invited

Section on Nonparametric Statistics, Section on Statisticians in Defense and National Security, Section on Statistical Graphics

Organizer(s): Eric Chicken, Florida State University

Chair(s): Eric Chicken, Florida State University

- 2:05 p.m. Statistical Models for Feature Extraction and Matching in Fingerprint Images— Sarat C. Dass, Michigan State University; Arun Ross, West Virginia University; Anil Jain, Michigan State University
- 2:30 p.m. Chirplets: Multiscale Detection and Recovery of Chirps from Very Noisy Data — + Emmanuel J. Candes, California Institute of Technology
- A Bayesian MRF Framework for Labeling Terrain Using 2:55 p.m. Hyperspectral Imaging — + Robert E. Neher, Air Force Institute of Technology; Anuj Srivastava, Florida State University
- 3:20 p.m. Recent Progresses of Multiscale Analysis in Image **Detection**—Xiaoming Huo, Georgia Institute of Technology; Xuelei Ni, Georgia Institute of Technology
- 3:45 p.m. Floor Discussion

435

MCC-209 AB

Understanding—Invited

IMS. Section on Statisticians in Defense and National Security, Section on Statistical Graphics

Organizer(s): Thomas Lee, Colorado State University

Chair(s): Thomas Lee, Colorado State University

- New Asymptotic Results in Multiscale Image Analysis-2:05 p.m. Xiaoming Huo, Georgia Institute of Technology; Xuelei Ni, Georgia Institute of Technology
- Multiscale, Multigranular Image Analysis-2:30 p.m. ✤ Eric Kolaczyk, Boston University; Junchang Ju, Boston University; Sucharita Gopal, Boston University
- 2:55 p.m. A General Cluster Sampling Method for Bayesian Inference — Adrian Barbu, University of California, Los Angeles; Song-Chun Zhu, University of California, Los Angeles
- From Information Scaling of Natural Images to Regimes 3:20 p.m. of Statistical Models — + Yingnian Wu, University of California, Los Angeles; Song-Chun Zhu, University of California, Los Angeles; Cheng-En Guo, University of California, Los Angeles
- 3:45 p.m. Floor Discussion

436

* Statistical Methods for the Analysis of Hormonal Timeseries Data—Invited

MCC-202 AB

Biometrics Section, Section on Statistics in Epidemiology, WNAR

Organizer(s): Timothy D. Johnson, University of Michigan Chair(s): Timothy D. Johnson, University of Michigan

- 2:05 p.m. Functional Mixed Effects Models with Prior Information— ✦ Wensheng Guo, University of Pennsylvania; Li Qin, Fred Hutchinson Cancer Research Center
- **Detecting Pulsatile Hormone Secretions Using Nonlinear** 2:35 p.m. Mixed-effects Partial Spline Models— + Yuedong Wang, University of California, Santa Barbara; Yu-Chieh Yang, National Taichung Institute of Technology; Anna Liu, University of Massachusetts
- Modeling of Hormone Secretion with Marked 3:05 p.m. Nonhomogeneous Poisson Process— Anna Liu, University of Massachusetts; Yuedong Wang, University of California, Santa Barbara
- Floor Discussion 3:35 p.m.

Topic Contributed Sessions 2:00 p.m.-3:50 p.m.

MCC-205 B 437 Multivariate Longitudinal Data—Topic Contributed

Biometrics Section, WNAR

Organizer(s): Geert Verbeke, Katholieke Universiteit Leuven Chair(s): Geert Verbeke, Katholieke Universiteit Leuven

- Using Multivariate Mixed-effects Models To Predict 2:05 p.m. **Prostate Cancer**— + Christopher Morrell, Loyola College in Maryland; Larry J. Brant, National Institute on Aging; Shan Sheng, National Institute on Aging; E. Jeffrey Metter, National Institute on Aging
- Three-mode Models for Multivariate Longitudinal Data 2:25 p.m. of Multiple Groups- Frans J. Oort, University of Amsterdam
- 2:45 p.m. Random-effects Models for Multivariate Repeated **Responses**— Steffen Fieuws, Katholieke Universiteit Leuven; Geert Verbeke, Katholieke Universiteit Leuven
- 3:05 p.m. Analysis of Spatially-correlated Multidimensional Longitudinal Data— + Jason Roy, University of Rochester
- 3:25 p.m. Penalized Likelihood Estimation of a Mixed-effect **Transfer Function Model**— Hizabeth Hansen. The University of Iowa; Kung-Sik Chan, The University of Iowa
- 3:45 p.m. Floor Discussion

NEW FROM SAGE PUBLICATIONS

Cohort Analysis

Second Edition Norval D. Glenn University of Texas at Austin

Cohort Analysis, Second

Edition covers the basics of the cohort approach to studying aging, social, and



cultural change. New to this edition is: a chapter on the analysis of survey data; emphasis on the difference between linear and nonlinear effects; and advice on how to use available data from cohort studies, such as the National Election Studies, the General Social Surveys, and the Census.

Quantitative Applications in the Social Sciences, Vol 5 2005, 72 pages Paperback: \$15.95, ISBN: 0-7619-2215-6

Polytomous Item Response Theory Models



Remo Ostini University of Queensland in Brisbane, Australia Michael L. Nering Measured Progress, Inc.

This book provides a unified, comprehensive introduction to the range of polytomous models available within item response theory (IRT). Practical examples of major models using real data are provided, as is a chapter on choosing an appropriate model.

Quantitative Applications in the Social Sciences, Vol 144 July 2005, 120 pages Paperback: \$15.95, ISBN: 0-7619-3068-X


SAGE Publicat

40 Years 1965–2005

Measurement Error and Research Design

A Practical Approach to the Intangibles of Research Design

Madhu Viswanathan University of Illinois, Urbana-Champaign



"Dr. Viswanathan has made an important contribution to the array of books available on measurement. In his book, he calls the reader's attention to types of errors encountered in measurement, how they are made, and most importantly, how researchers can go about identifying and eliminating them. If you are doing research, whether you are developing measures or using already developed measures, the information in this book will help you to understand how to investigate the limitations of the measures you work with."

—Dennis L. Jackson, University of Windsor 2005, 456 pages Paperback: \$44.95, ISBN: 1-4129-0642-3

Psychological Testing

A Practical Approach to Design and Evaluation


Theresa J.B. Kline University of Calgary

"Kline's book provides a well-

written treatment of the critical issues in designing and evaluating psychometric instruments. This book will be very useful to advanced undergraduate students, graduate students, and researchers."

-Richard Block, Montana State University

2005, 368 pages Hardcover: \$79.95, ISBN: 1-4129-0544-3



438

* Quality Management in Statistical Organizations **II—Topic Contributed**

Section on Quality and Productivity Organizer(s): Eugene Burns, Bureau of Transportation Statistics

Chair(s): Eugene Burns, Bureau of Transportation Statistics

- Avoiding Correlated Observations When Control-2:05 p.m. charting Hierarchically Structured Data—+ Carl Pierchala, National Highway Traffic Safety Administration; Jyoti Surti, National Highway Traffic Safety Administration
- Quality Assurance Efforts for the 2006 Census Test 2:25 p.m. Requirements Management Process-+ Megan C. Sheppard, U.S. Census Bureau; John M. Bushery, U.S. Census Bureau; Jennifer W. Reichert, U.S. Census Bureau
- Survey Quality Self-assessments Thomas Broene, 2:45 p.m. Energy Information Administration
- Internal Quality Audits at the Portuguese National 3:05 p.m. Statistical Institute — Maria João Zilão, Instituto Nacional de Estatístic
- Disc: David Morganstein, Westat 3:25 p.m.
- Floor Discussion 3:45 p.m.

439

MCC-200 G

MCC-200 H

Calibration Issues in Diagnostic Medicine—Topic Contributed

Section on Statistics in Epidemiology, **Biopharmaceutical Section, WNAR**

Organizer(s): Mojtaba Noursalehi, Abbott Laboratories; Estelle Russek-Cohen, U.S. Food and Drug Administration

Chair(s): Kristen Meier, U.S. Food and Drug Administration

- 2:05 p.m. Evaluation of Accuracy and Optimal Cutoff of Diagnostic Devices in the Same Study — Marina Kondratovich, U.S. Food and Drug Administration; Waleed Yousef, U.S. Food and Drug Administration
- Computer Simulation in Medical Diagnostic Assay 2:25 p.m. **Calibration Evaluation**— Ping Shi, Abbott Laboratories
- 2:45 p.m. Parametric and Nonparametric Approaches for Method Comparisons in Diagnostic Devices: Strengths and Weaknesses — May Mo, Abbott Laboratories; Mojtaba Noursalehi, Abbott Laboratories
- Precision and Accuracy of an Analytical Method: 3:05 p.m. Total Error of Measurement— Beimar Iriarte. Abbott Laboratories

Sample Size and Study Design Considerations for 3:25 p.m. Method Comparison Studies Based on Regression Analyses— + Estelle Russek-Cohen, U.S. Food and Drug Administration; Marina Kondratovich, U.S. Food and Drug Administration

3:45 p.m. Floor Discussion

440

MCC-212 AB

* Statistical Methods in Computer Intrusion Detection— **Topic Contributed**

Section on Statisticians in Defense and National Security, Section on Statistical Graphics

Organizer(s): David Marchette, Naval Surface Warfare Center, Dahlgren Division

Chair(s): David Marchette, Naval Surface Warfare Center, Dahlgren Division

- A Nonparametric Multichart CUSUM Test for Rapid 2:05 p.m. Intrusion Detection — Alexander G. Tartakovsky. University of Southern California: Boris Rozovskii, University of Southern California
- A Model of Backscatter as Escher Tessellations-2:25 p.m. ✦ Kendall Giles, Johns Hopkins University: David Marchette, Naval Surface Warfare Center, Dahloren Division: Carev Priebe, Johns Hopkins University
- Application Protocol Recognition in Encrypted Internet 2:45 p.m. **Traffic**— Charles Wright, Johns Hopkins University; Fabian Monrose, Johns Hopkins University; Gerald Masson, Johns Hopkins University
- Visualization Tools for Detecting Network Attacks Using 3:05 p.m. Internet Packet Data— Karen Kafadar, University of Colorado, Denver
- Disc: Edward J. Wegman, George Mason University 3:25 p.m.
- 3:45 p.m. Floor Discussion

441

MCC-208 B

* 🖈 Recent Advances in Event Studies Including **Recurrent Events—Topic Contributed**

Section on Bayesian Statistical Science

Organizer(s): Lynn Kuo, University of Connecticut

Chair(s): Lynn Kuo, University of Connecticut

- **2:05 p.m.** Unified Bayesian Modeling for Survival Data with a Surviving Fraction— Dipak Dey, University of Connecticut
- 2:25 p.m. Sequential Monte Carlo Approach to Dynamic Datadriven Event Reconstruction for Atmospheric Releases-✦ Gardar Johannesson, Lawrence Livermore National Laboratory
- Bayesian Analysis for Studies with Outcome-dependent 2:45 p.m. Clinic Visits— Debajyoti Sinha, Medical University of South

GENERAL PROGRAM SCHEDULE r H-Hilton Minneapolis HY-Hyatt Regency Minneapolis

Medaling Langitudinal and Desurrent Fugat Outcomes

Carolina; Bani Mallick, Texas A&M University; Stuart Lipsitz, Medical University of South Carolina; Duchwan Ryu, Texas A&M University

- **3:25 p.m.** Recurrent Event Modeling and Analysis—◆ Edsel Pena, University of South Carolina; Jun Han, University of South Carolina; Elizabeth Slate, Medical University of South Carolina
- 3:45 p.m. Floor Discussion

442

MCC-103 B

** Distribute Trades Surveys—Sharing Experiences Amongst Countries—Topic Contributed

Section on Government Statistics

Organizer(s): Robert Lussier, Statistics Canada

Chair(s): Robert Lussier, Statistics Canada

- 2:05 p.m. The United Nations' Statistics Division Activities in Distributive Trades Statistics: an Outline—✦ Vladimir Markhonko, United Nations

- 3:05 p.m. Satellite Trade Accounts in France—✦ Odile Bovar, INSEE France
- 3:25 p.m. Disc: Jennifer Ribarsky, Bureau of Economic Analysis
- 3:45 p.m. Floor Discussion

443

MCC-103 F

** Joint Survival and Longitudinal Modeling—Topic Contributed

Section on Health Policy Statistics, Social Statistics Section, WNAR

Organizer(s): Chris Barker, Scios, Inc.

Chair(s): Chris Schmid, Tufts New England Medical Center

- 2:05 p.m. A Nonlinear Latent Process Model for Multivariate Longitudinal Data— → Jeremy Taylor, University of Michigan; Cecile Proust, INSERM, University of Bordeaux 2; Helene Jacqmin-Gadda, INSERM, University of Bordeaux 2
- 2:25 p.m. Estimation for Generalized Linear Models When Covariates Are Random Effects for Longitudinal Data—
 ♦ Erning Li, Texas A&M University; Daowen Zhang, North Carolina State University; Marie Davidian, North Carolina State University

2:45 p.m.	wodeling Longitudinal and Recurrent Event Outcomes	
	with Application — + Elizabeth Slate, Medical University of	
	South Carolina; Edsel Pena, University of South Carolina; Jun	
	Han, University of South Carolina	
3:05 p.m.	Disc: Frank E. Harrell, Jr., Vanderbilt University	
3:25 p.m.	Disc: Kiros Berhane, University of Southern California	
0.45	Fleer Discussion	

3:45 p.m. Floor Discussion

444

MCC-201 AB

$\$ \Rightarrow Design and Analysis Issues in Medical Devices Including Postmarket Surveillance—Topic Contributed

Biopharmaceutical Section, WNAR

Organizer(s): Jeng Mah, Guidant Corporation; Gosford Sawyerr, Medtronic, Inc.

Chair(s): George G. Woodworth, The University of Iowa

- 2:05 p.m. Statistical Design and Analysis with Pharmacogenomic, Drug-diagnostic Codevelopment— → Lakshmi Vishnuvajjala, U.S. Food and Drug Administration; Gene Pennello, U.S. Food and Drug Administration
- **2:25 p.m.** Drugs vs. Diagnostics: Key Concepts, Similarities, and Differences— Mojtaba Noursalehi, Abbott Laboratories
- 2:45 p.m. Statistical Methods in Signaling and Monitoring Medical Device Adverse Reports—◆ Chang Lao, U.S. Food and Drug Administration
- **3:05 p.m.** Design and Analysis of the Postmarket Surveillance Study in Medical Device Industry—✦ Chi-Hong Tseng, New York University
- 3:25 p.m. Disc: Gosford Sawyerr, Medtronic, Inc.
- 3:45 p.m. Floor Discussion

445

MCC-102 D

* Exploring Calibration—Topic Contributed

Section on Survey Research Methods

Organizer(s): Phillip S. Kott, National Agricultural Statistics Service Chair(s): Phillip S. Kott, National Agricultural Statistics Service

- 2:05 p.m. Calibration Estimation Using Empirical Likelihood Ratio in Survey— Jae-kwang Kim, Yonsei University; Tae Hoon Lee, Yonsei University
- 2:25 p.m. Using Equalization Constraints To Find Optimal Calibration Weights—◆ Reid Alan Rottach, U.S. Census Bureau; David Warren Hall, U.S. Census Bureau
- 2:45 p.m. Calibration Adjustments When Not All Targets Can Be Met—Matthew J. Fetter, National Agricultural Statistics Service; ◆ James Gentle, George Mason University; Charles R. Perry, National Agricultural Statistics Service
- **3:05 p.m.** On Nonresponse Adjustment via Calibration— Michael Sverchkov, Bureau of Labor Statistics; Alan Dorfman,

🖈 Themed Session 🛛 🕷 Applied Session 🔶 Presenter 🛛 MCC-Minneapolis Convention Center 🛛 H-Hilton Minneapolis 🛛 HY-Hyatt Regency Minneapolis

Bureau of Labor Statistics; Lawrence R. Ernst, Bureau of Labor Statistics; Thomas Moerhle, Bureau of Labor Statistics; Steven P. Paben, Bureau of Labor Statistics; Chester H. Ponikowski, Bureau of Labor Statistics

- Variance Estimation for Volunteer Panel Web Surveys 3:25 p.m. Using Propensity Score Adjustment and Calibration Adjustment— + Sunghee Lee, University of California, Los Angeles; Richard L. Valliant, University of Michigan
- Floor Discussion 3:45 p.m.

Topic Contributed Panels 2:00 p.m.-3:50 p.m.

446

MCC-205 D

CAUSE Updates on Research, CAUSEweb, and USCOTS— **Topic Contributed**

Section on Statistical Education

Organizer(s): Dennis Pearl, The Ohio State University

Chair(s): Ginger Holmes Rowell, Middle Tennessee State University

- **Panelists:** + Dennis Pearl, The Ohio State University
 - ✤ Joan Garfield, University of Minnesota
 - Deborah Rumsey, The Ohio State University
 - Roger Woodard, North Carolina State University

3:35 p.m. Floor Discussion

Regular Contributed Sessions 2:00 p.m.-3:50 p.m.

447

MCC-102 C

Poisson and Counting Processes and Survival Analysis—Contributed

General Methodology, Biometrics Section

Chair(s): Andrea B. Troxel, University of Pennsylvania

- 2:05 p.m. Monitoring a Continuous Poisson Process Subject to **Change**— Arlo Brown, Niagara University
- Analysis of Interval-censored Survival Data in the 2:20 p.m. Presence of Informative Examination Times Using an **EM Algorithm**— Anjela Tzontcheva, University of Toronto; James Stafford, University of Toronto
- Imputation Methods for Doubly Censored Survival Data 2:35 p.m. with an Interval-censored Covariate — Wei Zhang, The University of Iowa; Ying Zhang, The University of Iowa; Kathryn Chaloner, The University of Iowa
- 2:50 p.m. Semiparametric Transformation Models for Survival Data with a Cure Fraction— Donglin Zeng, The University of North Carolina at Chapel Hill; Guosheng Yin, The University of Texas M. D. Anderson Cancer Center; Joseph G.

Ibrahim, The University of North Carolina at Chapel Hill

- Inference for the Bivariate Positive Stable Frailty 3:05 p.m. **Models**— Madhuja Mallick, Merck Research Laboratories; Nalini Ravishanker, University of Connecticut
- Nonparametric Survival Analysis on Time-dependent 3:20 p.m. Covariate Effects in Case-cohort Sampling Design- Chunfeng Huang, North Dakota State University; Haimeng Zhang, Concordia College
- Regression Analysis of Mean Lifetime: Exploring 3:35 p.m. Nonlinear Relationship with Heteroscedasticity- Linda Sun, Northwestern University; Wenxin Jiang, Northwestern University

448

MCC-102 B

Model Checking and Model Selection—Contributed **General Methodology** Chair(s): Sarah Ratcliffe, University of Pennsylvania 2:05 p.m. Nonconcave Penalized Likelihood with a Diverging Number— Heng Peng, Princeton University

- 2:20 p.m. Variable Selection in Finite Mixture of Regression Models— Abbas Khalili, University of Waterloo; Jiahua Chen, University of Waterloo
- Goodness-of-testing Based on Components of 2:35 p.m. Pearson's Chi-squared Statistic Using Marginal Frequencies of Multinomial Data— + Mark Reiser, Arizona State University; Martin Knott, London School of Economics
- 2:50 p.m. Partial Intrinsic Bayes Factor— + Yongsung Joo, University of Florida; George Casella, University of Florida
- Testing Time-series Linearity: Goodness-of-fit 3:05 p.m. **Approach** •• Nusrat Jahan, James Madison University; Jane Harvill, Mississippi State University
- Floor Discussion 3:20 p.m.

449

MCC-200 F * Bavesian and Adaptive Methods in Clinical Trials—

Contributed

Biopharmaceutical Section, Section on Bayesian Statistical Science, WNAR

Chair(s): Dong Xu, Bristol-Myers Squibb Company

- **2:05 p.m.** Planning from Pilot Study to Confirmatory Trial Using a Bayesian Approach— Hong Amy Xia, Amgen Inc.; Bin Yao, Amgen Inc., Cambridge; Moraye Bear, Amgen Inc.; Alan Forsythe, Amgen Inc.
- Comparison of Exact, Approximate, and Bayesian 2:20 p.m. Tests for Testing the Hypothesis of Efficacy— + Pralay Mukhopadhyay, Bristol-Myers Squibb Company; Roger Berger, Arizona State University; Sujit K. Ghosh, North Carolina State University

GENERAL PROGRAM SCHEDULE H-Hilton Minneapolis HY-Hyatt Regency Minneapolis

Bayesian Hierarchical Modeling of Drug Stability 2:35 p.m.

- Data— Jinglin Zhong, Merck & Co., Inc.; Jie Chen, Merck & Co., Inc.; Lei Nie, University of Maryland Baltimore County
- A Bayesian Test for Binary Outcomes in Fixed-dose 2:50 p.m. Combination Drug Studies— + Melinda Holt, Southeastern Louisiana University; James Stamey, Stephen F. Austin State University; John Seaman, Baylor University; Dean M. Young, Baylor University; Dean M. Young, Baylor University
- 3:05 p.m. Wu, National Institute of Child and Health & Human Development; Aiyi Liu, National Institute of Child and Health & Human Development; Kai F. Yu, National Institute of Child and Health & Human Development; James F. Troendle, National Institute of Child and Health & Human Development
- Floor Discussion 3:20 p.m.

450

MCC-103 D

Sampling and Censoring—Contributed

Section on Nonparametric Statistics. Section on **Survey Research Methods**

Chair(s): Omer Ozturk, The Ohio State University

- Efficient Estimation in Interval-censored Data with 2:05 p.m. **Nonparametric Covariate Effects**— Tingting Yi, Michigan State University
- Shrinkage Nonparametric Estimation of Mean Survival 2:20 p.m. Time from Censored Data— + Mohammad Rahbar, Michigan State University; Alla Sikorskii, Michigan State University; S. Ejaz Ahmed, University of Windsor; Sangchoon Jeon, Michigan State University; Joseph C. Gardiner, Michigan State University
- 2:35 p.m. A Confidence Interval for the Median of a Finite Population under Unequal Probability Sampling: a Model-assisted Approach — Suzanne Dubnicka, Kansas State University
- Judgment Poststratification and Auxiliary Information-2:50 p.m. Xiaobai Li, The Ohio State University; Steven N. MacEachern, The Ohio State University: Elizabeth A. Stasny, The Ohio State University
- 3:05 p.m. Ranked Set Sampling: Improving Estimates Obtained from a Stratified Simple Random Sample-Christopher Sroka, The Ohio State University
- Not Worth the Effort: Balanced Ranked Set Sampling 3:20 p.m. and Random Predictor OLS Regression — + Elizabeth J. Murff, Eastern Washington University; Thomas W. Sager, The University of Texas at Austin
- Rank Set Sampling: Allocation of Sample Units to the 3:35 p.m. Judgment Order Statistics — + Jessica Kohlschmidt, The Ohio State University; Elizabeth A. Stasny, The Ohio State University; Doug Wolfe, The Ohio State University

New Methods in Estimation of Models—Contributed IMS

Chair(s): C. Shane Reese, Brigham Young University

- **2:05 p.m.** Detecting Abrupt Changes in Locally Stationary Time Series— Michael Last, University of California, Davis
- 2:20 p.m. An Application of Empirical Processes to ROC Curve- Costel Chirila, University of Kentucky; Arne Bathke, University of Kentucky; Arnold J. Stromberg, University of Kentucky
- Estimation for the Simple Linear Boolean Model-2:35 p.m. ✦ Catherine Crespi, University of California, Los Angeles; Kenneth Lange, University of California, Los Angeles
- 2:50 p.m. Local Likelihood Estimation of the Intensity Function for Spike Trains Observed on Overlapping, Nonidentical Intervals — Matt Gregas, University of Minnesota
- 3:05 p.m. A Two-step Empirical Likelihood Approach for Combining Sample and Population Data in Regression Estimation — Sanjay Chaudhuri, University of Washington; Mark S. Handcock, University of Washington; Michael S. Rendall, RAND Corporation
- 3:20 p.m. A General Class of Linearly-structured Bivariate Lifetime **Distributions**— Norou Diawara, Auburn University; Mark Carpenter, Auburn University; Yi Han, Auburn University
- Full Likelihood Inference for Exchangeable Poisson 3:35 p.m. **Data**— Sankar Bokka, The University of Mississippi; Hanxiang Peng, The University of Mississippi; LaTonya Garner, The University of Mississippi

MCC-211 D

Experimental Design and Functional Data Analysis— Contributed

IMS

452

451

Chair(s): Nick Hengartner, Los Alamos National Laboratory

- A Geometric Method for Singular C-optimal Designs-2:05 p.m. Shenghua Fan, National University of Singapore; Kathryn Chaloner, The University of Iowa
- p-Optimal Designs for a Linear Log Contrast Model 2:20 p.m. for Experiments with Mixtures— Miao-Kuan Huang, National Sun Yat-sen University; Mong-Na L. Huang, National Sun Yat-sen University
- 2:35 p.m. A-optimal Designs for Weighted Polynomial Regression-✤ Fu-Chuen Chang, National Sun Yat-sen University
- 2:50 p.m. Optimal Designs for Calibrations in Multiresponseunivariate Linear Regression Models—+ Chun-Sui Lin, National Sun Yat-sen University; Mong-Na L. Huang, National Sun Yat-sen University

MCC-210 AB

🖈 Themed Session 🛛 🕷 Applied Session 🔶 Presenter 🛛 MCC-Minneapolis Convention Center 🛛 H-Hilton Minneapolis 🛛 HY-Hyatt Regency Minneapolis

Modeling Computer Experiments with Functional 3:05 p.m. **Response**— The Zhang, The Pennsylvania State University

Curve Forecasting by Functional Autoregression-3:20 p.m. Vladislav Kargin, New York University; Alexei Onatski, Columbia University

3:35 p.m. Floor Discussion

453

MCC-102 E

* Variance Estimation for Surveys II—Contributed

Section on Survey Research Methods, Social Statistics Section

Chair(s): Steve Miller, Bureau of Labor Statistics

- Application of Jackknife Replication Method to Two-2:05 p.m. stage Sample Data with a Large Number of Certainty **PSUs**—◆ Donsig Jang, Mathematica Policy Research, Inc.
- 2:20 p.m. Variance Estimation for Fractionally Imputed Survey Data-+ Arindam Chatterjee, Iowa State University; Wayne A. Fuller, Iowa State University; Jean D. Opsomer, Iowa State University
- A Simulation Study of Three Methods of Variance 2:35 p.m. Estimation with Two-stage Cluster Sampling and Hotdeck Imputation-+ Michael E. Jones, Westat; J. Michael Brick, Westat; Richard L. Valliant, University of Michigan
- Poststratified Estimator and Variance Estimation in 2:50 p.m. Stratified Multistage Cluster Sampling—+ Kyongryun Kim, Texas A&M University; Suojin Wang, Texas A&M University
- Variance Estimation for Systematic Sampling-3:05 p.m. Xiaoxi Li, Iowa State University: Jean D. Opsomer, Iowa State University
- 3:20 p.m. Variance Estimation under Balanced Sampling Plans Excluding Adjacent Units — + James Wright, Bucknell Universitv
- Replicate Control Totals— Varma S. D. S. Nadimpalli, 3:35 p.m. Westat; David R. Judkins, Westat; Samson A. Adeshiyan, U.S. Census Bureau

454

MCC-102 F

* Coverage and Frames for Household Survey— Contributed

Section on Survey Research Methods, Social Statistics Section

Chair(s): Donald Camburn, RTI International

- 2:05 p.m. Enumeration Status of Census 2000 Enumerations Deemed Insufficient Information for Matching and Followup— ← Paul W. Livermore Auer, U.S. Census Bureau
- Complex Sample Design Effects Using the Census 2000 2:20 p.m. A.C.E. Sample and Logistic Regression Modeling-

 Douglas Olson, U.S. Census Bureau; Richard Griffin, U.S. Census Bureau

- Lessons Learned in the 2004 Census Test of Overseas 2:35 p.m. Enumeration— Mary Frances E. Zelenak, U.S. Census Bureau
- 2:50 p.m. Geocoding Procedure To Find Geographic Identifiers in the Housing Component of the Consumer Price Index— John Schilp, Bureau of Labor Statistics
- Evaluating the Frame Development Operation for Group 3:05 p.m. Quarters — Carrae Echols, U.S. Census Bureau
- 3:20 p.m. Simple Approaches to Estimating the Variance of the Propensity Score Weighted Estimator Applied on Volunteer Panel Web Survey Data: a Comparative Study- Annica Isaksson, Statistics Sweden; Sunghee Lee, University of California, Los Angeles

3:35 p.m. Floor Discussion

455

MCC-205 A

Hierarchical and Latent Variable Modeling with Epidemiologic Applications—Contributed

Section on Statistics in Epidemiology, Section on **Bayesian Statistical Science, WNAR**

Chair(s): Renee Moore, Emory University

- 2:05 p.m. Hierarchical Latent Class Model for Evaluating Diagnostic Tests— → Alula Hadgu, U.S. Centers for Disease Control and Prevention; Nandini Dendukuri, McGill University
- Profiling VA Facilities Using Bayesian Hierarchical 2:20 p.m. Models— Chuan Zhou, University of Washington
- 2:35 p.m. Multilevel Flexible Models for Bivariate Longitudinal Data— Nuoo-Ting Molitor, University of Southern California; Kiros Berhane, University of Southern California
- The Multilevel Hierarchical Random Effect Models: What 2:50 p.m. Do We Gain by Accounting for More Levels?— An-Lin Cheng, Yale University; Haigun Lin, Yale University
- Comparison of PQL and Laplace 6 Estimates of 3:05 p.m. Hierarchical Generalized Linear Models When Comparing Groups of Small Incident Rates in Cluster-Randomized Trials— → Rafael Diaz, University of California, Davis
- A Composite Clustering Model for Space-time Disease 3:20 p.m. **Counts**— Ping Yan, University of Wisconsin, Madison; Murray K. Clayton, University of Wisconsin, Madison

Floor Discussion 3:35 p.m.

GENERAL PROGRAM SCHEDULE H-Hilton Minneapolis HY-Hyatt Regency Minneapolis

🖈 Themed Session 🛛 🏶 Applied Session 🔶 Presenter 🛛 MCC-Minneapolis Convention Center

456

MCC-103 E

Statistics in Basketball, Baseball, Football, Hockey, and Golf—Contributed

Section on Statistics in Sports, Section on Statistical Education

Chair(s): Michael Anderson, IBM

- 2:05 p.m. On Successive Proportions of Binary Sequences— ◆ Laurence D. Robinson, Ohio Northern University; Mihai Caragiu, Ohio Northern University
- **2:20 p.m.** A Spatial Analysis of Basketball Shot Chart Data—
 ◆ Brian Reich, University of Minnesota; Bradley P. Carlin, University of Minnesota; James Hodges, University of Minnesota; Adam Reich, University of Minnesota
- 2:35 p.m. Who Controls the Plate?—◆ Ben Alamar, University of California at San Francisco; Gabriel Desjardins, Avnera Corporation
- 2:50 p.m. Some Properties of Playoff Systems for NCAA I-A Football—◆ David Annis, Naval Postgraduate School; Samuel Wu, University of Florida
- 3:05 p.m. Position and Location in Ice Hockey Using a Markov Chain Model—✦ Andrew Thomas, Harvard University
- 3:20 p.m. The Importance of Individual Golf Skills and How These Change with Innovations in Technology—◆ Erik Heiny, University of Northern Colorado
- 3:35 p.m. Floor Discussion

457

MCC-211 A

Reliability and Survival Modeling—Contributed

Section on Physical and Engineering Sciences, Section on Quality and Productivity

Chair(s): Vivek Ajmani, General Mills, Inc.

- 2:20 p.m. The Performance of Hazard Plotting in Estimating the Parameters of a Weibull Life Distribution in the Presence of an Independent Competing Weibull Failure Mode— → John I. McCool, Pennsylvania State Great Valley; Edward Romanowski, QVC, Inc.
- 2:50 p.m. Bivariate Weibull Reliability/Survival Models—♦ Yi Han, Auburn University; Mark Carpenter, Auburn University; Norou Diawara, Auburn University
- 3:05 p.m. Beta-Weibull Distribution and Its Applications— ◆ Felix Famoye, Central Michigan University; Carl Lee, Central Michigan University

- 3:20 p.m. Generalized Log-logistic Families of Lifetime Distributions— → James Gleaton, University of North Florida; James Lynch, University of South Carolina
- 3:35 p.m. Floor Discussion

458

MCC-211 B

Network Traffic and Datastreams—Contributed Section on Physical and Engineering Sciences, Section on Statisticians in Defense and National

Security, Section on Quality and Productivity

Chair(s): Peter Hovey, University of Dayton

- 2:05 p.m. Waiting Time Distribution of Tandem Queues with Correlated Service Nodes— Alfred Akinsete, Marshall University
- **2:35 p.m.** Statistical Analysis of Equipment Profiles— Theresa Utlaut, Intel Corporation
- 2:50 p.m. Statistical Design and Data Mining for Microsensor Arrays— → Nell Sedransk, National Institute of Standards and Technology; Zhan-Qian J. Lu, National Institute of Standards and Technology
- 3:05 p.m. Statistical Investigation of Chaotic Datastreams Using a Haar Wavelet Transform—✦ Carolyn Morgan, Hampton University; Morris H. Morgan, III, Hampton University
- **3:20 p.m.** Statistical Analysis of Star Data— John Rigsby, Naval Surface Warfare Center, Dahlgren Division; Yasmin Said, George Mason University
- 3:35 p.m. Floor Discussion

Invited Sessions 4:00 p.m.-5:50 p.m.

459

MCC-Ballroom A

COPSS Awards and Fisher Lecture Session—Invited

Committee of Presidents of Statistics Societies (COPSS), The ASA, ENAR, IMS, SSC, WNAR, Biometrics Section

Chair(s): Linda J. Young, University of Florida

- **4:00 p.m.** Presentation of Awards— ↓ Linda J. Young, University of Florida
- **4:20 p.m.** Dimension Reduction in Regression—◆ R. D. Cook, University of Minnesota
- 5:30 p.m. Floor Discussion

"If you want me to switch stat packages, you better have a good reason."

How about six?

- Time is money, especially when it's yours. STATGRAPHICS' intuitive interface and dynamic data handling dramatically cut your analysis time.
- Graphs shouldn't be an afterthought. Graphs are integral to analysis in STATGRAPHICS, providing insights that can't be gained from tabular displays.
- 3. Knowledge is power, but only when it's shared. StatReporter[™] makes it easy to copy results to other applications, or disseminate them in RTF or HTML files.
- Statistics doesn't have to be a foreign language. StatAdvisor[™] provides clear, concise commentary on statistical output, framing the significance of your results.
- 5. Most data don't come from a textbook. STATGRAPHICS was designed for use outside the classroom, where data aren't always normal, independent, or free from outliers.
- **6.** Achieving Six Sigma quality requires clarity of vision. For more than 20 years, STATGRAPHICS has focused on translating data into knowledge so you can turn knowledge into continuous improvement.

statgraphics

Find your own reasons with a **FREE** evaluation copy of STATGRAPHICS Centurion XV. Call 1-800-232-STAT or visit www.statgraphics.com. **MCC**-Minneapolis Convention Center

Invited Sessions 8:30 a.m.-10:20 a.m.

THURSDAY, AUGUST 11

Committee/Business Meetings & Other Activities

7:00 a.m.–10:30 a.m. Speaker Work Room	MCC-204 A
7:00 a.m.–10:30 a.m. Speaker Work Room	MCC-204 B
7:00 a.m.–10:30 a.m. Cyber Café and Mes	MCC-Level 1, Registration Lobby sage Center
7:00 a.m.–10:30 a.m. JSM Main Registrati The ASA Communiti Special Assistance a	es Booth
	MCC-Level 1, Registration Lobby Response Meeting (closed) z, Meredith College
7:00 a.m.–10:30 a.m. The ASA Marketplac	MCC-Level 1, Registration Lobby
10:00 a.m.–12:00 p.m. Council of Sections Chair(s): E. Jacquelin Dietz	Debriefing Meeting (closed)
Special Present	ation 8:30 a.m.–10:20 a.m.
460	MCC-L100 G

Introductory Overview Lecture on Objective Bayesian Inference

The ASA, ENAR, IMS, SSC, WNAR, Business and **Economics Statistics Section, Section on Bayesian Statistical Science, Biometrics Section**

Organizer(s): Ming-Hui Chen, University of Connecticut Chair(s): Ming-Hui Chen, University of Connecticut

- 8:35 a.m. **Objective Bayesian Estimation**— James Berger, Duke University
- Objective Bayesian Testing and Model Selection-9:25 a.m. M. J. Bayarri, University of Valencia
- 10:15 a.m. Floor Discussion

461

MCC-L100 E

Frank Proschan Memorial Session—Invited Memorial, Section on Nonparametric Statistics, ENAR

Organizer(s): Nozer D. Singpurwalla, George Washington University Chair(s): Michael Proschan, National Heart, Lung, and Blood Institute

8:35 a.m.	Frank Proschan: Career Highlights— Myles Hollander, Florida State University
8:55 a.m.	 Memories of a Working Friendship with Frank Proschan— ◆ Philip J. Boland, National University of Ireland
9:15 a.m.	Applications of Frank Proschan's Ideas and Methodology to Markov Chains— Mark Brown, City College of New York, CUNY
9:35 a.m.	Proschan and Pittsburgh—Henry W. Block, University of Pittsburgh; ◆ Thomas H. Savits, University of Pittsburgh
9:55 a.m.	Frank Proschan's Contributions to Statistics— ◆ Francisco J. Samaniego, University of California, Davis
10:15 a.m.	Floor Discussion

462

MCC-103 A

IMS, Section on Nonparametric Statistics

Organizer(s): Eric Kolaczyk, Boston University

Chair(s): Eric Kolaczyk, Boston University

- 8:35 a.m. Wavelet-based Volatility Estimation for High-frequency Financial Data— + Yazhen Wang, University of Connecticut
- 9:00 a.m. Wavelet-based Convex Rearrangements in Estimation of Hurst Exponent- Brani Vidakovic, Georgia Institute of Technology
- Wavelet-based Inferences for Long Memory Processes-9:25 a.m. ♦ Peter F. Craigmile, The Ohio State University
- Wavelet-based Estimators of the Hurst Parameter: 9:50 a.m. Statistical Properties and Applications — + Carlos J. Morales, WPI; Eric Kolaczyk, Boston University
- 10:05 a.m. Floor Discussion

463

MCC-L100 A

* Dynamic Allocation of Patients in Clinical Trials-Invited

Biopharmaceutical Section, ENAR, WNAR, Biometrics Section

Organizer(s): Mani Lakshminarayanan, Pfizer, Inc.

Chair(s): Mani Lakshminarayanan, Pfizer, Inc.

8:35 a.m. Adaptive Allocation Methods for Balance of Treatment Assignment— + Susan Ellenberg, University of Pennsylvania

9:05 a.m.	Dynamic Allocation and Randomization — Terry M. Therneau, Mayo Clinic
9:35 a.m.	Disc: Charles Anello, U.S. Food and Drug Administration
9:55 a.m.	Disc: Andrew P. Grieve, Pfizer Central Research

10:15 a.m. Floor Discussion

464

MCC-L100 F

* 🛠 Career Success: Statisticians Collaborating and Thinking beyond Statistics—Invited

Committee on Career Development, Section on Statistical Consulting, Biopharmaceutical Section, Business and Economics Statistics Section, Social Statistics Section

Organizer(s): Janet Myhre, Reed Institute for Decision Science Chair(s): Janet Myhre, Reed Institute for Decision Science

- **8:35 a.m.** The Transition from 'Service' to 'Collaboration' in a Statistical Consulting Environment— Daniel R. Jeske, University of California, Riverside
- 8:55 a.m. Collaborating, Data Analysis, and Science in Statistical Education—◆ Johanna Hardin, Pomona College
- **9:15 a.m.** From Statistician to Involved Colleague— A Matthias Schonlau, RAND Corporation; John Adams, RAND Corporation
- **9:35 a.m.** Disc: Arnold Goodman, UCI Center for Statistical Consulting
- 9:55 a.m. Disc: Lee Wilkinson, Northwestern University
- 10:15 a.m. Floor Discussion



JSM badges and badge holders will be collected for recycling. Please place those you are not reusing in a designated bin at the registration area.

465

Recent Advances of Statistical Methodologies for Assessing the Nonlinear and/or Nonadditive Environmental Effects on Ecological Systems—Invited

Biometrics Section, Section on Statistics and the Environment, WNAR

Organizer(s): Kung-Sik Chan, The University of Iowa

Chair(s): Henghsiu Tsai, Institute of Statistical Science, Academia Sinica

- 8:35 a.m. Nonadditive Environmental Effects in a Large Marine Fish Population— Lorenzo Ciannelli, University of Oslo; Kung-Sik Chan, The University of Iowa; Kevin Bailey, Alaska Fisheries Science Center, NOAA; Nils C. Stenseth, University of Oslo
- **9:00 a.m.** A Survey of Statistical Methods Useful for Exploring and Analyzing Nonlinearity and/or Nonadditivity in Ecological Systems— Kung-Sik Chan, The University of Iowa
- 9:25 a.m. Spatial and Temporal Variability Exert Opposing Effects on Density Dependence in Populations of Large Herbivores— ← Guiming Wang, Colorado State University; Tom Hobbs, Colorado State University; Randall B. Boone, Colorado State University; Andrew W. Illius, University of Edinburgh; Iain J. Gordon, CSIRO; John E. Gross, National Park Service; Kenneth L. Hamlin, Montana Fish, Wildlife, and Parks
- 9:50 a.m. Disc: Nils C. Stenseth, University of Oslo

10:10 a.m. Floor Discussion

466

MCC-209 AB

MCC-200 F

* Statistical Methods and Problems for Electronic Markets—Invited

Business and Economics Statistics Section, Section on Statistics and Marketing

Organizer(s): Wolfgang Jank, University of Maryland Chair(s): Wolfgang Jank, University of Maryland

- **8:35 a.m.** Consumer Surplus in Online Auctions— Ravi Bapna, University of Connecticut
- 9:05 a.m. Sampling eCommerce Data from the Web: Methodological and Practical Issues—✦ Galit Shmueli, University of Maryland; Wolfgang Jank, University of Maryland; Ravi Bapna, University of Connecticut
- **9:35 a.m.** The Bid Arrival Process in Online Auctions— A Ralph P. Russo, The University of Iowa
- 10:05 a.m. Floor Discussion

🖈 Themed Session 🛭 🕷 Applied Session 🔶 Presenter 🛛 MCC-Minneapolis Convention Center 🛛 H-Hilton Minneapolis 🛛 HY-Hyatt Regency Minneapolis

MCC-103 B

467

Causal Inference—Invited

IMS, Section on Bayesian Statistical Science, Business and Economics Statistics Section, Social Statistics Section, Section on Health Policy Statistics, Section on Statistics in Epidemiology, WNAR, Biometrics Section

Organizer(s): Siddhartha Chib, Washington University in St. Louis Chair(s): Ivan Jeliazkov, University of California, Irvine

- **9:05 a.m.** Modeling and Calculating the Effect of Treatment at Baseline from Panel Outcomes—◆ Siddhartha Chib, Washington University in St. Louis
- 10:05 a.m. Floor Discussion

468

MCC-212 AB

Recent Smoothing Procedures for Estimating Discontinuous Curves and Surfaces—Invited

Section on Statistical Computing, Section on Nonparametric Statistics

Organizer(s): Peihua Qiu, University of Minnesota

Chair(s): Peihua Qiu, University of Minnesota

- **8:35 a.m.** Estimation of Discontinuous Curves and Surfaces: Edge-preserving and Smoothing— Irene Gijbels, Catholic University of Louvain
- 9:00 a.m. Testing for Parameter Changes at Unknown Times in a Stochastic Regression Framework—◆ Venkata K. Jandhyala, Washington State University
- **9:25 a.m.** Spatially Adaptive Smoothing: a Propagation-separation Approach for Imaging Problems— Joerg Polzehl, WIAS; Vladimir Spokoiny, WIAS
- **9:50 a.m.** Inference of Trends in Time Series—◆ Wei B. Wu, The University of Chicago
- 10:15 a.m. Floor Discussion

469

MCC-205 C

* $rac{}{\sim}$ In Sickness and in Health: Research on Informal Caregiving across the Lifespan—Invited

The Caucus for Women in Statistics, Social Statistics Section, ENAR, Committee on Women in Statistics, Biometrics Section

Organizer(s): Julia Bienias, Rush University Medical Center

Chair(s): Christina M. Gullion, Kaiser Permanente

- 8:35 a.m. Informal Caregiving for the Elderly: Current Research Findings and Future Directions—✦ Judith J. McCann, Rush University Medical Center
- 9:00 a.m. Multidimensional Aspects Related to Caregiving Experience— → Chih-Hung Chang, Northwestern University; Linda L. Emanuel, Northwestern University
- 9:50 a.m. Disc: Mari Palta, University of Wisconsin, Madison
- 10:10 a.m. Floor Discussion

470

MCC-200 ABC

$\$ \Rightarrow Novel Statistical Genetics Methods That Integrate Genomic and Post-genomic Data—Invited

WNAR, ENAR, Biopharmaceutical Section, Biometrics Section

Organizer(s): Steve Horvath, University of California, Los Angeles Chair(s): Jun Dong, University of California, Los Angeles

- **8:35 a.m.** Complex Systems To Understand Complex Traits: beyond the Petri Dish— Fric E. Schadt, Rosetta Inpharmatics
- 9:05 a.m. Statistical Methods for Constructing Weighted Gene Coexpression Networks: Applications to Identifying Complex Disease Genes in Mouse Crosses— ♦ Steve Horvath, University of California, Los Angeles; Bin Zhang, University of California, Los Angeles
- 9:35 a.m. Integrated Statistical Modeling of Gene Expression Data—✦ Hongyu Zhao, Yale University
- 10:05 a.m. Floor Discussion

471

MCC-200 DE

★ Computational Biology—Invited ENAR, WNAR, Biometrics Section

Organizer(s): Jun S. Liu, Harvard University

Chair(s): Jun S. Liu, Harvard University

- 8:35 a.m. Statistical Paradigms for RNA Folding and Applications— ◆ Ye Ding, Wadsworth Center
- 9:00 a.m. Sequential Monte Carlo Methods and Protein Structures— → Rong Chen, University of Illinois, Chicago

- 9:25 a.m. Transcription Regulation Networks— Chiara Sabatti, University of California, Los Angeles
- Statistical Analysis for Transcription Regulatory 9:50 a.m. at Chapel Hill; Jun S. Liu, Harvard University

10:15 a.m. Floor Discussion

472

MCC-103 E

* Multi-block Analysis in Microarrays and Chemometrics—Invited

Section on Physical and Engineering Sciences, WNAR, Section on Quality and Productivity, Biometrics Section

Organizer(s): S. Stanley Young, National Institute of Statistical Sciences

Chair(s): S. Stanley Young, National Institute of Statistical Sciences

- Mining Systems Biology Data— + Raymond L. Lam, 8:35 a.m. Centacor
- 9:00 a.m. PLS, GPA, and Multiblock Analysis Methods-Michel Tenenhaus, HEC School of Management
- Multiblock Relationships in High Dimensions-9:25 a.m. Douglas M. Hawkins, University of Minnesota; Despina Stefan, University of Minnesota
- 9:50 a.m. **Ontology-enhanced Statistical Analysis**— Jiajun Liu, North Carolina State University; Jacqueline M. Hughes-Oliver, North Carolina State University; Alan Menius, GlaxoSmithKline

10:15 a.m. Floor Discussion

Topic Contributed Sessions 8:30 a.m.-10:20 a.m.

473

MCC-200

Brain Image Analysis—Topic Contributed

Biometrics Section, Section on Bayesian Statistical Science, WNAR

Organizer(s): Daniel B. Rowe, Medical College of Wisconsin

Chair(s): Daniel B. Rowe, Medical College of Wisconsin

- An Angular Regression Model for Phase-only fMRI 8:35 a.m. **Data**— Christopher Meller, Medical College of Wisconsin; Daniel B. Rowe, Medical College of Wisconsin
- An Evaluation of Methods for Identifying Regions of 8:55 a.m. Activation in fMRI Analysis— Maya Geliazkova, University of Wisconsin, Milwaukee; Brent Logan, Medical College of Wisconsin
- Spatial-temporal Modeling of Visual Cortex Pathology-9:15 a.m. ✦ Raymond G. Hoffmann, Medical College of Wisconsin; Daniel B. Rowe, Medical College of Wisconsin; Edgar A. Devoe, Medical College of Wisconsin

- 9:35 a.m. Determining Significant Connectivity by 3D Spatiotemporal Wavelet Packet Resampling of Functional **Neuroimaging Data** Rajan Patel, Emory University; F. DuBois Bowman, Emory University
- Maximizing Power with Arterial Spin Labeling fMRI-9:55 a.m. ✦ Jeanette Mumford, University of Michigan; Luis Hernandez-Garcia, University of Michigan; Thomas Nichols, University of Michigan
- 10:15 a.m. Floor Discussion

474

MCC-211 B

* 🖈 Bayesian Phylogenetics—Topic Contributed

Section on Bayesian Statistical Science, ENAR, WNAR, **Biometrics Section**

Organizer(s): Bret Larget, University of Wisconsin, Madison Chair(s): Cecile Ane, University of Wisconsin, Madison

- 8:35 a.m. Detecting Differential Selection on Predefined Groups of **Sequences**— Karin Dorman, Iowa State University; Xun Gu, Iowa State University
- 8:55 a.m. A Bayesian Phylogenetic Method To Identify Multiple **Recombination Events among Recombinant Sequences** with Apparent Similar Mosaic Structure— + Fang Fang, Iowa State University; Karin Dorman, Iowa State University; Marc A. Suchard, University of California, Los Angeles; Vladimir N. Minin, University of California, Los Angeles
- A Bayesian Modeling of AFLP Data and Phylogenetic 9:15 a.m. Inference— Ruiyan Luo, University of Wisconsin, Madison; Bret Larget, University of Wisconsin, Madison
- Resolving Phylogenies for Rapidly Emerging Pathogens 9:35 a.m. with Indel Information — Henjamin Redelings, University of California, Los Angeles; Marc A. Suchard, University of California, Los Angeles

9:55 a.m. Reconstructing Posterior Distributions of a Species Phylogeny Using Estimated Gene Tree Distributions-✦ Liang Liu, The Ohio State University; Dennis Pearl, The Ohio State University

10:15 a.m. Floor Discussion

475

MCC-205 A

* Interesting Methodological Topics Related to Internal **Revenue Service Tax Statistics—Topic Contributed**

Section on Government Statistics Organizer(s): Kevin Cecco, Internal Revenue Service

Chair(s): Lisa Blumerman, U.S. Census Bureau

8:35 a.m. A Cluster Analysis Approach to Describing Tax Return Data—→ Brian Raub, U.S. Internal Revenue Service

GENERAL PROGRAM SCHEDULE **H**-Hilton Minneapolis **H**Y-Hyatt Regency Minneapolis

🖈 Themed Session 🛛 🏶 Applied Session 🔶 Presenter 🛛 MCC-Minneapolis Convention Center

- 8:55 a.m. A Comparison of Income Concepts Across Agencies: IRS, Census, and BLS—◆ Eric Henry, U.S. Internal Revenue Service; Charles Day, U.S. Internal Revenue Service
- **9:15 a.m.** Consider the Source: Differences in Estimates of Income and Wealth from Survey and Tax Data— Barry Johnson, U.S. Internal Revenue Service; Kevin Moore, Federal Reserve Board
- 9:35 a.m. The 1999–2003 Statistics of Income Individual Income Tax Return Edited Panel— → Michael Weber, U.S. Internal Revenue Service; Victoria L. Bryant, U.S. Internal Revenue Service
- 9:55 a.m. Trends in 401(k) and IRA Contribution Activity, 1999– 2002: Results from a Panel of Matched Tax Returns and Information Documents— → Peter Sailer, U.S. Internal Revenue Service; Victoria L. Bryant, U.S. Internal Revenue Service; Sarah A. Holden, Investment Company Institute
- **10:15 a.m.** Floor Discussion

476

MCC-211 A

Section on Bayesian Statistical Science

Organizer(s): Hedibert F. Lopes, The University of Chicago Chair(s): Hedibert F. Lopes, The University of Chicago

- 8:55 a.m. Factor Models with Markov Switching Stochastic Volatility—◆ Carlos M. Carvalho, Duke University; Hedibert F. Lopes, The University of Chicago
- 9:15 a.m. The Importance of Posterior Moments and Parameterization in Bayes Computation—◆ Paul Speckman, University of Missouri, Columbia; Dongchu Sun, University of Missouri, Columbia
- **9:55 a.m.** Sequential Monte Carlo with Lookahead—+ Junni Zhang, Peking University
- **10:15 a.m.** Floor Discussion

477

MCC-200 J

★ ☆ Recent Developments in Microarray—Topic Contributed

Biometrics Section, Section on Bayesian Statistical Science, WNAR

Organizer(s): Adam Olshen, Memorial Sloan-Kettering Cancer Center Chair(s): Yingfu Li, University of Houston, Clear Lake

- 9:15 a.m. Bayes Regression Approach to the Analysis of Array CGH Data— ◆ I-Shou Chang, National Health Research Institutes; Chi-Chung Wen, National Health Research Institutes; Yuh-Jenn Wu, National Health Research Institutes; Shih-Sheng Jiang, National Health Research Institutes; Shu-Chen Liu, National Health Research Institutes; Jyh-Lyh Juang, National Health Research Institutes; Chao A. Hsiung, National Health Research Institutes
- 9:35 a.m. A Local Polynomial Method for Detection of Gene Copy Number Changes in Human Cancer—◆ Lexin Li, University of California, Davis; Hongzhe Li, University of California, Davis
- 9:55 a.m. Crossplatform Comparison of Microarray Gene Expression Intensities → Kellie J. Archer, Virginia Commonwealth University; Daniela Puiu, Virginia Commonwealth University; Catherine I. Dumur, Virginia Commonwealth University

10:15 a.m. Floor Discussion

478 MCC-208 C * Weighting for Nonresponse and Problems—Topic Contributed

Section on Survey Research Methods, Social Statistics Section

Organizer(s): Phillip S. Kott, National Agricultural Statistics Service Chair(s): David R. Judkins, Westat

- 8:35 a.m. Propensity Models versus Weighting Cell Approaches to Nonresponse Adjustment: a Methodological Comparison— → James Chromy, RTI International; Peter Siegel, RTI International; Elizabeth Copello, RTI International
 8:55 a.m. Modeling and Polishing of Nonresponse Propensity— → Hongsheng Hao, Westat; David R. Judkins, Westat
 9:15 a.m. 'No' Is the Easiest Answer: Using Calibration To Assess Nonignorable Nonresponse in the 2002 Census of Agriculture— → Phillip S. Kott, National Agricultural Statistics Service
 9:35 a.m. Using Calibration To Fit Nonresponse and
 - a.m. Using Calibration to Fit Nonresponse and Undercoverage Models— → Theodore Chang, University of Virginia; Phillip S. Kott, National Agricultural Statistics Service

Themed Session * Applied Session + Presenter

MCC-Minneapolis Convention Center H-Hilton Minneapolis HY-Hyatt Regency Minneapolis

10:15 a.m. Floor Discussion

Topic Contributed Panels 8:30 a.m.-10:20 a.m.

479

MCC-205 D


Community-based Learning in Undergraduate Courses— Topic Contributed

Section on Statistical Education

Organizer(s): K. Scott Alberts, Truman State University Chair(s): Matt Richey, St. Olaf College

- **Panelists: •** K. Scott Alberts, Truman State University
 - Sheila Weaver, University of Vermont
 - ✦ Eric Nordmoe, Kalamazoo College

10:05 a.m. Floor Discussion



480

* Statistical Consulting: from Client Acquisition to Project Reporting—Topic Contributed

Section on Statistical Consulting

Organizer(s): Karen Copeland, Boulder Statistics

Chair(s): Sue McGorray, University of Florida

- - Susan Devlin, The Artemis Group
 - ◆ Patrick O'Meara, Pat O'Meara Associates, Inc.
 - ✦ Karen Copeland, Boulder Statistics

10:15 a.m. Floor Discussion

Regular Contributed Sessions 8:30 a.m.-10:20 a.m.

481

MCC-201 AB

MCC-208 A

* Neurons, Spikes, and Time Course Data—Contributed

Biometrics Section, WNAR

Chair(s): Jeffrey Spence, The University of Texas Southwestern Medical Center at Dallas

- 8:35 a.m. The Analysis of Multiple Neuron Spike Trains— ◆ Zhenglei Gao, Duke University; Michael Lavine, Duke University; Paul Marriott, University of Waterloo
- 9:05 a.m. Improved Models for Analysis of Motor-cortical Signals— ◆ Alex L. Rojas, Carnegie Mellon University; Anthony E. Brockwell, Carnegie Mellon University
- **9:35 a.m.** A Generalized Growth Curve Model, Related Testing, and Comparison of Growth Rates— Sabyasachi Bhattacharya, Iowa State University
- 9:50 a.m. Weighted Estimating Equation for Case-control Study with Possibly Correlated Times— → Sangwook Kang, The University of North Carolina at Chapel Hill; Jianwen Cai, The University of North Carolina at Chapel Hill
- 10:05 a.m. Changepoint Modeling To Evaluate a Rule for Prostatespecific Antigen (PSA) Failure When the Rule Is Defined as Three Consecutive PSA Rises— → Carine Bellera, McGill University; James Hanley, McGill University; Lawrence Joseph, McGill University; Peter Albertsen, University of Connecticut; Juanita Crook, Ottawa Regional Cancer Center

CAMBRIDGE

BEST IN SCHOLARSHIP FROM CAMBRIDGE

Playfair's Commercial and Political Atlas and Statistical Breviary William Playfair Introduced and annotated by Howard Wainer and Ian Spence

Essentials of Statistical Inference G. A. Young and R. L. Smith

Elements of Distribution Theory Thomas A. Severini

Statistical Models Theory and Practice David Freedman

Quantile Regression Roger Koenker

Semiparametric Regression David Ruppert, M. P. Wand, and R. J. Carroll

An Introduction to Statistical Signal Processing Robert M. Gray and Lee D. Davisson Statistics Explained An Introductory Guide for Life Scientists Steve McKillup

Bayesian Logical Data Analysis for the Physical Sciences A Comparative Approach with Mathematica Support P.C. Gregory

Algebraic Statistics for Computational Biology Edited by L. Pachter and


B. Sturmfels

Essential Epidemiology An Introduction for Students and Health Professionals Penny Webb, Chris Bain, and Sandi Pirozzo

Branching Processes Variation, Growth, and Extinction of Populations Patsy Haccou, Peter Jagers, and Vladimir A. Vatutin

DNA, Words and Models S. Robin, F. Rodolphe, and S. Schbath

Models and Methods in Social Network Analysis Edited by Peter J. Carrington, John Scott, and Stanley Wasserman



Please visit our booth (#501 and 503) for a 20% discount on these and other related titles.

www.cambridge.org/us/mathematics



482

MCC-200 G

☆ Mapping Quantitative Trait Loci—Contributed

Biometrics Section, WNAR

Chair(s): Ken Burnham, U.S. Geological Survey/Colorado State Universitv

- 8:35 a.m. Nonparametric Functional Interval Mapping of QTL— ✤ Jie Yang, University of Florida; George Casella, University of Florida
- Estimating QTL Parameters under Selective 8:50 a.m. Genotyping — + Jaya Satagopan, Memorial Sloan-Kettering Cancer Center; Saunak Sen, University of California, San Francisco; Gary Churchill, The Jackson Laboratory
- 9:05 a.m. The Impact of Transformation in Quantitative Genetics Analysis — + Mariza de Andrade, Mayo Clinic
- 9:20 a.m. Don't Use the Bootstrap for QTL Mapping— Ani Manichaikul, Johns Hopkins University; Karl W. Broman, Johns Hopkins University
- Bayesian Hierarchical Model for Detecting QTLs-9:35 a.m. ✤ Susan Simmons, University of North Carolina, Wilmington; Haikun Bao, University of North Carolina, Wilmington
- Strategies for Fine Mapping of QTL in Complex 9:50 a.m. Pedigrees Using Combined Linkage and Linkage **Disequilibrium Method**— Atascha Vukasinovic. Monsanto: Fengxing Du, Monsanto
- 10:05 a.m. Floor Discussion

483

MCC-200 H

**** Topics in Experimental Design—Contributed**

Biometrics Section, Biopharmaceutical Section, WNAR Chair(s): Guosheng Yin, The University of Texas M. D. Anderson Cancer Center

- 8:35 a.m. The Mean-squared Error D-optimum Design Criterion with Applications to Nonlinear Experiments— Takashi Daimon, Translational Research Informatics Center: Goto Masashi, Biostatistical Research Association
- **On a Modified Ehrenfest Urn Design** + Yung-Pin Chen, 8:50 a.m. Lewis & Clark College
- Model-based Designs for Phase I Cancer Clinical 9:05 a.m. Trials— → Pei-Ling Chu, Novo Nordisk, Inc.; Yong Lin, The University of Medicine and Dentistry of New Jersey; Weichung J. Shih, The University of Medicine and Dentistry of New Jersev
- 9:20 a.m. Optimal Design of Experiments Accounting for Potential
- Sample Size and Statistical Power Assessing the Effect 9:35 a.m. of Interventions in the Context of Mixture Distributions with Detection Limits— Haitao Chu, Johns Hopkins

University; Lei Nie, University of Maryland Baltimore County; Stephen R. Cole, Johns Hopkins University

- A New Interim Monitoring Statistic for Group Sequential 9:50 a.m. **Clinical Trials**— Joshua Tebbs, Kansas State University; Barry K. Moser, Duke University
- **10:05 a.m.** Internal Pilots for Repeated Measures and Multivariate Linear Models— Sola Park, The University of North Carolina at Chapel Hill; Keith E. Muller, University of North Carolina at Chapel Hil

484 MCC-103 C Asymptotic Methods and Statistical Theory—Contributed IMS

Chair(s): Margaret Short, Los Alamos National Laboratory

- 8:35 a.m. Convergence Rate of MLE in Generalized Linear and Nonlinear Mixed-effects Models- Nie Lei, University of Maryland Baltimore County
- Asymptotic Expansion of the Null Distribution of 8:50 a.m. F-statistic for One-way ANOVA under Nonnormality-✦ Solomon Harrar, South Dakota State University; Arjun K. Gupta, Bowling Green State University
- 9:05 a.m. Asymptotics for Sliced Average Variance Estimation-✤ Yingxing Li, The University of Hong Kong; Lixing Zhu, The University of Hong Kong
- Empirical Bayesian Estimation for Bivariate Binary Data 9:20 a.m. with Covariates— Ananya Roy, University of Florida; Malay Ghosh, University of Florida
- 9:35 a.m. A Class of Probability-generating Functions Inspired by **Shock Model**— Satrajit Roychoudhury, New Jersey Institute of Technology; Manish Bhattacharjee, New Jersey Institute of Technology
- Generation of the Distribution of the Test for Testing a 9:50 a.m. General Linear Hypothesis under Heteroscedasticity-+ Hubert J. Chen, National Cheng Kung University; Miin-Jye Wen, National Cheng Kung University
- 10:05 p.m. Floor Discussion

485

MCC-208 B

* Risk Factors for Health—Contributed

Section on Health Policy Statistics, Social Statistics Section, WNAR

Chair(s): Richard R. Carlson, HealthPartners

- 8:35 a.m. Revised Estimates of the Risk Factors for Psychiatric Diseases in the United States— + Elizabeth Savoca, Smith College
- A Digraph Model of Alcohol Ecology— + Yasmin Said, 8:50 a.m. George Mason University; Edward J. Wegman, George Mason University

- Who Defines Race? The Influence of Self- and Other-9:05 a.m. identified Race on Health— Sarah E. Boslaugh. Washington University School of Medicine
- 9:20 a.m. Using the Cumulative Logit Model To Enhance Interpretation of Health Status Measure—+ Joseph Cappelleri, Pfizer, Inc.
- 9:35 a.m. Not Doing It Until 'I do': a Simulated Experiment of the Efficacy of Sexual Abstinence Pledges Using Mahalanobis Matching— + Janet Rosenbaum, Harvard Universitv
- Ecological Inference in the Use of Aggregate Consumer 9:50 a.m. Data for Health Communication Planning: Avoiding Ecological Fallacies — William Pollard, Centers for Disease Control and Prevention
- 10:05 a.m. Floor Discussion

486

Regression II—Contributed

Section on Nonparametric Statistics

Chair(s): Kagba Suaray, University of California, Riverside

- 8:35 a.m. Large Sample Properties of Shape-restricted Regression Estimators with Smoothness Adjustments-✤ Jayanta Pal, University of Michigan
- 8:50 a.m. Affine Equivariant Rank-based and Generalized Rank Salman, University of Bahrain; Joe McKean, Western Michigan University
- 9:05 a.m. Estimating Residual Variance in Nonparametric **Regression Using Least Squares**— Tiejun Tong, University of California, Santa Barbara; Yuedong Wang, University of California, Santa Barbara
- Model Choice: Universal Principles and Approximation— 9:20 a.m. ✦ Henrike Weinert, University of Dortmund; Daniel J. Nordman, University of Wisconsin, La Crosse; Ursula Gather, University of Dortmund; Laurie Davies, University of Duisburg-Essen
- A Lack-of-fit Test for Nonlinear Regression Models with 9:35 a.m. Local Linear Regression Techniques— + Chin-Shang Li, St. Jude Children's Research Hospital
- Nonlinear Varying Coefficient Models— + Yang Wang, 9:50 a.m. The Pennsylvania State University
- 10:05 a.m. Floor Discussion

487

MCC-L100 C * Sample Size and Power—Contributed

Biopharmaceutical Section, WNAR

Chair(s): Kapildeb Sen, Bristol-Myers Squibb Company

- 8:35 a.m. Power Consideration in Clinical Outcome Study with **Uncertain Endpoints**— + Hongwei Wang, Merck & Co., Inc.; Cong Chen, Merck & Co., Inc.; Steven Snapinn, Amgen Inc.
- 8:50 a.m. Power of a Test with Multiple Subtests in a Longitudinal **Data Study**— Jiannong Wang, Novartis Pharmaceuticals
- The Loss in Power When the Test of Differential 9:05 a.m. **Expression Is under a Wrong Scale**— + Shuguang Huang, Eli Lilly and Company; Yongming Qu, Eli Lilly and Company
- 9:20 a.m. Nonproportional Hazards in Sequential Trials-✦ Qi Jiang, Amgen Inc.; Steven Snapinn, Amgen Inc.

Methods of Adjusting Sample Size for Noncompliance in 9:35 a.m. Studies with Intent-to-treat Analyses of Survival Endpoints— Patricia L. Stephenson, Rho, Inc.; Robert J. Gray, Dana-Farber Cancer Institute, Harvard School of Public Health

- 9:50 a.m. Curtailment Procedure for Selecting among Bernoulli **Populations**— Hena Buzaianu, Syracuse University; Pinyuen Chen, Syracuse University
- 10:05 a.m. Floor Discussion

488

MCC-103 D

MCC-210 AB

Labor and Statistical Education—Contributed

Business and Economics Statistics Section, Section on Statistical Education

Chair(s): Brian C. Monsell, U.S. Census Bureau

- **On-the-job Search and the Minimum Wage** Anne 8:35 a.m. Polivka, Bureau of Labor Statistics; Rosemary Hyson, Mercer Human Resource Consulting
- Decomposing Wage Distribution Changes with Self-8:50 a.m. **selection**— Hrian McCall, University of Minnesota; Alexandru Lefter, University of Minnesota
- Dealing with Job Crossover in Hiring Evaluations-9:05 a.m. ✤ Marika Litras, U.S. Department of Labor; Charles McGhee, U.S. Department of Labor; Michael Sinclair, U.S. Department of Labor
- **Undergraduate Business Degrees and MBA Academic** 9:20 a.m. Performance— Andrew Braunstein, Iona College
- 9:35 a.m. Statistics Journals: How Schools of Business Use Them—→ Mary Whiteside, The University of Texas at Arlington; Mark E. Eakin, The University of Texas at Arlington
- 9:50 a.m. The Application of Statistics to Economics—+ Hyun Suk Lee. Statistics Research Place
- 10:05 a.m. Floor Discussion

489

* Topics in Survey Research—Contributed

General Methodology, Section on Survey Research **Methods. Social Statistics Section**

Chair(s): B. Christine Clark, ICON Clinical Research

- 8:35 a.m. Sequential Sampling Inspection Protocols Could Save Money in Real Time: a Case in Connecticut in Point-Nitis Mukhopadhyay, University of Connecticut
- 8:50 a.m. Model-assisted Imputation Strategies for the Longitudinal Survey of Immigrants to Canada: Wave 2 Imputation and Validation of Wave 1 Imputation Model — Asma Alavi, Statistics Canada
- Migrating to a Web-based Format While Improving the 9:05 a.m. Edit Process for the Public Libraries Survey- Joanna F. McLaughlin, U.S. Census Bureau; Terri L. Craig, U.S. Census Bureau: Patricia O'Shea, U.S. Census Bureau
- 9:20 a.m. Linear and Loglinear Models Based on Generalized Inverse Sampling Scheme— Soumi Lahiri, New Jersey Institute of Technology; Sunil K. Dhar, New Jersey Institute of Technology
- 9:35 a.m. Collecting Blood and Urine: the Experience of the **Canadian Health Measures Survey**— Rebecca Morrison, Statistics Canada; Suzelle Giroux, Statistics Canada
- Weighting Challenges When Dealing with a Large-scale 9:50 a.m. Longitudinal Survey — + Charles Tardif, Statistics Canada
- 10:05 a.m. Floor Discussion

490

MCC-211 D

MCC-211 C

Regression Topics—Contributed

General Methodology

Chair(s): Jun Li, Rutgers, The State University of New Jersey

- Decomposing the Interaction Sum of Squares in 8:35 a.m. Two Factor Experiments When Both Factors Are Quantitative — Charles Monlezun, Louisiana State University
- 8:50 a.m. Pennsylvania State University
- 9:05 a.m. Marginal Regression Analysis of Longitudinal Data with Irregular, Biased Sampling— + Petra Buzkova, The University of North Carolina at Chapel Hill; Thomas Lumley, University of Washington
- An Alternate Version of the Conceptual Predictive 9:20 a.m. **Statistic**— Joseph Cavanaugh, The University of Iowa; Andrew Neath, Southern Illinois University, Edwardsville; Simon Davies, Pfizer, Inc.
- 9:35 a.m. A Study of a Partial F Test for a Multiple Linear **Regression Model**— Mortaza Jamshidian, California State University, Fullerton; Wei Liu, University of Southampton

- On the Probability of Exploiting Factor Effects through 9:50 a.m. Experimentation — + Hungjen Wang, Massachusetts Institute of Technology; Daniel Frey, Massachusetts Institute of Technology
- **10:05 a.m.** Fourier Methods for Estimating Dimension Reduction Subspace When the Distribution of Predictors Is Arbitrary— Yu Zhu, Purdue University; Peng Zeng, Purdue University

491

MCC-213 AB

* Anomaly Detection, Dimension Reduction, and Models—Contributed

Section on Statistical Graphics, Section on **Statisticians in Defense and National Security** Chair(s): Juergen Symanzik, Utah State University

- 8:35 a.m. Statistical Anomaly Detection and Dynamic Data Exploration — Colin Goodall, AT&T Labs-Research; Sylvia Halasz, AT&T Labs-Research; Guy Jacobson, AT&T Labs-Research; Arnold Lent, AT&T Labs-Research; Simon Tse, AT&T Labs-Research; Deepak Agarwal, AT&T Labs-Research
- **Regression Graphics and Dimension Reduction in** 8:50 a.m. Exponential Family-+ Siamak Noorbaloochi, VA HSR/ University of Minnesota; David B. Nelson, VA HSR/University of Minnesota
- 9:05 a.m. PRIM-PCA: a Novel Bump-hunting Search Strategy— ✦ Jean-Eudes J. Dazard, Case Western Reserve University; Sunil J. Rao, Case Western Reserve University
- 9:20 a.m. Biplots for Visualizing Linear Models— Heike Hofmann, Iowa State University
- Computing and Visualizing Effects from Loglinear 9:35 a.m. Hofmann, Iowa State University
- Following Traces of Lost Models— + Simon Urbanek, 9:50 a.m. AT&T Labs-Research
- 10:05 a.m. Floor Discussion

492

MCC-103 F

☆ Monitoring and Modeling Air Quality and Its Health Effects—Contributed

Section on Statistics and the Environment, Section on Health Policy Statistics, Section on Statistics in Epidemiology, ENAR, WNAR, Biometrics Section

Chair(s): Brian J. Smith, The University of Iowa

- 8:35 a.m. Bayesian Model Averaging in Semiparametric Models of Air Quality and Respiratory Health— + Chava Zibman, The University of Chicago
- Model Mining: a Case Study in Air Pollution and 8:50 a.m. **Mortality**— Ciprian Crainiceanu, Johns Hopkins University

GENERAL PROGRAM SCHEDULE H-Hilton Minneapolis HY-Hyatt Regency Minneapolis

- 9:05 a.m. Mixture Periodic Autoregressive Time-series Models— ◆ Qin Shao, The University of Toledo
- 9:20 a.m. Estimating Chronic Effects of Fine Particles (PM2.5) on Adult Mortality at Different Spatial and Temporal Scales—◆ Sorina Eftim, Johns Hopkins University; Francesca Dominici, Johns Hopkins University; Aidan McDermott, Johns Hopkins University; Scott Zeger, Johns Hopkins University; Jonathan M. Samet, Johns Hopkins University
- 9:35 a.m. A Study of Roadside Remote Sensing Mobile Emissions Data—◆ Wendy Meiring, University of California, Santa Barbara
- 9:50 a.m. Exploding Houses, Coalbed Methane, and Trends— ◆ George Heine, BLM
- **10:05 a.m.** Floor Discussion

493

MCC-208 D

* Frames and Design Issues for Business Survey— Contributed

Section on Survey Research Methods, Section on Government Statistics

Chair(s): Rita Jo Petroni, U.S. Census Bureau

- 8:35 a.m. Optimal Coordination of Samples in Business Surveys—◆ Lenka Mach, Statistics Canada; Ioana Schiopu-Kratina, Statistics Canada; Jean-Marc Fillion, Statistics Canada; Philip Reiss, Columbia University
- 8:50 a.m. The Redesign of the Canadian Business Register— ◆ Stuart Pursey, Statistics Canada
- 9:05 a.m. Defining the Sampling Frame for the Convenience Store Industry in a Business Setting—◆ Eric Falk, Ernst & Young LLP; Glenn D. White, Jr., Ernst & Young LLP
- 9:20 a.m. Overview of the Establishment Sampling Frame, Computer Edits, and Imputation Methodology Used for the 2002 Commodity Flow Survey— → David Kinyon, U.S. Census Bureau; Carol S. King, U.S. Census Bureau
- 9:50 a.m. Floor Discussion

494

MCC-202 AB

Issues in Surveillance, Census, and Mortality Studies— Contributed

Section on Statistics in Epidemiology

Chair(s): Carol Y. Lin, Emory University

8:35 a.m. Estimation of United States Decennial Life Tables: 1999–2001—◆ Rong Wei, National Center for Health Statistics; Lester Curtin, Centers for Disease Control and Prevention; Robert Anderson, National Center for Health Statistics; Elizabeth Arias, National Center for Health Statistics

- 8:50 a.m. Changes of Mortality from Five Leading Causes by Socioeconomic Status: U.S. Residents, 1990–2000—
 ◆ Jay H. Kim, National Center for Health Statistics; Jay J. Kim, National Center for Health Statistics; Paul D. Williams, National Center for Health Statistics
- **9:05 a.m.** Profiles of COX-2 Users and Nonusers— A Brian L. James, Pfizer, Inc./UMDNJ
- 9:20 a.m. Methods Assessing Contribution of Diseases to Disparity in Life Expectancy—◆ Charles Lin, U.S. Census Bureau; Norman Johnson, U.S. Census Bureau
- 9:35 a.m. Temporal Relationship at the Population Level between Antimicrobial Use and Streptococcus Pneumoniae Penicillin Resistance—✦ Robertino M. Mera, GlaxoSmithKline
- 10:05 a.m. Floor Discussion

495

MCC-205 B

** New Developments and Applications in the Tools of Social Statistics: Social Networks, Observational and Longitudinal Studies, Cluster Analysis—Contributed

Social Statistics Section, Section on Survey Research Methods

Chair(s): Roberta Sangster, Bureau of Labor Statistics

- 8:35 a.m. Estimating the Number of Foreign Bodies Injuries in Childhood with the Scale-up Method—◆ Silvia Snidero, Università degli Studi di Torino; Bruno Morra, Università degli Studi di Torino; Roberto Corradetti, Università degli Studi di Torino; Dario Gregori, Università degli Studi di Torino
- 8:50 a.m. Quantifying Elephant Social Structure: Using a Bayesian Bilinear Mixed-effects Model To Elicit Qualities of Elephant Behavior—◆ Eric Vance, Duke University
- **9:05 a.m.** Estimation and Examination of Covariance Structures of Longitudinal Social Network Data— ◆ Anton Westveld, University of Washington; Peter Hoff, University of Washington
- 9:20 a.m. Use of Constructed Observational Studies To Assess Ignorability—◆ Jennifer Hill, Columbia University
- **9:35 a.m.** The Relationship between Hours Worked and Alcohol Use Disorders— → Richard Bryant, University of Missouri, Rolla; V. A. Samaranayake, University of Missouri, Rolla

- Comparison of Spatial Characteristics of Local Air 9:50 a.m. Quality Reported Using the Air Quality Index in the State of North Carolina of 1999 and 2004-Kuo-Ping Li, The University of North Carolina at Chapel Hill; Chirayath Suchindran, The University of North Carolina at Chapel Hill
- 10:05 a.m. Clustering Linkage Methods: Humor to a Statistician-✤ Wade Watkins, University of Alabama; Bruce Barrett, University of Alabama

Invited Sessions 10:30 a.m.-12:20 p.m.

496

MCC-209 AB

MCC-L100 A

Statistics in Forensics—Invited

CHANCE. Business and Economics Statistics Section. Section on Statisticians in Defense and National Security, WNAR, Biometrics Section

Organizer(s): Michael Lavine, Duke University

Chair(s): Michael Lavine, Duke University

- 10:35 a.m. Some Aspects of Our Work on the NRC Bullet **Committee**—◆ Clifford Spiegelman, Texas A&M University/Texas Transportation Institute; Karen Kafadar, University of Colorado, Denver
- **11:00 a.m.** On Forensic Decision Analysis— A David W. Peterson, peopleclick
- **11:25 a.m. Statistical Issues for DNA Profiles** Huce Weir, North Carolina State University
- 11:50 a.m. Disc: Albyn Jones, Reed College
- 12:10 p.m. Floor Discussion

497

Genomic Applications—Invited

IMS, Biopharmaceutical Section

Organizer(s): Ingo Ruczinski, Johns Hopkins University

Chair(s): Ingo Ruczinski, Johns Hopkins University

- 10:35 a.m. The Genomes of Recombinant Inbred Lines— + Karl W. Broman, Johns Hopkins University
- 11:05 a.m. On Using Permutation Tests To Compare Multiple Variables Simultaneously— + Greg DiRienzo, Harvard School of Public Health
- **11:35 a.m.** Mixture Modeling for Genome-wide Localization of Transcription Factors — Sunduz Keles, University of Wisconsin, Madison
- 12:05 p.m. Floor Discussion

498

Methodological Advances in Prognostic Stratification— Invited

Section on Statistics in Epidemiology, WNAR Organizer(s): Linda J. Young, University of Florida Chair(s): Linda J. Young, University of Florida

- 10:35 a.m. Is There a Role for the Hazard Ratio in Determining a Cutoff for Prognostic Stratification? — + Wendy B. London, University of Florida
- 11:05 a.m. Extreme Regression Models for Prognosis—+ Michael LeBlanc, Fred Hutchinson Cancer Research Center
- **11:35 a.m.** Methods for Categorizing a Prognostic Variable in a Multivariable Setting — Alex Smith, Pacific Data Designs, Inc.; Madhu Mazumdar, Weill Medical College of Cornell University; Jennifer Bacik, Memorial Sloan-Kettering Cancer Center

12:05 p.m. Floor Discussion

499

MCC-205 C

MCC-200 H

* New Strategies for Telephone Samples—Invited

Section on Survey Research Methods, Social Statistics Section

Organizer(s): Charlotte Steeh, Georgia State University

Chair(s): Charlotte Steeh, Georgia State University

- 10:35 a.m. Dual-frame Landline/Cellular Telephone Survey **Design**— James M. Lepkowski, University of Michigan; Sun-Woong Kim, Dongguk University
- **11:00 a.m.** Methods of Surveying All Households with Telephone **Service**—J. Michael Brick, Westat; Sarah Dipko, Westat; Stanley Presser, Joint Program in Survey Methodology; Clyde Tucker, Bureau of Labor Statistics; Angela Yuan, Westat
- **11:25 a.m.** Single-frame versus Multiple-frame Designs for **Telephone Samples**— Charlotte Steeh, Georgia State University
- **11:50 a.m.** Disc: Brian Meekins, Bureau of Labor Statistics
- 12:10 p.m. Floor Discussion

500

MCC-205 B

Q-BANK: an Interagency Database of Pretested Survey Ouestions—Invited

Section on Government Statistics, Social Statistics Section

Organizer(s): Diane K. Willimack, U.S. Census Bureau

Chair(s): Gordon B. Willis, National Cancer Institute

10:35 a.m. Q-BANK: Development of a Tested-guestion Database— Kristen S. Miller, National Center for Health Statistics.

🖈 Themed Session 🔹 Applied Session 🔶 Presenter 🛛 MCC-Minneapolis Convention Center 🛛 H-Hilton Minneapolis 🛛 HY-Hyatt Regency Minneapolis

- 11:00 a.m. Design of the Q-BANK: Determining Concepts, Content, and Standards → Paul C. Beatty, National Center for Health Statistics; Gordon B. Willis, National Cancer Institute; Jennifer E. Hunter, U.S. Census Bureau; Kristen S. Miller, National Center for Health Statistics; Jennifer Rothgeb, U.S. Census Bureau
- 11:25 a.m. Broadening the Horizons of Q-BANK: Expanding the Framework To Encompass Self-administered and Establishment Surveys—Cleo Redline, National Science Foundation; ◆ Jennifer E. Hunter, U.S. Census Bureau; Rebecca L. Morrison, U.S. Census Bureau; Diane K. Willimack, U.S. Census Bureau; Roberta Sangster, Bureau of Labor Statistics
- 11:50 a.m. Disc: Norman Bradburn, NORC at the University of Chicago
- 12:10 p.m. Floor Discussion

501

Wald III—Invited

IMS

Organizer(s): David Madigan, Rutgers, The State University of New Jersey

Chair(s): Michael Pitt, The University of Warwick

10:35 a.m. Large Deviations in Different Contexts—→ S.R. Srinivasa Varadhan, New York University

12:00 p.m. Floor Discussion

502

MCC-200 I

MCC-L100 C

New Frontiers in Survival Analysis—Invited

ENAR, Section on Nonparametric Statistics, WNAR, Biometrics Section

Organizer(s): Ying Qing Chen, University of California, Berkeley

Chair(s): Ying Qing Chen, University of California, Berkeley

- **10:35 a.m.** Semiparametric Methods for the AFT Model—◆ Zhiliang Ying, Columbia University
- **11:00 a.m.** Semiparametric Pseudo Z-estimation and Case-cohort Studies—◆ Bin Nan, University of Michigan
- **11:25 a.m.** Semiparametric Bivariate Linear Regression Model for Estimating the Effect of Treatment on Time to Disease Progression and Death—◆ Daniel Scharfstein, Johns Hopkins University
- 11:50 a.m. Disc: Lee-Jen Wei, Harvard University
- 12:10 p.m. Floor Discussion

503

☆ Statistical Geoinformatics for Human Environment Interface in the mid-Atlantic Region of the United States—Invited

Environmental and Ecological Statistics, ENAR, WNAR, Section on Statistics and the Environment, Biometrics Section

Organizer(s): Ganapati P. Patil, The Pennsylvania State University Chair(s): Ganapati P. Patil, The Pennsylvania State University

- 10:35 a.m. Surveillance Geoinformatics for Hotspot Detection, Prioritization, Intervention, and Sustainable Management— ◆ Reza Modarres, George Washington University; ◆ Stephen Rathbun, The Pennsylvania State University; Charles Taillie, The Pennsylvania State University; Ganapati P. Patil, The Pennsylvania State University
- 10:55 a.m. Geospatial Data Mining and Knowledge Discovery for mid-Atlantic Watersheds for Sustainable Protection and Restoration— ◆ Wayne L. Myers, The Pennsylvania State University; Mary McKenney-Easterling, The Pennsylvania State University; Bronson Griscom, Canaan Valley Institute; Kristen Hychka, The Pennsylvania State University; Joseph Bishop, The Pennsylvania State University; Robert Brooks, The Pennsylvania State University; George Constantz, Canaan Valley Institute; Ganapati P. Patil, The Pennsylvania State University; Charles Taillie, The Pennsylvania State University; Gian Rocco, The Pennsylvania State University
- 11:15 a.m. Development, Testing, and Application of Ecological and Socioeconomic Indicators for Integrated Assessment of Aquatic Ecosystems of the Atlantic Slope in the mid-Atlantic States— ◆ Denice H. Wardrop, Pennsylvania State Cooperative Wetlands Center; Ganapati P. Patil, The Pennsylvania State University; Charles Taillie, The Pennsylvania State University; Wayne L. Myers, The Pennsylvania State University; Kent Thornton, FTN Associates, LLC
- **11:35 a.m.** Disc: Barry D. Nussbaum, U.S. Environmental Protection Agency
- **11:55 a.m.** Disc: Bo Ranneby, Swedish University of Agricultural Sciences
- 12:15 p.m. Floor Discussion

504

MCC-L100 F

Section on Quality and Productivity

Organizer(s): Fred Faltin, The Faltin Group

Chair(s): Martha Gardner, GE Global Research

10:35 a.m. Six Sigma Quality: Turning Sarbanes-Oxley into a Win for the Corporation—◆ Fred Faltin, The Faltin Group; Donna Faltin, The Faltin Group

MCC-201 AB

🖈 Themed Session 🛛 🕷 Applied Session 🔶 Presenter 🛛 MCC-Minneapolis Convention Center 🛛 H-Hilton Minneapolis 🛛 HY-Hyatt Regency Minneapolis

- 11:05 a.m. The Role of Statistics and Metrics in Data Governance and Compliance Issues— Michele Drgon, Data Probity
- 11:35 a.m. Transparency in Capital Markets: Exposing Bad Apples or a Bad Bushel?— David Souder, University of Minnesota; Jared Harris, University of Minnesota

12:05 p.m. Floor Discussion

505

MCC-200 DE

* 🖈 Nonrandomized Pharmaceutical Studies—Invited

Section on Health Policy Statistics. Section on Physical and Engineering Sciences, Business and Economics Statistics Section, Biometrics Section, WNAR, Section on Quality and Productivity, **Biopharmaceutical Section**

Organizer(s): W. Scott Clark, Eli Lilly and Company

Chair(s): Shiva Sajjan, Merck & Co., Inc.

- 10:35 a.m. Lilly Experience with Nonstandard Clinical Studies— ◆ Pandurang M. Kulkarni, Eli Lilly and Company; W. Scott Clark, Eli Lilly and Company
- **11:00 a.m.** Do You Believe in RCTs or Observational Studies?— Suna Barlas, Merck & Co., Inc.
- **11:25 a.m.** Deriving Useful Information from Nonrandomized Studies: the Canadian Experience— + Muhammad Mamdani, University of Toronto
- 11:50 a.m. Disc: Robert L. Obenchain, U.S. Medical Outcomes Research, Eli Lilly
- 12:10 p.m. Floor Discussion

MCC-200 ABC 506 * Industry Use of SNPs/Haplotypes and in Clinical Trials—Invited

Biopharmaceutical Section, WNAR

Organizer(s): Peggy Wong, Merck Research Laboratories

Chair(s): Bret Musser, Merck Research Laboratories

- 10:35 a.m. Examples of the Use of Haplotyping in Clinical Trials-✦ Bonnie Fijal, Johnson & Johnson
- 11:00 a.m. Use of SNPs/Haplotypes To Study Complex Diseases in Clinical Trials — Michael Man, Pfizer, Inc.
- 11:25 a.m. Disc: Patricia Ruppel, DKB Technologies
- 11:50 p.m. Floor Discussion

Invited Panels 10:30 a.m.-12:20 p.m.

507

New Developments in Funding Opportunities at the NSF—Invited

National Science Foundation, Social Statistics Section, **IMS, WNAR, Biometrics Section**

Organizer(s): Shulamith T. Gross, National Science Foundation

Chair(s): Xuming He, University of Illinois, Urbana-Champaign

- **Panelists:** + Cheryl Eavey, National Science Foundation Shulamith T. Gross, National Science Foundation
 - ♦ Wen Masters, National Science Foundation
 - ✤ Robert Serfling, University of Texas, Dallas

12:05 p.m. Floor Discussion

Topic Contributed Sessions 10:30 a.m.-12:20 p.m.

508

MCC-211 C

MCC-208 A

* 🖈 Bayesian Modeling in Spatial Statistics—Topic Contributed

Section on Bayesian Statistical Science, ENAR, WNAR, **Biometrics Section**

Organizer(s): Sudipto Banerjee, University of Minnesota

Chair(s): Deepak Agarwal, AT&T Labs-Research

- **10:35 a.m.** Hierarchical Bayesian Finite Element Parameterizations of Spatio-temporal Processes with Application to Ocean **Dynamics**— Ali Arab, University of Missouri, Columbia; Christopher K. Wikle, University of Missouri, Columbia
- **10:55 a.m.** Approximately Optimal Spatial Design Approaches for Environmental Health Data— Ganggiang Xia, Duke University; Alan E. Gelfand, Duke University; Marie L. Miranda, Duke University
- **11:15 a.m.** A Bayesian Approach to Spatio-temporal Interaction in **Mortality Rates**— Gentry White, University of Missouri, Columbia
- 11:35 a.m. A Multivariate Space-time Dynamic Model-✤ Mark Fitzgerald, University of Colorado, DHSC; Stephan Sain, University of Colorado, DHSC; Craig Johns, University of Colorado, Denver
- **11:55 a.m.** Coregionalized Lattice Models for Multivariate Areal Data— Xiaoping Jin, University of Minnesota; Sudipto Banerjee, University of Minnesota; Bradley P. Carlin, University of Minnesota
- 12:15 p.m. Floor Discussion

MCC-210 AB

🖈 Themed Session 🔹 Applied Session 🔶 Presenter MCC-Minneapolis Convention Center 🛛 H-Hilton Minneapolis HY-Hyatt Regency Minneapolis

509

MCC-200 G

★ Challenges in Evaluating Endpoints in Cardiovascular Device Trials—Topic Contributed

Biopharmaceutical Section, WNAR

Organizer(s): Peter Lam, Boston Scientific Corporation; Roseann White, Guidant Corporation

Chair(s): Gajanan Bhat, Praecis Pharmaceuticals Incorporated

- 10:35 a.m. Recurrent Events Methods in the Analysis of Clinical Trials for Cardiac-resynchronization Therapy—
 ◆ Rui Song, University of Wisconsin, Madison; Michael Kosorok, University of Wisconsin, Madison; Susan Anderson, University of Wisconsin, Madison; David Breiter, Guidant Corporation; David L. DeMets, University of Wisconsin, Madison; Elizabeth Galle, Guidant Corporation; Michael Gruber, University of Wisconsin, Madison
- **11:00 a.m.** Functional Linear Model with Histogram Covariates—
 ◆ Chunlei Ke, St. Jude Medical, Inc.; Yong Wang, St. Jude Medical, Inc.
- **11:25 a.m.** Missing Data and Other Problems Inherent in Analyzing Clinical Data Obtained from Programmable Medical Devices—◆ Andrew Mugglin, Medtronic, Inc.

11:50 a.m. Disc: Barathi Sethuraman, St. Jude Medical, Inc.**12:10 p.m.** Floor Discussion

510

★ Innovations in Prospective Anomaly Detection for Biosurveillance—Topic Contributed

Section on Statisticians in Defense and National Security

Organizer(s): Howard Burkom, Johns Hopkins University Chair(s): Howard Burkom, Johns Hopkins University

10:35 a.m. Wavelet-based Monitoring Methods for the Rapid Detection of Bioterrorist Attacks—Galit Shmueli, University of Maryland; ◆ Bernard Dillard, University of Maryland

- 10:55 a.m. A Study of the Performance of Multivariate Forecastbased Surveillance Schemes for Infectious Diseases on Multiple Locations— ◆ Bo Hong, Pioneer Hi-Bred International; J. Michael Hardin, University of Alabama
- **11:15 a.m.** The Impact of Time of Periods on Sensitivity and Specificity of Aberration Detection Methods— Lori Hutwagner, Centers for Disease Control and Prevention; Carol Knowles, Centers for Disease Control and Prevention



- 11:35 a.m. Time-distributed Effect of Exposure and Infectious Outbreaks— Elena Naumova, Tufts University; Ian MacNeill, The University of Western Ontario
- **11:55 a.m.** A Workflow Scan Statistic— + Luiz Duczmal, University Federal de Minas Gerais; David L. Buckeridge, VA Palo Alto Health Care System/Stanford University
- 12:15 p.m. Floor Discussion

511

MCC-202 AB

*** A Procedure to Differentiate Level versus Structural Relationships in Correlational Data—Topic Contributed**

Social Statistics Section

Organizer(s): Ernest Davenport, University of Minnesota

Chair(s): Hee-Choon Shin, NORC at the University of Chicago

- **10:35 a.m.** A Regression-based Procedure to Parse Level versus Structure with Theoretical and Practical Implications-Ernest Davenport, University of Minnesota
- 10:55 a.m. Finding a Pattern of High School Coursework Predictive of High Achievement — Mark Davison, University of Minnesota
- 11:15 a.m. Identifying and Validating Criterion-related Patterns in Psychological Assessment: an Illustration Using MMPI-2 Clinical Scales — + Chi Keung Chan, University of Minnesota
- **11:35 a.m.** The Pattern of Opportunity, Racial Fairness, and the Allocation of Educational Opportunity to Post-secondary Institutions — + Steve Culpepper, University of Minnesota
- 11:55 a.m. Disc: Sanford Weisberg, University of Minnesota
- 12:15 p.m. Floor Discussion

Regular Contributed Sessions 10:30 a.m.-12:20 p.m.

512

MCC-208 C

* 🛠 Biopharmaceutical Applications and Related Topics in Survival—Contributed

Biometrics Section, Biopharmaceutical Section, WNAR Chair(s): Susan Willavize, Pfizer, Inc.

- 10:35 a.m. Additive Risk Model for Studies with Two-stage Data—Gang Li, University of California, Los Angeles; ✤ Yu Zhao, University of California, Los Angeles
- 10:50 a.m. Survival Analysis in Two-stage Randomization with Sequential Consent Information — Abdus Wahed, University of Pittsburgh
- 11:05 a.m. Estimation of Survival Distributions in Two-stage Randomization Designs with Censored Survival Data-

✤ Xiang Guo, North Carolina State University; Anastasios A. Tsiatis, North Carolina State University

- **11:20 a.m.** Estimating the Cumulative Incidence of a Competing Risk When Data Are Subject to Left-truncation-✤ Bingshu E. Chen, National Institutes of Health; Joan Kramer, National Institutes of Health; Mark H. Greene, National Institutes of Health; Philip S. Rosenberg, National Cancer Institute
- 11:35 a.m. A Class of Supreme Version Tests for Comparing Cumulative Incidence—+ Juhui Jiao. Roche
- **11:50 a.m.** Sample-size Calculation for Composite Endpoints in Survival Trials— Hongyan Zhang, Merck & Co., Inc.
- 12:05 p.m. Floor Discussion

513

MCC-208 D

☆ Interrater Agreement and Quality of Life—Contributed

Biometrics Section, Biopharmaceutical Section, WNAR Chair(s): Bin Cheng, Columbia University

- 10:35 a.m. Latent Class Interexaminer Agreement Models with Applications in Oral Health Research—+ Elizabeth Hill, Medical University of South Carolina; Elizabeth Slate, Medical University of South Carolina
- 10:50 a.m. Coefficients of Agreement for Fixed Observers Measuring a Continuous Quantity — Michael Haber, Emory University; Huiman X. Barnhart, Duke University
- 11:05 a.m. A Tolerance Interval Approach for Assessment of Agreement in Method Comparison Studies with Repeated Measurements— Pankaj Choudhary, The University of Texas Southwestern Medical Center at Dallas
- 11:20 a.m. Quality-of-life Instrument Validation: a Statistical **Evaluation**— Stephanie Land, University of Pittsburgh
- 11:35 a.m. Confidence Interval Computation for a Novel Quality-oflife Measurement— + Richard McNally, Quintiles; Louise Johnson, Quintiles; Grant Runyan, Quintiles; Steve Gulyas, Pfizer, Inc.
- 11:50 a.m. Floor Discussion

514

MCC-211 B

* 🖈 Topics in Gene Expression Data in Microarray **Expirements**—Contributed

Biometrics Section. WNAR

Chair(s): Lehana Thabane, McMaster University

10:35 a.m. Comparison of the Background Corrections for Spotted DNA Microarrays — + Dongseok Choi, Oregon Health & Science University; Jong S. Kim, Portland State University; Jin Wang, Portland State University; Saralees Nadarajah, University of Nebraska; Jodi Lapidus, Oregon Health & Science University

RECEIVE SPECIAL OFFERS: www.kluweralert.com

Advanced Sampling Theory

with Applications

How Michael 'Selected' Amy

By

Sarjinder Singh Department of Statistics, St. Cloud State University, Minnesota, USA

A Multipurpose, Two Volume Text!

A textbook for teachers/students, a reference manual for researchers.

A Practical Guide for Statisticians!

The book highlights basic concepts to advanced technology including: SRSWR, SRSWOR, General class of estimators, Ratio and regression type estimators, Bias filtration, Median estimation, PPSWR sampling, Multi-character survey; PPSWOR sampling, Rao--Hartley--Cochran strategy, Calibration of estimators of total, variance, and distribution function etc., Multi-phase sampling, Systematic sampling, Stratified and Post-stratified sampling, Cluster sampling, Multi-stage sampling, Randomized response sampling, Hidden gangs, Imputation, Measurements errors, Small area estimation, and many more fun and exciting topics!

Includes Many Special Features and Attractions!

1179 research papers/references
162 solved numerical examples
335 unsolved theoretical exercises
177 unsolved data based practical problems
Simple notation, easy to understand
smooth flow to reading
complete proofs to theorems
complete solutions to numerical examples
up-to-date new ideas for future research

The Author

Dr. Sarjinder Singh is an Assistant Professor at St. Cloud State University, St. Cloud, MN, U.S.A.. He has published over 80 research papers. He introduced ideas of higher order calibration, hybridizing imputation and calibration, bias filtration, hidden gangs, several new randomized response models, median estimation using two-phase sampling, and exact traditional linear regression estimator using calibration in survey sampling. In this book you can enjoy his new ideas such as: How Michael 'Selected' Amy. 2 volumes November 2003, 1247 pp. € 350.00 / \$ 385.00 / £ 224.00

Hardbound Set, ISBN 1-4020-1689-1





For more information, visit www.wkap.nl/prod/b/1-4020-1689-1

Contact Information:

Customers in Europe, Middle East, Africa, Asia and Australasia: Kluwer Academic Publishers, Order Dept, P.O. Box 322, 3300 AH Dordrecht, The Netherlands F+31-78-6576476 T+31-78-6576050 E orderdept@wkap.nl W www.wkap.nl Customers in the Americas:

Kluwer Academic Publishers, Order Dept, P.O. Box 358, Accord Station, Hingham MA 02018-0358, USA F+1-781-681-9045 T+1-781-871-6600 or (toll free within US) +-1-866-269-wkap E kluwer@wkap.com W www.wkap.com



- 10:50 a.m. The S-score Algorithm in the Analysis of Gene Expression Data— Richard E. Kennedy, Virginia Commonwealth University; Kellie J. Archer, Virginia Commonwealth University; Michael Miles, Virginia Commonwealth University
- **11:05 a.m.** Another Look at PLIER— Karla Ballman, Mayo Clinic; Terry M. Therneau, Mayo Clinic
- **11:20 a.m.** The Effects of Normalization on the Correlation Structure of Microarray Data — + Xing Qiu, University of Rochester; Andrew I. Brooks, University of Rochester; Lev Klebanov, Charls University; Andrei Yakovlev, University of Rochester
- **11:35 a.m.** Risk Modeling in Epidemiologic Studies Using Microarray Gene Expression Data— Abhijit Dasgupta, National Cancer Institute
- 11:50 a.m. Effect of Normalization on Crossplatform Assessment of Microarray Experiments — + Sudeshna Adak, GE Global Research; Manohar Kollegal, GE Global Research; Richard Shippy, GE Healthcare; Timothy Sendera, GE Healthcare
- 12:05 p.m. Floor Discussion

515

MCC-211 A

* 🕁 Bayesian Methods in Biostatistics Setting— Contributed

Biometrics Section, Section on Bayesian Statistical Science, WNAR

Chair(s): Ram C. Tiwari, National Cancer Institute

- **10:35 a.m.** Automated Aggregation of Surveillance Data— Al Ozonoff, Boston University; Paola Sebastiani, Boston University
- **10:50 a.m.** Bayesian Approach to Bivariate Change Point— Pulak Ghosh, Georgia State University; Florin Vaida, University of California, San Diego
- **11:05 a.m.** Bayesian Fixed and Random-effects Selection for Binary **Response Models** Astkartar Kinney, Duke University; David Dunson. National Institute of Environmental Health Sciences
- **11:20 a.m.** Computation-based Discovery of Cis-regulatory Modules by Hidden Markov Model— + Jing Wu, Purdue Universitv
- 11:35 a.m. Prediction of Random Intercepts and Slopes When Data Are Subject to a Detection Limit— Renee Moore, Emory University
- 11:50 a.m. Floor Discussion

516

Issues in Observational Studies—Contributed

General Methodology, Section on Statistics in **Epidemiology, Social Statistics Section**

Chair(s): Yodit Seifu, Novartis Pharmaceuticals

- **10:35 a.m.** Estimation of Causal Effects Using Instrumental **Variables**— Thigiang Tan, Johns Hopkins University
- 10:50 a.m. Causal Inference for Semiparametric Regression Models Using Higher-order Influence Functions—+ Lingling Li, Harvard University
- **11:05 a.m.** Higher-order Influence Functions of Robust Inference in Coarsened at-Random Data Models— + Eric Tchetgen, Harvard University
- 11:20 a.m. Estimation of Covariate Balanced Contrasts of **Expectations**— David B. Nelson, VA HSR/University of Minnesota; Siamak Noorbaloochi, VA HSR/University of Minnesota
- 11:35 a.m. Estimating the False Discovery Rate Using Constrained Multinomial Likelihoods — + Irina Ostrovnava, The University of Chicago; Dan Nicolae, The University of Chicago
- 11:50 a.m. A Call for Moderator Analysis via the Mixed-effects Model in Metaanalysis— + Wolfgang Viechtbauer, University of Maastricht
- 12:05 p.m. Floor Discussion

517

MCC-213 AB

MCC-103 A

Applications in Business and Economics II—Contributed

```
Business and Economics Statistics Section
```

Chair(s): Anne Polivka, Bureau of Labor Statistics

- **10:35 a.m.** Forecasting eBay's Online Auction Prices Using Functional Data Analysis— + Shanshan Wang, University of Maryland
- **10:50 a.m. Models of Competitive Performance** + Simon J. Sheather, Texas A&M University
- **11:05 a.m.** Regional Econometric Housing Forecast Accuracy— ✤ Tom Fullerton, The University of Texas at El Paso
- 11:20 a.m. Multi-transactions Model for Constructing Housing Market Index— George H. Wang, Commodity Futures Trading Commission; Andre H Gao, Mannie Mae
- **11:35 a.m.** Why Do People Pay Taxes in China?— Wei Yu, The University of Texas at Austin
- 11:50 a.m. Grouping Mutual Funds on the Basis of Performance— Ranjan Maitra, Iowa State University
- 12:05 p.m. Floor Discussion

518

MCC-205 A

Statistical Applications in Health and Substance Abuse— Contributed

Section on Government Statistics, Social Statistics Section

Chair(s): Arthur Kendall, Social Research Consultants

- 10:35 a.m. Modeling Syndromic Indicators for New York and Los Angeles Metropolitan Areas from the National Health Surveys— ← Abera Wouhib, National Center for Health Statistics; Paul D. Williams, National Center for Health Statistics; Myron Katzoff, National Center for Health Statistics
- 10:50 a.m. Alternative Methods for Estimating Influenzaassociated Deaths in the United States— → William Thompson, U.S. Centers for Disease Control and Prevention; Eric Weintraub, U.S. Centers for Disease Control and Prevention; Lynnette Brammer, U.S. Centers for Disease Control and Prevention; Lori Hutwagner, U.S. Centers for Disease Control and Prevention; David Williamson, U.S. Centers for Disease Control and Prevention; Nancy Cox, U.S. Centers for Disease Control and Prevention; Keiji Fukuda, U.S. Centers for Disease Control and Prevention; Keiji Fukuda, U.S. Centers for Disease Control and Prevention; David Shay, U.S. Centers for Disease Control and Prevention
- **11:05 a.m.** Semiparametric Forecasting of U.S. Mortality—
 ◆ Guanhua Lu, University of Maryland/NCHS; Ben Kedem, University of Maryland; Rong Wei, National Center for Health Statistics; Paul D. Williams, National Center for Health Statistics
- 11:20 a.m. A Parametric Approach To Measure the Effects of the 10th ICD Revision on Mortality— ♦ YouSung Park, Korea University; Jai W. Choi, National Center for Health Statistics; Sungyong Kim, Korea University; Robert Anderson, National Center for Health Statistics; Doug Williams, National Center for Health Statistics; Arialdi Minino, National Center for Health Statistics
- 11:50 a.m. Comparing State Mental Health and Substance Abuse Treatment Workforce: Synthetic Data Tabulation and Mapping—◆ Gary Huang, Synectics for Management Decisions, Inc.; Thomas Nephew, Synectics for Management Decisions, Inc.; Emmanuel Sikali, Synectics for Management Decisions, Inc.; Mindy Reiser, Synectics for Management Decisions, Inc.; Mindy Reiser, Synectics for Management
- **12:05 p.m.** Approximate Power Curves for Detecting Changes in Trend for Complex Surveys— ◆ Maya Sternberg, U.S. Centers for Disease Control and Prevention

519

520

Nonparametric Testing—Contributed

Section on Nonparametric Statistics

Chair(s): Robert E. Neher, Air Force Institute of Technology

- **10:50 a.m.** A Weighted Multivariate Sign Test for Cluster-correlated Data—◆ Denis Larocque, HEC Montreal
- **11:05 a.m.** Improving the Power of the Stratified Wilcoxon Rank Sum Test—◆ Xiaoming Li, Merck & Co., Inc.; Devan Mehrotra, Merck Research Laboratories
- **11:20 a.m.** A New Class of Smooth Tests of Fit for Exponential Family (Koopman-Darmois) Distributions— Mark Inlow, Rose-Hulman Institute of Technology
- 11:35 a.m. Statistical Tests for Scale in Univariate Population Setup—◆ Samuel L. Dolo, The University of Mississippi
- 12:05 p.m. New Nonparametric Tests of Multivariate Locations and Scales Using Data Depth— Jun Li, Rutgers, The State University of New Jersey; Regina Liu, Rutgers, The State University of New Jersey

MCC-103 B

Clustering, Factor Analysis, and Correlation—Contributed

General Methodology, Social Statistics Section Chair(s): Phyllis Gimotty, University of Pennsylvania School of Medicine

- **10:50 a.m.** Interchangeable Measurements in Gaussian and Multinomial Graphical Models— → Henk Kelderman, Free University Amsterdam
- 11:05 a.m. Generalized P-value and Generalized Confidence Region for the Common Mean Vector of Several Multivariate Normal Populations—◆ Shu-Hui Lin, National Taichung Institute of Technology; Jack C. Lee, National Chiao-Tung University
- **11:20 a.m.** Clustering with Mixed-type Attributes— Jong-Min Kim, University of Minnesota; Seoung-San Chae, Daejeon University; William D. Warde, Oklahoma State University
- **11:35 a.m.** Impact Evaluation of the Recent Reform on Degree Programs of the Italian Universities— → Luigi Biggeri, National University Evaluation Committee; Matilde Bini, Università degli Studi di Firenz
- 11:50 a.m. Floor Discussion

MCC-103 F

521

MCC-211 D * 🛠 Bayesian Methods in Political Science, Medical, and **Health Care Research—Contributed**

Section on Bayesian Statistical Science, WNAR, Social **Statistics Section, Biometrics Section**

Chair(s): Chong Z. He, University of Missouri, Columbia

- **10:35 a.m.** Time Trends in Opinions about the Death Penalty in the **United States** + Shouhao Zhou, Columbia University; Andrew Gelman, Columbia University
- 10:50 a.m. Spatial Interaction of Crime Incidents in Japan-✦ Kazuhiko Kakamu, Institut Für Höhere Studien; Hajime Wago, Nagoya University; Wolfgang Polasek, Institute for Advanced Studies
- 11:05 a.m. A Hierarchical Bayesian Multivariate Stochastic Volatility Model on fMRI Motion Correction Data— + Jun Ying, Indiana University School of Medicine; Siu Hui, Indiana University School of Medicine; Tie-Qiang Li, National Institute of Neurological Disorders and Stroke; Yang Wang, Indiana University School of Medicine
- 11:20 a.m. Naïve Bayes Classifier for Noisy Medical Information BayesSoft, Inc.
- **11:35 a.m.** The Use of Hierarchical Empirical Bayes for the Analysis of a Smoking Cessation Dissemination Project: the SCRIPT Study— Billie Anderson, The University of Alabama; J. Michael Hardin, University of Alabama at Birmingham; Myra A. Crawford, University of Alabama at Birmingham; Lesa L. Woodby, University of Alabama at Birmingham
- 11:50 a.m. Spatial Modeling of Relationships between Measures of Urban Form, Socioeconomic Deprivation, and Chronic Disease Mortality: a Comparative Analysis—+ Gerald Shoultz, National Center for Health Statistics
- **12:05 p.m.** Determinants of County-level Stroke Mortality in the Southeastern United States, 1999-2002-✦ Eric Tassone, Emory University; Lance A. Waller, Emory University

522

MCC-200 F

Issues in Preclinical and Dose-ranging Trials—Contributed Biopharmaceutical Section, WNAR

Chair(s): Wei Shen, Eli Lilly and Company

- 10:35 a.m. Optimal Designs in Stability Studies— A Xu Yan, U.S. Food and Drug Administration; Samad Hedayat, University of Illinois, Chicago
- 10:50 a.m. Statistical Design and Analysis of Pooling Experiments— ✦ Katja Remlinger, GlaxoSmithKline; Jacqueline M. Hughes-Oliver, North Carolina State University

- 11:05 a.m. A Model for the Interaction of Two Chemicals— ◆ Pali Sen, University of North Florida; Denis Bell, University of North Florida
- 11:20 a.m. A New Method-to Identify the Minimum Effective **Dose**— → Jianan Peng, Acadia University; Chun-In C. Lee, Memorial University of Newfoundland; Lin Liu, University of California, San Diego
- **11:35 a.m.** Choices of Tests in Dose-ranging Clinical Trials When the Data Is Skewed-+ Lee-Lian Kim. Centocor. Inc.
- **11:50 a.m.** Statistical Learning Techniques on a High-dimensional, Richly Structured Feature Space To Predict **Orthodontic Treatment Outcomes and Optimize** Treatment Parameters— + Christopher Overton, Align Technology; Michael Zakharevich, Align Technology; Xiaorong Chen, Alian Technology

MCC-212 AB

12:05 p.m. Floor Discussion

523

Using Technology and the Web When Teaching Statistics—Contributed

Section on Statistical Education, Social Statistics Section

Chair(s): Diane Fisher, Louisiana State University

- 10:35 a.m. Best of Both Worlds? Statistical Methods and Concepts in a Programming Class— A. John Bailer, Miami University
- **10:50 a.m.** Experiences with International Web-based, Introductory, Long-distance Statistics Courses— Juergen Symanzik, Utah State University; Natascha Vukasinovic, Monsanto; Alex C. Wun
- **11:05 a.m.** Improving the Quality of and Access to Undergraduate Statistics Education by Using Innovative Web-based and Multimedia Materials-+ Eric Hintze, Texas A&M University; Michael Speed, Texas A&M University; Kathleen Speed, Texas A&M University
- 11:20 a.m. The Best of Both Worlds: a Hybrid Statistics Course-✦ Barbara Ward, Belmont University
- 11:35 a.m. Using Online Learning at TAMU To Teach Statistics— Michael Speed, Texas A&M University
- **11:50 a.m.** The STAT-CAVE and a Multitask Approach To Improve the Teaching of Intro Stats-+ Edith Seier, East Tennessee State University; Robert Price, Jr., East Tennessee State University; Jeff Knisley, East Tennessee State University
- 12:05 p.m. Statistics and Mathematics: Do Students

Save The Date



2006 Spring Meeting

March 19-22, 2006

Hyatt Regency New Orleans at Louisiana Superdome New Orleans, LA

GENERAL PROGRAM SCHEDULE

524

Recurrent Events and Data Assimilation—Contributed

Section on Physical and Engineering Sciences, Section on Quality and Productivity

Chair(s): Ivelisse Aviles, NIST

- 10:35 a.m. Analysis of Window-observation Recurrence Data— ✦ Jianying Zuo, Iowa State University; Huaiging Wu, Iowa State University: William Q. Meeker. Iowa State University
- 10:50 a.m. Nonparametric Comparison of Sets of Recurrent Events Data— Wayne Nelson, Wayne Nelson Stat Consulting
- 11:05 a.m. Some Results on a General Class of Parametric Models— ✦ Russell Stocker, Mississippi State University; Edsel Pena. University of South Carolina
- **11:20 a.m.** Some Analyses of Geochemical Surveys—+ James Yen, National Institute of Standards and Technology
- 11:35 a.m. Floor Discussion

525

MCC-L100 E

MCC-L100 G

* Environmental Risk Analysis and Methodological Approaches—Contributed

Section on Risk Analysis

Chair(s): Mridul Chowdhury, U.S Food and Drug Administration

- **10:35 a.m.** Comparison of Bayesian and Frequentist Approaches in Modeling Risk of Preterm Birth near the Sydney Tar Ponds, Nova Scotia, Canada — Afisi Ismaila, McMaster University; Angelo Canty, McMaster University; Lehana Thabane, McMaster University
- 10:50 a.m. Statistical TK/TD Dose Response Modeling of **Toxicity**— + Munni Begum, The University of North Carolina at Chapel Hill
- **11:05 a.m.** Use of 'Extremes' in Identifying GIS-based Bivariate Associations— Turkan K. Gardenier, Pragmatica Corporation
- 11:20 a.m. Predictive Growth Curve Modeling of Listeria Monocytogenes on Frankfurters Treated with Organic Acid Salts at 6%— + Chunwang Gao, Iowa State University; Zheng Lu, Iowa State University
- 11:35 a.m. Floor Discussion

526

MCC-103 E

*** Statistical Learning—Contributed**

Section on Statistical Computing

Chair(s): Rong Huang, University of California, Los Angeles

10:35 a.m. Randomized Sampling and Dynamic Rescaling for Mining Overlapping Clusters— Mei Kobayashi, IBM; Masaki Aono, Toyohashi University of Technology

- **10:50 a.m.** Statistics and Machine Learning— Alan J. Izenman, Temple University
- **11:05 a.m.** An Experimental Comparison of the Effects of Ensemble Learning Methods, Mapping Scale, and Information Hierarchy on Prediction Accuracy of Rare Events-✦ Zhaofei Fan, University of Missouri, Columbia; Stephen S. Lee, University of Idaho; Stephen Shifley, USDA Forest Service; Frank R. Thompson, USDA Forest Service; David R. Larsen, University of Missouri, Columbia
- 11:20 a.m. Choosing Variable Weights To Maximize Prediction **Strength**— Samuel Buttrey, Naval Postgraduate School
- 11:35 a.m. Integrated Gaussian Process and Monotone Smoothing without Splines— Farideh Dehkordi-Vakil. Western Illinois Universitv
- 11:50 a.m. Solving the Weighted Least Absolute Deviations Regression Problem via Mathematical Programming-✦ Avi Giloni, Yeshiva University; Bhaskar Sengupta, ExxonMobil Research and Engineering; Jeffrey S. Simonoff, New York University

12:05 p.m. Floor Discussion

527

MCC-205 D

* Small-area Estimation—Contributed

Section on Survey Research Methods, Social Statistics Section

Chair(s): Sunghee Lee, University of California, Los Angeles

- 10:35 a.m. Transformation Usage and Model Strategies in Small**area Estimation**— Dawei Xie, University of Pennsylvania; Trivellore Raghunathan, University of Michigan
- 10:50 a.m. Model-assisted Estimation for the American Community **Survey**— Robert E. Fay, U.S. Census Bureau
- 11:05 a.m. American Community Survey: Improved Reliability for Small-area Estimates— Michael Starsinic, U.S. Census Bureau
- **11:20 a.m.** An Evaluation of Synthetic Small-area Census Coverage U.S. Census Bureau/National Institute of Standards and Technology: Jerry Maples, U.S. Census Bureau
- **11:35 a.m.** Investigation of Extreme Estimates of Census Coverage Error for Small Areas— Mary H. Mulry, U.S. Census Bureau: Bruce D. Spencer, Northwestern University: Eric L. Schindler, U.S. Census Bureau: Tom Mule, U.S. Census Bureau; Nganha Nguyen, U.S. Census Bureau
- **11:50 a.m.** Variance Estimation for Small Domains— Julie B. Gershunskava, Bureau of Labor Statistics; Partha Lahiri, University of Maryland

12:05 p.m. Floor Discussion

GENERAL PROGRAM SCHEDULE H-Hilton Minneapolis HY-Hyatt Regency Minneapolis

528

MCC-208 B

* Missing Data and Under-reported Data—Contributed

Section on Survey Research Methods, Social Statistics Section

Chair(s): Karol Krotki, RTI International

- 10:35 a.m. Analysis of Nonresponse in Student Surveys—
 ◆ Ronaldo Iachan, ORC Macro International, Inc.; William H. Robb, ORC Macro International, Inc.; James G. Ross, ORC Macro International, Inc.; Katherine H. Flint, ORC Macro International, Inc.; Alan Bloch, Centers for Disease Control and Prevention
- 10:50 a.m. Comparison of Methods for Handling Missing Data in a Collegiate Survey of Tobacco Use → Liza M. Nirelli, Iowa State University; Michael D. Larsen, Iowa State University; Ivana T. Croghan, Mayo Clinic; Darrell R. Schroeder, Mayo Clinic; Kenneth P. Offord, Mayo Clinic; Richard D. Hurt, Mayo Clinic
- **11:05 a.m.** Methodology To Evaluate Longitudinal Estimates after Imputation in a Graduate Student Survey— Adriana

Perez, The University of Texas Health Science Center at Houston

11:20 a.m. Measuring and Reducing Inconsistency among Questionnaire Items through Imputation: an Application to the NSOPF—◆ Kimberly Ault, RTI International

- 11:35 a.m. A Test for Judging the Number-one Product in a Marketing Survey: a Multinomial Approach with Incomplete Rank Data— Chien-Hua Wu, Chung-Yuan Christian University; Shu-Mei Wan, Lunghwa University of Science and Technology; Che-Wei Hsin, Chung-Yuan Christian University
- 11:50 a.m. Estimating the Level of Underreporting of Expenditures among Expenditure Reporters: a Micro-level Latent Class Analysis— ◆ Clyde Tucker, Bureau of Labor Statistics; Brian Meekins, Bureau of Labor Statistics; Paul Biemer, RTI International

12:05 p.m. Floor Discussion



Thursday

Where can you...
experience 24 hours of daylight?
see North America's highest mountain?
hear about interesting statistical problems?
network with other statisticians?

WNAR/IMS 2005 June 21-24, 2005, Fairbanks Alaska

June 21-24, 2005 Fairbanks, Alaska http://www.uaf.edu/wnar/

...at the 2005 meeting of WNAR and IMS (Western North American Region of the International Biometrics Society and the Institute of Mathematical Statistics) at the University of Alaska in Fairbanks!

Short Course Bayesian Clinical Trials, Scott Berry

Sample of Invited Sessions Time-varying treatment effects in clinical trials Modeling air pollution exposure and response Functional data analysis Computational biology Inference for spatial/non-stationary processes Machine learning



Activities for New Researchers Student paper competition New researchers' luncheon New researchers' session on spatial statistics

Traveling to Fairbanks Make airline and hotel reservations

early: June is peak tourist season!

Discount fares on Alaska Airlines for conference participants

Some student travel awards are available

Other attractions Banquet on a stern-wheel riverboat

Textbook publishers' booths

Experience 24-hour daylight on June 21, the longest day of the year!

See the fantastic scenery and wildlife in Denali National Park, 121 miles from Fairbanks

For more information, see the WNAR/IMS 2005 conference website at www.uaf.edu/wnar/

Join WNAR at www.wnar.org and IMS at www.imstat.org



1115

S

B

I





Name	Session	Name	Session
Abayomi, Kobi		Anderson, Robert	
Abebe, Asheber		Anderson, Steven	
Aberson, Christopher L		Anderson, Susan	
Abowd, John M		Anderson-Cook, Christine	
Abrams, Janet		Ando, Hidekazu	
Adak, Sudeshna		Ando, Rie	
Adams, John		Ando, Yuki	
Adeshiyan, Samson A Adharapurapu, Raghavendra D		Andreenkova, Anna Andreev, Kirill	
Adhikari, Akshay		Andrei, Adin-Cristian	
Adhikari, Atin		Andrews, Gary	
Adler, Michele		Andrews, Patricia L	
Adnan, Robiah		Ane, Cecile	
Agarwal, Deepak	.181, 491, 508	Anello, Charles	149, 176, 463
Agresti, Alan	230	Angeles, Gustavo	
Ahluwalia, Jasjit		Anisimov, Vladimir	
Ahmad, Ibrahim		Ankerst, Donna	
Ahmed, S. Ejaz		Annamalai, Alagappan	
Ahmed, Shirin		Annis, David	
Ahmed, Yahia Absanullah Mahammad	, ,	Anstrom, Kevin	
Ahsanullah, Mohammad Ajmani, Vivek		Antzoulakos, D. L Aono, Masaki	
Akinsete, Alfred		Apanasovich, Tatiyana V.	
Alam, Mohammed		Applebaugh, Gwendolyn	
Alamar, Ben		Arab, Ali	
Alamo, Miguel		Aras, Girish	
Alavi, Ásma		Arbogast, Patrick G	
Alber, Susan		Archer, Kellie J	
Albert, James50,	122, 247, 271	Arias, Elizabeth	
Albert, Jeffrey		Arnold, Gerald	
Alberts, K. Scott		Arranz, Miguel	
Albertsen, Peter		Ash, Arlene	
Alegria, Margarita		Ash, Stephen	
Alemayehu, Demissie Alexandridis, Roxana		Ashby, Avery J.	
Al-Ibrahim, Abdul-Hamid		Asher, Jana Aslan, Mihaela	
Allen, Andrew S		Asplund, Kjell	
Allen, Elizabeth		Aston, John A. D.	
Allen, Kirk		Auh, Seongyeon	
Allen, Rich		Ault, Kimberly	
Allenby, Greg M	249, 280	Austin, Peter	194
Allison, David B	4, 74	Aviles, Ivelisse	
Almudevar, Anthony		Babu, G. Jogesh	
Alonso, Julio C		Bacanu, Silviu-Alin	
Altaye, Mekibib		Bacik, Jennifer	
Altman, Barbara M		Bacon, Lynd	
Altounian, Lucy		Badgett, Lee	
Alvey, Wendy Alvir, Jose		Badro, Valerie Bae, Suk Joo	
Alzola, Carlos		Baek, InYoung	
Amaral, Margarida		Baggerly, Keith	
Amemiya, Yasuo		Bagiella, Emilia	
An, Hyonggin		Bai, Haiyan	
Anand, Amber		Bailer, A. John	
Ananthanarayanan, Vijayalakshmi	400	Bailey, Kevin	
Andersen, Torben G		Bain, Raymond	
Anderson, Amber D		Bajorunaite, Ruta	
Anderson, Amy E		Balabadaoui, Fadoua	
Anderson, Billie		Balakrishnan, Narayanaswamy	
Anderson, Emily		Balasubramanian, Raji	
Anderson, Gary		Balch, Alfred	
Anderson, Gregory J		Balkin, Sandy	
Anderson, James		Ball, Michael	
Anderson, Kevin Anderson, Michael		Ball, Patrick Ballman, Karla	

Name	Session
Balluz, Lina	
Banaszak, David	
Bandulasiri, Ananda	
Bandyopadhyay, Dipankar	
Bandyopadhyay, Nibedita	
Banerjee, Anindita Banerjee, Bhramori	
Banerjee, Moulinath	
Banerjee, Shailendra N	
Banerjee, Sibabrata	
Banerjee, Sudipto	
Bang, Heejung	
Bangdiwala, Shrikant	
Banks, David6, 25, 88, 17	
Banthin, Jessica	
Banyopadhayay, Raj	
Bao, Haikun	
Bapna, Ravi Barabba, Vincent P	
Baraniuk, Sarah	
Barber, Jarrett J.	
Barbu, Adrian	
Bardakci, Yasemin (Uu)	
Barker, Chris	
Barlas, Suna	
Barlow, William E	375
Barnett, William A.	
Barnhart, Huiman X	
Baron, Michael	
Barrera, Leah	
Barrett, Bruce Barrett, John D	199, 495
Barron, Andrew	
Barto, Andrew	
Barton, Bruce	
Bartshe, Patrick	147
Baskin, Robert M	
Batcher, Mary25, 132, 16	
Bates, Nancy A.	
Bathke, Arne Battaglia, Michael	
Battaglia, Michael	
Baughman, Andrew	
Baxter, Rodney	
Bayarri, M. J.	
Bear, Moraye	
Beasley, T. Mark4,	33, 74, 316
Beatty, Paul C.	
Beaulieu, Martin	
Beck, Todd L.	
Becker, Diane	
Becker, Lew	
Becker, Patricia Becker, Randy	
Beckett, Laurel A.	
Beckler, Daniel	
Beckman, Thomas J	
Beebout, Harold	
Beer, Brigitte	
Begg, Colin B	
Begum, Munni	
Behler, Jeff	
Behseta, Sam	
Bejleri, Valbona Bekele, Benjamin Neby	
bekele, benjanim meby	09, 102

Name	Session	Name	Session	Name	Session
Beland, Yves		Blair, Johnny		Bradlow, Eric	
Belin, Thomas R55		Blanchet, Jose		Bradsher-Fredrick, Howard	
Belisle, Patrick		Blankenship, Derek		Brammer, Lynnette	
Bell, Denis		Blessing, Colleen		Branson, Michael	
Bell, William		Blight, Sara		Brant, Larry J.	
Bellera, Carine		Bloch, Alan		Braunstein, Andrew	
Bennett, David A	144	Block, Henry W.		Breidt, Jay	
Bensmail, Halima		Blodgett, Robert J		Breiter, David	
Bentley, Michael		Blough, David		Bremer, Ronald	
Berens, Alan P	109	Blumberg, Carol J.		Brewer, Ken	
Bergan, Raymond		Blume, Jeffrey D.		Brick, J. Michael	
Berger, Dale	74	Blumerman, Lisa		Briggs, William	
Berger, James	215, 341, 460	Bobbitt, Patrick A	126	Brill, Percy	
Berger, Martijn		Bobys, Pier		Brillinger, David R	
Berger, Roger		Boch, Steve	15	Brimacombe, Michael	
Berhane, Kiros		Bodner, Todd	147	Bristol, David	
Berhane, Zekarias		Boehm, Rebecca		Brittenham, Gary M	
Berk, Dawn		Boehnke, Michael		Brockwell, Anthony E	
Berk, Marc		Bogie, Kath		Broene, Thomas	
Berliner, Mark		Bognar, Matthew		Broman, Karl W.	
Bernard, Burtschy		Boiano, James M.		Bromley, Christina	
Bernard, Didem		Bokka, Sankar		Bromley, Ron	
Berry, Donald A	119, 218, 345	Bokossa, Maxime		Brooks, Andrew I.	
Berry, Sandra H		Boland, Philip J		Brooks, Harold	
Berry, Scott M		Bollen, Kenneth		Brooks, Robert	
Bersimis, S		Bolstad, William		Brown, Barbara	
Bertaccini, Bruno		Bond, Marjorie		Brown, G. Gordon	
Berwick, Marianne		Bonzo, Daniel C.		Brown, Lawrence	
Berzofsky, Marcus		Boomer, K. B		Brown, Mark	
Bethel, James		Boone, Edward		Brown, Marlo	
Betsy, Payn		Boone, Randall B.		Bryant, Avory C	
Beveridge, Ross		Boos, Dennis		Bryant, Richard	
Beyene, Joseph		Booth, David		Bryant, Victoria L	
Beyene, Negasi		Booth, James G		Bryk, Anthony S.	
Bhat, Gajanan		Booth, Stephane		Buckeridge, David L.	
Bhati, Avinash		Boparai, Navdeep		Buckingham, Janet P	
Bhattacharjee, Manish		Borders, Aaron S.		Budtz-Jorgensen, Esben	
Bhattacharya, Bhaskar		Borkowf, Craig		Buenconsejo, Joan	
Bhattacharya, Sabyasachi		Borkowski, John		Buhamra, Sana	
Bhattacharyya, Amit		Borror, Connie		Buja, Andreas	
Bickel, David		Boscardin, John		Bulaevskaya, Vera	
Bickel, Peter J.		Bose, Jonaki		Bull, Shelley B.	
Bielick, Stacey		Boslaugh, Sarah E		Bullock, Bronson	
Biemer, Paul		Bosley, John		Bullock, Dawn	
Bienias, Julia		Bouffard, Julie A.		Bullock, Randy	
Bigelow, Carol		Bournazian, Jacob		Bunea, Florentina	
Bigelow, Jamie		Boutin, Brenda		Buot, Max-Louis	
Biggeri, Luigi		Bovar, Odile		Burch, Brent	
Bilder, Christopher R		Bowerman, Bruce		Burgert, Mark	
Bilen-Green, Canan		Bowie, Chester		Burke, Brian	
Billor, Nedret		Bowman, F. DuBois		Burke, John	
Binder, David	· · · ·	Bowman, Katherine		Burkom, Howard	
		· · · · · · · · · · · · · · · · · · ·		Burnham, Ken	
Bingham, Derek Bini, Matilde		Box-Steffensmeier, Janet		· · · · · · · · · · · · · · · · · · ·	
'	,	Boyd Enders, Felicity		Burnham, Tom	
Binkowitz, Bruce Birch Joffroy B		Boyd, Windy Boyett, James M		Burns, Eugene	
Birch, Jeffrey B Birlapor, Morrill				Burrill, Gail	
Birkner, Merrill Biogeord Seren		Boyle, James P		Bursac, Zoran	
Bisgaard, Soren Dieben Ellen		Boyle, Linda N		Bursztyn, Dizza	
Bishop, Ellen		Boyle, Michael H		Burt, David	
Bishop, Joseph		Boyle, Walter R		Bushar, Harry	
Biswas, Bipasa		Bozdogan, Hamparsum		Bushery, John M.	
Biswas, Shameek		Bozzette, Samuel		Bushmakin, Andrew	
Biswas, Swati		Brackbill, Robert		Butar Butar, Ferry	
Black, Jock R		Bradburn, Norman		Buttrey, Samuel	
Blackford, Amanda		Bradley, Ralph		Buyske, Steven	91

Name	Session	Name	Session	
Buyuksahin, Bahattin		Chandhok, Promod		
Buzaianu, Elena		Chang, Chih-Hung		
Buzkova, Petra		Chang, Chung-Chou		
Buzoianu, Manuela	123	Chang, Fu-Chuen		
Bzik, Thomas		Chang, I-Shou		
Cadwell, Betsy L		Chang, Jane		
Cai, Bo		Chang, Myron		
Cai, Jianwen		Chang, Sheng-Mao		
Cai, Tianxi		Chang, Theodore		
Cai, Weijie		Chang, Yanping		
Cai, Xueya		Chang, Yi-Ping		
Calder, Catherine		Chao, Chang-Tai		
Camburn, Donald		Chapin, Maryann		
Camm, Jeffrey D		Chapman, David W.		
Campanella, Corinne		Chapman, Judy-Anne		
Campbell, Gregory Campbell, Stephen		Chappell, Gary		
		Chappell, Rick		
Canada, Margaret Canarella, Giorgio		Charnigo, Richard Chatterjee, Arindam		
Canarena, Giorgio Cancelo, Jose R		Chatterjee, Nilanjan		
Candes, Emmanuel J		Chatterjee, Snigdhansu		
Candes, Emmanuer J Cannon, Ann		Chattopadhyay, Somesh		
Canton, Angelo		Chaudhuri, Sanjay		
Cao, Mingyu		Chazdon, Robin		
Cappelleri, Joseph		Chen, Aiyou		
Caragea, Petruta		Chen, Andrew		
Caragiu, Mihai		Chen, Bingshu E.		
Carley, Kathleen		Chen, Chao-Yin		
Carley-Baxter, Lisa		Chen, Chih-nan		
Carlin, Bradley P48, 6		Chen, Chih-Rung		
Carlson, Barbara L		Chen, Chung		
Carlson, Deven		Chen, Cong		
Carlson, Richard R		Chen, Dion		
Carmack, Patrick	131, 183	Chen, Fei		
Carolan, Christopher		Chen, Hua Yun		
Carpenter, Mark		Chen, Hubert J		
Carr, Daniel B		Chen, Hui		
Carriquiry, Alicia		Chen, Inez		
Carroll, Margaret		Chen, Jiahua		
Carroll, Patrick		Chen, Jie		
Carroll, Raymond J13, 172		Chen, Jinbo		
Carter, Christopher K		Chen, John		
Carter, Patricia		Chen, Kani		
Carusi, Charles		Chen, Lihua		
Carvalho, Carlos M		Chen, Ling		
Casella, George		Chen, Lisue		
Caspar, Rachel		Chen, Louis H. Y		
Castelloe, John		Chen, Mei-Hsiu		
Catalano, James D		Chen, Michael		
Cavanaugh, Joseph		Chen, Ming-Hui14, 92		
Cecco, Kevin		Chen, Pai-Lien		
Cerhan, James Chae, Seoung-San		Chen, Peter L Chen, Pinyuen		
Chae, Seoung-San Chalmahartu Hrishilaah				
Chakraborty, Hrishikesh Chakraborty, Sounak		Chen, Qingxia		
2		Chen, Ray-Bing		
Chaloner, Kathryn Chambers, John M		Chen, Rong Chen, Shan		
Chamie, Mary Chan, Chi Keung		Chen, Shijie		
Chan, Chi Keung Chan, Ivan S.F		Chen, Shu-Chuan Chen, Shun-Yi		
Chan, Ivan S.F Chan, Kung-Sik		Chen, Sining		
Chan, Tat		Chen, Song Xi		
Chan, Victor		Chen, Ting		
Chan, Wenyaw		Chen, Wayne		
Chance, Beth		Chen, Wen-Pin		
Chance, Delli		1 OHOH, WCH ⁺ I III		

Name	Session
Chen, Wen-Pin	266
Chen, Won Sun	
Chen, Xiaorong	
Chen, Yeh-Fong	
Chen, Ying Q.	
Chen, Ying Qing	
Chen, Younan	130
Chen, Yuguo	
Chen, Yung-Pin	
Cheng, An-Lin	
Cheng, Bin	
Cheng, Cheng	
Cheng, Jing	
Cheng, Philip	
Cheng, Su-Chun Cheng, Yi	
Chernozhukov, Victor	
Chesnut, Thomas	
Cheung, Ying Kuen51, 74, 147, 2	200 277 330
Chhikara, Raj	
Chia, Jenny	
Chib, Siddhartha	
Chicken, Eric2	
Chickering, David M.	
Chihara, Laura	
Childers, Danny R	
Chin, Paul	
Chinchilli, Vernon M	
Chintagunta, Pradeep	
Chipperfield, James	
Chirila, Costel	
Chiswell, Karen	
Chiu, Chris	
Chiu, Pei-Lu Chiu, Wai F	
Cho, Hokwon A.	
Cho, Iksung	
Cho, Moon J.	
Choi, Boseung	
Choi, Dongseok	
Choi, Hyunyoung	
Choi, Jai W	45, 92, 518
Choi, Taeryon	
Chou, Youn-Min	
Choudhary, Pankaj	
Chouinard, Aline	
Chowdhury, Mridul	
Christ, Aaron Christen, William G	
,	
Christensen, Howard Christensen, Ronald	
Christensen, William F.	
Christiani, David C	
Christianson, Teresa J. H.	
Chromy, James	
Chu, Adam	
Chu, Haitao	
Chu, Maurice	
Chu, Pei-Ling	
Chuai, Shaokun	
Chuang, Yuan-Chuan	
Chuang-Stein, Christy	
Chung, Jain	
Chung, Moo K.	
Churchill, Gary	

Name	Session	Name	Session	Name	Session
		Coull, Brent		Davies, Simon	
Citro, Constance		Couper, Mick	197, 365	Davis, Barry	
Claeskens, Gerda		Couture, Martin	139	Davis, Christopher	
Clark, B. Christine		Cowles, Mary K.		Davis, Gary A.	
Clark, Cynthia Z.F		Cox, Brenda G		Davis, John M	
Clark, Scott		Cox, Christine		Davis, Karen	
Clark, Thomas		Cox, Nancy		Davis, Xiaohong	103
Clark, W. Scott		Craig, Bruce		Davison, Mark	
Clarke, Bertrand		Craig, Sharareh		Davy, Manuel	
		Craig, Terri L.		Dawson, Deborah V	
Clarke, Luka		Craigmile, Peter F.	51, 462	Dawson, Jeffrey	
		Crainiceanu, Ciprian		Dawson, Ree	
		Craiu, Radu	170	Day, Charles	
		Crawford, Myra A.		Dazard, Jean-Eudes J.	
Clegg, Limin		Creel, Darryl		de Andrade, Mariza	
		Crespi, Catherine		De La Cruz, Rafeal	
Cleveland, William S		Cressie, Noel		De la Cruz-Mesia, Rolando	
		Crimin, Kimberly		de la Torre, Jimmy	
		Crist, Tom		de Sousa, Lisete	
		Croghan, Ivana T		de Toledo Vieira, Marcel	
Cocchi, Daniela		Crook, Juanita		De Vos, P	353
	148, 196, 330	Crookston, Nicholas L		Dean, Angela28, 44, 128,	
		Crosslin, David		Dean, Jared	
Coffey, Christopher S		Crouse, Chadd		DeBoef, Suzanna	
		Crowson, Cynthia S	72	Degnan, James	
Cohen, Joel		Crull, Sue		DeGruttola, Victor	
	23, 151, 250, 281, 410	Cubellis, James	152	Dehkordi-Vakil, Farideh	
		Cui, Lu	192	Dejsirilert, S	
Cohen, Steven B		Cui, Xinping		del Castillo, Enrique	
Cohenour, Maria	147	Cui, Yue		del Pinal, Jorge	
Cole, Stephen R		Culpepper, Steve		Delgadillo, Francisco	
		Cummins, James		delMas, Robert	
Collings, Patti		Curry, Charles T		DeMaio, Theresa J	
		Curry, David J		Demets, Dave	
		Curtin, Lester	145, 494	DeMets, David L	
Colosi, Robert		Curtis, Antonio P.	74	Demidenko, Eugene	
, 5		Czajka, John		Demirtas, Hakan	
		D'Agostino, Ralph B	72, 124	Dempster, Arthur P.	
		Dahl, Christian M		Denby, Lorraine	
		Dahl, David		Dendukuri, Nandini	
		Dahlhamer, James		Deng, Hua	
		Dahlin, Brian		Deng, Ling	
		Dai, Hongying		Deng, Min	
		Dai, Ming		Denmead, Gabrielle	
Constantz, George		Dailey, Megan		Denniston, Maxine	
		Daimon, Takashi		Dent, Ayonda	
		DamarAju, C. V		Deppa, Brant	
,		Damberg, Cheryl L.		Derr, Leslie	
/		Damian, Doris		Desgagne, Alain	
		Dandekar, Ramesh A		Deshpande, Jayant V	
Cooley, Daniel		Dang, Xin		Desjardins, Gabriel	
		D'Angelo, Gina		Deutsch, Reena	
		Daniels, Michael		Devault, Arthur	
		Dasgupta, Abhijit		Dever, Jill	
		Dasgupta, Tirthankar		Devidas, Meenakshi	
		Dass, Sarat C.		Devlin, Susan	
1		Datta, Somnath		Devore, Jay	
	73	Datta, Sujay		Dey, Dipak	
*		Davenport, Ernest		Deyoe, Edgar A.	
		Davern, Michael		Dhar, Sunil K.	
		David, Dunson		Diawara, Norou	
Cornell, John	82	Davidian, Marie	2, 225, 364, 443	Diaz, Rafael	
Corradetti, Roberto		Davidson, Gestur		Diaz-Tena, Nuria	96
Costa, Jose A		Davies, Laurie		Dickey, David A.	
		1		Diener-West, Marie	

Session	Name	Session	1
	Duckworth, William M	71	I
99	Duczmal, Luiz	510	I
77, 264	Dudoit, Sandrine	76	H
195	Duembgen, Lutz		I
96	Dufour, Jean-Marie	101, 231	1
510	Dufour, Johane	7	1
	Dukic, Vanja		
471			
34			
188			
28			
47	Dunn, Charles	232	
101	Dunson, David56, 25	52, 375, 404, 515	
	,		
259			
4, 74	,		
	,		
	3, 3		
	Ertim, Sorina		
	Eichenberger, Patrick		
	· · · · · · · · · · · · · · · · · · ·		
	0,		
	,		
	,	, ,	
	Erevelles, Sunil		
			1.1
	Ericson, Matthew		
	$\begin{array}{c} 105\\$	105 Duckworth, William M. 99 Duczmal, Luiz 195 Duembgen, Lutz 96 Dufour, Jean-Marie. 295 Dukic, Vanja 297 Dukic, Vanja 471 DuMouchel, William 34 Dumur, Catherine I. 295 Dukic, Vanja 471 DuMouchel, William 34 Dumur, Catherine I. 296 Durson, Susan W. 281 Duncan, Susan W. 282 Dunson, David. 56, 25 294 Durzao-Arvizu, Ramon. 495 Durazo-Arvizu, Ramon. 496 Durazo-Arvizu, Ramon. 497 Durazo-Arvizu, Ramon. 498 Duval, Sue 259 Duty, Paul 310 Syec, Harold 325, 395 Dwyer, Greg. 310 Eaker, Matrine 326 Eaker, Matrine 339 Eakin, Mark E. 349 Eaker, Marrine, Robert 359 Eaker, Bohert 360<	105 Duckworth, William M. 71

Name	Session
Erkens, Gregory	
Ernst, Lawrence R.	
Escobar, Luis	
Eskridge, Kent	
Esposito, Richard	
Etzioni, Ruth	
Eubank, Randall L.	
Evans, Brian	
Evans, Denis A.	
Evans, Richard	
Evans, Scott	418, 429
Evans, Stephen J.W.	
Evans, Thomas	200
Everson, Michelle	
Eyeramendy, Susana	
Ezzati-Rice, Trena M.	
Faberman, Jason	
Fabrizi, Enrico	
Fader, Peter	
Fahimi, Mansour	
Falk, Eric	
Fallin, M. Daniele	
Faltin, Donna	
Faltin, Fred Famoye, Felix	
Fan, Hui	
Fan, Jianqing	
Fan, Ruzong	
Fan, Shenghua	
Fan, Yanqin	
Fan, Zhaofei	
Fan, Zizhong	
Fang, Fang	
Fang, Hongbin	
Faraday, Nauder	4
Farber, James	
Farrar, David	
Fasoula, Vasilia	
Fay, Michael	
Fay, Robert E.	
Fearn, Dean	
Fecso, Ronald	
Federman, Elizabeth Fedorov, Valerii	
Feingold, Eleanor	
Feiveson, Alan H	
Feldman, Barry	
Feldpausch, Roxanne	
Feng, Shibao	
Ferguson, Gwyn R.	
Ferketich, Amy	
Fernández, José R	
Ferraro, David	
Ferron, John	
Ferry, Nancy	234
Fetter, Matthew J	
Feuer, Eric	
Feuerverger, Andrey	
Ficalora, Robert D.	
Fields, Paul	
Fienberg, Stephen	
Fieuws, Steffen	255, 437
Figueroa-Lopez, Jose E.	
Fijal, Bonnie	
Fillion, Jean-Marc	

Name	Session	Name	Session	Name	Session
Finch, Holmes		Gaffney, Patrick		Getchell, Thomas V	
Finco, Mark		Gail, Mitchell H		Geyer, Susan	
Findley, David		Gaines, Leonard		Gheyas, Ferdous	
Finkelman, Matthew		Gal, Iddo		Ghosh, Arka	
Finkelstein, Dianne		Galesic, Mirta		Ghosh, Debashis	
Fiore, Anthony		Gallagher, Kathleen		Ghosh, Kaushik	
Firth, David		Galle, Elizabeth		Ghosh, Malay1, 45, 64, 2	
Fisher, Diane		Gallimore, Jennie J.		Ghosh, Pulak	
Fisher, John W		Gandhi, Bodapati V. R		Ghosh, Samiran	
Fitch, David		Ganesh, Santhi K		Ghosh, Subir	
Fitzelle, George		Gangnon, Ronald		Ghosh, Sujit K	
Fitzgerald, Mark		Gann, Peter H.		Ghosh-Dastidar, Bonnie	
Fitzmaurice, Garrett M		Gansky, Stuart A.		Giambo, Pamela	
Flanders, Dana		Gao, Andre H		Gibellato, Marilisa	
Fleishman, John		Gao, Chunwang		Gideon, Rudy	
Flint, Katherine H		Gao, Feng		Giesbrecht, Lee	
Florescu, Ionut		Gao, Guozhi		Gijbels, Irene	
Flournoy, Nancy		Gao, Haitao		Gilbert, Peter	
Fodor, Imola		Gao, Long-Long		Giles, Kendall	
Foley, Robert N		Gao, Xiaoming		Gilleland, Eric	
Follett, Kenneth		Gao, Xin		Gillen, Daniel	
Follmann, Dean		Gao, Zhenglei		Gillevet, P	
Forest, Chris E		Gao, Zhong		Gillman, Daniel	
Forrest, Christopher		Garas, Nadra		Giloni, Avi	
Forrester, Terrence		Garber, Molly		Gimotty, Phyllis	
Forsberg, Laura		Gardenier, Turkan K		Ginevan, Michael	
Forsythe, Alan		Gardiner, Joseph C.		Giordani, Paolo	
Foster, Lucia		Gardner, Martha44	, 154, 284, 412, 504	Girard, Claude	
Foulkes, Andrea S		Garfield, Joan		Giroux, Suzelle	
Frangakis, Constantine	251	Garner, LaTonya		Givens, Geof	
Frankel, Martin		Garner, Thesia I		Gizlice, Ziya	
Frankel, Martin R		Garrard, Judith M		Gjestvang, Christpher	
Franklin, Christine A	121	Garrett, James A.		Glaz, Joseph	
Frankovic, Kathleen		Gassmann-Mayer, Cristiana		Gleaton, James	
Frechtel, Peter	406	Gastwirth, Joseph L.	69, 80	Glenn, Nancy	
Fredericksen, Zach	106	Gates, Gary	60	Gleser, Leon J.	
Freedman, David		Gates, Gerald	97	Glidden, David	
Freedman, Jon		Gather, Ursula		Glynn, M. Kathleen	
Freeman, John		Gauderman, W. James		Glynn, Peter W.	
Fresen, John	401	Gauss, C. Heath	147, 200	Glynn, Robert	
Frey, Daniel		Gaydos, Brenda L		Gneiting, Tilmann	
Frey, Jesse		Ge, Nanxiang		Godfrey, A. Blanton	
Frey, Michael		Ge, Sean	168	Goebel, Jan	
Frey, Robert		Ge, Xin		Goeken, Ronald	
Fricker, Ronald		Ge, Yongchao		Goel, Prem	
Fricker, Scott		Gebregziabher, Mulugeta	198	Goel, Sanjay	
Fridley, Brooke	403	Gedeon, Ralph	147	Goetghebeur, Els J	
Froelich, Amy G	71	Gehrman, Philip	74	Goh, Chuan	
Fry, Ben	209	Gel, Yulia	69	Goksel, Huseyin	
Fu, James C		Gelfand, Alan E	64, 432, 508	Golan, Amos	
Fu, Wenjiang		Geliazkova, Maya		Goldberg, Judith D.	
Fuentes, Montserrat		Geller, Daniel	147	Goldenberg, Karen	
Fugate, Michael		Geller, Nancy L	94	Goldfarb, Heidi	
Fujiwara, Koji		Gelman, Andrew	16, 204, 256, 521	Goldfrank, Lewis R	
Fukawa, Nobuyuki		Genschel, Ulrike	457	Goldin, Jonathan	
Fukuda, Keiji		Gentle, James	,	Goldsmith, Charles H	
Fulcomer, Mark C	74, 152, 272	Gentleman, Jane		Goldsmith, Elizabeth S	
Fuller, Wayne A	145, 263, 453	Genton, Marc G		Goldsmith, L. Jane	
Fullerton, Tom		George, Edward I		Goldstein, David B	
Furrer, Reinhard		George, Varghese		Golnabi, Saeed	
Fyfe, Norman		Gerald, William		Gomes, Tony	
Gabriel, Sherine E		Gerig, Tom		Goncalves, Paulo	
Gabrosek, John	161	Gershunskaya, Julie B		Gonzalez, Jr., Joe Fred	
Gadbury, Gary		Gerzoff, Robert B		Goodall, Colin	

Name	Session	Name	Sessior
Goodson-Espy, Tracy		Guha, Subharup	
Gooley, Ted		Gui, Jiang	
Gopal, Sucharita		Guillas, Serge	
Gordon, Alexander Y		Guimaraes, Paulo	
Gordon, Iain J		Guindani, Michele	
Gorman, Dennis		Gullion, Christina M.	
Gosky, Ross		Gulyas, Steve	
Goswami, Gopika		Gunaratna, Nilupa S	
Gotway Crawford, Carol A		Gunn, Laura H.	
Gould, Robert		Gunn, Roger N.	
Govindarajulu, Usha S		Gunst, Richard	
Goyal, Lovely		Guo, Cheng-En	
Graham, Jinko		Guo, Hongwen	
Graham, Jonathan		Guo, Wenge	
Graham, Petra		Guo, Wensheng69	9, 183, 232, 390, 43
Gramacy, Robert B		Guo, Xiang	
Grant, William		Guo, Xu	
Grass, Peter		Guo, Yaqian	
Grau, Eric		Guo, Ying	72, 144, 19
Graubard, Barry	145	Guo, Yu	35
Gray, Brian		Gupta, Arjun K	
Gray, J. Brian	199	Gupta, Mayetri	
Gray, Mary		Gupta, Sudhir C	
Gray, Robert J		Gurka, Matthew J	25
Graziosi, Alicia		Gustafson, Paul	
Greco, William R		Guttorp, Peter	
Green, Jeffrey		Gvetadze, Roman	
Green, Roland	62	Haber, Michael	
Green, Timothy		Habermann, Hermann	
Greenberg, Brian	54	Habte, M. Leeann	
Greenblatt, Janet		Habtzghi, Desale	
Greene, Mark H		Hadgu, Alula	
Greenhouse, Joel		Hadjiliadis, Olympia	
Greenland, Sander		Hagan, Joseph L.	
Greenwood, Celia C. M		Hagerty, Michael R.	
Gregas, Matt		Hagwood, Charles	
Grego, John		Haines, Dawn E.	
Gregoire, Timothy G		Halasz, Sylvia	
Gregori, Dario		Hale, Tom	
Grevstad, Nels		Hall, David Warren	
Grieve, Andrew P		Hall, H. Irene	
Griffin, Richard		Hall, John	
Griffith, William		Hall, Peter	
Griffiths, Richard		Hall, Sandra	
Griscom, Bronson		Hall, Stephen D	
Groeneboom, Piet		Halloran, M. Elizabeth	
Groenen, Patrick J. F		Hallum, Cecil	
Gröhn, Yrjö		Hamada, Chikuma	
Gromala, Theresa J		Hambleton, Ian	
Gross, Donald		Hamdan, Hasan	
Gross, Emily		Hamel, Marc	
Gross, John E		Hamlin, Kenneth L	
Gross, Shulamith T		Han, Bing	
Grossman, Helene		Han, Gang	
Grossman, Robert		Han, Jian	
Grove, John		Han, Jing	
Groves, Robert		Han, Jun	
Gruber, Michael		Han, Shu	
Gruen, Bettina		Han, Yi	
Gryparis, Alexandros		Hand, Brian M.	
Gu, Hong		Hand, David	
Gu, Xun		Handcock, Mark S	
Guan, Weihua		Handzel, Amir	
Guan, Yongtao		Hankey, Benjamin	
Guciardo, Christopher J		Hanley, James	

Name	Session
Hanley, William G	
Hannig, Jan	
Hans, Chris Hansen, Ben B	
Hansen, Elizabeth	
Hansen, Mark H11	
Hansen, Peter R	
Hao, Hongsheng	
Harahush, Irma F Haran, Murali	
Hardie, Bruce	
Hardin, J. Michael	
Hardin, Johanna	
Hardnett, Felicia	
Hardy, Ann M Hare, David	
Hare, Lynne	
Harms, Susan L.	
Harrar, Solomon	
Harrell, Jr., Frank E	
Harris, Crystal Harris, Ian	
Harris, Jared	
Harris, John L	
Harris, Kenneth	
Harris-Kojetin, Brian A.	
Harrod, Leigh Harter, Rachel	
Hartigan, John A.	
Hartlaub, Brad	
Hartmann, Lynn	
Hartzell, Michael	
Harvill, Jane Harville, David	
Haslett, Stephen J	
Hassad, Rossi	
Hassanein, Khatab	
Hassanein, Ruth Hastie, Trevor	
Hauser, David	
Hauser, Elizabeth	
Hausken, Elvira	
Have, Thomas T	
Hawala, Sam	
Hawkins, Douglas M29 Hays, Ron D	
He, Chong Z.	
He, Juan	200
He, Qimei	
He, Ran He, Xuming	
He, Yi	
He, Yijun	
He, Yulei	146
He, Zhuoqiong	
Headrick, Todd C Healy, Michael R	
Heckerman, David	
Hedayat, Samad	
Hedges, Larry V	253
Heeringa, Steven G.	
Heine, George Heiner, Karl	
Heiny, Erik	
Heitjan, Daniel	

Name	Session	Name	Session	Name	Session
Helba, Cynthia		Holt, Melinda		Hummer, Amanda	
Helenowski, Irene B		Holte, Sarah		Hung, H.M. James	
Helterbrand, Jeffrey		Holton, Michael W.		Hung, Hsien-Ming (James)	
Hengartner, Nick		Holtz, Ann E		Hunter, Jennifer E.	
Henry, D		Hong, Bo		Hunter, Susan	
Henry, Eric		Hood, Catherine H		Huo, Xiaoming	
Henry, John		Hooker, Giles		Huque, Mohammad	
Henry, Kimberly		Hooten, Mevin B.		Hur, Kwan	
Hern•n, Miguel A		Hopke, Philip K.	167	Hurt, Richard D	
Hernandez-Garcia, Luis		Horel, Scott	196	Huso, Manuela	
Hero, III, Alfred O		Horton, Nicholas J	144	Huson, Les	
Herrera, Enrique	4	Horvath, Steve		Hussain, Ajaz S.	
Herring, Amy H		Hosking, J. R. M.		Hutwagner, Lori	
Hertzberg, Vicki S		Hossain, Monir	106	Hwang, Dar Shong	
Hess, Melinda		Hou, Qingjiang	143	Hwang, J. T. Gene	62
Hesterberg, Tim C		Houdre, Christian	229	Hwang, Yi-Ting	
Hewitt, Kyle		House, Leanna	6	Hychka, Kristen	
Heyer, Nicholas J	147	Houwing-Duistermaat, Jeanine	63	Hydorn, Debra L	
Heyse, Joseph F		Hovey, Peter		Hyslop, Terry	61, 355
Hickey, Lisa		Howard, George		Hyson, Rosemary	
Hickson, DeMarc		Howe, Andromache		Iachan, Ronaldo	
Higbee, Shawn		Howington, Eric B	199	Iannacchione, Vincent	
Higgs, Brandon		Hripcsak, George	51	Ibrahim, Joseph G.	92, 216, 225, 447
Highland, Kristin		Hsiao, Chinfu		Iceland, John	
Higuchi, Tomoyuki		Hsieh, Fushing	252	Iglesias-Gonzalez, Sigfrido	65
Hilbe, Joseph		Hsieh, Ping-Hung	68	Iglewicz, Boris	
Hill, Andrew		Hsin, Che-Wei		Ii, Yoichi	
Hill, Elizabeth		Hsiung, Chao A.		Illius, Andrew W.	
Hill, Jennifer		Hsu, Jason		Imai, Kosuke	
Hill, Joan M		Hsu, Li		Imholte, Nick	
Hilton, Sterling		Hsu, Yu-Yi		Imoto, Śeiya	
Hines, Constance		Hu, Ashlee		Imrey, Peter	
Hinkley, David		Ни, Во		Ing, Ching-Kang	
Hintze, Eric		Hu, Mingxiu		Ingall, Timothy J	
Hinz, Rainer	5	Hu, Pingzhao		Ingram, Debra K.	
		Hu, Simin		Inlow, Mark	
Hirakawa, Akihiro		Hu, Wenhua		Inoue, Lurdes Y. T.	10
Hitchcock, David B		Hu, Xiaojun		Iriarte, Beimar	
Ho, Hwai-Chung	5	Hu, Ye	145	Irion, Sannah	
Ho, Lop-hing	141	Hu, Zonghui		Isaacson, Marc	
Hoang, Thu		Huang, Chiang-Ching		Isaksson, Annica	
Hobbs, Tom		Huang, Chunfeng		Ishwaran, Hemant	
Hodges, James		Huang, Gary		Ismaila, Afisi	
Hodges, Ken		Huang, Haiyan		Iversen, Edwin	
Hoerl, Roger W	41	Huang, Hsin-Cheng		Izem, Rima	
Hoeting, Jennifer A		Huang, Jian		Izenman, Alan J.	
Hoff, Peter		Huang, Jianhua	13	Izsak, Yoel	
Hoffman, Heather		Huang, Lan		Jabbour, Zeina	
Hoffmann, Raymond G		Huang, Mei Ling		Jacob, Thomas	
Hofmann, Glenn		Huang, Miao-Kuan		Jacobs, David	
Hofmann, Heike		Huang, Mong-Na L.		Jacobson, Guy	
Hogan, Howard R		Huang, Rong		Jacqmin-Gadda, Helene	
Hogan, Joseph		Huang, Shuguang		Jahan, Nusrat	
Hogan, William R		Huang, Tao		Jain, Anil	
Hogarty, Kristine		Huang, Xianzheng		Jalaluddin, Muhammad	
Hoggatt, Katherine		Huang, Xuelin		James, Brian L.	
Hoijtink, Herbert		Huang, Yao		James, David A.	
Holan, Scott		Hubble, David L.		Jamshidian, Mortaza	
Holck, Peter		Huerta, Gabriel		Jandhyala, Venkata K	
Holcomb, John		Huff, Larry L.		Jang, Donsig	
Holden, Sarah A		Hughes Hallett, Andrew		Jang, Woncheol	
Hollander, Myles		Hughes-Oliver, Jacqueline M		Jank, Wolfgang	
Holmes Rowell, Ginger		Huh, Seungho		Janney, Carol A.	
Holmes, Susan		Hui, Siu		Jansen, Maarten	
Holsinger, Kent E	,	Hulting, Fred		Jayawardhana, Ananda A	
i ioisiligei, iXellt E		1 munning, med		jayawarunana, milanua /i	

Name	Session	Name	Sessio
edynak, Bruno M		Jones, Albyn	.49
eeves, Alan K		Jones, Ann E	
effery, Caroline		Jones, Chris	
eliazkov, Ivan		Jones, Galin	
Jelks, Howard L.		Jones, Jr., Arthur	
Jemiai, Yannis		Jones, Michael E	
Jeng, Mah		Jones, Stephen	
Jeng, Shuen-Lin	109, 128	Jones, Tamekia	
Jensen, Shane		Jong, Yi-Kuan	
Jensen, Willis	,	Jonsson, Niclas	
Jeon, Sangchoon		Joo, Jungnam	
Jeong, Seok-Oh		Joo, Yongsung	
Jeon-Slaughter, Haekyung		Jordan, Frank	
Jernigan, Robert		Jordan, Joy	
Jersky, Brian		Joseph, Katie	
Jeske, Daniel R		Joseph, Lawrence	
Jewell, Nicholas Jezek, Kenneth		Jouini, Tarek Jovanovic, Borko	
Ji, Chuanshu		Ju, Junchang	
ia, Xinwei D		Juang, Jyh-Lyh	
liang, Caroline		Judkins, David R.	
liang, Guoyong		Jackins, David II.	416, 453, 47
liang, Huiping		Jung, Sin-Ho	
liang, John G		Kachman, Stephen	
liang, Luohua		Kaciroti, Niko	
liang, Qi		Kadane, Joseph B	
liang, Qi		Kadlowec, Jennifer	
liang, Shih-Sheng		Kafadar, Karen	
liang, Thomas J	401	Kahn, Katherine	
iang, Wenxin		Kahr, Maureen	
liang, Xiaoping		Kaiser, Christopher J	
liao, Juhui		Kaiser, Jeff	
lin, Bo		Kaiser, Mark S.	
Jin, Jiashun		Kaiser, William	
lin, Kun		Kaizar, Eloise	
in, Xiaoping		Kakamu, Kazuhiko	
in, Zhezhen		Kalaylioglu, Zeynep	
iroutek, Michael R		Kale, Balkrishna	
loffe, Marshall M Iohanis, Paul		Kale, Malhar Kali, Jennifer Czuprynski	
ohannes, Michael		Kalsbeek, William D.	
ohannesson, Gardar		Kaluzny, Stephen	
Johannesson, Gardar	· · · ·	Kang, Kee-Hoon	
ohns, Christopher		Kang, Sangwook	
ohns, Craig		Kanouse, David E.	
ohnson, Andrea G		Kaplan, Daniel	
ohnson, Barry		Kargin, Vladislav	
ohnson, Brent		Karl, Leann	
ohnson, Christopher H		Karon, John	
ohnson, Craig A.		Karr, Alan F.	
ohnson, Devin S		Karrison, Theodore G	
ohnson, H. Dean	52	Kashihara, David	
ohnson, Jacqueline		Kass, Robert E	
ohnson, John		Kasturiranta, Dhanuja	
ohnson, Laura L		Katki, Hormuzd	
ohnson, Louise		Katz, Barry	
ohnson, Norman		Katzoff, Myron	
ohnson, Robert E		Kauermann, Goeran	
ohnson, Rodger V		Kaufman, Steven	
ohnson, Roger		Kaur, Harsohena	
ohnson, Timothy D		Ke, Chunlei	
Johnson, Wes		Kearney, Anne T.	
Johnston, Patrick R		Kearney, Patricia	
Jolliffe, Flavia		Kedem, Ben	
Joner, Michael D	106	Keer, David	

Name	Session
Kegan, Bonnie	
Kelderman, Henk	
Kelemen, Arpad	
Keles, Sunduz7	
Kelleher, Thomas	
Kelley, James	224
Kelley, Mark E	
Kelly, Rob	
Kendall, Arthur	410, 518
Kendziorski, Christina	
Kennedy, Jallah M	74
Kennedy, Richard E	
Kennel, Timothy Lynn	
Kennickell, Arthur	
Kepler, Thomas B	215
Kerman, Jouni	
Kery, Marc	
Khalili, Abbas	
Khare, Meena	
Khare, Shree P.	
Khatoonabadi, Mojgan	
Khurana Hershey, Gurjit K	
Khuri, André I	
Kianifard, Farid	
Kibria, B. M. Golam	
Kiessler, Peter	
Kiffe, Thomas R	
Kim, Bong	
Kim, Dong-Yun Kim, Elizabeth	
Kim, Gunky	
Kim, H. M.	
Kini, H. W	
Kim, Hyun	
Kim, Hyune-Ju	
Kim, Hyun-joo	
Kim, Jae-kwang	
Kim, Jay H.	
Kim, Jay J238, 36	
Kim, Jinseog	
Kim, Jong S	
Kim, Jong-Min	145, 520
Kim, Kyongryun	
Kim, Lee-Lian	
Kim, Mi-Ok	
Kim, Myung Suk	101
Kim, Sinae	
Kim, Sungyong	518
Kim, Sun-Woong	321, 499
Kim, Tae Hoon	
Kim, Yongdai	270
Kim, Yongku	
Kimberly, Robert P	
Kincaid, Charles	
Kincannon, Charles Louis	
King, Carol S.	
King, Miriam	
Kingsbury, Lilliam	
Kinkle, Karen	
Kinney, Satkartar	
Kinyon, David	
Kiral, Gulsen	
Kirkendall, Nancy18 Kissling, Grace E.	74 275
Klebanov, Lev	

Name	Session	Name	Session	Name	Session
Klein, John P		Kulasekera, K. B		Lash, Timothy L	
Kleinbart, Martin		Kulkarni, Pandurang M		Lasod, Rohit	
Klep, Jozica		Kulkarni, Priya		Last, Michael	
		Kulldorff, Martin		Lattin, James	
Klingenberg, Bernhard		Kundra, Inderjit		Lattyak, William J	
Knight, Lisa		Kuo, Kun-Lin		Lavin, Philip	
Knisley, Jeff			14, 441	Lavine, Michael	
Knofczynski, Gregory		Kuo, Yen-Hong		Lavori, Philip W	
Knott, Martin		Kustra, Rafal		Lawless, Jerry	
Knowles, Carol		· · · · · · · · · · · · · · · · · · ·		Lawrence, Charles	
Kobayashi, Mei		/	109, 276	Lawrence, Earl	
Koch, Gary G		· · ·		Lawson, Andrew	
		1 /		Lazar, Nicole	
Kodell, Ralph			147	Le, Thanh	
Koglin, Joerg				Leaver, Sylvia G	
Kogure, Atsuyuki				LeBlanc, Michael	
Kohlschmidt, Jessica				Ledolter, Johannes	
Kohn, Robert				Lee, Carl	
Kohnen, Christine		1 '		Lee, Chun-In C	
Kokkotos, Fotios				Lee, Herbert	
Kolaczyk, Eric				Lee, Hyun Suk	
Kolassa, John				Lee, Hyunsook	
Kolenikov, Stanislav				Lee, J. Jack	
Kollegal, Manohar				Lee, Jack	
Koller, Florian				Lee, Jack C	· · ·
Kondratovich, Marina			74	Lee, James S.	
Kong, Fanhui				Lee, John D	
Kong, Lan			149, 463	Lee, Joo Yeon	
Kong, Maiying				Lee, Ka Lok	
Konigsberg, Sheryl				Lee, Keunbaik	
Koning, Alex				Lee, Kwan R.	
Kornbau, Michael E				Lee, Kyung	
Koschat, Martin		1 1		Lee, Luen	
Koski, Eileen				Lee, Martha	
Koslowsky, Sam		· · · · · · · · · · · · · · · · · · ·		Lee, Mei-Ling T	
Kosorok, Michael				Lee, Michael	
Koti, Kallappa		1 · · · · ·		Lee, Stephen S.	
Kott, Phillip S		· · ·		Lee, Sunghee	
Kou, Samuel		· · · · · · · · · · · · · · · · · · ·		Lee, Tae Hoon	
Koul, Hira L	· · · · ·	1 '		Lee, Thomas	
Koutras, Markos		, 0		Lee, Timothy	
Kowalski, Jeanne				Lee, Yoonkyung	
Kowalski, Scott		· · · · · · · · · · · · · · · · · · ·		Leeds, Elizabeth	
Koyama, Tatsuki		Landis, J. Richard		Lefter, Alexandru	
Kraber, Shari		1 ¹		Legg, Jason C	
Kramer, Joan				Legler, Julie	
Krantz-Kent, Rachel				Lehoczky, John	
Krawchuk, Sheila A				Lei, Nie	
Krejsa, Elizabeth				Leiby, Benjamin	
Krenzke, Thomas R		, , ,		Leifer, Eric	
Kretz, Larry O		1 7		Leisch, Friedrich	
· · · · · · · · · · · · · · · · · · ·				Leman, Scotland	
Krishen, Alok				LeMasters, Grace	
				Lenderking, William R	
				Lenk, Peter J.	
Kromrey, Jeffrey		, ,		Lent, Arnold	
				Lent, Janice	
Krotki, Karol		1 1		Lenth, Russell V	
		· · · · · · · · · · · · · · · · · · ·		Leon Gonzalez, Roberto	
Kryscio, Richard		0,		Leon, Ramon V.	
		A		Leonov, Sergei	
		· · · · · · · · · · · · · · · · · · ·		Lepkowski, James M	
Kuhfeld, Warren F			26, 49, 263, 367, 528	Lepski, Oleg	
Kuhn, Louise			72	Lesser, Lawrence M.	
Kuiper, Shonda	74	Larson William		Lesser, Virginia	145 220

Name	Session	Name	Sessio
Lessner, Lawrence		Liddle, Elizabeth	1
_etac, Gerald		Liebman, Jeffrey	
Leung, Bartholomew		Liechty, John	
Levin, Bruce		Liechty, Merrill	
Levin, Kerry		Lim, Johan	
Levin, Linda	74	Lima, Joao	
Levine, Michael		Lin, Carol Y	
Levine, Richard		Lin, Charles	4
Levy, Martin		Lin, Chen-Sheng	
Levy, Paul		Lin, Chun-Sui	4
Lewin-Koh, Nicholas		Lin, Danyu	3
Lewis, David D		Lin, Feng-Chang	1
Lewis, Jerry	234	Lin, Feng-Min	
Li, Bin		Lin, Hai (Kevin)	1
Li, Bing		Lin, Haiqun	4
Li, Bo		Lin, Herbert	3
Li, Bogong		Lin, Hui-yi	2
Li, Chaoyang	74	Lin, Jing-Ping	
Li, Cheng		Lin, Julia	3
Li, Chin-Shang		Lin, Lillian S	· · · · · ·
Li, Dong		Lin, Nan	
Li, Erning		Lin, Qihua	
Li, Fan		Lin, Rongheng	
Li, Fang		Lin, Shili	
Li, Fang		Lin, Shu Chuan	
Li, Gang		Lin, Shu-Hui	
Li, Gang		Lin, Tsung-I	
Li, Hongzhe		Lin, Wan-Yu	
Li, Huaixiang		Lin, Wei	
Li, Huiling		Lin, Xiaodong	
Li, Jianjun		Lin, Xihong2,	
Li, Jinhui		Lin, Yachen	
Li, Jun		Lin, Yi	
Li, Ker-Chau		Lin, Yong	
Li, Kuo-Ping		Lindborg, Stacy R.	
Li, Lang		Lindeman, Mark	
Li, Lexin		Lindrooth, Richard	
Li, Lingling		Lindsay, Bruce G	
Li, Lung-An		Ling, Xiang	
Li, Na		Link, Michael W.	
Li, Qian H		Linse, Kyra	
Li, Qianqiu		Liou, Michelle	
Li, Runze		Lipkovich, Ilya	
Li, Ta-Hsin		Lipovetsky, Stan	
Li, Tao Li, Tia Oiana		Lipsitz, Stuart	
Li, Tie-Qiang		Litras, Marika	
Li, Xiaobai		Litt, Brian	
Li, Xiaoming		Littell, Ramon	
Li, Xiaoxi		Little, Brian T	
Li, Yan		Little, Roderick J	
Li, Yan		Liu, Aiyi	
Li, Yehua		Liu, Anna	
Li, Yen-Peng Li, Yi		Liu, Chaofeng	
Li, 11 Li, Yingfu		Liu, Dawei	
Li, Tingru Li, Yingxing		Liu, Fang Liu, Fei	
, 0 0			
Li, Yue Li, Zhengrong		Liu, Gang Liu, Geoffrey	
Li, Zhengrong			
Liang, Feng		Liu, Honghu	
Liang, Gang		Liu, Hongji	
Liang, Hua		Liu, Hua	
Liang, Li		Liu, Hung-Kung	
Liang, Yu		Liu, Jen-Pei	
Liang, Yulan		Liu, Jiajun	
Liao, Qiming		Liu, Jiawei	

Name	Session
Liu, Jingchen	204
Liu, Jingxia	
Liu, Juan	
Liu, Jun	
Liu, Jun S	
Liu, Junfeng	
Liu, Jyh-Charn	
Liu, Kejun	
Liu, Kiang	
Liu, Lian	
Liu, Liang	
Liu, Lin	
Liu, Linxu	
Liu, Lon-Mu	200, 360
Liu, Mengling	95
Liu, Minzhi	138
Liu, Peng	
Liu, Peng	
Liu, Pin-Shuo	
Liu, Qing	
Liu, Regina	
Liu, Rong	
Liu, Shu-Chen	
Liu, Thomas	
Liu, Wei Liu, Xinhua	
Liu, Xiuwen	
Liu, Xuefeng	
Liu, Xueli	
Liu, Yan	
Liu, Yan	
Liu, Yufeng	
Liu, Zhenqiu	63
Livermore Auer, Paul W.	454
Lo, Annie Y	
Lo, Shaw-Hwa	
Loader, Catherine	
Lock, Robin	
Lockwood, J. R	
Loeppky, Jason	
Loft, John	
Logan, Brent	
Logvinenko, Tanya Loh, Ji Meng	
Loken, Eric	
Lordon, Wendy B.	
Long, Qi	
Looareesuwan, Sornchai	
Looney, Stephen	
Lopes, Hedibert F.	
Lopez-Pintado, Sara	
Lorenz, Douglas J.	
Lott, Juanita Tamayo1	
Lou, Wendy	
Loudermilk, Clifford L	
Loughin, Thomas44, 153, 10	
Louie, Mary M.	
Louis, Thomas A248, 24	
Love, Tanzy	
Lovett, Marsha	
Lu, Fan	
Lu, Guanhua Lu, Haolan	
Lu, Haolan Lu, Hollington	
Lu, J. C12	
ьч, ј. О	20, 194, 270

Name	Session	Name	Session	Name	Session
Lu, Jun		Majumdar, Dibyen		Mauromoustakos, Andy	
Lu, Leiyan		Mak, Tak K.		Mayo, Matthew S.	
Lu, Michael		Male, Alisa		Mayo, Merrilea	
Lu, Shou-En		Malec, Donald		Mazumdar, Madhu	
Lu, Wenbin		Mallick, Bani		McBride, Sandra	
Lu, Xinfang		Mallick, Madhuja		McCaffrey, Dan	
Lu, Ying		Mallinckrodt, Craig		McCall, Brian	
Lu, Ying		Malone, Christopher		McCann, Judith J.	
Lu, Zhan-Qian J		Maloney, Shaun		McCann, Melinda	
Lu, Zheng		Mamdani, Muhammad		McCarthy, William	
Luck, Jeff		Man, Michael		McCausland, William	
Lucksiri, Aroonrut		Manatunga, Amita K		McClelland, Robyn	
udgate, Kathleen		Manchanda, Puneet		McCool, John I	
Luery, Donald M		Mandal, Abhyuday		McCracken, Jill	
Lumley, Thomas		Mandel, Igor	196, 233, 360, 362	McCullagh, Peter	
Lund, Robert		Mandrekar, Jay	191, 225	McCulloch, Robert	
Lunde, Asger		Mandrekar, Sumithra J		McCune, Ennis D	
Lunsford, Myrtis L	71	Mangione, Carol M		McCune, Sandra L.	
Luo, Amy		Manichaikul, Ani		McCutchen-Maloney, Sandra L	
Luo, Rosy		Manning, Chris		McCutcheon, Allan	
Luo, Ruiyan		Manrique, Daniel		McDermott, Aidan	
Luo, Xianghua		Mansfield, Edward		McDermott, Michael P	
Luo, Xiaodong		Mao, Changxuan		McDonald-Johnson, Kathleen M	
Luo, Xiaohui		Maples, Jerry		McDowney, Preston	
Lupardus, Carol		Marasinghe, Mervyn G		McElroy, Tucker	
Lusk, Chris		Marchette, David		McGee, Monnie	
		1 2		1 ⁷	,
Lussier, Robert		Marculewicz, Adam Marcus, Michele		McGhee, Charles	
Luszcz, Mary		,		McGorray, Sue	
yke, Audrey		Marcus, Sue M.		McGrath, David	
_yke, Jennifer		Margosches, Elizabeth		McGrath, Richard	
_yles, Robert		Mariano, Louis T		McGready, John	
_ymp, James		Marin, Jean-Michel		McGwin, Gerald	
_ynch, James		Marin, Ofelia		McIntosh, Avery L.	
_ynch, Kevin		Mario, Trottini		McIntyre, Julie	
ystig, Theodore	74	Marjoram, Paul		McIntyre, Kevin	
Ma, Haijun		Mark, Steven		McKean, Joe	
Ma, Haiming		Markatou, Marianthi	51	McKenna, Matthew	
Ma, Larry		Markhonko, Vladimir		McKenney-Easterling, Mary	
Ma, Ping		Marler, Matthew		McKenzie, Jr., John	
Ma, Shuangge		Marriott, Paul		McLaren, Christine	
Ma, Zhenxu J		Marron, James		McLaughlin, Joanna F	
Maa, Jen-Fue		Marsh, Lawrence		McMahon, Paul	
Maasoumi, Esfandiar		Marshall, J. Brooke		McMenamin, Terence M	
Maathuis, Marloes		Martin, Jennifer		McMurry, Timothy	
Maboudou-Tchao, Edgard M		Martin, Peilan		McNally, Richard	
		1 · · · · · · · · · · · · · · · · · · ·			
Maca, Jeff		Martin, Tamara		McNamara, Laura	
MacEachern, Steven N 127, 1		Martin, Yvonne		McNeney, Brad	
	327, 387, 409, 450	Martinez, Rochelle		McNulty, Erin	
Mach, Lenka		Martinez, Wendy		McPeek, Mary Sara	
Machlin, Steven		Marzjarani, Morteza		McRoberts, Ronald E.	, ,
Machowski, Jason D		Masashi, Goto		McWeeney, Shannon	
MacNeill, Ian		Masken, Karen		Mease, David	
Macready, William G		Mason, Christopher	134	Mee, Robert	
Madans, Jennifer		Mason, Robert L		Meek, Christopher	
Madigan, David 9, 39, 116, 1	65, 227, 244, 306,	Massam, Helene M		Meeker, William Q109,	128, 295, 457, 524
-	331, 379, 501	Massell, Paul B.		Meekins, Brian	405, 499, 528
Madsen, Richard	· · ·	Massey, Kenneth		Meekins, John F	
Maechler, Martin		Masson, Gerald		Mega, Michael S.	
Magnan, Shon		Masters, Wen		Mehrotra, Devan	
Magnasco, Marcelo O		Mathias, Rasika		Mehrotra, Jyoti	
Mah, Jeng		Mathur, Sunil		Mei, Yajun	
Mahnken, Jonathan		Matis, James		Meier, Kristen	
Mai, Enping (Shirley)		Matis, Tim I		Meier, Paul	
Maiti, Tapabrata		Matsuo, Hisako		Meiring, Wendy	
Maitra, Ranjan	517	Mau, Bob	117	Meller, Christopher	473

Name	Session	Name	Session	
Melnick, Edward	68	Monlezun, Charles	4	
Meloche, Jean	171	Monrose, Fabian	4	
Melroe, Shelly		Monsell, Brian C.		
Melrose, Ann	121	Monsour, Michael		
Melvin, Patricia	54	Montgomery, Douglas		
Mena, Ramsés H		Monti, Katherine	2	
Mendes de Leon, Carlos F		Montolio, Daniel	1	
Meng, Xiao-Li	16, 204, 265	Moore, Dirk F	1	
Menius, Alan	472	Moore, E	3	
Mera, Robertino M	494	Moore, Jeffrey	1	
Mergel, Victor		Moore, Kevin	4	
Merl, Daniel		Moore, Kristin A.		
Mets, Laurens		Moore, Renee	455, 5	
Metter, E. Jeffrey	437	Moore, Thomas	3	
Meyer, Mary		Morales, Carlos J.		
Meyers, Patrick	184	Morgan, Carolyn		
Meza, Jane L		Morgan, III, Morris H		
Mezera, Robert		Morganstein, David		
Miao, Weiwen		Morgenthien, Elizabeth A		
Miaou, Shaw-Pin		Morisette, Jeffrey		
Michael, Akritas G		Morning, Ann		
Michael, Larry		Morra, Bruno		
Michailidis, George		Morrell, Christopher		
Michalak, Sarah		Morris, Carl N.		
Midthune, Douglas		Morris, Jeffrey S		
Milander, Evert		Morris, Max		
Miles, Michael		Morris, Robert		
Miller, David P		Morrison, Rebecca		
Miller, Herbert		Morrison, Rebecca L		
Miller, Jackie		Mortlock, Mary		
Miller, Jane		Morton, S		
Miller, Julie Miller, Kristen S		Moser, Barry K.		
Miller, Renee		Mosier, Michael Mosley, Paul		
Miller, Steve				
Milliken, George		Mosquin, Paul Moye, Lemuel		
Min, Wanli		Muddiman, David		
Minato, Hiroaki		Mueller, Hans-Georg		
Minhajuddin, Abu		Mueller, Peter1, 14, 5		
Minin, Vladimir N		Mugdadi, Abdel		
Minino, Arialdi		Mugglin, Andrew		
Minnotte, Michael		Mukerjee, Hari		
Miranda, Marie L		Mukerjee, Rahul		
Miro-Quesada, Guillermo		Mukherjee, Bhramar		
Mishra, Santosh		Mukhopadhyay, Nitis		
Misra, Sanjog		Mukhopadhyay, Pralay		
Misra, Satish		Mukhopadhyay, Pushpal		
Mitofsky, Warren		Mukhopadhyay, Siuli		
Mitra, Amit		Mule, Tom		
Mitra, Sinjini		Muller, Keith E		
M'Lan, Cyr Emile		Müller, Peter		
Mo, May		Mullin, Andrew		
Modarres, Reza		Mulry, Mary H.		
Moe, Wendy		Mumford, Jeanette		
Moerhle, Thomas		Mundfrom, Daniel		
Mogg, Robin		Murff, Elizabeth J.		
Mohadjer, Leyla		Murphy, Joe		
Moien, Mary		Murphy, Susan		
Moisen, Gretchen		Murphy, Teri J.		
Mokdad, Ali H		Murray, Susan		
Molenberghs, Geert		Musani, Solomon K.		
Molinaro, Annette		Musser, Bret		
Molitor, John		Myers, Leann		
Molitor, Nuoo-Ting		Myers, Raymond		
		Myers, Stephen C		

Name	Session
Myers, Wayne L	
Myhre, Janet	75, 464
Nabel, Elizabeth G	94
Nadarajah, Saralees	
Nadimpalli, Varma S. D. S	453
Nadolski, Jeremy	
Nagalla, Srinivasa	
Nagaraja, Haikady	99, 225
Nair, Vijayan	
Nakamura, Kazuyuki	271
Nam, Jun-mo	
Nan, Bin	
Nan, Wei	
Nandram, Balgobin	
Narula, Subhash C.	
Nasution, Marlina	
Natarajan, Kannan2	
Naumov, Anatoly	
Naumova, Elena	
Naveau, Philippe	
Nayeem, Nasratun	
Nazir, Niaman	
Neagu, Radu	
Neal, Paul R	
Neas, Barbara	
Neath, Andrew Neath, Ronald	
Nebebe, Fassil	
Nebenzahl, Elliott	
Neerchal, Nagraj	
Neher, Robert E	
Neidert, Lisa	
Nelson, David B.	
Nelson, David O.	
Nelson, Dean	
Nelson, Roger	
Nelson, Wayne	
Nephew, Thomas	
Nettleton, Dan	
Netzer, Oded	
Nevius, Anna	279
Newey, Whitney	
Newton, Michael1	
Neyens, David M	
Ng, Tie-Hua	200
Nguyen, Danh	
Nguyen, Hoang T	
Nguyen, Nganha	
Nguyen, Sang	
Nguyen, Truc T	
Ni, Liqiang	
Ni, Shawn	
Ni, Xuelei	
Nichols, Thomas	
Nick, Todd G Nicolae, Dan	
Nicolaou, Anna Nicolas, P	
Nie, Lei	
Nieto, Fabio	
Niland, Joyce	
Ning, Wei	
Nirelli, Liza M.	
Nitcheva, Daniela	
Niu, Xiaoyue	

Name	Session	Name	Session	Name	Session
Niyikiza, Clet		O'Shea, Patricia		Paulin, Geoffrey	
Nobel, Andrew		Oster, Robert		Paulino, Carlos D	
Noble, Robert		Ostrovnaya, Irina		Pavlicova, Martina	
Noorbaloochi, Siamak		Otieno, B. Sango		Payton, Mark	
Nordman, Daniel J		Ott, Kathleen		Pearl, Dennis	102, 277, 446, 474
Nordmoe, Eric		Otter, Thomas		Pearl, Judea	79
Norman, Kara		Otto, Mark		Pearson, Jeffrey M.	
Norris, Douglas		Overton, Christopher	147, 275, 522	Peck, Roxy	6
North, Carol S	194	Owen, Art B	165	Peddada, Shyamal D	
Norton, Andrew A		Owens, Margaret A		Pedlow, Steven	
Norton, Julia	147	Ozol-Godfrey, Ayca		Pekow, Penelope	
Nott, David		Ozonoff, Al	· · · ·	Pellegrino, Maurizio	
Notz, William I		Ozturk, Omer	127, 450	Peltola, Pia	
Noursalehi, Mojtaba		Paben, Steven P		Pena, Edsel	127, 441, 443, 524
Novikov, Ilya		Paciorek, Christopher		Pencina, Michael	
Novosad, Steffany		Paddock, Susan M	248, 259	Peng, Hanxiang	
Nuamah, Isaac		Pagano, Marcello		Peng, Heng	
Nudurupati, Sai V		Page, Grier		Peng, Jianan	
Nussbaum, Barry D	127, 503	Paik Schoenberg, Frederic		Peng, Jie	
Nusser, Sarah		Paik, Myunghee Cho		Peng, Lei	
Nychka, Douglas		Painter, Dicy		Peng, Liang	
Obenchain, Robert L		Pal, Jayanta		Peng, Roger D	
Obenski, Sally M		Paley, W. Bradford		Penha-Gonçalves, Carlos	
Oberg, Ann		Palit, Charles D		Pennell, Michael	
O'Brien, Liam	144	Palmer, Jeff		Pennello, Gene	
O'Brien, Ralph		Palmgren, Juni		Pennington, Robin	
O'Brien, Sean M	51	Palomo, Jesus		Penny, William D.	5
O'Connell, Michael		Palta, Mari	223, 275, 353, 469	Pepe, William	65
O'Connell, Michael A	192	Pan, Chunshen		Perez, Adriana	
O'Donnell, Kristen		Pan, Wei		Perez, Timothy	
O'Fallon, W. Michael	72, 340	Pan, Wei		Perlman, Michael	
Offord, Kenneth P		Pankratz, V. Shane		Permutt, Thomas	
Ogden, Todd		Pantula, Sastry G		Perrett, Jamis	
Ogilvie, Damon		Papachristou, Charalampos		Perry, Charles R	
O'Gorman, Thomas		Papush, P.		Peruggia, Mario	
O'Hare, William P		Pardoe, Iain		Petersen, Maya L	
Ohmann, Janet L		Park, Eun Sug	167	Peterson, David W.	
Okafor, Raymond	145	Park, Heungsun	74	Peterson, John	
Okumura, Shuhei	74	Park, Inho		Peterson, Patrick	
Okut, Hayrettin		Park, Jennifer		Petkova, Eva	
Oliver, Broderick		Park, Man Sik		Petrides , Victoria	
Olsen, Chris	179	Park, Mingue	145	Petroni, Rita Jo	
Olshen, Adam	193, 477	Park, Misook		Petska, Thomas	
Olson, Douglas		Park, Sola		Peytchev, Andy	
Olson, Kristen		Park, Taeyoung		Pfefferbaum, Betty	
O'Malley, James	55, 194	Park, Trevor	35	Pfeffermann, Daniel	
Omanson, Richard	121	Park, YouSung		Pfeiffer, Ruth	
Ombao, Hernando		Parker, Peter	142	Phelps, Amy	
O'Meara, Patrick		Parks, Daniel		Phillips, Martha	147
Onatski, Alexei		Parmigiani, Giovanni	150, 341	Phipps, Polly	
O'Neill, Grace		Parr, William	24	Phipps, Sean	74
O'Neill, Robert	120, 371	Parsa, Rahul		Piacitelli, Gregory M	
Ooms, Ann		Parsons, Van		Piccinin, Andrea M	
Oort, Frans J		Parzen, Emanuel		Pickle, Linda W	
Opdyke, J.D		Patel, Rajan		Pickle, Stephanie	
Oppenheimer, Leonard		Pathak, Sonal		Piegorsch, Walter W	
Opsomer, Jean D		Patil, Ganapati P		Piepel, Gregory F	
Oral, Evrim		Patil, Sujata		Pierchala, Carl	
Ord, Keith		Patrangenaru, Victor		Piesse, Andrea R	
Oresic, Matej		Patterson, Angela		Pilla, Ramani S	
Orlando, Maria		Patterson, David		Pineau, Vicki	
Orris, J. Burdeane	147	Patungan, Welfredo R		Pinheiro, Jose	
Orsini, Joyce		Patwari, Neal		Pinho, Andre L	
Ortiz, Edgar		Paul, Rajib		Pink, Brian	
, ,					

Name	Session	Name	Session
Pinsky, Paul		Qiu, Xing	
Pintar, Adam		Qu, Annie	
Pitt, Michael		Qu, Chunxu	
Pittman, Jennifer		Qu, Xianggui	
Pleis, John		Qu, Yongming	
Pocernich, Matt		Quan, Hui	
Polansky, Alan		Quick, Linda	
Polasek, Wolfgang		Quinn, Kevin	
Politis, Dimitris		Quintana, Fernando A.	
Polivka, Anne		Qureshi, Mohammad	
Pollak, Edward		Racine, Amy	
Pollard, Katherine S		Racine, Jeffrey	
Pollard, Kelvin		Raczynski, James	
Pollard, Stephen		Radchenko, Peter	
Pollard, William		Rader, Daniel J	
Polson, Nicholas		Radhakrishnan, Rajesh	
Polzehl, Joerg		Raessler, Susanne	
Ponikowski, Chester H		Raftery, Adrian E	
Ponisciak, Stephen		Raghavarao, Damaraju	
Pontius, Jeffrey S		Raghunathan, Trivellore	
Pooler, Penelope		Rahbar, Mohammad	
Popesco, Magdalena		Rahme, Elham	
Porras, Javier		Rai, Shesh	
Porter, Dawn		Rajicic, Natasa	
Porzio, Stephen		Ramachandran, Chidambarar	
		Ramakrishnan, V	
Potter, Frank Pounda, Stanlay		/	
Pounds, Stanley		Ramirez, Julio A.	
Powell, Christine		Ramsey, Patricia P.	
Powell, Jeanne		Ramsey, Philip	
Powers, David S		Ran, Shiaohong	
Poyiadjis, George		Ranalli, Giovanna	
Pozdnyakov, Vladimir		Ranamukhaarachchi, Daya G	
Prabhu, Sharad		Ranneby, Bo	
Prado, Raquel	259	Rao, J. N. K	
Preisler, Haiganoush K		Rao, J. Sunil	
Preisser, John S	194	Rao, Marepalli	
Prentice, Ross		Rao, Sowmya R	
Press, S. James		Rao, Sunil J	
Presser, Stanley		Rappaport, Stephen M	
Prewitt, Kathryn		Rasper, Dita	
Price, Jr., Robert		Ratcliffe, Sarah	
Priebe, Carey		Rathbun, Stephen	
Pritchett, Yili		Raub, Brian	
Profeta, Jr., Salvadore		Raudenbush, Stephen	
Proschan, Michael		Ravi, Annapurna	
Proust, Cecile		Ravishanker, Nalini	
Province, Michael A		Ray, Bonnie	
Pu, Wenji		Ray, Shubhankar	
Puiu, Daniela		Raymer, James	
Pulley, LeaVonne		Rayner, John	
Pulliam, Paul		Reda, Domenic	
Pursey, Stuart		Redden, David T.	
Putt, Mary		Redelings, Benjamin	
Qaqish, Bahjat F		Redline, Cleo	
Qi, Yongcheng		Redmiles, Melissa A	
Qian, Jiahe	59	Reed Rhoads, Teri	
Qian, Lei		Reese, C. Shane	
Qian, Zhiguang		Reich, Adam	
Qin, Gengsheng		Reich, Brian	
Qin, Jeff		Reich, James	
Qin, Jen Qin, Li		Reichelderfer, Patricia	
		Reichert, Jennifer W.	
Qiong, Wang			
Qiu, Jing		Reilly, Cavan	
Qiu, Peihua		Reilly, Muredach	
Qiu, Weiliang		Reinsdorf, Marshall	

Name	Session
Reiser, Mark	
Reiser, Mindy	
Reising, Monica	
Reiss, Philip	
Reiter, Jerome6, 203, 24 Remlinger, Katja	
Ren, Bing	
Ren, Cuirong	
Rendall, Michael S	451
Renssen, Robbert	12
Reponen, Tiina	
Retzer, Joseph J	
Reynolds, Gladys	
Reynolds, Jr., Marion R Reynolds, Nancy R	
Reznek, Arnold	
Rhodes, Philip	
Ribarsky, Jennifer	
Richards, Winston A.	
Richardson, Mary	
Richardson, Thomas S.	
Richardson-Harman, Nicola	
Richey, Matt	
Richmand, Todd Richter, Christian	
Richter, Scott J	
Ridgeway, Greg	
Riedi, Rudolf	
Riffenburgh, Robert H	
Riggs, T. Lynn	
Rigsby, John	
Riley, Kim	
Ritchie, Marylyn	
Ritz, Beate Rizzo, Matthew	
Roback, Paul J83, 16	
Robb, William H.	
Robbins, Naomi B	
Robert, Christian	
Roberts, Georgia R	
Robichaux, S. Renee	27
Robin, Stephane	
Robins, James M Robinson, John	
Robinson, Jonn Robinson, Laurence D	123 456
Robinson, Timothy J	25 219 376
Rocco, Gian	
Rodgers, Anthony	
Rodgers, Pam J	107
Rodriguez, Abel	
Roeder, Kathryn	
Roehrig, Stephen F	
Roey, Shep Rogers, Anthony	
Rogers, John	
Rogers, Tyson	
Rogosa, David	
Rohde, Ellen	
Rojas, Alex L	
Roland, Christophe	
Rolka, Henry	
Romanowski, Edward	
Romero, Victoria L	
Romo, Juan Rong, Alan	
nong, Alali	

Name	Session	Name	Session	Name	Session
Rood, Edwin P	20	Sajjan, Shiva		Schoenfeld, David	144
Rope, Daniel J		Saleh, Ehsanes A. K		Scholtens, Denise	14
				Schonlau, Matthias	
Rosenbaum, Janet		Salman, Majeda		Schrauf, Robert W.	
Rosenberg, Eric S		Salsburg, David		Schroeder, Darrell R	
		Salter Kubatko, Laura		Schucany, William R	
Rosenberger, James L		Salvucci, Sameena M		Schuckers, Michael	
		Salzman, Avraham		Schulman, Kevin	
Rosner, Bernard		Samaniego, Francisco J.	111, 461	Schumi, Jennifer	
Rosner, Gary		Samaranayake, V. A		Schuyten, Gilberte	77
Ross, Arun		Samet, Jonathan M		Schwabe, Rainer	
Ross, James G		Sammel, Mary		Schwartz, Harvey A	
Ross, Kevin		Sampson, Allan R		Schwartz, Joel	
Rosset, Saharon		Sampson, Charles		Schwartze, Ben	
Rossman, Allan J		Samworth, Richard		Schweidel, David	
Rosychuk, Rhonda		Sanchez, Brisa N		Schwertman, Neil	
Roth, Arthur		Sanchez, Matilde		Scinto, Philip R	
Rothert, Kendra		Sands, Robert		Sclove, Stanley L	
Rothgeb, Jennifer		Sangster, Roberta			
				1 · · ·	71
,					
		Sanqui, Jose Almer T			
Rottach, Reid Alan		Sansó, Bruno		Scott, Steven	
Rotter, Ándrej		· · · · · · · · · · · · · · · · · · ·			
				,,,,,,,,,,,,,,,,,,,,,,,,,,,,,,,,,,,,,,,	
				1 1	
,					
				· · · · · · · · · · · · · · · · · · ·	
		· · · · · · · · · · · · · · · · · · ·		,,,,,,,,,,,,,,,,,,,,,,,,,,,,,,,,,,,,,,,	
		· · · · · · · · · · · · · · · · · · ·		· · · · · · · · · · · · · · · · · · ·	
					14
		· •			60
		· · · · · · · · · · · · · · · · · · ·			
				Seltman, Howard	
Rubin, Donald B		Sawyerr, Gosford		Seltzer, William	
		Schaalje, Bruce		Sen, Kapildeb	
	161, 446			Sen, Rituparna	
		1 2			
Ruppel, Patricia					
Ruppert, David		1.2.2		1 7 7	
	156, 184, 286, 414, 439				
· ·					
		· · · · · · · · · · · · · · · · · · ·			
		· · · ·			
				1 /	
,	2, 190, 337, 400, 404	· · · · · · · · · · · · · · · · · · ·		1 /	
			50, 201, 269, 333, 347		
				· · ·	
		1,5		1 '	
		· · · · · · · · · · · · · · · · · · ·			
0,				1 7 ~	
			123, 152, 282, 407, 443	Shao Yongzhao	
		· · · · · · · · · · · · · · · · · · ·	123, 192, 202, 407, 443		
		· · · · · · · · · · · · · · · · · · ·			
oun, orepnan					

Name	Session	Name	Sessio
harma, Abha		Simile, Catherine	
harma, Ravi		Simmons, Susan	
Sharp, Joy		Simon, Richard	
Sharpe, Norean		Simonoff, Jeffrey S	
Shaughnessy, Gerald		Simpson, Kit	
Shay, David		Sinclair, Michael	
Shayib, Mohammed		Singer, Michael	
Sheather, Simon J		Singh, Avinash C	
Shedden, Kerby		Singh, Rajenda P	
Shelley, II, Mack C		Singh, Sarjinder	
Shelton, Brent J	74	Singh, Sumeetpal S	
Shen, Frank C		Singmaster, Harry	1
Shen, Haipeng		Singpurwalla, Nozer D	
Shen, Meiyu	67	Sinha, Bimal K	1
Shen, Shuyi		Sinha, Debajyoti	
Shen, Wei		Sinha, Karabi	
Shen, Xiaotong	51, 102, 112, 277	Sinha, Samiran	1, 178, 4
Shen, Yu	10, 189, 218	Sinharay, Sandip	
Sheng, Shan		Sirken, Monroe	
Shepherd, Bryan		Sitter, Randy	3
Sheppard, Dave		Sjölander, Arvid	
Sheppard, Megan C		Slate, Elizabeth	123, 275, 441, 443, 5
Sherfesee, Lou		Slaughter, James	
Sherman, Michael		Slavkovic, Aleksandra	
Shete, Sanjay		Sloan, Jeff	
Shettle, Carolyn		Sloboda, Brian	
Shi, Genming	138, 192	Small, Chanley	l
Shi, Ping		Small, Dylan	251, 303, 3
Shi, Qian		Smeeding, Timothy M	
Shibata, D		Smith, Alex	
Shifley, Stephen		Smith, Brian E	
Shih, Joanna H	144, 308	Smith, Brian J.	
Shih, Mei-Chiung		Smith, Eric P	
Shih, Weichung J		Smith, Marla	
Shih, Ya-Chen Tina		Smith, Michael	
Shin, Hee-Choon		Smith, Pamela	
Shin, Ji-Hyung		Smith, Philip J	
Shin, Key-Il		Smith, Robert A	
Shipp, Stephanie		Smith, Woollcott	
Shippy, Richard		Snapinn, Steven	
Shively, Tom		Snee, Ronald D	
Shmueli, Galit		Snidero, Silvia	
Shoemaker, Owen		Snodgrass, Jeanne	
Short, Kathleen S		So, Joseph	
Short, Margaret		Soares, Paulo	
Short, Thomas H		Sobek, Matthew	
Shoultz, Gerald		Solenberger, Peter S	
Shrout, Patrick E		Solk, Darin T	
Shu, Xiaohua		Solka, Jeffrey L.	
Shukla, Rakesh		Solo, Victor	
Shults, Justine		Sommers, John	
Shumway, Robert		Song, Changhong	
Siddique, Juned		Song, Joon Jin	
Sieber, Karl		Song, Juwon	
Siegel, Andrew		Song, Kaisheng	
Siegel, Eric		Song, Kyunghee	2
Siegel, Peter		Song, Rui	
Siegmund, David		Song, Ruiguang	
Sigman, Richard		Song, Seongho	
Sikali, Emmanuel		Song, Weixing	2
Sikorskii, Alla		Song, Xiao	
Silva, Romesh		Soofi, Ehsan	
Silvapulle, Mervyn		Soper, Keith	1
Silvapulle, Paramsothy		Soto, Juan	1
Simard, Michelle	-		5

Name	Session
Spar, Edward	186
Sparapani, Rodney	
Spears, Floyd M	
Speckman, Paul	
Speed, Kathleen	
Speed, Michael	
Speed, Terence P	
Spence, Jeffrey13	
Spencer, Bruce D	
Spiegelman, Clifford	167, 496
Spiegelman, Donna	72
Spinka, Christine	237
Spiring, Fred	
Spirling, Arthur	
Spitzner, Dan	144, 354
Spoeri, Randall K	
Spokoiny, Vladimir	
Spolsky, Vladimir	
Springer, Glenn	
Spurrier, John	98
Srinivasan, Raghavan	
Srinivasan, Rajagopalan	
Srinivasan, V.	
Srivastava, Anuj	
Srivastava, Deo K.	
Srivastava, Sanjay	
Sroka, Christopher Stackhouse, Herbert F	
Stafford, James	377 447
Stage, Albert R	
Stage, Kirk	
Stagner, Matthew W.	
Stamey, James	
Stangl, Dalene	
Starbuck, Robert	357
Starshak, Albert J.	
Starsinic, Michael	
Stasny, Elizabeth A146	
Stearns, Matthew	
Steeh, Charlotte	
Steel, Philip	
Steele, Brian	
Steele, Michael	
Stefan, Despina	
Stefanov, Valeri Stefanski, Leonard A	
Steffey, Duane Stein, Michael	
Steinberg, David M	
Stella, Karuri	
Stenger, Victor A.	
Stenseth, Nils C.	
Stephens, Brady	
Stephens, Bryce	
Stephenson, Patricia L	
Stephenson, Paul	27
Stephenson, W. Robert	
Stern, Hal	
Stern, Matthew	257
Stern, Sharon M.	
Sternberg, Maya	
Steudel, Harold J.	
Stevens, John R.	
Stevens, Jr., Don	
Stewart, Jay	

Name	Session	Name	Session	Name	Session
Stewart, Paul W.		Taamouti, Abderrahim		Thompson, Steven	
Stierman, Laura		Tabatabai, Mohammad		Thompson, Steven K	
Stocker, Russell		Tadepalli, Sharath		Thompson, Theodore J	
Stokes, Lynne		Tadesse, Mahlet G		Thompson, William	
Stone, Andrea		Taillie, Charles		Thornton, Kent	
Storey, John		Takeuchi, Masahiro		Thornton, Timothy	
Strecher, Victor		Talan, David		Thurston, Sally W.	
Stromberg, Arnold J.		Talih, Makram		Thyagarajan, Jayanth	
Stroud, Jonathan		Talukder, Enayet		Tian, Hong	
Strounine, Alex	139	Talwar, Prem		Tian, Lu	
Strouse, Richard		Tamura, Roy		Tian, Xin	40
Strudler, Michael	132	Tan, Ming		Tiao, George	19
Struijs, Peter	12	Tan, Zhiqiang	516	Tibshirani, Robert	
Stuart, Elizabeth A	16, 80	Tanaka, Yoko	176	Tien, Hsiao-Chuan	66
Stukel, Therese	123	Tancreto, Jennifer		Tierney, Edward F	
Stute, Winfried		Tang, Chengyong	68	Tilahun, Gelila	51
Su, Liangjun		Tang, Feng		Tiller, Richard	
Suaray, Kagba		Tang, Hsiu-Khuern		Tisnado, Diana	
Suarez Farinas, Mayte		Tang, Hua	134, 385	Tiwari, Hemant	4, 33, 74
Subramanian, Sundar	66	Tang, J		Tiwari, Ram C	
Suchard, Marc A		Tang, Liansheng	74	Tjelmeland, Haakon	
Suchindran, Chirayath		Tang, Yuxiao		Tobias, Randall D	
Sudjianto, Agus		Tanner, Martin		Todd, Charles	71
Sudweeks, Jeremy		Tantrum, Jeremy M.		Todd, Charlie	
Suess, Eric		Tanur, Judith	197	Toga, Arthur W	
Suganami, Hideki		Tappeiner, Gottfried		Tolleson, Ronald	
Sugathan, Navin	23	Tardif, Charles		Tomazic, Terry	147, 273
Suh, Helen		Tarima, Sergey S	190, 226	Tompkins, Linda	
Sukasih, Amang	73	Tarpey, Thaddeus	80	Tong, Liping	
Sukumar, Saraswati		Tartakovsky, Alexander G		Tong, Tiejun	
Sullivan, Lisa	157, 415	Tassone, Eric	106, 521	Tooze, Janet	160, 289, 418
Sullivan, Patrick		Tavare, Simon		Toque, Carole	
Sullo, Pasquale	128	Taylor, Cyrus C		Toribio, Sherwin	
Sun, Benjamin I		Taylor, Douglas	90	Tourangeau, Roger	197, 357, 386
Sun, Dongchu		Taylor, Jeremy		Town, Machell	
Sun, Fengzhu		Taylor, Jonathan	47, 165	Traudt, Brandon	
Sun, Jianguo (Tony)	74	Taylor, LaTrecia		Treat, James	
Sun, Jiayang		Tchetgen, Eric		Trepanier, Julie	
Sun, Jingran		Tebbs, Joshua		Treplet, Emma P	
Sun, Junfeng		Tehonica, Jason		Trimbur, Thomas M	
Sun, Lei	170	Ten Have, Thomas		Trivellore, Raghunathan E	
Sun, Linda		Tendick, Patrick H.		Trivisano, Carlo	
Sun, Ning	95	Tenenhaus, Michel		Troendle, James F	
Sun, Ru		Teng, Xiaolin		Trosset, Michael W	
Sun, Shuxia		Terpstra, Jeff		Troxel, Andrea B.	
Sun, Wenguang		Terrell, George		Trumbo, Bruce E	
Sun, Xiaoqian		Terry, Robert		Truss, Lynn	
Sun, Yanqing		Teshale, Eyasu		Tsai, Chih-Ling	
Sundgren, Bo		Testa, Valerie		Tsai, Fuhung	
Sung, Hsi-Guang		Tewari, Susanta		Tsai, Guei-Feng	
Suresh, Ramachandran		Thabane, Lehana		Tsai, Henghsiu	
Surti, Jyoti		Thalji, Lisa		Tsai, Hui-Ju	
Svendsgaard, David		Thall, Peter F	/ /	Tsai, Kao-Tai	
Sverchkov, Michael		Thas, Olivier		Tsai, Wei-Yann	
Sverdlov, Lev		Therneau, Terry M72, 106,		Tsay, Ruey	
Svetnik, Vladimir		Theus, Martin		Tse, Simon	
Swain, Susan		Thibaudeau, Yves		Tseng, Chi-Hong	
Swan, Shanna		Thiesson, Bo		Tseng, George C	
Swank, David J.		Thomas, Andrew		Tseng, Yi-Kuan	
Swayne, Deborah		Thombs, Lori		Tsiamyrtzis, Panagiotis	
Sweeting, Trevor J.		Thompson, Douglas		Tsiatis, Anastasios A14	
Symanowski, James T		Thompson, Frank R		Tsodikov, Alex	
Symanzik, Juergen155,		Thompson, Katherine J	238	Tsong, Yi	
Szatmari-Voicu, Daniela		Thompson, Kevin		Tsybakov, Alexandre B	
Szychowski, Jeff	100	Thompson, Mary E	7	Tu, Chong	(1

Name	Session	Name	Sessio
Гu, Wanzhu		Voss, Paul	2
Ги, Xin		Vrac, Mathieu	
Гu, Yufeng		Vukasinovic, Natascha	
Tuck, Stephanie		Wacholder, Sholom	
Tucker, Clyde	164, 287, 499, 528	Wagner, Deborah	3
Turek, Joan L		Wagner, Michael M	1
Turkheimer, Federico E	5	Wago, Hajime	5
Turkman, Maria A		Wahba, Grace	172, 1
Turkmen, Asuman		Wahed, Abdus	5
Turnbull, Bruce		Wainwright, Martin J	
Turner, Heather		Waite, Preston J.	1
Turner, Joanna M		Waits, Tiffany	
Turner, John		Walde, Janette	
Turner, Marilyn		Walker, John	
Twiddy, Susan		Walker, Katherine	
Tzeng, Jung-Ying		Waller, Lance A	
Tzontcheva, Anjela		Wallman, Katherine	
Ullah, Aman		Wallstrom, Garrick L	
Uno, Hajime		Walmsley, Angela	
Urbanek, Simon		Walter, Cynthia	
Utlaut, Theresa		Wan, Shu-Mei	
Utts, Jessica		Wan, Shuyan	
Vachon, Celine		Wang, Andrew	
Vaida, Florin		Wang, Chong	
Valliant, Richard L.		Wang, Cuiling	
Van De Kerckhove, Wendy		Wang, Fei	
van der Laan, Mark		Wang, George H.	
van der Vaart, Aad	· · ·	Wang, Guiming	
van Dyk, David A		Wang, Haiyan	
van Hattum, Pascal		Wang, Haonan	
van Houwelingen, Hans Van Steen, Kristel		Wang, Hong Wang, Hongwei	
Vance, Eric		Wang, Huei	
Vander Wiel, Scott		Wang, Hui	
VanDyk, John		Wang, Hungjen	
Vannucci, Marina42		Wang, Jane-Ling	
Vansteelandt, Stijn		Wang, Jiannong	
Varadhan, Ravi		Wang, Jiantong	
Varadhan, S.R. Srinivasa		Wang, Jin	
Vardeman, Stephen		Wang, Jing	
Vargas, Jose A		Wang, Jing	
Vazquez, Gabriela		Wang, Ji-Ping	
Veen, Alejandro		Wang, Kevin	
Velilla, Santiago		Wang, Lan	
Velleman, Paul		Wang, Li	
Velu, Raja		Wang, Lifeng	
Venkatraman, E		Wang, LihShing	
Ver Hoef, Jay		Wang, Lin	
Verbeke, Geert		Wang, Mei-Cheng	
Vernon, Margaret		Wang, Naisyin	
Vidakovic, Brani		Wang, Ni	
Viechtbauer, Wolfgang		Wang, Pei	1
Viele, Kert		Wang, Shanshan	5
Vierkant, Robert		Wang, Shaoli	2
Vilhuber, Lars		Wang, Steve C.	2
Vining, G. Geoffrey		Wang, Sue-Jane	
Vinokurov, Andrey		Wang, Suojin	
Vishnuvajjala, Lakshmi		Wang, Tao	1
Viswanathan, Shankar		Wang, Weichung	
Vitek, Olga		Wang, Wei-hong	
Vitrano, Frank		Wang, Wen-Chang	
Vivacqua, Carla A		Wang, Wenquan	
von Borries, George		Wang, Xiao	
Vonesh, Edward		Wang, Xiaofeng	
Voss, Daniel T		Wang, Xiaohui	

Name	Session
Wang, Xiaoyin	424
Wang, Xinlei	
Wang, Xuemei	
Wang, Yang	
Wang, Yang	
Wang, Yazhen	
Wang, Yong	
Wang, Yongyi	
Wang, Yuanjia	
Wang, Yuedong	
Wang, Yurong	
Wang, Zailong	
Wang, Zengri	
Ward, Barbara	
Warde, William D.	
Wardrop, Denice H.	503
Watkins, Janice	366
Watkins, Wade	
Wattenberg, Martin	
Watterberg, Kristi L.	
Watts, Steven	
Weaver, Frances	
Weaver, Mark	
Weaver, Sheila	
Weber, Michael	
Weerahandi, Samaradasa	
Wegkamp, Marten H.	
Wegman, Edward J	9. 440. 485
Wei, Lee-Jen	
Wei, Rong	
Wei, William W. S.	
Wei, Ying	
Weinberg, Jonathan	
Weinert, Henrike	
Weintraub, Eric	
Weir, Bruce	
Weisberg, Sanford	
Weiss, Robert	
Weissfeld, Lisa	
Welch, William J	
Wellek, Stefan	
Weller, Jennifer	
Welling, Max	
Wellington, John F.	
Wellner, Jon	205
Wen, Chi-Chung	
Wen, Miin-Jye	
Wen, Xuerong	
Wendelberger, Joanne	
Weng, Wayne	
Wesler, Mary M.	44
West, Colin P.	
West, Delia	147
West, Jerry	469
West, Kirsten	
West, Mike	16, 396
West, Sarah E.	
West, Webster	
Westfall, Peter	
Westveld, Anton	
Wetrogan, Signe	54
White, Alexander	
White, Donald	
White, Gentry	
White, Jr., Glenn D	

Name	Session	Name	Session	Name	Session
White, Roseann		Wills, Kellie		Woodward, Wayne	
Whitehead, S	353	Willson, Douglas		Woodworth, George G	
Whiteside, Mary		Wilsky, Alan S		Woolson, Robert	
Whiting, David G	71	Wilson, Alexander	4	Worsley, Keith J	
Whitmarsh, John	2	Wilson, Alyson		Worthy, Pascale	
Whitmore, George A		Wilson, David		Wouhib, Abera	
Whitmore, Roy	146, 352	Wilson, Gregory		Wright, Charles	
Whitney, Paul	8	Wilson, Jeffrey		Wright, James	
Whittinghill, Dexter C	147	Wilson, Robert S	144	Wright, Stephen	
Widom, Jonathan	62	Winkler, William		Wu, Boll	
Wiens, Brian		Winters, Franklin		Wu, Changbao	7
Wikle, Christopher K	409, 424, 508	Wittkowski, Knut M		Wu, Chengqing	
Wilkinson, Lee		Wludyka, Peter		Wu, Chien-Hua	
Wilks, Rainford		Wnag, Jin		Wu, Chih-Chieh	
Willan, Andrew		Wolfe, Doug		Wu, Colin	
Willavize, Susan		Wolfe, Patrick J.		Wu, Huaiqing	
Willeboordse, Ad	12	Wolfe, Robert A.		Wu, Huiquan	
Willemain, Thomas		Wolfson, Lara		Wu, Hulin	
Williams, David K		Wolpert, Robert L	64	Wu, Jeff	
Williams, Doug		Wong, Ka		Wu, Jing	
Williams, James		Wong, Peggy		Wu, Longyang	
Williams, Jason L		Wong, Weng Kee		Wu, Mingxin	65
Williams, Keith		Wong, Wing Hung		Wu, Peiling	
Williams, Kendall	147	Wood, Constance L		Wu, Rongling	
Williams, Paul D		Wood, John H		Wu, Samuel	
Williams, Todd		Wood, Sally A		Wu, Shiying	
Williamson, David				Wu, Wei B.	
Willimack, Diane K		Woodard, Roger		Wu, Yichao	
Willis, Gordon B		Woodburn, Cynthia		Wu, Yi-Chen	
Wills, Graham J		Woodby, Lesa L		Wu, Yingnian	
· ·				Wu, Yu	145
				Wu, Yuh-Jenn	
				Wu, Yuhong	
Don't	form	+ + -		Wu, Yujun	
				Wu, Yuping	
	IUIUU			Wuebbles, Donald J	
				Wun, Alex C.	

RECYCLE your badge holders!

JSM badges and badge holders will be collected for recycling. Please place those you are not reusing in a designated bin at the registration area.

Worthy, Pascale
Wouhib, Abera518
Wright, Charles440
Wright, James453
Wright, Stephen187
Wu, Boll
Wu, Changbao7
Wu, Chengqing449
Wu, Chien-Hua
Wu, Chih-Chieh106
Wu, Colin
Wu, Huaiqing
Wu, Huiquan
Wu, Hulin40
Wu, Jeff
Wu, Jing
Wu, Longyang170
Wu, Mingxin65
Wu, Peiling
Wu, Rongling
Wu, Samuel
Wu, Shiying
Wu, Wei B
Wu, Yichao
Wu, Yi-Chen
Wu, Yingnian
Wu, Yu
Wu, Yuh-Jenn
Wu, Yuhong
Wu, Yujun
Wu, Yuping
Wuchbles Donald I 19
Wuebbles, Donald J
Wuebbles, Donald J
Wuebbles, Donald J. 19 Wun, Alex C. 523 Wun, Lap-Ming 96, 220
Wuebbles, Donald J. 19 Wun, Alex C. 523 Wun, Lap-Ming 96, 220 Xi, Bowei. 346, 458
Wuebbles, Donald J. 19 Wun, Alex C. 523 Wun, Lap-Ming 96, 220 Xi, Bowei. 346, 458 Xia, Gangqiang. 508
Wuebbles, Donald J. 19 Wun, Alex C. 523 Wun, Lap-Ming 96, 220 Xi, Bowei. 346, 458 Xia, Gangqiang. 508 Xia, Hong Amy. 449
Wuebbles, Donald J. 19 Wun, Alex C. 523 Wun, Lap-Ming 96, 220 Xi, Bowei. 346, 458 Xia, Gangqiang. 508 Xia, Hong Amy. 449 Xiang, Qinfang. 277
Wuebbles, Donald J. 19 Wun, Alex C. 523 Wun, Lap-Ming 96, 220 Xi, Bowei. 346, 458 Xia, Gangqiang. 508 Xia, Hong Amy. 449 Xiang, Qinfang. 277 Xiao, Peng. 103
Wuebbles, Donald J. 19 Wun, Alex C. 523 Wun, Lap-Ming .96, 220 Xi, Bowei. .346, 458 Xia, Gangqiang. .508 Xia, Hong Amy. .449 Xiang, Qinfang. .277 Xiao, Peng. .103 Xiao, Yuanhui .359
Wuebbles, Donald J. 19 Wun, Alex C. 523 Wun, Lap-Ming .96, 220 Xi, Bowei. .346, 458 Xia, Gangqiang. .508 Xia, Hong Amy. .449 Xiang, Qinfang. .277 Xiao, Peng. .103 Xiao, Yuanhui .359 Xiao, Yuanyuan. .14
Wuebbles, Donald J. 19 Wun, Alex C. 523 Wun, Lap-Ming 96, 220 Xi, Bowei. 346, 458 Xia, Gangqiang 508 Xia, Hong Amy 449 Xiang, Qinfang 277 Xiao, Peng 103 Xiao, Yuanhui 359 Xiao, Yuanyuan 14 Xie, Dawei 51, 190, 527
Wuebbles, Donald J. 19 Wun, Alex C. 523 Wun, Lap-Ming .96, 220 Xi, Bowei. .346, 458 Xia, Gangqiang .508 Xia, Hong Amy .449 Xiao, Qinfang .77 Xiao, Peng .103 Xiao, Yuanhui .359 Xiao, Yuanyuan .14 Xie, Dawei .51, 190, 527 Xie, Hui .3, 193, 223
Wuebbles, Donald J. 19 Wun, Alex C. 523 Wun, Lap-Ming 96, 220 Xi, Bowei. 346, 458 Xia, Gangqiang 508 Xia, Hong Amy 449 Xiang, Qinfang 277 Xiao, Peng 103 Xiao, Yuanhui 359 Xiao, Yuanyuan 14 Xie, Dawei 51, 190, 527 Xie, Hui 3, 193, 223 Xie, Minge 191
Wuebbles, Donald J. 19 Wun, Alex C. 523 Wun, Lap-Ming .96, 220 Xi, Bowei. .346, 458 Xia, Gangqiang 508 Xia, Hong Amy .449 Xiao, Qinfang .277 Xiao, Peng .103 Xiao, Yuanhui .359 Xiao, Yuanyuan .14 Xie, Dawei .51, 190, 527 Xie, Hui .3, 193, 223 Xie, Minge .191 Xie, Qun
Wuebbles, Donald J. 19 Wun, Alex C. 523 Wun, Lap-Ming 96, 220 Xi, Bowei. 346, 458 Xia, Gangqiang 508 Xia, Hong Amy 449 Xiang, Qinfang 277 Xiao, Peng 103 Xiao, Yuanhui 359 Xiao, Yuanhui 359 Xiao, Yuanyuan 14 Xie, Dawei 51, 190, 527 Xie, Hui 3, 193, 223 Xie, Minge 191 Xie, Qun 68 Xie, Yan 200
Wuebbles, Donald J. 19 Wun, Alex C. 523 Wun, Lap-Ming 96, 220 Xi, Bowei. 346, 458 Xia, Gangqiang 508 Xia, Hong Amy 449 Xiang, Qinfang 277 Xiao, Peng 103 Xiao, Yuanhui 359 Xiao, Yuanhui 359 Xiao, Yuanhui 51, 190, 527 Xie, Hui 3, 193, 223 Xie, Qun 68 Xie, Yan 200 Xin, Xue 323
Wuebbles, Donald J. 19 Wun, Alex C. 523 Wun, Lap-Ming 96, 220 Xi, Bowei. 346, 458 Xia, Gangqiang 508 Xia, Hong Amy 449 Xiang, Qinfang 277 Xiao, Peng 103 Xiao, Yuanhui 359 Xiao, Yuanhui 359 Xiao, Yuanhui 351, 190, 527 Xie, Hui 3, 193, 223 Xie, Minge 191 Xie, Qun 68 Xie, Yan 200 Xin, Xue 323 Xing, Chao 277
Wuebbles, Donald J. 19 Wun, Alex C. 523 Wun, Lap-Ming 96, 220 Xi, Bowei. 346, 458 Xia, Gangqiang 508 Xia, Hong Amy 449 Xiang, Qinfang 277 Xiao, Peng 103 Xiao, Yuanhui 359 Xiao, Yuanhui 359 Xiao, Yuanhui 51, 190, 527 Xie, Hui 3, 193, 223 Xie, Qun 68 Xie, Yan 200 Xin, Xue 323 Xing, Chao 277 Xing, Eric P. 118
Wuebbles, Donald J. 19 Wun, Alex C. 523 Wun, Lap-Ming 96, 220 Xi, Bowei. 346, 458 Xia, Gangqiang 508 Xia, Hong Amy 449 Xiang, Qinfang 277 Xiao, Peng 103 Xiao, Yuanhui 359 Xiao, Yuanyuan 14 Xie, Dawei 51, 190, 527 Xie, Hui 3, 193, 223 Xie, Minge 191 Xie, Qun 68 Xie, Yan 200 Xin, Xue 323 Xing, Chao 277 Xing, Eric P. 118 Xing, Guan 70
Wuebbles, Donald J. 19 Wun, Alex C. 523 Wun, Lap-Ming 96, 220 Xi, Bowei. 346, 458 Xia, Gangqiang 508 Xia, Hong Amy 449 Xiang, Qinfang 277 Xiao, Peng 103 Xiao, Yuanhui 359 Xiao, Yuanyuan 14 Xie, Dawei 51, 190, 527 Xie, Hui 3, 193, 223 Xie, Minge 191 Xie, Qun 68 Xie, Yan 200 Xin, Xue 323 Xing, Chao 277 Xing, Eric P. 118 Xing, Guan 70 Xing, Jun 390
Wuebbles, Donald J. 19 Wun, Alex C. 523 Wun, Lap-Ming 96, 220 Xi, Bowei. 346, 458 Xia, Gangqiang. 508 Xia, Hong Amy 449 Xiang, Qinfang 277 Xiao, Peng 103 Xiao, Yuanhui 359 Xiao, Yuanhui 359 Xiao, Yuanyuan 14 Xie, Dawei 51, 190, 527 Xie, Hui 3, 193, 223 Xie, Minge 191 Xie, Qun 68 Xie, Yan 200 Xin, Xue 323 Xing, Chao 277 Xing, Eric P. 118 Xing, Guan 70 Xing, Jun 390 Xiong, Chengjie 321
Wuebbles, Donald J. 19 Wun, Alex C. 523 Wun, Lap-Ming 96, 220 Xi, Bowei. 346, 458 Xia, Gangqiang. 508 Xia, Hong Amy 449 Xiang, Qinfang 277 Xiao, Peng 103 Xiao, Yuanhui 359 Xiao, Yuanyuan 14 Xie, Dawei 51, 190, 527 Xie, Hui 3, 193, 223 Xie, Minge 191 Xie, Qun 68 Xie, Yan 200 Xin, Xue 323 Xing, Chao 277 Xing, Guan 70 Xing, Jun 390 Xiong, Chengjie 32 Xiong, Xiaoping 218
Wuebbles, Donald J. 19 Wun, Alex C. 523 Wun, Lap-Ming .96, 220 Xi, Bowei. .346, 458 Xia, Gangqiang 508 Xia, Gangqiang 508 Xia, Hong Amy .449 Xiao, Yuanhui .359 Xiao, Yuanhui .359 Xiao, Yuanyuan .14 Xie, Dawei .51, 190, 527 Xie, Hui .3, 193, 223 Xie, Minge .191 Xie, Qun .68 Xie, Yan .200 Xin, Xue .323 Xing, Chao .277 Xing, Chao .277 Xing, Chao .270 Xing, Guan .700 Xiong, Chengjie .320 Xiong, Chengjie .320 Xiong, Xiaoping .218 Xu, Dong .449
Wuebbles, Donald J. 19 Wun, Alex C. 523 Wun, Lap-Ming .96, 220 Xi, Bowei. .346, 458 Xia, Gangqiang 508 Xia, Gangqiang .508 Xia, Hong Amy .449 Xiao, Yuanhui .359 Xiao, Yuanhui .359 Xiao, Yuanyuan .14 Xie, Dawei .51, 190, 527 Xie, Hui .3, 193, 223 Xie, Minge .191 Xie, Qun .68 Xie, Yan .200 Xin, Xue .232 Xing, Chao .277 Xing, Chao .277 Xing, Guan .700 Xiong, Chengjie .320 Xiong, Chengjie .320 Xiong, Chengjie .321 Xiong, Xiaoping .218 Xu, Dong .449 Xu, Haixia .73
Wuebbles, Donald J. 19 Wun, Alex C. 523 Wun, Lap-Ming .96, 220 Xi, Bowei. .346, 458 Xia, Gangqiang. 508 Xia, Gangqiang. 508 Xia, Hong Amy. .449 Xiao, Qinfang .277 Xiao, Yuanhui .359 Xiao, Yuanyuan .14 Xie, Dawei .51, 190, 527 Xie, Hui .3, 193, 223 Xie, Minge .191 Xie, Qun .68 Xie, Yan .200 Xin, Xue .323 Xing, Chao .277 Xing, Chao .277 Xing, Chao .270 Xing, Chao .271 Xing, Chao .272 Xing, Chengjie .32 Xiong, Chengjie .32 Xiong, Xiaoping .218 Xu, Dong .449 Xu, Haixia .73 Xu, Haixyan .558
Wuebbles, Donald J. 19 Wun, Alex C. 523 Wun, Lap-Ming .96, 220 Xi, Bowei. .346, 458 Xia, Gangqiang 508 Xia, Hong Amy .449 Xiang, Qinfang .277 Xiao, Peng .103 Xiao, Yuanhui .359 Xiao, Yuanhui .352 Xie, Dawei .51, 190, 527 Xie, Hui .3, 193, 223 Xie, Hui .3, 193, 223 Xie, Minge .191 Xie, Qun .68 Xie, Yan .200 Xin, Xue .323 Xing, Chao .277 Xing, Chao .277 Xing, Chao .277 Xing, Guan .70 Xing, Jun .390 Xiong, Xiaoping .218 Xu, Dong .449 Xu, Haixia .73 Xu, Haixia .73 Xu, Hong .321
Wuebbles, Donald J. 19 Wun, Alex C. 523 Wun, Lap-Ming .96, 220 Xi, Bowei. .346, 458 Xia, Gangqiang 508 Xia, Hong Amy .449 Xiang, Qinfang .277 Xiao, Peng .103 Xiao, Yuanhui .359 Xiao, Yuanyuan .14 Xie, Dawei .51, 190, 527 Xie, Hui .3, 193, 223 Xie, Hui .3, 193, 223 Xie, Minge .191 Xie, Qun .68 Xie, Yan .200 Xing, Chao .277 Xing, Guan .70 Xiong, Chengji
Wuebbles, Donald J. 19 Wun, Alex C. 523 Wun, Lap-Ming .96, 220 Xi, Bowei. .346, 458 Xia, Gangqiang 508 Xia, Hong Amy .449 Xiang, Qinfang .277 Xiao, Peng .103 Xiao, Yuanhui .359 Xiao, Yuanyuan .14 Xie, Dawei .51, 190, 527 Xie, Hui .3, 193, 223 Xie, Minge .191 Xie, Qun .68 Xie, Yan .200 Xing, Chao .277 Xing, Chao .277 Xing, Chao .277 Xing, Guan .70 Xing, Jun .390 Xiong, Chengjie .32 Xiong, Chengjie .32 Xiong, Xiaoping .218 Xu, Haixia .73 Xu, Haixia .73 Xu, Haiyan .358 Xu, Jong .321 Xu, Jin .31 Xu, Li .34
Wuebbles, Donald J. 19 Wun, Alex C. 523 Wun, Lap-Ming .96, 220 Xi, Bowei. .346, 458 Xia, Gangqiang 508 Xia, Hong Amy .449 Xiang, Qinfang .277 Xiao, Peng .103 Xiao, Yuanhui .359 Xiao, Yuanyuan .14 Xie, Dawei .51, 190, 527 Xie, Hui .3, 193, 223 Xie, Hui .3, 193, 223 Xie, Minge .191 Xie, Qun .68 Xie, Yan .200 Xing, Chao .277 Xing, Guan .70 Xiong, Chengji
Wuebbles, Donald J. 19 Wun, Alex C. 523 Wun, Lap-Ming .96, 220 Xi, Bowei. .346, 458 Xia, Gangqiang 508 Xia, Hong Amy .449 Xiang, Qinfang .277 Xiao, Peng .103 Xiao, Yuanhui .359 Xiao, Yuanyuan .14 Xie, Dawei .51, 190, 527 Xie, Hui .3, 193, 223 Xie, Minge .191 Xie, Qun .68 Xie, Yan .200 Xing, Chao .277 Xing, Chao .277 Xing, Chao .277 Xing, Guan .70 Xing, Jun .390 Xiong, Chengjie .32 Xiong, Chengjie .32 Xiong, Xiaoping .218 Xu, Haixia .73 Xu, Haixia .73 Xu, Haiyan .358 Xu, Jong .321 Xu, Jin .31 Xu, Li .34

$\begin{array}{c}$	Yu, Kai Yu, Kai F Yu, Menggang Yu, Qilu Yu, Qingzhao Yu, Qingzhao Yu, Qiu Yu, Qiu Yu, Shu-Hui Yu, Shu-Hui Yu, William Yu, William Yu, William Yu, William Yu, Yangyi Yu, Yangyi Yu, Yangyi Yu, Yangyi Yu, Yangsheng Yuan, Angela Yuan, Angela Yuan, Angela Yuan, Ming Yuan, Shinsheng Yue, Lilly Zahn, Douglas Zahurak, Marianna Zahurak, Marianna Zahurak, Marianna Zahurak, Marianna Zamba, Kokou Zarate, Alvan O. Zaretzki, Russell	
$\begin{array}{c} & & & & & & & & & & & & & & & & & & &$	Yu, Menggang Yu, Qilu Yu, Qingzhao Yu, Qiu Yu, Shu-Hui Yu, Tao Yu, Wei Yu, William Yu, William Yu, Yan Yu, Yongyi Yu, Yongyi Yuan, Angela Yuan, Angela Yuan, Angela Yuan, Shinsheng Yuan, Shinsheng Yuan, Shinsheng Yue, Lilly Zahurak, Marianna Zakharevich, Michael Zamba, Kokou Zarate, Alvan O Zaretzki, Russell	
	Yu, Menggang Yu, Qilu Yu, Qingzhao Yu, Qiu Yu, Shu-Hui Yu, Tao Yu, Wei Yu, William Yu, William Yu, Yan Yu, Yongyi Yu, Yongyi Yuan, Angela Yuan, Angela Yuan, Angela Yuan, Shinsheng Yuan, Shinsheng Yuan, Shinsheng Yue, Lilly Zahurak, Marianna Zahurak, Marianna Zahurak, Marianna Zamba, Kokou Zarate, Alvan O Zaretzki, Russell	
	Yu, Qilu Yu, Qingzhao Yu, Qiu Yu, Shu-Hui Yu, Tao Yu, Wei Yu, William Yu, Yan Yu, Yongyi Yu, Yongyi Yu, Zhangsheng Yuan, Angela Yuan, Angela Yuan, Ming Yuan, Shinsheng Yuan, Shinsheng Yue, Lilly Zahurak, Marianna Zahurak, Marianna Zakharevich, Michael Zamba, Kokou Zarate, Alvan O Zaretzki, Russell	
	Yu, Qingzhao Yu, Qiu Yu, Shu-Hui Yu, Tao Yu, Wei. Yu, William Yu, Yan Yu, Yongyi Yu, Yongyi Yuan, Angela Yuan, Angela Yuan, Ming Yuan, Shinsheng Yuan, Shinsheng Yue, Lilly Zahn, Douglas Zahurak, Marianna Zakharevich, Michael Zamba, Kokou Zarate, Alvan O Zaretzki, Russell	
	Yu, Qiu Yu, Shu-Hui Yu, Tao Yu, Wei Yu, William Yu, Yan Yu, Yangyi Yu, Zhangsheng Yuan, Angela Yuan, Angela Yuan, Shinsheng Yue, Lilly Zahn, Douglas Zahurak, Marianna Zakharevich, Michael Zamba, Kokou Zarate, Alvan O Zaretzki, Russell	
	Yu, Shu-Hui Yu, Tao Yu, Wei Yu, William Yu, Yan Yu, Yan Yu, Yangyi Yu, Zhangsheng Yuan, Angela Yuan, Ming Yuan, Shinsheng Yue, Lilly Zahn, Douglas Zahurak, Marianna Zakharevich, Michael Zamba, Kokou Zarate, Alvan O Zaretzki, Russell	
	Yu, Wei Yu, William Yu, William Yu, Yan Yu, Yangyi Yu, Zhangsheng Yuan, Angela Yuan, Ming Yuan, Shinsheng Yue, Lilly Zahn, Douglas Zahurak, Marianna Zakharevich, Michael Zamba, Kokou Zarate, Alvan O Zaretzki, Russell	
	Yu, William Yu, Yan Yu, Yongyi Yu, Zhangsheng Yuan, Angela Yuan, Ming Yuan, Shinsheng Yue, Lilly Zahn, Douglas Zahurak, Marianna Zakharevich, Michael Zamba, Kokou Zarate, Alvan O Zaretzki, Russell	
	Yu, Yan Yu, Yongyi Yu, Zhangsheng Yuan, Angela Yuan, Ming Yuan, Shinsheng Yue, Lilly Zahn, Douglas Zahurak, Marianna Zakharevich, Michael Zamba, Kokou Zarate, Alvan O. Zaretzki, Russell	
	Yu, Yongyi Yu, Zhangsheng Yuan, Angela Yuan, Ming Yuan, Shinsheng Yue, Lilly Zahn, Douglas Zahurak, Marianna Zakharevich, Michael Zamba, Kokou Zarate, Alvan O Zaretzki, Russell	53, 38 27 49 112, 42 30 1 2 27 27 147, 52 23
	Yu, Zhangsheng Yuan, Angela Yuan, Ming Yuan, Shinsheng Yue, Lilly Zahn, Douglas Zahurak, Marianna Zakharevich, Michael Zamba, Kokou Zarate, Alvan O Zaretzki, Russell	
	Yuan, Angela Yuan, Ming Yuan, Shinsheng Yue, Lilly Zahn, Douglas Zahurak, Marianna Zakharevich, Michael Zamba, Kokou Zarate, Alvan O. Zaretzki, Russell	
	Yuan, Ming Yuan, Shinsheng Yue, Lilly Zahn, Douglas Zahurak, Marianna Zakharevich, Michael Zamba, Kokou Zarate, Alvan O Zaretzki, Russell	112, 42
	Yuan, Shinsheng Yue, Lilly Zahn, Douglas Zahurak, Marianna Zakharevich, Michael Zamba, Kokou Zarate, Alvan O Zaretzki, Russell	
	Yue, Lilly Zahn, Douglas Zahurak, Marianna Zakharevich, Michael Zamba, Kokou Zarate, Alvan O Zaretzki, Russell	
	Zahn, Douglas Zahurak, Marianna Zakharevich, Michael Zamba, Kokou Zarate, Alvan O Zaretzki, Russell	
	Zahurak, Marianna Zakharevich, Michael Zamba, Kokou Zarate, Alvan O Zaretzki, Russell	27 147, 52 23
	Zakharevich, Michael Zamba, Kokou Zarate, Alvan O Zaretzki, Russell	
	Zamba, Kokou Zarate, Alvan O Zaretzki, Russell	23
175 227, 390, 521 	Zarate, Alvan O Zaretzki, Russell	
227, 390, 521 	Zaretzki, Russell	34
	1 7 1 1 41	
	Zaslavsky, Alan	
	Zayatz, Laura	
	Zee, Benny C	
	,	
	,	
	0.0	
	8,	
	8,	
	0,	
	0,	
	0	
	0, 0,	
	0, 5	
	0.0	
	0	
	255	

Name	Session
Zhang, Xiaohua	
Zhang, Yanqiong	
Zhang, Ying	
Zhang, Ying	
Zhang, Yuting	
Zhang, Zhe	
Zhang, Zheng	
Zhang, Zhengjun Zhang, Zhenkui	
Zhang, Zhongfa	
Zhao, Hongyu	
Zhao, Jing	
Zhao, Ke	250
Zhao, Meng	
Zhao, Shouhao	
Zhao, William	
Zhao, Yichuan	
Zhao, Yihua Zhao, Ying	
Zhao, Yonggang	
Zhao, Yu	
Zhao, Zhanyun	
Zheng, Gang	4, 94
Zheng, Ming	62
Zheng, Tian	
Zheng, Yu	
Zhong, Bob Zhong, Jinglin	
Zhong, Jingin Zhong, Wei	
Zhong, Wenxuan	
Zhong, Xin	
Zhong, Ye	
Zhou, Chuan	455
Zhou, Duo	
Zhou, Mai	
Zhou, Qing Zhou, Shouhao	
Zhou, Tianhui	
Zhou, Wei	
Zhou, Weihua	
Zhou, Xian	102
Zhou, Xiao-Hua (Andrew)	
Zhou, Y	
Zhou, Zheng (Frank)	
Zhu, Ji Zhu, Lei	
Zhu, Lei	
Zhu, Lixing	
Zhu, Mu	
Zhu, Ray	
Zhu, Song-Chun	435
Zhu, Yu	
Zhu, Zhengyuan	
Zibman, Chava	
Zieffler, Andrew Zilhão, Maria João	
Zinnao, Maria Joao Zimmerman, Dale	
Zimmerman, M. Bridget	
Zinde-Walsh, Victoria	
Zodet, Marc W	96
Zou, Hui	
Zou, Kelly	
Zuberi, Tukufu Zubrow, Alexis	
Zubrow, Alexis Zuo, Jianying	
, <u>, , , , , , , , , , , , , , , , ,</u>	

INDEX OF CE INSTRUCTORS

Name	Session	Name	Session	Name Session
Banerjee, Sudipto	CE_16C	Harahush, Shawn	CE_37T	Raghunathan, Trivellore CE_10C
Berry, Donald A	CE_08C	Harrell, Jr., Frank E	CE_07C	Rothstein, Hannah R CE_35T
Berry, Scott M	CE_08C	Heiberger, Richard M	CE_15C	Rubin, Donald B CE_10C
Bolstad, Benjamin M.	CE_01C	Hesterberg, Tim C		Ruppert, David CE_26C
Borenstein, Michael	.CE_35T	Hoeting, Jennifer A	CE_18C	Sansó, Bruno CE_23C
Carlin, Bradley P	CE_16C	Holland, Burt	CE_15C	Schabenberger, OliverCE_30T
Carter, Christopher K	CE_03C	Klar, Neil S	CE_09C	Speed, Terence P CE_01C
Castelloe, JohnCE_13C,	, CE_27T	Kohn, Robert	CE_03C	Spisic, DamirCE_32T
Chen, Colin (Lin)	.CE_33T	Lee, J. Jack	CE_02C	Steinberg, Dan CE_28T, CE_31T,
Chuang-Stein, Christy	CE_14C	Liu, Jun S		CE_34T
Crainiceanu, Ciprian	CE_26C	Lock, Robin	CE_38T	Therneau, Terry M CE_05C
Davis, Charles S	CE_25C	Mehta, Cyrus R	CE_29T	Thompson, Steven K CE_06C
Dmitrienko, Alexei	CE_14C	Molenberghs, Geert CE_110	C, CE_14C	Verbeke, Geert CE_11C
Donner, Allan	CE_09C	Mueller, Peter	CE_02C	Wegman, Edward J CE_21C
Finzer, William F	.CE_38T	Nelson, Wayne	CE_22C	Wei, YingCE_33T
Gelfand, Alan E	CE_16C	O'Brien, Ralph	CE_13C	Westfall, Peter CE_17C
Givens, Geof	CE_18C	Olkin, Ingram	CE_20C	Wettenhall, James CE_01C
Golovnya, MikhailCE_28T,	CE_31T,	Pepe, Margaret S	CE_19C	Yang, Yee Hwa Jean CE_01C
	CE_34T	Prabhu, Sharad	CE_36T	Zhao, Hongyu CE_04C

ADVERTISING DIRECTORY

Company	Page(s)
AMGEN	
Atlantic Search Group	209
Blackwell Publishing	
Cambridge University Press	
Capital One	71
CRC Press	156
Cytel Software	cover 4
Duxbury/Thomson	44
Elsevier	166

Company	Page(s)
Internal Revenue Service John Wiley and Sons Johnson & Johnson Key College Publishing MacKichan Software MedFocus Oxford University Press Prentice Hall	113 113 110 128 cover 2 142 160 64
RTI International	154

Company	Page(s)
Sage Publishing Salford Systems	
SASSpringer	116, 117
St. Cloud University Statistical Solutions	79, 211
StatPoint	194
W.H. Freeman	184



Data Mining Software

CART®

Salford Systems' CART is the only classification and regression tree software based on the original proprietary source code developed by Breiman, Friedman, Olshen, and Stone. We have been working with these researchers since 1990 to perfect the engine to give you an award-winning system.

The standard

against which

data mining

tools are judged.

other



Jerome Friedman's MARS (Multivariate Adaptive Regression Splines) is stepwise regression done right for the first time. MARS does variable selection, variable transformation, interaction detection, and self-testing to prevent overfitting, all automatically. Like CART, there is only one true implementation of the methodology and it is available exclusively from Salford Systems.



TreeNet, Jerome Friedman's latest data mining tool, is based on boosted decision trees. TreeNet builds astonishingly accurate models, as demonstrated by a string of wins in major data mining contests. TreeNet is a flexible function approximation system that can also serve as a powerful initial data exploration tool. Use TreeNet to extract the most important relationships in your data and to calibrate the predictability of the outcomes. Use the TreeNet model directly or incorporate the results into CART, MARS, or conventional statistical models.

Random Forests™

Random Forests, Leo Breiman's latest data mining technology, is based on learning ensembles of CART trees. By judiciously injecting randomness into the tree-building process and then combining

hundreds of these trees, RF is able to deliver high performance predictive models and a variety of novel exploratory data analysis results.

About Salford Systems

Salford Systems is an award-winning data mining software development and consulting company with a proven record of technical and practical excellence.



Advanced Statistical Software for Efficient, Accurate and Effective Problem Solving

Essential Software Tools for Statisticians

Intelligent Clinical Trials - iClinical

StatXact LogXact

StatXact[®] PROCs for SAS[®] Users

- Over 130 Exact Procedures **Covering the Most Frequently** Used Statistical Tests, Confidence Intervals and Sample Size Requirements
- Stratified 2x2, 2xC and Stratified RxC Tables
- Exact Tests for Superiority, Equivalence and Non-Inferiority of Paired **Binomial Data**
- Cytel Studio: Summary Statistics, T-Tests, ANOVA, and Linear Regression, **Expanded** Case and **Table Editors**



LogXact[®] PROCs for SAS[®] Users

- Exact Logistic Regression
- Powerful Monte Carlo **Procedures Enable Fast** Exact Inference for Much Larger Data Sets
- LogXact PROCs Work seamlessly in Your SAS Environment
- Exact Inference for **Poisson Regression**



Monitor clinical trials for early detection of effective arms, early termination of ineffective arms and avoidance of underpowered studies with East version 4

- Implement over 25 group sequential designs for normal, binomial and survival endpoints with interim monitoring for efficacy, futility or sample size re-estimation
- Handle covariates with designs based on linear, logistic and Cox regression models
- Create non-inferiority designs powered to detect generalized alternatives in which the experimental and control arms differ
- Create adaptive designs that permit data dependant changes in sample size, spending function, number and spacing of interim looks

 Use asymmetric two-sided boundaries that allow greater flexibility when simultaneously testing for efficacy and safety

Simulate Your Designs:

- Run what-if scenerios and verify small-sample properties for all your designs
- Estimate the impact of nonuniform accrual, drop-outs and changing hazard rates on study duration in survival studies

Cytel, StatXact, StatXact PROCs. LogXact, LogXact PROCs, East, and Egret are trademarks or registered trademarks of Cytel Software Corporation, All other company and product names are the property of their respective owners. Copyright © 2005 Cytel Software Corporation. All rights reserved.



 Modeling Tools for Biomedical and Epidemiological Casecontrol Studies

ToxTools

 Software for Dose Response Analysis, Benchmark Dose Estimation and Risk Assessment

www.cytel.com sales@cvtel.com T:+1.617.661.2011

Visit us at JSM booths #112, #114, and #116!