

# TRAPPING GUIDELINES FOR AREA-WIDE FRUIT FLY PROGRAMMES





# TRAPPING GUIDELINES FOR AREA-WIDE FRUIT FLY PROGRAMMES

INTERNATIONAL ATOMIC ENERGY AGENCY VIENNA, 2003 The originating Section of this publication in the IAEA was:

Insect Pest Control Section Joint FAO/IAEA Division of Nuclear Techniques in Food and Agriculture International Atomic Energy Agency Wagramer Strasse 5 P.O. Box 100 A-1400 Vienna, Austria

> TRAPPING GUIDELINES FOR AREA-WIDE FRUIT FLY PROGRAMMES

> > IAEA, VIENNA, 2003 TG/FFP-2003

> > > © IAEA, 2003

Printed by the IAEA in Austria November 2003

### Preamble

Tephritid fruit flies cause devastating direct losses to many fresh fruits and vegetables. In addition, few insects have a greater impact on international marketing and world trade in agricultural produce than tephritid fruit flies. With expanding international trade, fruit flies as major quarantine pests of fruits and vegetables have taken on added importance, triggering the implementation of area-wide national or regional (transboundary) control programmes.

As part of globalization, trade in fresh fruits and vegetables is gradually being liberalized on a world-wide basis. The issues of this trade are considered in many fora, among them the WTO, Codex Commission of the Joint FAO/WHO Food Standards Programme, the International Plant Protection Convention (IPPC) of FAO, and other organizations with SPS (Sanitary and Phytosanitary Standards) issues in the forefront of concerns. To export their products, all countries must comply with increasingly stringent SPS measures. Among the major trading blocks, such as the EU, NAFTA, and MERCOSUR, many SPS issues are addressed that are vital to the prosperity of Member States. Mechanisms must be found to facilitate production to meet these requirements and in turn provide trading opportunities to all countries. Newly adopted International Standards for Phytosanitary Measures under the IPPC of FAO serves to expand such opportunities through the establishment of pest free areas and areas of low prevalence for fruit exports under a systems approach.

Accurate methods for fruit fly population surveys are a prerequisite for effective decisionmaking in area-wide control programmes aimed at pest suppression, as well as those attempting to establish fruit fly free or low prevalence areas. The FAO/IAEA Division of Nuclear Techniques, as part of its mandate to support the implementation of integrated area-wide fruit fly control programmes involving the use of the Sterile Insect Technique, has carried out over the last decade two coordinated research networks with the objective of developing and validating in the field fruit fly attractants and traps. As a result, improved fruit fly trapping systems have been developed that are being adopted by operational fruit fly control programmes.

At the 3<sup>rd</sup> Western Hemisphere Fruit Fly Workshop on Fruit Flies of Economic Importance, held July 1999 in Guatemala City, representatives of National Plant Protection Organizations (NPPO's) of 21 participating FAO and IAEA Member States expressed difficulties as a result of a lack of uniformity in the application of the various trapping methodologies to survey fruit flies of economic importance. They recognized the acute need for some harmonization of trapping procedures in view of the increasing fruit fly related trans-boundary interactions resulting from the rapidly growing travel, transport, tourism and trade. Thus they requested FAO and IAEA too develop some guidelines in support of their fruit fly survey activities for the various pest fruit flies.

These Trapping Guidelines for Fruit Flies of Economic Importance, developed in response to this request, provide strategic guidance and direction on where and how to implement surveys in support of fruit fly control and quarantine activities. This document is the summation of recommendations put forth by a multi-national group of fruit fly workers that has the goal of providing objective information on fruit fly survey tools to NPPO's and industry in FAO and IAEA Member States. These Trapping Guidelines are to be considered as a "working" document to be regularly updated as survey techniques continue to improve and experience in fruit fly control programmes evolves.

Application of these recommendations, however, will not guarantee access to trade in fruit and vegetable commodities by an exporting country with an importing country. The use of information in this working document does not preclude the need for early contact of the exporting country's NPPO with the respective NPPO of the importing country to negotiate the specific trapping protocols that will be needed to fulfil the quarantine requirements of the importing country.

The scope of this document is limited to trapping of fruit flies of economic and quarantine importance and does not include activities related to mass trapping or other fruit fly control activities. It only covers trapping technology currently in use or that has been extensively validated and assumes that fruit fly control programmes implementing the trapping activities are area-wide. Recommendations given for the different scenarios require customization to address the specific climatic and host conditions of the specific fruit fly control areas.

Valuable inputs to this guideline were provided by the following organizations:

Programa Nacional de Control y Erradicacion de Mosca de los Frutos (PROCEM), SENASA Argentina; Organismo Internacional Regional de Sanidad Agropecuaria (OIRSA), Central America; Proyecto Moscas de la Fruta, Servicio Agricola y Ganadero (SAG), Chile; Campana Nacional Contra Mosca de la Fruta (CNCMF), SAGARPA Mexico; Centre of International Agriculture Research for Development (CIRAD-FLHOR), Reunion, France; Carambola Fruit Fly Programme, Suriname; USDA/APHIS/ PPQ/HPPL, Waimanalo, Hawaii, USA.

#### Disclaimer

Detection of economically important fruit flies is critical to the sustainability of agriculture. Development of trapping systems is an evolving process that results in improved agriculture. Trapping systems require a holistic approach that encompasses endemic and invasive species, human needs, as well as economic pressures. The purpose of this working document is to provide a mechanism for an evolutionary process culminating in providing NPPO's, RPPO's, action agencies, industry, and scientists a framework to fully utilize current and future trapping technologies. The dedication of the participants is based on a commitment to provide a coherent use of technologies available for trapping fruit flies. Every effort was made to ensure that this document is accurate, however, the activities associated with the trapping of fruit flies makes this a complex and dynamic process. This document is not an endorsement of products and assumes no liability for actions reported herein. Suggestions and comments to this working document are appreciated.

#### EDITORIAL NOTE

This publication has been prepared from the original material as submitted by the authors. The views expressed do not necessarily reflect those of the IAEA, the governments of the nominating Member States or the nominating organizations.

The use of particular designations of countries or territories does not imply any judgement by the publisher, the IAEA, as to the legal status of such countries or territories, of their authorities and institutions or of the delimitation of their boundaries.

The mention of names of specific companies or products (whether or not indicated as registered) does not imply any intention to infringe proprietary rights, nor should it be construed as an endorsement or recommendation on the part of the IAEA.

The authors are responsible for having obtained the necessary permission for the IAEA to reproduce, translate or use material from sources already protected by copyrights.

# Contents

I.	Background	7
II.	Trapping survey objectives	8
III.	Trapping applications	8
IV.	Trapping scenarios	9
V.	Species of economic and quarantine importance addressed in this trapping guideline 1	0
VI.	Traps and lures for fruit fly surveys 1	1
VII.	Recommended trapping survey densities	2
VIII.	Trapping and quarantine security 1	3

APPENDIX 1.	TRAP DESCRIPTION	14
APPENDIX 2.	LIST OF LURES AND ATTRACTANTS	
APPENDIX 3.	TRAPPING PROCEDURES	
APPENDIX 4.	TRAPS AND LURES FOR FRUIT FLY SURVEY	
APPENDIX 5.	TRAP DENSITIES	
APPENDIX 6.	RECOMMENDED TRAP RE-BAIT AND SERVICE INTERVALS	35
APPENDIX 7.	LIST OF <i>BACTROCERA</i> SPECIES RESPONDING TO METHYL EUGENOL AND CUELURE	
APPENDIX 8.	LIST OF SUPPLIERS	
APPENDIX 9.	SELECTED REFERENCES	41
APPENDIX 10.	LIST OF CONTRIBUTORS	
APPENDIX 11.	GLOSSARY OF ACRONYMS AND TERMS	46

## I. Background

Different traps and lures have been developed and used over decades to survey fruit fly populations.

The first attractant for male fruit flies was methyl eugenol (ME) (for *Bactrocera zonata*, Howlett, 1912) followed by kerosene for Mediterranean fruit fly, *Ceratitis capitata*, (medfly), Severin and Severin, 1913. In 1956, Angelica seed oil was used to trap medfly (Steiner et al, 1957). Beroza et al. (1961) discovered trimedlure (TML) to be effective for the same purpose. Beroza and Green, 1963, demostrated cuelure to be an effective attractant for *Bactrocera cucurbitae*.

Food baits based on protein solutions, fermenting sugar solutions, fruit juices, and vinegar have been used since 1918 for the capture of females of several species.

The McPhail trap was the first device to be used with protein baits (McPhail, 1929). Steiner traps were developed in 1957 (Steiner et al., 1957) and Jackson traps in 1971 for TML (Harris et al., 1971). These traps are currently used in various countries for fruit fly surveys in support of control activities and eradication campaigns. The combination of a McPhail trap with a protein attractant, Jackson trap with TML, and the Steiner trap with ME or cuelure (CUE), has remained unchanged for several decades.

Global trends in increasing food quality, revenue sources, and fruit and vegetable trade, has resulted in an increased worldwide movement of fruit fly species and requires refinement of survey systems.

After years of validating trapping technology through coordinated research programmes (CRP's) and extensive technical assistance to member countries, the Joint Division FAO/IAEA proposes the use of proven technologies in improving trap sensitivity in area-wide fruit fly control programmes (IAEA 1996 and IAEA 1998).

These proven technologies include the use of synthetic food lures such as female attractants that can be used for several species of *Anastrepha*, *Bactrocera* and *Ceratitis*.

Other citations of information on these developments are included in the reference section of these trapping guidelines.

# II. Trapping Survey Objectives

The operational concept of survey as used in these guidelines, is based on the following definition as defined by the Food and Agriculture Organization (FAO) in 1990:

> An official procedure conducted over a defined period of time to determine the characteristics of a pest population, or to determine which species occur in an area.

The three objectives of trapping survey are:

- **A. Detection survey:** To determine if species are present in an area.
- **B. Delimiting survey:** To determine the boundaries of an area considered to be infested or free from a pest.
- **C. Monitoring survey:** Ongoing survey to verify the characteristics of a pest population including seasonal population fluctuation, relative abundance host sequence and others.

## **III.** Trapping Applications

Trapping surveys are applied in:

- **Infested area:** to determine species presence and to monitor established fruit fly populations (it is assumed that no fruit fly control measures are used in the area).
- **Suppression:** Suppression is a process that is applied to reach a fruit fly low prevalence area. Trapping is applied to measure the efficacy of control measures such as bait sprays, Sterile Insect Technique (SIT), biological control and Male Annihilation Technique (MAT), used in an infested area to reduce the fruit fly population and thereby limit damage and spread.
- **Eradication:** Eradication is a process applied to reach a fruit fly free area. Trapping is applied to measure the efficacy of control measures such as bait sprays, SIT, biological control, and MAT, used to eliminate a pest from an area.
- **Exclusion:** Exclusion is a process applied to minimize the risk of introduction or re-introduction of a pest in a free area. Trapping is applied to determine the presence of species that are under exclusion measures and confirms or rejects the free area status.

# **IV. Trapping Scenarios**

The matrix below depicts which trapping application is used for each specific survey objective:

		Trapping A	Applications	
Trapping Survey	Infested Area FTD>1	Suppression FTD: 1 - 0.1	Eradication FTD: 0.1 - 0	Exclusion FTD: 0 - 0
Monitoring	Х	Х	х	
Delimiting		Х	Х	
Detection				Х

Table I. Matrix of the different trapping scenarios.

FTD-Fly/Trap/Day (values used only as a reference)

The flow chart below illustrates the interaction of the trapping scenarios. It shows how trapping protocols change depending on the desired outcome of the control process (i.e. suppression, eradication and exclusion) being used (Figure 1).

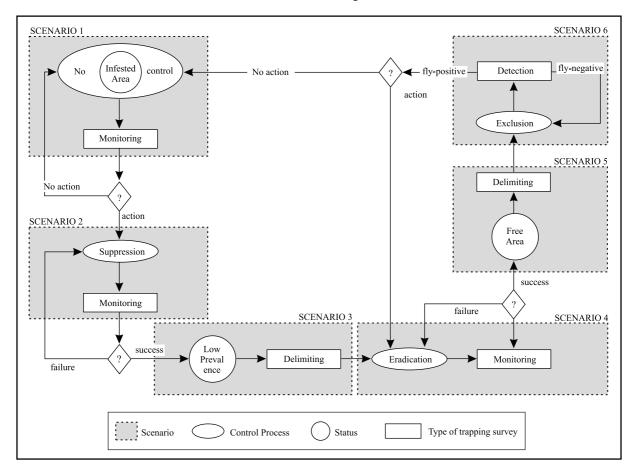


FIG. 1. Diagram of interacting scenarios, assuming an infested area as the starting event.

# V. Species of Economic and Quarantine Importance Addressed in This Trapping Guideline

Scientific name	English Common name
• Ceratitis capitata	• Medfly, Mediterranean fruit fly
• Ceratitis rosa	• Natal fruit fly
Anastrepha ludens	• Mexican fruit fly
Anastrepha suspensa	• Caribbean fruit fly
Anastrepha spp.	-
Bactrocera spp. responding to ME*	
• B. dorsalis	• Oriental fruit fly
B. zonata	• Peach fruit fly
B. carambolae	• Carambola fruit fly
See Appendix 7	
Bactrocera spp. responding to CUE**.	
• B. cucurbitae	• Melon fly
B. tryoni	• Queensland fruit fly
See Appendix 7	
Bactrocera oleae	• Olive fruit fly
Rhagoletis pomonella	Apple maggot
• Rhagoletis cerasi	• European cherry fruit fly
• <i>Rhagoletis</i> spp.	* * * *

• Papaya fruit fly

\*Methyl eugenol

• Toxotrypana curvicauda

\*\*Cuelure

Traps used for fruit flies are dependent on the nature of the attractant (Appendix 2 and 4). The most widely used traps contain para-pheromone or pheromone lures that are male specific. The para-pheromone trimedlure (TML) captures medfly and Natal fruit fly. The para-pheromone methyl eugenol (ME) captures a large number of Bactrocera species (Appendix 7) including: Oriental fruit fly (B. dorsalis), peach fruit fly (B. zonata), carambola fruit fly (B. carambolae), Philippine fruit fly (B. philippinensis), and banana fruit fly (B. musae). The para-pheromone cuelure (CUE) also captures a large number of Bactrocera including: melon fly (B. cucurbitae) and Queensland fruit fly (B. tryoni). The pheromone Spiroketal (SK) captures B. oleae. Para-pheromones are generally highly volatile, and can be used with panels, delta-traps and bucket-type traps (Appendix 1 and 4). TML, ME and CUE have controlled release formulations providing a longer lasting attractant for field use. Attracted flies are retained in panel and delta traps using a sticky material. Para-pheromones may also be mixed with a sticky material and applied to the surface of the panels. Killing agents used in panels, delta-traps and in bucket traps when used dry are usually a form of a volatile toxicant such as DDVP (2,2-Dichlorovinyl dimethyl phosphate) naled, and malathion, although some of these are repellent at higher doses. When bucket-type traps are used with liquid proteins, the liquid bait solution functions as the retention system. In this case the liquid protein baits have to be mixed with 1.5 to 2 g of borax to slow down the decomposition of the captured insects. For use of synthetic lures water is used with a surfactant to retain attracted flies. The percentage of females captured with a parapheromone trap is extremely low.

Lures for capturing female fruit flies are based on food or host odours. Historically, liq-

uid protein baits have been used to catch a wide range of different fruit fly species (Appendix 4). Liquid protein baits capture both females and males, with a higher percent of females captured. These liquid baits are generally not as sensitive as the para-pheromone traps in low populations. The usage of liquid baits results in capturing large numbers of non-target insects. Several foodbased synthetic attractants have been developed using ammonia and its derivatives. Ammonium carbonate (AC) and/or ammonium acetate (AA) lures are used for several Rhagoletis species (Appendix 4). A two component combination of AA and putrescine (PT) has been demonstrated to be attractive for Mexican fruit fly (A. ludens) and Caribbean fruit fly (A suspensa). The addition of a third component, trimethylamine (TMA) results in a highly attractive female lure for medfly which is being used in early detection trapping networks. This synthetic food lure is more specific than the liquid protein baits, and is capable of detecting female medflies at a lower level compared to the male specific attractant, TML.

The two and three component synthetic lures described above are generally used in Multilure traps, although they can be used with a variety of other traps. Ammonium acetate and ammonium carbonate, when used for capture of Rhagoletis species, are used with red sphere traps or yellow panel traps coated with a sticky material. A synthetic attractant based on host fruit volatiles is currently used for detection of apple maggot fly. The chemical, butyl-hexanoate (BuH), is used with a red sphere trap coated with a sticky material, typically placed at a short distance from the trap. The pheromone, 2-methylvinyl-pyrazine, (MVP), of the papaya fruit fly (not commercially available), when used with sticky green spheres, is highly effective for detection and control.

# VII. Recommended Trapping Survey Densities

Trap density is critical for fruit fly surveys. The densities need to be adjusted based on many factors including: trap efficiency, lure/attractant efficiency, location regarding altitude, type and presence of host, climate, topography, programme phase and type of fruit fly species.

For each species, trap densities are suggested for the various trapping scenarios as well as fruit production areas and other target areas (Appendix 5). These recommendations are based on the available trapping technologies, taking into account that trapping is a dynamic process that changes according to survey objectives and control applications. For instance, the density of a specific trap may increase as much as 10 fold from a monitoring to a delimiting phase (Appendix 5).

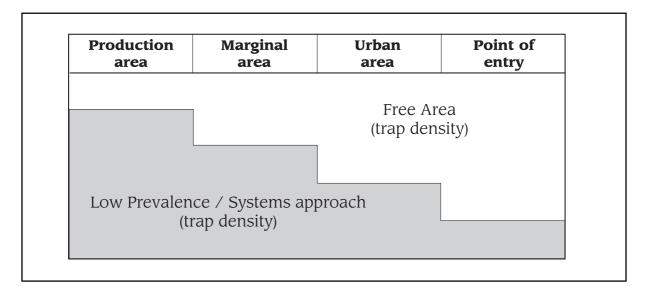


FIG. 2. Trapping densities according to the type of areas.

Densities may also vary as a gradient from the production to marginal areas, to urban areas and points of entry. For example, trapping densities in an area of low prevalence status, where the presence of the target species is known, should be higher in the production field and decrease toward points of entry. In a free area, the reverse occurs: a higher density is required at points of entry and lower density in commercial orchards (Figure 2). This gradient is associated to the level of pest risk, which is established based on the objective of the programme. There are atypical situations where in an infested area subjected to a control programme the pest population is found year round mainly in urban areas where they escape chemical control and survive the winter. In cases like this higher trap densities should be used in urban areas than in the production areas. Atypical situations such as the one described above are not reflected in Figure 2 and Appendix 5.

It is important to note that the densities suggested in Appendix 5, serve only as a guide and that different trap densities may be required by importing countries during the preparation of protocols for exports of horticultural products.

Densities are also dependant on associated survey activities, such as fruit sampling to detect immature stages. In those cases where trapping survey programmes are complemented with fruit sampling activities, trap densities may be lower than the recommended densities.

# VIII. Trapping And Quarantine Security


Standards for pest free and low prevalence areas (in preparation) issued by FAO and Regional Plant Protection Organizations (FAO-ISPM No. 10; NAPPO 1994), should be used as a basis to negotiate export/import protocols. However, specific trapping and quarantine protocols and work plans (where detection, delimitation and monitoring surveys are defined) should be agreed to among the commercial partners before the establishment and maintenance of pest free and low prevalence areas that apply to a systems approach.

## **APPENDIX 1. TRAP DESCRIPTION**

## Jackson Trap (JT)

#### General description

The body of a standard JT is a delta shaped object made of waxed cardboard material. The additional parts include: 1) a white or yellow rectangular insert of waxed cardboard. The insert is covered with a thin layer of sticky material known as "stickem" (Tanglefoot) used to trap flies once they land inside the trap body, 2) a polymeric plug and a plastic basket that holds the lure plug and 3) a wire hanger placed at the top of the trap body.



#### Use

This trap is mainly used with parapheromone lures to capture male fruit flies. The most common lures used with the JT are: trimedlure (TML), methyl eugenol (ME) and cuelure (CUE). These lures are specific for the fruit fly species mentioned in Appendix 4 concerning traps and lures for fruit fly survey and listed in Appendix 7. The lure is added by suspending, from the center of the trap, a cotton wick soaked in 2 to 3 ml of a mixture of the parapheromone and an insecticide, usually malathion, naled or dichlorvos (DDVP), when the trap is used with ME or CUE but without insecticide when the trap is used with TML. The insecticide is used to prevent attracted flies from escaping. Another form is the lure contained into a controlled-release polymeric plug in which case the plug is placed inside a plastic basket suspended from the trap ceiling. In this case if the trap is used with ME or CUE, a cotton wick soaked with malathion is placed inside the plastic basket together with the lure. It is also common to use a DDVP strip (1 to 1.5 cm in length) placed inside the basket or on the floor of the trap.

For many years this trap has been used in detection, exclusion and control programmes for multiple purposes including: population ecology studies (seasonal abundance, distribution, host sequence, etc.), detection and delimiting trapping, and to survey sterile fly populations in areas subjected to a sterile fly mass release programme. With the development of more sensitive traps (e.g. Yellow Panel) and lures (e.g. female dry-syntheticlure), the JT trap use has become more specific. For service and re-baiting of the parapheromones used in the JT, see Appendix 6. For use of JT under different scenarios and recommended densities see Appendix 5.

The JT is one of the most economical traps commercially available. It is easy to carry, handle and service, providing the opportunity of servicing a greater number of traps per man-hour than other commercial traps.

# McPhail (McP) - liquid protein bait

### General description

The conventional McPhail trap (McP) is a transparent glass pear shape invaginated container. The trap parts include a rubber cork that seals the upper part of the trap and a wire hanger to place traps on tree branches.



#### Use

This trap uses a liquid food bait, based on hydrolyzed protein (Nu-lure, Staley's, Miller, etc.) or Torula yeast/borax tablets. Torula yeast/borax tablets are more effective than hydrolyzed proteins over time, as the pH is stable at 9.2. The level of pH in the mixture plays an important role in attracting fruit flies. Fewer fruit flies are attracted to the mixture as the pH becomes more acidic. Hydrolyzed protein is not effective over time as the pH drops from its initial state of 8.5.

The trap holds ca. 250 ml of the liquid food lure. Bait preparation is as follows: a) Torula yeast tablets: Mix three to five yeast/borax tablets in 22 <sup>1</sup>/<sub>2</sub> cups water. Stir to dissolve tablets and b) Protein hydrolysate: Mix 5 to 10% Protein hydrolysate (example - Nu-lure), 3% borax, and 87 to 92% water by weight. Due to the nature of its lure, this trap is considered to be a female trap. The normal male:female catch rate is around two females per every male.

Food lures are generic by nature and, besides the target fruit fly species, traps tend to catch a wide range of other tephritid and non-tephritid flies.

McP traps are used in area-wide control programmes in combination with other traps. In areas subjected to suppression and post-suppression actions, these traps are used mainly to track female populations. Female catches are crucial in assessing the amount of sterility induced to a wild population. Also in programmes releasing only sterile males, McP traps are used as a population detection tool by targeting feral females, while Jackson traps, baited with male specific lures, catch the released sterile males. In fly-free areas, McP traps are an important part of the exotic fruitfly trapping network considering their capacity to catch important fruit fly species of quarantine significance for which no specific lures exist.

For service and re-baiting of the hydrolysate protein used in McP trap, see Appendix 6.

McP traps with liquid protein bait are labor intensive. Servicing and re-baiting take time and the number of traps that can be serviced in a eighthour working day is half the amount compared to the other traps described in this guideline.

# Multilure Trap - dry synthetic lure/liquid protein

### General description

This trap is the newer version of the McPhail trap described previously. This new trap consists of a two piece plastic cylinder shaped invaginated container. The upper part and base of the trap separate allowing the trap to be serviced and baited. The transparent upper part of the trap contrasts with the yellow base enhancing the traps ability to catch fruit flies. For this trap to function properly it is essential that the upper part of the trap stays clear. This trap can be used with the liquid protein bait (as described for the conventional glass McPhail trap) or with the dry synthetic lure. The dry lure consists of three components that come in separate small flat dispensers. The lure dispensers are attached to the inside walls of the upper clear portion of the trap or hang on the ceiling using a clip. Since the conventional glass McP trap are in one piece the three dispensers are not easily attached to the glass walls.

#### Use

This trap follows the same basic principles as the McP. However, the Multilure used with the dry synthetic lure is more powerful and selective than the Multilure and McP used with liquid protein bait. Another important difference is that the Multilure, specially when used with the dry synthetic lure, allows for a cleaner servicing and is much less labor intensive. These differences make this trap substantially cheaper than the conventional McP used with liquid protein. For capturing Mediterranean fruit flies a synthetic female fruit fly attractant consisting of three lures, ammonium acetate, putrescine and trimethyl amine, is used. For capture of Anastrepha species the trimethyl amine lure should be removed. The synthetic lure will last approximately 6 to 10 weeks, captures few non-target insects, and captures significantly fewer male flies making it best suited for use in SIT programmes. When used as a wet trap, a surfactant should be added to the water. In hot climates, 10% propylene glycol can be used to decrease water evaporation and provide decreased decomposition of captured flies. Another effective retention system is a mixture of water, borax and Triton (0.1% solution) adding 1 to 2 drops of the solution to the water. When used as a dry trap, a small piece (1 to 1.5 cm in length) of DDVP strip is placed inside the trap.



For service and re-baiting of the hydrolysate protein and synthetic food lures used in the Multilure trap, see Appendix 6. For use of Multilure under different scenarios and recommended densities see Appendix 5. It is important to note that, apart from the conventional McP, Multilure and Tephri traps, there are other traps that have the same basic principle such as the International Pheromone McPhail trap, the Dome (McPhail) trap, etc., that could be used for the same purpose.

# Open Bottom Dry Trap (OBT) dry synthetic lure

### General description

This trap is an open-bottom cylindrical dry trap that can be made from opaque green plastic or wax-coated green cardboard. It has a transparent plastic top, three equally-spaced holes around the circumference of the cylinder midway between the ends, an open bottom, and is used with a sticky insert. It is used with the synthetic female fruit fly attractant previously described in areas where more expensive plastic or glass McPhail type traps cannot be used.

#### Use

The food based synthetic chemical attractant is used to capture mainly female medflies but has the ability to capture also males. The synthetic female fruit fly lures previously described are attached to the inside walls of the cylinder. Servicing is easy because the sticky insert can be manipulated the same as the inserts used in Jackson traps.

For service and re-baiting of the synthetic food lures used in the OBT trap, see Appendix 6. For use of OBT under different scenarios and recommended densities see Appendix 5.



## Yellow Panel (YP)

#### General description

This is a yellow, rectangular cardboard trap, which is covered on both sides with a thin layer of stickem (Tanglefoot). This trap uses the male specific parapheromone lures - TML, ME and CUE. The lures can be used in liquid form by impregnating a cotton wick with 2 to 3 ml of the lure. As in the case of the JT, when ME or CUE are used an insecticide has to be included to prevent flies from escaping. Another form is the lure contained into a controlled-release polymeric plug. In both cases the lure is attached to the face of the trap. The lures can also be used mixed into the cardboards coating. A wire hanger, placed on top of the trap body, is used to hang the trap from the tree branches.

#### Use

Its two dimensional design and greater contact surface make this trap more efficient, in terms of fly catches, than the JT and McPhail type traps. It is also easy to handle in the field thus not labor intensive. However, it is important to consider that the trap requires special procedures for transportation, submission and fly screening methods because it is so sticky that specimens can be destroyed in handling. Although this trap can be used in most control/suppression programme applications, its use is recommended for the post suppression and fly-free phases where highly sensitive traps are required. This trap should not be used in areas subjected to mass release of sterile flies due to the large number of released flies that would be caught. It is important to note that due to its yellow color and open design it has a tendency of catching other insects including beneficial.



For service and re-baiting of the parapheromones used in the YP trap, see Appendix 6. For use of YP under different scenarios and recommended densities see Appendix 5.


# C & C (Cook and Cunningham)

#### General description

This trap consists of three removable panels spaced approximately 2.5 cm apart. The two outer panels are made of 22.8-by-13.9-cm paper board with both coated with stickem on the exposed (outer) side of each panel. The adhesive panel has one or more holes which air may circulate through. The trap is used with a centre polymeric panel containing the olfactory attractant (usually trimedlure). The polymeric panels come in two sizes - standard and half panel. The standard panel (15.2 x 15.2 cm) contains 20 grams of TML, while the half size (7.6 x 15.2 cm) contains 10 grams. With its multi-panel construction, there is significantly more adhesive surface area for fly capture. The entire unit is held together with clips, and suspended in the tree canopy with a wire hanger.

#### Use

The need for economic mass-trapping of the medfly, polymeric panels were developed for the controlled-release of amounts of trimedlure. The C&C trap was developed to house these panels. This trap is also used for monitoring and detecting very low medfly population incursions and, depending on environmental conditions, the lure may last for several months.



For service and re-baiting of the para-pheromones used in the C&C trap, see Appendix 6. For use of C&C under different scenarios and recommended densities see Appendix 5.


## ChamP Trap

#### General description

The ChamP trap is a two dimensional yellow sticky panel that has been designed to be used with a polymeric panel or with a polymeric plug. The face of the rectangular panel is perforated to allow high release of the attractant. The outer surface is coated with stickem and the traps use synthetic attractants.

#### Use

The ChamP trap uses a smaller version of the polymeric panel used in the C&C trap. Panels  $(10.2 \times 10.2 \text{ cm})$  contain 4 grams of TML and are formulated to release a lower dose for a 4-6 week period or a very high dose for a 2-week period. It is essentially equivalent to the yellow panel trap in sensitivity. This trap is recommended for delimiting infestations in medfly eradication programmes. ChamP traps, baited with ammonium carbonate lures, have been used in California to monitor olive flies.



For service and re-baiting of the parapheromones used in the ChamP trap, see Appendix 6. For use of ChamP trap under different scenarios and recommended densities see Appendix 5.

## Tephri Trap

#### General description

The Tephri trap is a McPhail type trap extensively used in Europe (i.e. Mediterranean coast) for monitoring of medfly populations. It has a yellow base and a clear top, which can be separated to facilitate servicing. This trap has entrance holes around the top of the periphery of the yellow base, and an invaginated opening in the bottom. Inside the clear top is a platform on which to house attractants. It is designed for Tephritid fruit flies (medfly, olive fly, cherry fly, etc.) but can be adopted to any other insect that can be attracted by active substances of any type, such as food attractants, pheromones, and so on.

#### Use

This trap is commonly used in Europe baited with hydrolyzed protein at 9% concentration (e.g. Nu-lure, Buminal), however, it can also be used with other liquid protein baits as described for the conventional glass McP trap or with the female dry synthetic food lure and with trimedlure or cera lure in a plug or liquid as described for the JT and YP traps. If the trap is used with liquid protein baits or with dry synthetic lures combined with a liquid retention system and without the side holes, the insecticide will not be necessary. However, when used as a dry trap and with side holes, an insecticide solution (malathion, naled) soaked into a cotton wick or a small piece (1 to 1.5 cm) of DDVP strip will be needed to avoid escape of captured insects.



For service and re-baiting of the synthetic food lures used in the Tephri trap, see Appendix 6. For use of Tephri trap under different scenarios and recommended densities see Appendix 5.

## Steiner Trap (ST)

### General description

This is a horizontal, clear cylinder with a large opening at each end. This trap uses the male specific parapheromone lures TML, ME and CUE. A wire hanger, placed on top of the trap body, is used to hang the trap from the tree branches. As in the case of other dry traps (except for the sticky traps that use TML), an insecticide has to be used to prevent flies escaping and predation of captured flies.

#### Use

The lure is added by suspending, from the center of the trap, a cotton wick soaked in 2 to 3 ml of a mixture of the parapheromone and an insecticide, usually malathion or naled. Another form is the lure contained into a controlled-release polymeric plug in which case the plug is placed inside a plastic basket suspended from the trap

ceiling. In this case it is common to use a cotton wick soaked with malathion, naled or a DDVP strip (1 to 1.5 cm in length) placed inside the basket or on the floor of the trap.



For service and re-baiting of the parapheromones used in the Steiner trap, see Appendix 4. For use of the Steiner trap under different scenarios and recommended densities see Appendix 5.

# APPENDIX 2. LIST OF LURES AND ATTRACTANTS

Common name	Acronym	Chemical	Formulation (weeks)	Field Longevity*
Para-pheromones				
Trimedlure	TML	<i>tert</i> -butyl 4 (and 5)- chloro-2-methylcyclo- hexane-1-carboxylate	Polymeric plug/pane	el 6
		,	Laminate	6
			Liquid	2-4
Methyl Eugenol	ME	Benzene, 1,2-dimethoxy -4-(2-propenyl)	Polymeric plug/pane	el 6
			Liquid	2-4
Cuelure	CUE	4-(p-hydroxyphenyl)- 2-butanone acetate	Polymeric plug/pane	l 6
			Liquid	2-4
Pheromones Papaya fruit fly	PFFP	3-methyl-1-pyrazine	Membrane-based	4
Olive fly (spiroketa		(1,7)-dioxaspiro- [5,5]undecane (olean)	Polymer	4
Food-based attracta	nts			
a) Protein baits: Torula yeast/borax	TY	Torula yeast/borax	Pellet	1-2
Protein derivatives	HP	hydrolized protein	Liquid	1-2
b) Synthetic food lures Ammonium acetate		ammonia + acetic acid	Membrane-based	4-6
			Liquid	1
			Polymer	4
ammonium (bi)carb	onateAC	Ammonia	Membrane-based	6
			Liquid	1
			Polymer	4
ammonium salts	А	Ammonia	Salt	
putrescine	Pt	1,4 diaminobutane	Membrane-based	4-6
trimethylamine	TMA		Membrane-based	4-6
butyl hexanoate	BuH		Vial	2

\*Based on half-life, which is very much determined by weather conditions.

# **APPENDIX 3. TRAPPING PROCEDURES**

### Layout of trapping network

In area-wide suppression/eradication programmes, an extensive trapping network has to be deployed over the entire area subjected to control actions. The trapping network layout, will depend on the intrinsic characteristics of the area. In areas where continuous compact blocks of commercial orchards are present and in urban and suburban high populated areas, where hosts exists in backyards, traps are arranged in a grid system with a uniform trap distribution. In areas with scattered commercial orchards, rural low populated villages with backyard fruit hosts and in marginal areas where commercial and wild host exist, trap network arrays are normally linear with a distribution pattern that follows roads that provide access to host material. Trapping networks are also placed as part of exclusion programmes for early detection of introduced fruit flies of quarantine importance. In this case no defined trapping layout is used. Traps are placed in high risk areas such as points of entry and places where fruit is gathered for latter distribution.

### Trap placement



It is of vital importance to have a list of the primary, secondary, and occasional fruit fly hosts (for fruit fly hosts refer to Allwood and Drew 1996; Liquido et al, 1991; White and Elson-Harris, 1992 and others), their phenology, distribution, and abundance. With this basic information, it is possible to properly place and distribute the traps in the field and it also allows for an effective planning of a trap rotation programme. Traps have to be rotated following the maturation phenology of the main fruit hosts. By rotating the traps it is possible to follow the fruit fly population throughout the year and increase the number of sites being checked for fruit flies. One of the most important factors of trap placement is selecting a proper trap site. When possible, pheromone traps should be placed in mating areas. Fruit flies normally mate in the crown of a fruit host tree or close to the host trees selecting semi shaded spots and usually on the upwind side of the crown. Other suitable trap sites are resting and feeding areas in trees that provide shelter and protect flies from strong winds and predators. Protein traps should be placed close to fruit host trees, in a shady area. In this case traps should be placed in primary hosts during their fruit maturation period. In absence of

#### primary hosts, secondary hosts should be used. In areas with no hosts, identified as potential fruit fly pathways, traps should be placed in trees that can provide shelter, protection and food to adult fruit flies. Traps should be placed 2-4 meters from the ground (will depend on the height of the host tree) in the middle to the top part of the host tree canopy and oriented towards the upwind side. Traps should not be exposed to direct sunlight, strong winds or dust. It is of vital importance to have the trap entrance clear from twigs and leaves to allow proper air flow and an easy access for the fruit flies.

### Trap mapping

Once traps are placed in carefully selected sites at the right density and distributed in an adequate array, the location of the traps has to be recorded. A map or sketch of the trap location and the area around the traps should be prepared. The references of the trap location should include visible land marks and in the case of traps placed in hosts located in suburban and urban areas references should include the full address of the property where the trap was placed. The trap reference should be clear enough to allow trapping inspectors, control brigades and supervisors to find the trap with ease.

The application of the geographic positioning systems (GPS) and geographic information systems (GIS) in management of trapping network has proven to be a very powerful tool. The GPS allows each trap to be geo-referenced through geographical coordinates, which are then used as input information in the GIS. A data base of all traps with their corresponding coordinates is kept together with the records of trap services, re-baiting, trap catches, etc. The GIS provides high resolution maps showing the exact location of each trap and other valuable information such as exact location of fly finds (detections or outbreaks), historical profiles of the geographical distribution patterns of the pest, relative size of the populations in given areas, etc. This information is extremely useful in planning of control activities making bait sprays and sterile fly releases more cost-effective in their application.

### Trap service

Trap servicing and re-baiting intervals are specific to each trap system. However, the following guidelines are effective for most of the current commercially available traps. Capturing flies will depend, in part, on how well the trap is serviced. Servicing a trap has to be a clean and quick procedure. Lures (pheromones or food lures) have to be used in the exact amounts and replaced at the recommended intervals. Commercially available pheromone lures are contained in dispensers or plugs in amounts that are standard for each different type of lure. However, the release rate will vary with different environmental conditions. The release rate is high in hot and dry areas, and low in cool and humid areas. Service interval should be adjusted according to the prevailing environmental conditions. Liquid food lures have to be diluted in water before use. In cool and dry climates traps have to be re-baited twice per week, whereas, under hot and humid/dry conditions rebait interval is once per week. When liquid lures are used (e.g. liquid trimedlure or hydrolyzed proteins) it is important to avoid spillage or contamination of the external surface of the trap body as well as ground contamination. This would reduce the chances for flies entering the trap. For traps that use a sticky insert to capture flies, it is important to avoid contaminating, with the sticky material, areas in the trap that are not meant for catch-

### Flies per trap per day (FTD)

The flies per trap per day is a population index that estimates the average number of flies captured in one trap in one day that the trap is exposed in the field. The function of this population index is to have a relative measure of the size of the adult pest population in a given space and time. It is used as base-line information to compare the size of the population before, during and after the application of a fruit fly control programme. In areas where sterile flies are being released it is used to measure the relative abundance of the sterile flies and thus assess the ratios of sterile to fertile flies in the field.

Its value is the result of dividing the total number of captured flies by the product obtained

ing flies. This also applies for leaves and twigs that are in the trap surroundings.

In general the estimated number of traps serviced per day per person for most of the traps is 30. The exception is the McP type traps baited with liquid protein that requires more time. The number of McP type traps typically serviced per person per day is 25. The actual number will vary depending on host density, environmental and topographic conditions and trapper experience.

from multiplying the total number of serviced traps by the average number of days the traps were exposed. The formula is as follows:

F.T.D. = 
$$\frac{F}{TxD}$$

where,

F = Total number of flies

T= Number of serviced traps

D= Average number of days traps were exposed in the field

			TML						ME					CUE		-	SK	SK+AC	PB	30	2C		BuH	A	Ammonium salts	n salts	PFFP	P
Fruit Fly Species	ц	Steiner	ΥΡ		Tephri	CH	5 L	Steiner	T T	Tephri	CH	JT St	Steiner	YP Ter	Tephri	СН	СН	AP bo	Card- Mlure/ board McP	re/ Mlure/ SP OBT/ Tephri		Mlure Spheres	1 es YP		Rebel Spheres	es YP	Red Spheres	od sres
Ceratitis male capitata female	x	x	x	×	×	×													××	××								
Ceratitis male rosa female	×	×			×														××	* *								
Bactrocera male ME female							x	×	×	x	×								××									
Bactrocera male CUE female												×	×	×	×	×			××									
Bactrocera oleae male female																	× ×	× ×	× × × ×									
Anastrepha ludens male female																			××		××							
Anastrepha suspensa male female																			××		x							
Anastrepha spp male female																			××									
Rhagoletis pomonella male female					L																	×	××					
Rhagoletis cerasi male female																								× ×	× ×	× ×		
Rhagoletis spp male female																									××	× ×		
Toxotrypana curvicauda male female																											××	
LURE ABREVIATION TML - timedlure ME - methyl-eugenol CUE - cuelure SC (AA+PT)-TMA) 2C (AA+PT)- AC - amnonium (bi)carbonate	AA PT - TM PHF PFF	AA - ammonium acetate PT - putrescine TMA - trimethylamine BuH - brotein abis (e.g. Nulure, Torula yeast, Buminal, etc.) BuH - bublyl hexanoate PFFP - papaya fruit fly pheromone	ium acet: ne hylamin paits (e.g hexanoa a fruit fl;	ate e c, Nulure te y pheron	, Torula 10ne	yeast, B	uminal,	stc.)					TRAF JT - J. YP - J YP - CC - ( CC - ( Mlure OBT - CH - (	TRAP ABRREVIATION JT - Jackson trap YP - Yeilow parel CC - Cook & Cuminigham Miure - Plasic McPhail type trap OBT - Open bottom dry trap CH - ChamP trap	SVIATIC ap unel Junning McPhai ottom dr.	DN ham J type tr y trap	ą											

# APPENDIX 4. TRAPS AND LURES FOR FRUIT FLY SURVEY

# **APPENDIX 5. TRAP DENSITIES**

		Trapping A	Application	
Survey objetives	Infested Area FTD>1	Suppression FTD: 1 - 0.1	Eradication FTD: 0.1 - 0	Exclusion 0 - 0
Monitoring	х	Х	Х	
Delimiting		Х	Х	
Detection				Х

Table I. Matrix of the different trapping scenarios.

FTD-Fly/Trap/Day (values used only as a reference)

				4		
Scenario	Trap type	Attractant	Production area	Marginal	Urban	Points of Entry
1-Monitoring of infested area	JT'/MULTILURE?/OBDT²/TEPHRI² IT'/MULTILURE?/OBDT²/TEPHRI²	TML/3C/PB TMI /3C/PB	0.5 to 1.0* 2 to 4*	0.25 to 0.5* 1_7*	0.25 to 0.5* 0.25 to 0.5*	0.25 to 0.5* 0.25 to 0.5*
1-Monitoring for eradication	JT'/MULTILURE <sup>2</sup> /OBDT <sup>2</sup> /TEPHRI <sup>2</sup>	TML/3C/PB	2 to 5**	3 to 5**	3 to 5**	3 to 5**
2-Delimitation for suppression	JT <sup>1</sup> /MULTILURE <sup>2</sup> /OBDT <sup>2</sup> /TEPHRI <sup>2</sup>	TML/3C/PB		10 to	10 to 20**	
2-Delimitation for eradication 3-Detection for exclusion/ containment	JT'/MULTILURE?/OBDT?/TEPHRI <sup>2</sup> JT'/MULTILURE?/CC <sup>2</sup>	TML/3C/PB TML/3C/PB	T ***	20 to 2***	20 to 50** 2 to 4***	4-10***
				Trap De	Trap Density/km <sup>2</sup>	
Scenario	Trap type	Attractant	Production area	Marginal	Urban	Points of Entry
1-Monitoring of infested area	JT <sup>1</sup> /MULTILURE <sup>2</sup> /TEPHRI <sup>2</sup>	TML/3C	0.5 to 1.0*	0.25 to 0.5*	0.25 to 0.5*	0.25 to 0.5*
1-Monitoring for suppression	JT'/MULTILURE²/TEPHRI²	TML/3C	2 to 4*	1-2*	0.25 to 0.5*	0.25 to 0.5*
1-Monitoring for eradication	JT'/MULTILURE²/TEPHRI²	TML/3C	3 to 5**	3 to 5**	3 to 5**	3 to 5**
2-Delimitation for suppression 2-Delimitation for eradication				10 to 20 to	10 to 20** 20 to 50**	
3-Detection for exclusion/ containment	JT <sup>1</sup> /MULTILURE <sup>2</sup>	TML/3C	1**	2***	2 to 4***	$4-10^{***}$

TML - trimedlure 3C (AA+PT+TMA) TMA - trimethylamine

 AA - ammonium acetate
 JT - Jackson trap

 PT - putrescine
 YP - yellow panel

 PB - Protein baits (eg. Nulure, Torula, Buminal, etc)

MULTILURE - Plastic McPhail type trap CC - Cook & Cunningham

Cerntitis capitata

Bactrocera ME						
				Trap De	Trap Density/km <sup>2</sup>	
Scenario	Trap type	Attractant	Production area	Marginal	Urban	Points of Entry
1-Monitoring of infested area	JT/STEINER/TEPHRI	ME	0.5 to 1.0	0.25 to 0.5	0.25 to 0.5	0.25 to 0.5
1-Monitoring for suppression 1-Monitoring for eradication	JT/STEINER/TEPHRI JT/STEINER/TEPHRI	ME	2 to 4 3 to 5	1-2 3 to 5	0.25 to 0.5 3 to 5	0.25 to 0.5 3 to 5
2-Delimitation for suppression	JT/STEINER/TEPHRI	ME		10	10 to 20	
2-Delimitation for eradication	JT/STEINER/TEPHRI/MULTILURE	ME/PB		20	20 to 50	
3-Detection for exclusion/ containment	YP/CH	ME	1	2	2 to 4	4-10
	MULTILURE	PB	1	2	2 to 4	4-10
				Trap De	Trap Density/km <sup>2</sup>	
	Trap type	Attractant	Production	Marginal	Urban	Points of
Scenario			area			Entry
1-Monitoring of infested area	JT/TEPHRI	CUE	0.5 to 1.0	0.25 to 0.5	0.25 to 0.5	0.25 to 0.5
1-Monitoring for suppression	JT/TEPHRI	CUE	2 to 4	1-2	0.25 to 0.5	0.25 to 0.5
1-Monitoring for eradication	JT/TEPHRI	CUE	3 to 5	3 to 5	3 to 5	3 to 5
2-Delimitation for suppression	JT/TEPHRI	CUE		101	10 to 20	
2-Delimitation for eradication	<b>YP/MULTILURE</b>	CUE/PB		20	20 to 50	
3-Detection for exclusion/ containment	YP/CH	CUE	1	2	2 to 4	4-10
	MULTILURE	PB	1	2	2 to 4	4-10

				Trap Dei	Trap Density/km²	
Scenario	Trap type	Attractant	Production area	Marginal	Urban	Points of Entry
<ol> <li>Monitoring of infested area</li> <li>Monitoring for suppression</li> </ol>	MULTILURE/CARDBOARD/CH/YP MULTILURE/CARDBOARD/CH/YP	PB/AC + SK PB/AC + SK	0.5 to 1.0 2 to 4	0.25 to 0.5 1-2	0.25 to 0.5 0.25 to 0.5	0.25 to 0.5 0.25 to 0.5
2-Delimitation for suppression 3-Detection for exclusion/ containment	MULTILURE/CARDBOARD/CH/YP MULTILURE/CARDBOARD/CH/YP	PB/AC + SK PB/AC + SK	-	5 tc	5 to 10 2 to 4	4-10
JT - Jackson trap YP - yellow panel	CH - ChampP trap PMT - Plastic McPhail type trap CARDBOARD - Cardboard trap used in California	ME - methyl-eugenol CUE - cuelure nia	7	<b>SK</b> - spiroketal <b>PB</b> - protein baits	ketal in baits	

ae
୍ବ
~
0
ra
×.
e o
ు
0
E
<u> </u>
ë
$\tilde{\mathbf{n}}$

nguadang umbuga guanna muda ugunu -						
				Trap Der	Trap Density/km <sup>2</sup>	
Scenario	Trap type	Attractant	Production area	Marginal	Urban	Points of Entry
1-Monitoring of infested area 1-Monitoring for suppression	MULTILURE MULTILURE	2C/PB 2C/PB	0.5-1 2 to 4	0.25-0.5 1 to 2	0.25-0.5	0.25-0.5 0.25-0.5
1-Monitoring for eradication	MULTILURE	2C/PB	3 to 5	3 to 5	3 to 5	3 to 5
2-Delimitation for suppression	MULTILURE	2C/PB		10 to	10 to 20	
2-Delimitation for eradication	MULTILURE	2C/PB		20 to	20 to 50	
3-Detection for exclusion/ containment	MULTILURE	2C/PB	7	33	9	6 to 10
Anastrepha spp.						
				Trap Density/km <sup>2</sup>	ısity/km²	
Scenario	Trap type	Attractant	Production area	Marginal	Urban	Points of Entry
1-Monitoring of infested area	MULTILURE	2C/PB	0.25-0.5	0.25-0.5	0.25-0.5	0.25-0.5
1-Monitoring for suppression	MULTILURE	2C/PB	2 to 4	1	0.25-0.5	0.25-0.5
2-Delimitation for suppression	MULTILURE	2C/PB		10 to 20	, 20	
3-Detection for exclusion/ containment	MULTILURE	2C/PB	2	3	9	6 to 10

MULTILURE - Plastic McPhail trap 2C (AA+PT) PB - Protein baits (e.g. Nulure, Torula Yeast, etc)

				TT	Tron Doucitri Arm2	
				orr de tr	may/angu	
Scenario	Trap type	Attractant	Production area	Marginal	Urban	Points of Entry
1-Monitoring of infested area	Red Spheres/YP	BH	0.5 to 1.0	0.25 to 0.5	0.25 to 0.5	0.25 to 0.5
1-Monitoring for suppression	Red Spheres/YP	BH	2 to 4	1-2	0.25 to 0.5	0.25 to 0.5
3-Detection for exclusion/ containment	Red Spheres/YP	BH	1	2	2 to 4	4-10
Rhagoletis cerasi						
				Trap De	Trap Density/km <sup>2</sup>	
	Trap type	Attractant	Production	Marginal	Urban	Points of
Scenario			area			Entry
1-Monitoring of infested area	REBEL/Red Spheres/YP	AS	0.5 to 1.0	0.25 to 0.5	0.25 to 0.5	0.25 to 0.5
1-Monitoring for suppression	REBEL/Red Spheres/YP	AS	2 to 4	1-2	0.25 to 0.5	0.25 to 0.5
3-Detection for exclusion/ containment	REBEL/Red Spheres/YP	AS	1	2	2 to 4	4-10
<i>Rhagoletis</i> spp.						
				Trap De	Trap Density/km <sup>2</sup>	
-	Trap type	Attractant	Production	Marginal	Urban	Points of
Scenario			area			Entry
1-Monitoring of infested area	Red Spheres/YP	AS	0.5 to 1.0	0.25 to 0.5	0.25 to 0.5	0.25 to 0.5
1-Monitoring for suppression	Red Spheres/YP	AS	2 to 4	1-2	0.25 to 0.5	0.25 to 0.5
3-Detection for exclusion/ containment	Red Spheres/YP	AS	1	5	2 to 4	4-10
YP - yellow panel BuH - but	BuH - buthyl hexanoate PFFP - pa	PFFP - papaya fruit fly pheromone	AS - a	AS - ammonium salt		

Rhagoletis pomonella

				Trap Dei	Trap Density/km²	
Scenario	Trap type	Attractant	Production area	Marginal	Urban	Points of Entry
1-Monitoring of infested area	Red Spheres	PFFP	0.25 to 0.5	0.25 to 0.5	0.25 to 0.5	0.25 to 0.5
1-Monitoring for suppression	Red Spheres	PFFP	2 to 4	1	0.25 to 0.5	0.25 to 0.5
1-Monitoring for eradication	Red Spheres	PFFP	3 to 5	3 to 5	3 to 5	3 to 5
2-Delimitation for suppression	Red Spheres	PFFP		10 t	10 to 20	
2-Delimitation for eradication	Red Spheres	PFFP		20 ti	20 to 50	
3-Detection for exclusion/ containment	Red Spheres	PFFP	5	ю	9	6 to 10

pheromone
it fly
a frui
- papaya
PFFP -

Toxotrypana curvicauda

# APPENDIX 6. RECOMMENDED RE-BAIT AND SERVICE INTERVALS FOR VARIOUS LURES AND ATTRACTANTS

Common name	Formulation	Field longevity* (weeks)	SUI	RVEY PRO	GRAMM	3
			Monitoring	/Detection	Delimi	ting
			Service Days	Rebait Weeks	Service Days**	Rebait Weeks
Para-pheromone						
Trimedlure	polymeric plug laminate liquid	3-6 3-6 2-4	14 14 7	3-6 3-6 2-4	1-7 1-7 1-7	3-4 3-4 1-2
Methyl Eugenol ME/Malathion/Naled	polymeric plug liquid	6 2-4	14 14	6 2-4	1-7 1-7	4 1-2
Cuelure CUE/Malathion/Naled	polymeric plug liquid	6 2-4	14 14	6 2-4	1-7 1-7	4 1-2
Pheromone						
Papaya fruit fly (pyrazine	) membrane-based	4	7	4	1-7	3
Olive Fly (Spiroketal)	Polymer	6	7	6	1-7	5
Food-based attractants						
a) Protein baits Torula yeast	pellet	1-2	7	1-2	1-7	1
NuLure	liquid	1-2	7	1-2	1-7	1
b) Synthetic food lures: ammonium acetate	membrane-based liquid polymer	4-6 1 4	14 7 14	4-6 1 4	1-7 1-7 1-7	4 1 2
ammonium (bi)carbonate	membrane-based liquid polymer	6 1 4	14 7 14	6 1 4	1-7 1-7 1-7	4 1 1
ammonium salts	salt	1	7	1	1-7	1
putrescine	membrane-based	4-6	14	4-6	1-7	4
trimethylamine	membrane-based	4-6	14	4-6	1-7	4
butyl hexanoate	vial	2	7	2	1-7	1

\*Based on half-life longevity.

\*\*This interval applies until control actions are implemented.

# APPENDIX 7. LIST OF *BACTROCERA* SPECIES RESPONDING TO METHYL EUGENOL AND CUELURE

#### SPECIES THAT RESPOND TO CUELURE

Bactrocera (Afrodacus) hypomelaina Drew Bactrocera (Afrodacus) jarvisi (Tryon) Bactrocera (Afrodacus) minuta (Drew) Bactrocera (Afrodacus) ochracea Drew Bactrocera (Asiadacus) apicalis (Meijere) Bactrocera (Asiadacus) maculifacies (Hardy) Bactrocera (Asiadacus) melanopsis (Hardy) Bactrocera (Bactrocera) abdonigella (Drew) Bactrocera (Bactrocera) abscondita (Drew & Hancock) Bactrocera (Bactrocera) abundans Drew Bactrocera (Bactrocera) aemula Drew Bactrocera (Bactrocera) aeroginosa (Drew & Hancock) Bactrocera (Bactrocera) affinidorsalis (Hardy) Bactrocera (Bactrocera) albistrigata (Meijere) Bactrocera (Bactrocera) allwoodi (Drew) Bactrocera (Bactrocera) alyxiae(May) Bactrocera (Bactrocera) ampla (Drew) Bactrocera (Bactrocera) andamanensis (Kapoor) Bactrocera (Bactrocera) anfracta Drew Bactrocera (Bactrocera) anomala (Drew) Bactrocera (Bactrocera) anthracina (Drew) Bactrocera (Bactrocera) antigone (Drew & Hancock) Bactrocera (Bactrocera) aquilonis (May) Bactrocera (Bactrocera) assita Drew Bactrocera (Bactrocera) aterrima (Drew) Bactrocera (Bactrocera) atriliniellata Drew Bactrocera (Bactrocera) aurantiaca (Drew & Hancock) Bactrocera (Bactrocera) beckerae (Hardy) Bactrocera (Bactrocera) bimaculata Drew & Hancock Bactrocera (Bactrocera) breviaculeus (Hardy) Bactrocera (Bactrocera) brevistriata (Drew) Bactrocera (Bactrocera) bryoniae (Tryon) Bactrocera (Bactrocera) caledoniensis Drew Bactrocera (Bactrocera) carbonaria (Hendel)<sup>1</sup> Bactrocera (Bactrocera) cibodasae Drew & Hancock Bactrocera (Bactrocera) cinnamea Drew Bactrocera (Bactrocera) circamusae Drew Bactrocera (Bactrocera) cognata (Hardy & Adachi) Bactrocera (Bactrocera) congener Drew Bactrocera (Bactrocera) curreyi Drew Bactrocera (Bactrocera) curvipennis (Froggatt) Bactrocera (Bactrocera) decumana (Drew) Bactrocera (Bactrocera) distincta (Malloch) Bactrocera (Bactrocera) dyscrita (Drew) Bactrocera (Bactrocera) enochra (Drew) Bactrocera (Bactrocera) epicharis (Hardy) Bactrocera (Bactrocera) erubescentis (Drew & Hancock) Bactrocera (Bactrocera) facialis (Coquillett) Bactrocera (Bactrocera) fagraea (Tryon) Bactrocera (Bactrocera) frauenfeldi (Schiner) Bactrocera (Bactrocera) fuliginus (Drew & Hancock) Bactrocera (Bactrocera) fulvicauda (Perkins) Bactrocera (Bactrocera) fulvifemur Drew & Hancock

Bactrocera (Bactrocera) furfurosa Drew Bactrocera (Bactrocera) furvescens Drew Bactrocera (Bactrocera) furvilineata Drew Bactrocera (Bactrocera) fuscitibia Drew & Hancock Bactrocera (Bactrocera) gombokensis Drew & Hancock Bactrocera (Bactrocera) holtmanni (Hardy) Bactrocera (Bactrocera) inconstans Drew Bactrocera (Bactrocera) indecora (Drew) Bactrocera (Bactrocera) kinabalu Drew & Hancock Bactrocera (Bactrocera) kirki (Froggatt) Bactrocera (Bactrocera) kraussi (Hardy) Bactrocera (Bactrocera) lata (Perkins) Bactrocera (Bactrocera) lateritaenia Drew & Hancock Bactrocera (Bactrocera) laticosta Drew Bactrocera (Bactrocera) latissima Drew Bactrocera (Bactrocera) limbifera (Bezzi) Bactrocera (Bactrocera) lineata (Perkins) Bactrocera (Bactrocera) lombokensis Drew & Hancock Bactrocera (Bactrocera) longicornis Macquart Bactrocera (Bactrocera) luzonae (Hardy & Adachi) *Bactrocera* (*Bactrocera*) makilingensis Drew & Hancock Bactrocera (Bactrocera) malaysiensis Drew & Hancock Bactrocera (Bactrocera) manskii (Perkins & May) Bactrocera (Bactrocera) melanotus (Coquillett) Bactrocera (Bactrocera) melastomatos Drew & Hancock Bactrocera (Bactrocera) merapiensis Drew & Hancock Bactrocera (Bactrocera) moluccensis (Perkins) Bactrocera (Bactrocera) morobiensis Drew Bactrocera (Bactrocera) morula Drew Bactrocera (Bactrocera) mucronis (Drew) Bactrocera (Bactrocera) mulyonoi (Hardy) Bactrocera (Bactrocera) neocognata Drew & Hancock Bactrocera (Bactrocera) neohumeralis (Hardy) Bactrocera (Bactrocera) nigrescentis (Drew) Bactrocera (Bactrocera) nigrotibialis (Perkins) Bactrocera (Bactrocera) obfuscata Drew Bactrocera (Bactrocera) oblineata Drew Bactrocera (Bactrocera) obscura (Malloch) Bactrocera (Bactrocera) parafrauenfeldi Drew Bactrocera (Bactrocera) paramusae Drew Bactrocera (Bactrocera) passiflorae (Froggatt) Bactrocera (Bactrocera) pedestris (Bezzi) Bactrocera (Bactrocera) penecognata Drew & Hancock Bactrocera (Bactrocera) peninsularis (Drew & Hancock) Bactrocera (Bactrocera) perkinsi (Drew & Hancock) Bactrocera (Bactrocera) phaea (Drew) Bactrocera (Bactrocera) pisinna Drew Bactrocera (Bactrocera) propingua (Hardy & Adachi) Bactrocera (Bactrocera) pseudocucurbitae White Bactrocera (Bactrocera) pseudodistincta (Drew) Bactrocera (Bactrocera) psidii (Froggatt) Bactrocera (Bactrocera) pusilla (Hardy) Bactrocera (Bactrocera) quadrata (May)

Bactrocera (Bactrocera) quasisilvicola Drew Bactrocera (Bactrocera) recurrens (Hering) Bactrocera (Bactrocera) redunca (Drew) Bactrocera (Bactrocera) rhabdota Drew Bactrocera (Bactrocera) robertsi Drew Bactrocera (Bactrocera) robiginosa (May) Bactrocera (Bactrocera) rubigina (Wang and Zhao) Bactrocera (Bactrocera) rufescens (May) Bactrocera (Bactrocera) rufofuscula (Drew & Hancock) Bactrocera (Bactrocera) rufula (Hardy) Bactrocera (Bactrocera) russeola (Drew & Hancock) Bactrocera (Bactrocera) sembaliensis Drew & Hancock Bactrocera (Bactrocera) silvicola (May) Bactrocera (Bactrocera) simulata (Malloch) Bactrocera (Bactrocera) sumbawaensis Drew & Hancock Bactrocera (Bactrocera) thistletoni Drew Bactrocera (Bactrocera) tinomiscii Drew Bactrocera (Bactrocera) trifaria (Drew) Bactrocera (Bactrocera) trifasciata (Hardy) Bactrocera (Bactrocera) trilineola Drew Bactrocera (Bactrocera) trivialis (Drew) Bactrocera (Bactrocera) tryoni (Froggatt) Bactrocera (Bactrocera) turneri Drew Bactrocera (Bactrocera) unifasciata (Malloch) Bactrocera (Bactrocera) unilineata Drew Bactrocera (Bactrocera) usitata Drew & Hancock Bactrocera (Bactrocera) ustulata Drew Bactrocera (Bactrocera) varipes (Malloch) Bactrocera (Bactrocera) vishnu Drew & Hancock Bactrocera (Bactrocera) vulgaris (Drew) Bactrocera (Gymnodacus) petila Drew Bactrocera (Javadacus) scutellaria (Bezzi) Bactrocera (Javadacus) trilineata (Hardy) Bactrocera (Niuginidacus) singularis Drew Bactrocera (Papuodacus) neopallescentis Drew Bactrocera (Paradacus) abdopallescens (Drew) Bactrocera (Paradacus) angustifinis (Hardy) Bactrocera (Paradacus) aurantiventer Drew Bactrocera (Paradacus) citroides Drew Bactrocera (Paradacus) longicaudata (Perkins)<sup>2</sup> Bactrocera (Semicallantra) aquila Drew Bactrocera (Sinodacus) angusticostata Drew Bactrocera (Sinodacus) buvittata Drew Bactrocera (Sinodacus) chonglui (Chao & Lin) Bactrocera (Sinodacus) hochii (Zia) Bactrocera (Sinodacus) infesta (Enderlein) Bactrocera (Sinodacus) paulula Drew Bactrocera (Sinodacus) perpusilla (Drew) Bactrocera (Sinodacus) qiongana (Chao & Lin) Bactrocera (Sinodacus) quaterna (Wang) Bactrocera (Sinodacus) salamander (Drew & Hancock) Bactrocera (Sinodacus) strigifinis (Walker) Bactrocera (Sinodacus) surrufula Drew Bactrocera (Sinodacus) transversa (Hardy) Bactrocera (Sinodacus) triangularis (Drew) Bactrocera (Sinodacus) univittata (Drew) Bactrocera (Zeugodacus) abdoangusta (Drew) Bactrocera (Zeugodacus) abnormis (Hardy) Bactrocera (Zeugodacus) amoena (Drew) Bactrocera (Zeugodacus) atrifacies (Perkins) Bactrocera (Zeugodacus) bogorensis (Hardy) Bactrocera (Zeugodacus) brachus (Drew) Bactrocera (Zeugodacus) caudata (Fabricius) Bactrocera (Zeugodacus) chorista (May) Bactrocera (Zeugodacus) cilifera (Hendel)

Bactrocera (Zeugodacus) cucurbitae (Coquillett) Bactrocera (Zeugodacus) curta (Drew) Bactrocera (Zeugodacus) daula Drew Bactrocera (Zeugodacus) diaphora (Hendel) Bactrocera (Zeugodacus) dubiosa (Hardy) Bactrocera (Zeugodacus) elegantula (Hardy) Bactrocera (Zeugodacus) emittens (Walker) Bactrocera (Zeugodacus) fallacis (Drew) Bactrocera (Zeugodacus) gracilis (Drew) Bactrocera (Zeugodacus) heinrichi (Hering) Bactrocera (Zeugodacus) incisa (Walker) Bactrocera (Zeugodacus) ishigakiensis (Shiraki) Bactrocera (Zeugodacus) isolata (Hardy) Bactrocera (Zeugodacus) macrovittata Drew Bactrocera (Zeugodacus) persignata (Hardy) Bactrocera (Zeugodacus) reflexa (Drew) Bactrocera (Zeugodacus) scutellaris (Bezzi) Bactrocera (Zeugodacus) scutellata (Hendel) Bactrocera (Zeugodacus) sicieni (Chao and Lin) Bactrocera (Zeugodacus) synnephes (Hendel)<sup>3</sup> Bactrocera (Zeugodacus) tau (Walker) Bactrocera (Zeugodacus) trichota (May) Bactrocera (Zeugodacus) vultus (Hardy) Bactrocera (Zeugodacus) yoshimotoi (Hardy)<sup>4</sup> Dacus (Callantra) ambonensis Drew & Hancock Dacus (Callantra) axanus (Hering) Dacus (Callantra) calirayae Drew & Hancock Dacus (Callantra) capillaris (Drew) Dacus (Callantra) discors (Drew) Dacus (Callantra) formosanus (Tseng and Chu) Dacus (Callantra) lagunae Drew & Hancock Dacus (Callantra) leongi Drew & Hancock Dacus (Callantra) longicornis (Wiedemann) Dacus (Callantra) mayi (Drew) Dacus (Callantra) nanggalae Drew & Hancock Dacus (Callantra) ooii Drew & Hancock Dacus (Callantra) ramanii Drew & Hancock Dacus (Callantra) siamensis Drew & Hancock Dacus (Callantra) solomonensis (Malloch) Dacus (Callantra) sphaeroidalis (Bezzi) Dacus (Callantra) tenebrosus Drew & Hancock Dacus (Callantra) trimacula (Wang) Dacus (Callantra) vijaysegarani Drew & Hancock Dacus (Dacus) absonifacies (May) Dacus (Dacus) alarifumidus Drew Dacus (Dacus) badius Drew Dacus (Dacus) bakingiliensis Hancock Dacus (Dacus) bellulus Drew and Hancock Dacus (Dacus) bivittatus (Bigot) Dacus (Dacus) concolor Drew Dacus (Dacus) demmerezi (Bezzi) Dacus (Dacus) diastatus Munro Dacus (Dacus) durbanensis Munro Dacus (Dacus) eclipsus (Bezzi) Dacus (Dacus) humeralis (Bezzi) Dacus (Dacus) ikelenge Hancock Dacus (Dacus) newmani (Perkins) Dacus (Dacus) pecropsis Munro Dacus (Dacus) pleuralis Collart<sup>5</sup> Dacus (Dacus) punctatifrons Karsch Dacus (Dacus) sakeji Hancock Dacus (Dacus) santongae Drew & Hancock Dacus (Dacus) secamoneae Drew Dacus (Dacus) signatifrons (May) Dacus (Dacus) telfaireae (Bezzi)

Dacus (Dacus) xanthopterus (Bezzi) Dacus (Didacus) aequalis Coquillett Dacus (Didacus) africanus Adams Dacus (Didacus) chiwira Hancock Dacus (Didacus) devure Hancock Dacus (Didacus) dissimilis Drew Dacus (Didacus) eminus Munro Dacus (Didacus) famona Hancock Dacus (Didacus) famona Hancock Dacus (Didacus) frontalis Becker Dacus (Didacus) hardyi Drew Dacus (Didacus) kariba Hancock Dacus (Didacus) langi Curran Dacus (Didacus) pallidilatus Munro Dacus (Didacus) palmerensis Drew

- <sup>1</sup> *B. atramentata* (Hering) is a synonym.
- <sup>2</sup> D. vinnulus Hardy is a synonym.
- <sup>3</sup> D. ubiquitus Hardy is a synonym.
- <sup>4</sup> Needs confirmation.
- <sup>5</sup> D. masaicus Munro is a synonym

#### SPECIES ATTRACTED TO METHYL EUGENOL

Bactrocera (Apodacus) cheesmanae (Perkins) Bactrocera (Apodacus) neocheesmanae Drew Bactrocera (Apodacus) visenda (Hardy) Bactrocera (Bactrocera) abdolonginqua (Drew) Bactrocera (Bactrocera) aethriobasis (Hardy) Bactrocera (Bactrocera) affinis (Hardy) Bactrocera (Bactrocera) amplexiseta (May) Bactrocera (Bactrocera) atrifemur Drew & Hancock Bactrocera (Bactrocera) bancroftii (Tryon) Bactrocera (Bactrocera) batemani Drew Bactrocera (Bactrocera) biarcuata (Walker) Bactrocera (Bactrocera) cacuminata (Hering) Bactrocera (Bactrocera) carambolae Drew & Hancock Bactrocera (Bactrocera) caryeae (Kapoor) Bactrocera (Bactrocera) collita Drew & Hancock Bactrocera (Bactrocera) confluens (Drew) Bactrocera (Bactrocera) correcta (Bezzi) Bactrocera (Bactrocera) curvifera (Walker) Bactrocera (Bactrocera) dapsiles Drew Bactrocera (Bactrocera) decurtans (May) Bactrocera (Bactrocera) diallagma Drew<sup>1</sup> Bactrocera (Bactrocera) diospyri Drew Bactrocera (Bactrocera) dorsalis (Hendel) Bactrocera (Bactrocera) ebenea (Drew) Bactrocera (Bactrocera) endiandrae (Perkins and May) Bactrocera (Bactrocera) floresiae Drew & Hancock Bactrocera (Bactrocera) froggatti (Bezzi) Bactrocera (Bactrocera) fuscalata Drew Bactrocera (Bactrocera) honiarae Drew Bactrocera (Bactrocera) humilis (Drew & Hancock Bactrocera (Bactrocera) impunctata (Meijere) Bactrocera (Bactrocera) indonesiae Drew & Hancock Bactrocera (Bactrocera) infulata Drew & Hancock Bactrocera (Bactrocera) kandiensis Drew & Hancock Bactrocera (Bactrocera) kelaena Drew Bactrocera (Bactrocera) lampabilis (Drew) Bactrocera (Bactrocera) laticaudus (Hardy) Bactrocera (Bactrocera) latilineola Drew & Hancock Bactrocera (Bactrocera) mayi (Hardy) Bactrocera (Bactrocera) melanogaster Drew Bactrocera (Bactrocera) mimulus Drew Bactrocera (Bactrocera) minuscula Drew & Hancock Bactrocera (Bactrocera) musae (Tryon) Bactrocera (Bactrocera) neonigritus (Drew)

Bactrocera (Bactrocera) nigella (Drew) Bactrocera (Bactrocera) nigrescens (Drew) Bactrocera (Bactrocera) occipitalis (Bezzi) Bactrocera (Bactrocera) ochromarginis (Drew) Bactrocera (Bactrocera) ochromarginis (Drew) Bactrocera (Bactrocera) opiliae (Drew & Hardy) Bactrocera (Bactrocera) pallida (Perkins and May) Bactrocera (Bactrocera) papayae Drew & Hancock Bactrocera (Bactrocera) parabarringtoniae Drew & Hancock Bactrocera (Bactrocera) pepisalae (Froggatt) Bactrocera (Bactrocera) philippinensis Drew & Hancock Bactrocera (Bactrocera) picea (Drew) Bactrocera (Bactrocera) prolixa Drew Bactrocera (Bactrocera) reclinata Drew Bactrocera (Bactrocera) retrorsa Drew Bactrocera (Bactrocera) ritsemai (Weyenbergh) Bactrocera (Bactrocera) romigae (Drew & Hancock) Bactrocera (Bactrocera) seguyi (Hering) Bactrocera (Bactrocera) sulawesiae Drew & Hancock Bactrocera (Bactrocera) tenuifascia (May) Bactrocera (Bactrocera) tuberculata (Bezzi) Bactrocera (Bactrocera) umbrosa (Fabricius) Bactrocera (Bactrocera) unimacula Drew & Hancock Bactrocera (Bactrocera) unistriata (Drew) Bactrocera (Bactrocera) verbascifoliae Drew & Hancock Bactrocera (Bactrocera) versicolor (Bezzi) Bactrocera (Bactrocera) zonata (Saunders) Bactrocera (Hemigymnodacus) diversa (Coquillett) Bactrocera (Javadacus) melanothoracica Drew Bactrocera (Javadacus) montana (Hardy) Bactrocera (Javadacus) unirufa Drew Bactrocera (Notodacus) xanthodes (Broun) Bactrocera (Paratridacus) alampeta Drew Bactrocera (Paratridacus) atrisetosa (Perkins) Bactrocera (Semicallantra) memnonius Drew Bactrocera (Trypetidacus) invisitata Drew Bactrocera (Zeugodacus) pubescens (Bezzi)<sup>2</sup> Dacus (Callantra) melanohumeralis Drew Dacus (Callantra) pusillus (May)

<sup>1</sup> Questionable (see Drew et al 1999).

<sup>2</sup> Two records show it is attracted to ME, but still needs confirming as this is the only*Zeugodacus* to respond to it

## APPENDIX 8. LIST OF TRAPPING MATERIAL SUPPLIERS

(this is not a complete list and other suppliers may be available locally)

### BRAZIL

### **Bio Controle**

R. João Anes, 117 S. Paulo, SP 05060-020 Tel: 55-11-3834-1627 Fax: 55-11-3831-6630 E-mail: biocontrole@biocontrole.com.br Web: biocontrole.com.br Attn: Mario Menezes

## COSTA RICA

## ChemTica Internacional S.A.

Apdo. 159-2150 San Jose, Costa Rica Tel: (506) 261-5396 and 261-2424 Fax: (506) 261-5397 E-mail: chemtica@racsa.co.cr

## **SPAIN**

## SORYGAR S.L.

Quinta del Sol 37 Las Rozas 28230 Madrid Fax/Phone: ++34 91 6407000 E-mail: sorygar@nexo.es

## SOUTH AFRICA

**Quest Development** South Africa E-mail: questdev@icon.co.za

## UNITED KINGDOM

## AgriSense-BCS Ltd.

Treforest Industrial Estate Pontypridd, CF37 5SU United Kingdom Tel: +44 1443 841155 Fax: +44 1443 841152 E-Mail: nickb@agrisense.demon.co.uk Attn. Nicholas J. Brown

## USA

### Better World Manufacturing Inc.

5690 E. Dayton Fresno, CA 93727 Tel: (599) 2914276 E-Mail: bettertrap@msn.com Attn. Ricardo Alvarado

### BioNova

P.O.Box 27618 Fresno, CA 93729 Tel / Fax 209 4490651 Attn. William H. Denton

### **D. V. Industries**

P.O.Box 666 Pender, NE 68047 Tel: (402) 3853001 Fax:: (402) 3853570 Attn. Laurie

## **ECOGEN Inc.**

610 Central Ave. Billings, Montana 59102 Tel: (406) 2453016

#### **Edsal Maschine Products, Inc.**

126 56<sup>th</sup>. Street Brooklyn, NY 11220 Tel: (718) 4399163 Fax: (718) 7484984 Attn. Steve Tsendos

### **GET Trap**

1240 E. Madison St. Brownsville, Texas, 78521 Tel: (956) 982-1900 Fax: (956) 982-1754 E-Mail: ehcd@aol.com Web: gettrap.com

### **Great Lakes IPM**

Vestaburg, Michigan E-mail: glimp@nethawk.com

### **H.** Loeb Corporation

419 Sawyer Street P.O.Box 61013 New Bedford, MA 02746 Tel.: (508) 9963745 Fax: (508) 9963777 Attn. Julius Shan

### Ja-V Insdustries. Inc.

1128 West Ninth Street Upland, CA 91786 Tel: (909) 9465959 Fax: (909) 9824840 Attn. Glenn

### **Olsen Products, Inc.**

P.O.Box 1043 Medina OH 44258 Tel: (216) 7233210 Fax: (216) 7239977 Attn. Mr. Olsen

#### **Plato Industries Inc.**

2020 Holmes Road Houston, TX 77045 Tel: (713) 7970406 Fax: (713) 7954665 E-Mail: plato@nol.net Attn. Jorge E. Gonzalez

#### **Rollins Container**

9661 Newton Avenue South Bloomington, MN 55431 Tel: (612) 8887550 Fax: (612) 8881435 Attn. Cammie Strey

### **Seabright Laboratories**

4026 Harlan Street Emeryville, CA 94608 Tel: (510) 6553126 Fax: (510) 6547982 Attn. Jim Wimberly

### **Scentry Biologicals Inc.**

610 Central Venue Billings, MT 59102 Tel.: 00 1 406 248 5856 Fax: 00 1 406 245 2790

### Suterra, LLC (Former CONSEP)

213 SW Columbia StreetBend, OR 97702E-Mail: hernande@suterra.com.Tel: 001 541 388 3688; 388 3705Attn. Luis Hernandez

### **Trece Inc.**

P.O.Box 6278 1143 Madison Lane Salinas, CA 93912 Tel: (408) 7580205 Fax: (408) 7582625 Attn. Suzanne Berry

## **APPENDIX 9. SELECTED REFERENCES**

- Allwood, A.J. and R.A.I. Drew. 1996. Management of Fruit Flies in the Pacific. ACIAR Proceedings No. 76. A regional symposium, Nadi, Fiji 28-31 October 1996. 267 pp.
- Baker, A. C., W.E. Stone, C.C. Plummer and, M. McPhail. 1944. A review of studies on the Mexican fruitfly and related Mexican species. U. S. Dept. Agr. Misc. Pub. 531, 155 pp.
- Baker, R., R. Herbert, P. E. Howse & O. T. Jones. 1980. Identification and synthesis of the major sex pheromone of the olive fly (*Dacus oleae*). J. Chem. Soc., Chem. Commun. 1: 52-53.
- Bakri, A., H. Hadis, N. D. Epsky, R. R. Heath & J. Hendrichs. 1998. Female *Ceratitis capitata* (Diptera: Tephritidae) capture in a dry trap baited with a food-based synthetic attractant in an argan forest in Morocco: I - Low population field test. Canadian Entomol. 130: 349-356.
- Bateman, M. A. & T. C. Morton. 1981. The importance of ammonia in proteinaceous attractants for fruit flies (Family: Tephritidae). Aust. J. Agric. Res. 32: 883-903.
- Beroza, M., N. Green, S. I. Gertler, L. F. Steiner and D. H. Miyashita. 1961. Insect attractants: new attractants for the Mediterranean fruit fly. J. Agric. Food Chem. 9: 361-365.
- Campaña Nacional Contra Moscas de la Fruta, Dirección General de Sanidad Vegetal (DGSV), Comisión Nacional de Sanidad Agropecuaria (CONASAG), Secretaria de Agricultura, Ganadería y Desarrollo Rural (SAGAR) 1999. Apéndice Técnico para Implementar el Plan de Emergencia en las Zonas Libres de Moscas de la Fruta del Género Anastrepha spp. México D.F. febrero de 1999. 8 pp.
- Campaña Nacional Contra Moscas de la Fruta, DGSV/ CONASAG/SAGAR 1999. Apéndice Técnico para las Operaciones de Campo. México D.F. febrero de 1999. 95 pp.
- Campaña Nacional Contra Moscas de la Fruta, DGSV/ CONASAG/SAGAR 1999. Apéndice Técnico para el Sistema de Información de Indices Técnicos y Operativos (ITO2) (Operaciones de Campo). México DF. febrero de 1999. 28 pp.
- Campaña Nacional Contra Moscas de la Fruta, DGSV/ CONASAG/SAGAR 1999. Apéndice Técnico para el Control de Calidad del Trampeo para Moscas de la Fruta del Género *Anastrepha spp*. México D.F. febrero de 1999. 15 pp.
- Calkins, C. O., W. J. Schroeder & D. L. Champers. 1984. The probability of detecting the Caribbean fruit fly, *Anastrepha suspensa* (Loew) (Diptera: Tephritidae) with

various densities of McPhail traps. J. Econ. Entomol. 77:198-201.

- Cook, J. M. & R. T. Cunningham. 1998. Insect trap containing olfactory lure. U.S. Patent #5,713,153.
- Cunningham, R. T. 1989a. Population detection, pp 169-173. In A. S. Robinson & G. Hooper [eds.], World Crop Pests, Volume 3B, Fruit flies, their biology, natural enemies and control. Elsevier Science Publishers B. V., Amsterdam.
- Cunningham, R. T. 1989b. Parapheromones, pp 221-230. In A. S. Robinson & G. Hooper [eds.], World Crop Pests, Volume 3A, Fruit flies, their biology, natural enemies and control. Elsevier Science Publishers B. V., Amsterdam.
- DiMilo, A. B., R. T. Cunningham & T. P. McGovern. 1994. Trimedlure: effects of structural modifications on its attractiveness to Mediterranean fruit fly males (Diptera: Tephritidae). J. Econ. Entomol. 87: 1494-1501.
- Economopolis, A. P., A. Gianakakis, M. E. Tzanakakis & A. Voystzoglou. 1971. Reproductive behavior and physiology of the olive fruit fly. *Ann. Entomol. Soc. Am.* 64: 1112-1116.
- Enkerlin W., F. Castillo and H. Celedonio. 1988. Dosis optima de proteina hidrolizada y borax en trampas McPhail para captura de *Anastrepha* spp. (Diptera: Tephritidae) en la zona del Soconusco, Chiapas. Memorias. XXIII Congreso Nacional de Entomologia. Morelia Michoacan, Mexico.
- Epsky, N.D., R.R. Heath, T.C. Holler, D.L. Harris & T. Mullins. 1994. A corn steepwater as a protein bait for *Anastrepha suspensa* (Diptera: Tephritidae). Environ. Entomol. 23: 827-831.
- Epsky, N.D., R.R. Heath, A. Guzman & W.L. Meyer. 1995. Visual Cue and Chemical Cue Interactions in a Dry Trap with Food-Based Synthetic Attractant for *Ceratitis capitata* and *Anastrepha ludens* (Diptera: Tephritidae) Environ. Entomol. 1387-1395.
- Epsky, N.D., R.R. Heath, G. Uchida, J. Rizzo, R.I. Vargas & F. Jeronimo. 1996. Capture of Mediterranean fruit flies (Diptera: Tephritidae) using color inserts in trimedlurebaited Jackson traps. Environ. Entomol. 25: 256-260.
- Epsky, N.D. B.D. Dueben, R.R. Heath, C.R. Lauzon & R.J. Prokopy. 1997. Attraction of *Anastrepha suspensa* (Diptera: Tephritidae) to volatiles from avian fecal material. Fla. Entomol. 80: 270-277.
- Epsky, N.D. & R.R. Heath. 1998. Exploiting the interactions of chemical cues and visual cues in behavioral control measures for pest tephritid fruit flies. Fla. Entomol. 81: 273-282.

- Epsky, N.D., R.R. Heath, B.D. Dueben, C.R. Lauzon, A.T. Proveaux & G.B. MacCollom.1998. Attraction of 3methyl-1-butanol and ammonia identified from *Enterobacter agglomerans* to *Anastrepha suspensa*. J. Chem. Ecol. 24: 1867-1880.
- Epsky, N.D., J Hendrichs, B.I. Katsoyannos, L A. Vasquez, J.P. Ros, A Zlmreo-lu, R Pereira, A Bakri, S.I. Seewooruthun & R.R. Heath. 1999. Field evaluation of female-targeted trapping systems for *Ceratitis capitata* (Diptera: Tephritidae) in seven countries. J. Econ. Entomol. 92: 156-164.
- Food and Agriculture Organisation (FAO) 1999. Glossary of Phytosanitary Terms. ISPM/NIMP/NIMF Pub. No. 5. Rome, 1999. 77 pp.
- FAO 1999. Requirements for the Establishment of Pest Free Places of Production and Pest Free Production Sites. ISPM Pub. No. 10.
- Gazit, Y., Y. Rossler, N. D. Epsky & R.R. Heath. 1998. Trapping females of the Mediterranean fruit fly (Diptera: Tephritidae) in Israel: comparison of lures and trap types. J. Econ. Entomol. 91: 1355-1359.
- Gilbert, A. J., R. R. Bingham, M.A. Nicolas, and R.A. Clark. 1984. Insect trapping guide. Pest Detection / Emergency Projects, State of California Department of Food and Agriculture, Sacramento, CA.
- Gow, P. L. 1954. Proteinaceous bait for the oriental fruit fly. J. Econ. Entomol. 47: 153-60.
- Gurney, W. B. 1925. The control of fruit fly, pp. 1-9. *In* Agric. Gazette of New South Wales, December, 1995. Sydney.
- Haniotakis, G. E. 1974. Male olive fly attraction to virgin females in the field. *Ann. Zool. Ecol. Anim.* 9: 273-276.
- Haniotakis, G. E., & I. S. Pittara. 1994. Response of *Bactrocera* (*Dacus*) *oleae* males (Diptera: Tephritidae) to pheromones as affected by concentration, insect age, time of day, and previous exposure. *Environ. Entomol.* 23: 726-731.
- Haniotakis, G. E., M. Kozyrakis & I. Hardakis. 1983. Applications of pheromones for the control of the olive fruit fly. In *Proc. Internat. Conf. Int. Pl. Prot.* Vol. 4, pp. 164-171. Budapest, Hungary, July 4-9, 1983.
- Haniotakis, G. E., W. Francke, K. Mori, H. Redlich & V. Schurig. 1986. Sex-specific activity of (R)-(-)- and (S)-(-)- 1,7-dioxaspiro[5,5]undecane, the major pheromone of *Dacus oleae*. J. Chem. Ecol. 12: 1559-1568.
- Haniotakis, G. E. M. Kozyrakis, T. Fitsakis & A. Antonidaki. 1991. An effective mass trapping method for the control of *Dacus oleae* (Diptera: Tephritidae). *J. Econ. Entomol.* 84: 564-569.
- Harris, E. J., S. Nakagawa & T. Urago. 1971. Sticky traps for detection and survey of three tephritids. J. Econ. Entomol. 64: 62-65.

- Heath, R.R., N.D. Epsky, S. Bloem, K. Bloem, F. Acajabon, A. Guzman & D. Chambers. 1994. pH effect on the attractiveness of a corn hydrolysate to the Mediterranean fruit fly, and several *Anastrepha* species (Diptera: Tephritidae). J. Econ. Entomol. 87: 1008-1013
- Heath, R.R., N.D. Epsky, A. Guzman, B. D. Dueben, A. Manukian & W.L. Meyer. 1995. Development of a dry plastic insect trap with food-based synthetic attractant for the Mediterranean and the Mexican fruit fly (Diptera: Tephritidae). J. Econ. Entomol. 88: 1307-1315.
- Heath, R.R. & N.D. Epsky. 1995. Mediterranean Fruit Fly Trap Methodology. Pp. 145-159 in Proc. Center for Exotic Pest Research Workshop on the Medfly Situation.
- Heath, R.R., N.D. Epsky, A. Jimenez, P.J. Landolt, B.D. Dueben, W.L. Meyer, M. Aluja, J. Rizzo, M. Camin, F. Jeronimo & R. Baranowski. 1996. Development of an improved pheromone based system to monitor papaya fruit flies *Toxotrypana curvicauda* Gerstaecker. Fla. Entomol. 79: 37-48.
- Heath, R.R., N.D. Epsky, B.D. Dueben & W.L. Meyer. 1996. Systems to monitor and suppress Mediterranean fruit fly (Diptera: Tephritidae) populations. Fla. Entomol. 79: 144-153.
- Heath, R.R., N.D. Epsky, B.D. Dueben, J. Rizzo & F. Jeronimo. 1997. Adding methyl-substituted ammonia derivatives to a food-based synthetic attractant on capture of Mediterranean and Mexican fruit flies (Diptera: Tephritidae). J. Econ. Entomol. 90: 1584-1589.
- Hendrichs, J., J. Reyes & M. Aluja. 1989. Behaviour of female and male Mediterranean fruit fly, *Ceratitis capitata*, in and around Jackson Traps placed on fruiting host trees. Insect Sci. Applic. Vol. 10, No. 3, pp. 285-294.
- IAEA 1996. Standardization of medfly trapping for use in sterile insect technique programmes. Final report of coordinated research programme 1986-1992. IAEA-TECDOC-883
- IAEA 1998. Development of female medfly attractant systems for trapping and sterility assessment. Final report of a Coordinated research programme 1995-1998. International Atomic Energy Agency (IAEA) TECDOC-1099. 228 pp.
- IAEA 2000. Evaluación de un foco de mosca del olivo en el norte de México. Organismo Internacional de Energía Atómica (OIEA). Informe final de la misión. MEX/0/ 011-01. 22 al 25 de mayo del 2000. 19 pp.
- Katsoyannos, B. I. 1983. Captures of *Ceratitis capitata* and *Dacus oleae* flies (Diptera, Tephritidae) by McPhail and Rebell color traps suspended on citrus, fig and olive trees on Chios, Greece. *In* "Fruit Flies of Economic Importance". R. Cavalloro (ed.). Proc. CEC/IOBC Intern. Symp. Athens, Nov. 1982, pp. 451-456.
- Katsoyannos, B. I. 1987. Some factors affecting field responses of Mediterranean fruit flies to colored spheres of different sizes, p 469-473. <u>In</u> A. P. Economopoulos

[ed.], Proceedings of 2nd International Symposium on Fruit Flies. Elsevier Science Publishing Co., Inc., New York.

- Katsoyannos, B. I. 1989. Response to shape, size and color, pp. 307-324. <u>In</u> A. S. Robinson & G. Hooper [eds.], World Crop Pests, Volume 3A, Fruit flies, their biology, natural enemies and control. Elsevier Science Publishers B. V., Amsterdam.
- Katsoyannos, B. I. 1994. Evaluation of Mediterranean fruitfly traps for use in the sterile insect-technique programmes. J. Appl. Entomol. 118: 442-452.
- Katsoyannos, B. I., and J. Hendrichs. 1995. Food bait enhancement of fruit mimics to attract Mediterranean fruit fly females. J. Appl. Entomol. 119: 211-213.
- Katsoyannos, B. I., R.R. Heath, N.T. Papadopoulos, N.D. Epsky & J. Hendrichs. 1999. Field evaluation of Mediterranean fruit fly (Diptera: Tephritidae) female selective attractants for use in monitoring programs. J. Econ. Entomol. 92:583-589.
- Keiser, I., M. J. Jacobson, S. Nakagawa, D. H. Miyashita & E. J. Harris. 1976. Mediterranean fruit fly: attraction of females to acetic acid and acetic anhydride, to two chemical intermediates in the manufacture of Cue-lure, and to decaying Hawaiian tephritids. J. Econ. Entomol. 69: 517—520.
- Lance, D. R., and D. B. Gates. 1994. Sensitivity of detection trapping systems for Mediterranean fruit flies (Diptera: Tephritidae) in southern California. J. Econ. Entomol. 87: 1377
- Landolt, P. J., R. R. Heath, H. R. Agee, J. H. Tumlinson & C. O. Calkins. 1988. Sex pheromone-based trapping system for papaya fruit fly (Diptera: Tephritidae). J. Econ. Entomol. 81: 1163-1169.
- Landolt, P. J. & R. R. Heath. 1988. Effects of age, mating and time of day on behavioral responses of female papaya fruit fly, *Toxotrypana curvicauda* Gerstaecker (Diptera: Tephritidae) to synthetic sex pheromone. *Environ. Entomol.* 17: 47-51.
- Landolt, P. J., & R. R. Heath. 1990. Effects of pheromone release rate and time of day on catches of male and female papaya fruit flies (Diptera: Tephritidae) on fruit model traps baited with pheromone. *J. Econ. Entomol.* 85: 2040-2043.
- Leonhardt, B. A., R. T. Cunningham, D. L. Chambers, J. W. Avery & E. M. Harte. 1994. Controlled-release panel traps for the Mediterranean fruit fly (Diptera: Tephritidae). J. Econ. Entomol. 87: 1217-1223.
- Liquido, N.J., Shinoda L.A. and R.T. Cunningham. 1991. Host Plants of the Mediterranean Fruit Fly (Diptera: Tephritidae): An Annotated World Review. Entomological Society of America. Miscellaneous Publications Number 77. 52 pp.

- Lopez, F. & O. Hernandez Becerril. 1967. Sodium borate inhibits decomposition of the protein hydrolysates attractive to the Mexican fruit fly. J. Econ. Entomol. 60: 137-140.
- Lopez, F., L. M. Spishakoff & O. Hernandez Becerril. 1968. Pelletized lures for trapping the Mexican fruit fly. J. Econ. Entomol. 61: 316-317.
- Lopez, F., L. F. Steiner & F. R. Holdbrook. 1971. A new yeast hydrolysate-borax bait for trapping the Caribbean fruit fly. J. Econ. Entomol. 64: 1541-1543.
- McPhail, M., and C.I. Bliss. 1933. Observations on the Mexican fruit fly and some related species in Cuernavaca, México, in 1928 and 1929. U. S. Dept. Agr. Cir. 255, 24 pp.
- McPhail, M. 1937. Relation of time of day, temperature and evaporation to attractiveness of fermenting sugar solution to Mexican fruitfly. Jour. Econ. Ent. 30: 793-799.
- Mazomenos, B. E., & G. E. Haniotakis. 1985. Male olive fruit fly attraction to synthetic sex pheromone components in laboratory and field tests. J. Chem. Ecol. 11: 397-405.
- Mazomenos, B. E., & J. G. Pomonis. 1983. Male olive fruit fly pheromone: isolation, identification, and lab bioassays. CEC/IOBC Symp., Athens, Nov. 1982. Pp. 96-103
- Mazor, M., S. Gothilf & R. Galun. 1987. The role of ammonia in the attraction of females of the Mediterranean fruit fly to protein hydrolyzate baits. Entomol. Exp. Appl. 43: 25-29.
- McPhail, M. 1939. Protein lures for fruit flies. J. Econ. Entomol. 32: 758-761.
- Nakagawa, S., G. J. Farias, and L. F. Steiner. 1970. Response of female Mediterranean fruit flies to male lures in the relative absence of males. J. Econ. Entomol. 63: 227-229.
- Nakagawa, S., D. L. Chambers, T. Urago & R. T. Cunningham. 1971. Trap-lure combinations for surveys of Mediterranean fruit flies in Hawaii. J. Econ. Entomol. 64: 1211-1213.
- Nakagawa, S., R. J. Prokopy, T.T.Y. Wong, J. R. Ziegler, S. M. Mitchell, T. Urago & E. J. Harris. 1978. Visual orientation of *Ceratitis capitata* flies to fruit models. Entomol. Exp. & Appl. 24: 193-198.
- Neuenschwander, P. & S. Michelakis. 1979. McPhail trap captures of *Dacus oleae* (Gmel.) (Diptera, Tephritidae) in comparison to the fly density and population composition as assessed by sondage technique in Crete, Greece. Mitt. Schweiz. Ent. Ges. 52: 343-357.
- Newell, W. 1936. Progress report on the Key West (Florida) fruit fly eradication project. J. Econ. Entomol. 29: 116-120.

North American Plant Protection Organization (NAPPO) 1994.

Standard for pest free areas (FAO, 1994).

- NAPPO 1995. Compendium of phytosanitary terms (1995).
- Prokopy, R. J. 1972. Response of apple maggot flies to rectangles of different colors and shades. Environ. Entomol. 1: 720-726.
- Prokopy, R. J. 1975. Selective new trap for *Rhagoletis cingulata* and *R. pomonella* flies. Environ. Entomol. 4: 420-424.
- Prokopy, R. J. & A. P. Economopoulos. 1976. Color responses of *Ceratitis capitata* flies. Z. ang. Entomol. 80: 434-437.
- Prokopy, R. J. & E. D. Owens. 1978. Visual generalist with visual specialist phytophagous insects: host selection behaviour and application to management. Entomol. Exp. & Appl. 24: 409-420.
- Robacker, D. C. 1992. Effects of shape and size of colored traps on attractiveness to irradiated, laboratory-strain Mexican fruit flies (Diptera: Tephritidae). Fla. Entomol. 75: 230-241.
- Robacker, D. C. 1995. Attractiveness of a mixture of ammonia, methylamine and putrescine to Mexican fruit flies (Diptera: Tephritidae) in a citrus orchard. Fla. Entomol. 78: 571-578.

- Robacker, D. C., and W. C. Warfield. 1993. Attraction of both sexes of Mexican fruit fly, *Anastrepha ludens*, to a mixture of ammonia, methylamine, and putrescine. J. Chem. Ecol. 19: 2999-3016.
- Robacker, D. C., D. S. Moreno, and A. B. DeMilo. 1996. Attractiveness to Mexican fruit flies of combinations of acetic acid with ammonia/amino attractants with emphasis on effects of hunger. J. Chem. Ecol. 22: 499-511.
- Steiner, L. F. 1952. Low-cost plastic fruit fly traps. J. Econ. Entomol. 50: 508-509.
- Steiner, L.F., D.H. Miyashita, and L.D. Christenson. 1957. Angelica Oils as Mediterranean Fruit Fly Lures. Jour. Econ. Ent. 50 (4): 505.
- Thomas, D.B., T.C. Holler, R.R. Heath, E.J. Salinas and A.L. Moses. 2001. Trap-lure combinations for surveillance of *Anastrepha* fruit flies (Diptera: Tephritidae).
- Villeda, M. P., J. Hendrichs, M. Aluja & J. Reyes. 1988. Mediterranean fruit fly, *Ceratitis capitata:* behavior in nature in relation to different Jackson traps. Florida Entomologist 71(2): 154-162.
- White, I.M. and M.M. Elson Harris. 1992. Fruit flies of economic significance: Their Identification and Bionomics. CAB. International, Wallingford. 601 pp.
- Work plan for the Sonora fruit fly free zone program. 2001. Concur by Mexico and the USA.

# APPENDIX 10. LIST OF CONTRIBUTORS

### BRAZIL

Aldo Malavasi Department of Biology University of Sao Paulo Sao Paulo, Brazil Tel. 55-11-3091-7567 Fax: 55-11-3091-7553 e-mail: malavasi@usp.br

### **GUATEMALA**

Pedro Rendon Guatemala Medfly Methods Station USDA-APHIS-PPQ, US, c/o US Embassy/APHIS Unit 3319, Guatemala City Tel.: (+) 502 3312036; 3322037 Fax: (+) 502 334 8260 e-mail: prendon@guate.net

### MEXICO

Jesus Reyes Gerente Regional del Proyecto OIEA – Moscas de la Fruta Ministerio de Agricultura y Ganaderia (MAG) Apto. 70-3006, Barreal, Heredia, Costa Rica Tel.: (+) 506 2620225, 260 6190, 2609392 Fax: (+) 506 260 8301 e-mail: jreyes@protecnet.go.cr

### USA

U.S. National Fruit Fly Trapping Committee Chairman Timothy C Holler [Timothy.C.Holler@usda.gov] APHIS/PPQ US Department of Agriculture (USDA) 1911 SW 34th Street Gainesville, Fl 32608 United States of America

Robert Heath Research Leader USDA/REE-ARS-SAA-PQQRU 1360 Old Culter Rd., Miami 33158 Florida Tel.: (+) 1 305 254 3643 e-mail: rheath@saa.ars.usda.gov Sonia Vicinanza Plant Health Attache USDA, APHIS, IS American Embassy Boltzmanngasse 16 A-1091 Wien, Austria Tel. (+) 43 1 313392497 E-mail: sonia.i.vicinanza@usda.gov

### JOINT FAO/IAEA DIVISION

Jorge Hendrichs Insect Pest Control Section Joint FAO/IAEA Division of Nuclear Techniques in Food and Agriculture Wagramerstrasse 5, P.O.Box 100 A-1400 Vienna, Austria Tel.: (+) 43 1 2600 21628 Fax: (+) 43 1 2600 7 e-mail: J.Hendrichs@iaea.org

Walther Enkerlin Insect Pest Control Section Joint FAO/IAEA Division of Nuclear Techniques in Food and Agriculture Wagramerstrasse 5, P.O.Box 100 A-1400 Vienna, Austria Tel.: (+) 43 1 2600 26077 Fax: (+) 43 1 2600 7 e-mail: W. Enkerlin @iaea.org

Abdel Bakri Insect Pest Control Section Joint FAO/IAEA Division of Nuclear Techniques in Food and Agriculture Wagramerstrasse 5, P.O.Box 100 A-1400 Vienna, Austria Tel.: (+) 43 1 2600 26055 Fax: (+) 43 1 2600 7 e-mail: A.Bakri@iaea.org

Alan Robinson Entomology Unit FAO/IAEA Agriculture and Biotechnology Laboratory A-2444 Seibersdorf, Austria Tel: (+) 43-1-2600-28402 Fax (+) 43-1-2600-28447 e-mail: a.robinson@iaea.org

# APPENDIX 11. GLOSSARY OF ACRONYMS AND TERMS

### ACRONYMS

AA Ammonium acetate AC Ammonium (bi)carbonate BuH Buthyl hexanoate CRP Coordinated Research Programme CUE Cuelure DDVP Dichlorvos EU European Union FAO Food and Agriculture Organization GIS Geographical Information System GPS Geographic Positioning Systems IAEA International Atomic Energy Agency IPPC International Plant Protection Convention JT Jackson Trap MAT Male Annihilation Technique ME Methyl eugenol

NAFTA North America Free Trade Organization
NAPPO North American Plant Protection Organization
NPPO National Plant Protection Organization
PFPP Papaya Fruit Fly Pheromone
PMT Plastic McPhail Trap
PT Putrescine
RPPO Regional Plant Protection Organization
SIT Sterile Insect Technology
SKT Spiroketal
SPS Sanitary and Phytosanitary Standards
TML Trimedlure
WHO World Health Organization
WTO World Trade Organization
YP Yellow Panel

## GLOSSARY

### Area

An officially defined country, part of a country, or all or parts of several countries (revised FAO, 1995; CEPM, 1999).

### Area of low pest prevalence

An area, whether all of a country, part of a country, or all or parts of several countries, as identified by the competent authorities, in which a specific pest occurs at low levels and which is subject to effective surveillance, control or eradication measures (IPPC, 1997).

### Attractant

A chemical or visual stimulus that results in movement of a pest towards the source.

### **Buffer zone**

Is an area adjacent to an infested area in which phytosanitary measures are taken to prevent spread of the pest (FAO, 1999).

### **Commercial production area**

A place of production where plants for commerce are grown (revised, FAO, 1991) [Note: this concept was eliminated from the glossary on the 1995 revision].

### Containment

Application of phytosanitary measures in and around an infested area to prevent spread of a pest (FAO, 1995).

### Control (of a pest)

Suppression, containment or eradication of a pest population (FAO,1995).

### **Delimiting Survey**

Survey conducted to establish the boundaries of an area considered to be infested by or free from a pest (revised, FAO, 1999).

### **Detection Survey**

Survey conducted in an area to determine if pests are present (revised, FAO, 1999).

### Eradication

Application of phytosanitary measures to eliminate a pest from an area (revised, FAO, 1995).

### Exclusion

The application of regulatory and phytosanitary measures to prevent the introduction or re-introduction of a pest into a pest free area.

### Flies per trap per day (FTD)

Average number of flies captured per trap per day.

### Infested

Contaminated with a pest or so exposed to a pest that contamination can be reasonably be expected to exist. (NAPPO).

### **Infested Area**

An area that has been determined to have an established pest population. (revised, FAO,1987) [Note: this concept was eliminated from the glossary on the 1995 revision].

### Marginal area

An area that is adjacent to a commercial production area.

### **Monitoring Survey**

Ongoing survey to verify the characteristics of a pest population (FAO, 1999).

### Outbreak

An isolated pest population recently detected and expected to survive for the immediate future (FAO, 1994).

### Pest free area

An area in which a specific pest does not occur as demonstrated by scientific evidence and in which, where appropriate, this condition is being officially maintained (FAO, 1999).

### **Point of entry**

Airport, seaport, or land border point officially designated for the importation of consignments, and/or entrance of passengers (FAO, 1995).

### Suppression

The application of phytosanitary measures in an infested area to reduce pest populations. (FAO, 1995; revised CEPM, 1999).

### Survey

An official procedure conducted over a defined period of time to determine the characteristics of a pest population or to determine which species occur in an area. (FAO, 1999; CEPM, 1996).

### System approach

The systems approach is the integration of those preharvest and postharvest practices used in production, harvest, packing, and distribution of a commodity which cumulatively meet the requirements for quarantine security (Jang and Moffit, 1995).

### Trap array

The spatial pattern of trap placement within an area. (NAPPO).

### **Trap density**

The number of traps per unit of area (NAPPO).

### Trap

A baited device used for catching.

### Urban area

An area that comprises a town, village or city.