Edible Nut Trees in Solomon Islands: A Variety Collection of *Canarium*, *Terminalia* and *Barringtonia*

Barry R. Evans

The Australian Centre for International Agricultural Research (ACIAR) was established in June 1982 by an Act of the Australian Parliament. Its mandate is to help identify agricultural problems in developing countries and to commission collaborative research between Australian and developing country researchers in fields where Australia has special research competence.

Where trade names are used this does not constitute endorsement of nor discrimination against any product by the Centre.

ACIAR TECHNICAL REPORT SERIES

This series of publications contains technical information resulting from ACIAR-supported programs, projects and workshops (for which proceedings are not published), reports on Centre-supported fact-finding studies, or reports on other useful topics resulting from ACIAR activities. Publications in the series are distributed internationally to selected individuals and scientific institutions.

© Australian Centre for International Agricultural Research G.P.O. Box 1571, Canberra, A.C.T., 2601 Australia

Evans, B.R. 1999. Edible Nut Trees in Solomon Islands: A Variety Collection of *Canarium, Terminalia* and *Barringtonia*. ACIAR Technical Reports No. 44. 96pp.

ISBN 1 86320 258 7

Production editing: PK Editorial Services, Brisbane, Australia Typesetting and layout: Sun Photoset, Brisbane, Australia Printing: Pirie Printers, Canberra, Australia

CONTENTS

		Page
Pr	reface	iv
Lis	st of Tables	v
Lis	st of Figures and Plates	vi
Lis	st of acronyms and abbreviations	vii
Ac	eknowledgments	viii
Su	ımmary	ix
Fo	preword	x
1.	Introduction	1
2.	Background information	3
	2.1 Canarium	3
	2.2 Terminalia	10
	2.3 Barringtonia	12
	2.4 Review of literature and similar work	17
	2.5 Other edible nuts in Solomon Islands	19
3.	Methods	22
	3.1 Introduction	22
	3.2 Data collection	22
4.	Results	25
	4.1 Introduction	25
	4.2 Taxonomy	° 25
	4.3 Distribution and status	36
	4.4 Vernaculars	36
	4.5 Tree data	40
	4.6 Fruit morphology	44
5.	Discussion	59
	5.1 Taxonomy	59
	5.2 Fruit morphology	60
	5.3 Classification of <i>Canarium</i> nuts-in-shell	61
	5.4 Ranking	66
6.	Conclusions	67
Re	ferences	68
Аp	pendixes	
1	Primary characteristics of ENTC variety collection	72
2	Description of Santa Cruz Ngali nut	76
3	List of determinations	79
4	Weight composition of fresh Canarium fruits in Solomon Islands	82

PREFACE

THIS report originally appeared as 'A variety collection of edible nut tree crops in Solomon Islands' in December 1991 as an unpublished Research Bulletin (No. 8) of the Division of Research, Ministry of Agriculture & Lands (MAL, now Ministry of Agriculture & Fisheries [MAF]), Solomon Islands. The original report was written mostly in the UK (after the author had left Solomon Islands in May 1991) with the financial assistance of the UK Government's Overseas Development Administration (ODA, now known as the Department for International Development [DFID]) through its former British Development Division in the Pacific, Suva, Fiji).

The report was revised in 1994 and submitted to the South Pacific Commission (SPC) for publication, while the author was a visitor at the Department of Botany, University of Queensland (UQ), Australia, and supported by the Australian Centre for International Agricultural Research (ACIAR). Unfortunately, SPC did not publish the report as planned and it is only now that the opportunity has arisen to further edit and publish it as part of the ACIAR's technical report series.

Background information on the Solomon Island Edible Nut Tree Crops (ENTC) Project and credits for the original research and field work are given in the Introduction and Acknowledgments. The kind permission of MAF in Solomon Islands and DFID in UK to publish the report is gratefully acknowledged, as is the generous support of UQ and ACIAR.

I would also like to thank Doug Boland (Project Director of the South Pacific Regional Initiative on Forest Genetic Resources [SPRIG]) and Lex Thomson (SPRIG Project Team Leader) for encouraging and supporting the publication of this report.

Barry Evans Brisbane March 1999

TABLES

Tab	ıle	Page
1	Canarium collected in Solomon Islands	4
2	Canarium possibly in Solomon Islands	5
3	Terminalia in Solomon Islands	11
4	Barringtonia in Solomon Islands	15
5	Number of specimen trees recorded in edible nut tree crops variety collection	25
6	Taxonomic characteristics of ENTC Barringtonia collection in Solomon Islands	32
7	Barringtonia cultivars in ENTC variety collection	33
8	Distribution and status of ENTC within Solomon Islands	38
9	Vernacular names of edible nut tree crops in Solomon Islands	39
10	Tree height, dbh and canopy width of ENTC variety collection	41
11	Size and weight of Canarium fruits in ENTC collection	47
12	Shell thickness of Canarium in Solomon Islands	47
13	Correlation coefficients of Canarium nuts	56
14	Kernel oil analysis of Canarium spp.	56
15	Size of Terminalia fruits in ENTC collection	57
16	Size and weight of <i>Barringtonia</i> fruits in ENTC	58
17	A system for the classification of edible <i>Canarium</i> in Solomon Islands	
	by nut-in-shell characteristics	61
18	Classification of ENTC Canarium collection by nut-in-shell characteristics	63

FIGURES and PLATES

Fig	ure	Page
1	Morphology of Canarium indicum fruits	7
2	Morphology of <i>Terminalia catappa</i> fruit	13
3	Morphology of Barringtonia procera fruit	14
4	Floral biology of Canarium harveyi at Tenaru FES	29
5	Tree Age (owners estimate) vs height/dbh in ENTC variety collection	
	(all non-diseased trees)	42
6	Fruiting period of Canarium spp. in Solomon Islands	45
7	Canarium spp. nut-in-shell shapes	50
8	Canarium indicum nut-in-shell shapes	51
9	Canarium harveyi nut-in-shell shapes	53
10	Cross-section of Canarium spp.: nut-in-shell	55
11	Examples of Canarium nut-in-shell shape form: elongate and broad	64
12	Examples of Canarium nut-in-shell cross-section form: triangular and	
	hexangular and seed number form. biseeded	65
Pla	te	
1	Morphology of Canarium fruits	8 and 9
2	Terminalia kaernbachii and Barringtonia procera	16
3	Stipules of Canarium salomonense and C. harveyi	27
4	Flowers of Canarium harveyi var. nova-hebridiense	30
5	Barringtonia cultivars I	34
6	Barringtonia cultivars II	35
7	Canarium trees in Solomon Islands	37
8	Canarium spp. nut-in-shell shapes	48
9	Canarium indicum and C. harveyi shapes	49
10	Examples of Canarium harveyi var. nova-hebridiense	52

ACRONYMS and ABBREVIATIONS

Abbrev.	Meaning	Notes
aff.	affinis (latin): related to	
BAREDU	Barringtonia edulis	cut nut
BARNOV	Barringtonia novae-hiberniae	cut nut
BARPRO	Barringtonia procera	cut nut
BSIP	Honiara Botanical Gardens	
CANHAR	Canarium harveyi var. nova-hebridiense	Santa Cruz nut
CANIND	Canarium indicum var. indicum	ngali nut
CANSAL	Canarium salomonense ssp. salomonense	adoa
CIP	Central Island Province	
dbh	diameter at breast height	
DCRS	Dodo Creek Research Station	
DFID	Department for International Development	
	(formerly Overseas Development	
	Administration (ODA))	U.K. Government
ENTC	Edible Nut Tree Crops	
FES	Field Experiemental Station	
GC	Guadalcanal Province	
ISA	Isabel Province	Santa Isabel
K/N	Kernel/Nut ratio	
KIT	Kernel(s)-in-testa	
m.c.	moisture content	
MAK	Makira Ulawa Province	San Cristobal
MAL	Malaita Province	
NIS	Nut(s)-in-shell	
NRI	Natural Resources Institute	ODA
PNG	Papua New Guinea	
SI	Solomon Islands	
spp.	species .	
ssp.	sub-species	
syn.	synonym	
TEM	Temotu Province	Santa Cruz Islands
TERCAT	Terminalia catappa	alite nut
TERKAE	Terminalia kaernbachii	bush alite
Van.	Vanuatu	
var.	variety	
WP	Western Province	

ACKNOWLEDGMENTS

THE author thanks the following people for their help with the work:

At Dodo Creek Research Station (DCRS) in Solomon Islands:

Noel Roposi (Research Officer) my assistant during the later part of the project; Ken Trewren (Department for International Development (DFID) [formerly Overseas Development Administration (ODA)] Corps of Specialists and Tree Crops Advisor) for help and advice throughout the project; John Abington (ODA Corps of Specialists and former Director of Research); Ruth Liloqula (Director of Research); Dr Ivan Ivanochic (UNDP volunteer and Taro breeder) for help with the floral biology of *Canarium harveyi*; and Rob Moss (ODA TCO and former SRO for Field Crops) for editing the completed text.

All staff at the research and field experimental stations.

Also in Solomon Islands:

Mr Moses Pelomo, at the Honiara Commodity Export Marketing Authority.

The chief agricultural extension officers of the seven provinces and their staff for their help in organising tours and collecting specimens.

Much of the work is based on the substantial knowledge local people have of edible nut trees. Without such knowledge, it would have been impossible to carry out the work in the allotted time.

Elsewhere:

Mr Terry Hammonds (Oilseeds & Edible Nuts Section, NRI) for chemical analysis of kernel oil and project support.

Dr P.W. Leenhouts (Rijksherbarium, Leiden, Netherlands) for the editing of the *Canarium* sections.

Dr R. van der Ham (Palynology Section, Rijksherbarium, Leiden, Netherlands) and Madeline Harley (Palynology Section, Royal Botanical Gardens, Kew) for laboratory analysis of *Canarium harveyi* flowers.

Dr Philip Cribb for help and liaison at the Royal Botanical Gardens, Kew, London.

Dr Matthew Jebb (Director, Christensen Research Institute, PNG) for his valuable help with work on *Barringtonia*.

The project was funded by the British Government Overseas Development Administration through the British Development Division in the Pacific, Suva, Fiji.

SUMMARY

THIS technical report summarises results of a variety collection of indigenous edible nut tree crops of the genera *Canarium*, *Terminalia* and *Barringtonia* in Solomon Islands.

More than 200 trees were inspected over a three-year period (1988–1991). Detailed records were taken of 97 trees, the majority being *Canarium* species.

Of the three edible *Canarium* species (ngali nuts) found in Solomon Islands, intra-specific variation in key nut-in-shell (NIS) characteristics was greatest within *C. indicum*. The size and weight of many of the Santa Cruz ngali nuts (*C. harveyi* var. *nova-hebridiense*) collected significantly exceeded that previously reported and is undoubtedly due to intense selection on a limited number of small islands.

C. harveyi var. nova-hebridiense was found to be polygamodioecious, not dioecious as are most other Canarium species (Leenhouts 1959).

An infra-specific classification of edible Solomon Islands *Canarium* is presented based on genotypic easy-to-measure NIS characteristics.

The collection of *Barringtonia edulis* confirms its existence in Solomon Islands and contradicts previous records (Payens 1967) of it being endemic to Fiji.

Nine cultivars of the three edible Barringtonia species are described.

Background information on the three genera and a review of literature is presented. A checklist of vernacular names is given as a reference document. A listing of all specimens collected is given in the Appendix, along with a detailed field description of *C. harveyi* var. *nova-hebridiense*.

FOREWORD

ANY observant visitors to Melanesian villages in the Pacific will notice several indigenous nut tree species of varying ages growing somewhat haphazardly around village homes and in bush gardens. The more curious visitors might be tempted to inquire about the names of these little known tree crops, what varieties are grown, what do the nuts taste like, and maybe seek nuts in local markets to buy and eat. Our curious visitors might even be tempted to think about the local domestication processes that resulted in these varieties being selected and grown. Indeed bigger questions might also arise like — where in the Pacific might one find the best concentration of varieties of any particular species? Finally, if our visitors were commercially orientated, they might wonder why local villagers have not developed these species agronomically as an export crop.

There is no doubt that edible nut trees have been cultivated in Melanesia for a long time and that movement of varieties amongst islands has occurred over centuries. Most informed observers will acknowledge that we lack precise information on the varieties already in use. We also lack easily applied scientific criteria to use as a base for comparing one variety against another. Furthermore, with the impact of western influences, local knowledge on varieties is slowly disappearing and valuable nut-bearing trees are being lost. Knowledgeable workers in the area believe that conservation of both local knowledge and tree resources is required now.

Barry Evans and his colleagues in the Solomon Islands have attempted to identify new varieties and to categorise and evaluate them. To achieve this, he led germplasm collection teams to villages seeking new varieties and devised a simple method to evaluate each variety. His approach to collecting was biased towards *targeted*, rather than *random*, collections whereby villagers identified outstanding individual trees for the collection team. This approach is somewhat similar to that used by cereal germplasm collectors in developing nations who sometimes examine farmers' grain storage bins for unusual varieties. In Barry's case, villagers sometimes had nuts for him to sample in their homes, or trees to take him to on their land. I believe Barry's approach to collection was the correct one and very cost effective, and furthermore, strongly believe that this resource must be documented more widely before we can move any further forward in the development of these crops.

What Barry has achieved in the Solomon Islands, as described in this report, needs to be undertaken in other neighbouring countries. Some of this work has been done but much, much more can be achieved in documenting and conserving the resource before it is lost. Assembling base genetic resource conservation collections on forestry/agricultural field stations, as was the approach adopted in the Solomon Islands, also has much merit. We all acknowledge difficulties ahead associated with farmers rights, intellectual property rights etc. but these issues can be resolved in time for the betterment of all. Barry's approach is a model for other collectors to follow.

Barry is one of a small band of dedicated specialists in the Pacific trying to bring the true potential of these edible nut tree crops to local and international attention. I first heard of

Barry's work in the Solomon Islands while developing a *targeted* collection program for the International Centre for Research in Agroforestry on another indigenous tree crop, bush mango (*Irvingia gabonensis*), in West Africa. The tales heard then, in far away Nigeria, increased my desire to learn more of Barry's methods and approaches to domesticating indigenous nut tree crops.

The relevance of my comments in this foreword is that I am currently involved in an AusAID funded regional project titled the South Pacific Regional Initiative on Forest Genetic Resources (SPRIG) which seeks to identify, document, evaluate, conserve and develop a wide range of tree species for forestry and agroforestry purposes in Fiji, Vanuatu, Samoa, Solomon Islands and Tonga. Barry's goals are not too dissimilar from those of SPRIG.

I would recommend Barry's approach to collection to other tree nut/tree fruit collectors as he has provided a model for others to follow. We all look forward in the years ahead when these nut tree crops change status from lesser- to better-known, when they become more systematically conserved, and, when they become better developed as commercial crops in which the villagers benefit from their ancestors foresight.

D.J. Boland
Project Director
South Pacific Regional Initiative on Forest Genetic Resources

1. INTRODUCTION

The Solomon Islands is a double chain of mainly volcanic islands (total 28 300 km²) lying in the humid tropics of the southwest Pacific (5–12°S and 155–170°E). The islands form part of an area known as Melanesia which includes Papua New Guinea (PNG), Vanuatu and Fiji. In 1986, the population of Solomon Islands¹ was 285 000 (10 persons/km²) with an annual growth rate of 3.5%. Nearly 90% of the population still live in rural (mainly coastal) villages, but urban migration, mostly to the capital Honiara, is increasing rapidly (Mackey 1989).

Like many of its neighbours, Solomon Islands' economy relies heavily on fishing, logging and a few agricultural cash crops for foreign exchange. Copra, cocoa and oil palm presently contribute almost 100% of agricultural export value, but the real price of these commodities has fallen over the past 20 years.

The pressure on fishing and logging has consequently increased, but there is a growing awareness (and unease) of the environmental and social costs involved in the further, often indiscriminate, development of both activities.

Most efforts to introduce other *exotic* agricultural cash crops (such as rice, spices and fruits) have not been as successful as hoped because of a lack of investment and training, low returns, pest and disease problems, and poor storage and transport.

There are, however, many *indigenous* agricultural crops in Solomon Islands, which possess export potential (Henderson and Hancock 1988). One example is the ngali nut which grows on large forest trees (*Canarium* spp.) common in Solomon Islands and in neighbouring Vanuatu and PNG. The trees do grow wild, but most have been planted near villages by local people who harvest the nuts each year and eat the kernels fresh or preserve them in-shell. The kernels have a pleasant, subtle flavour highly esteemed by locals and visitors to Solomon Islands. Furthermore, the nuts-in-shell are robust, non-perishable and resistant to vermin, making them suitable for the rudimentary storage and transport facilities available in Solomon Islands.

Consequently, ngali nuts have long been considered as a potential *cash* crop in Solomon Islands, but until recently no action has been taken to develop them.

International concern over the rapid depletion of rainforests has also focused attention on the need to develop indigenous non-timber forest products as sustainable alternatives to logging. However, there is often little scientific knowledge of these products and barely any experience on how to develop them. Apart from some botanical work, there is little recorded information on edible nut tree crops in Solomon Islands and only in the Philippines is there some experience of processing and marketing *Canarium* nuts commercially.

In 1988, a project was initiated by the Solomon Islands Ministry of Agriculture and Lands and the British Government's Overseas Development Administration to investigate the

^{1 &#}x27;Solomon Islands' should be distinguished from 'The Solomon Islands'. The latter refers to a geographical area which includes Bougainville Island. The former is a country which, until independence in 1978, was known as the British Solomon Island Protectorate, and excludes Bougainville (which belongs to PNG).

potential of ngali nuts, and other indigenous edible nut tree crops, as smallholder-based cash crops in Solomon Islands.

The project was divided into three main parts:

- 1. Identification and collection of superior varieties of ngali nut (*Canarium* spp.), alite nut (*Terminalia* spp.) and cut nut (*Barringtonia* spp.).
- 2. Research on the agronomy of ngali nuts.
- 3. Development of techniques for production, processing and marketing of ngali nuts.

This document is the technical report on the results of the variety collection (part 1 above)².

The report is divided into three main sections: the first section presents background information on the taxonomy of the three genera, reviews related work, and briefly describes other indigenous nuts in Solomon Islands; after a brief description of the methods used in the variety collection, the second main section presents the results of the edible nut tree crop (ENTC) variety collection; and finally, the last section discusses the results and their implications for the rest of the project work, and proposes a classification system for edible *Canarium*.

Most of the report concerns *Canarium*, because this genus was identified at the beginning of the project as having the greatest economic potential for commercial development, mainly because of its abundance and non-perishable nut-in-shell.

The results in this report are seen as part of the necessary groundwork for a future tree breeding program, which is seen as an essential step towards achieving the long-term goal of developing ngali nuts (in particular) as a smallholder-based cash crop.

Although significant amounts of botanical information is included, this report is **not** a revision of the respective taxonomy of the three genera concerned; it merely appends to their existing monographs.

This report also aims to establish standards for the future collection, description, identification and classification of indigenous ENTC in Solomon Islands and neighbouring countries.

² Separate reports have been issued for parts 2 and 3 of the project (Evans 1991a and 1991b respectively).

2. BACKGROUND INFORMATION

2.1 Canarium

2.1.1 Taxonomy

THE genus *Canarium* belongs to the family Burseraceae. Two other genera belonging to Burseraceae are found in Solomon Islands: the uncommon *Haplolobus* (two species recorded, but very possibly more), which includes *H. floribundus* (Schum.) Lamk. ssp. *salomonensis* (C.T. White) Leenh.—a staple nut ('gemugi') of the Rennel Islands (Henderson and Hancock 1988)—(see Section 2.5) and; *Garuga*, represented solely by *G. floribunda* Decne. which is found only in the drier areas of North Guadalcanal (Whitmore 1966).

The comparative taxonomy of *Canarium* is based on floral, fruit and stipule¹ morphology (Lam 1931, 1932; Leenhouts 1955, 1959). The c. 70 species in the genus are currently divided in to 3 subgenera, 4 sections and 11 groups (Leenhouts 1966, 1972a).

Eight species of *Canarium* have been *collected* in Solomon Islands, with a further three *possibly* present (Tables 1 and 2). Three species—*C. indicum*, *C. salomonense* and *C. harveyi*—are described as being common (Whitmore 1966). The former is easily distinguished, but the latter two are rather close in their vegetative characteristics.

C. indicum var. indicum, C. salomonense ssp. salomonense and C. harveyi var. novahebridiense have edible kernels (Henderson and Hancock 1988). Leenhouts (1955, 1959) records the mesocarp of C. vitiense from Fiji, Samoa and Tonga as being edible (as does Hewson (1985) in Australia), but there are no records of their being eaten in Solomon Islands. C. vulgare (kenari nut) has edible kernels which are popular in eastern Indonesia, but the species is slowly replaced by its close relative C. indicum east of the Moluccas Islands.

The demarcation between the uncommon, but closely related, *C. asperum*, *C. vitiense*, *C. vanikoroense* and *C. liguliferum* (plus the unconfirmed *C. acutifolium* and *C. chinare*), which all belong to the same taxonomic group, is very small and complicated, and has been subject to a number of revisions (Leenhouts 1955, 1956, 1959 and 1965).

The flowers of most *Canarium* species are recorded as dioecious.² This feature, combined with a geographically large (and often isolated) range and the human cultivation of many species, appears to have led to both large inter and intra species variation. It seems likely, therefore, that further collections within Solomon Islands would increase the number of recorded species, expand their range, and lead to a rearrangement of their taxonomy (Whitmore 1966; Chaplin 1988; Leenhouts, P.W. 1989, pers. comm.).

See Terminology (2.1.2) page 6.

Male and female flowers found on separate trees.

	Species/ssp/var	Common synonym/ [misidentification]	Common names	Status in SI ¹	Distribution	Taxo Sect	nomy ² grp	Notes
1.	indicum L.	commune L. mehenbethene Gaertn. [vulgare auctt., — non Leenh.]	kenari Java almond galip (PNG) tulip wood			Can	Vul	
	var. <i>indicum</i>		ngali(SI) nangai (Van.)	Co/Cu	Indonesia PNG/SI Vanuatu			kernel edible fimbriate-persistan stipules
2.	salomonense Burtt.		AI (OI)	0-10-141	D	0		
3.	ssp. <i>salomonense</i> <i>harveyi</i> Seem.	sapidum Hems.	Andoa(SI)	Co/Cu/W	Bougainville SI SI/Vanuatu Fiji/Tonga Samoa	Can Can	Mal Mal	kernel edible taxon. unclear
	var. <i>nova-hebridiense</i> Leenh.		Santa Cruz nut	U/Cu	SI (S.Cruz) N. Vanuatu			kernel edible
		•		R/W	SI			kernel edible
	var. <i>sapidum</i> (Hems.) Leenh.							
	hirsutum Willd.	palawense Laut.			Malaysia Indonesia	Pim	Hir	
	ssp. <i>hirsutum</i> var. <i>hirsutum</i>			U?	Malaysia SI/PN(3		fruit prickly/hairy
	ssp. multicostulatum	Leenh.			•	~		, , ,
	var. <i>leeuweni</i> Leenh.	commune (non L.)		U?	SI/PNG	Disa	۸	i.d. doubtful
).	asperum Benth.	commune (non L.) + 20 others			Malaysia Indonesia Philippines SI/PNG	Pim	ASP	v. variable
	ssp. <i>asperum</i> var. <i>asperum</i>			Co/W	_ " _			
3.	'	samoense Engl. schlechteri Laut. smithii Leenh. bacciferum Leenh. [acutifolium Merril var. aemulans (Laut) auctt. non Leenh.]		Co/W	PNG/SI Fiji Samoa Tonga Australia	Pim	Asp	mesocarp edible v. close to 8.
7.	<i>liguliferum</i> Leenh.	-		R	SI		Asp	
В.	<i>vanikoroense</i> Leenh.	linguistipulum Leenh.		U	Vanikoro Banks Is. Fiji	Pim	Asp	

Source: Leenhouts (1955, 1956, 1959, 1965, 1972a, 1976); Whitmore (1966); Hewson (1985); Yen (1985, 1991); Hancock and Henderson (1988).

Notes: 1. Co = common; U = uncommon; R = rare; Cu = cultivated; W = wild
2. See note 2, Table 2 (next page).

Table 2. Canarium possibly in Solomon Islands.

	Species/ssp/var	Common synonym/ [misidentification]	Common names	Status ¹ in SI	Distribution	Taxonomy ² Sect grp	Notes
1.	<i>vulgare</i> Leenh.	commune L. [indicum auctt. non L.]	Java almond kenari	R?	Malaysia Indonesia	Can Vul	entire- caducous stipules BSIP2155- (no stipules) kernel edible
2.	chinare Grutt. and Lam			R?	Bougainville	Pim Asp	v.close to- vitiense liguliferum vanikoroense
3.	acutifolium Merril. var. acutifolium			R?	E. Indonesia PNG W. PNG	Pim Asp	v.close to- vitiense liguliferum vanikoroense

Source: Leenhouts (1955, 1956, 1959, 1965); Whitmore (1966); Hancock and Henderson (1988). Notes:

1. Co = common; U = uncommon; R = rare; Cu = cultivated; W = wild

2. After Leenhouts (1959, 1972a):

Conversion Cround Features

Genus	Section	Group	Features
Canarium	Canarium	Canarium	Stipules flat or auricle shaped
		maluense	Stipules auricle shaped 2 or 3 fruit cells sterile, strongly reduced
	•	vulgare	Large stipules at conjunc. of petiole/branchlet
	Pimela	hirsutum	v. variable
		asperum	Stipules subulate pistil in male fls. strongly reduced

2.1.2 Terminology (Figure 1, Plate 1)

Fruit

A drupe (fleshy indehiscent fruit). Generally, the skin (exocarp)³ is green when unripe, black when ripe. When mature the edible, but rather astringent, flesh (mesocarp) quickly deteriorates due to rotting, dehydration and/or insect attack making measurement of variation in fruit shape, skin and flesh colour unreliable for taxonomic purposes.

Variation in fruit shape, skin and flesh colour.

Nut-in-shell (NIS)

The expression 'nut-in-shell' (NIS) is preferred to that of 'nut' which lacks a clear non-botanical definition. The shell (endocarp)⁴ originates from the innermost walls of the ovary and is, therefore, a maternal characteristic. The shape (less so than size), particularly the cross section of the NIS, is perhaps the most stable characteristic of the fruit.

Variation in shape, size, cross-section.

Kernel-in-testa (KIT)

Edible, non-endospermic seed consisting of two intimately entwined cotyledons enclosed in a protective testa. The testa is made up of a leathery exterior (white when mmature, usually brown/mottled red with black veins when mature) tightly fused with a thin, transparent membrane (Corner 1976).

Variation in testa colour, number and shape of cotyledons.

Stipules

Non-photosynthetic leaf-like appendages at or near the base of the petiole, thought to originate from a reduced basal pair of leaflets and/or petiolules. In Canarium, there are two main types: subulate (awl shaped, narrow, pointed) and; flat/auricle (heart shaped) (Leenhouts 1959).

Variation in presence/absence, persistence, shape and size.

2.1.3 Field description of edible Solomon Islands species⁵

Canarium indicum L. var. indicum

ngali nut

TREE

large (up to 40 m), broad (up to 1.5 m dbh), planted, dense crown

LEAVES

pinnate, 4–10 pairs of leaflets

STIPULES large (up to 100×50 mm), conspicuous, persistent, located at the conjunction of the branch and petiole, ovate with fimbriate-dentate margins

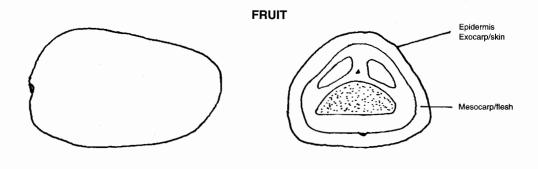
NIS

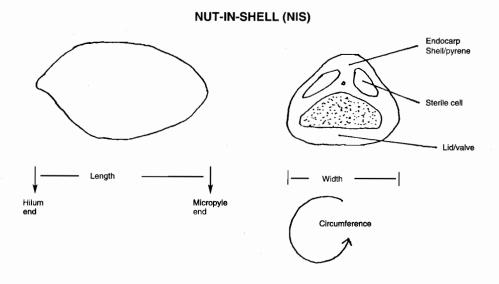
3-6 sided/rounded, 1 (sometimes 2 or 3) kernels, sterile cells mostly reduced (Figure 1, Plate 1a).

Lam (1931, 1932) and Leenhouts (1956, 1959) do not refer to the outermost epidermal skin layer choosing to describe the flesh as the pericarp and the shell (pyrene) as the mesocarp plus endocarp. Ng (1991) names the flesh as the outer mesocarp and the hard shell as the inner mesocarp. These descriptions are dropped in favour of the more usual interpretation of the fleshy part of a drupe being the mesocarp, and the hard shell the endocarp (Tootill 1984, Wannan and Quinn 1990, Coronel 1991). See also Sect. 4.6.1 and Figure 10.

The shell is made up of three bonded layers, the size and arrangement of which can have an effect on the strength of the shell (Juliano 1936).

Source: Leenhouts (1959); Whitmore (1966); Chaplin (1988) and authors field notes.








Figure 1: Morphology of *Canarium indicum* var. *indicum* fruit $(\times 1)$. (Ref: BARA1, New Georgia)

Note: exocarp + mesocarp + endocarp = pericarp.

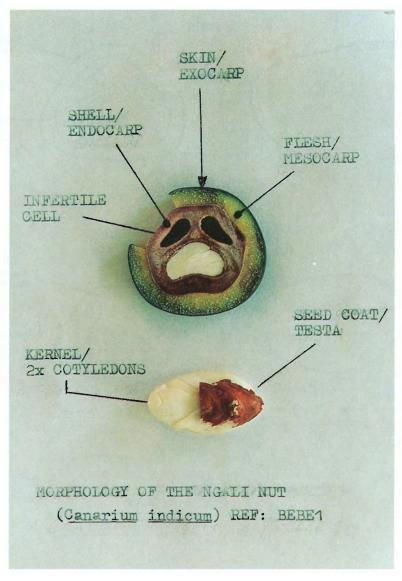


Plate 1A: Morphology of *Canarium indicum* var. *indicum 'ngali nut'* (\times 0.75).




Plate 1B: Morphology of *Canarium harveyi* var. *nova-hebridiense* 'Santa Cruz nut' (× 0.6)

Canarium salomonense Burtt. ssp. salomonense

andoa/wild nut

TREE wild, sometimes planted, up to 30 m

LEAVES pinnate, 2-4 pairs

STIPULES very small (c. 5×5 mm), rounded to auricle (heart) shaped, subpersistent, inserted on petiole 10–30 mm from base

NIS 2 sided/round, small, smooth, ovate, 1 kernel (very rarely two), sterile cells strongly reduced.

Canarium harveyi Seem. var. nova-hebridiense Leenh.

Santa Cruz nut

TREE cultivated, open crown, rarely greater than 30 m

LEAVES pinnate, 2-4 pairs, often falling off at fruit maturity

STIPULES small (c. 10×10 mm), auricle shaped, caducous (falling off), inserted on petiole 5–20 mm from base, distinctive twin scars after falling off

NIS 2 sided/round, often with ridges, large, ovate, 1 kernel, sterile cells strongly reduced (Plate 1b).

2.2 Terminalia

2.2.1 Taxonomy

Terminalia belongs to the family Combretaceae (18 genera, c. 450 species) which is found throughout the tropics and subtropics. Lumnitzera is the only other genus belonging to Combretaceae found in Solomon Islands (Hancock and Henderson 1988).

The comparative taxonomy of Terminalia is based primarily on fruit morphology (Coode 1969, 1978).

Fifteen species of *Terminalia* are reported in the Solomon Islands (Table 3). A number of these are important native and exotic timber species.

Two species in Solomon Islands are known to have edible kernels: *T. catappa* and *T. kaernbachii*. Coode (1978) notes that the kernel of *T. copelandii* (a close relative of the latter species) may be edible, but this has not been confirmed in other literature.

The flesh of *T. solomonensis* is reported as edible by Whitmore (1966), but Chaplin (1985) quoting Coode in personal communication states that the local kwar'ae name of 'To'oma' refers 'without reasonable doubt' to *T. megalocarpa*. Henderson and Hancock (1988) subsequently identified *T. solomonensis* as edible, but they were unaware of Chaplin's paper (Henderson pers. comm.). Furthermore, their description of the fruit matches that for *T. megalocarpa*. This confusion is undoubtedly caused by the similarity of the two species and by the human cultivation of *T. megalocarpa* for its edible fruit in Solomon Islands (Coode 1978).

T. impediens Coode, which has a very similar fruit to T. kaernbachii (but distinguishable by having unequal halves [Coode 1969]), may also have been introduced to Solomon Islands from its native PNG because of its large edible kernels (Chaplin 1985)⁶, but there is no record of its being collected.

⁶ Although they are generally smaller than T. kaernbachii (Howcroft 1992).

-

Table 3. Terminalia in Solomon Islands.

	Species/ssp/var	Common synonym/ [misidentification]	Common names	Status in SI ¹	Distribution	Notes
1.	catappa L.		Sea almond Indian almond	Co/Cu/W	Worldwide	kernel edible
2.	<i>kaernbachii</i> Warb.	okari C.T.White	okari nut	R/Cu	PNG/SI	introduced from PNG kernel edible
3.	<i>brassii</i> Exell	kajewskii Exell	Swamp oak	Co/W	Bismarks/SI	timber
4.	calamansanai (Bl.) Rolfe	latialiata C.T.White		Co/W	SE Asia PNG/SI	timber
5.	complanata K.Sch.			U/W	PNG/SI/Aust.	variable
6.	<i>copelandii</i> Elm.	catappoides C.T.White and Francis		Co?/W	Indonesia Philipp ines PNG/SI	kernel edible?
7.	<i>ivorensis</i> A.Chev			R	W. Africa	plantation timber
8.	megalocarpa Exell	[solomonensis auctt., non Exell]		Co/Cu	PNG/SI	flesh edible
9.	microcarpa Decne ssp. microcarpa	foveolata White and Francis hypargyrea K.Sch. and Laut.		R/W	PNG/SI	BSIP17542-v. doubtful
10.	rerei Coode			U/W	SI	endemic?
11.	samoensis Rech.	saffordii Merr.		U?/W	PNG/SW Pacific	
12.	<i>sepicana</i> Diels.			U/W	PNG/SI/Van.	kernel edible/timber
13.	solomonensis Exell	<i>lundguistii</i> Exell <i>papuana</i> Exell		Co/W	PNG/SI	
14.	superba Engl. and Diels			U	Africa	plantation timber
15.	whitmorei Coode	[steenisiana auctt., non Exell]		U/ W	SI	endemic

Source: Whitmore (1966); Coode (1969, 1978); Hancock and Henderson (1988).

Notes:

^{1.} Co = common; U = uncommon; R = rare; Cu = cultivated; W = wild.

2.2.2 Terminology (Figure 2, Plate 2a)

FRUIT A fibrous drupe. The pericarp is made up of a usually thin fleshy exocarp; a thin, tightly woven/matted fibrous (often undeveloped) mesocarp; fused tightly

with a thick, hard, often pitted-ridged, endocarp (stone).

Variation in shape, colour of fruit; cross section of stone

KIT Edible, non-endospermic single seed consisting of 2 (4) rolled cotyledons

enclosed in an inconspicuous cream coloured (sometimes red) testa.

Variation in testa colour, number and design of cotyledons.

2.2.3 Field description of edible Solomon Islands species⁷

Terminalia catappa L.

alite nut

TREE medium broad (mostly 10–20 m) often with buttresses, deciduous (rarely without some leaves red), 'Terminalia' (Pagoda-like) branching. Found mostly near to the sea.

LEAVES usually sub-cordate at base

FRUIT small (up to 70×40 mm), flattened with flange (minor wings), green turning red when mature. Two cotyledons (Figure 2).

Terminalia kaernbachii Warb.

bush alite nut

TREE 20–30 m, usually straight bole, planted, mostly inland, conspicuous Terminalia branching

LEAVES cuneate (sharp) at base, petioles c. 2 cm⁸, underside of leaf and petiole with persistent reddish-brown hairs

FRUIT large (up to 100×70 mm) red-purple when mature, splits in to two equal halves⁹ when cut. Four (or more?) cotyledons (Plate 2a).

2.3 Barringtonia

2.3.1 Taxonomy

Barringtonia belongs to the family Lecythidaceae, a large, mainly nut-bearing, family of trees which includes other well known nuts such as the Brazil nut (Bertholettia excelsa) and the so-called monkey pot trees (Lecythis spp.). In Solomon Islands, Gustavia is the only other genus of Lecythidaceae present (Hancock and Henderson 1988).

The comparative taxonomy of *Barringtonia* is based primarily on floral morphology, particularly the structure of the calyx (see terminology below) in the mature bud and the design of stamens and staminodia (fertile and sterile male reproductive organs of flower respectively) (Payens 1967).

Seven species of *Barringtonia* have been reported from Solomon Islands (Table 4). Three species—*B. procera*, *B. edulis* and *B. novae-hiberniae*—have edible kernels.

Yen (1974) identified *B. procera* as the most common cut nut in Temotu and Solomon Islands.

⁷ Source: Whitmore (1966); Foreman (1971); Coode (1978); Chaplin (1985); Henderson and Hancock (1988).

⁸ Sessile in T. copelandii.

⁹ Unequal in *T. impediens*.

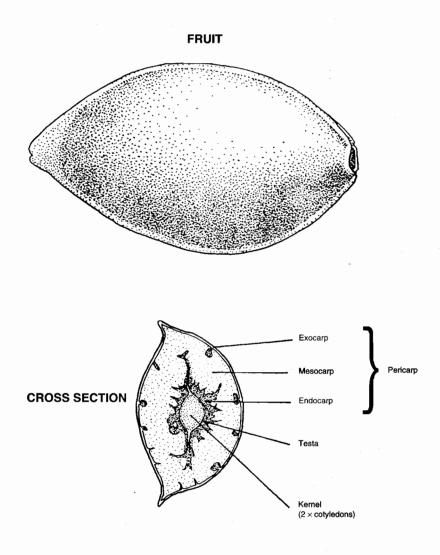


Figure 2: Morphology of Terminalia catappa fruit (alite nut) (x 1). (Photo: G. Chaplin)

In Payens' (1967) monograph of the genus, the distribution of *B. edulis* is given as Fiji only, but it has been persistently recorded in Solomon Islands (Whitmore 1966; Henderson and Hancock 1988) and is common in parts of PNG (Jebb 1992) and Vanuatu (Walter and Sam 1990, 1992a). The *B. edulis* collected from the Solomon Islands before 1965 were subsequently determined by Payens as either *B. procera* or *B. novae-hiberniae*. However, Smith (1981) and more recently Jebb (1992) has pointed out that Payens confused the identity of *B. edulis* with *B. seaturae* Guppy and that the first collections of *B. edulis* were in fact taken from Vanuatu.

This confusion is due to the similarity of *B. edulis* to the other two edible species and is probably further confounded by the cultivation of all three species.

2.3.2 Terminology (Figure 3, Plate 2b)

FRUIT A fibrous drupe. The pericarp consists of a fleshy exocarp, a thin fibrous mesocarp and a hardened thin endocarp.

Variation in fruit shape, skin and flesh colour, thickness and configuration of pericarp parts.

KIT Single edible, non-endospermic, often fissured, seed covered by a thin minutely tomentose (hairy) testa.

Variation in shape, testa colour

CALYX Outermost protective part of bud (later flower) made up of a whorl of leaf-like sepals. In *Barringtonia*, the calyx in bud is either: closed; open with apical pore (rupturing in to pseudo-lobes); or open with free lobes (Payens 1967).

Variation in size and margin of apical pore in bud

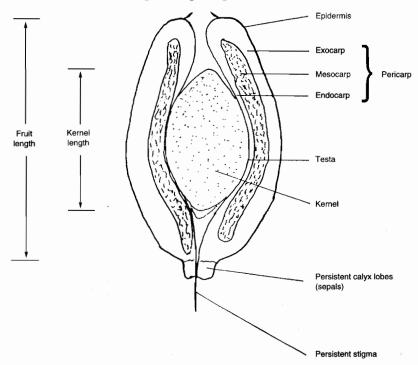


Figure 3: Morphology of *Barringtonia procera* fruit (cut nut) $(\times 1)$.

15

 Table 4.
 Barringtonia in Solomon Islands.

	Species/ssp/var	Common synonym/ [misidentification]	Common names	Status in SI ¹	Distribution	Notes
1.	asiatica (L.) kurtz	littorea Oken		Co/W	World wide	seed = fish poison
2.	procera (Miers) Knuth	guppyana Knuth magnifica Laut. schuchardtiana K.Sch. [edulis auctt., non Seem.]	cut nut	Co/Cu	PNG/SI/ Vanuatu	kernel edible
3.	<i>novae-hiberniae</i> Laut.	brosimos Merr. and Perry excelsa (non Bl.) Guill. oblongifolia Knuth [edulis auctt., non Seem.]	cut nut	Co/Cu/W	PNG/SI/ Vanuatu	kernel edible
4.	niedenzuana (K. Sch.) Knuth	araiorhachis Merr. and Perry bougainvilleana Knuth quadrigibbosa Laut.		C/W	PNG/SI	inedible
5.	racemosa (L.) Spreng	salomonensis Rech.		Co/W	World wide	inedible
6.	edulis Seem.	seaturae (non Guppy)- sensu Payens (1967)	cut nut	Co?/Cu²	PNG/SI/ Vanua tu/ Fiji	kernel edible
7.	samoensis A.Gray ³	rubra [non (Pers.) Bl.] Miq. [racemosa auctt., non (L.) Spreng]		?	PNG Micronesia Samoa Is.	inedible

Source: Payens (1967); Hancock and Henderson (1988).

- 1. Co = common; U = uncommon; R = rare; Cu = cultivated; W = wild. 2. Whitmore (1966).
- 3. From single specimen in Honiara herbarium (BSIP12338) det. Leiden 1970.




Plate 2: A. Terminalia kaernbachii (× 0.5) B. Barringtonia procera (× 0.75)



2.3.3 Field description of edible Solomon Islands species¹⁰

Barringtonia procera (Miers) Knuth

cut nut

TREE Slender, sparsely branched, heavily flowered/fruited, commonly planted in villages.

LEAVES large (29–55 \times 8–24 cm), very glossy, margin serrate-crenulate (wavy), (sub)sessile.

FLOWERS (sub)sessile, calyx closed in bud-rupturing in to 2-4 lobes.

FRUIT purple, long $(6-7.5 \times 3-4 \text{ cm})$, cylindrical, 8-sided (more prominent with exocarp removed?), hooked near the base (Figure 3, Plate 2b).

Barringtonia novae-hiberniae Laut.

bush cut nut

TREE slender branched

LEAVES $13-40 \times 5-12$ cm, petiole 2-5 cm, margin near entire, base cuneate or acute.

FLOWERS pedicelled (2-10 mm), calyx open in bud with large apical hole.

FRUIT $6-15 \times 2-7$ cm, shortly pedicelled, green or purple, broad obovoid, tapering at base.

Barringtonia edulis Seem.

cut nut

TREE small (6–15 m), dbh 30–40 cm

LEAVES $17-45 \times 11-20$ cm, petiole 5-10 mm

FLOWERS <u>pedicelled</u> (2–10 mm), bud with mucro (small fine point), <u>calyx closed in bud</u>, disrupting into 2–3 elliptic obtuse lobes.

FRUIT green, fleshy, $4.5-5 \times 1.5-2$ cm, tomentose (dense short fine hairs), cylindrical.

2.4 Review of literature and similar work

Compared to its neighbours, Solomon Islands is poorly represented in botanical literature; Merrill (1981) describes the country as botanically 'terra incognita'. Few comprehensive studies of its flora have been made, even less of particular types of plant such as fruits and nuts.

The first survey of Solomon Islands forests was carried out in the 1940s by Walker (1948). This was followed by a more detailed and systematic description by Whitmore (1966) based on a nationwide field collection over 2 years. Whitmore found seven species of *Canarium* in Solomon Islands, including a new endemic species, *C. liguliferum* Leenh., and also noted the widespread variation in fruit shapes within *C. indicum* due to cultivation.

Whitmore's work was further expanded to include herbaceous, ornamental and crop plants by Henderson and Hancock (1988) in a comprehensive ethnobotanical survey of the whole Solomon Islands. This work included a brief description of a number of fruit cultivars of *Barringtonia edulis* and *B. procera* and details of the edible *Canarium* and *Terminalia* spp. found in Solomon Islands. A Solomon Islands flora checklist was also published separately (Hancock and Henderson 1988).

¹⁰ Source: Payens (1967); Smith (1981).

Yen (1974), in a study of the arboriculture of the Santa Cruz Islands, described numerous forms of what he later identified as *Canarium harveyi* var. *nova-hebridiense* Leenh. (Yen 1985). Yen (1990, 1991 and 1993) and others (Kirch 1989; Lepofsky 1992) have used *Canarium* shells from archeological excavations to help trace the biogeography and ethnography of the area.

The Forest Research Department in Solomon Islands have a number of on-going field trials involving *Canarium* (Forestry Division 1991) and have previously studied the status, yield and silviculture of *Canarium indicum* and *C. salomonense* (Chaplin 1988; Chaplin and Poa 1988). Chaplin (1985) has also summarised the current status of *Terminalia kaernbachii* in Solomon Islands.

The Tree Crops Section in the Research Division of the Ministry of Agriculture and Lands in Solomon Islands have also collected *Canarium*, *Terminalia* and *Barringtonia* in the past, some of which are planted at Tenaru Field Experimental Station (FES) on Guadalcanal.

A number of publications based on work carried out in neighbouring countries have included ENTC found in Solomon Islands.

Peekel (1984) described a number of *C. indicum* and *C. salomonense* fruit forms found in the Bismarck archipelago of PNG.

Smith's (1981, 1985) comprehensive and authoritative 'Flora Vitiensis' has a description and key to the species of *Canarium*, *Barringtonia* and *Terminalia* found in Fiji.

Brief species descriptions can also be found in a recent analysis on the economic potential of indigenous and other ENTC found in the S. Pacific (Carlos and Dawes 1990).

The on-going Plant Resources of Southeast Asia (PROSEA) project has descriptions of some of the edible *Canarium* and *Terminalia* spp. found in Solomon Islands (Johns 1991; van Valkenburg and Waluyo 1991).

In the Philippines, the previously economically important pili nut (*Canarium ovatum* Engl.) has been studied by a number of workers from the University of the Philippines. Gonzales and Bunoan (1947) and Coronel and Zuno (1980a, 1980b) both studied the fruit characteristics of pili cultivars, while Juliano (1936) made a detailed morphological study of the nuts' shell. The horticulture of Pili has been studied by Tolentino (1986) and its floral morphology by Linsangen et al. (1979). General overviews are given by Coronel (1983, 1991).

A surprising amount of work is currently being carried out on ENTC in the southwest Pacific.

Dr Matthew Jebb of the Christensen Research Institute in Madang has reviewed the taxonomy of edible *Barringtonia* in PNG (Jebb 1992).

The Lowland Agriculture Station at Keravat in East New Britain, PNG has a collection of ENTC from around PNG (Aburu 1982). In 1991, a survey of *Canarium indicum* cultivars in the Gazelle peninsula was carried out by LAES, but the results have not been collated or written (Moxon pers. comm.).

In Vanuatu, the Forest Department has collected *Canarium*, *Terminalia* and *Barringtonia* as part of a forest inventory (Gowers 1976; Wheatley 1992). A detailed account of indigenous edible fruit and nut species is presently being carried out by the French government financed ORSTOM research organisation (Walter and Sam 1990, 1992a, 1992b; Walter, Sam and Mabonlala 1993; Walter and Mabonlala 1993).

The taxonomy of *Canarium*, *Barringtonia* and *Terminalia* are detailed in monographs by Leenhouts (1955, 1959), Payens (1967) and Coode (1969, 1978) respectively. Only in the latter genus, *Terminalia*, was mostly live field material studied; Leenhouts and Payens both relied almost exclusively on (often inadequate) dried herbaria material (Leenhouts pers. comm.).

2.5 Other edible nuts in Solomon Islands

This report deals only with three edible tree nut producing genera. There are, however, many more indigenous nuts eaten in Solomon Islands which have not been studied in detail but which warrant a brief description here.

Although commonly referred to as nuts, botanically most are other types of fruit (such as drupes, berries, syncarps and legumes); the botanical definition of a nut being restricted to 'a hard indehiscent one seeded fruit' (Jackson 1928). However, most of the species below are included in the 100 plus species described by Duke (1989) as nuts or are referred to as nuts by Henderson and Hancock (1988) and are, therefore, included here for sake of completeness.

Areca catechu L. Betel nut

Arecaceae

A well known slender erect palm which can grow up to 30 m. Solomon Islands is the eastern border of the betel nut chewing zone which extends westwards as far as W. Asia. Common throughout Solomon Islands, with many cultivars.

The fruit is a nut with a endospermic seed/kernel enclosed in a thin testa and hard fibrous pericarp. The kernel is normally chewed in combination with lime (made from crushed coral) and Pepper leaf (*Piper betle* L.).

Castanopsis acuminatissima (Bl.) A. DC PNG oak

Fagaceae

Oak like tree, which is a traditional forest food in PNG (Merril 1945, May 1984), possibly in Solomon Islands (Henderson and Hancock 1988). The seeds are generally boiled before eating (French 1986).

Castanospermum australe Cunn. and Fraser ex Hook

Fabaceae

Moreton Bay chestnut, Black bean tree.

A native of Australia and New Caledonia, according to Henderson and Hancock (1988) introduced to Solomon Islands in the past 50 years as a export timber and ornamental. The fruit is a leguminous pod with 2–6 chestnut brown seeds. The seeds are only edible after prolonged soaking and roasting (Duke 1989).

Finschia waterhousiana Burtt

Proteaceae

'Akama' (Kwara'ae¹¹)

Common tree with prominent stilt roots and bright orange pendulous inflorescences. Also found in PNG (Foreman 1971, Henderson and Hancock 1988). The raw kernels are eaten as a bush snack throughout Solomon Islands.

¹¹ Kwara'ae (from N. Malaita) is the de facto plant naming language in Solomon Islands. See section 4.4 for more details.

Gnetum spp. Gnetaceae

G. gnemon L. (King tree, 'Dae Fasia' [Kwara'ae]) is a relatively small, common, lowland forest, mainly dioecious tree found in Solomon Islands as well as most of the southwest Pacific and southest Asia. In Temotu province, there are a number of cultivars.

In Solomon Islands (especially in Temotu), the cooked leaves, mesocarp and seed from mostly cultivated trees are eaten (Henderson and Hancock 1988).

G. latifolium Bl., a common thick woody forest climber which is frequently used as a climbing vine in Solomon Islands, also has seeds which are edible after roasting (Henderson and Hancock 1988; Borrell 1989).

Haplolobus floribundus (K. Sch.) Lam.

Burseraceae

ssp. salomonensis (C.T. White) Leenh.

'Gemugi' nut (Rennell), 'Mala Adoa' (Kwara'ae)

An uncommon (except in Rennell) medium height forest tree, similar in appearance to Canarium salomonense (hence the Kwara'ae name Mala Adoa = like C. salomonense), but distinguishable by its lack of stipules, thin soft shelled NIS and flat oak-like cotyledons (Whitmore 1966, Henderson and Hancock 1988, Leenhouts 1972b). The classification of Gemugi nut is unclear because of the non-specific Kwara'ae name, intra-species variation through selection, and the genus' complicated taxonomy; in the most recent revision of the genus, Leenhouts (1972b) divides H. floribundus in to four subspecies and ssp. salomonensis in to var. salomonensis and var. hirsutus Leenh.

The fruit is a drupe, with an edible mesocarp (after boiling) and kernel-in-testa which must be soaked in water for several weeks to remove its bitterness and toxicity before being eaten alone or mixed with vegetables in a soup, etc. Only in Rennell is the seed from this tree eaten (Henderson and Hancock 1988).

Inocarpus fagifer (Park) Fosb.

Fabaceae

Polynesian or Tahitian Chestnut

syn. I. fagiferus (Park) Fosb., I. edulis Forst.

Second storey leguminous lowland-seaside forest tree found throughout Solomon Islands. Common in the Pacific and southeast. Asia.

The fruit is a large, green indehiscent pod with a single seed which must be cooked (usually roasted in Solomon Islands) in or out of the pod before eating (Smith 1985; Henderson and Hancock 1988).

Omphalea queenslandiae F.M. Bail

Euphorbiaceae

syn. O. gageana (Pax and Hoffm.) Airy Shaw, O. papuana Gage, and others 'Kwalo Falake' (Kwara'ae)

Uncommon large woody climber with distinctive 3–5 lobed palmate juvenile leaves and basal lobes (like *citrus* spp.) on mature leaves.

Fruit has three edible seeds (raw or cooked) enclosed in a thin fleshy mesocarp and a thin ridged-undulating woody shell (Henderson and Hancock 1988).

Pandanus spp. 'Screw pines'

Pandanaceae

A small sometimes large dioecious monocotyledon shrub or tree found throughout the Pacific; in the Solomon Islands typically found on the coast or inland garden sights.

The taxonomy of *Pandanus* spp. in the southwest Pacific is still far from clear (Massal and Barrau 1956; Smith 1979; Stone 1988), but the most common edible species in Solomon Islands is probably *P. dubius* Spreng. with numerous other species and cultivated forms being eaten locally (Stone 1972, 1973, 1976; Yen 1974). Henderson and Hancock (1988) tentatively identified their survey specimens from Malaita and Temotu provinces as *P. aff. compressus* Martelli a synonym of *P. dubius* Spreng. var. *compressus* (Martelli) Stone.

The fruit is a syncarp (formed from united carpels) which can grow up to 30 cm in diameter containing 50 or more fibrous segments each with 2–4 edible seeds which can be eaten raw or roasted.

The leaves of most *Pandanus* spp. are used as handicraft, furniture and building materials.

Pangium edule Reinw.

Flacourtiaceae

'Pang' (Indonesian), 'Falake/Ra' (Kwara'ae)

Tree, uncommon in Solomon Islands (?), sometimes planted (Henderson and Hancock 1988).

The fruit has a number of hard woody seeds surrounded by a soft endosperm all enclosed in a bright yellow mesocarp and green skin.

According to Henderson and Hancock (1988) the kernels are not eaten in Solomon Islands except in Ngatokae (East Marovo, Western Province). In PNG the kernels are eaten after boiling and soaking to remove the cyanogenetic glucosides (May 1984).

3. METHODS

3.1 Introduction

3.1.1 What is a superior variety?

In this survey, the definition of a superior variety was made as flexible as possible to describe any tree or nut with noTable botanical, economic or agronomic characteristics. In the vast majority of cases recorded, trees/nuts were not *botanical* varieties, but rather fruit forms. A broad definition of a superior variety was given as a guide.

A superior variety was described as having one or more of the following characteristics:

- 1. high kernel/nut ratio (in turn a function of NIS weight and KIT weight);
- 2. high yields;
- 3. easy opening fruits/shell;
- 4. thin shell;
- 5. good taste;
- 6. no major pest and disease problems.

3.1.2 Identification

Potential superior varieties were identified with the help of local people. Meetings were held in villages, where the local people were asked to describe any 'big', 'special' or 'unusual' nuts in their area. Frequently, there were examples of the nuts stored in kitchens. A decision was then made whether or not to visit the tree. The collection was not, therefore, randomly selected and hence the data should be treated accordingly.

3.2 Data collection and analysis

3.2.1 Areas visited

The following islands were visited, often more than once, between July 1988 and December 1991:

Province	Island
TEM	Nendo (Santa Cruz) and Reef Is.
MAK	San Cristobal and Santa Ana
GC	Guadalcanal
MAL	N. and S. Malaita
ISA	Santa Isabel
WP	E. New Georgia (Marovo islands), W. New Georgia,
	Rendova, Tetepare, Kolombangara, Gizo, Simbo,
	Rananongga, Vella Vella, Choiseul and Shortlands

In the majority of cases, each island was circumnavigated by sea, with stop-offs at selected villages. More than 100 villages were visited in total. Central Island Province (CIP) was not visited. The Florida Islands, which belong to CIP, can be expected to be botanically identical to their very close neighbours MAL and GC, but the isolated Rennell and Bellona polynesian islands are well known to have many endemic species and varieties (Henderson and Hancock 1988).

3.2.2 Field data

The following data were collected (summary only):

1. ACCESSION/

A simple meaningful reference code was used based on the first four

REFERENCE No:

letters of the nearest major village to where the tree was located.

Trees were tagged for future identification.

2. TREE DATA:

Location and owner of tree.

Species/variety/form.

Local name/language/meaning of name.

Local distribution/frequency. Height/dbh/estimated age. Crown width/shape.

Origin: planted or wild.

Bark colour.

Fruiting period/frequency. Distinguishing characteristics.

Leaf length/width/blade/shape/margin/type.

3. FRUIT DATA:

Length/width/circumference/shape of:

Fruit, NIS and KIT.

Colour of skin/flesh/shell/testa.

Ease of opening NIS (1-5, 5 = very easy). Kernel taste: (1-5, 5 = very tasty/sweet).

4. PRESSING

Limited to a few specimens of special.

Taxonomic interest.

3.2.3 Laboratory data and analysis

1. WEIGHT ANALYSIS:

Fruit Flesh NIS Shell KIT

weight and percentage weight

Kernel m.c. (dried at 100 °C for 3 hours).

K:N ratio (percentage weight of NIS [<5% m.c.] that is, dry.

KIT [<1% m.c.]).

Percentage of NIS with 2 or more kernels.

2. OIL ANALYSIS:

Selected varieties were also tested for:

Oil content.

Free fatty acid content.

Fatty acid composition.

3. PHOTOGRAPHS: NIS and cross section of NIS

4. RANK: Each variety of *Canarium* was ranked using a combination of data: RANK = Ease of opening NIS (1–5).

+ (NIS length[mm])/10) (1-5).

+ (K:N ratio/5) (0–6).

+ Distinguishing character (0–5).

1 = not important.

2 = minor importance.

3 = important.

4 = very important.

5 = extremely important.

The higher the score, the higher the rank. Where data were unavailable, the average for the species was used.

5. CORRELATION: NIS length, width, circumference and weight were tested for correlations with NIS weight, KIT dry weight and K:N ratio.

3.2.4 Records

All data were recorded on paper using a standard record sheet and copied to a computer database using Dbase 3+. Each tree was tagged for future identification. Where possible, seed was collected for propagation and subsequent planting out at Field Experimental Stations (FES) around the country (records of which are kept at DCRS).

4. RESULTS

4.1 Introduction

Records were taken of 97 trees (specimens) from around Solomon Islands (Table 5)¹. More than 200 trees were observed in detail, but many were not recorded, mainly because they were duplicates of fruit forms already collected or they were judged to be of no taxonomic interest. The bias towards collection in the Western Province (WP) and Temotu Province (TEM) reflects the importance and often intensive cultivation of nut trees (*Canarium* in particular) in those provinces.

In a significant number of cases it was impossible to collect all data, mainly because insufficient fruits were available at the time. However, data collection is still continuing.

The main characteristics of each specimen collected are given in Appendix 1.

Table 5. Number of specimen trees recorded in edible nut tree variety collection, Solomon Islands.

		_		Prov	vince			
Species	TEM	MAK	GC	CIP	MAL	ISA	WP	TOTAL
C. indicum		2	6	1	5	3	20	37
C. harveyi	33	1			1			35
C. salomonense					1		1	2
CANARIUM	33	3	6	1	7	3	21	74
T. catappa	2		1					3
T. kaernbachii		1					4	5
TERMINALIA	2	1	1	0	0	0	4	8
B. procera					3		2	5
B. edulis	2				2		2	6
B. novae-hiberniae	1	1			1		1	4
BARRINGTONIA	3	1	0	0	6	0	5	15
Total	38	5	7	1	13	3	30	97

4.2 Taxonomy

4.2.1 Canarium

All specimens collected belonged to *C. indicum* L., *C. harveyi* Seem. and *C. salomonense* Burtt. (Table 5, Appendix 1). In the vast majority of cases, species identification using stipules was not difficult.

See Sect. 4.3 for species distribution in Solomon Islands.

Despite a constant lookout, *C. vulgare* Leenh. was not found. A possible *C. vulgare* in Iriri village, Kolombangara, WP (BSIP2155), referred to by Whitmore (1966), was not seen because the tree was chopped down in c.1986. The owner of the tree stated that it had been an 'import' from PNG. Several others had been planted but were never found.

Selection for fruit characteristics in *Canarium* by local people was evident all over Solomon Islands, especially in MAL, WP and TEM. Generally, fruits were selected for size, ease of opening, kernel taste, oil content, and, in some cases, the taste of the flesh (mesocarp).

C. indicum

All specimens of *C. indicum* were identified as var. *indicum* (hereafter abbreviated to CANIND). Whitmore (1966) reports two distinct forms of CANIND differing in leaflet size, but no such forms could be distinguished among the trees in this collection. Although the NIS of specimens from the WP were normally distinguishable from other provinces (see section 4.6: Fruit morphology) no good diagnostic characteristics could be found in their floral or vegetative morphology.

Identification of male and female trees was only possible by close inspection of flowers. Stipules and leaflets were noticeably larger on juvenile trees.

C. salomonense

All *C. salomonense* specimens, plus many others which were observed but not collected, belonged to ssp. *salomonense* (CANSAL), with very little variation in vegetative, floral or fruit morphology. In contrast, Walker (1948) states that there are numerous CANSAL varieties, the nuts differing in appearance, ease of opening and kernel taste. This study found little perceptible variation in any of these characteristics, reflected by the low number of specimens collected.

The stipules of CANSAL proved to be a reliable taxonomic characteristic; distinctive from those of C. harveyi by being smaller (2–4 × 2–4 mm and 5–10 × 6–10 mm respectively), sub persistent, inserted further along the petiole (10–30 mm c.f. 2–10 mm for C. harveyi), and not on a flattened base (Plate 3).

Leaves of CANSAL were regularly found with three pairs of leaflets (c.f., Whitmore 1966), plus a single smaller terminal leaflet (see section 4.5.2). The underside of the leaflet blade was generally a lighter colour than the face.

C. harveyi

All but one of the *C. harveyi* specimens collected were identified as var. *nova-hebridiense* Leenh. on the basis of their fruit *shape*, although fruit size (undoubtedly due to cultivation) far exceeded that previously recorded for the variety (Leenhouts 1955, 1959).

Specimen STAR1, from East Makira, was identified as var. *sapidum* (Hems.) Leenh. because of its NIS shape (see Figure 9a; c.f. Figure 15k in Leenhouts 1955) and large tomentose flowers. The leaves of STAR1 carry up to six pairs of leaflets compared to the usual 2–4 for the species (Leenhouts 1959) and its kernels are edible. Interestingly, the vernacular for STAR1, 'Gatoga-A'Ngari', means a CANSAL × CANIND hybrid (the leaves from CANSAL, and the fruits from CANIND).




Plate 3: Stipules of: **A.** Canarium salomonense ssp. salomonense $(\times 0.9)$ **B.** C. harveyi var. nova-hebridiense $(\times 0.6)$

C. harveyi var. nova-hebridiense (CANHAR) was found to be polygamodioecious², not dioecious; no male-only flowered trees were found. Although many trees had predominantly male flowers, all were found to have some hermaphrodite³ flowers which later produced fruits.

Observations over time on five planted CANHAR trees at Tenaru Field Experimental Station (TFES) near DCRS (Figure 4) showed that individual trees were either:

Gynomonoecious:

Female plus hermaphrodite flowers; the ratio of female to hermaphrodite flowers differing between trees and over time on the same tree; female and hermaphrodite flowers often on the same inflorescence; hermaphrodite flowers generally appearing first (Figure 4, trees C and E);

Andromonecious:

Male plus hermaphrodite flowers; the ratio of male to hermaphrodite flowers differing between trees and over time on the same tree; male and hermaphrodite flowers often on the same inflorescence; hermaphrodite flowers generally appearing first (Figure 4, trees A, B and D);

No tree was found with male and female flowers. No evidence was found in the field to indicate that hermaphrodite flowers (from either mostly-male or mostly female trees) self fertilised. Isolated single planted trees were found with fruit on them suggesting that hermaphrodite flowers cross fertilise. It is not known whether a tree changes type over time; possibly all trees are hermaphrodite at first before separating in to the two types. The sex of CANHAR flowers could be distinguished relatively easily in the field by the following characteristics:

Male Ovary and stigma undeveloped/rudimental. Stamens 6; equal size.

Female Well developed stigma and ovaries. Stamens under-developed, smaller

than male, anthers thin, empty with no pollen (Plate 4a).

Hermaphrodite Well developed stigma, ovaries, stamens, anthers with (yellow) pollen (Plate 4b).

A full description of the hitherto inadequately described *C. harveyi* var. *nova-hebridiense* Leenh. from Solomon Islands, based on the specimens collected in this survey, is given in Appendix 2.

4.2.2 Terminalia

Only *T. catappa* L. and *T. kaernabachii* Warb. were collected (Table 5, Appendix 1). *T. impediens* Coode was not found.

T. catappa

In most places, very little intra species variation was found in T. catappa (TERCAT).

A population of plants with gynomonoecious (hermaphrodite and female flowers on the same plant/tree) and andromonoecious (hermaphrodite and male flowers on the same plant/tree) individuals/trees.

Male and female reproductive organs on the same flower.

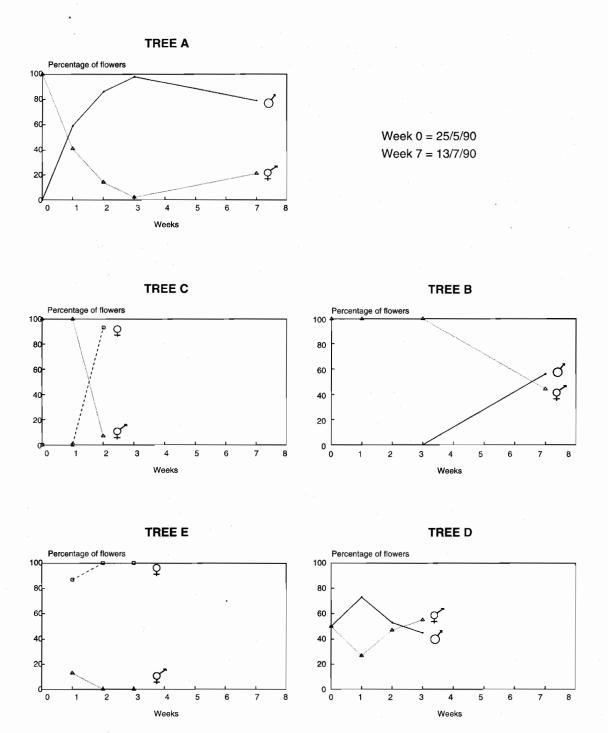


Figure 4: Floral biology of Canarium harveyi at Tenaru Field Experiment Station.





Plate 4: Flowers of *Canarium harveyi* var. *nova-hebridiense* (× 5).

A. Female

B. Hermaphrodite

From tree planted at Tenaru Field Experiment Station, Guadalcanal.

On the Reef Islands of Temotu Province, local people divide the species into two groups, based on the colour of the petiole which is either light red or, more normally, light grey. However, this classification system is confounded by the deciduous habit of the tree which periodically produces a red colouration in the leaves and petioles of both groups prior to leaf fall. Each group is further subdivided into fruit forms based on the colour of the corky endocarp which is either white or (anthocyanin) red.

Selection in TEM and other provinces has produced some large fruited forms.

T. kaernbachii

No intra species variation was found in the introduced, and still comparatively rare, *T. kaernbachii* (TERKAE) in Solomon Islands.

4.2.3 Barringtonia

Considerable difficulty was experienced classifying a number of the *Barringtonia* specimens collected.

Payens (1967, page 209, in particular) used a number of morphological features (taken from herbaria material and collectors field notes) to distinguish edible *Barringtonia* spp.:

CHARACTER	B. procera	B. edulis	B. novae-hiberniae
Pedicel length Calyx in bud Petiole length Fruit shape Fruit colour	sessile	pedicelled	pedicelled
	closed/open	closed	large apical pore
	sub-sessile	short	long
	8-gonous	ovoid	broad obovoid
	purple	green	green or purple

Early in the collection it was evident that Payens' taxonomic criteria were inadequate for determining many of the specimens collected; partly because Payens based his criteria on difficult to interpret continuous measurements, and partly because of the cultivation of all three *Barringtonia* species in Solomon Islands. The main problems faced were:

1. Pedicel length:

The distinction between pedicelled and sessile was difficult to judge in a number of specimens due to the tapering of the receptacle in to the pedicel.

2. Petiole length:

Similar to above, the leaf base tapering in to the petiole.

3. Calyx in bud:

The size (diameter) of the calyx apical pore ranged from less than 1 mm to over half the size of the bud, making it difficult to judge whether the calyx was closed or open. This character is also highly dependent on the time of observation—almost all specimens had a completely closed calyx very early in their development.

The difference in appearance between fresh *Barringtonia* fruits (and flowers) in the field, and dried material in herbaria, is also great and limits the usefulness (and validity?) of descriptions based largely on the latter.

Despite these difficulties, all specimens were eventually classified with a reasonable degree of confidence (Table 5, see also Appendix 1.2) as either *B. procera* (BARPRO), *B. novae-hiberniae* (BARNOV) or *B. edulis* (BAREDU) using mostly field taxonomic characteristics such as calyx in bud, leaf petiole and general tree form (Table 6). Identification using fruit characteristics alone was inaccurate and misleading, no doubt because of the selection and cultivation of fruits by local people.

 Table 6.
 Taxonomic characteristics of ENTC Barringtonia collection in Solomon Islands.

Ref	Species	Province		Leaf	(cm)		Petiole Length	Fruit Shape	Fruit Colour	Pedicel Length	Calyx in bud?	Commments
			Ler	ngth	Wi	dth	(cm)	Shape	Coloui	(mm)		
			Min	Max	Min	Max	` ,			` ,		
GIZO4	EDU	WP						broad ovoid	green			purple endocarp
NGAM1	EDU	TEM	45	55	16	19	1.0-2.0	obovoid	green	Sessile	closed	
NGAM2	EDU	TEM	45	55	15	20	1.0	obovoid	purple	2-3	closed	easy to open
PALA2	EDU	MAL	44	48	15	17	6.5	obovoid	purple	pedicelled?	apical pore 3–5 mm diam.	
UGUL1	EDU .	WP						cylindrical	purple			
WEIL2	EDU	MAL	38	58	15	23	3.5-5.0	ovoid	green	2–3	closed	purple endocarp
BARA4	NOV-HIB	WP						cylindrical	purple			
MALA1	NOV-HIB	TEM	20	30	7	8	3.0	ovoid-cylindrical	purple/grey	5	open	
MARA1	NOV-HIB	MAK	23	23	10	10	3.5	cylindrical	green	10	open	banana shaped
PALA4	NOV-HIB	MAL	25	35	10	15	7.0–10.0	cylindrical	green	3–5	open	·
LALE2	PRO	WP						obovoid	green			
MUND5	PRO	WP					Sess	ovoid	green	Sessile	closed	easy to open
PALA1	PRO	MAL	45	50	15	17	1.0	obovoid	green	2–3	apical pore 3-6mm diam.	dwarf tree
PALA3	PRO	MAL	60	60	24	24	Sess	ovoid	green	2–3	apical pore	purple endocarp
WEIL1	PRO	MAL	48	48	18	18	1.0-2.0	broad-obovoid	grey/purple	Sessile	closed	•

Evidence was also found of hybridisation among *Barringtonia* spp. A form known as 'Oliwea' on the Reef Islands (TEM) was reported to be a BARNOV × BARPRO sterile hybrid.

B. procera

Identification of BARPRO in the field was relatively easy. All trees had densely clustered, sessile, glossy, crinkled leaves and long thick fecund inflorescence.

Three cultivars were distinguishable based on fruit colouration (Table 7). A dwarf tree cultivar was collected only once (because of its unremarkable fruits), but was observed in a number of places.

B. novae-hiberniae

BARNOV is easily distinguishable from BARPRO in the field by its cupuliform calyx, on the bud (Plate 6b) and fruit (Plate 5b), and its long-petioled leaves (c.f., Plate 5a (i) with 5a (iv)).

Three cultivars were distinguishable based on fruit colour (Table 7), and, in the case of one striking specimen (MARA1), fruit length and shape (Plate 5b).

B. edulis

BAREDU is best distinguished from BARNOV in the field by its closed (or near closed) calyx in bud which ruptures to form 2–4 pseudo lobes with torn-fimbriate margins. However, differences between these two species are not always great. Both species have considerable intra-species variation and inter-species overlap in vegetative, floral and fruit characteristics.

Purple and green fruited cultivars of BAREDU were found (Table 7).

There are, without doubt, many more cultivars of edible Barringtonia spp. in Solomon Islands.

Table 7. Barringtonia cultivars in ENTC variety collection.

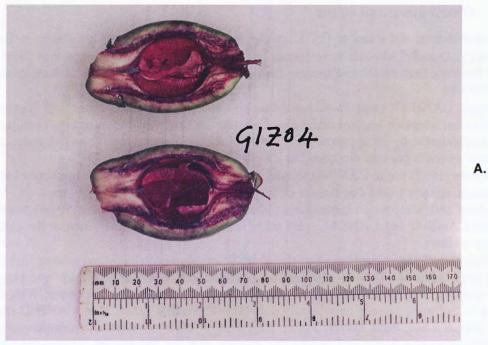
Species	Cultivar	Specimen Refs	See Plate
edulis	1. purple fruit 2. green fruit + purple endocarp	PALA2/UGUL1/NGAM2 WEIL2/GIZO4/NGAM1	5a(ii) 6a
novae-hiberniae	 purple fruit green fruit green fruit + long fruit 	BARA4/MALA1 PALA4 MARA1	6b 5a(iv) 5b
procera	 purple/grey fruit green fruit green fruit + purple endocarp + large leaf green fruit + dwarf tree 	WEIL1 LALE2/MUND5 PALA3 PALA1	2b 5a(iii) 5a(i)






Plate 5: A. i) Barringtonia procera (PALA1) (× 0.15); ii) B. edulis (PALA2), iii) B. procera (PALA3); iv) B. novae-hiberniae (PALA4).

B. B. novae-hiberniae (× 0.66).





В.

Plate 6: A. Barringtonia procera (× 0.52) B. B. novae-hiberniae (× 0.23)

4.3 Distribution and status

The distribution and status of ENTC species within Solomon Islands are shown in Table 8.

CANIND and CANSAL were found throughout Solomon Islands except in TEM where they have not been cultivated because their fruits are regarded as inferior to those of the local CANHAR⁴.

Single CANHAR (var. *Nova-hebridiense*) were found planted outside of Temotu, but widespread adoption has not taken place (despite its fruit size) because non-Temotu people are disappointed by its apparent slow growth, susceptibility to insects and disease, and low number of fruits per tree compared to CANIND.

Walker (1962) found CANIND to rarely account for more than 5% of total crop volume in Solomon Islands forest (maximum of 24% in Heho, Malaita). In some areas (N. Malaita, Rendova and Marovo, in particular), plantings of over 2 ha (at about 50–80 trees/ha) of mixed CANIND and CANSAL (plus other species) were observed; often at the site of old inland villages.

Whitmore (1966) never found wild CANIND in Solomon Islands, suggesting that all trees had been planted. This is difficult to confirm. CANIND was found 'growing wild' (according to locals) in a number of sparsely populated places (e.g., Tetapare, WP), but few areas in Solomon Islands have totally undisturbed primary forest. Two CANIND (SALA 1 and SALA 2 see Plate 8biv/v, Figure 8d), from a relatively isolated mountainous area of Guadalcanal, had fruits well below the average size for the species, suggesting that they perhaps represent uncultivated wild types. However, altitude is also likely to affect fruit size.

In contrast, CANSAL is generally considered to grow wild in more remote areas as their smaller fruits are more easily swallowed and dispersed by frugivorous birds.

Typically, villages in Solomon Islands are set among planted coconuts with CANIND plus CANSAL occupying the surrounding hills (Plate 7a).

TERCAT is very common in all coastal areas of Solomon Islands, but is rare inland. Only single planted TERKAE were found, mostly in garden (or old garden) sites. However, the nuts are highly esteemed by local people and the trees adoption, eastwards out of PNG (where it originates [Coode 1978]), is increasing, but has yet to reach TEM.


All three species of *Barringtonia* were found in all provinces, usually in or around villages where they were frequently cultivated by seed, and, in some areas, cutting. BARNOV was also found growing 'wild' in inland areas, usually secondary forest.

4.4 Vernaculars

A list of vernaculars (local names) for the species studied is given in Table 9. There being 99 languages in Solomon Islands, the list is far from complete. Where possible the names have been recorded in the language area, not — as so often happens — from migrants in Honiara; a practice which experience suggests is fraught with errors. Spelling is inevitably variable in what are predominantly spoken languages, but often this makes very little difference to phonetics.

⁴ The Solomon Islands forest inventory found CANSAL in Temotu province (Solomon Islands Government, 1992–1993).





A.

Plate 7: A. Ugele village, Rendova, Western Province. Note: Canarium indicum and C. salomonense immediately behind coconuts. 1988. B. C. harveyi var. nova-hebridiense (LONE1), Neo Is, Santa Cruz. Oct 1988. Note: loss of leaves.

B.

Table 8. Distribution and status of ENTC within Solomon Islands.

Casaisa

Species				Province			
	TEM	MAK	GC	CIP	MAL	ISA	WP
CANIND	Co/Cu	Co/W+Cu	Co/Cu+W	Co/Cu+W	Co/Cu+W	Co/Cu+W	Co/Cu+W
CANHAR ²		U/Cu	R	R	R	R	R
CANSAL		Co/W+Cu?	Co/W	Co/W	Co/W+Cu	Co/W	Co/W+Cu?
TERCAT	Co/Cu	Co	Co	Co	Co	Co	Co
TERKAE		U	R	?	R	R	U
BARPRO	Co/Cu	Co/Cu	Co/Cu	Co/Cu	Co/Cu	Co/Cu	Co/Cu
BAREDU	Co/Cu	Co/Cu	Co/Cu	Co/Cu	Co/Cu	Co/Cu	Co/Cu
BARNOV	Co/Cu+W	Co/W+Cu	Co/W+Cu	?	Co/W+Cu	Co/W	Co/W+Cu
Notes: 1. Code Co U R Cu W W+Cu ?	Meaning Common Uncommon Rare Cultivated Wild Unclear	Individual tree Selection of s near village si Trees propaga	lically, often or es only, usually superior vars. ites ated without se with some cu	by local peop	le over time, u	ly in higher mo	ars. are located are remote forest

D.....

Often a single name is given for all species within a genus, but specific names are shown when they are clear and unambiguous.

The list does little justice to the precision of some languages in describing varieties. For example in Aiyawo (the language spoken in the Reef Islands of TEM) informants were able to name 14 fruit forms of CANHAR according to fruit shape, size and colour.

The borrowing of names, and the relationships between provinces is striking and undoubtedly reflects past inter-tribal links through trade and warfare.

It is worth noting here that many of the specimens in Honiara herbarium (BSIP) labelled with the Kwar'ae vernacular 'Mala'adoa' have been (incorrectly) determined as CANSAL⁵. While 'Mala'adoa' (= 'like adoa') evidently refers to a number of species (CANHAR and *C. vitiense* in particular) and other genera within Burseraceae (*Haplolobus* and *Garuga*), the vernacular 'Adoa' is **specific** to CANSAL. Local people, and especially Kwar'ae plant namers, never have any difficulty distinguishing the fruits of CANSAL from other trees because of their importance as a food crop.

Most vernaculars for edible *Barringtonia* in Solomon Islands describe fruit characteristics only. BARPRO (domestic/village cut nut) is normally differentiated from BARNOV (wild/bush cut nut).

BAREDU is mostly grouped with BARNOV (possible because of its petioled leaves) but is sometimes assigned a specific name.

BAREDU in South Malaita is referred to as 'Aitapi roma' (cut nut-fish poison) reflecting its dual use as a food and fish poison extracted from the bark (similar to the seed of *B. asiatica*).

⁵ A full list of plant determinations made by the author at various herbaria around the world is given in Appendix 3.

Table 9. Vernacular names of edible nut tree crops in Solomon Islands.

					S	pecies				
Prov	Island	Language	Canind	Canhar ¹	Cansal	Baredu	Barproc	Barnov	Tercat	Terkae
ALL	Solomon Islands	Pidgin	ngali	Santa Cruz ngali	Wild/Bush ngali	Cutnut	Cutnut	Wild/Bush Cutnut	Alite	Bush Alite
CIP GC GC	Florida Guadalcanal Guadalcanal	Gela Birao Tadhimboko	Nali ngali Sela		ngali Gadoga		Mega	Mega	Tahile	
ISA ISA ISA MAK MAK	Isabel Isabel N.Isabel E.Makira Santa Ana	Maringe Mbughotu Kia Kahau	Sitha ngali Kabala A'Ngari Angari		Khajoga Gajoga Finua Gatoga Gatoga		Fala Mega Nofe Hara (Mora) Fara	Fala mata	Naklise Talihe Titilehe Arete/Oko Arite	Talihe
MAK MAL MAL MAL	W.Makira N.Malaita N.Maliata S.Malaita	Arosi To'oabaita Kwar'a e Are Are	Ngari ngali ngali ngali	see note 2	Adoa Afisu Andoa Aiwasi	Aitapi roma	Aitabi Kenu Fala/Hala Aitapi	Aitabi Fala kwasi	Arite Alita Alita	Arite aba Alita fasia Alita fasia
MAL TEM TEM WP	S.Malaita Nendo Reef Is. Choiseul	Sa'a Graciosa Bay Ayiwo Mbambatana	ngali	Nolepo Nyinga	Arau	7 map Toma	Nuva Nuwa Vele	Nuwa (ola) Vele Pipizi	Alite Namba Nyingaa Talike	
WP	E.New Georgia	Marovo	Ngoete		Maria		Tinge	VOIC 1 IPIZI	Talise/Piru	Talise Manavasa
WP	Ranongga	Lungga	Ngari		Eni		Rupe		Talise	Talise Tangasa
WP WP WP	Rendova Shortlands Simbo	Hanasu	Veo Kaii Ngari		Yitofo Kamale Nemba		Sioko Kinu (Huala)		Saori Tatalise	Rhise Saoringale
WP WP	Simbo Vella W.New Georgia	Kusage Mbilua Roviana	Ngari Mbama Okete		Pati Tovinia		Rupe Tinge		Talivale Tatalise	Maku Taliva Tatalise hogolo

Source: Authors field notes; and Henderson and Hancock (1988).

Notes:

^{1.} var. nova-hebridiense.

^{2.} vars. of CANHAR other than var. nova-hebridiense are known as 'Mala'andoa'.

4.5 Tree data

4.5.1 Form

Canarium

The average height of CANIND and CANSAL trees in the ENTC variety collection was 20 m, some 7 m taller than CANHAR (Table 10). CANIND and CANSAL commonly have flying buttresses and long straight boles up to 15 m tall. CANIND, in particular, has massive spreading limbs. In contrast, CANHAR rarely produces substantial buttresses and is generally less massively limbed than CANIND.

The three species are easily distinguishable by their crown alone; the high number of leaflets per leaf of CANIND and their individual size (see below), gives its crown a fuller and denser appearance to that of CANSAL and CANHAR. The latter species periodically appears even less dense because of leaf fall during fruit maturity (Plate 7b).

As the age of specimen trees was only estimated by their respective owners, the figures can not be verified. However, in view of the importance attached to ngali nut trees by local people (for example, in many cases the trees were planted to commemorate the death of a relative), the figures collected, at least for trees less than 50 years old, can be treated with some confidence. Figure 5 shows that both tree height and diameter at breast height (dbh) could be associated with estimated age for CANIND and CANHAR. Chaplin (1988) found the dominant height of 5-year-old CANIND (planted at 5×3 m) to be 14 m.

Canarium trees are periodically damaged by cyclones and are sometimes pruned by local people in Solomon Islands. This affects the crown width of trees, so these figures again should be treated with caution. Where undamaged mature unpruned trees were observed, it was clear that all three species were capable of producing wide canopies in excess of 15 m diameter depending on spacing, site and soils.

A number of stunted *Canarium* trees were observed in waterlogged sites; all three species evidently preferring well-drained soils.

Local people maintain that CANSAL are shade tolerant compared to CANIND, which they consider to be more domesticated, and so require greater site clearance and light during establishment.

A large minority of CANIND and CANSAL trees in Solomon Islands have been damaged by cyclones. In some areas, such as S. Malaita and E. Makira, local people reported that more than half the trees had been damaged recently. They added that this was probably because most of the existing trees were very old (relatively few trees have been planted in the past 50 years). Younger trees, on the other hand, appear to be able to withstand strong winds better; their strong tap roots apparently resisting uprooting. As a result, younger trees are frequently seen with their canopy snapped clean off at the top of the bole. In time, side shoots appear leading to a bificated trunk, again a common sight.

Because of their size and long straight bole, *Canarium* are frequently planted in association with 'living ladder' shade-tolerant companion trees (with low lateral branches such as *Terminalia* spp.) to facilitate easy climbing.

Barringtonia

All three species of *Barringtonia* can grow quite large if allowed to, which they seldom are because of their usual proximity to village houses or because of shading by neighbouring

trees when found in the bush. BARNOV, known as the wild cutnut in Solomon Islands, is said to be more shade-tolerant than the domesticated village-based BARPRO and BAREDU.

Terminalia

Both species have the characteristic *Terminalia* pagoda-like lateral branching and deciduous leaf fall, 2 to 3 times per year in Solomon Islands.

Mature TERCAT are stout, broad trees with a short (often twisted) easily climbed bole and large open canopy.

TERKAE are more slender and thinner branched trees. In Solomon Islands, the canopy is rarely seen with a full set of leaves.

Table 10. Tree height, dbh and canopy width of ENTC variety collection¹.

	Heigh	nt (m)	DBH	(cm)	Canopy width (m)	
Species	max.	av.	max.	av.	max.	av.
CANIND	30	21	159	91	17	11
CANHAR	22	14	99	63	18	11
CANSAL	22	20	64	55	12	7
TERCAT	17	14	105	77	12	12
TERKAE	10	10	40	34	10	8
BARPRO	10	8	32	22	7	6
BAREDU	10	8	45	26	9	6
BARNOV	10	8	95	39	12	6

Notes:

All non-diseased trees over 10 years old.

4.5.2 Leaves

The following leaf descriptions are taken from fresh material.

Canarium

C. indicum var. indicum

Imparipinnate; 6–8 pairs of leaflets, plus one terminal. Petiole about 8 cm, seldom carrying the stipule; petiolules 2–4 cm. Leaflets oblong-elliptic (sometimes ovate or obovate) $16-35 \times 5-13$ cm (leaflets of juvenile often much larger), coriaceous; margin entire (often sinuate-undulate in young and older leaves); base obtuse (often with unequal sides); apex (sub) acuminate (acumen about 2 cm, recurved); nerves 8–12 pairs.

C. salomonense ssp. salomonense

Imparipinnate; 2–3 pairs of leaflets, plus one terminal. Petiole 6–8 cm, bearing the stipules 1–3 cm from base; petiolules about 2 cm. Leaflets ovate-elliptic $13-15 \times 7-8$ cm; margin entire; base sub-cordate; apex blunt acuminate; nerves 8–10 pairs.

Figure 5.1: Age vs Tree height

Canarium indicum

Figure 5.2: Age vs Tree height Canarium harveyi var. nova-hebridiense

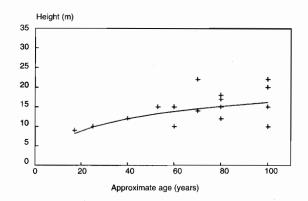


Figure 5.3: Age vs dbh Canarium indicum

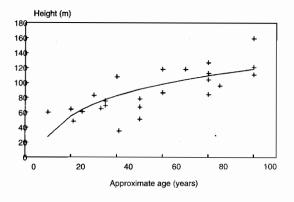


Figure 5.4: Age vs dbh Canarium har veyi var. nova-hebridiense

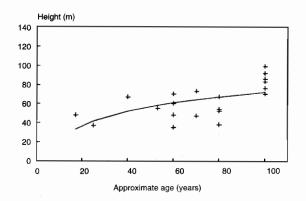


Figure 5: Tree age (owners estimate) vs height/dbh in ENTC variety collection (all non-diseased trees).

C. harveyi var. nova-hebridiense

Imparipinate; 3 (2–4) pairs of leaflets (base pair often reduced), plus one terminal. Petiole 6-10 cm flattened at base, carrying stipules 0.2-1 cm from base. If stipules missing (common) twin raised scars; petiolules 1-3 cm. Leaflets ovate-lanceolate (sometimes elliptic) $10-30 \times 5-15$ cm, subcaducous at fruit maturity (Plate 7b); margin entire-undulate; base sub-cordate (sometimes with unequal sides); apex (sub) acuminate (acumen 1.5-2 cm recurved); nerves 8-13 pairs.

Terminalia

T. catappa

Deciduous. Terminal bunches. Petiole 0.5-1.0 cm. Leaves obovate $15-30 \times 10-18$ cm, light green turning red before falling; margin entire; base subcordate; apex obtuse; nerves 7-10 pairs.

T. kaernbachii

Deciduous. Terminal bunches. Petiole 1-2 cm. Leaves obovate $15-30 \times 10-18$ cm, thick leathery, indumentum on underside, dark green turning blotchy red then red before falling; margin entire; base cuneate; apex obtuse-cuspidate.

Barringtonia

B. procera

Terminal bunches. Petiole 0–1(2?) cm, flattened at base, 12–20 mm diam.; Leaves obovate-oblanceolate (oblong) 45– $50(60) \times 15$ –18(24) cm, coriaceous, dark green; margin entire, crenulate towards apex; base attenuate; apex acute-acuminate; nerves 10–15 pairs, not reaching the margin, prominent especially on underside; lamina crinkled, undulate.

B. edulis

Terminal bunches of 10-15 leaves. Petiole 3.5-6.5 cm, 8-10 mm diameter; Leaves obovate-oblanceolate (elliptic) $38-58 \times 15-23$ cm, coriaceous; margin entire; base attenuate; apex cupsidate; nerves 15-18 pairs; lamina flat.

B. novae-hiberniae

Scattered. Petiole 3–10 cm; Leaves elliptic-obovate — oblanceolate $20-35 \times 7-15$ cm; margin entire; base cuneate; apex acuminate; nerves 10-13 pairs, not reaching the margin; lamina flat.

4.5.3 Fruiting period/frequency

Canarium

CANIND and CANSAL generally flower shortly after fruit fall towards the end of the year at the beginning of the wet season. Fruits take 5–8 months to mature, indicated by their skins turning green to black.

According to their owners, the fruits on CANSAL trees mature from June onwards (Figure 6), about 1–2 months before the majority of CANIND.

CANIND trees in the Western province fruit a little earlier than those in provinces further east.

Fruit production of CANIND and CANSAL reaches its peak during August and September. Consequently, in the 1990 commercial purchase of nuts from smallholders supply peaked during October (Evans 1991c).

The majority of CANHAR trees in Temotu province fruit later in the year, from October onwards. Depending on seasonal fluctuations in weather (especially the length and intensity of the wet and dry periods) up to a quarter of the trees either fruit earlier in the year during a 'mini-season' or produce fruit twice a year. Flowering takes place after fruit fall at the end of the year.

BUAL1, a CANIND from Isabel province, was reported and observed to regularly fruit from March onwards, 3–4 months before neighbouring trees. The tree had been top lopped about 3 years before which may have affected its phenology. A number of owners reported that ngali nut trees respond to pruning by vigorous regrowth and unseasonable flowering. Similarly, Chaplin (1985) observed the same vigorous regrowth on coppiced CANIND trees.

Such a response to pruning may have important economic and silvicultural benefits for future plantations by minimising the recovery period of cyclone damaged trees and lengthening the period of supply.

Barringtonia

All 3 species of *Barringtonia* in the ENTC variety collection were recorded as fruiting 2 to 3 times per year; the quantity and time of fruiting depending on the condition of the tree and seasonal fluctuations in weather, but with no apparent inter-species pattern.

Terminalia

TERCAT fruits sporadically throughout the year in Solomon Islands. TERKAE fruits between June and September.

4.6 Fruit morphology

4.6.1 Canarium

The size, shape and the weight of fruits, nuts-in-shell (NIS) and kernels-in-testa (KIT) of the three *Canarium* species collected differed considerably (Table 11, Figure 7, Plate 8a).

The fruits, NIS and KIT of CANHAR were larger, heavier and had a higher K:N ratio than those of CANIND and CANSAL.

Although the NIS of CANSAL was smaller and lighter than CANIND, its average K:N ratio was higher.

The average KIT weight of CANHAR was almost double that of CANIND and 4 times that of CANSAL.

On a fresh weight basis (an altogether much more unreliable statistic because of variations in moisture content) KIT weight was on average 9, 10 and 14% of fruit weight for CANIND, CANSAL and CANHAR respectively (Appendix 4).

The fruits from several trees were collected in 1988 and 1989 in order to compare NIS characteristics over time. Differences, particularly in NIS cross section shape (but not in size), were minimal. A statistical analysis was not possible, however, because of the need to preserve seed for planting.

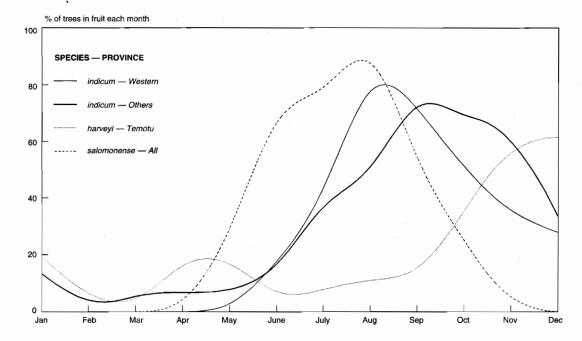


Figure 6: Fruiting period of *Canarium* spp. in Solomon Islands. Data taken from ENTC variety collection; owners estimates.

C. indicum

Intra-specific variation was greatest in CANIND. NIS length (I) ranged from 28 to 62 mm, width (w) 20–35 mm, circumference(c) 65–110 mm and weight from 8–20 g (Table 11). The cross-section shape of NIS ranged from almost round to 6-sided (Figure 8, Plate 8b). The sterile cells of some specimens were almost completely reduced, while in others they were the same size as that of the fertile seed cell. Shell thickness ranged from 2–5 mm (Table 12, see also below).

The NIS of CANIND from the Western province in general, and those from Marovo (E. New Georgia) in particular, were larger and heavier, and had a higher K:N ratio than those from other provinces (Table 11; compare column 1 (Other Provinces) of Plate 8b with column 2 [Western province]).

Two of the specimens collected from the mountains of Guadalcanal (alt. about600 m), SALA1 and SALA2 (Figure 8d, Plate 8b(iv/v)), were very small ($28 \times 22 \times 70$ mm $[1 \times w \times c]$ and $41 \times 21 \times 65$ mm respectively) and may represent uncultivated forms, but supposed 'wild' CANIND forms from western PNG are allegedly much larger (Leenhouts pers. comm.).

The fruit characteristics of two CANIND specimens were of special interest:

NUAT1 has a mesocarp that cracks and falls away from the NIS after fruit fall (Plate 9a). Normally the mesocarp sticks to the shell before rotting away.

SANG1 has a very thin shell (1.9 mm c.f. av. of 3.7 mm) resulting in the NIS being very easy to open (even with conventional hand-held jaw nut crackers) and a high K:N ratio (26%) (Figure 8b, Plate 8b xiii). Unlike all other *Canarium* specimens collected, the fresh NIS float in water.

C. harveyi

Generally, intra-specific variation in the fruit morphology of CANHAR was less than that of CANIND. NIS length for CANHAR ranged from 45–80 mm, width 25–40 mm, circumference 65–110 mm and weight from 12–21 g (Table 11).

The cross-sectional shape of most NIS was 2 or 3-sided with rounded edges and a total (or near total) reduction in the sterile cells (Figure 9). Conspicuous longitudinal ribbing was evident on a number of specimens (Plate 9b). Shell thickness ranged from 3–4 mm (Table 12).

Two specimens were of special interest:

- BAUN1 informants reported that the majority of fruits from this tree (the only one of its kind on the Reef Is.) contained 3 fertile seeds (Figure 9b, Plate 10a).
- NOPA1 all NIS were found to have a single seed made up of 2 cotyledons each with 5 lobes, compared to the normal 3-lobed cotyledons (Plate 10b).

C. salomonense

Very little variation in fruit morphology was observed in CANSAL (NIS: $30-37 \times 14-19 \times 50-58$ mm) (Table 11). The cross section of all CANSAL observed was ellipsoid, the sterile cells always strongly reduced (Figure 7e). Shell thickness averaged 3 mm (Table 12).

Table 11. Size and weight of Canarium fruits in ENTC collection.1

Species =		CAN	IND		CAN	HAR	CAN	ISAL	Cana	arium [—]
Province =	WP	Others	A	All	A	All .	A	All .	A	All .
	Av.	Av.	Av.	Max.	Av.	Max.	Av.	Max.	Av.	Max.
Size analysis (mm)	_	***************************************								_
Fruit										
Length	60	53	56	75	66	90	n.a.²	n.a.	62	90
Width	36	35	36	45	40	52	n.a.	n.a.	38	52
Circumference	123	109	113	150	112	140	n.a.	n.a.	112	150
Nut-In-Shell										
Length	49	44	47	62	61	80	35	37	52	80
Width	28	26	27	35	33	40	19	19	29	40
Circumference	84	79	82	110	84	110	54	58	82	110
Kernel-In-Testa										
Length	37	34	35	45	42	55	25	25	38	55
Width	20	16	18	23	25	30	13	14	21	30
Circumference	50	43	46	60	60	72	37.5	40	52	72
Weight analysis (g)										
Fresh fruit	34.8	31.2	33.2	40.0	41.2	55.0	12.5	16.0	38.3	55.0
NIS ³	13.6	10.6	12.4	20.0	15.4	20.9	4.8	5.5	13.3	20.9
Dry KIT ⁴	2.3	1.5	2.0	4.0	3.9	5.7	0.9	0.9	2.7	5.7
Testa	n.a.	n.a.	0.2	n.a.	n.a.	n.a.	n.a.	n.a.	n.a.	n.a.
K:N ratio (%)	18	14	16	27	24	32	18.5	21	20	32

Notes:

Table 12. Shell thickness of Canarium in Solomon Islands.

	Shell thickness (mm) ¹							
Species	Province	Min.	Max.	Av.				
C. indicum	WP	1.9	4.9	3.4				
	Others	4.1	4.6	4.3				
	All	1.9	4.9	3.7				
C. harveyi ²	All	2.8	4.0	3.4				
C. salomonense	All	2.5	3.6	3.4				
All	All	1.9	4.9	3.5				

Notes:

^{1.} Figures are an average of more than 20 trees \times minimum of 5 fruits for CANIND plus CANHAR, and 5 trees \times 5 fruits for CANSAL.

^{2.} not available

^{3. &}lt; 5.0% m.c.

^{4. &}lt; 1.0% m.c.

^{1.} Measured at centre of lid.

^{2.} Var. nova-hebridiense.



Column 1 Column 2

B.

 $(\times 0.6)$

Plate 8: Canarium spp. nut-in-shell shapes.

- A. i) C. harveyi var. nova-hebridiense (MALA2),
 - ii) C. indicum var. indicum (PENJ1),
 - iii) C. salomonense ssp. salomonense (LOKU2)
- B. C. indicum var. indicum

Column 1: (i–vii pairs of NIS plus cross section): Western Province Column 2: (viii–xiv pairs of NIS plus cross section): Other Provinces (x 0.4)





Plate 9: A. Canarium indicum var. indicum (× 0.67) **B.** C. harveyi var. nova-hebridiense (× 0.35)

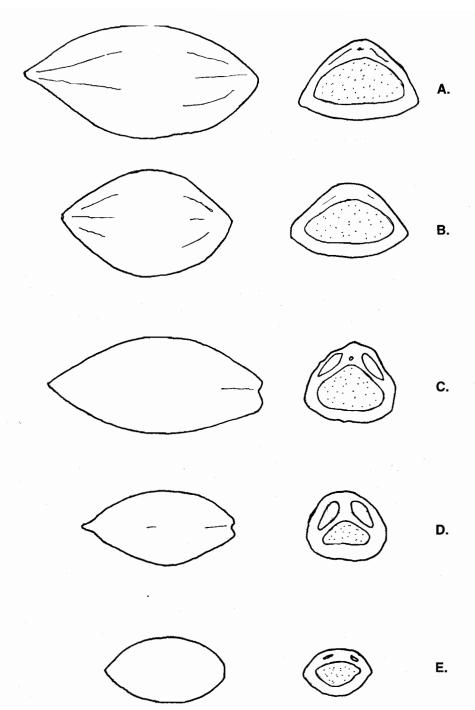


Figure 7: Canarium spp. nuts-in-shell shapes (× 0.9).

A. and B. Canarium harveyi var. nova-hebridiense (MALA2 and LONE1);

C. and D. C. indicum var. indicum (SIMB1 and FOON2);

E. C. salomonense ssp. salomonense (LOKU2).

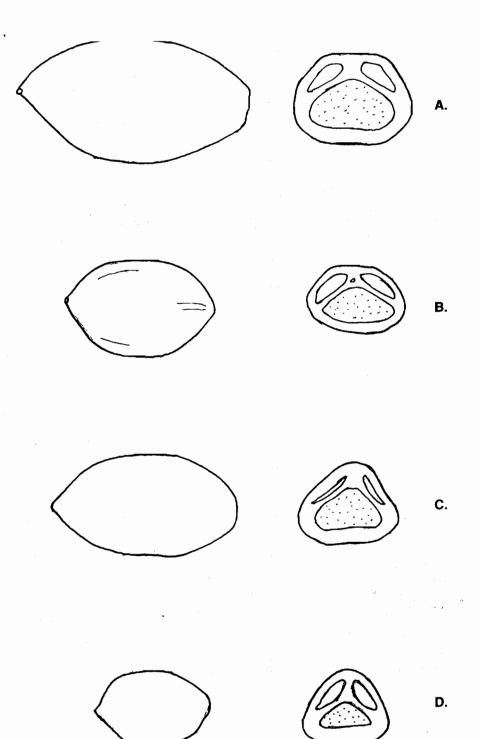


Figure 8: Canarium indicum var. indicum nuts-in-shell shapes (× 1)
A. ZAIR2, B. SANG1, C. GIZO1, D. SALA1





Plate 10: A. (× 0.7) + B. (× 0.46) Canarium harveyi var. nova-hebridiense

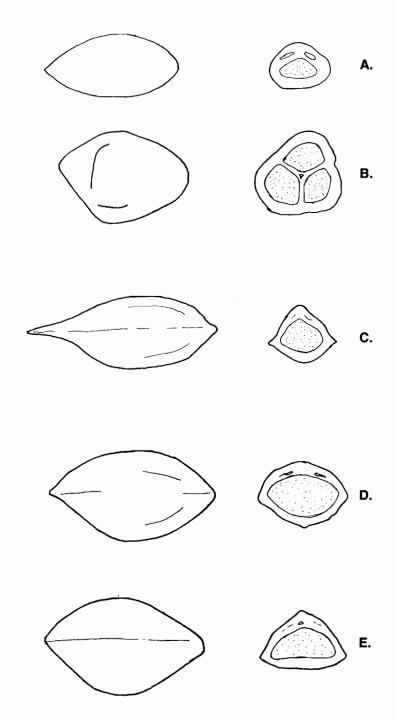


Figure 9: Canarium harveyi nut-in-shell shapes (× 0.7)
A. var. sapidum (STAR1) B.-E. var. nova-hebridiense
(B. BAUN1, C. LATO2, D. NEOV1, E. MALO1)

Ease of opening the nut-in-shell

Five morphological features may be responsible for a nut-in-shell (NIS) being easy to open:

- 1. Size. Bigger NIS are easier to hold without damaging the fingers.
- 2. The shape, particularly cross section, of the NIS may affect its structural strength and hence its resistance to a blow on the side (generally used for CANHAR) or micropyle apex (generally used for CANIND).
- 3. Shell thickness, especially at the edges of the lid.
- 4. Orientation and size of cells along the edges of the outer endocarp/shell (Juliano 1936).
- 5. The extension of the inner shell in to the outer shell. This forms a hairline crack along the outer boundary of the lid (Figure 10).

A number of *Canarium* specimens were described by local people as having easy to open shells. In the majority of cases, this was found to be true, but an objective cross assessment proved difficult as it was not possible to compare all NIS at the same time.

Close inspection of the shells of easy-to-open specimens did not reveal any clear common inter- or intra-species morphological characteristics.

CANHAR are generally easier to open than CANIND or CANSAL; an observation confirmed by the higher cracking rates achieved during commercial processing (Evans 1991c).

CANHAR are usually opened by a blow to the side. One reason for this is the acute angles of the 2-sided cross section of CANHAR, which is weaker than the less acute angles formed from the generally 3 or 6-sided round shape of CANIND (c.f., Figures 7 a/b with 7 c/d). It is also easier to hold CANHAR on their side without damaging the fingers because of their greater width (Table 11).

CANSAL are generally opened by standing the NIS hilum end down and hitting the micropyle end. This is not because they are easier to open this way, it is simply a way of preserving the fingers by holding on to the longest axis; children with small fingers often strike CANSAL on their side to open them.

The average shell thickness of CANHAR was slightly less than CANIND (Table 12), but a number of individual specimens of CANIND from the WP (e.g., SANG1 and BANI1) had shell thicknesses nearly 1 mm less than the minimum found in CANHAR, making them very easy to crack.

In general, CANIND from the WP had shells 20% (approximately 1 mm) thinner than those from other provinces (Table 12, Plate 8b), making them noticeably easier to crack.

Correlation analysis

Correlations existed between *Canarium* nut-in-shell length/width/circumference/size and nut-in-shell/kernel-in-testa weight for CANIND and CANHAR (Table 13). No correlation was found between any of the nut-in-shell characters and K:N ratio.

Analysis of a far greater number of nuts from the 1990 commercial supply showed similar results.

Nut-in-shell weight was the most suitable and easily measured nut-in-shell characteristic for predicting kernel-in-testa weight. If weight cannot be measured, NIS circumference is the next most accurate predictor. In similar work, Coronel and Zuno (1980a) found fruit diameter to be the most reliable indicator of kernel weight for Pili nuts (*Canarium ovatum*) in the Philippines, but, as with ngali nuts, K:N ratio could not be predicted using physical characteristics.

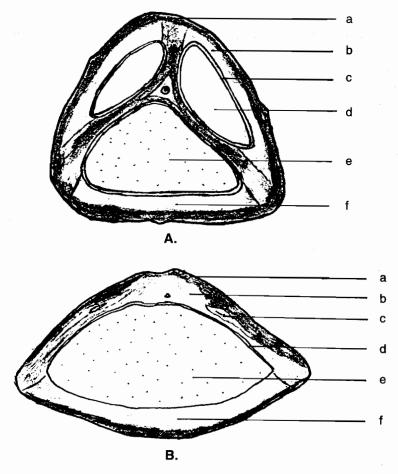


Figure 10: Cross section of Canarium spp. nut-in-shell.

A. Canarium indicum var. indicum (ZAIR1) (× 1.7)

B. C. harveyi var. nova-hebridiense (LONE1) (× 2.3)

a) outer endocarp/shell, b) inner endocarp, c) cell wall + testa, d) sterile cell, e) kernel/seed, f) lid/valve.

Kernel oil analysis

The average oil content of *Canarium* kernels was 74%, of which 48% was saturated fat (Table 14). The types of fatty acids found are similar to that of palm oil, but with higher levels of stearic and linoleic acids. The low level of linolenic acid should provide good resistance to oxidative rancidity (Harris pers. comm.).

The composition of fatty acids between species was similar, except for levels of oleic and linoleic acid. The lower level of linoleic acid in CANIND and CANSAL should result in better keeping qualities and resistance to the development of off-flavours in kernels during storage (Hammonds pers. comm.).

A greater discussion on the composition and potential uses of *Canarium* kernel oil is given in Evans (1991b).

Table 13. Correlation coefficients of Canarium nuts.

Origin of nuts/character	Sample correlat	ion coefficient (r)
	C. indicum	C. harveyi
Samples from variety collection		
NIS¹length × NIS weight	.39**	.54**
× KIT ² weight	.44**	.53**
× K:N ³ ratio	N.S. ⁴	N.S.
NIS width × NIS weight	.60**	.54**
× KIT weight	.46**	.60**
× K:N ratio	N.S.	N.S.
NIS circum × NIS weight	.72**	.73**
× KIT weight	.47**	.63**
× K:N ratio	N.S.	N.S.
NIS size ⁵ × NIS weight	.69**	.75**
× KIT weight	.51**	.66**
× K:N ratio	N.S.	N.S.
NIS weight × KIT weight	.67**	.80**
× K:N ratio	N.S.	N.S.
Samples from 1990 commercial harvest		
NIS weight \times KIT weight	.80**	
× K:N ratio	N.S.	N.S.

Notes:

- 3. Kernel/Nut ratio; proportion of NIS that is KIT
- 4. Not significant at the 5% level
- 5. NIS size = NIS length + NIS width + NIS circumference

Table 14. Kernel oil analysis of Canarium spp.

Test	-	C. harveyi (%)	C. indicum (%)	C. salomonense (%)
Total oil content ¹		73.6	74.9	73.6
Free fatty acid content		0.1	0.2	
Fatty acid composition				
Lauric	(C12:0)		0.4	
Myristic	(C14:0)	0.1	0.2	
Palmitic	(C16:0)	36.6	34.3	34.9
Palmitoleic	(C16:1)	0.7	0.4	
Heptadecanoic	(C17:0)	0.1	0.2	
Stearic	(C18:0)	10.7	13.4	12.6
Oleic	(C18:1)	26.3	37.5	41.6
Linoleic	(C18:2)	24.5	13.5	10.3
Linolenic	(C18:3)	0.3	0.3	0.4
Arachidic	(C20:0)	0.3	0.3	0.2
Eicosenoic	(C20:1)	0.1	0.1	
Behenic	(C22:0)	0.1		
Satura ted		47.9	48.5	47.7
Monounsaturated		27.2	37.8	41.6
Polyunsaturated		24.8	13.7	10.7

Notes:

^{**} Significant at the 1% level.

^{1.} Nut-in-Shell

^{2.} Kernel-in-Testa

^{1.} Average of 10 varieties for C. harveyi and C. indicum one sample for C. salomonense

4.6.2 Terminalia

The average and maximum size of TERCAT and TERKAE fruits collected are given in Table 15. The fruits and kernels of TERKAE are generally bigger (especially broader) than those of TERCAT. Chaplin (1985) found the fruits and kernels of TERKAE to be nearly 10 times the weight of TERCAT.

A number of large fruited TERCAT forms (a result of selection) were observed on the Reef Islands, TEM.

A detailed analysis of TERKAE and TERCAT kernel oil is given by Clark et al. (1951).

Table 15. Size of Terminalia fruits in ENTC collection.

Species =	TEF	RCAT	TEF	RKAE	Terminalia		
	Av.	Max.	Av.	Max.	Av.	Max.	
Size analysis (mm)							
Fruit							
length	85	90	78	90	80	90	
width	53	55	55	60	54	60	
circumference	135	140	170	190	153	190	
Kernel-in-testa							
length	45	50		50	45	50	
width	15	15	21	24	19	24	
circumference	43	45	n.a.	n.a.	43	45	

4.6.3 Barringtonia

BAREDU and BARNOV fruits were longer and heavier than BARPRO but the three species had near the same KIT weights giving BARPRO a much greater K:N ratio (Table 16). BARPRO fruits appear rounded and broad (fruit circumference $> 2 \times$ length) compared to the elongated (length nearly $2 \times$ fruit width) cylindrical shape of BAREDU and BARNOV.

BARNOV fruits are often distinguishable by the presence of four hooked appendages at the base of the fruit (the hooks are part of the endocarp, but sometimes the swollen mesocarp masks them) and a persistent tapering pedicel (BAREDU and BARPRO have sessile fruits).

Although fruit *shapes* differed significantly *within* species, it was not possible to group them satisfactorily because of variations in the moisture content and age of the fruits and a lack of opportunity to compare them simultaneously and objectively.

All species had cultivars with thin pericarps which local people described as easy-to-open. Similarly, all three species had green and purple fruited cultivars (Table 7) and, in the case of BAREDU and BARPRO, a distinctive green fruited + purple (anthocyanin) endocarp form (Plate 6A).

Table 16. Size and weight of Barringtonia fruits in ENTC collection.

	BAF	REDU	BAF	BARNOV		RPRO	Barringtonia	
	Av.	Max.	Av.	Max.	Av.	Max.	Av.	Max.
Size analysis (mm)								
Fruit								
length	86	106	86	99	65	70	79	106
width	44	47	42	50	43	48	43	50
circumference	145	160	134	170	142	160	141	170
Kernel-in-Testa								
length	44	54	45	55	36	40	41	55
width	23	25	20	25	23	30	22	30
circumference	78	80	50	50	70	76	71	80
Weight analysis (g)								
Fruit	99.1	129.0	91.0	91.0	60.9	65.8	83.8	129.0
Kernel-in-Testa	5.0	8.6	3.7	3.8	5.5	6.8	5.1	8.6
K:N Ratio ¹	4.5	7.0	3.9	4.0	9.0	10.0	6.4	10.0

Notes:

1 Percentage weight of fruit that is KIT.

5. DISCUSSION

5.1 Taxonomy

5.1.1 Canarium

The confirmation that Santa Cruz ngali nut is not a localised cultivar of CANIND but rather a separate species and variety clears a long misunderstanding about its taxonomy in the literature.

In most of its vegetative, floral and fruiting characteristics, CANHAR is similar to CANSAL. The fruits, in particular, appear to be large cultivars of CANSAL. CANHAR may be a cultivated race (or hybrid) of CANSAL developed from the more intensive arboricultural systems of the smaller islands on the eastern border of CANSALs geographical range. Yen (1974) came to the same conclusion while trying to identify Santa Cruz ngali nut (see also Yen 1990).

The discovery that CANHAR is polygamodioecious, not dioecious, is consistent with similar observations in Vanuatu (Walter et al. 1993) and the fact that the local people of the Reef Islands, Santa Cruz (which are isolated by more than 50 miles of water from the nearest land mass) know of no male-only flowered trees (androecious) on their islands or indeed have no name for a ngali nut 'man tree' in their otherwise comprehensive botanical vocabulary. It also explains why isolated single planted trees produce fruit and the observed large variation in yield between trees and over time. The change in floral sex over time (Fig. 4) highlights the difficulties involved in describing floral biology from static herbaria material. A few other species within Burseraceae have been found to be monoecious (Leenhouts 1956) and other *Canarium* species, such as *C. pilosum* (Leenhouts 1959) and *C. ovatum*, have occasionally been found with fruit and hermaphrodite flowers on male flowered trees (andromonecious).

The change in the floral biology of CANHAR may be a result of selection over time. In the intensive arboricultural systems found in the Santa Cruz Islands, it could be expected that male-only trees would be culled in favour of fruit producing female flowered trees. Over time, this would lead to the selection of female flowered trees and, to a lesser extent, male trees with some fruit producing hermaphrodite flowers (which may occur periodically through outcrossing and mutation).

These results have important implications for any future breeding or plantation work. For example, cultivars of CANHAR may reproduce true-to-type trees via seed and the need to over plant in order to achieve appropriate male-female ratios in plantations may be less important for CANHAR than in other species¹.

Further, more detailed, research is needed on all aspects of the floral biology of cultivated edible *Canarium* spp.

Subsequent field observations in neighbouring PNG and Vanuatu have indicated that CANIND is also polygamodioecious.

5.1.2 Barringtonia

Many of the *Barringtonia* cultivars found in this collection closely resemble those found in PNG and Vanuatu by Jebb (1992) and Walter and Sam (1992a, 1993), respectively.

The results confirm what has long been suspected that the distribution and variability of BAREDU far exceeds that given by Payens (1967).

The existing taxonomic status of BAREDU is also questionable. Observations by the author in Fiji suggest that the BAREDU found there is far from uniform; a brief survey found trees with large differences in key taxonomic characteristics such as petiole and pedicel length. Fruit shape and size was also noticeably different to that found in Solomon Islands and PNG. The work of Jebb (1992) in PNG and the on-going work of Walter and Sam in Vanuatu has undoubtedly helped an understanding of edible *Barringtonia*, particularly the variability in edible species due to cultivation, but any rearrangement of the genus' taxonomy will not be possible until a comprehensive comparison of material is made from all of Melanesia.

5.2 Fruit morphology

5.2.1 Canarium

The size of the CANHAR fruits collected in this survey agree with those given by Yen (1974) and far exceed those previously recorded for the species by Leenhouts (1959).

The NIS weight of the CANHAR and CANIND collected in Solomon Islands is 100% and 61% heavier respectively than the weight of Pili nuts (*Canarium ovatum*) from the Philippines where NIS average 7.7 g (maximum = 9.5 g) and KIT average 1.7 g (maximum = 1.8 g) to give a K:N ratio of 22% (maximum = 25%) (Armour 1965). The best cultivars of *C. ovatum* planted at the University of Hawaii have NIS averaging 12.0 g (same as average CANIND) and kernels 3.0 g (Hamilton pers. comm.) resulting in a K:N ratio of 25%; about the same as CANHAR in Solomon Islands (Table 11).

CANHAR fruits and kernels are also larger than those of *C. megalanthum* Merril which is cultivated in Brunei for its edible kernels and which is described by Leenhouts (1959) as having fruits 'among the largest in the genus'.

The lack of variation found in CANSAL contrasts strongly with the observations of Walker (1948, 1962), who found a large number of varieties, and suggests that his comments may have referred to CANIND.

The NIS characteristics of CANHAR are far superior to that of CANIND and CANSAL; the NIS are bigger, generally easier to crack and have a higher K:N ratio. However, the *observed* NIS yield per tree of CANHAR is far less than the *recorded* average yield of CANIND (113 kg/NIS/yr, maximum = 317 kg [Chaplin and Poa 1988]). Furthermore, some of the better CANIND specimens collected in this survey (and doubtless many more yet to be found), especially those in Western Province, are near equal to average CANHAR in NIS size and K:N ratio.

It is concluded, therefore, that future development should concentrate on CANIND because of its higher yield and far greater existing distribution and adaptation.

The uniform size and shape of CANSAL should make them a better prospect for mechanical deshelling.

5.2.2 Barringtonia

The average size of Barringtonia fruits were almost identical to those found in PNG (Jebb 1992). BARPRO fruits in Solomon Islands are also a similar size to those found in Vanuatu, but the BAREDU and BARNOV found in Solomon Islands (Table 16) are significantly longer and thinner than those in Vanuatu (BAREDU = 78×51 mm, BARNOV = 65×53 mm, Walter and Sam 1992b).

5.3 Classification of Canarium nuts-in-shell

Table 17 gives details of a system for the classification of the three *Canarium* taxa collected in to seven forms and five grades, based upon NIS characteristics.

The classification is based upon distinctive and easy to measure NIS characteristics. Fruit characteristics were not used because of their inherent variability due to moisture content.

Details of the 7 forms are as follows:

NUT-IN-SHELL SHAPE: forms elongated and broad

Both forms are *relative and independent of size*; hence a specimen with a NIS length well below average can still be form *elongated* so long as its length is twice its width. Both forms can be identified in the field with the use of a ruler and string (to measure circumference).

Table 17. A system for the classification of edible *Canarium* in Solomon Islands by nut-in-shell characteristics.

Character	Form/Grade	Code	Definition	See Figure	See Plate
NIS¹ shape	Elongated Broad	El Br	NIS length >2 × NIS width NIS circum. > 2 × NIS length	11, 7e 11, 9, 9b	8b(ix)(xiv) 8b(iv)(vii)(viii)
Shell colour	Black	ВІ	Deep and in most NIS uniform colouring		8b(ix) 9b(ix)
NIS cross section	Triangular Hexangular	Tr Hx	3-sided sharp angles 6-sided, often with 2 sides rounded, but open side always flat. NIS will rest on apex of flat side.	12, 7a, 9e 12	8b(vi), 8a(i) 8b(vii)(viii), 1a
Seed number	Biseeded	Bi	More than 50% of NIS per tree with 2 seeds per NIS More than 50% of NIS per tree with 3 seeds per NIS	12 9b	8b(i) 10a
	Triseeded	Ts			
K:N ² ratio	First grade Second grade Third grade Fourth grade Reject	1 2 3 4 R	K:N ratio >25% K:N ratio 21%-25% K:N ratio 16%-20% K:N ratio 10%-15% K:N ratio <10%		

Notes:

¹ Nut-in-shell.

² Kerner:nut ratio; proportion of NIS that is KIT.

SHELL COLOUR: form black

The deep pigmentation of the shell, probably caused by anthocyanin accumulation, is very distinctive and well known by local people (e.g., the vernacular 'Okete Davala' means *Canarium indicum* black in Roviana, New Georgia). In field notes, it is often described as deep purple or deep cherry red etc., but the distinction is rather subjective so the term black is used. The size, taste or grade of a nut is not affected by it being black shelled.

NIS CROSS SECTION: forms triangular and hexangular

The NIS must be cut in half for an accurate assessment of cross sectional shape.

Only those NIS with a clear, sharp angled triangular cross section (cross section) should be classified as form *triangular*. The whole NIS should be able to rest on all three of its sides.

Form *hexangular* often have two out of six sides rounded, but the NIS should always be able to rest on the apex side.

SEED NUMBER: forms biseeded and triseeded

NIS with two or more fully developed seeds inside often have a distinctive bulborous cross sectional shape, and (again) are well known to local people (e.g., 'Ngari didingo' = C. indicum 2 seeds in Arosi, W. Makira).

For accurate assessment, a sample of at least 20 NIS from around the tree should be cracked to inspect seed number. If possible, a further sample should be taken the next year to confirm the results.

Using this system, a little over half of all the *Canarium* specimens measured can be classified in to one or more forms (Table 18, Appendix 1). The remainder cannot be classified because they possess no common, easily measured NIS morphological characteristics which would allow them to be grouped or because their individual characteristics are not distinctive enough to classify them without ambiguity. For example, a number of specimens, mostly belonging to CANHAR, had clear ridges running longitudinally along the upper and lower sides of the NIS (see, for example: LATO2 [Fig. 9c]; PIGE1 [Plate 9b]; and NOPA2 [Fig. 11b]), but it proved impossible to group these because of the quantity (and variation) of marginal cases. Therefore, while ridging is an important *descriptive* feature it cannot be confidently used as a classification character.

One in three CANHAR belong to NIS shape form. *elongated*, compared to one in five for CANIND (Table 19). In contrast, very few CANHAR belonged to form. *broad*, compared to 20% of all CANIND.

CANIND NIS from the Western province were more elongated and less broad than those from other provinces.

The classification of specimens into grades according to K:N ratio² enables all specimens to be graded and conforms to standards which were set for the commercial purchasing of nuts from smallholders. These set price dividends for the supply of nuts with high K:N ratios in order to equalise the unit purchase price of kernels, and because it was found that costs of processing (particularly cracking) were very much higher for NIS with a low K:N ratio (Evans 1991c).

In short, K:N ratio is the single most important economic character of an edible Canarium NIS.

² K:N ratio is the percentage weight of NIS (<5% m.c.) that is dry KIT (<1% m.c.).</p>

Most of the CANHAR specimens collected were graded as either first or second grade. In contrast, just 12% of the CANIND collected belonged to the two higher grades (Table 18). CANIND from the Western province were generally higher grade than those from the other provinces.

These figures correspond with the results from the 1990 nationwide commercial purchase of nuts by CEMA, in which 100% of the CANHAR purchased were graded as first grade, and approximately 2%, 10%, 38% and 50% of all CANIND were graded as first, second, third and fourth grade respectively (Evans 1991c).

The classification of specimens into infraspecific forms and grades allows individual specimens to be described more accurately than previously possible. Both the description of the NIS shape and its economic worth can be standardised to facilitate ease of comparison.

For example, the full description of specimen LAMB1 would be as follows:

LAMB1:

Canarium indicum L. var. indicum form broad hexangular (3rd grade).

Or, more verbose:

REF:

LAMB1 (Evans, B.R. 26/4/89. Vella Lavella, Western Province, Solomon

Islands)

FAMILY:

Burseraceae

GENUS: SPECIES: Canarium indicum

SUBSPECIES:

VARIETY:

indicum

FORM:

broad

hexangular

GRADE:

3

It is hoped that this system will help on-going and future collections in Solomon Islands, and encourage collections in other countries where edible *Canarium* are found.

Table 18. Classification of ENTC *Canarium* collection by nut-in-shell characteristics.

Character	Form/Grade	Code	Species =	Percentage of ENTC variety collection in each class CANIND CANHAR CANSAI							
			Province =	WP	Other	All	All	All			
NIS shape	Elongated	EI		26	13	20	36	50			
·	Broad	. Br		16	25	20	4	0			
Shell colour	Black	BI		10	6	8	9	0			
NIS cross	Triangular	Tr		15	6	11	6	0			
section	Hexangular	Hx		10	18	14	0	0			
Seed number	Biseeded	Bi		0	6	3	0	0			
	Triseeded	Ts		0	0	0	3	0			
Percentage of me	easured specimen	ıs classi	fied in to forms	58	50	54	50	50			
K:N ratio	First grade	1		13	0	8	33	0			
	Second grade	2		6	0	4	57	50			
	Third grade	3		56	20	42	5	50			
	Fourth grade	4		13	80	39	5	0			
	Reject	R		13	0	8	0	0			

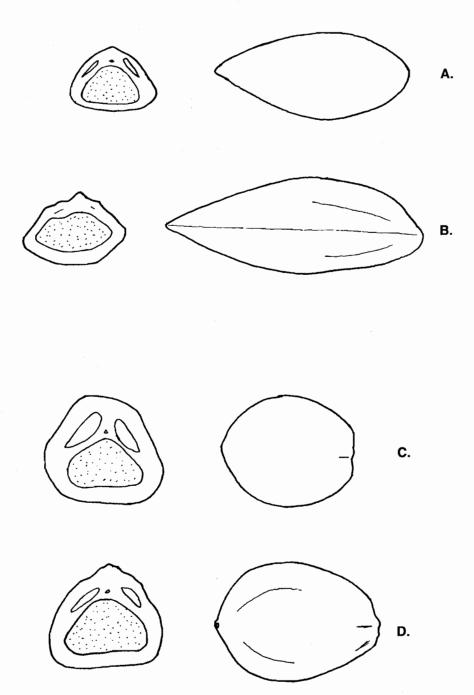


Figure 11: Examples of *Canarium* nuts-in-shell shape form. *elongated* and *broad* (× 0.9). **A.** *Canarium indicum* var. *indicum* form. *elongated* (MUND1) **B.** *C. harveyi* var. *nova-hebridiense* form. *elongated* (NOPA2)

- C. C. indicum var. indicum form. broad (ZAIR1)
- D. C. indicum var. indicum form. broad (CHEA1)

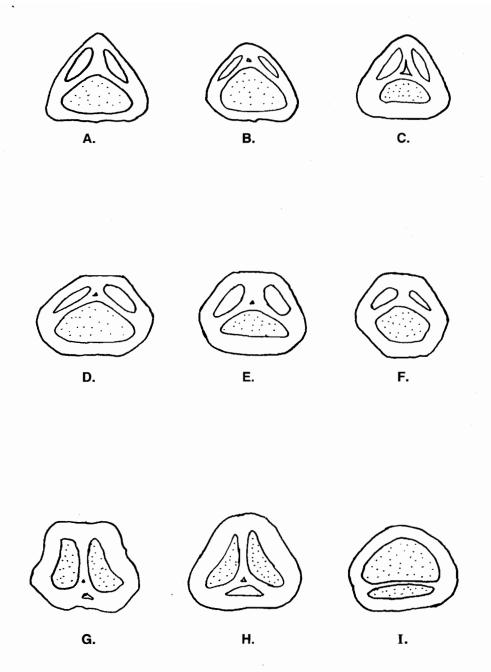


Figure 12: Examples of *Canarium* nuts-in-shell shape form. *triangular* and *hexangular* and seed number form: *biseeded* (×1).

Canarium indicum var. indicum form:

triangular (**A.** SIMB2, **B.** BANI1, **C.** SALA4), form: hexangular (**D.** LAMB1, **E.** BEBE1, **F.** BITA1),

form: biseeded (G. and H. unamed [typical shape], I. TAWA1 [atypical shape])

5.4 Ranking

All *Canarium* specimens with sufficient data were ranked according to ease of opening the NIS, NIS length, K:N ratio and distinguishing characteristics (Appendix 1)³.

The rank of a specimen provides a guide to its overall 'desirability'—the higher the rank, the greater the specimen's economic and genetic importance. The ranking system should also help prioritise future collections.

Fifteen of the top 20 ranked specimens were CANHAR (Appendix 1).

NOPA1 a CANHAR from the Reef Islands in TEM is the highest ranked specimen (20.5 points); although its economic characteristics are not outstanding, the genetic value of its unique 5-lobed cotyledon is considered to be very high. In contrast, WIAV1 (CANHAR from Neo Is. TEM) has no notable genetic characteristics, but is ranked second (20.4 points) because of its exceptionally long NIS (average = 80 mm). NEOV3 (ranked third with 19.6 points) scores high on all facets.

The highest ranked CANIND were CHEA1 and SANG1 (joint ninth with 18.0 points each) from Marovo lagoon and Choiseul respectively (both in the Western province); the former mainly because of its very large NIS and the latter because of its high K:N ratio (26% c.f. CANIND av. of 16% [Table 11]) and the genetic and economic importance attached to its thin shell (1.9 mm c.f. CANIND av. of 3.7 mm [Table 12]).

Because of the difficulties in making an objective assessment, the ranking system does not include kernel taste—a critically important economic characteristic. If it did, it is likely that CANIND in general would have been ranked much higher. Most third parties (in particular people of European origin which may be important when considering export marketing) consider the taste of CANIND to be far more palatable than CANHAR.

See section 3.2.3 for details of ranking system.

6. CONCLUSIONS

- 1. Solomon Islands possess a valuable gene pool of economically important cultivars of *Canarium indicum* and *C. harveyi*.
- 2. Intra specific variation in *Canarium* and *Barringtonia* nut-in-shell and fruit characteristics respectively have developed over time because of extensive and intensive selection for desirable fruit and tree characteristics by local people.
- 3. Canarium harveyi var. nova-hebridiense has evolved through intensive selection from being dioecious to polygamodioecious.
- 4. Barringtonia edulis is commonly cultivated throughout Solomon Islands.
- 5. Future economic development on *Canarium* should concentrate on *C. indicum* because of its greater yield, genetic diversity and distribution.
- 6. The nuts-in-shell of edible *Canarium* spp. can be classified by their shape, cross section and colour.

REFERENCES

- Aburu, K. 1982. Notes on some fruit and nut trees in the Keravat Area of East New Britain. In: Bourke, R.M. and Kesavan, V. ed. Proc. of Second Papua New Guinea Food Crops Conf., Dept. of Primary Industries, Port Moresby.
- Armour, R.P. 1965. Kernel weight in relation to fruit size in the Pili nut (*Canarium ovatum* Engl.). Amer. Soc. Hort. Sci. Caribbean Reg. Proc. of the annual meeting 1965 (Thirteenth meeting), 9(13): 137–143.
- Borrel, O.W. 1989. An annotated checklist of the flora of Kairiru Island, New Guinea. Marcellin College, Victoria 3105, Australia.
- Carlos, J.T. and Dawes, S.N. 1990. South Pacific tropical nut cultivation: status and outlook. Inst. Res., Extension and Training (IRETA), Uni. of South Pacific, Apia, Western Samoa.
- Chaplin, G.E. 1985. A potentially useful nut tree, *Terminalia kaernabachii* Warb.. Forest Research Note No. 4/85, Forestry Division, Solomon Islands.
- Chaplin, G.E. and Poa, D. 1988. Indications of the potential fruit and kernel yield of *Canarium indicum* and *C. salomonense* in Western Province. Forest Research Note No. 19–6/85, Forestry Division, Solomon Islands.
- Chaplin, G.E. 1988. The status of Canarium in the Solomon Islands. Forest Research Note No. 50 18/88, Forestry Division, Solomon Islands.
- Clark, D.J., Hatt, H.H. and Troyahn, W.J. 1951. The seed fat of the Okari nut (*Terminalia kaernbachii*). Aust. J. Appl. Sci., 2(3): 378–384.
- Coode, M.J.E. 1969. Manual of the Forest Trees of Papua New Guinea. Part 1 Revised: Combretaceae. Division of Botany, Dept of Forests, Lae, PNG.
- Coode, M.J.E. 1978. Combretaceae. In: Womersley, J.S. ed. Handbooks of the Flora of Papua New Guinea. Volume 1, Melbourne University Press, on behalf of Govt. of PNG.
- Corner, E.J.H. 1976. The Seeds of Dicotyledons. Cambridge University Press.
- Coronel, R.E. 1991. *Canarium ovatum* Engl. In: Verheij, E.W.M. and Coronel, R.E. ed. Plant Resources of Southeast Asia: Edible fruits and nuts.
- Coronel, R.E. and Zuno, J.C. 1980a. Note: The correlation between some fruit characters of Pili. Philippine Agriculturalist, 63: 163–165.
- Coronel, R.E. and Zuno, J.C. 1980b. Note: Evaluation of fruit characters of some pili seedling trees in Calauan and Los Banos, Laguna. Philippine Agriculturalist, 63: 166–173.
- Coronel, R.E. 1983. Promising fruits of the Philippines. College of Agriculture, University of the Philippines, Laguna, Philippines.
- de Vogel, E.F. 1980. Seedlings of dicotyledons. Centre for Agricultural Publishing and Documentation, Wageningen.
- Duke, J.A. 1989. CRC Handbook of Nuts. CRC Press, Florida, USA.
- Evans, B.R. 1991a. The agronomy of ngali nuts (*Canarium* spp.) in Solomon Islands. Research Bulletin No.9, Dodo Creek Research Station, Ministry of Agriculture and Lands, Honiara, Solomon Islands.

- Evans, B.R. 1991b. The production, processing and marketing of ngali nuts (*Canarium* spp.) in Solomon Islands. Dodo Creek Research Station, Ministry of Agriculture and Lands, Honiara, Solomon Islands.
- Evans, B.R. 1991c. Report on the 1990 production and processing of ngali nuts in Solomon Islands. Dodo Creek Research Station, Ministry of Agriculture and Lands, Honiara, Solomon Islands.
- Foreman, D.B. 1971. A check list of the vascular plants of Bougainville, with descriptions of some common forest trees. Division of Botany, Dept. of Forests (Lae). Botany Bulletin No. 5.
- Forestry Division 1991. Annual Report for year ending 1989. Forestry Division, Ministry of Natural Resources, Solomon Islands.
- French, B.R. 1986. Food Plants of Papua New Guinea: a compendium. Private, 20 Main St, Sheffield, Tasmania, Australia.
- Gonzales, L.G. and Bunoan, J.C. 1947. Variability of Pili trees grown in the College of Agriculture. Philippine Agriculturalist, 31: 60–65.
- Gowers, S. 1976. Some common trees of the New Hebrides and their vernacular names. Forestry Section, Dept. of Agric., Port Vila, Vanuatu.
- Hancock, I.R. and Henderson, C.P. 1988. Flora of the Solomons. Research Bulletin No. 7, Dodo Creek Research Station, Ministry of Agriculture and Lands, Honiara, Solomon Islands.
- Henderson, C.P. and Hancock, I.R. 1988. A Guide to the Useful Plants of Solomon Islands. Research Dept., Ministry of Agriculture and Lands, Honiara, Solomon Islands.
- Hewson, H.J. 1985. Burseraceae. Flora of Australia, 25: 165-170.
- Howcroft, N.H.S. 1992. Multipurpose tree species profile: *Terminalia impediens* Coode (Combretaceae). Klinkii, 4(4): 30–37.
- Jackson, B.D. 1928. A Glossary of Botanical Terms. Reprinted 1953, Fourth edition. Hafner Publishing Co., N.Y.
- Jebb, M. 1992. Edible Barringtonias. Kew Magazine, 9(4): 164–180.
- Johns, R.J. 1991. *Terminalia kaernbachii* Warburg. In: Verheij, E.W.M. and Coronel, R.E. ed. Plant Resources of South-East Asia: Edible fruits and nuts. No. 2, PROSEA, Wageningen, Netherlands.
- Juliano, J.B. 1936. The stony layer in Pili. Philippine Agriculturalist, 25(8): 639-655.
- Kirch, P.V. 1989. Second Millennium B.C. Aboriculture in Melanesia: Archaeological evidence from the Mussau Islands. Economic Botany, 43(2): 225–240.
- Lam, H.J. 1931. Beiträge zur Morphologie der dreizähligen Burseraceae-Canarieae. Ann. Jard. Bot. Btzg, 42: 23–56.
- Lam, H.J. 1932. Beiträge zur Morphologie der Burseraceae, insbesondere der Canarieae, 2. Ann. Jard. Bot. Btzg, 42: 97–226.
- Leenhouts, P.W. 1955. The Genus Canarium in the Pacific. B.P. Bishop Museum, Hawaii.
- Leenhouts, P.W. 1956. Burseraceae. Flora Malesiana, Series 1, 5(2): 209-296.
- Leenhouts, P.W. 1959. Revision of the Burseraceae of the Malaysian area in a wider sense: Xa. *Canarium* Stickm. Blumea, 9(2): 275–475.
- Leenhouts, P.W. 1965. Notes on *Canarium* (Burseraceae) in the Solomon Islands. Blumea, 13(1): 163–166.

- Leenhouts, P.W. 1966. *Canarium* Sect. Africanarium Nov. Sect. (Burseraceae). Blumea, 13: 396.
- Leenhouts, P.W. 1972a. Addenda to Flora Malesiana, 5: 209–296. Flora Malesiana, 6(6): 917–928.
- Leenhouts, P.W. 1972b. A revision of *Haplolobus* (Burseraceae). Blumea, 20(2): 283-310.
- Leenhouts, P.W. 1976. Addenda to Flora Malesiana, 5: 209–296. Flora Malesiana, 7(4): 820–822.
- Lepofsky, D. 1992. Arboriculture in the Mussau islands, Bismark Archipelago. Economic Botany, 46(2): 192–211.
- Linsangan, E.S., Coronel, R.E. and Rivera, F.N. 1979. Floral morphology and fruit set of Pili. Philippine Agriculturalist, 62: 219–225.
- Mackey, E.C. 1989. Socio-Economic Survey of Smallholder Farming Systems in Solomon Islands. Agricultural Economics Section, Rural Services Project, Ministry of Agriculture and Lands, Solomon Islands.
- Massal, E. and Barrau, J. 1956. Food Plants of the South Sea Islands. South Pacific Commission (Fiji). Technical paper No.94.
- May, R.J. 1984. Kaikai Aniani: A guide to bush foods, markets and culinary arts of Papua New Guinea. Robert Brown and Assoc. (Aust.) Pty Ltd, Bathurst, NSW 2795, Australia.
- Merrill, E.D. 1981. Plant Life of the Pacific World. Charles E. Turtle Co, Rutland, Vermont and Tokyo, Japan. First published 1945.
- Ng, F.S.P. 1991. Manual of forest fruits, seeds and seedlings. Vol. 1. Malayan Forest Record No.34, Forest Research Institute Malaysia, Kepong, 52109 Kuala Lumpur.
- Payens, J.P.D.W. 1967. A monograph of the Genus Barringtonia (Lecythidaceae). Blumea, 15(2): 157–263.
- Peekel, P.G. 1984. Flora of the Bismark Archipelago for Naturalists. Translated by Henty, E.E., Office of Forests, Division of Botany, Lae, PNG.
- Smith, A.C. 1981. Flora Vitiensis Nova, Vol. 2. Trop. Bot. Gdns. Lawai, Kauai, Hawaii.
- Smith, A.C. 1985. Flora Vitiensis Nova, Vol. 3. Trop. Bot. Gdns. Lawai, Kauai, Hawaii.
- Solomon Islands Government 1992–93. Solomon Islands Forest Resource Inventory Project. Unpublished Forestry Department Report.
- Stone, B.C. 1972. The genus *Pandanus* in the Solomon Islands with notes on adjacent regions (Part 1). Malaysian J. Sci., 1(A): 93–132.
- Stone, B.C. 1973. The genus *Pandanus* in the Solomon Islands with notes on adjacent regions (Part 2). Malaysian J. Sci., 2(A): 59–80.
- Stone, B.C. 1976. The Pandanaceae of the New Hebrides, with an essay on intraspecific variation in *Pandanus tectorius*. Kew Bull., 31: 47–70.
- Stone, B.C. 1988. Notes on the genus *Pandanus* (Pandanaceae) in Tahiti. Bot. J. of the Linnean Society, 97: 33–48.
- Tolentino, L.G. 1986. Technology for Pili production. Research Division, Bureau of Plant Industry, Philippines. Unpublished.
- Tootill, E. 1984. The Penguin Dictionary of Botany. Penguin Books, UK.
- van Valkenburg, J.L.C.H. and Waluyo, E.B. 1991. *Terminalia catappa* L. In: Lemmens, R.H.M.J. and Wulijarni-Soetjipto, N. ed. Plant Resources of South-East Asia: Dye and tannin-producing plants,. No. 3, PROSEA, Wageningen, Netherlands.

- Walker, F.S. 1948. The Forests of the British Solomon Island Protectorate. Forest Record No. 1, Forestry Division, Ministry of Natural Resources, Solomon Islands. Reprinted as Walker, F.S. 1962, The Forests of the British Solomon Island Protectorate. South Pacific Commission, Honiara, Solomon Islands.
- Walter, A. and Mabonlala, A. 1993. Fruits et noix de Vanuatu- Bulletin bibliographique No. 1: botanique. Notes Techniques No.13, Mission ORSTOM, Port Vila, Vanuatu.
- Walter, A. and Sam, C. 1990. Rapport d'une enquete preliminaire sur l'exploitation traditionnelle des arbres fruitiers a Vanuatu. Notes et documents d'ethnographie No.3, Mission ORSTOM, Port Vila, Vanuatu.
- Walter, A. and Sam, C. 1992a. Les Barringtonia comestibles de Vanuatu (*Barringtonia* spp.). Documents de travail No.10, Mission ORSTOM, Port Vila, Vanuatu.
- Walter, A. and Sam, C. 1992b. L'Arbre dans les îles: Exploitation traditionnelle des arbres fruitiers à Vanuatu: Rapport intermédiaire. Notes Techniques No.12, Mission ORSTOM, Port Vila, Vanuatu.
- Walter, A. and Sam, C. 1993. A variety collection of nut trees and fruit trees in Vanuatu. Notes Techniques No.15, Mission ORSTOM, Port Vila, Vanuatu.
- Wannan, B.S. and Quinn, C.J. 1990. Pericarp structure and generic affinities in the Anacardiaceae. *Bot.* J. of the Linnean Society, 102: 225–252.
- Wheatley, J.I. 1992. A guide to the common trees of Vanuatu. Dept of Forestry, Port Vila, Vanuatu.
- Whitmore, T.C. 1966. Guide to the forests of the British Solomon Islands. Oxford University Press, London.
- Yen, D.E. 1974. Arboriculture in the Subsistence of Santa Cruz, Solomon Islands. Economic Botany, 28(3): 247–284.
- Yen, D.E. 1985. Wild Plants and Domestication in Pacific Islands In: Mishra, V.N. and Bellwood, P. ed. Recent Advances in Indo-Pacific Prehistory, Proceedings of the Int. Sym., Poona, India, Dec. 1978, 315–326.
- Yen, D.E. 1990. Environment, Agriculture and the Colonisation of the Pacific. In: Yen, D.E. and Mummery, J.M.J. ed. Pacific production systems: Approaches to economic prehistory. Occasional Papers in Prehistory, No.18, Dept of Prehistory, Research School of Pacific Studies, ANU, Australia, 258–277.
- Yen, D.E. 1991. Polynesian cultigens and cultivars: the questions of origin. In: Cox, P.A. and Banack, S.A. ed. Islands, Plants and Polynesians: an Introduction to Polynesian Ethnobotany, Dioscorides Press, Portland.
- Yen, D.E. 1993. The origins of subsistence agriculture in Oceania and the potentials for future tropical food crops. Economic Botany, 47(1): 3–14.

APPENDIX 1

Primary characteristics of edible nut variety collection

The listings given in Appendices 1.1 and 1.2 are sorted by genus, species and then alphabetically by reference number. The following abbreviations and codes are used

, ,	e	
COLUMN HEADING	CONTENTS/UNITS	MEANING/COMMENTS
SPEC.	IND	Canarium indicum var. indicum
	HAR	C. harveyi var. nova-hebridiense
	HARsap	C. harveyi var. sapidum
	SAL	C. salomonense ssp. salomonense
	BAREDU	Barringtonia edulis
	BARNOV	B. novae-hiberniae
	BARPRO	B. procera
	TERCAT	Terminalia catappa
	TERKAE	T. kaernbachii
FORM	El	elongated
	Br	broad
	Bl	black
	Tr Hx	triangular
	Bi	hexangular biseeded
	Ts	triseeded
GRADE	1–4	First–Fourth grade
RANK		See sect 3.2.3
PROV		Province: See list of abbreviations
CHAR1/2		major/notable characteristics
FRUIT + NIS		
LEN/WTH/CIRC	(mm) ·	see Figures 1, 2 and 3
NISWT	(g)	NIS weight (<5% m.c.)
SHELL	(mm)	shell thickness
EASE (0-5)		Ease of opening the NIS.
		0 = v. hard $5 = v$. easy
FRWT	(g)	Fruit fresh weight
KITWT	(g)	KIT dry weight (<1% m.c.)
K:N (%)	% by weight of NIS/fruit that is KIT	
SKIN	fruit skin colour	

			•													
REF	SPEC	FORM	GRADE	RANK	PROV	ISLAND	CHAR 1	CHAR 2	NISL EN	NISW TH	NISC IRC	NIS WT	SHE	EAS E	NIS SHAPE	KIT K: WT N
BAUN1	HAR	Br/Ts	4	15.5	TEM	Lomlom/Reefs	fruit shape	polyembryonic	45	33	110	18.6	3.5		v. rounded 3 ribbed	2.2 12
CRUZ1	HAR			1.0	TEM	Santa Cruz	nut shape								sharp edges	
DALA1	HAR		2	15.5	MAL	Malaita	fruit shape		60	35	75	11.3	3.1			2.8 25
LATO2	HAR	El	2	19.8	TEM	Lomlom/Reefs	easy to open		67	25	70	13.0	3.5		5 cnrd at micropyle	2.8 23
LIPE1	HAR			18.4	TEM	Lomlom/Reefs	kernel taste	sweet not oily								
LIPE2	HAR			1.0	TEM											
LONE1	HAR		1	14.8	TEM		fruit shape		50	34	87	13.8	3.1	4.00	ovate	3.7 27
MALA2	HAR	El/Tr	2	14.8	TEM	Fenualao	nut shape		68	33	90	20.9	3.9	3.00	convex at hilum end	4.4 21
		Tr	2	16.7	TEM	Neo	fruit size		60	33	90	15.5	3.5		angular	3.5 23
			2	16.3	TEM	Neo	fruit shape	kernel oil	62	32	83	16.9	3.8		flat on top	3.8 23
MBEA1	HAR		1	16.2	TEM	Nendo	fruit shape		62	34	90	18.4		4.00	upturned hilum	4.8 26
			1	17.0	TEM	Neo	fruit shape		58	34	90	17.7	2.8	4.00	broad. $1 \times rib$	5.7 32
NEOV2	HAR		2	18.7	TEM	Neo	fruit shape	kernel taste	66	35	87	19.6	3.5			4.5 23
NEOV3			1	19. 6	TEM	Neo	kernel taste		70	40	95	20.1	3.5	4.00	heavily ridged.	5.7 28
NEOV4				15. 6	TEM	Neo			70	40	90			4.00	thin/flat/ridged	
NEOV5	HAR		1	18.6	TEM	Neo			58	36	87	14.6	3.2	4.00	oval-w/heavy ridge	4.2 29
NEOV6				14.6	TEM	Neo	fruit colour		60	38	95			4.00	v.wide, fairly thick	
NEOV7	HAR			1.0	TEM											
	HAR				TEM											
NIMO2	HAR				TEM											
NIVA1	HAR	Bl		15.9	TEM	Lomlom/Reefs	shell colour									
NOPA1		El	2	20.5	TEM	Lomlom/Reefs	kernel leaf no.		68	33		13.7				4.0 22
NOPA2		El	1	17.5	TEM	Lomlom/Reefs	fruit shape		75	30	83	17.6	4.0	4.00	ribbed	4.7 27
NOPA3			2	16.6	TEM	Lomlom/Reefs	fruit shape		58	32	83	15.1	3.5	4.00	hump on underside	3.8 25
NOPA4				15.4	TEM	Lomlom/Reefs	fruit shape	fruit season								
NOPA5				16.9	TEM	Lomlom/Reefs	kernel taste		56	32	82	15.0			winged x-sect	
NOPA6				1.0	TEM											
OTAM1		El/Bl	2	14.5	TEM	Lomlom/Reefs	fruit shape		55	23	65	11.1	3.0	3.00		2.8 25
OTEL1	HAR	El	2	18.4	TEM	Lomiom/Reefs	easy to open		61	28	74	13.3	3.3		thin elongated	3.3 25
OTEL2	HAR		3	13.0	TEM	Lomlom/Reefs	fruit size		50	31	82	12.0	3.2	4.00	5 corner micropyle	2.0 17
OTEL5	HAR			1.0	TEM	Lomlom										
PIGE1	HAR	EI	1	15.9	TEM	Pigeon/Reefs	fruit shape		65	32	85	15.8	3.2	3.00	rib upperside	4.4 28
TENG1	HAR	BI	2	13.9	TEM	Fenualoa/Reefs	nut colour		51	31	81	12.8		3.00	upturned hilum	3.2 25
WIAV1	HAR	El	2	20.4	TEM	Neo	nut size	kernel taste	80	37	85	18.3		4.00	long/curve from end	4.7 22
STAR1	HARsap	El .		14.1	MAK	Makira	fruit shape		48	22	67	8.7	2.6			
BABA1	IND		4	11.1	GC	Guadalcanal	fruit size		45	30	85	10.3		2.00	angular/wi de	0.9 11

		(,													
BANI1	IND	Tr/EI	2	17.5	WP	Rendova	nut easy open		47	23	70	9.8	2.5	4.00	3 side triangular	2.2 23
BARA5	IND	Hx	4	12.8	WP	Honiavase	fruit shape		50	27	85	13.0	3.6	4.00	oblong/angular	2.0 15
BEBE1	IND	Hx/Br	4	10.4	GC	Guadalcanal	fruit shape	fruit season	40	29	90	14.3	4.6	2.00	6-sided X-sect	1.8 13
BITA1	IND	Hx/EI/B	4	11.3	MAL	Malaita	nut colour		45	22	74	11.3		3.00	angular, Ovoid	1.7 15
BUAL1	IND	Hx/Br	3	13.5	ISA	Isabel	fruit season		40	27	84	12.2		3.00	v.round	1.9 16
CHEA1	IND	Br		18.0	WP	Marovo/Vangunu	nut size	nut easy open	48	33	100	17.1	4.2	5.00	3 side round	
CHEA2	IND			14.2	WP	Marovo/Vangunu	fruit size									
FOON2	IND		4	10.2	MAL	Malaita	nut hard open		46	23	71	9.8		1.00	med-rounded	1.3 13
FOON3	IND	Br	4	14.5	MAL	Malaita	nut easy open		35	27	77	9.4		4.00	rounded triangular	1.4 15
FOON6	IND	El		14.7	MAL	Malaita			62	27	80				triangular ribbed	
GIZO2	IND		3	14.4	WP	Ghizo	fruit size		54	30	85	15.7		3.00	angular/flat top	2.5 16
GIZO3	IND	Tr	3	13.8	WP	Ghizo	fruit size		50	30	83	13.3		2.00	slim/oblong-angular	2.7 20
KALE1	IND			16.2	ISA	Isabel	kernel size		50	30	90			4.00		
KORI1	IND		3	15.5	WP	Ranongga	fruit size	kernel dev	47	28	83	13.4		4.00	3 sided micropyle	2.5 19
LALE1	IND			14.8	WP	Ranongga	fruit size		53	25	77	15.4	3.7		long/round 3 sided	
LAMB1	IND	Hx/Br	3	12.6	WP	Vella Lavella	fruit shape		41	28	83	12.3			v flat base. 6 sided	2.0 16
LOKU1	IND	BI	1	16.2	WP	Rendova	shell colour		47	25	80	9.8	2.9	3.00		2.6 27
MAGA1	IND			15.0	ISA	Isabel	kernel taste		45	27	85		4.2			
MUND1	IND	El	3	12.8	WP	New Georgia	fruit shape		53	25	77	11.3			sharp angular/3 side	1.9 17
NUAT1	IND		3	16.5	WP	Choiseul	Mesocarp pee		47	27	74	11.1	3.1	3.00		1.9 17
ONEI1	IND			10.2	MAK	Makira	fruit shape		40	23	70	8.3		2.00		
PENJ1	IND		R	14.2	WP	Nggatokae	fruit size		50	27	80	11.0	3.2	3.00	3 sided round	1.0 9
POIT1	IND	EI/BI	R	11.3	WP	Kolombangara	sheli colour		50	20	80	14.0			rounded/angular	1.3 9
SALA1	IND	Br	4	10.0	GC	Guadalcanal			28	22	70	7.7			3 sided rounded	0.9 12
SALA2	IND			11.6	GC	Guadalcanal	nut shape		41	21	65	8.5	4.1		3 sided rounded	
SALA3	IND			12.2	GC	Guadalcanal										
SALA4	IND	Tr	4	11.7	GC	Guadalcanal	nut size		48	25	80	12.0			strong 3 sided long	1.5 13
SANG1	IND		1	18.0	WP	Choiseul	shell thickness	•	40	26	75	6.9	1.9	5.00		1.8 26
SAVO1	IND		3	12.2	CIP	Savo			50	26	80	13.3	4.6	3.00		2.1 16
SIMB1	IND	EI	3	15.4	WP	Simbo	fruit size		55	27	80	12.5			3 sided	2.3 18
SIMB2	IND	Tr/El		14.1	WP	Simbo	fruit easy oper		58	28	83	15.7			x-sect triang/long	
TAWA1	IND	Bi		15.9	MAK	Makira	kernel number		43	25	85	7.8		3.00	rounded	
VARE1	IND		3	16.1	WP	Vella Lavella	fruit size		52	28	85	17.5			3 side v.round edge	3.2 18
WEIL3	IND		4	14.8	MAL	Small Malaita	fruit easy oper	1 '	42	27	77	13.2	4.0	4.00	tri x-sect	1.8 14
ZAIR1	IND	Br	4	12.8	WP	Vangunu	nut shape		40	35	110	18.2	4.9	4.00	v. wide/round/short	2.5 14
ZAIR2	IND		3	16.4	WP	Vangunu	nut size		54	31	100	20.0	3.6	4.00	rounded, 3 sided	4.0 20
LOKU2	SAL	El	2	12.9	WP	Rendova			37	18	50	4.2		4.00		0.9 21
MATA2	SAL		3	10.5	MAL	Small Malaita			33	19	58	5.5		3.00	rounded, 2 sided flat	0.9 16

Appendix 1.2. Primary characteristics of Barringtonia and Terminalia ENTC collection.

• • •		•		3								
REF	SPEC	PROV	ISLAND	CHAR 1	FR LEN	FR WTH	FR CIRC	FR SHAPE	SKIN COL	FR WT	KITWT	K:N
GIZO4	BAREDU	WP	Ghizo	fruit colour	65	40			green	63.0	1.8	3
NGAM1	BAREDU	TEM	Lomlom/Reefs	fruit colour/ hard open	75	45	140	bulborous at apex	green			
NGAM2	BAREDŲ	TEM	Lomlom/Reefs	fruit colour/ easy open	80	40	125	8 sided X-sect	purpl e			
PALA2	BAREDU	MAL	Small Malaita	fruit size	100	47	150	elongated	purple	129.0	8.2	6
UGUL1	BAREDU	WP	Rendova	fruit freg/size	106	44	160	cylindricle	purple	125.5	8.6	7
WEIL2	BAREDU	MAL	Small Malaita	fruit size	90	45	150	elongated	green	79.0	1.5	2
BARA4	BARNOV	WP	Honiavasa	fruit size	90	50	150	elongate	purple	91.0	3.8	
MALA1	BARNOV	TEM	Fenualoa/Reefs	fruit colour	99	50	170	ovoid, bulborous end	purp/grey			
MARA1	BARNOV	MAK	Makira	fruit shape	99	32	105	banana	green			
PALA4	BARNOV	MAL	Small Malaita	tree yield?	55	35	110		green			
LALE2	BARPRO	WP	Ranongga	tree size	68	40	130	trucated ovoid	gree n			
MUND5	BARPRO	WP	New Georgia	fruit easy open	58	48	155	rounded	green			
PALA1	BARPRO	MAL	Small Malaita	tree size dwarf	65	48	160	rounded. flat ends	green	60.0	3.9	7
PALA3	BARPRO	MAL	Small Malaita	fruit colour	70	37	130		green	57.0	5.8	10
WEIL1	BARPRO	MAL	Small Malaita		63	40	133	ovate. Blunt ends	grey/purple	65.8	6.8	10
HONI1	TERCAT	GC	Guadalcanal									
OTEL3	TERCAT	TEM	Lomlom/Reefs	endocarp colour	80	50	130	ovoid	I. green			
OTEL4	TERCAT	TEM	Lomlom/Reefs	fruit size	90	55	140	x-sect winged	d. green			
IRIN1	TERKAE	WP	Vella Lav ella		70	50	150	rounded.	Red			
IRIR1	TERKAE	WP	Kolomba ngara									
LOKU3	TERKAE	WP	Rendova						Red			
MUND4	TERKAE	WP	New Georgia									
STAR2	TERKAE	MAK	Makira		40	60	100		rod			

APPENDIX 2

DESCRIPTION OF SANTA CRUZ NGALI NUT

Canarium harveyi Seem. var. *nova-hebridiense* Leenh. Bishop Mus. Bull. 216: 37, Fig. 15j,l, 16c (1955), in Blumea 9(2): 356-357 (1959). *C.* sp. nov. Guillaumin, A., J. Arnold Arb. 12: 237, Fig. 2B (1931).

Synonyms

None known.

Vernaculars

'Santa Cruz Ngali nut' (Solomon Islands Pidgin), 'Nyinga' (Ayiwo, Reef Is., Santa Cruz), 'Nolepo' (Graciosa Bay, Nendo, Santa Cruz), 'Nange d' (Mota Lava, Banks Is, Vanuatu).

Distribution

Santa Cruz (Solomon Islands) and Banks (Vanuatu) Islands. Occasionally planted in other provinces of both countries.

Cultivars/Forms

elongated form nov.

Nut-in-shell(NIS) length more than twice NIS width

broad form nov.

NIS circumference more than twice NIS width

triangular form nov.

NIS cross section 3-sided

triseeded form nov.

Three fully developed seeds per NIS (Plate 10a)

black form nov.

Black/deep purple shell colour

FIELD DESCRIPTION

Tree (Plate 7b)

Height 14 (-22) m (average figure followed by maximum in parentheses); dbh 63 (-99) cm; bole smooth, white-grey 5-15 m, occasionally with equal plank like branched buttresses, slash produces abundent turpentine-smelling white sticky inflammable oleoresin; crown open, rounded, width 11 (-18) m. Part deciduous.

Stipules (Plate 3b)

n pairs, $5-10 \times 6-10$ mm (stem 3 mm long), caducous, auricle shaped, margin entire-serrate, irregularly lobed, inserted on raised flattened base of petiole 2–10 mm from the conjunction of the petiole and branch (or on conjunction of infloresence and branch), twin linear scars visible on branch/petiole after stipules have fallen off.

Leaves

Imparipinate; 3 (2-4) pairs of leaflets (base pair often reduced), plus one terminal. Petiole 6-10 cm flattened at base, carrying stipules 0.2-1.0 cm from base, if stipules missing

(common) twin raised scars; petiolules 1-3 cm. Leaflets ovate-lanceolate (sometimes elliptic) $10-30 \times 5-15$ cm, subcaducous at fruit maturity; margin entire-undulate; base subcordate (sometimes with unequal sides); apex (sub)acuminate (acumen 1.5-2.0 cm recurved); nerves 8-13 pairs.

Inflorescence

Axillary and pseudoterminal (composte) raceme, 6–30 cm long; racemose, older lower flowers opening first; flowers open in early morning, anthers dehisce for 1–4 hours; 10–30 buds/flowers per inflorescence, non-persistent; 1–3 (seldom more) fruits per inflorescence. Polygamodioecious. The ratio of hermaphrodite (h.) to male (m.) or female (f.) flowers differing between inflorescences and trees and over time. Hermaphrodite flowers generally appearing first. Peduncle 3–5 mm diameter.

Flowers (Plate 4)

Buds, m. and h. often in pairs the second bud smaller undeveloped indeterminate; f. single bud, well developed.Pedicel 1–2 cm, tomentose, brown. Calyx densely tomentose.

Sepals 3, green. Petals 3, pale yellow, f. longer than h. and m. Stamens 6, free, m. all same length, f. and h. 3 of 6 20% shorter; anthers m. 1.5–1.8 mm, f. <1.0 mm, h. 1.5–1.8 mm. Disk: f. dull yellow, margin linear; h. bright yellow, margin faintly lobed. Pistil, m. undeveloped rudimental, f. 3–6 mm, h. 3–5 mm; stigma f. glaborous faintly 3 lobed, h. glaborous strongly lobed.

Fruit (Plate 1b)

A drupe. Oval-drop shaped often with 1 (–2) longitudinal grooves/ribs on underside and/or upperside, tapering towards hilum end, without calyx (which stays on end of pedicel); micropyle blunt; $66 (-90) \times 40 (-52) \times 112 (-140)$ mm (length \times width \times circumference); fresh weight 41.2 (–55.0) g. Skin deep purple to black when mature, green immature. Mesocarp yellow sometimes with red anthocyanin pigment colouration, in some cultivars edible (but astringent), rotting away after fruit fall or drying to form tight wrinkled skin, upto 5 mm thick when fresh, moisture content at maturity 70–80%.

Nut-in-shell (NIS) (Plate 9b)

Ellipsoid-oval shaped, tapering towards hilum end (hilum 0.5–1.0 mm diam.), micropyle end with sharp angular edges; cross section 2 or 3 sided, rounded edges, total (or near total) reduction of the sterile cells except in (rare) cultivars/NIS with more than one kernel per NIS; $61 (45-80) \times 33 (25-40) \times 112 (65-110)$ mm; weight 15.4 (12.0–20.9) g (<5% m.c.); shell thickness 3.4 mm (2.8–4.0) mm, moisture content at maturity 3–15%.

1 sometimes 2, very rarely 3, kernels (seeds) per NIS.

Shell (endocarp) in 3 bonded layers (Figure 10b): outer, very hard, lignified wall, woody brown, sometimes with purple anthocyanin pigment colouration; inner (axial), less hard, blotched-white; and inner cell wall, brittle, polished brown.

Kernel-in-testa (KIT)

Ovate with longitudenal grooves, edible, non-endospermic seed with 2 intimately entwined cotyledons enclosed in protective testa; $42~(-55)\times25(-30)\times60~(-72)$ mm; dry weight 3.9~(-5.7) g (<1% m.c.).

Testa in 2 tighty fused parts: outer layer leathery, white when immature, usually brown-mottled red with black veins when mature; inner layer thin transparent airtight (?) membrane. Twin rounded vascular scars after removal from shell.

Kernel oil, edible, fragrant; total oil content 73.6%: saturated 47.9% (palmitic 36.6%, stearic 10.7%, arachidic 0.3%, myristic 0.1%, heptadecanoic 0.1%); monosaturated 27.2% (oleic 26.3%, palmitoleic 0.7%, eicosenoic 0.1%); polyunsaturated 24.8% (linoleic 24.5%, linolenic 0.3%).

Seedling

Germination is epigeous and takes from 5 to 120 days. The shell lid (valve) is slowly forced open at the micropyle end first by pressure from the developing radicle (primary root). The hypocotyl then emerges and quickly pulls the cotyledons (and shell if still attached) clear of the surface. The hypocotyl quickly straightens out and the two green, non-photosynthetic cotyledons flatten out. Cotyledons 2, palmate, 3 lobes (once with 5 (Plate 10b)), green, edible (taste like unripe avocardo), non-photosynthetic, falling off after first true leaf emergence. The first true leaves emerge quickly from a short epicotyl, and the cotyledons soon fall off. The primary (tap) root grows rapidly downwards before lateral roots develop. Hypocotyl emergence to first true leaf emergence takes from 1 to 3 days. First true leaves, opposite, brown turning green.

Uses

The kernels are an important food crop in the Santa Cruz Islands. When fresh, fruits or NIS are hammered open using a stone and the testa removed by hand before the kernel is eaten. Alternatively, kernels or NIS are preserved by slow and continuous drying over kitchen fires enabling the kernels to remain edible for up to 12 months.

The kernels are also inflammable and are reported to have once been used as a primitive candle. A thin reed was inserted in to the kernel as a wick.

The shells are inflammable (with a calorific value of 20 Mj Kg and bulk density of 460 Kg/m³) and are occasionally used as a cooking fuel.

The timber can be used for canoe construction and custom bowls, and is a good fire wood. The oleoresin is occasionally used as lighting oil and incense.

The trees frequently form the middle canopy of multi-story food-garden systems.

APPENDIX 3

LIST OF DETERMINATIONS MADE BY BARRY EVANS

A list of all determinations made by the author at various herbaria is shown to assist taxonomists keep track of common misidentifications with the edible SI species of *Canarium*, *Terminalia* and *Barringtonia*.

Most *Canarium* specimens in the list have been collected and misidentified after Pieter Leenhouts had completed his revision of the genus (Leenhouts 1955, 1956 and 1959).

The frequency of misidentification, e.g. *Canarium salomonense* Burtt. ssp. *salomonense* for *C. harveyi* Seem is indicative of poor mislabelled specimens, the close relationship of some of the species and an over reliance on vernaculars.

Note: Herbaria abbreviations underlined in the Duplicate column in the Table beginning page 80 have been seen and relabelled by the author. Where appropriate, the main criteria for the author's determination is shown in the Comments column.

HERB	REF	COLL DATE	COLLECTOR	LOCATION	OLD NAME	FAMILY	DETERMINATION	DATE	DUPLICATE	COMMENTS
BISH	NGF16787	9/4/64	Henty, E.E.	Bot. Gdn., Lae	C. salomonense Burtt. ssp. papuanum Leenh.		C. kaniense var. globigerum Leenh.	6/91	Canb/L/A/ K/BRI/ Bog/Sing/Syd/ UH/PNH/US/ Lae	from Hoogland 3844 type for CANSAL ssp. pap in Leenh. p355
BISH	610	16/3/58 16/3/58	Barrau, J. Barrau, J.	Guadalcanal Guadalcanal	Barringtonia sp.? Barringtonia sp.?	LECYT LECYT	B. novae-hiberniae Laut B. procera (Miers) Knuth	6/9 1 6/9 1		
BSIP	BSIP18877	20/1/70	Gafui, I.	Choiseul	C. indicum L.	BURSE	C. salomonense Burtt. ssp. salomonense	4/91	K/L	'Adoa'=CANSAL, stipules
BSIP	BSIP19779	1/7/71	Yen, D.E.	Santa Cruz	C. indicum L.	BURSE	C. harveyi Seem. var. nova-hebridiense Leenh.	4/91	BISH/NY	stipules stipules, fl, lvs. checked at BISH
BSIP	BSIP3044	18/2/64	Whitmore, T.C.	Gizo Is.	Canarium	BURSE	C. salomonense Burtt.	4/91	L/K	stipules
BSIP	BSIP3320	19/11/63	Lipaqeto, Z.	N.E. Guadalcanal	c.f. Canarium	BURSE	ssp. salomonense C. harveyi Seem. var. sapidum (Hems.) Leenh.	4/91	L/K	'Mala Adoa'<>CANSAL,
	BSIP6941 BSIP7415	26/10/66 16/11/66	Burn-Murdoch, N Burn-Murdoch, N	S.E. New Georgia Isabel	Haplobus sp. C. salomonensis Burtt.	BURSE BURSE	C. harveyi Seem.	4/91 4/91	Lae Lae/ <u>L</u>	stipules has stipules 'Mala Adoa'<>CANSAL,
BSIP	BSIP7830	7/10/66	Beers, W.	Isabel	C. salomonense Burtt.	BURSE	C. harveyi Seem.	4/91	Lae/L	stipules 'Mala Adoa'<>CANSAL, stipules
BSIP	DCRS 551	21/4/88	Henderson, C.P.		C. indicum L.	BURSE	C. harveyi Seem. var. nova-hebridiense Leenh.	4/91	K	stipules, fr
BSIP BSIP	DCRS 30? BSIP12277 BSIP12360 BSIP19841	1/11/68	Henderson, C.P. Mauriasi, R. Fa'arodo, H. Powell, J.M.	BSIP S.W. Guadalcanal	T. solomensis Exell B. edulis Seem. B. edulis Seem. B. edulis Seem.	COMBR LECYT LECYT LECYT	T. megalocarpa Exell B. novae-hiberniae Laut B. novae-hiberniae Laut B. procera (Miers) Knuth	4/91 4/91 4/91 4/91	K K?/L K?/L BISH/CANB/	fr open calyx, edible fr. open calyx, edible fr. sessile fl. + I., 8-
BSIP	DCRS 293	7/4/88	Henderson, C.P.		B. ararorchasis Merr.	LECYT	B. niedenzuana (K.Sch)	4/91	UPNG K	gonous fr. syn.
BSIP	DCRS 492	1/1/88	Henderson, C.P.		and Per. Barringtonia sp.	LECYT	Knuth B. niedenzuana (K.Sch)	4/91	Κ	
K	BSIP11315	9/8/68	Kotali, C.	S. Vella	Canarium	BURSE	Knuth C. harveyi Seem. var. sapidum (Hems.) Leenh.	2/90	BSIP/L	
	BSIP12143 BSIP13883		Fa'arodo, H. Mauriasi, R.	S.W. Guadalcanal	Canarium <i>C. vitiense</i> A .Gray	BURSE BURSE	C. harveyi Seem. C. salomonense Burtt. ssp. salomonense	9/9 1 2/9 0	BSIP/L BSIP/ <u>L</u> /LAE	Mala'Adoa
K	BSIP14026	19/4/69	Mauriasi, R.		Canarium	BURSE	C. salomonense Burtt.	2/90	BSIP/L	
K	BSIP14407	10/6/69	Mauriasi, R.		Canarium	BURSE	ssp. salomonense C. salomonense Burtt. ssp. salomonense	2/90	BSIP/L	

	•	ı
٠,	,	į

K	BSIP14526	20/6/69	Mauriasi, R.		Canarium	BURSE	C. salomonense Burtt.	2/90	BSIP/L	
K	BSIP15699	28/6/69	Mauriasi, R.		Canarium	BURSE	ssp. salomonense C. salomonense Burtt.	2/90	BSIP/L	
K	BSIP18936	3/2/70	Gafui, I.		C. indicum L.	BURSE	ssp. <i>salomonense C. salomonense</i> Burtt.	2/90	BSIP	
			,	NIW Nam			ssp. salomonense			
K	BSIP3115	20/3/64	Whitmore, T.C.	N.W. New Georgia	C. salomonense Burtt. ssp. salomonense	BORSE	C. narveyi Seem.?	9/91	BSIP/L	
K	BSIP5219	28/2/64	Whitmore, T.C.	S.E. Choiseul	C. salomonense Burtt. ssp. salomonense	BURSE	C. harveyi Seem.	9/ 91	BSIP/L/LAE	large stipules
K	BSIP5292	6/3/64	Whitmore, T.C.	E. Choiseul	C. salomonense Burtt.	BURSE	C. harveyi Seem.?	9/91	BSIP/L	
K	BSIP5299	9/3/64	Whitmore, T.C.	Rob Roy Is, Choiseul	ssp. salomonense C. salomonense Burtt.	BURSE	C. harveyi Seem.	9/91	BSIP/L	
K K	BSIP6738 BSIP9055	26/1/66 1/4/68	Beers, W. Gafui, I.	W. Guadalcanal	ssp. <i>salomonense</i> Canarium <i>C. harveyi</i> Seem.	BURSE BURSE	C. indicum L. var. indicum C. harveyi Seem. var.	9/91 2/90	BSIP/L BSIP/L	
K	BSIP9428	14/5/68	Gatui, I.		Canarium	BURSE	sapidum (Hems.) Leenh. C. salomonense Burtt.	2/90	BSIP/L	
L	BSIP16044	23/8/69	Mauriasi, R.	Isabel	C. salomonense Burtt.	BURSE	ssp. <i>salomonense</i> <i>C. harveyi</i> Seem.	9/91	BSIP	
L	BSIP17539	21/10/69	Gatui, I.	N. Choiseul	ssp. salomonense C. salomonense Burtt.	BURSE	C. harveyi Seem.	9/91	BSIP	
L	BSIP4730	9/9/64	Cowmeadow, A.	N.W. New	ssp. salomonense C. salomonense Burtt.	BURSE	C. harveyi Seem.?	9/91	BSIP	
SUVA	DA1561	23/5/39	Naitasiri	Georgia Nasinu Exp. Sta.	ssp. <i>salomonense</i> <i>C. vulgare</i> Leenh.	BURSE	C. indicum L.	5/91		stipules [det. Smith
			Cundanaan		U	DUDGE	C. indicum L.	E/01		1969 as CANVUL]
	DA20809 K281	1/5/78 23/7/64	Sunderason Nasoni, T.	Naitauba Is.	C. vulgare Leenh. C. harveyi Seem. var. harveyi		C. vitiense A. Gray	5/9 1 5/9 1		stipules
BRI	LAE60148	30/9/73	Foreman, D. and Vinas, A.	Boridi Village, Central District	C. c.f. <i>indicum</i> var.	BURSE	C. indicum L. var. indicum	2/93	A/L/K/Syd/ Lae/Canb	n.b. alt.1250m
BRI	NGF33259	14/2/72	Leach, G.	Lae Bot. Gdns.	C. indicum var. indicum	BURSE	C. vulgare Leenh.	2/93	L/Canb	entire stipules
SYD SYD	762 NGF35705	1/1/31 14/7/67	Waterhouse, J. Kairo, A. and	Solomon Islands Garagos	Canarium Canarium	BURSE BURSE	C. indicum L. var. indicum C. kaniense var.	3/93 3/93	QRS	stipules + fr "Dokoro"
K	3727	23/8/53	Streimann, H. Hoogland, R.D.	subdistrict, Lae 3km N of	C. kaniense Laut	BLIDGE	globigerum Leenh. C. kaniense var.	1/94		(Middle Waria) stipules
K	0/2/	20/0/00	Hoogianu, H.D.	Divinikoari village,	O. Railleile Laut	DOMOE	globigerum Leenh.	1/34		Supules
K	33	27/3/73	Soehoed Sosrodihardjo	N. iv, Papua Mt Cycloop, Jayapura, Irian	Canarium	BURSE	C. indicum L. var. indicum	1/94	L/K/BRI	stipules
QRS		21/3/43		Jaya Karkar Is., PNG	C. polyphyllum	BURSE	C. indicum L. var.	6/94		QRS025093
QRS	Herb. 8053 LAE 59302	5/11/74			K. Schuman Canarium	BURSE	indicum C. lamii Leenh.	6/94		QRS025080

APPENDIX 4

AVERAGE WEIGHT COMPOSITION OF <u>FRESH</u> CANARIUM FRUITS IN SOLOMON ISLANDS

	C. inc	dicum ¹	C. ha	arvey²	C. salomonense ³		
FRUIT PART	(g)	(%)	(g)	(%)	(g)	(%)	
WHOLE FRUIT	33.2	100	41.2	100	12.5	100	
FLESH ⁴	20.6	62	24.9	60	7.5	60	
NUT-IN-SHELL	12.6	38	16.3	40	5.0	40	
SHELL ⁵	9.8	30	10.7	26	3.7	30	
KERNEL-IN-TESTA ⁶	2.9	9	5.6	14	1.3	10	
(DRY KERNEL-IN-TESTA)7	2.0	6	3.9	9	0.9	7	

Notes:

Sample size (n) = minimum of 10 fruits × minimum of 10 forms

- 1. var. indicum
- 2. var. nova-hebridiense
- 3. ssp. salomonense
- 4. 70-80% m.c.
- 5. 3-15% m.c.
- 6. 25-40% m.c.
- 7. <5% m.c., see table 11 for details