AJCB: FP0126

# Exploration of Lichens diversity from Mizoram with addition of *Pyrenula dissimulans* (Pyrenulaceae) a new record to India

Nurpen Meitei Thangjam<sup>1</sup>, Awadhesh Kumar<sup>1\*</sup>, Kewat Sanjay Kumar<sup>2</sup>, Amritesh Chandra Shukla<sup>3</sup>, Dalip Kumar Upreti<sup>4</sup>

<sup>1</sup>Department of Horticulture Aromatic & Medicinal Plants, School of Earth Sciences & Natural Resource Management, Mizoram University, Aizawl 796009, Mizoram, India.

Institute, Rana Pratap Marg, Lucknow 226001, Uttar Pradesh, India

<sup>2</sup>Department of Forestry, Mizoram University, Aizawl 796009, Mizoram, India.

<sup>3</sup>Department of Botany, School of life science, Lucknow University, Lucknow 226001, Uttar Pradesh, India.

<sup>4</sup>Lichenology Laboratory, Plant Diversity Systematics and Herbarium Division, CSIR-National Botanical Research

(Received: May 09, 2020; Revised: May 12, 2020; Accepted: May 14, 2020)

#### **ABSTRACT**

The present paper enumerates 22 lichen species as a new addition to the lichen flora from the Mizoram state of North East India along with *Pyrenula dissimulans* (Pyrenulaceae) as the new record for Indian lichen biota. The research outcome is based on the extensive survey, collection of accession of lichens from the central part of Murlen National Park (MNP) of Mizoram, India. The listed species belonged to 15 genera in 9 families of Lichen community. In recorded lichen species crustose (57.1%) was most frequent growth form followed by fruticose (33.3%) and foliose (9.5%). The present finding also highlights inventory, detailed description and distribution of the studied lichen taxa in the protected area. Since, lichens community is also one of the key took in bio-monitoring of the forest health. Therefore, the documentation and conservation of their species diversity will be valuable for future bio-prospection from the biodiversity rich North East Region of India.

Key words: Bio-monitoring, Documentation, Lichen, Mizoram, Protected area, Pyrenula

#### INTRODUCTION

Lichens are self-sustaining community having symbiotic relationship between fungi (mycobionts) which is the sole and typically controls the relationship and the algal partners (photobionts) which synthesizes food by photosynthesis (Ranković & Kosanić, 2015). Lichens have ability to grow in diverse natural bio-geographic conditions of biosphere on different substratum. India is one of 17 mega-biodiverse countries in the world and with 14.12% species of lichen biota of the world (Chapman, 2009, Singh & Dash, 2014). Sinha et al. (2018) reported the addition of 411 species to the list of Annotated Checklist 2010, the total number of lichens recorded from India as of now is 2714 species. However, in the eastern Himalayan region including Sikkim and the seven North-Eastern states of India are still very sparsely explored for lichen flora. The scientific literatures revealed that lichens exploration in the North East India was mostly began from last two decades only (Singh & Pinokiyo, 2004; Pinokiyo et al., 2008; Rout et al., 2010: Daimari et al., 2014: Devi et al., 2015: Upreti et al., 2015; Singh & Singh, 2016). Further, Logesh et al. (2017) recorded 159 species of lichens from Mizoram NE India. Since, state of Mizoram is part of Indo-Burma biodiversity hot spot, is known for its

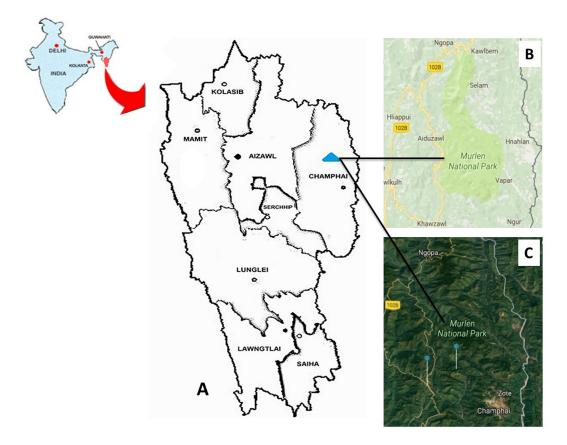
unique, endemic and highly rich biodiversity. As per India State of Forest report, 2015, 88.93% of the total geographical area of the state is under forest cover. But, simultaneously the state and North East region of India is losing its biodiversity due to accelerating anthropogenic activities mainly conversion of forest areas to agriculture (shifting agriculture) and development activities (Grogan et al., 2012). Lichens are unique life forms which are very sensitive to anthropogenic forest disturbances (Rai et al., 2011). The state has one tiger reserve, two national parks and seven wildlife sanctuary accounting for 5.88% (~1240.75 km<sup>2</sup>) of the geographical area of the State. Looking into regional and global change scenario and level of threats to biodiversity it is urgent and timely to explore the unaccounted valuable lichen flora in protected areas of Mizoram. Henceforth the present studies were undertaken to record new distributional records of lichens to the state of Mizoram.

#### **MATERIALS AND METHODS**

#### The Study area

The study area: Murlen National Park (MNP), Champhai district is around 220 km east of Aizawl, the capital of Mizoram, which is situated at N 23°32′42″ to 23°41′36″ (latitude); E 92°13′12″ to 92°27′24″

<sup>\*</sup>Corresponding Author's E-mail: kumarawadhesh9@gmail.com



**Figure 1.** Overview of the study area Murlen National Park (MNP), Champhai district Mizoram, India, A. Map of Mizoram; B & C. Physical and Satellite map of MNP.

(longitude) and having an altitude of 400 m to 1897 m (Figure 1). MNP lies nearby to the Indo-Myanmar boundary and it is highly significant for its closeness to the Chin Hills. The MNP has good dense forest with high canopy cover with minimal penetration of the sunlight to forest floor (Chaudhary, 2018). The field survey was conducted for collection of lichen flora in the month of December 2017 at different altitudes of the central part of the MNP, and collected more than 110 lichen specimens. The Specimens were packed in a lichen herbarium packet with the information of altitude, date, sites of the collection along with their substratum and are deposited in the lichen herbarium of CSIR- National Botanical Research Institute, Lucknow (LWG).

Collected samples were identified on the basis of their morphology, anatomy and chemistry. The morphological features were studied with the help of Leica S8APO stereo-zoom microscope; however, the anatomical features were studied using Leica DM500 compound microscope. The sections were mounted in water for measurement of anatomical structure and later on lactophenol cotton blue was added for its preservation. The colour test were carried out on cortex and medulla with usual chemical regents viz., aqueous potassium hydroxide (K), Steiner's stable para-phenylenediamine (p-PD) and aqueous calcium hypochlorite (C). Thin layer chromatography was performed for identification of the lichen substances in solvent system A (Toluene 180: 1-4 Dioxane 60: Acetic acid 8) following the techniques of Walker & James (1980). The specimens were identified and authenticated with the help of available literatures (Awasthi, 1991, 2007; Nayaka, 2004; Divakar & Upreti, 2005; Sinha & Singh, 2010; Aptroot, 2012; Shukla *et al.*, 2014).

#### TAXONOMIC TREATMENT

Pyrenula dissimulans a new record of India (family Pyrenulaceae)

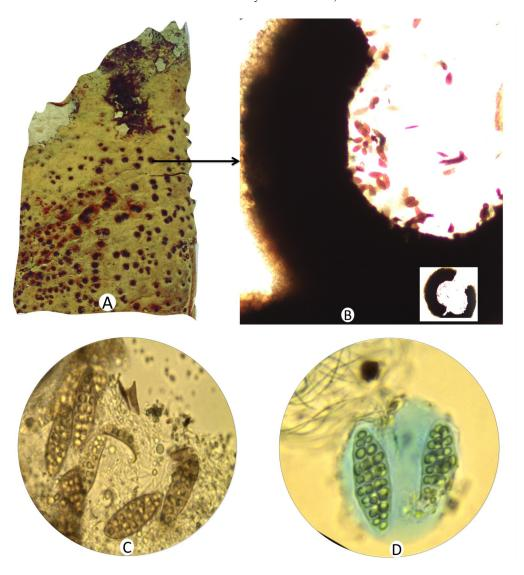
#### Genus Pyrenula

Pyrenula dissimulans (Müll. Arg.) R.C. Harris, 1995

**Basionym:** Pleurothelium dissimulans Müll. Arg., Bot. Jb. 6:387 (1885) (Figure 2).

#### Description

Thallus crustose, corticolous, yellowish, brown to buff smooth without pseudocyphellae and pigment. Ascomata-perithecia, 0.5 to 1.5mm in diameter, osteoleapical, immerse in thallus upto the ostioles or upper part naked, peridium carbonized globose, slightly spreading laterally near the ostioles. Hemathecium-filamentous mostly unbranched, without oil, 4 to 8 spored, as cospores-ellipsoid rounded apically, without oil, 20-45 × 14-2 μm (Figure 2), the species has a neotropical. *Pyrenula dissimulans* is close to *Pyrenula welwitschii* (Upreti & Ajay Singh) Aptroot and *Pyrenula thelemorpha* in morphology and shape of as cospores. However *Pyrenula welwitschii* differs in having smaller size (25-35 μm) and *Pyrenula thelemorpha* has less wide (11-15 μm) size of spore.



**Figure 2.** *Pyrenula dissimulans* (Mull. Arg.) R.C. Harris, (A). Thallus on the bark, (B). T.S. of apothecia, (C). Asci, (D). Asci with ascospores enlarges scale

#### Specimen examined

Murlen National Park (central), N23°38′22.3″E 93°17′44.6″ and 1745 m altitude, on the bark, Nurpen Meitei Thangjam, 16-030757(LWG).

#### Distribution and Habitat

Earlier the species is recorded from Florida (Harris 1995). This species is a new record for India which is found as a Crustose lichens grown on the bark of trees.

## Additions of lichens species new to the state of Mizoram, North East India

#### Family Arthoniaceae

*Cryptothecia dissimilis* Makhija & Patw., Biovigyanam 13(2): 44 (1987) (Figure 3A)

Distribution - C. dissimilis is a new report for Mizoram and is previously recorded from Andaman & Nicobar Islands and Manipur of India.

Specimen examined– India, Mizoram, Champai district, Murlen National Park (central), 1584m altitude, on the bark, Nurpen Meitei Thangjam 16-030754 (LWG).

*Cryptothecia scriblitella* (Nyl.) Makhija & Patw., Biovigyanam 11(1): 8 (1985) (Figure 3B)

**Basionym:** Arthonia scriblitella Nyl., Acta Soc. Sci. fenn. 7(2): 481 (1863)

Arthothelium scriblitellum (Nyl.) Zahlbr., Catalogus Lichenum Universalis 2:133 (1923)

Distribution – *C. scriblitella* is a new report for North East India including Mizoram and is previously reported from Andaman & Nicobar Islands

Specimen examined— India, Mizoram, Champai district, Murlen National Park (central), 1745 m altitude, on the bark, Nurpen Meitei Thangjam, 16-030758 (LWG).

*Herpothallon granulosum* Jagad. Ram & G.P. Sinha, Lichenologist 41(6): 610 (2009) (Figure 3C)

Distribution -H. granulosum is a new report for Mizoram and is previously reported from Meghalaya and West Bengal.

Specimen examined— India, Mizoram, Champai district, Murlen National Park (central), 1768m altitude, on the bark, Nurpen Meitei Thangjam 16-030745 (LWG).

#### Family Brigantiaeaceae

**Brigantiaea nigra** D.D. Awasthi, in Awasthi & Srivastava, Proc. Indian Acad. Sci., Pl. Sci. 99(3): 172 (1989) (Figure 3D)

**Basionym:** Lopadium nigrum (D.D. Awasthi) Kr.P. Singh & G.P. Sinha, Indian Lichens, An Annotated Checklist (Kolkata): 13 (2010).

Distribution -B. nigra is a new report for North East India including Mizoram and is previously recorded from Kerala.

Specimen examined—India, Mizoram, Champai district, Murlen National Park (central), 1594m altitude, on the bark, Nurpen Meitei Thangjam 16-030756 (LWG).

#### **Family Collemataceae**

*Leptogium arisanense* Asahina, J. Jap. Bot. 12: 250-255 (1936) (Figure 3E)

Distribution – *L. arisanense* is a new report for Mizoram and is previously known from Arunachal Pradesh, Manipur, Sikkim and West Bengal.

Specimen examined—India, Mizoram, Champai district, Murlen National Park (central), 1723 m altitude, on the bark, Nurpen Meitei Thangjam 16-030725 (LWG).

**Leptogium moluccanum** (Pers.) Vain., Acta Soc. Fauna Flora fenn. 7 (no. 1): 223 (1890) **Basionym:** Collema moluccanum Gaudichaud-Beaupré, C., Pers., Botanique (Nagpur) 5:203 (1827) (Figure 3F)

Distribution – *L. moluccanum* is a new report for Mizoram and is previously recorded from Andaman & Nicobar Islands, Arunachal Pradesh, Maharashtra, Manipur, Nagaland, Tamil Nadu and West Bengal.

Specimen examined—India, Mizoram, Champai district, Murlen National Park (central), 1749m altitude, on the bark, Nurpen Meitei Thangjam 16-030744 (LWG).

#### Family Graphidaceae

Acanthothecis gracilis Staiger & Kalb, Mycotaxon 73: 99 (1999) (Figure 3G)

Distribution -A. gracilis is a new report for North East India including Mizoram and is previously recorded from Kerala, Tamil Nadu and Maharashtra.

Specimen examined—India, Mizoram, Champai district, Murlen National Park (central), 1584m altitude, on the bark, Nurpen Meitei Thangjam 16-030738 (LWG).

#### Family Parmeliaceae

Bulbothrix isidiza (Nyl.) Hale, Phytologia 28:480 (1974)

**Basionym:** *Parmelia isidiza* Nyl., Bolm Soc. broteriana, Coimbra, sér. 1 3:130 (1884) (Figure 3H)

Distribution – *B. isidiza* is a new report for Mizoram and is previously recorded from Arunachal Pradesh, Karnataka, Kerala, Madhya Pradesh, Manipur, Meghalaya, Maharashtra, Nagaland, Sikkim, Tamil Nadu, Uttar Pradesh, Uttarakhand and West Bengal.

Specimen examined– India, Mizoram, Champai district, Murlen National Park (central), 1629m altitude, on the bark, Nurpen Meitei Thangjam 16-030720 (LWG).

*Hypotrachyna awasthii* Hale & Patw., Bryologist 77(4): 637 (1975) [1974]

**Basionym:** Remototrachyna awasthii (Hale & Patw.) Divakar & A. Crespo, in Divakar, Lumbsch, Ferencová, Prado & Crespo, Am. J. Bot. 97(4): 586 (2010) (Figure 3I)

Distribution – *H. awasthii* is a new report for Mizoram and is previously known from Karnataka, Kerala, Maharashtra, Manipur, Nagaland and Tamil Nadu.

Specimen examined– India, Mizoram, Champai district, Murlen National Park (central), 1765m altitude, on the bark, Nurpen Meitei Thangjam, 16-030707 (LWG).

*Hypotrachyna neosingularis* Divakar, Upreti & Elix, Mycotaxon 80: 355 (2001) (Figure 3J)

Distribution – *H. neosingularis* is a new report for Mizoram and is previously known from Sikkim.

Specimen examined—India, Mizoram, Champai district, Murlen National Park (central), 1743m altitude, on the bark, Nurpen Meitei Thangjam, 16-030733 (LWG).

Myelochroa subaurulenta (Nyl.) Elix & Hale, Mycotaxon 29: 241 (1987) (Figure 3K)

Distribution – *M. subaurulenta* is a new report for Mizoram and is previously recorded from Arunachal Pradesh, Kerala, Nagaland, Sikkim, Tamil Nadu, Uttarakhand and West Bengal.

Specimen examined—India, Mizoram, Champai district, Murlen National Park (central), 1628m altitude, on the bark, Nurpen Meitei Thangjam, 16-030719 (LWG).

**Parmotrema latissimum** (Fée) Hale, Phytologia 28: 337 (1974) (Figure 3L)

Distribution – *P. latissimum* is a new report for North East India including Mizoram and is previously recorded from Himachal Pradesh, Maharastra and West Bengal.

Specimen examined—India, Mizoram, Champai district, Murlen National Park (central), 1734m altitude, on the bark, Nurpen Meitei Thangjam, 16-030724 (LWG).

*Usnea eumitrioides* Motyka, Lich. Gen. Usnea Monogr. 2(1): 322. (1937) (Figure 3M)

Distribution – *U. eumitrioides* is a new report for Mizoram and is previously recorded from Himachal Pradesh, Nagaland, Sikkim, Tamil Nadu, Uttarakhand and West Bengal.

Specimen examined—India, Mizoram, Champai district, Murlen National Park (central), 1478m altitude, on the bark, Nurpen Meitei Thangjam 16-030764 (LWG).

Usnea nipparensis Asahina, Lich. Jpn. 3: 91 (1956)

**Basionym:** *Usnea nipparensis* f. reagens Asahina, J. Jpn. Bot. 47: 257 (1972) (Figure 3N)

Distribution – U. nipparensis is a new report for Mizoram and is previously reported from Sikkim and West Bengal.

Specimen examined—India, Mizoram, Champai district, Murlen National Park (central), 1610m altitude, on the bark, Nurpen Meitei Thangjam 16-030734 (LWG).




Figure 3. (A-U) Habitus A- Cryptothecia dissimilis Makhija & Patw., B- Cryptothecia scriblitella (Nyl.) Makhija & Patw., C- Herpothallon granulosum Jagadeesh & G.P Singha, D- Brigantiaea nigra D.D. Awasthi, E- Leptogium arisanense Asahina, F- Leptogium moluccanum (Pers.) Vain., G- Acanthothecis gracilis Staiger & Kalb, H- Bulbothrix isidiza (Nyl.) Hale, I- Hypotrachyna awasthi Hale & Patw., J- Hypotrachyna neosingularis Divakar, Upreti & Elix, K- Myelochroa subaurulenta (Nyl.) Elix & Hale, L- Parmotrema latissimum (Fée) Hale, M- Usnea eumitrioides Motyka, N- Usnea nipparensis Asahina, O- Heterodermia hypaleuca (Muhl.) Trevis., P- Porina internigrans (Nyl.) Müll. Arg., Q- Porina interstes (Nyl.) Harm., R- Pyrenula platystoma (Müll. Arg.) Aptroot, S- Pyrenula subducta (Nyl.) Müll. Arg., T- Biatora vernalis (L.) Fr., U- Phyllopsora furfuracea Zahlbr.

#### Family Physciaceae

*Heterodermia hypoleuca* (Ach.) Trevis. Atti Soc. Ital. Nat. 11: 615 (1868) (Figure 3O)

Distribution – *H. hypoleuca* is a new report for Mizoram and is previously recorded from Jammu & Kashmir, Maharashtra, Sikkim and Tamil Nadu.

Specimen examined– India, Mizoram, Champai district, Murlen National Park (central), 1749m altitude, on the bark, Nurpen Meitei Thangjam, 16-030762 (LWG).

#### Family Porinaceae

*Porina internigrans* (Nyl.) Müll. Arg., Rep. Australas. Assoc. Advancem. Sci. 1895: 452 (1895) (Figure 3P)

Distribution – *P. internigrans* is a new report for Mizoram and is previously recorded from Andaman & Nicobar Islands, Arunachal Pradesh, Assam, Goa, Karnataka, Kerala, Meghalaya, Nagaland, Tamil Nadu and West Bengal.

Specimen examined– India, Mizoram, Champai district, Murlen National Park (central), 1667m altitude,

on the bark, Numen Meitei Thangjam, 16-030750 (LWG).

*Porina interstes* (Nyl.) Harm., Bull. Soc. Sci. Nancy, sér. 3, 12: 126 (1911) (Figure 3Q)

Distribution – *P. interstes* is a new report for Mizoram and is previously reported from Andaman & Nicobar Islands, Arunachal Pradesh, Goa, Kamataka, Madhya Pradesh, Nagaland, Orissa, Sikkim, Tamil Nadu and West Bengal.

Specimen examined– India, Mizoram, Champai district, Murlen National Park (central), 1764m altitude, on the bark, Nurpen Meitei Thangjam, 16-030701 (LWG).

#### Family Pyrenulaceae

*Pyrenula platystoma* (Müll. Arg.) Aptroot, Lichenologist 44(1): 36 (2011) (Figure 3R)

**Basionym:** Anthracothecium platystomum Müll. Arg., Revue mycol., Toulouse 10 (no. 40): 184 (1888)

Distribution -P. platystoma is a new report for Mizoram and is previously reported from Arunachal Pradesh, Himachal Pradesh, Sikkim, Tamil Nadu, Uttarakhand and West Bengal.

Specimen examined—India, Mizoram, Champai district, Murlen National Park (central), 1721 m altitude, on the bark, Nurpen Meitei Thangjam, 16-030717 (LWG).

*Pyrenula subducta* (Nyl.) Müll. Arg., Flora, Regensburg 67:666 (1884) (Figure 3S)

Distribution -P. subducta is a new report for Mizoram and is previously reported from Manipur and Nagaland.

Specimen examined– India, Mizoram, Champai district, Murlen National Park (central), 1745 m altitude, on the bark, Nurpen Meitei Thangjam, 16-030749 (LWG).

#### Family Ramalinaceae

*Biatora vernalis* (L.) Fr., K. svenska Vetensk-Akad. Handl., ser. 3: 271 (1822) (Figure 3T)

Distribution -B. vernalis is a new report for Mizoram and is previously recorded from Arunachal Pradesh and Manipur.

Specimen examined—India, Mizoram, Champai district, Murlen National Park (central), 1694m altitude, on the bark, Nurpen Meitei Thangjam, 16-030763 (LWG).

*Phyllopsora furfuracea* (Pers.) Zahlbr., in Engler & Prantl, Nat. Pflanzenfam. 1(1):138 (1905) (Figure 3U)

Distribution – P. furfuracea is a new report for North East India including Mizoram and is previously known from Karnataka, Kerala and Uttarakhand.

Specimen examined– India, Mizoram, Champai district, Murlen National Park (central), 1584m altitude, on the bark, Nurpen Meitei Thangjam, 16-030742 (LWG).

Out of 22 species recorded in the present study, the lichen family Parmeliaceae showed it's luxuriantly growth form with 7 species and 5 genera followed by Arthoniaceae with 3 species and 2 genera as well as Pyrenulaceae with 3 species and single genus (Figure 4). Further, Collemataceae with 2 species and single genus,

Porinaceae with 2 species with single genus, Ramalinaceae with 2 species with 2 genera, Brigantiaeaceae, Graphidaceae and Physciaceae were represented by single species of each genera respectively (Table 1; Fig. 3 A -U). The present finding recorded and documented a new species of *Pyrenula* for India (Fig. 2 A-C). Henceforth, this new species *P. dissimulans* will be a contribution to lichen biota of *Pyrenula* genus and the number of earlier reported will be increased by 78 for India.

#### DISCUSSION

The new systematic studies on lichens of Mizoram state were originated recently when Logesh et al. (2017) has reported 159 lichen species as new distributional records from the Mizoram, out of which 14 species were described as a new records for India. Chinlampianga et al. (2013) also reported 10 lichen species from Aizawl. Recently; it has been reported that 20 lichen species showing the diversity and distribution of lichens in this Indo-Burma hotspot region of Champhai district (Thangjam et al., 2019). Apart from taxonomical studies, Shukla et al. (2011) studied the antifungal efficacy of the aqueous and acetone extracts of Stereocaulon sp. and Ramalina sp. frequently growing in the Mizoram. The lichen Cladia aggregata (Swartz) Nyl. (Family Cladoniaceae) has also been reported its efficacy at minimum inhibitory concentrations with different concentration in (mg/mL) of 2.72, 0.63, and 1.28 against fungi namely, Malassezia furfur, M. globosa and M. sympodialis, respectively (Pandey et al., 2013).

The present study area having moist and tropical climate exhibit luxuriant growth of both micro lichens (crustose) and macro lichens (foliose and fruticose). The occurrence of crest forming lichen, genera *Acanthothecis*, *Biatora*, *Brigantiaea*, *Cryptothecia*, *Porina* and *Pyrenula* together with cyanolichens genera *Leptogium* clearly indicates a moist shady habitats of the study area and suitable for lichens colonization. Most of the crustose genera encountered in the study area are known for their wide distribution in tropical evergreen forest of the country (Pinokiyo *et al.*, 2008; Rout *et al.*, 2010).

The occurrence of both foliose parmelioid lichens, *Bulbothrix*, *Hypotrachyna*, *Myelochroa* together with *Usnea* species further indicates a pollution free environmental condition of the MNP.

Upreti (1990,1991) listed few species of *Pyrenula* from the region while describing *Pyrenula* species having *subducta* and *brucea* spore type. Most of reported on *Pyrenula* species were carried out from eastern Himalayan region as well as from Westem Ghats of India, (Ingle *et al.*, 2018). The genus *Pyrenula* is crustose lichen mostly found in evergreen forest; which normally grows on smooth and shaded bark of the higher plants. According to the latest key (Taxonomic details) of the lichens species, there are 226 species of *Pyrenula* was reported from all over the world (Aptroot, 2012); out of this 77 species were reported from India (Ingle *et al.*, 2018) and the present record from Mizoram has raised its number to 78.

Addition of 22 species from a small region of National Park clearly indicates that the state has rich

Table 1. New records of lichen flora to state of Mizoram

| Family          | Genus         | Species   | GF        | Substrata | Field No. | Location |
|-----------------|---------------|---|-----------|-----------|-----------|----------|
| Arthoniaceae    | Cryptothecia  | Cryptothecia dissimilis Makhija & Patw.           | Crustose  | Bark      | 16-030754 | MNP (C)  |
|                 |               | Cryptothecia scriblitella (Nyl.) Makhija & Patw.  | Crustose  | Bark      | 16-030758 | MNP (C)  |
|                 | Herpothallon  | Herpothallon granulosum Jagadeesh                 | Crustose  | Bark      | 16-030745 | MNP (C)  |
| Brigantiaeaceae | Brigantiaea   | Brigantiaea nigra D.D. A wasthi                   | Crustose  | Bark      | 16-030756 | MNP (C)  |
| Collemataceae   | Leptogium     | Leptogium arisanense Asahina                      | Foliose   | Bark      | 16-030725 | MNP (C)  |
|                 |               | Leptogium moluccanum (Pers.) Vain.                | Foliose   | Bark      | 10-030744 | MNP (C)  |
| Graphidaceae    | Acanthothecis | Acanthothecis gracilis Staiger & Kalb             | Crustose  | Bark      | 16-030738 | MNP (C)  |
| Parmeliaceae    | Bulbothrix    | Bulbothrix isidiza (Ny1.) Hale                    | Foliose   | Bark      | 16-030720 | MNP (C)  |
|                 | Hypotrachyna  | Hypotrachyna awasthi Hale & Patw.                 | Foliose   | Bark      | 16-030707 | MNP (C)  |
|                 | Hypotrachyna  | Hypotrachyna neosingularis Divakar, Upreti & Elix | Foliose   | Bark      | 16-030733 | MNP (C)  |
|                 | Myelochroa    | Myelochroa subaurulenta (Nyl.) Elix & Hale        | Foliose   | Bark      | 16-030719 | MNP (C)  |
|                 | Parmotrema    | Parmotrema latissimum (Fée) Hale                  | Foliose   | Bark      | 16-030724 | MNP (C)  |
|                 | Usnea         | Usnea eumitrioides Motyka                         | Fruticose | Bark      | 16-030764 | MNP (C)  |
|                 |               | Usnea nipparensis Asahina                         | Fruticose | Bark      | 16-030734 | MNP (C)  |
| Physciaceae     | Heterodermia  | Heterodermia hypoleuca (Ach.) Trevis.             | Foliose   | Bark      | 16-030762 | MNP (C)  |
| Porinaceae      | Porina        | Porina internigrans (Nyl.) Müll.Arg.              | Crustose  | Bark      | 16-030750 | MNP (C)  |
|                 |               | Ponna interstes (Nyl.) Harm.                      | Crustose  | Bark      | 16-030701 | MNP (C)  |
| Pyrenulaceae    | Pyrenula      | Pyrenula dissimulans (Mull. Arg.) R.C. Harris     | Crustose  | Bark      | 16-030757 | MNP (C)  |
|                 |               | Pyrenula platystoma (Müll. Arg.) Aptroot          | Crustose  | Bark      | 16-030717 | MNP (C)  |
|                 |               | Pyrenula subducta (Nyl.) Müll. Arg.               | Crustose  | Bark      | 16-030749 | MNP (C)  |
| Ramalinaceae    | Biatora       | Biatora vernalis (L.) Fr.                         | Crustose  | Bark      | 16-030763 | MNP (C)  |
|                 | Phyllopsora   | Phyllopsora furfuracea Zahlbr.                    | Crustose  | Bark      | 16-030742 | MNP (C)  |

### **Number of species**

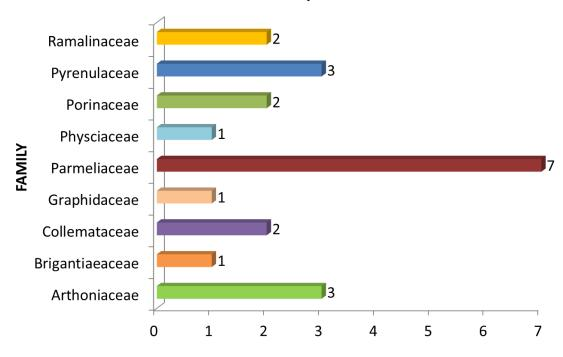


Figure 4. Distribution of lichen species in recorded family

diversity of lichens and there is need of further intensive and extensive survey and documentation in different geographical parts of Mizoram to get a clear picture of lichen diversity in the state. The future lichen exploration in the state will not only bring out some other new lichen taxa to the science but also provide a base for carrying out environmental biomonitoring and other bioprospecting studies filed of lichenology.

#### **ACKNOWLEDGEMENTS**

The authors are thankful to the Director, CSIR-National Botanical Research Institute, Lucknow and Department of Environment, Forests & Climate Change, Government of Mizoram and Department of Horticulture, Aromatic and Medicinal Plants, Mizoram University, Aizawl for providing necessary facilities during compilation of the present work.

#### **REFERENCES**

- Aptroot, A. 2012. A world key to the species of *Anthra-cothecium* and *Pyrenula*. The Lichenologist 44(1): 5-53
- Awasthi, D. D. 1991. A key to the microlichens of India, Nepal and Sri Lanka. Bibliotheca Lichenologica 40: 1-340.
- Awasthi, D. D. 2007. Compendium of the Macrolichens from India, Nepal and Sri Lanka. Bishen Singh Mahendra Pal Singh, Dehra Dun, India.
- Chapman, A. D. 2009. Numbers of Living Species in Australia and the World. 2<sup>nd</sup> edition. Australian Government, Department of the Environment, Water, Heritage and the Arts.

- Chinlampianga, M., Logesh, A. R, Dubey, U., Shukla, A. C. and Upreti, D. K. 2013. Preliminary studies on lichen flom of Mizoram. Science and Technology Journal 1(1): 22-25.
- Choudhary, V. 2018. Murlen National Park complete detail-updated, Abhinav Nature Conservation, http://natureconservation.in/murlen-national-park-complete-detail-updated/. Accessed 1August 2019.
- Daimari, R., Hazarika, N., Hoque, R. R., Nayaka, S. and Upreti, D. K. 2014. New records of epiphytic lichens from three districts of Assam, India. Indian Forester 140(8): 807-811.
- Devi, R. K. S., Rout, J., Upreti, D. K., Nayaka, S. and Pinokiyo, A. 2015. New records of lichens from Manipur State, North-eastem India. Mycosphere 6 (6): 796-813.
- Divakar, P. K. and Upreti, D. K. 2005. Parmelioid Lichens in India (a Revisionary Study). Bishen Singh Mahendra Pal Singh, Dehra Dun, India. Pp. 488.
- Grogan, P., Lalnunmawia, F. and Tripathi, S. K. (2012). Shifting cultivation in steeply sloped regions: a review of management options and research priorities for Mizoram state, Northeast India. Agroforestry Systems 84(2): 163-177.
- Ingle, K. K., Uppadhyay, V., Nayaka, S., Trivedi, S. and Sahoo, D. 2018. New records and an updated key of *Pyrenula* from India. Cryptogam Biodiversity and Assessment. doi: https://doi.org/10.21756/cab.esp7.
- Logesh, A. R., Chinlampianga, M., Shukla, A. C. and Upreti, D. K. 2017. Studies on lichens of Mizoram, Northeast India. Proceedings of the

- National Academy of Sciences, India Section B: Biological Sciences 87(2): 445-457.
- Nayaka, S. 2004. Revisionary studies on lichen genus Lecanora sensulato in India (Doctoral dissertation, Ph. D. Thesis), Dr. RML Avadh University Faizabad, India.
- Pandey, A., Mishra, R. K., Tiwari, A. K., Kumar, A., Bajaj, A. K. and Dikshit, A. 2013. Management of Cosmetic Embarrassment Caused by *Malassezia* spp. with Fruticose Lichen *Cladia* Using Phylogenetic Approach. BioMed Research International. doi: 10.1155/2013/169794
- Pinokiyo, A., Singh, K. P. and Singh, J. S. 2008. Diversity and distribution of lichens in relation to altitude within a protected biodiversity hot spot, north -east India. The Lichenologist 40(1): 47-62.
- Rai, H., Khare, R., Gupta, R. K., and Upreti, D. K. (2011). Terricolous lichens as indicator of anthropogenic disturbances in a high altitude grassland in Garhwal (Westem Himalaya), India. Botanica Orientalis: Journal of Plant Science 8: 16-23.
- Ranković, B. and Kosanić, M. 2015. Lichens as a potential source of bioactive secondary metabolites. In Lichen Secondary Metabolites, Springer, Cham, Pp. 1-26.
- Rout, J., Das, P. and Upreti, D. K. 2010. Epiphytic lichen diversity in a reserve forest in southern Assam, northeast India. Tropical ecology 51(2): 281.
- Shukla, A. C., Chinlampianga, M., Verma, A., Dikshit, A. and Upreti, D. K. 2011. Efficacy and potency of lichens of Mizoram as antimycotic agents. Indian Phytopathology 64(4): 367-370.
- Shukla, P., Upreti, D. K. and Tewari, L. M. 2014. Lichen genus *Usnea* (Parmeliaceae, Ascomycota) in Uttarakhand, India. Current Research in Environment and Applied Mycology 4(2): 188-201.

- Singh, K. P. and Pinokiyo, A. 2004. Four foliicolous lichens new to Indian flora. Geophytology 33(1-2): 119-121.
- Singh, P. and Dash, S. S. 2014. Plant Discoveries 2013— New Genera, Species and New Records. Botanical Survey of India, Kolkata.
- Singh, P. and Singh, K. P. 2016. New distribution records of lichens for the state of Meghalaya, North-East India. Indian Journal of Forestry 39(3): 245-254
- Sinha, G. P. and Singh, K. P. 2010. Indian Lichens-An annotated checklist. Botanical Survey of India, Kolkata, India.
- Sinha, G. P., Nayaka, S. and Joseph, S. 2018. Additions to the checklist of Indian lichens after 2010. Cryptogam Biodiversity and Assessment. DOI: https://doi.org/10.21756/cab.esp16
- Thangjam, N. M., Kumar, A., Shukla, A. C. and Upreti, D. K. 2019. Diversity and Distribution of Lichens in Murlen National Park of Mizoram, India. Environment and Ecology 37(3): 664-672.
- Upreti, D. K. 1990. Lichen genus *Pyrenula* in India-1-*Pyrenula subducta* spore type. Journal of the Hattori Botanical Laboratory 68: 269-278.
- Upreti, D. K. 1991. Lichen genus *Pyrenula* from India: The species with spores of *Pyrenula brunnea* type. Bulletin de la SociétéBotanique de France. Lettres Botaniques 138(3): 241-247.
- Upreti, D. K., Debnath, R., Uppadhyay, V. and Rout, J. 2015. Diversity and distribution of lichens in north and west districts of Tripura. Phytotaxonomy 14: 122-129.
- Walker, F. J. and James, P. W. 1980. A revised guide to microchemical techniques for the identification of lichen products. British Lichen Society, London.

