
Alabama Judicial System

Honorable Drayton Nabers, Jr., Chief Justice



FY 2005 Annual Report & Statistics



FY* 2005 Annual Report

Contents

Letter of Tra	ansmittal from Administrative Director	3
Message fro	m the Chief Justice	4
Year in Revi	ew	8
The Unified	Judicial System	24
The Unified	Judicial System—Structure and Jurisdiction .	25
The Suprem	e Court of Alabama	26
Alabama Co	ourt of Criminal Appeals	28
Alabama Co	ourt of Civil Appeals	30
Supreme Co	urt and State Law Library	32
Judicial Inq	uiry Commission and Court of the Judiciary	
Circuit, Dist	rict, Municipal, and Probate Courts	
Alabama Ju	dicial Circuits	35
Circuit Cou	rt Caseload Statistics	Table 1
District Cou	rt Caseload Statistics	Table 2
Jury Trials a	as a Percent of Caseload Dispositions	Table 3
Jury Expens	ses	Table 4
Jury Costs p	per Trial	Table 5
Municipal C	Court Caseload Statistics	Table 6

PUBLISHED BY: ALABAMA ADMINISTRATIVE OFFICE OF COURTS PUBLIC INFORMATION OFFICE 300 DEXTER AVENUE MONTGOMERY, ALABAMA 36104-3741 334-954-5000

*THE FISCAL YEAR FOR THE UNIFIED JUDICIAL SYSTEM OF ALABAMA IS FROM OCTOBER 1 THRU SEPTEMBER 30.

Letter of Transmittal



ADMINISTRATIVE OFFICE OF COURTS

300 Dexter Avenue Montgomery, Alabama 36104-3741 (334) 954-5000

Drayton Nabers, Jr. Chief Justice Randy Helms Administrative Director of Courts

January 18, 2006

Chief Justice Drayton Nabers, Jr. Supreme Court of Alabama Judicial Building 300 Dexter Avenue Montgomery, AL 36104-3741

Dear Chief Justice Nabers:

In accordance with §12-5-10, Code of Alabama, 1975, I am pleased to submit on behalf of the Administrative Office of Courts, the 2005 Annual Report of the Alabama Unified Judicial System.

This report is an overview of events and a compendium of statistical data for the period from October 1, 2004, through September 30, 2005. In-depth trial court statistical data is also included in this report.

The accomplishments made during fiscal year 2005 reflect the dedication of judges and other court officials and employees to the administration of justice and the management of judicial processes.

Sincerely. Holm ar

Randy Helms Administrative Director of Courts

RH:tt

Annual Report — FY 2005

Message from the Chief Justice

Improving the Quality of Justice

Source: Alabama Bar Journal, January 2006 edition

In the eighteen months I have had the privilege of being this State's Chief Justice, I have been able to witness the strong dedication of employees throughout our judicial system to improving the system and making it more efficient. Judges, clerks, court specialists, judicial assistants, bailiffs, and administrative personnel have all joined in.

When Governor Riley appointed me Chief Justice in June 2004, our courts were faced with a significant financial and administrative challenge. Over 200 employees had been dismissed from both the Administrative Office of Courts (AOC) and the trial courts, resulting in a 25% reduction from scheduled levels of the manpower capacity in our clerks' offices. It was obvious to all that we had to capitalize on every opportunity to increase efficiency.



In November 2004, we appointed a "Process Review Committee" chaired by Judge Rusty Johnson and Circuit Clerk Corinne Hurst and comprised of clerks and judges. The charge was to identify all opportunities to become more efficient through technology and best practices. The Committee worked diligently and expeditiously and submitted a comprehensive list of recommendations. Many of the recommendations have been implemented, while others are under development. Some of the various projects are listed. Your offices may already be benefiting from some of them.

E-Filing

Thanks to the interest shown by attorneys and judges, the electronic filing movement recently gained a tremendous amount of momentum in Alabama. The paper filing system produces literally volumes of files and documents for both attorneys' offices and clerks' offices to maintain. E-Filing will help to decrease the workload, since a majority of the work would be completed, filed, and stored on computers. In January 2005, a survey conducted by the AOC indicated that 93% of attorneys would utilize an electronic filing service and 74% of judges believe that it would be beneficial to the courts. Based on this data, the vast majority of you will be pleased to learn that E-Filing will be available in the courts in the very near future.

The Alabama Judicial System is currently conducting an electronic filing project on a limited basis in the Baldwin County clerk's office with a select group of attorneys and judges. In early 2006, the limited test will expand to Lee, Madison, Montgomery and Russell counties. While the Alabama E-Filing application is modeled on the Federal E-Filing system, the Alabama product has been tailored to accommodate the unique nature of Alabama filings.

The procedural aspects of E-Filing are an issue that has been at the forefront of the project. The court has remained in close contact with the Supreme Court Rules Committee in order to assure that the AlaFile system compliments the present procedural rules and that those rules needing modifications are identified early on.

E-Appellate

E-Appellate is an internet-based application which allows the clerk of the trial court to electronically file the record on appeal with the appellate court clerk's office. Attorneys in an appealed case will be able to log into the application and download a copy of the record on the appeal. The E-Appellate developers are also in the process of enhancing the current model so that attorneys can file briefs and Rule 21 filings.

The electronic appeals system will save the courts a tremendous amount of time. Under the current procedure, the clerk's office must spend protracted time preparing the record on appeal. Additionally, the clerk's office must pay significant postal and shipping costs to send the records to the appellate court. With E-Appellate, the clerk's office will only be required to scan in the pertinent documents and organize the record on appeal and then submit it to the appellate court electronically.

E-Appellate is currently in a pilot program in the trial courts of Lee, Madison, Montgomery and Russell counties. The pilot project will be expanded to other counties as the year progresses, and the site developers will soon complete construction on the brief filing mechanism. In the near future, the product will be available statewide.

<u>AlaVault</u>

When E-Filing is established in the Alabama courts, the clerks will need a centralized location to store filed documents. AlaVault is another internet based application, which permits the clerks to store electronic documents on a server and then retrieve them at a later date. The AOC maintains the application, but each clerk's office is responsible for placing its own files into AlaVault. Not only will electronically filed documents be placed into AlaVault for storage, the clerks' offices will also be able to scan paper documents into image format and place the document into AlaVault.

E-Citation

Under the direction of Dr. Allen Parrish, the CARE Research & Development Laboratory at the University of Alabama produced an application that has revolutionized the manner in which law enforcement officers issue a Uniform Traffic Citation (UTC). E-Citation allows law enforcement officers to issue UTCs with the assistance of a laptop computer. Rather than filling out the UTC by hand, the officer uses a driver's license scanner. When the license is scanned, the individual's data is transmitted to the laptop computer in the officer's patrol car. The data from the license scan immediately fills in most of the E-Citation, and the remaining fields on the UTC can be completed using drop down boxes. The officer prints a hard copy of the ticket to give the driver and transmits the ticket electronically to the AOC. The AOC can then transmit the data to the district courts so there is never a need for manual data entry of the ticket.

The technology not only helps State Troopers alleviate bureaucratic processes on the road, it also relieves the court clerks' offices from having to handle the abundance of UTC paperwork. E-Citation has been expanded to every clerk's office, and the technology will soon be available in all State Trooper vehicles.

Traffic Call Center

Until this year, clerks' offices bore the burden of answering routine questions from drivers who received traffic citations. In March 2005, the AOC formed a centralized bureau for traffic defendants to call concerning routine questions, postponements, and payment options. Presently, over 1,500 phone calls per week are received at the call center. Coupled with the use of an internet site to allow payment of Rule 20 eligible tickets by credit card, the call center has made noticeable differences for clerks' offices. Relieving the clerks of this enormous task has helped to free up a considerable amount of man-hours, which the clerks' offices can dedicate to other matters.

<u>AlaPay</u>

AlaPay is the internet site that is used by defendants to pay fines and costs by using a credit card. With the addition of this convenient method of payment, considerable time is being saved for the offender as well as our clerks' staffs. From January 1, 2005, through November 1, 2005, 17,607 payments have been processed electronically through AlaPay. Much like the Traffic Call Center, AlaPay has helped to save hundreds of man-hours in clerks' offices.

<u>E-Forms</u>

E-Forms is an internet site that functions as a repository for various UJS forms. Created and maintained by the AOC Helpdesk, E-Forms may be accessed by attorneys or the public by logging onto <u>http://eforms.alacourt.gov</u>. Most forms are available in portable document format (PDF) and can be filled out on the computer. This site is one way of providing attorneys and the public with 24-hour access to the court forms.

MIDAS

Model Integrated Defendant Access System (MIDAS) is a case management application, which provides Court Referral Officers (CROs) with a method to organize information on offenders who are referred to them. CROs can log into MIDAS to locate a criminal offender's demographics and criminal history. CROs will have the capability of logging information regarding a defendant, such as when the defendant submits to a drug test. MIDAS is simply a better way to organize criminal information for CROs and will certainly improve their capability of managing criminal offenders.

Income Tax Setoff

In the 2004 Regular Legislative Session, House Bill 303 was passed which allows the courts to intercept State Income Tax Refunds to satisfy delinquent fine accounts in criminal and traffic cases. The AOC has worked closely with the Department of Revenue since the passage of the legislation to help recover a portion of the millions of dollars owed in court cases with outstanding accounts. The program recovered nearly \$1.7 million in outstanding court fines in 2005. The Alabama General Fund will continue to benefit from the income tax setoff program in the coming years, as it has developed into an excellent method of enforcing court orders involving fines.

I am excited at the prospect of these projects enhancing the service that the judiciary provides to attorneys, their clients, and the public as a whole. The court system is always searching for ways to make our courts more efficient. With this continued dedication, the quality of justice in Alabama will continue to improve.



Drayton Nabers, Jr., Chief Justice of the Supreme Court of Alabama

Chief Justice Nabers was appointed Chief Justice of the Supreme Court of Alabama in June 2004 by Governor Bob Riley. He is a 1962 graduate of Princeton University and received his law degree from Yale School of Law in 1965. Following a clerkship for U. S. Supreme Court Justice Hugo Black, Chief Justice Nabers joined the law firm of Cabaniss, Johnston, Gardner, Dumas, and O'Neal in 1967. He joined Protective Life Corporation in 1979, rising to the position of Chairman of the Board and Chief Executive Officer. He retired from that position in 2002 and was appointed Finance Director for the State of Alabama by Governor Riley. He served as Finance Director until his appointment to the Supreme Court.

Improving Efficiency: Process Review Committee

In June of 2004, Drayton Nabers was appointed by Governor Riley to take the helm of Alabama's Judicial System as Chief Justice. On early trips to visit the state's various trial courts, the new Chief Justice repeatedly heard from judges, clerks and employees that the system was deeply troubled and close to dysfunctional.

These troublesome issues were real, a result of the 2003 budget crisis that led to an employee layoff of 25% of the workforce. Judges' key staff members were suddenly gone, clerks' offices were struggling to move priority cases and the system was creeping to a halt. Adding to this dilemma was an overall state budget that was struggling to support Medicaid, Prisons, Public Safety and other equally essential services. The Judicial System's problems would not be solved by the 2004 budget.

Chief Justice Nabers determined that in order for Alabama's court system to offer efficient and quality service to the citizens who rely on the courts, it was critically important to provide court officials and employees with continuing training and education, as neither the laws of the land nor the technological tools used to process cases were standing still. Judge and clerk staffers needed on-going education in their respective areas. Therefore, Chief Justice Nabers made the discovery of additional revenue, sufficient to fund the activities of the Judicial College, a top priority.

During the late summer and early fall, Chief Justice Nabers met with the leadership of the trial courts and chose a dual course. First, a serious attempt would be made to increase the court's budget via the legislative process, but the prospects for securing additional funding were dim. Second, Chief Justice Nabers convened the Process Review Committee, composed of seasoned judicial officials and staff from across Alabama and charged them to find the opportunities in current business processes to streamline the system in the hopes of saving 25% to 30% of the remaining staff's time. In short, the staff-to-work ratio would be equalized by whatever option was successful.

In December 2004, the Process Review Committee, co-chaired by Judge Rusty Johnson and Circuit Clerk Corinne Hurst met for the first time and began the review process. In a day-long meeting, some 23 proposals were discussed ranging from small changes to a major system overhaul. Ultimately, these proposals were divided into two areas: (1) those that offered short term benefits and (2) those that would take longer to prepare and deploy.

Short term objectives included:

- Improved intra system communication;
- Reduced public office hours to allow administrative staff adequate time to prepare court dockets and documents;
- Improved use of technology; and
- Education and training opportunities.

Year in Review

Long term objectives included:

- Acceptance of court filings-in all jurisdictions-in a "ready-to-go" electronic format; and
- Sponsor legislation that would alter current court jurisdictions and responsibilities

Chief Justice Nabers pledged his support to see that both short and long range objectives were met.

In the year since this committee was convened and charged, numerous projects, both large and small, have evolved to carry out these objectives. These projects have been reviewed and further shaped by periodic meetings of the full committee and subcommittees. Meetings are always lively and the debates intense as the members strive to meet their charge.

This year's annual report will further detail the story of several of these projects, but briefly, the successes of the Process Review Committee include:

- <u>E-Citation</u>: Deployment of the E-Citation project, developed in-house in conjunction with the Department of Public Safety, University of Alabama, Federal Motor Carrier Safety Administration and the Administrative Office of Courts. The E-Citation project allows an officer issuing a traffic citation to transfer traffic citations directly to the court's computer, which works to eliminate redundant data entry. Currently 75 troopers and the City of Tuscaloosa have deployed the application. Additional officers will be equipped in FY 2006.
- <u>AlaPay</u>: Deployment of internet-based payment options for traffic and criminal cases. Currently, all counties utilize AlaPay with more than 20,000 transactions and over \$3 million receipted through AlaPay.
- <u>Traffic Call Center</u>: Creation of a Traffic Call Center to handle the high volume of calls dealing with these charges. These calls are diverted from the various clerks' offices and handled by a small dedicated staff. To date, some 55,000 plus calls have been answered.
- <u>E-Appellate</u>: Piloting technology tools to streamline the creation of Records on Appeals and transmitting them to the appropriate appellate court in a paperless process.
- Deploying information web sites such as E-Legal, E-Forms and paperless newsletters to keep system communication at an all time high.
- Re-establishing the Judicial College training programs for officials and employees using funds obtained from the sale of the court's data to attorneys and other customers of the courts.
- Overhauling the system's telecommunications process to improve service and reduce cost.
- <u>AlaFile</u>: Piloting the filing of civil cases electronically. AlaFile has been released as a pilot in two counties to test the viability of technology in the traditional court filing process. Early results point to this being the most dramatic change proposed offering a shaping of the court's administrative process that will meet the challenge of streamlining the business process.

Chief Justice Nabers' charge to the committee has been taken seriously by the committee and it is being carried forth in an aggressive, innovative manner.

Chief Justice's Commission on Professionalism

Within the first few weeks of his appointment, Chief Justice Nabers met with Douglas McElvy, who had recently been elected President of the Alabama State Bar Association. These two leaders expressed a common concern to improve bench and bar relations and identified the need to emphasize professionalism within the legal system. These leaders representing lawyers and judges formed the idea of creating a task to bring a renewed awareness of the need for professionalism. Other leaders within the bar association and the state and federal judiciaries were contacted and in January, 2005, the Chief Justice's Commission on Professionalism held its first meeting.

The blue ribbon commission consists of the Chief Justice, members of the appellate court, circuit judges, district judges, a federal judge, a district attorney, a noted criminal defense advocate, government attorneys and distinguished members of the private bar. Based upon the example and encouragement of a similar commission in Georgia, which was formed over ten years ago, this group worked to identify specific needs and provide recognition for outstanding contributors to the effort. Representatives from the Commission have spoken to new admittees to the Bar during required continuing legal education to provide them with information concerning the work of the Commission and the tools that are being made available to all attorneys, especially those new to the profession. The Chief Justice has conducted a series of town hall meetings across the state in order to not only address the need for professionalism but to identify the particular needs of attorneys and judges across the state. These meetings have proven to be extremely popular and well attended, again demonstrating not only the need for an emphasis on professionalism but an appreciation for the Commission's active role in providing avenues for expressions of the need. Local judges' and attorneys' participation in these programs allow the Commission's notion of "localism" to be demonstrated. The particular needs of a community and members of the legal professional within that community are identified at these meetings by both discussion in open forums and written surveys. This information allows the Commission to not only assist local leaders in ways to address these issues but further to have a broader vision of the state-wide needs and its variations. Differing perspectives within the bench and bar further allow the Commission to create and support programs that will not only promote professionalism but will assist in the on-going efforts to keep it forefront in the minds of attorneys and judges alike.

As a result of the first series of town hall meetings, the Commission approved several pilot programs created to address the needs identified in these meetings. Mentoring of young attorneys, various programs designed to encourage civility and professionalism during litigation and awards for outstanding professionalism are examples of the pilot programs that have been endorsed by the Commission. The first annual Chief Justice's Award for Professionalism will be awarded in July, 2006, at the annual meeting of the Alabama State Bar Association.

Judicial College Training Sessions Resume

Following the budget crisis faced by Alabama's Judicial System in 2003, all training opportunities offered by the Judicial College were suspended. In addition, staffing for the College was reduced through layoffs of Administrative Office of Courts' personnel necessitated by the budget shortfall.

After a careful review of all revenue sources, it was determined that fee income generated by the sharing of data with the legal and business community was undervalued. Following a restructuring of contractual agreements with AlaCourt.com, additional fee income was produced that allowed for the budget of the Judicial College to be restored. As part of this restoration, personnel were added to return the Judicial College to a full staffing level.

With these enhancements, the Alabama Judicial College is now coordinating conferences for the following groups: Judges' Annual and Mid-Winter; Circuit Clerks' Annual and Mid-Winter; Court Reporters; Judicial Assistants; Court Specialists; Juvenile Probation Officers and Orientation for new judges. The resumption of

Income Tax Refund Intercept Program a Success

In 1981, the Alabama Legislature passed an Act authorizing the Department of Revenue to intercept state tax refunds from individuals owing monies to certain state agencies. This act was codified into Section 40-18-100, Code of Alabama, 1975. This statute was amended in 2004 by Act #2004-505 to add the Alabama Judicial System to the list of agencies that are authorized recipients of intercepted state tax refund monies.

To take advantage of this Act, the Unified Judicial System's Income Tax Refund Intercept Program was initiated in 2005 for the 2004 tax year. The UJS provides the Department of Revenue with a list of names and social security numbers of people delinquent in the payment of court ordered payments. As income tax refunds are processed, the Department of Revenue matches them with the UJS delinquent payment listing.

The Department of Revenue transfers the refunds to the Administrative Office of Courts which in turn electronically transfers them to the appropriate circuit clerks' offices. The circuit clerks' offices are notified of the amounts transferred and the cases to which the money should be applied. The refund recipient is notified by the Department of Revenue that their state income tax refund has been intercepted, along with the reason for the interception.

The Income Tax Refund Intercept Program was very successful in 2005, netting the Unified Judicial System over \$1.3 million in delinquent courtordered payments. A website is being developed to provide the public with information about the Income Tax Refund Intercept Program. This website will also be used to facilitate the exchange of information between the Administrative Office of Courts and the circuit clerks' offices concerning the interception and applications of the income tax intercept monies.



Technology

Introduction

The Alabama Judicial System has had a successful history of deploying technology projects that enhance the operation of the court system. Since 1982, the technology staff has worked with court officials and employees to produce comprehensive solutions to the courts' needs.

Technological progress has continued in FY 2005. Major elements of this year's work included projects to capture data at the point of origin rather than manual entry of data by court specialists afterwards. Not only will this speed the administrative aspects of case processing, but accuracy will also improve.

E-Citation: Streamlining the Traffic Ticket Process

Traffic citations are the most numerous case types filed in the Alabama Judicial System. In FY 2005, some 350,000 traffic cases were filed, accounting for 47% of all district court cases. While individual traffic cases require less time than other cases within district court jurisdictions, they still lead the way in the amount of revenue collected, enforcement activities and generation of contact with the general public. In short, as traffic case processing can be streamlined, the entire court process will be improved.

The E-Citation application was developed as a partnership among the Administrative Office of Courts, the Department of Public Safety, the Federal Motor Carrier Safety Administration and the University of Alabama. While each of the government partners had specific objectives concerning the benefits needed for their agency, the final product has proven to be a success for all. Currently in version 3.0, the application has been released to 75 state troopers and the City of Tuscaloosa. E-Citation will be released to additional law enforcement agencies during FY 2006.

The court system's initial objective for the project was to streamline the ticket docketing process. E-Citation meets and exceeds this goal by providing a method for officers to issue a paper ticket at roadside and then transmit the electronic version directly to the court's case management system. The ticket arrives with no errors, no interpretation of an officer's handwriting and no data entry.

In addition to ticket acceptance, other innovations have occurred in the traffic adjudication process. During FY 2005, an internet-based credit card acceptance process was created that has resulted in the receipting of some \$3 million to date. Accompanying the credit card process was the creation of a statewide Traffic Call Center for traffic defendants to contact for routine inquiries regarding their case. Coupled with the existing electronic disposition reporting to the state's Driver's History Repository, the cumulative changes concerning traffic case processing have been truly significant.

E-Appellate: Streamlining the Appeal Record Preparation Process

Perhaps the polar opposite of traffic citations (high volume but processed quickly) are trial court appeals (low volume but involve difficult and tedious record assembly). FY 2005 brought forth a pilot project focusing on the use of technology by trial court clerks to assemble, organize, number and transmit trial court records on appeal. The pilot, launched in Russell, Montgomery, Lee and Madison counties, has proven very successful with over 1,443 records prepared. The largest record prepared to date has numbered some 1,633 pages. This pilot promises to save both court specialist man-hours from improved record preparation and costs associated with copying and mailing appeals that may number in the thousands of pages. The project will be expanded to additional sites in 2006.

AlaVault: Improving Electronic Record Storage and Retrieval

The Alabama Judicial System has utilized document imaging technology since 1998. FY 2005 saw the advent of a revised imaging process that brought more benefits to participating clerks' offices. AlaVault, the newly deployed document imaging application is fundamentally improved from the earlier version. Fully utilizing MS SQL as the retrieval and storage platform, AlaVault allows the quick scanning of documents from the client side and a browser-based interface for record retrieval.

Such technologies also allow the integration of documents to other applications such as AlaCourt.

More importantly, AlaVault allows the importation and storage of images from sources other than direct scanning. In short, AlaVault is a necessary building block that will allow the creation of applications such as E-Appellate and E-Filing.



Currently, AlaVault contains 90,000,000 images of court case documents with some 8,000 images being added on a weekly basis. To contain the volume of images stored, the AOC recently deployed a 5 terabyte SAN, expandable to 12 terabytes.

MIDAS: Helping Law Enforcement Track Criminal Defendants

As the state prison overcrowding problem has continued to escalate, more judges have turned to alternative sentencing such as Court Referral, Drug Court and Community Corrections. FY 2005 saw the expansion of these programs to an all time high of 28 participating counties. The Alabama Sentencing Commission's recommendation that such programs be made available to all 67 counties led the AOC to develop and deploy a client tracking system to provide judges and supervising personnel with a medium for tracking and assessing the status of defendants.

The Model Integrated Defendant Assessment System (MIDAS) is now used by all but 5 alternative sentencing programs to enter and track defendants ordered into the program. Some 25,000 clients have been entered into MIDAS by over 250 supervision officers throughout the state. In addition to providing tools for appointments, drug screens, case notes, photographs and assessments, MIDAS allows users to receipt and disburse client supervision fees. To date, some \$4.5 million has been receipted.

One highly innovative feature of MIDAS is an on-board monitoring feature known as ALERT. ALERT passively tracks a client and notifies via email the supervising officer of activity involving subsequent cases or warrants filed in the Alabama Judicial System and any NCIC records checks. This tracking system allows the supervising officer insight into the behaviors of the client that goes far beyond normal monitoring efforts.

AlaFile: Bringing Court Filing into the 21st Century

The crowning achievement of the many technological innovations of FY 2005, is undoubtedly the advent of AlaFile, the Alabama Judicial System's E-Filing application. Implemented in late FY 2005 in only two courts, the 28th Judicial Circuit (Baldwin County) and the 23rd Judicial Circuit (Madison County), the early results of the pilot program indicate that the application may fundamentally transform the filing system in Alabama.

E-Filing piloting was approved by the Alabama Supreme Court in the summer of 2005 and allows the Administrative Director of Courts broad discretion to direct and shape the program to satisfy attorney and system users. The application is the result of a partnership between the Alabama Judicial System and its agent for commercial data sales, On-Line Information Services (AlaCourt).

As with E-Citation, AlaFile is designed to allow case data to be transmitted electronically by the data creator directly to the court's case management system. This again streamlines the data entry portion of the court specialists' duties, ensuring accuracy and timeliness of case filings. Filing attorneys and parties benefit from: (1) submitting pleadings to courthouses remotely, (2) immediately receiving appropriate filing receipts, and (3) the ability to file documents 7 days a week, 24 hours a day.

AlaFile includes the ability to pay necessary filing fees by credit card or Automated Clearing House (ACH) drafts. Judges may rule on motions or set hearings using the system to generate orders, notice dates and time and request additional briefs from attorneys.

Plans for 2006 call for the expansion of AlaFile to all 67 counties, institutionalization of E-Filing within the Alabama Rules of Civil Procedure and an aggressive training component for attorneys and court personnel. By the end of 2006, the business process of filing civil cases and documents in the Alabama Judicial System will reflect a state of the art technology capability.

AlaPay.com Provides Court Payment Option

In FY 2005, the Unified Judicial System partnered with AlaPay.com to provide the citizens of Alabama with a convenient traffic citation payment option. Through the use of the internet website <u>www.alapay.com</u> or a toll free telephone number, citizens may pay traffic citations that do not require a court appearance by either credit card or debit card. This process eliminates time consuming trips to the local courthouse to make these payments and also frees up employees in the circuit clerks' offices to work on other vital and time sensitive matters in their offices.

These payments are accomplished through an easy, step-by-step process by the payer and are credited in the circuit clerk's office with minimal intervention by the clerk's employees. The credit card payment is collected by AlaPay.com then electronically transmitted into the bank account of the appropriate circuit clerk. The circuit clerk's office receives email notification that a payment has been made and the funds have been transferred. They then access a payment screen on the State Judicial Information System's computer system and apply that payment to the appropriate case. Most individuals paying their traffic citations by this method have been referred to the AlaPay.com internet website by the Alabama Traffic Service Center.

Currently, traffic payments are the only type of court payments being paid through AlaPay.com. However, the program is being refined to allow district and circuit criminal court payments through the AlaPay.com website or its toll free telephone number. Additionally, a program to accept credit/debit card payments for civil filing fees is being planned. This will work in conjunction with the new civil case electronic filing process. Electronic filing (E-Filing) and payment of the associated civil filing fees will provide a stream-lined civil filing process in the Alabama court system.

Alabama Traffic Service Center Created

The Alabama Traffic Service Center (ATSC) began operation in March 2005, to serve as the central, statewide information clearinghouse for traffic citation information for the citizens of Alabama. The ATSC uses a toll free telephone number and an internet website to provide this service. County specific information is provided concerning fine and cost payment amounts, court date requirements, mailing addresses of where payments can be mailed (if permissible) and instructions as to how payments can be made through the use of the AlaPay.com website or their toll free telephone payment line.

During its 10-month existence, the ATSC received 174,032 calls and by December, the time devoted to calls and traffic citation payments was greater than the equivalent workload of 13.5 full-time employees. A new internet based telephone system to manage the calls to the ATSC was installed to route calls to available attendants and to track the calls being received.

In addition to the toll free telephone number service, the ATSC provides an internet website to the citizens of Alabama. This website, accessed through the Administrative Office of Courts' website, <u>www.alacourt.gov</u>, provides most of the same information available through the ATSC's telephone service. Additionally, this website provides a link to AlaPay.com for direct online payments of traffic citations. Traffic citations that can be paid without court appearances can be paid by either credit or debit cards through AlaPay.com.

The primary goal of the ATSC is to relieve the circuit clerks' offices of as many traffic-related telephone calls and walk-in questions as possible, thereby allowing their employees to devote more manpower hours to other vital and time-consuming duties of their offices. In its first 10 months of existence, the ATSC has been very successful in meeting this goal.

E-Forms and E-Legal

Accessibility is key to generating a more efficient Judicial System. Through technology, the Alabama Judicial System can make information more accessible to judges, court clerks, court personnel, and the general public. In 2005, the Administrative Office of Courts created and unveiled two websites, E-Forms and E-Legal, which will help to streamline the information process to employees of the UJS and the public.

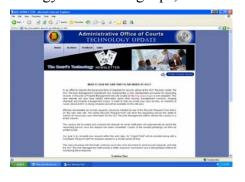
E-Forms: E-Forms is a repository for UJS forms. By logging onto <u>http://eforms.alacourt.gov</u>, an attorney or any member of the public can access a variety of court forms. Most forms are available in portable document format (PDF) and can be filled out on the computer. The site is managed by the AOC Helpdesk and as new forms are modified or new forms are created, the Helpdesk uploads them to E-Forms. This site is one way of providing attorneys and the public with 24-hour access to the courts.

E-Legal: In order to provide judges, clerks, and UJS personnel with up-to-date legal news, AOC has created E-Legal. E-Legal can be accessed by logging onto <u>http://elegal.alacourt.gov</u>. While members of the public will have limited access to information on E-Legal, judges, clerks, and UJS personnel will have a user ID and password to log in to view material pertinent to their official duties. For example, E-Legal will provide judges with updates on case law affecting the UJS. Clerks and court specialists can utilize the site to view frequently asked questions regarding filing procedures. All E-Legal users will also have access to legislation updates, Supreme Court Orders, updates and changes in Supreme Court Rules, UJS documents and all other material that requires mass distribution to the UJS. AOC will continue to provide the UJS with weekly mail-outs, but E-Legal will provide instantaneous access to essential information.

Newsletter: Technology Update

This newsletter is an effort on the part of the Administrative Office of Courts (AOC) to keep court personnel informed of cutting edge technology and learning opportunities available to them. Since its inception, there have been articles on divisions and employees within MIS, technology and training tips, the new

phone system and contact information, the DSL project and more. It also introduced programs such as E-Appellate, AlaPay, AlaFile, E-Leave and online records request and training registration. These technology articles, coupled with posting training schedules, help get the word out to the courthouses in the most cost-efficient way. We also feature new and retiring employees, birthdays and special announcements. This section helps people around the state to get to know each other better and build a sense of community within the courts.



Year in Review

<u>Juvenile</u>

Juvenile Code Revision

Since his appointment as Alabama's Chief Justice, Justice Nabers has shown a strong commitment to reforming Alabama's juvenile law. A committee, comprised of members representing a broad range of interests and knowledge, was formed to clarify, simplify and reorganize the juvenile code.

The committee has met numerous times since August 2004, and their efforts have resulted in a comprehensive juvenile code re-write bill, which was introduced in the 2006 Alabama Legislative Regular Session. The proposed amendments to the juvenile law include, among other things, key changes in certain definitions such as what constitutes a delinquent act and expanded other definitions such as dependency to include abuse, neglect, sexual abuse and sexual exploitation.

The proposed amendments to the existing law also change and clarify the duties and responsibilities of court referees who hear child support and juvenile matters, as well as add some minimum duties for guardians ad litem.

Education

In addition to the changes in Alabama's Juvenile Code which would clarify the duties of court referees and guardians ad litem, the Administrative Office of Courts has conducted legal education and informative seminars for both guardians ad litem and court referees during the past year.

Certification training seminars for guardians ad litem have been held throughout the state. These regional seminars included segments on federal and state child welfare laws, including Title IV-E eligibility requirements, as well as the Health Insurance Portability and Privacy Act (HIPPA) and the roles and responsibilities of guardians ad litem. A list of those attorneys who completed the training was then sent to presiding judges throughout the state to be used for the appointments of these guardians in juvenile matters.

Additionally, following an audit of all court referees by the Legal Division of the Administrative Office of Courts, Chief Justice Nabers directed the AOC Legal Division to conduct a mandatory training session for all court referees and their supervising judges. The training was held at the Judicial Building in Montgomery on August 19, 2005.

The purpose of the training session was to discuss the roles, duties and responsibilities of the court referee and to ensure that all of the provisions of the Supreme Court Rule and the Alabama statute were being followed. As a direct result of that session, a new Supreme Court Rule defining and clarifying the roles, duties and responsibilities of referees was entered.

Department of Youth Services

The Chief Justice's commitment to reforming the juvenile law and the way that it is administered in the State of Alabama, is further exemplified by the renewed relationship between the courts and the Department of Youth Services (DYS).

Chief Justice Nabers selected Associate Justice Patti Smith to lead a committee to establish better dialogue and communication between the courts, law enforcement and DYS. These agencies are working together to better facilitate all stages of the Juvenile Justice System and to conduct them in the most efficient manner possible, while affording juvenile offenders with all possible constitutional protections. This committee has identified several areas where services could either be combined or coordinated in order to provide better services at a reduced cost to all agencies involved. Steps are being taken to investigate the use of technology in the Juvenile Justice System to further enhance services to both the affected young people and their families.

<u>Committee on Juvenile Probation</u> <u>"Best Practices" Manual</u>

In the fall of 2005, Chief Justice Nabers asked a small group of Juvenile Probation Officers, Juvenile Court Judges and UJS Clerks to begin work on a practical manual that would be of assistance to Juvenile Court personnel, especially probations officers, in their day to day work. The Chief Justice had asked for and received suggestions from the Juvenile Justice Steering Committee about pressing needs of the Juvenile Justice System.

The group has met twice and a sub-group of Juvenile Probation Officers has met separately to identify specific areas to be addressed in the manual and to outline content for the areas. The group, with the assistance of AOC staff, has discovered similar works undertaken elsewhere in the country, including the "Desktop Guide to Good Juvenile Probation Practice" published by The National Center for Juvenile Justice. These products from outside our state should help in the organizational and developmental stages of this project. The group especially desires to make the manual Alabama-specific and replete with practical guides to veterans as well as beginning probation officers in our state's Juvenile Justice System.

Juvenile Justice professionals outside of the group will be called upon to provide comments and suggestions from time to time. The group anticipates that the manual will be completed by late spring or early summer of this year. The project is being chaired by Retired Circuit Judge John W. Davis of Montgomery.

The Chief Justice's Task Force on Indigent Defense

In June, 2005, the Chief Justice created a task force to study the need to provide indigent defense services in the criminal and juvenile courts. Earlier in the year, in response to an Attorney General's opinion, the Comptroller had ceased to pay appointed counsel for overhead expenses incurred during indigent or juvenile representation. The costs of providing indigent defense had increased dramatically, resulting in a total expenditure of over \$45 million in the last fiscal year that overhead expenses were paid. While bills were filed to recoup overhead expenses in the legislature, reports of abuses of the system were read during debates on those bills. There was tremendous outcry from the legislature concerning control of such spending.

As Chief Justice, Drayton Nabers' concern was ensuring that those charged with criminal offense and children involved in our juvenile and family courts were provided with adequate representation. However, the present system of providing such services through collections of the Fair Trial Tax Fund was not providing sufficient revenue, thereby creating a need for supplemental funding through the State General Fund. Without a budget to provide these services, the supplements from the General Fund were open ended. In response to this need, the Chief Justice formed a task force to study the issues and charged that task force with creating a viable solution to the need to providing indigent defense services at a fair and reasonable price to the people of the State of Alabama.

Retired Supreme Court Justice Gorman Houston was named as Chairman of the Chief Justice's Task Force on Indigent Defense. Representatives of interested parties were asked to be on the Task Force, including criminal defense attorneys, capital litigation advocates, advocates for indigent defense services, prosecutors, public defenders, members of both the House of Representatives and the Senate, circuit and district judges and representatives from the court system. After months of meetings and consideration and the use of a nationally recognized consultant on indigent defense services, this task force endorsed the creation of a statewide Commission to oversee the provision of indigent defense services which would work with local authorities to define the types of services to be provided in each circuit. The recommendation of the Task Force was that the Commission receive an annual appropriation from the General Fund from which to provide these services, thereby providing the constitutional protection to the citizens and providing a mechanism for fiscal accountability and responsibility in providing those services.

The work of the Task Force was presented to the Alabama Legislature in January, 2006, under the sponsorship and endorsement of the members of the Task Force who serve in the legislature.

Courthouse Security Committee Issues Recommendations

The Alabama Supreme Court, in an order dated December 12, 1997, provided for the establishment of a Trial Court Security Plan to be implemented in all of the judicial circuits in Alabama. The plan called for the establishment of a Courthouse Security Committee for each county in the state. Each committee was charged with the responsibility of developing a security plan for each court facility.

Following the violent, court-related attacks in Atlanta and Chicago, Chief Justice Drayton Nabers took proactive steps to protect court officials and employees in Alabama's trial courts. His first action was the appointment of a diverse committee to address this concern. The committee was chaired by Chief Justice Nabers and the membership included: President of the Circuit Judges' Association, President of the District Judges' Association, Executive Director of the Office of Prosecution Services, Executive Director of the Alabama Sheriff's Association, Executive Director of the Chiefs of Police Association, Executive Director of the Association of County Commissions and the City of Montgomery Chief of Police. Staff support was provided by the Court Security Coordinator for the Administrative Office of Courts.

After several meetings of the committee, a comprehensive compilation of "Recommendations for Court Security" was adopted. These recommendations include in-depth guidelines concerning the following subjects: Firearms Policy; Incident Reporting; Security Measures Outside the Courtroom; Security Measures Inside the Courtroom and Training. In recognition of the physical differences and limitations that exist in courthouses and judicial facilities throughout the state and the fiscal limitations of both the state and individual counties, it was suggested by the Committee that these recommendations be phased in over a period of time. The phase-in was divided into three separate tiers.

Tier One includes: (1) Activation of local security committees; (2) Adoption of the Firearms Policy; and (3) Installation of basic security equipment including walk-thru magnetometers, X-ray equipment, duress alarms, video cameras and electronic locking devices.

Tier Two includes: (1) Implementation of security measures inside the courtroom; (2) Implement training needs; and (3) Address the process for reporting incidents.

Tier Three includes addressing the implementation of security measures outside the courtroom.

Following the publication of these recommendations, Chief Justice Nabers requested and received \$1.2 million from the Governor's Emergency Fund for the purpose of purchasing basic security equipment that was identified in Tier One. These funds are being allocated to local courts on a first-come, first-serve basis.

The recommendations for court security coupled with the purchase of additional security equipment will help ensure that our court officials and employees are allowed to perform their duties in a safer environment.

Year in Review

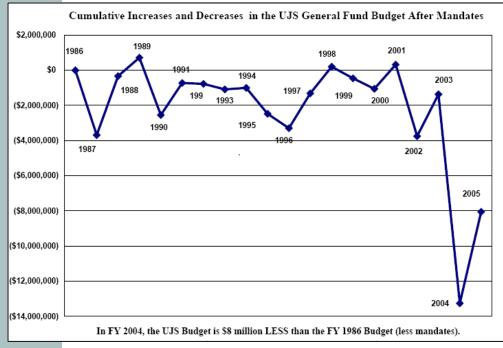
Budget of the Judiciary

The Finance Division at the AOC is comprised of the following sections: expense accounting (payment of purchases and services); purchasing (requisition and approval of purchases); grants management; payroll; printing and the budget.

Budget responsibilities include preparation of the budget request, preparation of an in-house working budget referred to as the operations plan, and the management of that plan throughout the year. The budget request is submitted to the Governor annually for review and for his judicial budget recommendation. The Governor's recommendation is included in the executive budget presented to the legislature where it can either be enacted into law as recommended or modified. Once the budget becomes law, the operations plan is developed at a spending level that can maintain operations throughout the fiscal year.

FY 2004 budget cuts caused a lay-off in the UJS of 212 circuit clerks' office employees and 180 employees who worked in the judges' offices. Judicial College training seminars and merit raises were suspended. Purchase of supplies and equipment were severely limited. A conditional appropriation released in late February 2004, provided funding for the remaining seven months of FY 2004 and the return of 129 of the clerks' employees and 111 of the judges' employees. In FY 2005, the Legislature increased the General Fund budget by \$8 million, which provided a full year's funding for the 240 employees rehired in FY 2004. As a result of certain fee increases imposed at the request of Chief Justice Nabers, Judicial College meetings were reinstated. In addition, the budget increase provided funding for uncontrolled cost increases such as health insurance and retirement rate increases. In lieu of reinstating or filling the 152 positions remaining vacant from the FY 2004 lay-off, UJS officials elected to reinstate merit raises.

The chart below shows an overall decline in the budget since FY 1986 when mandated cost increases are considered. In FY 2005, the UJS budget was \$8 million less than the FY 1986 General Fund budget after mandates.



Judicial System Budget

FY 2006-2007 General Fund Budget Request

Three Year Summary

		FY 2005-2006	FY 2006-2007	\$	%
	FY 2004-2005	Operating	Budget	Increase	Increase
	Expenditures	Budget	Request	(Decrease)	(Decrease)
General Fund:					
Unified Judicial System	\$129,068,379	\$135,365,262	\$148,761,551	\$13,396,289	9.90%
Supreme Court	7,762,972	8,147,532	8,537,640	390,108	4.79%
Court of Criminal Appeals	3,684,938	3,869,470	4,199,286	329,816	8.52%
Court of Civil Appeals	3,262,642	3,435,119	3,726,577	291,458	8.48%
Supreme Court Law Library	1,337,850	1,444,054	1,696,408	252,354	17.48%
Judicial Inquiry Commission	336,913	339,773	373,725	33,952	9.99%
Fotal UJS General Fund	\$145,453,694	\$152,601,210	\$167,295,187	\$14,693,977	9.63%
Grants and Trust Funds:					
Capital Improvement Fund	\$4,008,835				
Advanced Tech. and Data Ex. Fd.	\$2,775,876	\$4,000,000	\$4,050,272	50,272	1.26%
Mandatory Treatment Program	3,110,097	4,431,791	4,441,245	9,454	0.21%
luvenile Prob. Serv. Fd Tobacco	4,562,066	6,262,343	5,361,488	(900,855)	-14.39%
Juvenile Prob. Serv. Fd County	3,974,899	1,229,687	0	(1,229,687)	-100.00%
Court Automation	824,546	1,521,562	3,511,988	1,990,426	130.81%
Federal Funds	5,644,235	9,268,515	7,238,243	(2,030,272)	-21.91%
Fotal Grants and Trust Funds	\$24,900,554	\$26,713,898	\$24,603,236	(\$2,110,662)	-7.90%

Personnel

During FY 2005, the Personnel Division provided services for approximately 2,200 employees which include the appellate judges and staff, trial court officials and staff and the Administrative Office of Courts' Staff.

UJS EMPLOYEES & PERSONNEL							
Appellate Courts	163						
Supernumerary Positions	109						
Field Employees- including elected officials	1,838						
Administrative Office of Courts	92						
Total	2,202						

Responsibilities of the Personnel Division are:

- Process and maintain all employees' records and position control for appointed authorities, all appointments, separations, promotions, probationary and annual raises, disciplinary actions, longevity bonuses and miscellaneous actions such as taxes, address and name changes
- Testing and recruitment
- Provides training and counseling on employment issues
- Monitors and makes recommendations for pay and classification modifications
- Audits court personnel payrolls and leave accounts
- Maintains and updates personnel publications and materials



The Automated Leave System, known as E-Leave, was introduced in FY 2005. It was piloted within the Administrative Office of Courts and in FY 2006 will be implemented throughout the UJS.

Alabama's Unified Judicial System



The Judicial Article Implementation Act (Act 1205) of 1975 revised the Alabama Court System and prescribed the pattern for its operation.

The major changes included:

- Over 400 trial courts were reorganized into a unified system.
- Judges were required to be lawyers (Probate Judges excluded).
- Uniform jurisdictions were established for all trial courts.
- Judges were prohibited from re-election or appointment after age 70.
- Authority was granted to the Supreme Court to adopt rules pertaining to the administration of courts governing practice and procedure.
- Provisions provided for the adoption of "Canons of Judicial Ethics."
- Provisions were made for the flexible assignment of judges.
- A central judicial administration system was built into the Constitution.
- Provisions were made for a Judicial Compensation Commission.
- A Judicial Inquiry Commission and a Court of the Judiciary were created.

Amendment 328 of the Alabama Constitution of 1901 further provided for the exclusive judicial power of the State to be vested in a Unified Judicial System, to become effective January 17, 1977. Today, the Alabama Supreme Court, Court of Criminal Appeals, Court of Civil Appeals and the Administrative Office of Courts all operate from within a single location in Montgomery, Alabama.



Alabama's Unified Judicial System

Structure & Jurisdiction

Supreme Court

9 Elected Justices (including the Chief Justice), Originated in 1819

Mandatory or Exclusive Jurisdiction:

- **Civil Appeals Exceeding \$50,000**
 - Alabama Public Service Commission Appeals, regarding: Utility Rates
- Alabama State Bar Administrative Matters and Appeals of Disciplinary Matters
- **Petitions Seeking Extraordinary Relief**

Discretionary Authority:

- **Petitions for Certiorari**
 - All Cases Decided by Civil and Criminal Appeals
 - Questions Certified by the Federal Court, regarding: Alabama Law
 - Issuing Advisory Opinions Requested by the Governor or either House of the Legislature

Criminal Appeals

Remedial Writs for Criminal Trial Courts

5 Elected Judges, Originated in 1969

All Criminal Appeals

Post Conviction Writs

Exclusive Appellate Jurisdiction:

Civil Appeals

5 Elected Judges, Originated in 1969 **Original Appellate Jurisdiction:**

- Appeals of Civil Cases where Controversy does not exceed \$50,000
 - Appeals From Administrative Agencies other than the **Public Service Commission**
 - All Appeals in Workers' Compensation Cases
- Appeals Deflected from the Alabama Supreme Court

Circuit Court

41 Circuits, 142 Elected Judges

Exclusive Original Jurisdiction:

- Felony Prosecutions and Lesser-Included Offenses
- Civil Matters where Controversy Exceeds \$10,000 not including Interest and Costs
- **Domestic Relations**
- **Original Concurrent Jurisdiction (With District Court):**
 - **Juvenile Matters**
 - Matters where Controversy between \$3,000 and \$10,000 not including Interest and Costs
- **Appellate Jurisdiction (trial de novo):**
 - Civil, Criminal, and Juvenile Cases in District Court
 - **Ordinance Violations in Municipal Court** ٠

District Court

67 Districts, 102 Elected Judges

Municipal Court

- **Prosecutions for Municipal Ordinance Violations**
- within City Limits and Police Jurisdiction State Law Violations when Incorporated into **Municipalities Ordinances**

Criminal Misdemeanors

Original Jurisdiction:

Preliminary Hearings in Felony Prosecutions

Concurrent Jurisdiction (With Circuit Court):

- **Juvenile Matters**
 - Civil Actions with Controversy between \$3,000 and \$10,000
- **Exclusive Jurisdiction:**
 - **Civil Matters with Controversy not Exceeding \$3,000**

Probate Court

68 Courts, 68 Elected Judges **Limited County Jurisdiction:**

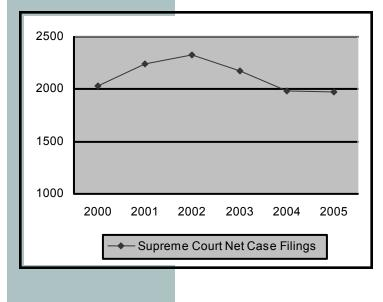
- Administration of Estates
- **Matters Dealing with Probate of Wills**
 - **Adoption Proceedings not Removed**
- **Recording of Land Sales and Partitions**
- **Maintenance of County Indexes**
- **Certification of elections**

- 263 Courts, 315 Appointed Judges imited Jurisdiction:

The Supreme Court of Alabama



TOP: Tom Parker, Mike Bolin, Drayton Nabers, Jr. (Chief Justice), Champ Lyons, Jr., and Tom Woodall BOTTOM: Patricia Smith, Robert Bernard Harwood, Jr., Lyn Stuart, and Harold See



The Alabama Supreme Court, Alabama's court of last resort, is composed of a Chief Justice and eight Associate Justices. All members of the Court are elected in statewide elections to six-year terms. The Supreme Court has general supervisory authority over all courts in the State and the power to review any judgment of these courts. In addition, the Supreme Court has the authority to make administrative rules and regulations to ensure the efficient and speedy administration of justice.

To facilitate the decision-making process, the Supreme Court has traditionally been divided into two divisions with a panel of four justices each. The Chief Justice sits on both divisions. If the five members of a division disagree on the disposition of a particular case, the case must be submitted to the entire Court for resolution. The Court's internal rules require consideration by the full Court of petitions for certiorari review in capital cases in which the death penalty is imposed, cases declaring a statute unconstitutional, advisory opinions to the Governor or the Legislature, utility rate cases; cases overruling a previous decision of the Supreme Court, and petitions for certiorari review in instances where the Supreme Court is reversing a judgment of the Court of Criminal Appeals or the Court of Civil Appeals.

Alabama Supreme Court

Filings and Disposition Reports 10/4/2004 through 10/02/2005

Case Type	Cases Filed	Cases Disposed	Avg. Days to Disp.	Thruput	Pending at Start	Pending at End	Net Change	
UNKNOWN	1	3	31	100.00	2	0	-2	
Advisory Opinion	1	2	248	100.00	1	0	-1	
Direct Appeal	771	757	186	98.18	425	441	16	
Alabama State Bar Petition	1	1	41	100.00	0	0	0	
Certified Question	0	2	669	0.00	3	1	-2	
Petition for Writ of Certiorari to the Court of Criminal Appeals	575	552	88	96.00	151	174	23	
Petition for Writ of Certiorari to the Court of Criminal Appeals	29	26	918	89.65	84	87	3	
(DEATH PENALTY)								
Petition for Writ of Certiorari to the Court of Civil Appeals	204	198	112	97.05	74	80	6	
Miscellaneous Criminal Petition	24	19	37	79.16	0	5	5	
Miscellaneous Civil Petition	1	2	34	100.00	1	0	-1	
PET: UNKNOWN	2	2	58	100.00	0	0	0	
Petition for Permission to Appeal	30	24	164	80.00	10	17	7	
Petition for Writ of Mandamus: Criminal	134	129	54	96.26	19	25	6	
Petition for Writ of Mandamus: Criminal (DEATH PENALTY)	2	1	36	50.00	0	1	1	
Petition for Writ of Mandamus: Civil	199	178	116	89.44	67	90	23	
REPORT TOTAL	1972	1895	196	96.09	837	920	83	
Number of Deflected Cases: 251	Numbe	er of Reinsta	ted Cases:	21				
Percent of Cases Disposed by Deflection: 13.24%	Numbe	er of Reinsta	ed Cases I	10				
Number of Decisions without opinion: 1,830	filed:	er of Reheari	-		126			
Number of Decisions with opinion: 243	rulings	er of Reheari :	ngs		122			

Alabama Court of Criminal Appeals



Greg Shaw, Sue Bell Cobb, H.W. "Bucky" McMillan (Presiding), Pamela Willis Baschab, and Kelli Wise

Table 2: <u>COURT of C</u>			APPEALS AN	ALYSIS
		of		
FILING			<u>E TYPE</u>	
	(FY	2005)		
Appeals Filed	# of	Cases	% of Appeals	% of Total
Convictions Appealed	# 01	Lases	0.6%	0.4%
(Death)		10	0.070	0.170
Convictions Appealed		13	.7%	.5%
(Municipal)			,0	
Convictions Appealed		587	29.6%	22.6%
(Other)				
Rule 32 Appeals		20	1.0%	.8%
(Death)				
Rule 32 Appeals		776	39.1%	29.9%
(Non-Death)				
Juvenile Appeals		30	1.5%	1.2%
Probation Revocation		110	5.5%	4.2%
Restitution Order		0	0%	0%
Mandamus Appeal		5	0.3%	0.2%
Certiorari Appeal		23	1.2%	0.9%
Habeas Appeal		89	4.5%	3.4%
State Pretrial Appeal		25	1.3%	1%
Contempt Adjudication Motion to Reconsider Sen-		2	0.1%	0.1%
tence		169	8.5%	6.5%
Other		127	6.3%	6.5%
Total No. Appeals Filed		1,986		76.5%
Original Petitions		611		23.5%
Total Cases Filed		2,597		

The Alabama Court of Criminal Appeals is a fivejudge court having exclusive appellate jurisdiction of all criminal cases, including all post-conviction writs arising there from. The Court has authority to issue remedial writs necessary to give it general superintendence and control over all trial courts exercising jurisdiction in criminal proceedings. Judgments of the Court of Criminal Appeals are subject to discretionary review by the Alabama Supreme Court.

Filings

During the 2005 Term, the Court of Criminal Appeals had a total caseload of 3,635 cases, of which 2,597 were new filings. The 2,597 new filings in the 2005 Term represents a 19.2% increase in filings from the previous term and a 2.3% drop in filings from the number of filings five years earlier. Even though filings in the 2005 Term were slightly less than the number of filings in the 2000 Term, the Court of Criminal Appeals, with 519 filings per judge in the 2005 Term, still has one of the highest per judge caseloads in the nation according to the most current statistics available from the National Center for State Courts (current through 2003) — approaching three times that of the national average of 190 filing per judge.

Dispositions

In the 2005 Term, the Court of Criminal Appeals disposed of 2,470 cases—1,849 appeals and 621 petitions. The Court's throughput for the 2005 Term was at 95.1%, the first time in four years that the Court did not manage to achieve a case throughput in excess of 100%. The Court began the 2006 Term with 1,165 pending cases (a 12.8% increase over the beginning caseload in the prior term), but still the third lowest beginning caseload for the Court in the last 15 years. (See Table 3 for an analysis of the dispositions)

Decisions

The Court of Criminal Appeals issued 1,476 decisions in the submitted appeals during the 2005 Term. Of these decisions, judgments were affirmed in 1.180 appeals; judgments were reversed and the causes were remanded in 51 appeals; judgments were reversed and the causes were rendered in one appeal; 105 appeals were dismissed; 124 appeals were remanded to the trial courts with directions; five appeals were affirmed in part and reversed in part, and ten appeals were transferred to other courts. Written opinions were released in the 171 appeals and in nine original petitions. Memorandum decisions were released in the 1,147 appeals. Out of the 621 original petitions that were disposed in the 2005 Term, 37 petitions (6% of the total) were granted by the Court either in whole or in part.

Alabama Court of Criminal Appeals

Time Standards

In 1989 the Supreme Court, by order, set as a goal in direct appeal cases a 280-day time standard that ran from notice of appeal or the filing of a petition to the initial decision. In April 1995, the original goal was modified to conform to the Time Standards Reference Models recommended by the American Bar Association. The current goal is to issue rulings in 75 percent of all cases within 290 days from their start and in 95 percent of all cases within 365 days. In the 2005 Term, 95.9 percent of all the initial decisions by the Court of Criminal Appeals were released within the 290-days, thus beating the 75% goal for the 290-day period by 20.9%, and 98.3 percent were released within 365-days, thus beating the 95% goal for the 365-day period by 3.3%. In the 2005 term, the average time from start to initial decision dropped by 11 days, from 125 days in the 2004 Term, to only 109 days in the 2005 Term. The average time from start to initial decision in submitted cases decreased by 11 days, from 189 days in the 2004 Term, to 178 days in the 2005 Term. (See Table 4 for the five-year summary of the Court's Time Standards Performance).

	TABLE 3 COURT OF CRIMINAL APPEALS ANALYSIS OF DISPOSITIONS 2005 Term
	# of % of % of Total Appeals Cases Appeals Dispositions
2001 2002 2003 2004 2005	= Affirmed 1,155 62.5% 46.8%
	Reversed & Remanded 55 2% 2.2%
Dispositions — Filings	Reversed & Rendered 2 .1% .1% Affirmed in Part/
	Reversed in Part 4 .2% .2%
TABLE 4	Dismissed After Submission 98 5.3% 4%
COURT OF CRIMINAL APPEALS TIME STANDARDS PERFORMANCE 2001 - 2005	Transferred by Order 31 1.7% 1.3% Dismissed
	Prior to Submission 504 27.3% 20.4%
2001 2002 2003 2004 2005 Term Term Term Term Term	Total Appeals Disposed 1,849 100% 74.9%
Percent of Cases Completed within	Petitions cases Petitions Dispositions
290 Days 94% 95% 93% 94% 96% Percent of Cases	Granted 37 6% 1.5% Denied/Dismissed 566 89.7% 22.5%
Completed within 365 Days 97% 98% 97% 98% 98%	Transferred 18 2.9% .7%
Days Required to Complete 50% of	Total Petitions Disposed 621 100% 25.1%
the Cases 126 119 121 108 90	Total Dispositions 2,470
Days Required to Complete 75% of the Cases 185 178 190 175 152	
Days Required to Complete 95% of the Cases 310 290 309 298 277	
Average No. of Days from Notice of Appeal to Decision 135 128 134 125 109	
10 Decision 155 126 154 125 109	

Alabama Court of Civil Appeals



TOP: Glenn Murdock and Tommy Bryan BOTTOM: William Thompson, John Crawley (Presiding), and Craig Pittman

Alabama Court of Civil Appeals Type of Dispositions with Decisions (FY 2005)									
	# of Cases	# of Case without Opin- ions	% of Total Deci- sions						
Affirmed	75	407	73.25						
Reversed	91	0	13.83						
Affirmed in Part / Reversed in Part	t 30	0	4.56						
Other	55	0	8.36						
DECISIONS	251	407	100.00						
TOTAL OF DECISIONS	65	8							

Note: Decisions reflect both cases with opinion and affirmed without opinion. **Note:** 99.85 percent submitted on brief; 0.15 percent orally argued

Type of Dispositions with D	ecisions wit	hout Written C	pinions
(F	Y 2005)		
,		Number of Cases	% of Other Dispo- sitions
Dismissed on Motion of Appellant		108	12.62
Dismissed for Failure to Prosecute	e	103	12.03
Dismissed on Joint Motion / Agree	ement	66	7.71
Dismissed on Motion of Appellee		19	2.22
Other, i.e., Untimely Filing, Moot Transferred to Another Court for		102	11.91
Lack of Jurisdiction		51	5.96
Affirmed-No Opinion		407	47.55
TOTAL		856	100.00

The Court of Civil Appeals, composed of a presiding judge and four associate judges, was created by the Alabama Legislature in 1969. The Court has original appellate jurisdiction in all civil appeals where the amount in controversy does not exceed \$50,000; in all appeals from administrative agencies, other than the Alabama Public Service Commission; in all appeals in workers' compensation cases; and in all appeals in domestic relations cases, including annulment, divorce, adoption, and child custody. All decisions of the Court are made en banc. Each judge is required to review each case submitted to the Court.

For FY 2005, the Court of Civil Appeals reported a total caseload of 1,950 cases. This figure includes 1,126 new filings and 824 cases that, at the close of the previous term, were not ready for submission, were on rehearing, or were on review to the Supreme Court of Alabama. Of the 1,126 new filings, 253 were deflected from the Supreme Court under § 12-2-7 (6). The Court of Civil Appeals disposed of 1,107 cases. Of this number, 251 cases or 22.7% were decided with written opinions, and 94 cases were disposed through appellate mediation.

Case filings in FY 2005 decreased by 4.7% from FY 2004. For the five-year period, FY 2001 through FY 2005, filings decreased by 13.45%. The total caseload of the court decreased by 5% from the previous year. During FY 2005 the court disposed of 1,107 cases: 251 were decided with opinion; 407 affirmed without opinion; and 449 disposed before submission. The average time from notice of appeal to written opinion was 301 days, compared to 256 days for FY 2004. Of the 658 cases disposed by opinion and summary affirmance, the Court affirmance rate was 73.25%; reversal rate was 13.83%; affirmed in part and reversed in part was 4.56%; and 8.36% were disposed by dismissal or other reason.

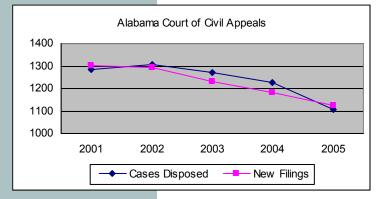
Applications For Rehearing

An application for rehearing is the method by which one, or both, of the parties request the court to reconsider its earlier decision in a case. Of the 658 cases that were disposed by submission and decision, 166 applications for rehearing were filed. Approximately 89.8% of the cases on rehearing had no change.

Review by Supreme Court of Alabama

The Supreme Court ruled on 196 petitions for certiorari from the Court of Civil Appeals during FY 2005. Approximately 92.86% of those decisions were upheld by the Supreme Court.

Alabama Court of Civil Appeals




COURT OF CIVIL APPEALS DISPOSITIONS OF CERTIORARI REVIEW FY 2005									
Decision	Total Cases	% Total Cases							
Denied	146	74.50							
Petition/Writ Quashed	15	7.65							
Affirmed	4	2.04							
Affirmed in Part; Reversed in Part	0	0.00							
Reversed and/or Remanded	13	6.63							
Reversed and Rendered	1	0.51							
Dismissed	10	5.10							
Stricken	7	3.57							
TOTAL	196	100.00							

COURT OF CIVIL APPEALS APPLICATIONS FOR REHEARING FY 2005									
Case Type	# Cases Disposed by Submission and Decision	# Cases with Applica- tion for Rehearing Filed	% of Rehearings of Cases Disposed by Submission and Decision						
Direct Appeals and Extraordinary Writs	658	166	25.22						

COURT OF CIVIL APPEALS DEPOSITIONS OF RULINGS ON APPLICATIONS FOR REHEARING FY 2005								
Case Type # Cases Disposed with % Cases Disposed with Application for Rehearing Application for Rehearing								
Overruled-No Opinion	150	89.82						
Granted-Original Opinion Withdrawn and Substituted	2	1.20						
Overrules-Original Opinion Withdrawn and Substituted	14	8.38						
Other	1	.60						
TOTAL	167	100.00						



Supreme Court and State Law Library



Today the Library, housed in Alabama's Judicial Building, serves the Alabama Appellate Courts, the Alabama Judicial System, and the people of the State of Alabama.

The Supreme Court and State Law Library may be contacted at:

334-242-4347



The Alabama Supreme Court and State Law Library is the oldest law library in Alabama. Established in 1828 as the Library Society of the Bench and Bar of the Supreme Court, it was a private, nonprofit organization with the purpose of providing a library for the "exclusive use of the Bench and Bar of the Supreme Court of the State." Today, the Law Library, a state agency, serves the Alabama Supreme Court, the Courts of Criminal and Civil Appeals, and all citizens of the State.

The Law Library has approximately 230,000 volumes in its collection, making it the second largest law library in the state. The Library is also one of the oldest U.S. Government Depository libraries in the United States, having been designated a depository in 1884. Currently, the Law Library occupies approximately 38,000 square feet. It is a public law library, and its hours of operation are 8:00 a.m. to 6:00 p.m. Monday through Friday. The Law Library collection contains all of the reported decisions of the state and federal appellate courts in the United States, and the statutes of all 50 states and the District of Columbia, plus Acts of Congress, the *United States Code* and the regulations of the various agencies of the U.S. Government. The Law Library's legal periodical collection is one of the best in the State with more than 1,000 titles, while its rare book collection are the briefs of Alabama Supreme Court cases beginning in 1965 and the papers of the Alabama Judicial College.

Beyond the role of the traditional library, the Supreme Court and State Law Library continues to pursue a strategic plan to remain on the forefront of technology. To this end, the Law Library provides public access to WESTLAW, a computer-assisted legal research service, so that all users can use WESTLAW in the Law Library at no cost to them. In this same way, the Law Library provides WESTLAW access to the entire judicial branch of government so that judges, clerks, and other judicial branch employees will have access to legal information at their fingertips. Additionally, the Law Library has its own computerized public access catalog known as *Aladdin*, which includes the online catalogs of the Jefferson County Public Law Library, the Montgomery County Public Law Library, and the Elbert Parsons Public Law Library in Huntsville. Aladdin can be accessed from the Law Library web site, <u>www.alalinc.net.</u>

The Law Library also maintains *Alalinc*, an information service providing access to electronic copies of Alabama's appellate court opinions as they are released. Opinions are fully searchable using an advanced search engine that allows users a large range of search capabilities. The Law Library manages a state-of-the-art computer training lab equipped with workstations to accommodate an instructor and up to 18 students. Library staff offers classes in basic computing, word processing, and internet usage, while judicial branch agencies use the lab to train numerous state and local officials on various automation systems.

The Law Library serves as the archives for the appellate courts and is responsible for preserving and disseminating the judicial history of Alabama. The various museum areas and exhibits throughout the building are designed and created by law library staff, who also coordinate all judicial building tours.

Judicial Inquiry Commission and Court of the Judiciary

The Judicial Inquiry Commission (JIC) has nine members. The Supreme Court appoints one appellate judge as a member. The Circuit Judges' Association appoints two circuit judges as members. The Lieutenant Governor appoints one district judge who is subject to Senate confirmation as a member. Two attorneys are appointed as members by the Board of Bar Commissioners. Three non-lawyer citizens are appointed by the Governor as members, subject to Senate confirmation. Commission members are appointed for terms of four years.

The Judicial Inquiry Commission considers and investigates complaints of misconduct made against judges of the State Judicial System. It has authority to receive and initiate its own complaints, conduct investigations, and file and prosecute complaints in the Court of the Judiciary. These complaints charge violations of the Alabama Canons of Judicial Ethics, misconduct in office, or failure to perform judicial duties. The Commission also renders advisory opinions to judges if needed.

The Court of the Judiciary is a nine-member body that hears complaints filed by the Judicial Inquiry Commission. The Court is composed of one judge of an appellate court, other than the Supreme Court of Alabama, who shall be selected by the Supreme Court of Alabama and shall serve as Chief Judge of the Court of the Judiciary; two judges of the circuit court, who shall be selected by the Circuit Judges' Association; one district judge who shall be selected by the District Judges' Association; two members of the state bar, who shall be selected by the governing body of the Alabama State Bar; two persons who are not lawyers who shall be appointed by the Governor; and one person appointed by the Lieutenant Governor. Members appointed by the Governor and Lieutenant Governor shall be subject to Senate confirmation before serving. Provided, however, that on January 1, 2005, the appointment authority granted to the Lieutenant Governor shall revert to the Governor and the Governor shall therefore be entitled to appoint three persons who are not lawyers, subject to Senate confirmation.

The court shall be convened to hear complaints filed by the Judicial Inquiry Commission. The Court has the authority to enter the following sanctions for a violation of a Canon of Judicial Ethics: removal from office, suspension with or without pay, censure, retirement of a judge or apply such other sanction as may be prescribed by law.

Decisions of the Court of the Judiciary may be appealed to the Supreme Court of Alabama, which reviews the record of proceedings on the law and the facts. The Supreme Court of Alabama shall adopt rules governing the procedures of the Court of the Judiciary.

Counsel for the prosecution of cases before the Court of Judiciary is provided by the state attorney general's office. The clerk of the Court of Civil Appeals serves as secretary of the Court of the Judiciary.

No complaints were filed with the Court by the Judicial Inquiry Commission during FY 2005.



<u>Court of the</u> <u>Judiciary</u> Members FY 2005

William C. Thompson Court of Civil Appeals

> David Rains Circuit Judge, 9th Judicial Circuit

J. Scott Vowell (Remainder of Judge Kendall's term) Circuit Judge, 10 Judicial Circuit

> John J. Dobson District Judge, Oneonta, AL

William D. Melton Attorney at Law, Evergreen, AL

John V. Denson Attorney at Law, Opelika, AL

James L. North Attorney at Law, Birmingham, AL

Sam Jones, Mayor, City of Mobile

Sue H. McInnish Montgomery, AL

Circuit, District, Municipal & Probate

The Alabama Constitution, in addition to providing for the appellate courts of the State, provides for a trial court of general jurisdiction known as the Circuit Court; a trial court of limited jurisdiction known as the District Court; a Probate Court and such Municipal Courts as may be provided by law.

The State of Alabama is now divided into 41 judicial circuits, numbered and composed of counties. A 41st Circuit was created during fiscal year 2001 when the circuit formerly known as the 30th Judicial Circuit was split. Jury trials within the State of Alabama occur at the circuit court level.

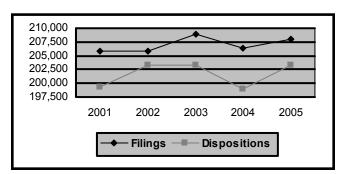
There is an office of the circuit clerk in each of the 67 counties and one in the Bessemer Division of Jefferson County. The duties of the circuit clerks include the issuance of process and the maintenance of all court records. The circuit clerk is responsible for the same duties as they apply to the district court when there is no clerk appointed to that office. There is currently only one district clerk in the State of Alabama.

Sessions of the district court are required to be held in each county seat. Although the district court is considered to be a "court of record," transcripts or reports of the proceedings of this Court are not required by law. All cases are tried without a jury.

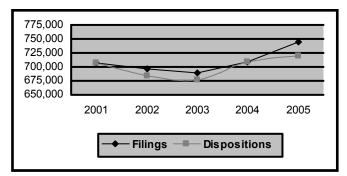
Any given municipality of the State of Alabama, if it elects to do so, holds its own court proceedings according to the limitations provided by law. If the municipal court is abolished by that governing body, jurisdiction is transferred to the appropriate district court.

The probate courts in each county of the State have original and general jurisdictions over very specific matters delineated by statute. While constitutionally a part of the Alabama Judicial System, the probate courts are not included in the system's budget and are administered locally by the respective probate judge. Funding is generated through the county governments or through fees generated in probate court.

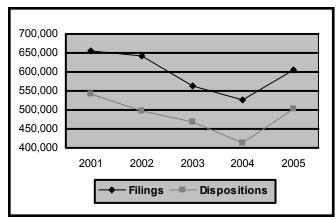
ALABAMA CIRCUIT COURT CASELOAD FY 2001-2005



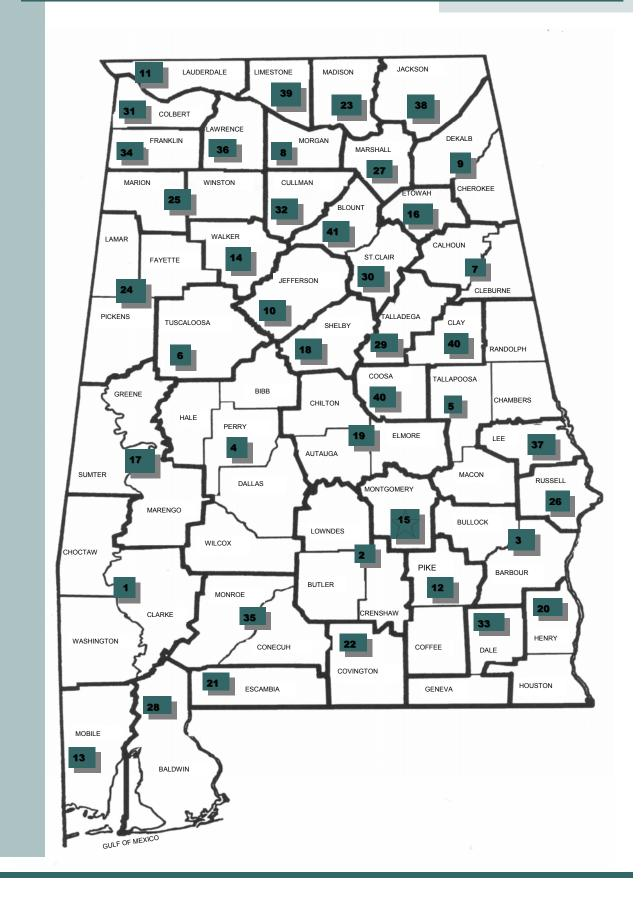
ALABAMA DISTRICT COURT CASELOAD FY 2001-2005



ALABAMA MUNICIPAL COURT CASELOAD FY 2001-2005



Alabama Judicial Circuits



Circuit/0	County		CA	SES FIL	ED		<u>Chan</u> 2001 - 3			CASE	ES DISPO	DSED		<u>Char</u> 2001 -	
		2001	2002	2003	2004	2005	# +/-	%	2001	2002	2003	2004	2005	# +/-	%
1ST CI	IRCUIT							_							
Choctaw															
	Criminal Felony	109 66	121 73	151 103	210 170	219 143	110 77	101 117	165 106	129 83	102 60	168 131	196 149	31 43	19 41
	Other	43	48	48	40	76	33	77	59	46	42	37	47	(12)	(20)
	Civil Domestic	181 105	177 126	140 139	147 129	136 129	(45) 24	(25) 23	156 132	162 130	197 116	173 112	145 130	(11) (2)	(7) (2)
	Orig	70	91	91	93	80	10	14	97	96	78	82	85	(12)	(12)
	Mod Total	35 395	35 424	48 430	36 486	49 484	14 89	40 23	35 453	34 421	38 415	30 453	45 471	10 18	29 4
Clarke															
	Criminal Felony	386 228	405 256	395 279	367 268	524 293	138 65	36 29	433 211	381 247	350 212	313 229	410 257	(23) 46	(5) 22
	Other	158	149	116	99	231	73	46	222	134	138	84	153	(69)	(31)
	Civil Domestic	301 289	277 309	273 281	271 281	257 260	(44) (29)	(15) (10)	289 296	263 310	299 301	290 272	280 228	(9) (68)	(3) (23)
	Orig	166	155	140	153	147	(19)	(11)	169	165	140	155	122	(47)	(28)
	Mod Total	123 976	154 991	141 949	128 919	113 1,041	(10) 65	(8) 7	127 1,018	145 954	161 950	117 875	106 918	(21) (100)	(17) (10)
Washingto		000	000	000	000		440		050	004	20.4	004	313	54	04
	Criminal Felony	209 110	363 179	268 150	268 122	328 153	119 43	57 39	259 130	204 111	304 143	221 106	140	54 10	21 8
	Other	99	184	118	146	175	76	77	129	93	161 144	115 170	173	44	34
	Civil Domestic	165 232	168 249	158 228	151 207	160 215	(5) (17)	(3) (7)	125 259	170 214	234	170	141 203	16 (56)	13 (22)
	Orig	127	132	127	107	122	(5)	(4)	130	121	127	103	118	(12)	(9)
	Mod Total	105 606	117 780	101 654	100 626	93 703	(12) 97	(11) 16	129 643	93 588	107 682	88 582	85 657	(44) 14	(34) 2
1st Circuit	Totals Criminal	704	889	814	845	1,071	367	52	857	714	756	702	919	62	7
	Felony	404	508	532	560	589	185	46	447	441	415	466	546	99	22
	Other Civil	300 647	381 622	282 571	285 569	482 553	182 (94)	61 (15)	410 570	273 595	341 640	236 633	373 566	(37) (4)	(9) (1)
	Domestic	626	684	648	617	604	(22)	(13)	687	654	651	575	561	(126)	(1)
	Orig Mod	363 263	378 306	358 290	353 264	349 255	(14) (8)	(4)	396 291	382 272	345 306	340 235	325 236	(71) (55)	(18) (19)
	Total	1,977	2,195	2,033	2,04	2,228 2,228	251	(3) 13	2,114	1,963	2,047	1,910	2,046	(68)	(19)
2ND CIR Butler															
	Criminal	373	302	421	347	380	7	2	247	332	425	279	323	76	31
	Felony Other	193 180	150 152	271 150	198 149	257 123	64 (57)	33 (32)	142 105	189 143	264 161	128 151	178 145	36 40	25 38
	Civil	214	223	208	173	198	(16)	(7)	179	192	199	200	196	17	9
	Domestic Orig	233 114	208 101	187 101	188 110	219 146	(14) 32	(6) 28	300 179	226 93	209 94	179 111	172 125	(128) (54)	(43) (30)
	Mod	119	107	86	78	73	(46)	(39)	121	133	115	68	47	(74)	(61)
Crenshaw	Total	820	733	816	708	797	(23)	(3)	726	750	833	658	691	(35)	(5)
	Criminal	142	114	299	355	373	231	163	109	167	170	267	382	273	250
	Felony Other	84 58	42 72	190 109	163 192	177 196	93 138	111 238	55 54	95 72	91 79	148 119	181 201	126 147	229 272
	Civil	112	110	121	127	133	21	19	105	138	116	133	132	27	26
	Domestic Orig	149 107	195 112	187 106	169 90	183 134	34 27	23 25	134 89	181 118	215 118	168 90	193 137	59 48	44 54
	Mod	42	83	81	79	49	7	17	45	63	97	78	56	11	24
	Juvenile Total	0 403	0 419	0 607	2 653	0 689	0 286	0 71	0 348	0 486	0 501	1 569	1 708	1 360	0 103
Lowndes															
Lowndes	Criminal	197	103	178	209	260	63	32	168	115	134	212	139	(29)	(17)
	Felony Other	136 61	35 68	99 79	126 83	173 87	37 26	27 43	102 66	44 71	63 71	125 87	84 55	(18) (11)	(18) (17)
	Civil	182	172	197	148	109	(73)	(40)	170	165	172	149	140	(30)	(18)
	Domestic Orig	70 57	71 49	79 44	80 56	68 46	(2) (11)	(3) (19)	79 66	70 54	69 46	84 55	76 51	(3) (15)	(4) (23)
	Mod	13	22	35	24	22	9	69	13	16	23	29	25	12	92
	Juvenile Total	0 449	0 346	0 454	1 438	2 439	2 (10)	0 (2)	0 417	0 350	0 375	1 446	1 356	1 (61)	0 (15)
2nd Circuit	t Totals														
	Criminal Felony	712 414	519 227	898 560	911 487	1,013 607	301 193	42 47	524 299	614 328	729 418	758 401	844 443	320 144	61 48
	Other	298	292	338	424	406	108	36	225	286	311	357	401	176	78
	Civil Domestic	508 452	505 474	526 453	448 437	440 470	(68) 18	(13) 4	454 513	495 477	487 493	482 431	468 441	14 (72)	3 (14)
	Orig	278	262	251	256	326	48	17	334	265	258	256	313	(21)	(6)
	Mod Juvenile	174 0	212 0	202 0	181 3	144 2	(30) 2	(17) 0	179 0	212 0	235 0	175 2	128 2	(51) 2	(28) 0
	Total	1,672	1,498	1,877	1,799	1,925	253 253	15	1,491	1,586	1,709	∠ 1,673	1,755	264	18

Table 1: Circuit Court Caseload Statistics, Fiscal Years 2001 - 2005

Circuit/	County		C4	SES FIL	FD		<u>Chan</u> 2001 - 2		,	CAS	ES DISPO	OSED		<u>Char</u> 2001 -	
onould	<u>oounty</u>	<u>2001</u>	<u>2002</u>	2003	<u>2004</u>	<u>2005</u>	<u># +/-</u>	<u>%</u>	<u>2001</u>	2002	2003	2004	<u>2005</u>	<u># +/-</u>	<u>%</u>
3RD CIF	RCUIT														_
Barbour	Clayton														
	Criminal	202 115	219 137	223 144	151 107	230 142	28 27	14 23	189 129	249 160	249 155	177 124	211 133	22 4	12 3
	Felony Other	87	82	79	44	88	1	1	60	89	94	53	78	18	30
	Civil Domestic	147 90	96 73	145 87	118 99	94 70	(53) (20)	(36) (22)	155 90	153 98	151 75	145 105	106 67	(49) (23)	(32) (26)
	Orig	46	43	64	59	43	(3)	(7)	45	49	55	65	45	0	0
	Mod Total	44 439	30 388	23 455	40 368	27 394	(17) (45)	(39) (10)	45 434	49 500	20 475	40 427	22 384	(23) (50)	(51) (12)
	Eufaula Criminal	499	563	403	365	292	(207)	(41)	353	566	524	335	325	(28)	(8)
	Felony	311	371	343	288	204	(107)	(34)	221	371	421	279	218	(3)	(1)
	Other Civil	188 264	192 252	60 252	77 235	88 235	(100) (29)	(53) (11)	132 263	195 280	103 254	56 254	107 269	(25) 6	(19) 2
	Domestic	206	200	157	193	189	(17)	(8)	178	203	164	185	191	13	7
	Orig Mod	172 34	169 31	131 26	152 41	155 34	(17) 0	(10) 0	145 33	168 35	135 29	152 33	153 38	8 5	6 15
Barbour T	Total	969	1,015	812	793	716	(253)	(26)	794	1,049	942	774	785	(9)	(1)
Barbour	Criminal	701	782	626	516	522	(179)	(26)	542	815	773	512	536	(6)	(1)
	Felony Other	426 275	508 274	487 139	395 121	346 176	(80) (99)	(19) (36)	350 192	531 284	576 197	403 109	351 185	1 (7)	0 (4)
	Civil	411	348	397	353	329	(82)	(20)	418	433	405	399	375	(43)	(10)
	Domestic Orig	296 218	273 212	244 195	292 211	259 198	(37) (20)	(13) (9)	268 190	301 217	239 190	290 217	258 198	(10) 8	(4) 4
	Mod	78	61	49	81	61	(17)	(22)	78	84	49	73	60	(18)	(23)
Bullock	Total	1,408	1,403	1,267	1,161	1,110	(298)	(21)	1,228	1,549	1,417	1,201	1,169	(59)	(5)
	Criminal Felony	152 108	186 127	203 159	164 129	169 110	17 2	11 2	194 161	169 116	209 160	178 136	176 115	(18) (46)	(9) (29)
	Other	44	59	44	35	59	15	34	33	53	49	42	61	28	85
	Civil Domestic	217 43	144 33	177 43	163 40	149 45	(68) 2	(31) 5	244 55	177 37	196 36	153 37	133 51	(111) (4)	(45) (7)
	Orig	36	29	35	34	40	4	11	48	30	31	31	44	(4)	(8)
	Mod Total	7 412	4 363	8 423	6 367	5 363	(2) (49)	(29) (12)	7 493	7 383	5 441	6 368	7 360	0 (133)	0 (27)
3rd Circ	uit														
	Criminal	853	968	829	680	691	(162)	(19)	736	984	982	690	712	(24)	(3)
	Felony Other	534 319	635 333	646 183	524 156	456 235	(78) (84)	(15) (26)	511 225	647 337	736 246	539 151	466 246	(45) 21	(9) 9
	Civil	628	492	574	516	478	(150)	(24)	662	610	601	552	508	(154)	(23)
	Domestic Orig	339 254	306 241	287 230	332 245	304 238	(35) (16)	(10) (6)	323 238	338 247	275 221	327 248	309 242	(14) 4	(4) 2
	Mod Total	85 1,820	65 1,766	57 1,690	87 1,528	66 1,473	(19) (347)	(22) (19)	85 1,721	91 1,932	54 1,858	79 1,569	67 1,529	(18) (192)	(21) (11)
		1,020	1,700	1,000	1,020	1,110	(041)	(10)	.,	1,002	1,000	1,000	1,020	(102)	(,
4TH CIR Bibb	CUIT														
	Criminal	190	217	269	254	299	109	57	110	230	193	206	352	242	220
	Felony Other	144 46	131 86	203 66	179 75	200 99	56 53	39 115	77 33	163 67	115 78	146 60	266 86	189 53	245 161
	Civil	230	217	257	211	191 252	(39)	(17)	154	226	231	211	199	45	29
	Domestic Orig	216 142	244 156	234 144	261 177	174	36 32	17 23	203 145	230 151	242 151	243 171	220 148	17 3	8 2
	Mod Total	74 636	88 678	90 760	84 726	78 742	4 106	5 17	58 467	79 686	91 666	72 660	72 771	14 304	24 65
Dallas															
	Criminal Felony	626 349	565 357	754 490	668 379	758 467	132 118	21 34	639 379	573 360	656 429	676 401	642 387	3 8	0 2
	Other	277	208	264	289	291	14	5	260	213	227	275	255	(5)	(2)
	Civil Domestic	452 390	453 407	552 371	452 369	462 316	10 (74)	2 (19)	403 389	413 369	515 393	400 329	447 293	44 (96)	11 (25)
	Orig Mod	256 134	248 159	255 116	229 140	232 84	(24) (50)	(9) (37)	296 93	251 118	258 135	233 96	198 95	(98) 2	(33) 2
	Total	1,468	1,425	1,677	1,489	1,536	68	5	1,431	1,355	1,564	1,405	1,382	(49)	(3)
Hale	Criminal	32	87	36	33	63	31	97	74	71	70	38	44	(30)	(41)
	Felony	22	61	23	24	56	34	155	52	54	49	27	27	(25)	(48)
	Other Civil	10 167	26 144	13 160	9 161	7 165	(3) (2)	(30) (1)	22 141	17 148	21 190	11 154	17 166	(5) 25	(23) 18
	Domestic Orig	100 86	88 79	90 78	91 72	97 80	(3) (6)	(3) (7)	92 79	84 73	70 60	32 25	62 52	(30) (27)	(33) (34)
	Mod	14	9	12	19	17	3	21	13	11	10	7	10	(3)	(23)
	Juvenile Total	0 299	0 319	0 286	11 296	2 327	2 28	0 9	0 307	0 303	0 330	11 235	2 274	0 (33)	(11)
				'			-	-						(/	. /

Circuit/County CAREES FILE 2001 2003 2004 2005 ± 2001 2002 2004 2005 ± 2001 2002 2004 2005 ± 2001 2002 2004 2005 ± 50 Pery Circuit 115 <th>Circuit/(</th> <th>County</th> <th></th> <th></th> <th></th> <th></th> <th></th> <th><u>Chan</u></th> <th></th> <th> </th> <th>CASI</th> <th></th> <th></th> <th></th> <th><u>Char</u></th> <th>-</th>	Circuit/(County						<u>Chan</u>			CASI				<u>Char</u>	-	
Perry	Circuit	Sounty	2001				2005	-		2001				2005	-		
Felow 7.9 10.4 6.4 6.8 7.0 1.4 7.0<	Perry																
Colvi 138 150 110 135 111 (37) (27) 91 440 658 73 73 71 45 Milcox 64 357 138 148 152 (10) (13) 27 110 45 357 138 141 (27) Milcox 7 138 148 167 171 (28) 139 138 128 232 137 138 148 170 135 128 232 116 <th></th>																	
Dornesic (n) 46 56 (n) (1) (2) 70 89 54 65 73 3 4 Micox Traisi 347 333 206 316 222 (3) 269 339 539 258 <th26< th=""></th26<>																	
Mode Add Add So So So Cd So So <th< th=""><th></th><th>Domestic</th><th>64</th><th>56</th><th>64</th><th>68</th><th>56</th><th>(8)</th><th>(13)</th><th>70</th><th>59</th><th>54</th><th>65</th><th>73</th><th>3</th><th>4</th></th<>		Domestic	64	56	64	68	56	(8)	(13)	70	59	54	65	73	3	4	
Nicox Total 347 383 366 316 222 369 269 369 369 351 82 30 Grinov Covirt 140 156 167 77 167 168 168 74 153 120 220 180 40 69 000 163 40 69 000 163 168 74 163 168 74 163 171 153 177 252 100 173 134 177 23 173 23 173 139 133 133 133 133 133 133 133 133 133 1350 137 236 137 133 1350 137 238 137 133 133 133 1350 137 238 137 133 133 133 133 133 133 133 133 133 133 133 133 133 133 133 <td< th=""><th></th><th></th><th></th><th></th><th></th><th></th><th>29 27</th><th></th><th></th><th></th><th></th><th></th><th></th><th></th><th></th><th></th></td<>							29 27										
Comman 97 138 148 107 71 (28) (27) 98 118 74 135 126 28 29 Order 34 45 23 161 105 107 154 35 123 233 123 233 123 233 130 34 43 33 233 130 351 352 333 333 335 331 335 335 335 335 335 335 335 335 335 335 335 335 335 335 335 335	\ A /11																
Other 35 42 23 15 16 (19) (44) 35 50 13 26 23 (12) (44) Domain 74 66 15 66 157 (23) 66 74 43 66 63 73 13 13 13 13 13 33 40 Circuit Toil 317 356 392 354 307 (10) (3) 376 331 333 331 33 <th>WIICOX</th> <th>Criminal</th> <th>97</th> <th>138</th> <th>148</th> <th>107</th> <th>71</th> <th>(26)</th> <th>(27)</th> <th>98</th> <th>118</th> <th>74</th> <th>135</th> <th>126</th> <th>28</th> <th>29</th>	WIICOX	Criminal	97	138	148	107	71	(26)	(27)	98	118	74	135	126	28	29	
Civil 149 156 193 181 183 37 25 210 135 182 147 66 202 (6) (4) Oricl 64 44 22 48 38 (23) (45) 68 78 47 60 61 314 31 323 13 58 410 Circuit Totals 1006 117 126 207 100 376 331 1150 132 135 142 143 143 1450 143 1450 143 1450 143 1450 143 1450 143 1450 143 1450 143 1450 143 1450 143 143 1450 143 1450 1433 1450 1433 1450 1433 1451 1433 1451 1433 1451 1433 1451 1433 1451 1433 1451 1433 1451 1433 1451 1433 1451																	
Orig total 64 48 29 48 35 (29) (20) (24) (23) (23) (23) (23)<			146		193	181	183			210	135	182	186				
Modi Total 10 14 12 21 18 18 16 6 80 10 17 14 17 23 13 30 Ath Circuit Totas Circuit 1016 Circuit 1016 <th col<="" th=""><th></th><th></th><th></th><th></th><th></th><th></th><th>53 35</th><th></th><th></th><th></th><th></th><th></th><th></th><th></th><th></th><th></th></th>	<th></th> <th></th> <th></th> <th></th> <th></th> <th></th> <th>53 35</th> <th></th> <th></th> <th></th> <th></th> <th></th> <th></th> <th></th> <th></th> <th></th>							53 35									
4th Circuit Totals Cariminal 1,980 1,934 1,338 1,175 1,282 1,182 1,132 1,132 1,132 1,132 1,132 1,132 1,132 1,132 1,132 1,132 1,132 1,132 1,132 1,132 1,133 1,120 1,133 1,120 1,133 1,121 1,122 1,140 1,132 1,133 1,134 675 338 CMI 1,133 1,120 1,140 1,102 131 (0) 229 1,062 1,282 709 338 117 Org 988 588 547 560 550 (3) (6) 226 576 535 598 474 218 29 20 212 22 22 29 1,132 1,133 1,13 411 1,172 1,132 3,187 2,12 2,12 2,12 2,12 2,12 2,12 2,12 2,12 2,12 2,12 2,12 2,132 2,12 2,132 <td< th=""><th></th><th>Mod</th><th>10</th><th>14</th><th>22</th><th>18</th><th>18</th><th>8</th><th>80</th><th>10</th><th>17</th><th>14</th><th>17</th><th>23</th><th>13</th><th>130</th></td<>		Mod	10	14	22	18	18	8	80	10	17	14	17	23	13	130	
Criminal Other 1.890 44 1.839 1.749 1.796 87 742 87 827 87 717 87 226 87 1.152 87 1.222 87 1.650 85 407 850 850 740 840 730 850 722 87 877 850 650 850 248 87 1.150 850 1.333 87 1.150 850 1.130 850 1.130 850 1.130 87 1.150 70 1.122 97 1.223 97 1.22 9 2.2 9 1.150 9 1.152 9 1.152 9 1.150 9 1.152 9 1.152 9 1.152 9 1.152 9 1.152 9 1.152 9 1.152 9 1.151 9 1.152 9 1.151 9 1.152 9 1.151 9 1.152 9 1.151 9 1.151 9 1.151 9 1.151 9		Total	317	356	392	354	307	(10)	(3)	376	331	303	381	389	13	3	
Felony 656 749 885 742 127 171 26 221 740 730 728 671 650 294 Civit 1.13 1.122 1.140 1.022 (31) (3) 259 1.062 1.283 1.086 1.134 875 338 117 Ong 586 586 546 550 555 477 218 551 410 720 720 723 726 22 2	4th Circuit		1 000	1 104	1 220	1 175	1 006	206	10	061	1 100	1 1 2 2	1 150	1 222	1.061	407	
Chill 1,133 1,120 1,102 (31) (3) 259 1,082 1,283 1,233 1,274 2213 221 223 226 1,234 2774 271 1,133 433 237 274 1,133 433 231 217 236 237 233 226 2307 2559 0																	
Domestic 844 857 810 855 774 (70) (8) 326 820 806 729 709 383 117 Mod 256 289 263 295 224 (32) (13) 70 244 270 223 235 165 238 Total 3,067 3,161 3,421 3,161 3,174 107 3 846 3,074 5,222 2,978 3,167 2,231 271 272 2,321 271 Criminal 3,77 398 226 280 376 46 150 271 273 365 113 43 Chiminal 336 331 281 304 294 (42) (13) 259 272 225 307 259 0 0 0 0 0 0 0 0 0 0 0 0 0 0 0 0 0 0 0							469										
Modi Uncelle 256 228 0 1 2 2 0 0 0 0 1 1 2 2 0																	
Juvenile 0 0 0 11 2 2 0 0 0 0 11 2 2 0 5TH CIRCUIT Criminal 3,727 398 295 200 376 49 15 221 225 374 3147 434 43 109 65 120 40 77 40 71 109 69 173 60 0 <td< th=""><th></th><th></th><th></th><th></th><th></th><th></th><th></th><th></th><th></th><th></th><th></th><th></th><th></th><th></th><th></th><th></th></td<>																	
STH CIRCUIT Criminal 327 398 225 260 376 49 15 Felory 273 317 252 217 257 (16) 61 221 221 217 225 317 425 14 233 265 144 20 Other 5 4 81 43 43 119 65 120 40 77 40 71 109 69 173 Other 5 4 81 44 210 226 219 (16) (24) 326 354 224 310 276 (16) (16) Ormestic 432 374 304 294 (42) (13) 259 272 225 307 259 0 10 Ormestic 432 130 98 106 108 (20) (16) 70 108 99 230 190 (66) (26) Juvenile 0 0 0 2 0 0 0 0 0 1 0 0 0 1 0 0 Juvenile 1 112 105 115 79 95 (17) (15) 73 88 87 92 52 (21) (29) Felory 81 81 90 64 77 (3) (41 55 57 68 80 46 67 72 (3) (41 55 57 68 80 46 67 (12) (21) (26) Omestic 432 322 33 228 245 242 (24) (17) (16) (24 32 422 243 229 188 (99) (30) Ormestic 77 141 108 115 179 95 (17) (16) 73 88 87 92 52 (21) (29) (30) Ormestic 77 141 108 115 120 115 179 95 (17) (16) 73 88 87 92 52 (21) (29) (30) Ormestic 77 17 79 189 (65) (10) 132 422 432 438 320 (112) (29) Macon Criminal 31 40 31 24 31 0 0 18 32 34 22 438 320 (112) (26) Criminal 322 335 337 324 236 140 172 (11) (6) 180 183 181 162 (18) (10) (10) (11) 119 90 6144 61 24 131 2 2 2 (11) (11) 119 129 06 144 61 24 313 2 2 (12) (13) (14) (14) 119 109 10 (16) 113 107 111 129 06 144 61 24 131 2 2 (20) (13) (16) (16) 113 107 113 107 111 129 06 144 61 24 131 2 (2 2 10) (14) (14) 119 100 10 (17) 111 129 06 144 (124 121 21 25 (70) (36) (10) (17) 111 129 06 144 120 210 203 314 200 (116) (10) 173 88 (10) (30) (10) 113 100 160		Juvenile	0	0	0	11	2	2	Ó	0	0	0	11	2	2	0	
Chambers c c Griminal 273 3371 252 217 257 (fib) (fib) 221 226 274 233 265 44 20 Other 54 81 343 3119 656 120 40 77 40 71 109 69 173 Other 54 81 344 344 119 656 120 40 774 40 71 109 69 173 Other 54 813 304 224 (fib)<(fib) (fib) 226 216 010 72 259 0 0 20 0		Total	3,067	3,161	3,421	3,181	3,174	107	3	846	3,074	3,222	2,976	3,167	2,321	274	
Criminal 327 338 295 260 376 49 15 221 251 274 233 275 216 60 60 221 251 274 233 225 217 257 (16) (6) (2) 20 277 40 71 109 69 173 Chili 336 331 281 304 234 (2) (13) 256 246 294 20 0	5TH CIR	СИІТ															
Felony 273 317 252 217 257 (16) 621 274 233 265 44 20 Civit 336 331 281 304 294 (42) (13) 295 272 225 307 259 0 0 0 Omestic 432 374 086 332 327 (105) (24) 326 344 294 429 430 230 190 (66) (26) Mad 128 130 98 106 108 (20) (16) 70 108 95 80 86 16 220 Macon 112 105 110 84 89 997 (31) (41) 55 768 80 46 (12) (21) (21) (22) (24) (26) (26) (26) (26) (26) (26) (26) (26) (26) (26) (26) (26) (26)	Chambers	Criminal	207	200	205	260	276	40	15	061	200	214	204	274	110	42	
Chivi 336 331 281 304 294 (42) (13) 295 272 225 307 259 0 <t< th=""><th></th><th></th><th></th><th></th><th></th><th></th><th></th><th></th><th></th><th></th><th></th><th></th><th></th><th></th><th></th><th></th></t<>																	
Domestic 432 374 308 332 327 (105) (24) 326 354 294 310 276 (50) (50) (26) Mod 128 130 98 106 (10) (20) (16) 70 108 95 80 966 16 230 Macon 1095 1,103 884 898 997 (98) (9) 846 954 833 922 909 63 7 Felony 81 819 90 64 78 (3) (4) 55 76 68 0 46 (12) (21) (21) (21) (21) (21) (21) (21) (21) (21) (21) (21) (21) (21) (21) (21) (21) (21) (21) (22) 247 249 188 (90)<(32) (31) (31) (31) (31) (31) (31) (31) (31) (31)																	
Macon Mad 128 130 98 106 108 (20) (16) 70 108 95 80 86 16 23 32 Macon Total 1.095 1.103 884 898 997 (98) (9) 846 954 833 922 909 63 7 Griminal 112 105 115 79 95 (17) (16) 73 88 87 92 52 (21) (29) (20) (20) (20) (21) (21) (21) (21) (21) (21) (21) (21) (22) 247 249 188 (90) (32) (21) (21) (21) (21) (21) (21) (21) (21) (21) (21) (21) (21) (21) (22) (21) (22) (21) (22) (21) (22) (21) (22) (21) (22) (21) (21) (22) (23) <th></th>																	
Juvenile 0 0 2 0<																	
Macon Criminal 112 105 115 79 95 (17) (15) 73 88 87 92 52 (21) (29) Other 31 24 25 15 17 (14) (15) 51 51 51 71 (14) (15) 51 51 51 51 17 (14) (18) 275 243 285 242 254 (21) (16) 63 22 247 249 188 (90) (32) Domestic 137 141 108 115 120 (17) (12) 81 114 98 97 80 (11) (11) Mod 31 40 31 24 31 0 0 18 32 34 25 10 (8) (44) Radolph Total 735 337 242 304 (28) 29 305 293 (16) (5)		Juvenile	0	0	0	2	0	0	0	0	0	0	1	0	0	0	
Felony 81 81 90 64 78 (3) (4) 58 57 68 80 46 (12) (21) Other 275 293 285 242 254 (21) (8) 278 220 247 249 188 (90) (32) Domestic 137 141 108 115 120 (17) (16) 63 82 64 72 70 7 11 Mod 31 40 31 24 31 0 0 18 32 34 25 10 (6) (44) Total 524 539 508 436 469 (5) (10) 438 425 101 112 438 320 (11) (12) 22 132 117 111 122 64 124 131 2 2 2 2 143 107 113 12 2 2 <	Macon	lotal	1,095	1,103	884	898	997	(98)	(9)	846	954	833	922	909	63	7	
Other 31 24 25 15 17 (14) (45) 15 31 19 12 6 (9) (60) Civil 275 283 282 242 2247 249 188 (9) (32) Domestic 137 141 108 115 120 (17) (16) 63 82 64 72 70 7 11 Mod 31 40 31 24 31 0 0 18 32 34 25 10 (8) (44) Total 524 539 508 446 (75) (10) 432 422 438 320 (16) (5) Felony 183 205 185 140 172 (11) 129 96 146 124 131 2 2 (13) 107 100 100 181 194 186 178 212 28 15 </th <th></th>																	
Domestic 137 141 108 115 120 (17) (12) 81 114 98 97 80 (1) (1) Orig 106 101 77 91 89 (17) (16) 63 82 64 72 70 7 11 Mod 31 40 31 24 31 0 0 18 32 34 25 10 (8) (44) Total 524 539 508 436 469 (55) (10) 422 432 438 20 (112) (26) Priminal 332 335 337 242 304 (28) 309 264 329 305 293 (16) (5) Orig 183 191 130 172 (11) (16) 183 181 208 219 131 107 Domestic 238 250 256 243		Other	31	24	25	15	17	(14)	(45)	15	31	19	12			(60)	
Orig 106 101 77 91 89 (17) (16) 63 82 64 72 70 7' 11' Mod 31 40 31 24 31 0 0 18 32 34 25 10 (8) (44) Total 524 539 508 436 469 (55) (10) 432 422 432 438 320 (112) (26) Criminal 332 335 337 242 304 (28) (8) 309 264 329 305 293 (16) (5) Other 149 130 152 102 132 (17) (11) 129 96 146 124 131 2 2 31 107 Domestic 238 250 256 243 271 33 14 204 255 235 241 282 78 38																	
Total 524 539 508 436 469 (55) (10) 432 422 438 320 (112) (26) Randolph		Orig	106	101	77	91	89	(17)	(16)	63	82	64	72	70	7	11	
Randolph Value																	
Felony 183 205 185 140 172 (11) (6) 180 168 183 181 162 (18) (10) Other 149 130 152 102 132 (17) (11) 129 96 146 124 131 2 2 Domestic 238 250 256 243 271 33 14 204 255 235 241 282 78 38 Orig 184 181 186 178 212 28 15 160 191 167 180 210 50 31 Mod 54 69 70 65 59 5 9 44 64 68 61 72 28 64 Total 751 779 779 696 783 32 4 619 702 745 754 794 175 28 Ciminal 463	Randolph																
Civil 181 194 186 211 208 27 15 106 183 181 208 219 113 107 Domestic 238 250 256 243 271 33 14 204 255 235 241 282 78 38 Mod 54 69 70 65 59 5 9 44 64 68 61 72 28 64 Total 751 779 779 696 783 32 4 619 702 745 754 794 175 28 Tallapoosa Total 751 779 779 696 783 32 4 619 702 745 754 794 175 28 Tallapoosa Total 751 779 779 783 36 970 261 242 112 125 (70) (36) (18) (18)																	
Domestic 238 250 256 243 271 33 14 204 255 235 241 282 78 38 Orig 184 181 186 178 212 28 15 160 191 167 180 210 50 31 Mod 54 69 70 696 783 32 4 619 702 745 754 794 175 28 Tallapoosa Total 751 779 779 696 783 32 4 619 702 745 754 794 175 28 Tallapoosa Criminal 463 400 378 425 366 (97) (21) 399 327 518 346 326 (73) (18) Ciminal 463 400 378 425 256 247 244 313 269 13 5 Other 264<																	
Mod 54 69 70 65 59 5 9 44 64 68 61 72 28 64 Tallapoosa Total 751 779 779 696 783 32 4 619 702 745 754 794 175 28 Alex City				250	256	243	271	33	14	204	255	235	241	282	78	38	
Total 751 779 779 696 783 32 4 619 702 745 754 794 175 28 Tallapoosa Alex City Criminal 463 400 378 425 366 (97) (21) 399 327 518 346 326 (73) (18) Felony 204 204 168 139 188 (16) (8) 195 126 242 112 125 (70) (36) Other 259 196 210 286 178 (81) (31) 204 201 236 141 116 236 13 147 186 239 314 296 143 101 Domestic 264 274 270 257 250 (14) 155 144 172 160 13 9 Mod 89 <th< th=""><th></th><th></th><th></th><th></th><th></th><th></th><th></th><th></th><th></th><th></th><th></th><th></th><th></th><th></th><th></th><th></th></th<>																	
Alex City		Total															
Felony 204 204 168 139 188 (16) (8) 195 126 242 112 125 (70) (36) Other 259 196 210 286 178 (81) (31) 204 201 276 234 201 (3) (1) Diversitic 264 274 270 257 250 (14) (5) 256 247 244 313 269 13 5 Orig 175 165 155 153 153 (22) (13) 147 155 144 172 160 13 9 Mod 89 109 115 104 97 8 9 109 92 100 141 109 0 0 Total 931 913 899 958 888 (43) (5) 802 760 1,001 973 891 89 11 Criminal <th>Tallapoosa</th> <th></th>	Tallapoosa																
Other 259 196 210 286 178 (81) (31) 204 201 276 234 201 (3) (1) Civil 204 239 251 276 272 68 33 147 186 239 314 296 149 101 Domestic 264 274 270 257 250 (14) (5) 256 247 244 313 269 13 5 Orig 175 165 155 153 153 (22) (13) 147 155 144 172 160 13 9 Mod 89 109 115 104 97 8 9 109 92 100 141 109 0 0 Total 931 913 899 98 888 (43) (5) 802 760 1,001 973 891 81 11 0 0 0<		Criminal															
Domestic 264 274 270 257 250 (14) (5) 256 247 244 313 269 13 5 Orig 175 165 155 153 153 (22) (13) 147 155 144 172 160 13 9 Mod 89 109 115 104 97 8 9 109 92 100 141 109 0 0 0 0 Total 931 913 899 958 888 (43) (5) 802 760 1,001 973 891 89 11 Dadeville														201			
Orig 175 165 155 153 153 (22) (13) 147 155 144 172 160 13 9 Mod 89 109 115 104 97 8 9 109 92 100 141 109 0 0 Total 931 913 899 958 888 (43) (5) 802 760 1,001 97 89 11 Dadeville																	
Total 931 913 899 958 888 (43) (5) 802 760 1,001 973 891 89 11 Dadeville Criminal 268 239 225 219 361 93 35 399 239 200 230 293 (106) (27) Felony 152 134 127 105 233 81 53 195 149 92 128 175 (20) (10) Other 116 105 98 114 128 12 10 204 90 108 102 118 (86) (42) Civii 203 167 148 165 172 (31) (15) 147 159 200 134 (13) (10) (7) Domestic 219 269 270 225 252 33 15 256 230 239 235 228 (2		Orig	175	165	155	153	153	(22)	(13)	147	155	144	172	160	13	9	
Dadeville Criminal 268 239 225 219 361 93 35 399 239 200 230 293 (106) (27) Felony 152 134 127 105 233 81 53 195 149 92 128 175 (20) (10) Other 116 105 98 114 128 12 10 204 90 108 102 118 (86) (42) Civil 203 167 148 165 172 (31) (15) 147 159 200 146 137 (10) (7) Domestic 219 269 270 225 252 33 15 256 230 239 235 228 (28) (11) Orig 131 178 180 145 144 11 147 154 159 150 134 (13) (9)																	
Felony 152 134 127 105 233 81 53 195 149 92 128 175 (20) (10) Other 116 105 98 114 128 12 10 204 90 108 102 118 (86) (42) Civil 203 167 148 165 172 (31) (15) 147 159 200 146 137 (10) (7) Domestic 219 269 270 225 252 33 15 256 230 239 235 228 (28) (11) Orig 131 178 180 145 144 11 147 159 150 134 (13) (9) Mod 88 91 90 80 107 19 22 109 76 80 85 94 (15) (14) Juvenile 0 0		Dadeville															
Other 116 105 98 114 128 12 10 204 90 108 102 118 (86) (42) Civil 203 167 148 165 172 (31) (15) 147 159 200 146 137 (10) (7) Domestic 219 269 270 225 252 33 15 256 230 235 228 (28) (11) Orig 131 178 180 145 14 11 147 159 150 134 (13) (9) Mod 88 91 90 80 107 19 22 109 76 80 85 94 (15) (14) Juvenile 0 0 10 0 0 0 0 0 0 0 0 0 0 0 0 0 0 0 0 0 0																	
Domestic 219 269 270 225 252 33 15 256 230 239 235 228 (28) (11) Orig 131 178 180 145 14 11 147 154 159 150 134 (13) (9) Mod 88 91 90 80 107 19 22 109 76 80 85 94 (15) (14) Juvenile 0 0 1 0		Other	116	105	98	114	128	12	10	204	90	108	102	118	(86)	(42)	
Orig 131 178 180 145 14 11 147 154 150 134 (13) (9) Mod 88 91 90 80 107 19 22 109 76 80 85 94 (15) (14) Juvenile 0 0 1 0																	
Juvenile 0 0 0 1 0 0 0 0 0 0 0 0 0 0 0		Orig	131	178	180	145	145	14	11	147	154	159	150	134	(13)	(9)	

Table	·	Gircu			45010	Char		100, 1	iscui	icui	5 200		<u>Chai</u>	nge
Circuit/County		CA	SES FIL	ED		2001 -	2005		CAS	ES DISPO	DSED		2001 -	2005
	<u>2001</u>	<u>2002</u>	<u>2003</u>	<u>2004</u>	<u>2005</u>	<u># +/-</u>	<u>%</u>	<u>2001</u>	<u>2002</u>	<u>2003</u>	<u>2004</u>	<u>2005</u>	<u># +/-</u>	<u>%</u>
Tallapoosa Total Criminal	731	639	603	644	727	(4)	(1)	399	566	718	576	619	220	55
Felony	356	338	295	244	421	65	18	195	275	334	240	300	105	54
Other Civil	375 407	301 406	308 399	400 441	306 444	(69) 37	(18) 9	204 147	291 345	384 439	336 460	319 433	115 286	56 195
Domestic	483	543	540	482	502	19	4	256	477	483	548	497	241	94
Orig Mod	306 177	343 200	335 205	298 184	298 204	(8) 27	(3)	147 109	309 168	303 180	322 226	294 203	147 94	100 86
Juvenile	0	200	203	104	204	0	15 0	0	0	0	220	203	94 0	0
Total	1,621	1,588	1,542	1,568	1,673	52	3	802	1,388	1,640	1,584	1,549	747	93
5th Circuit Totals Criminal	1,502	1,477	1,350	1,225	1,502	0	0	1,042	1,246	1,448	1,277	1,338	296	28
Felony	893	941	822	665	928	35	4	654	751	859	734	773	119	18
Other Civil	609 1,199	536 1,224	528 1,151	560 1,198	574 1,200	(35) 1	(6) 0	388 790	495 1,020	589 1,092	543 1,224	565 1,099	177 309	46 39
Domestic	1,290	1,308	1,212	1,172	1,220	(70)	(5)	867	1,200	1,110	1,196	1,135	268	31
Orig	900	869	808	793	818	(82)	(9)	626	828	733	804	764	138	22
Mod Juvenile	390 0	439 0	404 0	379 3	402 0	12 0	3 0	241 0	372 0	377 0	392 1	371 0	130 0	54 0
Total	3,991	4,009	3,713	3,598	3,922	(69)	(2)	2,699	3,466	3,650	3,698	3,572	873	32
6TH CIRCUIT														
Tuscaloosa														
Criminal Felony	3,004 1,579	2,956 1,655	4,061 2,417	3,739 2,055	3,787 2,037	783 458	26 29	1,669 971	2,854 1,695	2,921 1,559	3,143 1,832	3,986 2,071	2,317 1,100	139 113
Other	1,425	1,301	1,644	1,684	1,750	325	23	698	1,159	1,362	1,311	1,915	1,217	174
Civil	1,686	1,881	2,018	2,060	1,862 1,746	176 0	10 0	1,064 1,449	1,811	1,776	1,996	1,945	881	83 19
Domestic Orig	1,746 1,188	1,750 1,215	1,968 1,306	1,871 1,237	1,140	(11)	(1)	1,449	1,728 1,223	1,795 1,233	1,766 1,212	1,729 1,153	280 104	19
Mod	558	535	662	634	569	11	2	400	505	562	554	576	176	44
Juvenile Child Support	2,121 1,083	2,295 1,154	2,329 1,265	2,481 1,240	2,358 1,064	237 (19)	11 (2)	1,253 731	2,225 982	2,205 1,044	2,482 1,160	2,317 1,092	1,064 361	85 49
Total	9,640	10,036	11,641	11,391	10,817	1,177	12	6,166	9,600	9,741	10,547	11,069	4,903	80
7TH CIRCUIT														
Calhoun														
Criminal	2,222	2,247	2,237	2,693	2,754	532	24	1,669	2,323	1,909	2,394	2,873	1,204	72
Felony Other	1,272 950	1,262 985	1,313 924	1,549 1,144	1,560 1,194	288 244	23 26	971 698	1,270 1,053	1,117 792	1,385 1,009	1,653 1,220	682 522	70 75
Civil	1,189	1,197	1,279	1,156	1,062	(127)	(11)	1,064	1,192	1,220	1,160	1,120	56	5
Domestic Orig	1,717 1,339	1,781 1,352	1,738 1,252	1,771 1,327	1,730 1,315	13 (24)	1 (2)	1,449 1,049	1,791 1,374	1,721 1,276	1,870 1,381	1,739 1,280	290 231	20 22
Mod	378	429	486	444	415	37	10	400	417	445	489	459	59	15
Juvenile	1,286 623	1,452 646	1,247 904	1,364	1,448	162 108	13 17	1,253 731	1,420	1,297 818	1,324 943	1,341	88 116	7 16
Child Support Total	7,037	7,323	904 7,405	939 7,923	731 7,725	688	10	6,166	682 7,408	6,965	7,691	847 7,920	1,754	28
Cleburne														
Criminal Felony	310 158	307 153	267 152	461 208	503 185	193 27	62 17	205 96	260 138	297 161	289 133	504 188	299 92	146 96
Other	152	154	115	253	318	166	109	109	122	136	156	316	207	190
Civil Domestic	73 305	80 320	84 299	99 318	98 316	25 11	34 4	59 306	104 310	81 274	81 347	96 328	37 22	63 7
Orig	158	163	159	176	152	(6)	(4)	169	160	150	183	163	(6)	(4)
Mod	147	157	140	142	164	17	12	137	150	124	164	165	28	20
Juvenile Child Support	125 82	100 50	134 67	169 68	170 92	45 10	36 12	121 61	94 76	133 62	169 75	178 85	57 24	47 39
Total	895	857	851	1,115	1,179	284	32	752	844	847	961	1,191	439	58
7th Circuit Totals Criminal	2,532	2,554	2,504	3,154	3,257	725	29	1,874	2,583	2,206	2,683	3,377	1,503	80
Felony	1,430	1,415	1,465	1,757	1,745	315	22	1,067	1,408	1,278	1,518	1,841	774	73
Other	1,102	1,139	1,039	1,397	1,512	410	37	807	1,175	928	1,165	1,536	729	90
Civil Domestic	1,262 2,022	1,277 2,101	1,363 2,037	1,255 2,089	1,160 2,046	(102) 24	(8) 1	1,123 1,755	1,296 2,101	1,301 1,995	1,241 2,217	1,216 2,067	93 312	8 18
Orig	1,497	1,515	1,411	1,503	1,467	(30)	(2)	1,218	1,534	1,426	1,564	1,443	225	18
Mod Juvenile	525 1,411	586 1,552	626 1,381	586 1,533	579 1,618	54 207	10 15	537 1,374	567 1,514	569 1,430	653 1,493	624 1,519	87 145	16 11
Child Support	705	696	971	1,007	823	118	17	792	758	880	1,018	932	140	18
Total	7,932	8,180	8,256	9,038	8,904	972	12	6,918	8,252	7,812	8,652	9,111	2,193	32
8TH CIRCUIT Morgan														
Criminal	1,629	1,885	1,940	2,074	2,476	847	52	2,132	1,811	1,669	1,867	2,080	(52)	(2)
Felony Other	602 1,027	763 1,122	716 1,224	838 1,236	1,010 1,466	408 439	68 43	820 1,312	663 1,148	696 973	698 1,169	798 1,282	(22) (30)	(3) (2)
Civil	1,138	1,139	1,088	1,098	1,002	(136)	(12)	985	1,064	1,067	1,034	1,076	91	9
Domestic	1,485	1,498	1,462	1,513	1,531	46	3	1,494	1,504	1,373	1,492	1,503	9	1
Orig Mod	1,055 430	1,027 471	990 472	1,058 455	1,084 447	29 17	3 4	1,105 389	1,027 477	957 416	1,033 459	1,045 458	(60) 69	(5) 18
Juvenile	0	0	0	1	0	0	0	0	0	0	0	1	1	0
Total	4,252	4,522	4,490	4,686	5,009	757	18	4,611	4,379	4,109	4,393	4,660	49	1

0:						Char							<u>Chai</u>	-
Circuit/County	2001	2002	<u>SES FIL</u> 2003	<u>ED</u> 2004	2005	<u>2001 -</u> # +/-	<u>2005</u> <u>%</u>	2001	2002	ES DISPO 2003	<u>2004</u>	2005	<u>2001 -</u> # +/-	<u>2005</u> <u>%</u>
9TH CIRCUIT				<u></u>		<u></u>							<u></u>	<u>,,,</u>
Cherokee														
Criminal	455	785	598	700	822	367	81	424	668	590	562	699	275	65
Felony	233 222	372 413	236 362	342 358	302	69 298	30 134	275 149	340 328	291 299	241 321	310	35 240	13 161
Other Civil	175	413	302 171	356 185	520 175	290	0	149	320 145	299 147	142	389 138	(30)	(18)
Domestic	277	284	297	270	278	1	0	291	277	292	264	271	(20)	(7)
Orig Mod	186 91	189 95	185 112	161 109	182 96	(4) 5	(2) 5	201 90	185 92	189 103	159 105	167 104	(34) 14	(17) 16
Total	907	1,209	1,066	1,155	1,275	368	41	883	1,090	1,029	968	1,104	225	25
DeKalb														
Criminal Felony	1,432 718	1,086 586	1,342 716	870 341	966 425	(466) (293)	(33) (41)	1,046 564	1,291 664	1,166 652	1,037 535	1,179 557	133 (7)	13 (1)
Other	714	500	626	529	541	(173)	(24)	482	627	514	502	622	140	29
Civil	545	484	537	489	458	(87)	(16)	477	524	442	449	471	(6)	(1)
Domestic Orig	904 615	903 611	860 583	908 625	856 635	(48) 20	(5) 3	863 597	893 637	841 561	748 535	742 504	(121) (93)	(14) (16)
Mod	289	292	277	283	221	(68)	(24)	266	256	280	213	238	(28)	(10)
Total	2,881	2,473	2,739	2,267	2,280	(601)	(21)	2,386	2,708	2,449	2,234	2,392		
9th Circuit Totals Criminal	1,887	1,871	1,940	1,570	1,788	(99)	(5)	1,470	1,959	1,756	1,599	1,878	408	28
Felony	951	958	952	683	727	(224)	(24)	839	1,000	943	776	867	28	3
Other	936	913	988	887	1,061	125	13	631	955	813	823	1,011	380	60
Civil Domestic	720 1,181	624 1,187	708 1,157	674 1,178	633 1,134	(87) (47)	(12) (4)	645 1,154	669 1,170	589 1,133	591 1,012	609 1,013	(36) (141)	(6) (12)
Orig	801	800	768	786	817	16	2	798	822	750	694	671	(127)	(12)
Mod	380	387	389	392	317	(63)	(17)	356	348	383	318	342	(14)	(4)
Total	3,788	3,682	3,805	3,422	3,555	(233)	(6)	3,269	3,798	3,478	3,202	3,500	231	7
10TH CIRCUIT														
Jefferson														
Bessemer	4 000	4 00 4	4 000	4 400	4 0 4 0	04		0.444	4 0 4 7	4 000	4 507	4 740	(704)	(20)
Criminal Felony	1,838 1,026	1,684 970	1,680 977	1,438 940	1,919 1,327	81 301	4 29	2,444 1,083	1,847 1,154	1,683 861	1,507 951	1,713 1,120	(731) 37	(30) 3
Other	812	714	703	498	592	(220)	(27)	1,361	693	822	556	593	(768)	(56)
Civil	1,575	1,782	1,780	1,702	1,742	167	11	1,145	1,542	1,737	2,025	1,795	650	57
Domestic Orig	967 714	1,057 777	1,051 793	1,108 862	1,108 882	141 168	15 24	1,097 802	1,089 775	1,043 796	1,106 848	1,067 860	(30) 58	(3) 7
Mod	253	280	258	246	226	(27)	(11)	295	314	247	258	207	(88)	(30)
Juvenile					Jefferson-E	Bessemer J	luvenile ar	nd Child Su	pport Case	es are incl	uded in the	e Birmingha	m Division	Numbers
Child Support Total	4,380	4,523	4,511	4,248	4,769	389	9	4,686	4,478	4,463	4,638	4,575	(111)	(2)
Birmingham													(,	
Criminal Felony	8,038 3,418	8,331 4,001	7,893 3,843	7,347 3,446	8,006 3,566	(32) 148	(0) 4	10,352 5,071	8,953 4,280	8,316 4,090	7,398 3,614	7,438 3,292	(2,914) (1,779)	(28) (35)
Other	4,620	4,001	4,050	3,440	4,440	(180)	4 (4)	5,281	4,280	4,090	3,784	3,292 4,146	(1,779)	(21)
Civil	7,871	7,909	8,033	8,120	7,991	120	2	7,866	8,557	8,306	8,192	8,352	486	6
Domestic	4,937 3,702	4,882 3,629	4,515 3,231	4,228 3,115	4,043 3,142	(894) (560)	(18)	5,064 3,838	4,882 3,612	4,702 3,466	4,044 3,027	4,026 3,089	(1,038)	(20) (20)
Orig Mod	1,235	1,253	1,284	1,113	901	(334)	(15) (27)	1,226	1,270	1,236	1,017	937	(749) (289)	(20)
Juvenile	4,127	4,546	2,552	2,332	5,646	1,519	37	3,923	4,174	2,223	1,955	5,282	1,359	35
Child Support Total	3,798 25,347	1,905 26,042	252 23,367	127 22,401	99 26,060	(3,699) 713	(97) 3	1,352 27,579	887 26,940	433 23,921	135 21,963	103 25,472	(1,249) (2,107)	(92) (8)
10th Circuit Totals	20,047	20,042	20,007	22,401	20,000	115	5	21,519	20,340	20,321	21,303	20,712	(2,107)	(0)
Criminal	9,876	10,015	9,573	8,785	9,925	49	0	12,796	10,800	9,999	8,905	9,151	(3,645)	(28)
Felony Other	4,444 5,432	4,971 5,044	4,820 4,753	4,386 4,399	4,893 5,032	449 (400)	10 (7)	6,154 6,642	5,434 5,366	4,951 5,048	4,565 4,340	4,412 4,739	(1,742) (1,903)	(28) (29)
Civil	9,446	9,691	9,813	9,822	9,733	287	3	9,011	10,099	10,043	10,217	10,147	1,136	13
Domestic	5,904	5,939	5,566	5,336	5,151	(753)	(13)	6,161	5,971	5,745	5,150	5,093	(1,068)	(17)
Orig Mod	4,416 1,488	4,406 1,533	4,024 1,542	3,977 1,359	4,024 1,127	(392) (361)	(9) (24)	4,640 1,521	4,387 1,584	4,262 1,483	3,875 1,275	3,949 1,144	(691) (377)	(15) (25)
Juvenile	4,127	4,546	2,552	2,332	5,646	1,519	37	3,923	4,174	2,223	1,955	5,282	1,359	35
Child Support	3,798	1,905	252	127	99	(3,699)	(97)	1,352	887	433	135	103	(1,249)	(92)
Total	29,727	30,565	27,878	26,649	30,829	1,102	4	32,265	31,418	28,384	26,601	30,047	(2,218)	(7)
11TH CIRCUIT Lauderdale														
Criminal	583	544	605	626	559	(24)	(4)	567	550	579	673	596	29	5
Felony	441	438	465	479	452	11	2	443	444	452	517	465	22	5
Other Civil	142 806	106 944	140 821	147 699	107 649	(35) (157)	(25) (19)	124 859	106 763	127 758	156 788	131 861	7 2	6 0
Domestic	1,082	1,115	1,173	1,179	1,155	73	(19)	1,092	988	1,213	1,222	1,219	127	12
Orig	652	679	687	717	676	24	4	677	632	727	694	727	50	7
Mod Juvenile	430 957	436 1,000	486 907	462 1,021	479 1,082	49 125	11 13	415 1,104	356 968	486 928	528 938	492 1,040	77 (64)	19 (6)
Child Support	957 554	617	907 745	698	596	42	8	553	559	631	728	656	103	(0)
Total	3,982	4,220	4,251	4,223	4,041	59	1	4,175	3,828	4,109	4,349	4,372	197	5

Circuit/County	-	<u>C</u>	SES FIL	ED		<u>Char</u> 2001 -			CAS	ES DISPO	DSED	-	<u>Char</u> 2001 -	
12TH CIRCUIT	<u>2001</u>	<u>2002</u>	<u>2003</u>	<u>2004</u>	<u>2005</u>	<u># +/-</u>	<u>%</u>	<u>2001</u>	<u>2002</u>	<u>2003</u>	<u>2004</u>	<u>2005</u>	<u># +/-</u>	<u>%</u>
Coffee														
Criminal	182	159	190	312	222	40	22	169	181	169	267	226	57	34
Felony	118	98	96	184	110	(8)	(7)	114	136	90	151	126	12	11
Other	64	61	94	128	112	48	75	55	45	79	116	100	45	82
Civil	165	148	152	157	136	(29)	(18)	169	154	189	152	133	(36)	(21)
Domestic	166	150	152	152	128	(38)	(23)	149	155	152	136	130	(19)	(13)
Orig	93	89	90	74	75	(18)	(19)	104	98	88	70	74	(30)	(29)
Mod	73	61	62	78	53	(20)	(27)	45	57	64	66	56	11	24
Total Enterprise	513	457	494	621	486	(20)	(5)	487	490	510	555	489	2	0
Criminal	584	619	779	673	938	354	61	702	629	699	766	813	111	16
Felony	305	324	317	273	498	193	63	357	308	342	273	436	79	22
Other	279	295	462	400	440	161	58	345	321	357	493	377	32	9
Civil	358	327	342	318	370	12	3	317	266	320	305	366	49	15
Domestic	369	396	430	431	415	46	12	316	349	459	400	435	119	38
Orig	265	269	302	282	271	6	2	220	257	307	277	300	80	36
Mod	104	127	128	149	144	40	38	96	92	152	123	135	39	41
Total Coffee Total	1,311	1,342	1,551	1,422	1,723	412	31	1,335	1,244	1,478	1,471	1,614	279	21
Criminal	766	778	969	985	1,160	394	51	871	810	868	1,033	1,039	168	19
Felony	423	422	413	457	608	185	44	471	444	432	424	562	91	19
Other	343	356	556	528	552	209	61	400	366	436	609	477	77	19
Civil	523	475	494	475	506	(17)	(3)	486	420	509	457	499	13	3
Domestic	535	546	582	583	543	8	1	465	504	611	536	565	100	22
Orig	358	358	392	356	346	(12)	(3)	324	355	395	347	374	50	15
Mod	177	188	190	227	197	20	11	141	149	216	189	191	50	35
Total Pike	1,824	1,799	2,045	2,043	2,209	385	21	1,822	1,734	1,988	2,026	2,103	281	15
Criminal	624	671	829	744	858	234	38	515	547	806	498	1,099	584	113
Felony	357	405	499	464	365	8	2	275	340	469	263	644	369	134
Other	267	266	330	280	493	226	85	240	207	337	235	455	215	90
Civil	427	392	326	353	383	(44)	(10)	345	380	382	349	396	51	15
Domestic	301	313	252	271	268	(33)	(11)	328	267	269	264	270	(58)	(18)
Orig	165	166	144	153	151	(14)	(8)	195	160	145	151	162	(33)	(17)
Mod	136	147	108	118	117	(19)	(14)	133	107	124	113	108	(25)	(19)
Total 12th Circuit Totals	1,352	1,376	1,407	1,368	1,509	157	12	1,188	1,194	1,457	1,111	1,765	577	49
Criminal	1,390	1,449	1,798	1,729	2,018	628	45	1,386	1,357	1,674	1,531	2,138	752	54
Felony	780	827	912	921	973	193	25	746	784	901	687	1,206	460	62
Other	610	622	886	808	1,045	435	71	640	573	773	844	932	292	46
Civil Domestic	950 836	867 859	820 834	828 854	889 811	(61) (25)	(6) (3)	831 793	800 771	891 880	806 800	895 835	292 64 42	40 8 5
Orig	523	524	536	509	497	(26)	(5)	519	515	540	498	536	17	3
Mod	313	335	298	345	314	1	0	274	256	340	302	299	25	9
	3,176	3,175	3,452	3,411	3,718	542	17	3,010	2,928	3,445	3,137	3,868	858	29
13TH CIRCUIT Mobile	0.040	0 700	7 705		7.040	4 000	10		0.040			7 7 40	(4.47)	
Criminal	6,618	6,700	7,725	7,776	7,848	1,230	19	7,859	6,646	7,638	7,762	7,742	(117)	(1)
Felony	2,533	2,495	3,087	3,167	3,309	776	31	3,564	2,524	3,094	3,256	3,313	(251)	(7)
Other	4,085	4,205	4,638	4,609	4,539	454	11	4,295	4,122	4,544	4,506	4,429	134	3
Civil Domestic	4,407 4,144	4,376 4,356	4,490 4,159	4,537 3,851	4,838 3,900	431 (244)	10 (6)	4,128	4,559 4,218	4,435 4,143	4,534 3,665	4,720 3,606	592 (986)	14 (21)
Orig	2,757	2,950	2,865	2,691	2,771	14	1	3,050	2,882	2,841	2,673	2,441	(609)	(20)
Mod	1,387	1,406	1,294	1,160	1,129	(258)	(19)	1,542	1,336	1,302	992	1,165	(377)	(24)
Juvenile	5,550	5,427	5,374	6,166	5,873	323	6	5,522	5,738	5,442	5,760	5,900	378	7
Child Support	3,701	3,808	4,121	3,715	3,524	(177)	(5)	2,440	3,979	4,639	3,318	3,634	1,194	49
Total	24,420	24,667	25,869	26,045	25,983	1,563	6	24,541	25,140	26,297	25,039	25,602	1,061	4
14TH CIRCUIT		,				.,								
Walker Criminal	829	947	885	927	965	136	16	868	676	865	868	1,044	176	20
Felony	459	560	570	511	519	60	13	472	304	607	442	652	180	38
Other	370	387	315	416	446	76	21	396	372	258	426	392	(4)	(1)
Civil	969	911	977	941	825	(144)	(15)	773	910	744	731	737	(36)	(5)
Domestic	918	1,061	968	909	917	(1)	(0)	881	1,179	905	787	810	(71)	(8)
Orig	652	709	611	582	652	0	0	653	780	598	500	587	(66)	(10)
Mod	266	352	357	327	265	(1)	(0)	228	399	307	287	223	(5)	(2)
Juvenile	1,531	1,572	1,503	1,375	1,200	(331)	(22)	1,259	1,486	1,503	1,181	1,101	(158)	(13)
Child Support Total	0 4,513	0 4,843	0 4,690	0 4,479	0 3,907	(606) (606)	0 (13)	0 4,009	0 4,650	0 4,324	0 3,854	3,692	(100) 0 (317)	(10) 0 (8)
15TH CIRCUIT														
Montgomery Criminal	2,507	2,302	2,217	2,266	2,550	43	2	3,260	2,552	2,247	2,362	2,614	(646)	(20)
Felony	1,711	1,586	1,600	1,594	1,728	17	1	2,207	1,844	1,639	1,758	1,814	(393)	(18)
Other	796	716	617	672	822	26	3	1,053	708	608	604	800	(253)	(24)
Civil	3,689	3,678	3,417	3,486	3,350	(339)	(9)	3,702	3,817	3,114	3,270	3,191	(511)	(14)
Domestic	2,326 1,516	2,374 1,582	2,213 1,355	2,191 1,471	2,193 1,598	(133) 82	(6) 5	2,365 1,493	2,418 1,619	2,240 1,376	2,181 1,449	2,019 1,472	(346) (21)	(14) (15) (1)
Mod	810	792	858	720	595	(215)	(27)	872	799	864	732	547	(325)	(37)
Juvenile	3,068	2,976	3,233	3,002	2,892	(176)	(6)	3,224	3,166	3,458	3,109	2,840	(384)	(12)
Child Support	1,907	2,195	2,758	2,402	1,472	(435)	(23)	3,433	1,881	2,851	2,544	1,686	(1,747)	(51)
Total	13,497	13,525	13,838	13,347	12,457	(1,040)	(8)	15,984	13,834	13,910	13,466	12,350	(3,634)	(23)

Circuit/0	County		<u>CA</u>	SES FIL	ED		<u>Chan</u> 2001 - 1			CASE	ES DISPO	DSED		<u>Chan</u> 2001 - 1	
16TH CI	PCUIT	<u>2001</u>	<u>2002</u>	<u>2003</u>	<u>2004</u>	<u>2005</u>	<u># +/-</u>	<u>%</u>	<u>2001</u>	<u>2002</u>	<u>2003</u>	<u>2004</u>	<u>2005</u>	<u># +/-</u>	<u>%</u>
Etowah	Criminal Felony Other Civil Domestic Orig Mod Juvenile Total	2,229 1,474 755 1,668 1,797 913 884 0 5,694	2,368 1,682 686 1,800 1,847 910 937 0 6,015	1,938 1,423 515 1,748 1,804 917 887 0 5,490	1,886 1,290 596 1,352 1,654 835 819 1 4,893	1,837 1,189 648 1,698 1,610 851 759 0 5,145	(392) (285) (107) 30 (187) (62) (125) 0 (549)	(18) (19) (14) 2 (10) (7) (14) 0 (10)	2,115 1,094 1,021 1,502 1,638 940 698 0 5,255	2,069 1,479 590 1,750 1,757 917 840 0 5,576	1,894 1,320 574 1,628 1,765 872 893 0 5,287	1,893 1,339 554 1,261 1,674 831 843 1 4,828	1,689 1,125 564 1,523 1,562 836 726 0 4,774	(426) 31 (457) 21 (76) (104) 28 0 (481)	(20) 3 (45) 1 (5) (11) 4 0 (9)
17TH CI Greene	RCUIT														
	Criminal Felony Other Civil Domestic Orig Mod Total	97 72 25 137 59 36 23 293	96 76 20 179 63 44 19 338	54 46 8 122 53 36 17 229	93 81 12 122 66 37 29 281	82 67 15 70 54 31 23 206	(15) (5) (10) (67) (5) (5) 0 (87)	(15) (7) (40) (49) (8) (14) 0 (30)	111 87 24 189 78 50 28 378	78 60 18 132 46 35 11 256	97 80 17 154 59 41 18 310	95 82 13 124 65 37 28 284	60 51 9 123 61 36 25 244	(51) (36) (15) (66) (17) (14) (3) (134)	(46) (41) (63) (35) (22) (28) (11) (35)
Marengo	Criminal Felony	413 289	218 182	220 159	325 282	261 227	(152) (62)	(37) (21)	580 449	369 307	280 221	248 210	261 227	(319) (222)	(55) (49)
Sumter	Other Civil Domestic Orig Mod Total	124 259 188 164 24 860	36 231 173 146 27 622	61 224 177 154 23 621	43 225 271 152 119 821	34 203 278 177 101 742	(90) (56) 90 13 77 (118)	(73) (22) 48 8 321 (14)	131 224 198 169 29 1,002	62 229 172 145 27 770	59 255 171 144 27 706	38 293 240 156 84 781	34 193 242 160 82 696	(97) (31) 44 (9) 53 (306)	(74) (74) (14) 22 (5) 183 (31)
Sumer	Criminal Felony Other Civil Domestic Orig Mod Total	106 82 24 188 85 54 31 379	115 97 18 164 105 61 44 384	118 95 23 134 73 40 33 325	146 112 34 139 88 56 32 373	87 71 16 102 73 42 31 262	(19) (11) (8) (86) (12) (12) 0 (117)	(18) (13) (33) (46) (14) (22) 0 (31)	122 93 29 161 99 67 32 382	152 115 37 146 82 49 33 380	111 95 16 149 90 53 37 350	181 152 29 164 86 48 38 431	115 92 23 109 88 52 36 312	(7) (1) (6) (52) (11) (15) 4 (70)	(6) (1) (21) (32) (11) (22) 13 (18)
17th Circu		616 443 173 584 332 254 78 1,532	429 355 74 574 341 251 90 1,344	392 300 92 480 303 230 73 1,175	564 475 89 486 425 245 180 1,475	430 365 65 375 405 250 155 1,210	(186) (78) (108) (209) 73 (4) 77 (322)	(30) (18) (62) (36) 22 (2) 99 (21)	813 629 184 574 375 286 89 1,762	599 482 117 507 300 229 71 1,406	488 396 92 558 320 238 82 1,366	524 444 80 581 391 241 150 1,496	436 370 66 425 391 248 143 1,252	(377) (259) (118) (149) 16 (38) 54 (510)	(46) (41) (64) (26) 4 (13) 61 (29)
18TH CI Shelby	RCUIT							_							
-	Criminal Felony Other Civil Domestic Orig Mod Total	1,930 958 972 1,338 1,283 929 354 4,551	2,091 1,072 1,019 1,551 1,310 921 389 4,952	2,203 1,186 1,017 1,575 1,245 839 406 5,023	2,298 1,286 1,012 1,485 1,269 865 404 5,052	1,749 877 872 1,387 1,480 972 508 4,616	(181) (81) (100) 49 197 43 154 65	(9) (8) (10) 4 15 5 44 1	1,494 704 790 1,034 1,085 755 330 3,613	1,944 1,039 905 1,449 1,268 922 346 4,661	2,016 1,004 1,012 1,536 1,282 847 435 4,834	1,723 893 830 1,489 1,203 818 385 4,415	2,026 1,103 923 1,371 1,304 931 373 4,701	532 399 133 337 219 176 43 1,088	36 57 17 33 20 23 13 30
19TH CI Autauga															
Chilton	Criminal Felony Other Civil Domestic Orig Mod Total	387 264 123 376 512 298 214 1,275	394 267 127 372 511 315 196 1,277	503 351 152 374 556 346 210 1,433	546 383 163 428 511 291 220 1,485	417 305 112 420 477 312 165 1,314	30 41 (11) 44 (35) 14 (49) 39	8 (9) 12 (7) 5 (23) 3	437 311 126 364 458 291 167 1,259	363 261 102 371 493 299 194 1,227	330 225 105 356 517 309 208 1,203	520 370 150 388 490 293 197 1,398	609 456 153 475 533 318 215 1,617	172 145 27 111 75 27 48 358	39 47 21 30 16 9 29 28
	Criminal Felony Other Civil Domestic Orig Mod Total	567 298 269 461 577 358 219 1,605	518 291 227 408 483 304 179 1,409	457 271 186 404 558 336 222 1,419	454 226 228 354 529 339 190 1,337	660 428 232 398 526 331 195 1,584	93 130 (37) (63) (51) (27) (24) (21)	16 44 (14) (14) (9) (8) (11) (1)	496 206 290 363 470 303 167 1,329	615 345 270 464 501 320 181 1,580	484 288 196 394 518 312 206 1,396	467 251 216 339 462 297 165 1,268	551 319 232 399 541 341 200 1,491	55 113 (58) 36 71 38 33 162	11 55 (20) 10 15 13 20 12
Elmore	Criminal Felony Other Civil Domestic Orig Mod Juvenile Total	625 342 283 639 775 516 259 0 2,039	830 399 431 626 785 506 279 0 2,241	796 384 412 593 782 478 304 0 2,171	909 494 415 604 767 487 280 7 2,287	906 534 372 609 863 547 316 23 2,401	281 192 89 (30) 88 31 57 23 362	45 56 31 (5) 11 6 22 18	607 337 270 548 791 529 262 0 1,946	833 387 446 608 835 548 287 0 2,276	755 363 392 576 770 485 285 0 2,101	960 504 456 591 722 455 267 7 2,280	817 486 331 581 816 530 286 16 2,230	210 149 61 33 25 1 24 16 284	35 44 23 6 3 0 9 15

	Table		u				Chan	ge						<u>Char</u>	
Circuit/C	ounty			SES FIL			<u>2001 - :</u>				ES DISPO		~~~~	<u>2001 -</u>	
19th Circuit	Totala	<u>2001</u>	<u>2002</u>	<u>2003</u>	<u>2004</u>	<u>2005</u>	<u># +/-</u>	<u>%</u>	<u>2001</u>	<u>2002</u>	<u>2003</u>	<u>2004</u>	<u>2005</u>	<u># +/-</u>	<u>%</u>
istii oncuit	Criminal	1,579	1,742	1,756	1,909	1,983	404	26	1,540	1,811	1,569	1,947	1,977	437	28
	Felony	904	957	1,006	1,103	1,267	363	40	854	993	876	1,125	1,261	407	48
	Other	675	785	750	806	716	41	6	686	818	693	822	716	30	4
	Civil Domestic	1,476 1,864	1,406 1,779	1,371 1,896	1,386 1,807	1,427 1,866	(49) 2	(3) 0	1,275 1,719	1,443 1,829	1,326 1,805	1,318 1,674	1,455 1,890	180 171	14 10
	Orig	1,172	1,125	1,160	1,117	1,190	18	2	1,123	1,167	1,106	1,045	1,189	66	6
	Mod	692	654	736	690	676	(16)	(2)	596	662	699	629	701	105	18
	Juvenile	0	0	0	7	23	23	0 8	0	0	0	7	16	16	0
	Total	4,919	4,927	5,023	5,109	5,299	380	0	4,534	5,083	4,700	4,946	5,338	804	18
20TH CIR Henry	CUIT												0		
	Criminal	287	467	625	363	510	223	78	225	369	583	377	408	183	81
	Felony Other	191 96	292 175	395 230	168 195	241 269	50 173	26 180	137 88	218 151	383 200	164 213	203 205	66 117	48 133
	Civil	124	128	132	126	143	19	15	85	100	161	133	110	25	29
	Domestic	171	140	132	144	164	(7)	(4)	136	118	134	134	156	20	15
	Orig	125	96	92	91	134	9	7	91	86	104	91	122	31	34
	Mod Juvenile	46 0	44 0	40 1	53 0	30 0	(16) 0	(35) 0	45 0	32 0	30 1	43 0	34 0	(11) 0	(24 0
Ch	ild Support	0	0	0	Ő	Ő	0	0	0	0	Ó	0	ŏ	Ő	0
	Total	582	735	890	633	817	235	40	446	587	879	644	674	228	51
Houston	Criminal	3,190	2,946	2,593	2,595	2,895	(295)	(9)	2,503	2,480	2,107	2,160	2,608	105	4
	Felony	1,194	1,240	1,392	1,793	1,944	750	63	1,093	838	1,053	1,557	2,082	989	90
	Other	1,996	1,706	1,201	802	951	(1,045)	(52)	1,410 941	1,642	1,054	603 1 186	526	(884)	(63
	Civil Domestic	1,098 1,576	1,133 1,589	1,220 1,686	1,238 1,734	1,013 1,635	(85) 59	(8) 4	941 1,576	1,009 1,514	1,191 1,660	1,186 1,567	994 1,741	53 165	6 10
	Orig	1,070	1,081	1,149	1,225	1,191	121	11	1,111	1,042	1,129	1,125	1,255	144	13
	Mod	506	508	537	509	444	(62)	(12)	465	472	531	442	486	21	5
0	Juvenile	1,635	1,528	1,423	1,380	1,497	(138)	(8)	1,579	1,635	1,494	1,210	1,480	(99)	(6
Cn	ild Support Total	879 8,378	848 8,044	809 7,731	1,045 7,992	979 8,019	100 (359)	11 (4)	840 7,439	889 7,527	918 7,370	771 6,894	962 7,785	122 346	15 5
20th Circuit		0,570	0,044	7,751	1,552	0,013	(339)	(4)	7,435	1,521	7,370	0,034	1,100	540	5
	Criminal	3,477	3,413	3,218	2,958	3,405	(72)	(2)	2,728	2,849	2,690	2,537	3,016	288	11
	Felony	1,385	1,532	1,787	1,961	2,185	800	58	1,230	1,056	1,436	1,721	2,285	1,055	86
	Other Civil	2,092 1,222	1,881 1,261	1,431 1,352	997 1,364	1,220 1,156	(872) (66)	(42) (5)	1,498 1,026	1,793 1,109	1,254 1,352	816 1,319	731 1,104	(767) 78	(51) 8
	Domestic	1,747	1,729	1,818	1,878	1,799	52	3	1,712	1,632	1,794	1,701	1,897	185	11
	Orig	1,195	1,177	1,241	1,316	1,325	130	11	1,202	1,128	1,233	1,216	1,377	175	15
	Mod	552	552	577	562	474	(78)	(14)	510	504	561	485	520	10	2
Ch	Juvenile ild Support	1,635 879	1,528 848	1,424 809	1,380 1,045	1,497 979	(138) 100	(8) 11	1,579 840	1,635 889	1,495 918	1,210 771	1,480 962	(99) 122	(6) 15
	Total	8,960	8,779	8,621	8,625	8,836	(124)	(1)	7,885	8,114	8,249	7,538	8,459	574	7
21ST CIR	CUIT														
Escambia	Criminal	686	620	552	487	575	(111)	(16)	697	774	720	581	612	(85)	(12)
	Felony	436	419	379	380	442	6	1	442	526	440	414	438	(4)	(1
	Other	250	201	173	107	133	(117)	(47)	255	248	280	167	174	(81)	(32)
	Civil	426	374	380	372	357	(69)	(16)	451	342	358	363	380	(71)	(16
	Domestic Orig	432 277	452 284	470 283	413 239	478 323	46 46	11 17	418 318	351 234	417 239	368 212	391 250	(27) (68)	(6 (21
	Mod	155	168	187	174	155	40	0	100	117	178	156	141	41	41
	Juvenile	0	0	0	1	0	0	0	0	0	0	1	0	0	0
	Total	1,544	1,446	1,402	1,273	1,410	(134)	(9)	1,566	1,467	1,495	1,313	1,383	(183)	(12)
22ND CIR Covington	RCUIT														
Covington	Criminal	517	642	746	644	755	238	46	571	564	677	634	621	50	9
	Felony	323	374	448	368	447	124	38	341	365	407	376	390	49	14
	Other	194	268	298	276	308	114	59	230	199	270	258	231	1	0
	Civil	293	297	321	297	299	6	2	310	303	383	293	310	0	0
	Domestic Orig	540 331	640 392	584 354	620 375	572 392	32 61	6 18	487 320	535 334	601 362	642 375	633 402	146 82	30 26
	Mod	209	248	230	245	180	(29)	(14)	167	201	239	267	231	64	38
	Juvenile	0	0	0	0	1	1	0	0	0	0	0	1	1	0
	Total	1,350	1,579	1,651	1,561	1,627	277	21	1,368	1,402	1,661	1,569	1,565	197	14
23RD CIR	RCUIT														
Madison	Criminal	4,920	4,886	6,402	6,487	8,115	3,195	65	4,464	4,958	5,391	6,074	6,784	2,320	52
	Felony	4,920 2,231	4,000 2,134	6,402 3,175	0,407 2,857	3,621	3,195 1,390	62	2,319	4,956 2,296	2,544	0,074 2,585	6,784 3,166	2,320 847	52 37
	Other	2,689	2,752	3,227	3,630	4,494	1,805	67	2,145	2,662	2,847	3,489	3,618	1,473	69
	Civil	2,730	3,023	3,213	3,020	2,638	(92)	(3)	2,597	2,960	3,184	3,050	2,594	(3)	(0
	Domestic	2,779	2,981	3,012	3,225	3,002	223	8	2,970	2,800	2,893	2,995	3,030	60	2
	Orig Mod	2,198 581	2,320 661	2,358 654	2,498 727	2,371 631	173 50	8 9	2,299 671	2,245 555	2,267 626	2,375 620	2,357 673	58 2	3 0
		301					50								
	Total	10,429	10,890	12,627	12,732	13,755	3,326	32	10,031	10,718	11,468	12,119	12,408	2,377	24

Circuit/Cour	ntv		CA	SES FIL	ED		<u>Chan</u> 2001 - 3			CASI	ES DISPO	DSED		<u>Char</u> 2001 -	
		<u>2001</u>	2002	2003	2004	<u>2005</u>	<u># +/-</u>	%	<u>2001</u>	2002	2003	2004	<u>2005</u>	# +/-	%
24TH CIRCU	IT														
Fayette	riminal	248	340	187	398	313	65	26	232	228	297	323	376	144	62
	Felony	171	260	116	198	125	(46)	(27)	191	187	200	208	166	(25)	(13)
	Other Civil	77 175	80 155	71 165	200 150	188 129	111 (46)	144 (26)	41 145	41 194	97 190	115 138	210 146	169 1	412 1
Doi	mestic	269 170	270 157	264 169	235 154	232 159	(37)	(14)	207 155	250 152	273 161	236 145	210 128	3	1
	Orig Mod	99	113	95	81	73	(11) (26)	(6) (26)	52	98	112	91	82	(27) 30	(17) 58
Lamar	Total	692	765	616	783	674	(18)	(3)	584	672	760	697	732	148	25
Cr	riminal	300	336	186	269	354	54	18	171	275	322	211	273	102	60
I	Felony Other	222 78	269 67	88 98	121 148	172 182	(50) 104	(23) 133	136 35	185 90	232 90	113 98	119 154	(17) 119	(13) 340
Dev	Civil	124 192	122 239	145 257	113 236	119 208	(5) 16	(4)	155 203	150 224	144 245	136 242	109 201	(46)	(30)
Doi	mestic Orig	192	132	134	127	130	10	8 10	129	125	245 131	130	118	(2) (11)	(1) (9)
	Mod Total	74 616	107 697	123 588	109 618	78 681	4 65	5 11	74 529	99 649	114 711	112 589	83 583	9 54	12 10
Pickens															
	riminal Felony	210 154	179 121	231 136	355 187	313 159	103 5	49 3	342 243	260 182	247 165	210 103	341 160	(1) (83)	(0) (34)
	Other	56	58	95	168	154	98	175	99	78	82	107	181	82	83
Doi	Civil mestic	117 178	150 184	149 157	128 189	127 172	10 (6)	9 (3)	133 161	146 184	171 170	129 175	113 177	(20) 16	(15) 10
	Orig Mod	113 65	110 74	86 71	111 78	108 64	(5) (1)	(4) (2)	112 49	124 60	95 75	98 77	115 62	3 13	3 27
	Total	505	513	537	672	612	107	21	636	590	588	514	631	(5)	(1)
24th Circuit Tot	als riminal	758	855	604	1,022	980	222	29	745	763	866	744	990	245	33
	Felony	547	650	340	506	456	(91)	(17)	570	554	597	424	445	(125)	(22)
	Other Civil	211 416	205 427	264 459	516 391	524 375	313 (41)	148 (10)	175 433	209 490	269 505	320 403	545 368	370 (65)	211 (15)
Doi	mestic	639	693	678	660	612	(27)	(4)	571	658	688	653	588	17	3
	Orig Mod	401 238	399 294	389 289	392 268	397 215	(4) (23)	(1) (10)	396 175	401 257	387 301	373 280	361 227	(35) 52	(9) 30
	Total	1,813	1,975	1,741	2,073	1,967	154	8	1,749	1,911	2,059	1,800	1,946	197	11
25TH CIRCU	IT														
Marion															
	riminal Felony	287 225	244 189	375 287	410 335	488 324	201 99	70 44	188 128	269 209	497 341	675 534	489 311	301 183	160 143
	Other Civil	62 263	55	88 302	75 282	164	102 (34)	165 (13)	60 317	60	156 376	141 327	178	118	197
Doi	mestic	203 512	268 494	502 509	282 529	229 543	(34)	(13)	422	240 436	465	496	264 467	(53) 45	(17) 11
	Orig Mod	305 207	291 203	326 183	342 187	369 174	64 (33)	21 (16)	314 108	258 178	302 163	305 191	301 166	(13) 58	(4) 54
	ivenile	0	0	0	1	0	0	0	0	0	0	1	0	0	0
Child S	upport Total	0 1,062	0 1,006	0 1,186	0 1,222	0 1,260	0 198	0 19	0 927	0 945	0 1,338	0 1,499	0 1,220	0 293	0 32
Winston	riminal	181	158	325	275	202	21	12	185	151	348	275	221	36	19
	Felony	160	145	233	219	189	29	12	167	132	263	238	201	34	20
	Other Civil	21 219	13 202	92 212	56 174	13 137	(8) (82)	(38) (37)	18 200	19 181	85 266	37 241	20 169	2 (31)	11 (16)
Doi	mestic	274	323	323	291	327	53	19	275	301	328	236	345	70	25
	Orig Mod	225 49	282 41	267 56	244 47	291 36	66 (13)	29 (27)	230 45	260 41	277 51	202 34	297 48	67 3	29 7
25th Circuit Tot	Total	674	683	860	740	666	(8)	`(1)́	660	633	942	752	735	75	11
25th Circuit Tot	ais riminal	468	402	700	685	690	222	47	373	420	845	950	710	337	90
I	Felony Other	385 83	334 68	520 180	554 131	513 177	128 94	33 113	295 78	341 79	604 241	772 178	512 198	217 120	74 154
	Civil	482	470	514	456	366	(116)	(24)	517	421	642	568	433	(84)	(16)
Doi	mestic Orig	786 530	817 573	832 593	820 586	870 660	84 130	11 25	697 544	737 518	793 579	732 507	812 598	115 54	16 10
	Mod	256	244	239	234	210	(46)	(18)	153	219	214	225	214	61	40
Ju Child S	ivenile upport	0 0	0 0	0 0	1 0	1 0	1 0	0 0	0	0 0	0 0	1 0	1 0	1 0	0 0
	Total	1,736	1,689	2,046	1,962	1,926	190	11	1,587	1,578	2,280	2,251	1,955	368	23
26TH CIRCU Russell	IT														
Cr	riminal	1,817	2,032	1,246	1,040	1,762	(55)	(3)	1,114	2,144	1,374	1,095	1,532	418	38
I	Felony Other	620 1,197	626 1,406	539 707	575 465	650 1,112	30 (85)	5 (7)	717 397	773 1,371	533 841	629 466	591 941	(126) 544	(18) 137
D	Civil	598	592	568	478	517	(81)	(14)	444	600	612	509	563	119	27
Doi	mestic Orig	663 456	737 485	640 419	666 438	689 485	26 29	4 6	639 448	666 475	758 477	777 537	621 432	(18) (16)	(3) (4)
	Mod Total	207 3,078	252 3,361	221 2,454	228 2,184	204 2,968	(3) (110)	(1) (4)	191 2,197	191 3,410	281 2,744	240 2,381	189 2,716	(2) 519	(1) 24
		-,	-,	_,,	_,	_,,,,,,,,,,,,,,,,,,,,,,,,,,,,,,,,,,,,,,	(/	/	_,	-,	_,	_,	_,•	2.0	

2001 2002 2003 2004 2005 # +/- % 2001 2002 2003 2004 2005 # +/- % ZTTH CIRCUIT Marshall Albertville Criminal 642 775 812 874 803 161 25 724 732 745 794 764 400 Ciminal 642 775 812 874 803 161 25 724 732 745 794 764 400 Other 396 438 402 418 356 (40) (10) 402 410 406 434 397 (5 Civil 283 266 311 289 276 (7) (2) 251 246 294 279 254 5 Domestic 669 727 752 782 726 57 9 636 719 708 803 695 58 Orig 511 534 575	5 14
Marshall Albertville Criminal 642 775 812 874 803 161 25 724 732 745 794 764 400 Felony 246 337 410 456 447 201 82 322 322 339 360 367 45 Other 396 438 402 418 356 (40) (10) 402 410 406 434 397 (5 Civil 283 266 311 289 276 (7) (2) 251 246 294 279 254 33 Domestic 669 727 752 782 726 57 9 636 719 708 803 695 58 Orig 511 534 575 561 535 24 5 496 533 546 571 525 29 Mod 158 193 1	5 14
Criminal 642 775 812 874 803 161 25 724 732 745 794 764 400 Felony 246 337 410 456 447 201 82 322 332 336 360 367 45 Other 396 438 402 418 356 (40) (10) 402 410 406 434 397 (5 Civil 283 266 311 289 276 (7) (2) 251 246 294 279 254 33 Domestic 669 727 752 782 726 57 9 636 719 708 803 695 59 Orig 511 534 575 561 535 24 5 496 533 546 571 525 29 140 186 162 232 170 30 Totals 1,584 1,768 1,875 1,945 1,805 211 13 1,611	5 14
Other 396 438 402 418 356 (40) (10) 402 410 406 434 397 (5) Civil 283 266 311 289 276 (7) (2) 251 246 294 279 254 35 Domestic 669 727 752 782 776 57 9 636 719 708 803 695 55 Orig 511 534 575 561 535 24 5 496 533 546 571 525 29 Mod 158 193 177 221 191 33 21 140 186 162 232 170 30 Totals 1,594 1,768 1,875 1,945 1,805 211 13 1,611 1,697 1,747 1,876 1,713 102 Griminal 503 500 422 571 5	
Civil 283 266 311 289 276 (7) (2) 251 246 294 279 254 33 Domestic 669 727 752 782 726 57 9 636 719 708 803 695 59 Orig 511 534 575 561 535 24 5 496 533 546 571 525 29 Mod 158 193 177 221 191 33 21 140 186 162 232 170 30 Totals 1,594 1,768 1,875 1,945 1,805 211 13 1,611 1,697 1,747 1,876 1,713 102 Guntersville Criminal 503 500 422 571 552 49 10 485 404 480 509 428 (57 503 500	') (')
Orig 511 534 575 561 535 24 5 496 533 546 571 525 29 Mod 158 193 177 221 191 33 21 140 186 162 232 170 30 Totals 1,594 1,768 1,875 1,945 1,805 211 13 1,611 1,697 1,747 1,876 1,713 102 Guntersville Criminal 503 500 422 571 552 49 10 485 404 480 509 428 (57) Felony 274 260 251 283 424 150 55 202 175 216 293 275 73 Other 229 240 171 288 128 (101) (44) 283 229 264 216 153 (130)	3 1
Totals 1,594 1,768 1,875 1,945 1,805 211 13 1,611 1,697 1,747 1,876 1,713 102 Guntersville Criminal 503 500 422 571 552 49 10 485 404 480 509 428 (57 Felony 274 260 251 283 424 150 55 202 175 216 293 275 73 Other 229 240 171 288 128 (101) (44) 283 229 264 216 153 (130)	
Guntersville Criminal 503 500 422 571 552 49 10 485 404 480 509 428 (57) Felony 274 260 251 283 424 150 55 202 175 216 293 275 73 Other 229 240 171 288 128 (101) (44) 283 229 264 216 153 (130)	
Felony 274 260 251 283 424 150 55 202 175 216 293 275 73 Other 229 240 171 288 128 (101) (44) 283 229 264 216 153 (130	
Civil 554 619 626 577 531 (23) (4) 487 576 551 502 530 43	
Domestic 670 714 665 739 777 107 16 656 658 621 775 736 80 Orig 483 492 480 501 567 84 17 477 451 448 516 530 53) 12
Mod 187 222 185 238 210 23 12 179 207 173 259 206 27	' 15
Totals 1,727 1,833 1,713 1,887 1,860 133 8 1,628 1,638 1,652 1,786 1,694 66 27th Circuit Totals	6 4
Criminal 1,145 1,275 1,234 1,445 1,355 210 18 1,209 1,136 1,225 1,303 1,192 (17 Felony 520 597 661 739 871 351 68 524 497 555 653 642 118	
Other 625 678 573 706 484 (141) (23) 685 639 670 650 550 (135	5) (20)
Domestic 1,339 1,441 1,417 1,521 1,503 164 12 1,292 1,377 1,329 1,578 1,431 139) 11
Orig 994 1,026 1,055 1,062 1,102 108 11 973 984 994 1,087 1,055 82 Mod 345 415 362 459 401 56 16 319 393 335 491 376 57	
Total 3,321 3,601 3,588 3,832 3,665 344 10 3,239 3,335 3,399 3,662 3,407 168	5 5
28TH CIRCUIT	
Baldwin Criminal 3,122 2,769 2,981 3,369 3,868 746 24 2,880 3,118 2,985 2,725 3,473 593	3 21
Felony 1,473 1,046 1,015 1,452 1,768 295 20 1,231 1,318 1,132 958 1,497 266 Other 1,649 1,723 1,966 1,917 2,100 451 27 1,649 1,800 1,853 1,767 1,976 327	
Civil 1,287 1,299 1,543 1,501 1,514 227 18 1,223 1,251 1,446 1,385 1,512 289	24
Domestic 1,775 1,708 1,816 1,855 1,966 191 11 1,659 1,502 1,896 1,790 1,926 267 Orig 1,139 1,089 1,137 1,214 1,414 275 24 1,074 1,008 1,200 1,159 1,349 275	
Mod 636 619 679 641 552 (84) (13) 585 494 696 631 577 (8 Juvenile 0 0 0 1 0 0 0 0 0 0 2 1 1	
Total 6,184 5,776 6,340 6,726 7,348 1,164 19 5,762 5,871 6,327 5,902 6,912 1,150	
29TH CIRCUIT	
Talladega Criminal 1,115 1,147 1,045 1,223 1,163 48 4 765 988 893 1,439 1,308 543	
Felony 560 567 493 658 618 58 10 514 521 474 682 701 187 Other 555 580 552 565 545 (10) (2) 251 467 419 757 607 356	
Civil 797 895 969 847 771 (26) (3) 630 789 824 874 831 201 Domestic 960 1,136 1,349 1,247 1,255 295 31 1,020 890 1,211 1,322 1,301 281	
Orig 596 722 842 827 885 289 48 634 626 809 846 885 251	40
Mod 364 414 507 420 370 6 2 386 264 402 476 416 30 Total 2,872 3,178 3,363 3,317 3,189 317 11 2,415 2,667 2,928 3,635 3,440 1,025	
30TH CIRCUIT	
St. Clair Ashville	
Criminal 317 351 266 326 332 15 5 304 340 238 284 325 21 Felony 151 190 145 146 143 (8) (5) 184 199 121 132 157 (27	
Other 166 161 121 180 189 23 14 120 141 117 152 168 48 Civil 274 260 282 308 290 16 6 217 284 247 313 316 99	3 40
Domestic 288 335 299 377 271 (17) (6) 209 336 271 346 316 107	7 51
Orig 211 218 228 273 214 3 1 175 242 223 254 250 75 Mod 77 117 71 104 57 (20) (26) 34 94 48 92 66 32	
Totals 879 946 847 1,011 893 14 2 730 960 756 943 957 227 Pell City	' 31
Criminal 692 674 712 590 683 (9) (1) 668 709 632 674 630 (38	
Felony 391 357 360 289 395 4 1 311 364 313 338 303 (8 Other 301 317 352 301 288 (13) (4) 357 345 319 336 327 (30) (8)
Civil 342 366 369 368 449 107 31 296 360 364 364 436 140 Domestic 459 493 375 420 447 (12) (3) 409 469 400 416 444 35	
Orig 326 281 280 309 351 25 8 299 294 273 311 342 43 Mod 133 212 95 111 96 (37) (28) 110 175 127 105 102 (8	3 14
Juvenile 0 0 0 3 0 0 0 0 0 0 2 0 0) 0
Totals 1,493 1,533 1,456 1,378 1,579 86 6 1,373 1,538 1,396 1,456 1,510 137 30th Circuit Totals	
Criminal 1,009 1,025 978 916 1,015 6 1 972 1,049 870 958 955 (17 Felony 542 547 505 435 538 (4) (1) 495 563 434 470 460 (35	
Other 467 478 473 481 477 10 2 477 486 436 488 495 18	3 4
Civil 616 626 651 676 739 123 20 513 644 611 677 752 239 Domestic 747 828 674 797 718 (29) (4) 618 805 671 762 760 142	2 23
Orig 537 499 508 582 565 28 5 474 536 496 565 592 118 Mod 210 329 166 215 153 (57) (27) 144 269 175 197 168 24	
Juvenile 0 0 0 3 0 0 0 0 0 0 2 0 0 Child Support 0 0 0 0 0 0 0 0 0 1 1	•

Circuit/County		CA	SES FIL	ED		<u>Chan</u> 2001 - 2	_		CASI	ES DISPO	DSED		<u>Char</u> 2001 -	
	2001	2002	2003	2004	2005	# +/-	%	2001	2002	2003	2004	2005	# +/-	%
31ST CIRCUIT							_							_
Colbert														
Criminal Felony	626 384	624 390	740 420	682 395	651 440	25 56	4 15	462 277	501 334	667 358	606 378	670 421	208 144	45 52
Other	242	234	320	287	211	(31)	(13)	185	167	309	228	249	64	35
Civil	581 847	582 832	578 900	597 787	540 843	(41)	(7) (0)	563 866	536 826	607 850	555 821	554 788	(9)	(2) (9)
Domestic Orig	601	582	900 615	555	633	(4) 32	(0)	608	584	569	545	600	(78) (8)	(9)
Mod	246 2,054	250 2,038	285 2,218	232 2,066	210	(36) (20)	(15) (1)	258 1,891	242 1,863	281 2,124	276 1,982	188	(70) 121	(27) 6
Total	2,054	2,030	2,210	2,000	2,034	(20)	(1)	1,091	1,005	2,124	1,902	2,012	121	0
32ND CIRCUIT														
Cullman	644	710	947	767	590	(54)	(0)	601	657	829	690	668	47	
Criminal Felony	644 391	443	947 673	757 544	350	(54) (41)	(8) (10)	621 408	657 455	629 607	689 511	459	47 51	8 13
Other	253	267	274	213	240	(13)	(5)	213	202	222	178	209	(4)	(2)
Civil Domestic	857 1,264	853 1,290	768 1,315	748 1,363	678 1,387	(179) 123	(21) 10	726 1,285	867 1,276	734 1,300	766 1,375	746 1,340	20 55	3 4
Orig	820	880	848	927	882	62	8	854	869	837	940	878	24	3
Mod Total	444 2,765	410 2,853	467 3,030	436 2,868	505 2,655	61 (110)	14 (4)	431 2,632	407 2,800	463 2,863	435 2,830	462 2,754	31 122	7 5
	-	-	-		-				-	-		-		
33RD CIRCUIT Dale														
Criminal	674	619	592	701	780	106	16	743	630	669	564	712	(31)	(4)
Felony Other	359 315	339 280	241 351	412 289	465 315	106 0	30 0	379 364	364 266	359 310	284 280	431 281	52 (83)	14 (23)
Civil	455	443	516	395	367	(88)	(19)	403	496	470	389	341	(62)	(15)
Domestic	871 571	880 564	823 543	910 592	813 525	(58)	(7)	935 632	860 552	809 540	855 582	787 501	(148)	(16)
Orig Mod	300	304 316	543 280	318	288	(46) (12)	(8) (4)	303	308	540 269	562 273	286	(131) (17)	(21) (6)
Total Geneva	2,000	1,942	1,931	2,006	1,960	(40)	(2)	2,081	1,986	1,948	1,808	1,840	(241)	(12)
Criminal	402	506	540	605	484	82	20	322	363	601	506	483	161	50
Felony Other	217 185	338 168	450 90	521 84	433 51	216 (134)	100	237 85	240 123	471 130	402 104	404 79	167	70
Civil	165	145	90 191	04 178	182	(134)	(72) 8	123	123	189	104	192	(6) 69	(7) 56
Domestic	466	429	472	476	481	15	3	371	375	419	399	462	91	25
Orig Mod	333 133	269 160	309 163	286 190	299 182	(34) 49	(10) 37	244 127	228 147	276 143	221 178	279 183	35 56	14 44
Juvenile	0	0	0	1	0	0	0	0	0	0	1	0	0	0
Child Support Total	0 1,037	0 1,080	0 1,203	0 1,260	0 1,147	0 110	0 11	0 816	0 918	0 1,209	0 1,084	0 1,137	0 321	0 39
33rd Circuit Totals														
Criminal Felony	1,076 576	1,125 677	1,132 691	1,306 933	1,264 898	188 322	17 56	1,065 616	993 604	1,270 830	1,070 686	1,195 835	130 219	12 36
Other	500	448	441	373	366	(134)	(27)	449	389	440	384	360	(89)	(20)
Civil Domestic	624 1,337	588 1,309	707 1,295	573 1,386	549 1,294	(75) (43)	(12) (3)	526 1,306	676 1,235	659 1,228	567 1,254	533 1,249	7 (57)	1 (4)
Orig	904	833	852	878	824	(80)	(9)	876	780	816	803	780	(96)	(11)
Mod Juvenile	433 0	476 0	443 0	508 1	470 1	37 1	9 0	430 0	455 0	412 0	451 1	469 1	39 1	9 0
Child Support	0	0	0	0	0 0	0	0	0	0	0	0	0 0	0	0
Total	3,037	3,022	3,134	3,266	3,107	70	2	2,897	2,904	3,157	2,892	2,977	80	3
34TH CIRCUIT														
Franklin Criminal	438	360	502	439	443	5	1	350	408	445	425	383	33	9
Felony	289	193	324	273	258	(31)	(11)	271	219	272	252	221	(50)	(18)
Other Civil	149 368	167 317	178 311	166 326	185 311	36 (57)	24 (15)	79 268	189 339	173 379	173 313	162 306	83 38	105 14
Domestic	367	367	413	413	347	(20)	(13)	372	376	395	427	374	2	14
Orig	242	246	254	250	224	(18)	(7)	247	252	256	257	235	(12)	(5)
Mod Juvenile	125 0	121 0	159 0	163 0	123 1	(2) 1	(2) 0	125 0	124 0	139 0	170 0	139 1	14 1	11 0
Total	1,173	1,044	1,226	1,178	1,102	(71)	(6)	990	1,123	1,219	1,165	1,064	74	7
35TH CIRCUIT Conecuh							_							
Criminal	142	164	279 183	220	212	70	49 15	154	225	182	202	201	47 16	31
Felony Other	59 83	81 83	183 96	126 94	68 144	9 61	15 73	76 78	119 106	114 68	144 58	92 109	16 31	21 40
Civil	165	177	173	152	176	11	7	159	169	162	196	174	15	9
Domestic Orig	137 79	148 91	109 57	137 84	155 97	18 18	13 23	139 79	139 95	103 65	131 81	112 68	(27) (11)	(19) (14)
Mod	58	57	52	53	58	0	0	60	44	38	50	44	(16)	(27)
Total	444	489	561	509	543	99	22	452	533	447	529	487	35	8

	TUSIC	,	onou			43010	Chan	ge	103, 1	iscui	i cui	5 200		<u>Char</u>	ige
<u>Circuit</u>	/County			SES FIL			<u>2001 - 2</u>				ES DISPO			<u>2001 -</u>	
Monroe		<u>2001</u>	<u>2002</u>	<u>2003</u>	<u>2004</u>	<u>2005</u>	<u># +/-</u>	<u>%</u>	<u>2001</u>	<u>2002</u>	<u>2003</u>	<u>2004</u>	<u>2005</u>	<u># +/-</u>	<u>%</u>
monroe	Criminal	190 120	124 36	305 226	139 69	170 97	(20)	(11)	143 129	168 90	222 153	194 125	187 113	44 (16)	31
	Felony Other	70	88	79	70	73	(23) 3	(19) 4	14	78	69	69	74	60	(12) 429
	Civil Domestic	219 348	197 289	249 301	229 282	192 303	(27) (45)	(12) (13)	253 346	254 275	157 268	259 383	243 271	(10) (75)	(4) (22)
	Orig	234	191	196	166	204	(30)	(13)	231	191	182	201	191	(40)	(17)
	Mod Total	114 757	98 610	105 855	116 650	99 665	(15) (92)	(13) (12)	115 742	84 697	86 647	182 836	80 701	(35) (41)	(30) (6)
35th Circ	cuit Totals Criminal	332	288	584	359	382	50	15	297	393	404	396	388	91	31
	Felony	179	117	409	195	165	(14)	(8)	205	209	267	269	205	0	0
	Other Civil	153 384	171 374	175 422	164 381	217 368	64 (16)	42 (4)	92 412	184 423	137 319	127 455	183 417	91 5	99 1
	Domestic	485	437	410	419	458	(27)	(6)	485	414	371	514	383	(102)	(21)
	Orig Mod	313 172	282 155	253 157	250 169	301 157	(12) (15)	(4) (9)	310 175	286 128	247 124	282 232	259 124	(51) (51)	(16) (29)
	Total	1,201	1,099	1,416	1,159	1,208	7	1	1,194	1,230	1,094	1,365	1,188	(6)	(1)
36TH C	IRCUIT														
Lawrence		400	050	740					100		50.4	700		004	
	Criminal Felony	488 256	650 275	748 362	764 368	699 375	211 119	43 46	408 210	694 317	594 235	706 354	789 422	381 212	93 101
	Other Civil	232 288	375 293	386 273	396 264	324 259	92 (29)	40 (10)	198 289	377 297	359 282	352 247	367 286	169	85
	Domestic	452	461	462	455	457	5	<u>`</u> 1́	421	473	417	470	473	(3) 52	(1) 12
	Orig Mod	285 167	282 179	270 192	281 174	249 208	(36) 41	(13) 25	286 135	305 168	254 163	275 195	261 212	(25) 77	(9) 57
	Juvenile	0	0	0	0	0	0	0	0	0	0	0	1	1	0
	Total	1,228	1,404	1,483	1,483	1,415	187	15	1,118	1,464	1,293	1,423	1,549	431	39
	IRCUIT														
Lee	Criminal	1,205	1,378	1,461	1,520	1,738	533	44	1,134	1,326	1,597	1,146	1,548	414	37
	Felony Other	694 511	830 548	810 651	891 629	809 929	115 418	17 82	609 525	810 516	856 741	619 527	763 785	154 260	25 50
	Civil	767	813	847	869	825	58	8	711	723	829	765	759	48	7
	Domestic Orig	822 569	838 604	837 547	829 565	801 570	(21) 1	(3) 0	794 597	727 542	849 594	794 525	739 537	(55) (60)	(7) (10)
	Mod	253	234	290	264	231	(22)	(9)	197	185	255	269	202	5	3
	Juvenile Child Support	1,780 807	1,494 764	1,497 796	1,434 837	1,500 715	(280) (92)	(16) (11)	1,704 597	1,500 666	1,433 947	1,437 825	1,353 709	(351) 112	(21) 19
	Total	5,381	5,287	5,438	5,489	5,579	198	4	4,940	4,942	5,655	4,967	5,108	168	3
38TH C	IRCUIT														
Jackson	Criminal	1,433	1,288	1,110	1,246	992	(441)	(31)	1,026	1,524	1,178	1,205	1,159	133	13
	Felony	727	620	543	649	458	(269)	(37)	396	764	531	639	562	166	42
	Other Civil	706 439	668 451	567 460	597 452	534 506	(172) 67	(24) 15	630 509	760 425	647 471	566 411	597 510	(33) 1	(5) 0
	Domestic	846	808	907	917	943	97	11	790	903	870	869	884	94	12
	Orig Mod	525 321	491 317	547 360	552 365	621 322	96 1	18 0	522 268	554 349	524 346	529 340	587 297	65 29	12 11
	Juvenile Child Support	0 0	0 0	0 0	0 0	1 0	1 0	0	0	0 0	0 0	1 0	0 0	0	0 0
	Total	2,718	2,547	2,477	2,615	2,442	(276)	(10)	2,325	2,852	2,519	2,486	2,553	228	10
39TH C															
Limestor		4 000	700	4 005	0.47	700	(520)	(44)		4 450	004	1 057	4 05 4	400	<u></u>
	Criminal Felony	1,290 675	792 393	1,085 608	847 493	760 458	(530) (217)	(41) (32)	622 302	1,152 588	681 412	1,057 613	1,054 588	432 286	69 95
	Other Civil	615 523	399 514	477 534	354 551	302 547	(313) 24	(51) 5	320 579	564 441	269 443	444 555	466 527	146 (52)	46 (9)
	Domestic	717	687	731	784	823	106	15	667	690	701	706	740	73	11
	Orig Mod	503 214	490 197	486 245	544 240	604 219	101 5	20 2	482 185	481 209	494 207	486 220	553 187	71 2	15 1
	Juvenile	0	0	1	0	0	0	0	0	0	1	0	0	0	0
	Child Support Total	280 2,810	330 2,323	404 2,755	357 2,539	318 2,448	38 (362)	14 (13)	275 2,143	309 2,592	374 2,200	337 2,655	281 2,602	6 459	2 21
40TH C															
Clay	IRCUIT														
	Criminal Felony	381 234	351 152	357 170	300 127	343 155	(38) (79)	(10) (34)	231 133	243 131	416 190	359 174	286 121	55 (12)	24 (9)
	Other	147	199	187	173	188	41	28	98	112	226	185	165	67	68
	Civil Domestic	89 225	95 178	110 166	116 177	111 133	22 (92)	25 (41)	103 151	64 166	92 177	105 188	104 141	1 (10)	1 (7)
	Orig	121	91	82	97	68	(53)	(44)	85	87	95	97	68	(17)	(20)
	Mod Total	104 695	87 624	84 633	80 593	65 587	(39) (108)	(38) (16)	66 485	79 473	82 685	91 652	73 531	7 46	11 9

Circuit/County	-	<u>C</u> /	ASES FIL	<u>.ED</u>		<u>Char</u> 2001 -			CAS	ES DISP	OSED	-	<u>Char</u> 2001 -	
	2001	2002	2003	2004	2005	# +/-	<u>%</u>	2001	<u>2002</u>	2003	2004	2005	# +/-	<u>%</u>
Coosa														<u> </u>
Criminal	314	289	258	212	239	(75)	(24)	349	283	288	200	245	(104)	(30)
Felony	145	92	99	85	65	(80)	(55)	167	105	97	81	69	(98)	(59)
Other Civil	169 93	197	159	127 85	174	5	3	182	178	191	119	176	(6)	(3)
Domestic	93 64	65 74	78 61	85 74	69 58	(24) (6)	(26) (9)	74 73	67 59	62 66	77 60	78 71	4 (2)	5 (3)
Orig	47	44	34	52	43	(0)	(9)	45	42	39	42	50	(2)	(3)
Mod	17	30	27	22	15	(2)	(12)	28	17	27	18	21	(7)	(25)
Total	471	428	397	371	366	(105)	(22)	496	409	416	337	394	(102)	(21)
40th Circuit Totals	5													
Criminal	695	640	615	512	582	(113)	(16)	580	526	704	559	531	(49)	(8)
Felony	379	244	269	212	220	(159)	(42)	300	236	287	255	190	(110)	(37)
Other	316	396	346	300	362	46	15	280	290	417	304	341	61	22
Civil	182	160	188	201	180	(2)	(1)	177	131	154	182	182	5	3
Domestic	289	252	227	251	191	(98)	(34)	224	225	243	248	212	(12)	(5)
Orig Mod	168 121	135 117	116 111	149 102	111 80	(57) (41)	(34) (34)	130 94	129 96	134 109	139 109	118 94	(12) 0	(9) 0
Total	1,166	1,052	1,030	964	953	(213)	(18)	94	882	1,101	989	94 925	(56)	(6)
	.,	.,	.,			(=)	(,			.,		010	(00)	(0)
41st Circuit														
Blount														
Criminal	646	582	499	486	784	138	21	598	608	501	556	785	187	31
Felony	270	248	242	212	424	154	57	277	306	250	269	354	77	28
Other	376	334	257	274	360	(16)	(4)	321	302	251	287	431	110	34
Civil	371 393	459 428	482 427	485 374	385 390	14 (3)	4	311 390	343 410	394 424	553 386	385 311	74 (79)	24 (20)
Domestic Oria	281	420 279	427 290	257	390 277	(3)	(1) (1)	291	289	424 283	251	243	(79)	(20)
Mod	112	149	137	117	113	(4)	1	99	121	141	135	68	(40)	(31)
Juvenile	0	0	0	1	0	0		0	0	0	0	2	2	(01)
Child Support	0	0	0	0	0	0		0	0	0	0	0	0	
Total	1,410	1,469	1,408	1,346	1,559	149	11	1,299	1,361	1,319	1,495	1,483	184	14
ALABMA TOTALS	2001	2002	2003	2004	2005	# +/-	%	2001	2002	2003	2004	2005	# +/-	%
Criminal	69,958	70,379	73,896	73,333	79,313	9,355	13	69,529	70.496	<u>2005</u> 69.975	<u>2004</u> 69,512	76,232	<u># 1/-</u> 6,703	10
Felony	35,451	36.049	39.587	39,173	41,462	6,011	17	36,715	36,647	36,935	37,247	40,548	3,833	10
Other	34,507	34,330	34,309	34,160	37.851	3,344	10	32,814	33,849	33,040	32,265	35.684	2,870	9
Civil	49,342	50,235	51,260	49,695	48,288	(1,054)	(2)	45,663	49,667	49,902	49,425	48,782	3,119	7
Domestic	50,697	52,017	51,409	51,221	50,715	18	0	49,890	50,199	50,628	49,576	49,079	(811)	(2)
Orig	34,573	35,002	34,150	34,539	35,522	949	3	34,633	34,519	33,917	33,465	34,055	(578)	(2)
Mod	16,124	17,015	17,259	16,682	15,193	(931)	(6)	15,257	15,680	16,711	16,111	15,024	(233)	(2)
Juvenile Child Support	22,199 13,714	22,408	20,201	20,758	20,021 9,590	(2,178)	(10) (30)	22,006 11,331	22,421 10,430	20,143 12,717	19,595	19,077	(2,929)	(13) (11)
		<u>10,846</u>	<u>12,121</u>	<u>11,428</u>	,	<u>(4,124)</u>					<u>10,836</u>	10,055	<u>(1,276)</u>	
TOTALS	205,910	205,885	208,887	206,435	207,927	2,017	1	198,419	203,213	203,365	198,944	203,225	4,806	2

					c	Change 20	001 -						Change 2	001 -
<u>County</u>			SES FILED		_	2005				ES DISPOSE	-		2005	
	<u>2001</u>	<u>2002</u>	<u>2003</u>	<u>2004</u>	<u>2005</u>	<u># +/-</u>	<u>%</u>	<u>2001</u>	<u>2002</u>	<u>2003</u>	<u>2004</u>	<u>2005</u>	<u># +/-</u>	<u>%</u>
Autauga		0.000	0.400	0.040	2.025	205	_	4 000	0.704	0.004	0.014	2.040	COO	45
Traffic	4,140	3,920	3,132	2,943	3,935 1,256	-205 -164	-5 -12	4,266	3,721	3,324	2,911	3,646 1,360	-620 65	-15 5
Criminal Sm Clms	1,420 1,091	1,400 1,121	1,613 952	1,488 894	932	-104	-12	1,295 1,116	1,370 1,163	1,611 952	1,395 857	842	-274	-25
Civil	285	284	952 310	342	332 387	102	36	290	268	952 294	307	380	-274 90	-23 31
Juvenile	285 372	284 410	513	463	598	226	61	290 354	208 360	294 437	473	465	111	31
Child Support	384	400	422	544	337	-47	-12	383	392	470	476	402	19	5
Total	7,692	7,535	6,942	6,674	7,445	-247	-3	7,704	7,274	7,088	6,419	7,095	-609	-8
Baldwin														
Traffic	14,697	12,723	9,034	9,241	11,333	-3,364	-23	15,859	13,130	9,439	9,465	10,272	-5,587	-35
Criminal	6,105	6,707	6,138	5,893	6,076	-29	0	6,410	6,806	6,259	5,939	5,872	-538	-8
Sm Clms	2,397	2,868	2,838	2,816	2,463	66	3	2,838	2,698	3,093	2,768	2,459	-379	-13
Civil	1,131	1,166	1,343	1,304	1,389	258	23	1,238	1,171	1,302	1,203	1,235	-3	0
Juvenile	1,848	1,898	2,408	2,051	2,128	280	15	1,712	1,504	2,320	2,388	1,955	243	14
Child Support Total	795 26,973	830	915	840	796	1 -2,788	0 -10	754	834	923	851	726	-28 -6,292	-4 -22
Totai	20,973	26,192	22,676	22,145	24,185	-2,700	-10	28,811	26,143	23,336	22,614	22,519	-0,292	-22
Barbour														
Clayton Division					047	450						474	100	00
Traffic	465	458	537	350	617	152	33	654	397	599	362	471	-183	-28
Criminal	391	484	469	403	389	-2	-1	503	497	472	357	400	-103	-20
Sm Clms	157	188	235	199	162	5	3	115	169	236	218	157	42	37
Civil	27	36	25	32	24	-3	-11	18	36	26	30	22	4	22
Juvenile	134	155	166	137	126	-8	-6	89	154	174	138	124	35	39 20
Child Support	397	527	474	525	355	-42	-11	211	386	483	532	270	59	28
Total	1,571	1,848	1,906	1,646	1,673	102	6	1,590	1,639	1,990	1,637	1,444	-146	-9
Eufaula Division														
Traffic	2,902	2,807	1,731	1,800	2,186	-716	-25	2,910	2,755	1,831	1,875	2,128	-782	-27
Criminal	815	791	699	701	534	-281	-34	844	819	690	706	501	-343	-41
Sm Clms	838	1,088	923	807	865	27	3	872	1,025	932	813	780	-92	-11
Civil	98	122	115	108	115	17	17	113	114	104	121	91	-22	-19
Juvenile	260	332	332	287	358	98	38	260	319	350	269	373	113	43
Child Support	1	0	0	0	8	7 -848	700 -17	0	0	0	0	0	0 -1,126	-23
Total Barbour Total	4,914	5,140	3,800	3,703	4,066	-040	-17	4,999	5,032	3,907	3,784	3,873	-1,120	-23
Traffic	3,367	3,265	2,268	2,150	2,803	-564	-17	3,564	3,152	2,430	2,237	2,599	-965	-27
Criminal	1,206	1,275	1,168	1,104	923	-283	-23	1,347	1,316	1,162	1,063	901	-446	-33
Sm Clms	995	1,276	1,158	1,006	1,027	32	3	987	1,194	1,168	1,031	937	-50	-5
Civil	125	158	140	140	139	14	11	131	150	130	151	113	-18	-14
Juvenile	394	487	498	424	484	90	23	349	473	524	407	497	148	42
Child Support	398	527	474	525	363	-35	-9	211	386	483	532	270	59	28
Total	6,485	6,988	5,706	5,349	5,739	-746	-12	6,589	6,671	5,897	5,421	5,317	-1,272	-19
Bibb														
Traffic	4,799	3,638	2,469	2,313	2,968	-1,831	-38	4,597	3,898	3,219	2,648	2,903	-1,694	-37
Criminal	1,164	938	998	1,162	1,010	-154	-13	1,115	865	1,135	1,638	1,052	-63 220	-6
Sm Clms	353	463	559	352	282	-71	-20	240	306	831	331	560	320	133
Civil	101 391	91 385	103 497	109 503	103 495	2 104	2 27	66 328	83 428	158 474	108 457	111 488	45 160	68 49
Juvenile Child Support	391 212	385 249	497 229	503 211	495 221	9	4	328 174	428 192	474 178	457 228	400 205	31	49 18
Total	7,020	5,764	4,855	4,650	5,079	-1,941	-28	6,520	5,772	5,995	5,410	5,319	-1,201	-18
			-	-				-						

					<u>(</u>	Change 20	<u>001 -</u>						Change 2	<u>001 -</u>
<u>County</u>			SES FILED			2005				ES DISPOSE	_		2005	
	<u>2001</u>	<u>2002</u>	<u>2003</u>	<u>2004</u>	<u>2005</u>	<u># +/-</u>	<u>%</u>	<u>2001</u>	<u>2002</u>	<u>2003</u>	<u>2004</u>	<u>2005</u>	<u># +/-</u>	<u>%</u>
Blount					0.400			0.400				0.404		
Traffic	3,436	3,318	3,057	4,024	3,436	0	0	3,489	3,290	3,140	3,859	3,461	-28	-1
Criminal	1,830	1,649	1,840	2,081	1,865	35	2	1,837	1,693	1,809	1,905	2,054	217	12
Sm Clms	547	608	555	493	581	34	6 40	502	628	551	517	502 216	0	0
Civil	170	184	243	233	254 487	84 -63	49 -11	165 556	181	168	269	216 487	51 -69	31 -12
Juvenile	550 91	495 159	443 188	406 144	407 147	-63 56	-11	556 78	476 111	391 150	404 145	407 138	-69 60	-12
Child Support Total	6,624	6,413	6,326	7,381	6,770	146	2	6,627	6,379	6,209	7,099	6,858	231	3
	.,.		-,	,	-, -			- , -	- ,	-,	,	-,		
Bullock														
Traffic	1,559	2,570	2,136	1,042	2,759	1,200	77	1,677	2,403	2,090	1,309	2,352	675	40
Criminal	552	525	645	668	602	50	9	549	502	635	668	602	53	10
Sm Clms	233	285	223	341	376	143	61	211	302	190	300	335	124	59
Civil	58	62	54	97	88	30	52	47	55	35	80	64	17	36
Juvenile	54	41	97	97	67	13	24	43	40	87	80	54	11	26
Child Support	268	343	328	317	276	8	3	228	265	272	226	197	-31	-14
Total	2,724	3,826	3,483	2,562	4,168	1,444	53	2,755	3,567	3,309	2,663	3,604	849	31
Butler	5 000	4 000	0.574		4 700	007		5 000	5 074	4 700	4 500	4 500	540	10
Traffic	5,333	4,029	3,574	4,514	4,726	-607	-11	5,082	5,271	4,730	4,590	4,569	-513	-10
Criminal	2,115	1,555	1,620	1,539	1,642	-473	-22	1,892	2,208	1,743	1,480	1,593	-299	-16
Sm Clms	770	822	827	840	771	1	0	657	783	1,330	787	735	78	12
Civil	204	146	130	178	169 170	-35	-17	199	139	239	163	179 160	-20	-10 40
Juvenile	323 426	282 414	241	188 366	170 284	-153 -142	-47 -33	311 373	281 460	239 425	188 245	180	-151 -190	-49 -51
Child Support Total	426 9,171	7,248	415 6,807	7,625	204 7,762	-142 -1,409	-33 -15	373 8,514	9,142	425 8,706	245 7,453	7,419	-190 -1,095	-51 -13
		,	-,	,	, -	,		- , -	-,	-,	,	, -	,	
Calhoun														
Traffic	7,388	7,603	8,459	8,877	10,192	2,804	38	7,542	7,388	7,799	8,625	10,060	2,518	33
Criminal	7,302	7,033	7,025	7,405	9,180	1,878	26	7,050	6,391	6,642	7,289	8,344	1,294	18
Sm Clms	2,188	2,426	2,271	2,282	2,296	108	5	2,297	2,413	2,165	1,991	2,436	139	6
Civil	872	1,031	1,062	1,155	1,090	218	25	849	988	1,037	970	1,165	316	37
Total	17,750	18,093	18,817	19,719	22,758	5,008	28	17,738	17,180	17,643	18,875	22,005	4,267	24
Chambers					5 400	4 00 4	10	0.405		=		5 400	000	10
Traffic	6,426	5,993	4,841	5,055	5,192	-1,234	-19	6,165	6,264	5,099	5,052	5,182	-983	-16
Criminal	2,199	2,412	1,870	2,060	2,614	415 -652	19	2,124	2,318	1,935	1,987	2,454 964	330 -855	16 -47
Sm Clms Civil	1,708 214	1,235 247	1,072 262	1,071 256	1,056 306	-032 92	-38 43	1,819 209	1,313 225	1,036 244	941 236	904 256	-855 47	-47
Juvenile	214 419	473	202 343	256 401	355	92 -64	-15	209 375	434	244 328	236 339	250 348	-27	-7
Child Support	385	473 364	343	401 342	364	-04	-15	375	434 386	328	411	355	-17	-7 -5
Total	11,351	10,724	8,759	9,185	9,887	-1,464	-13	11,064	10,940	8,971	8,966	9,559	-1,505	-14
Cherokee														
Traffic	2,584	2,250	1,629	1,941	1,746	-838	-32	2,563	2,299	1,788	1,853	1,623	-940	-37
Criminal	1,772	1,579	1,881	2,042	2,013	241	14	1,740	1,585	1,684	1,891	1,960	220	13
Sm Clms	216	292	213	192	267	51	24	227	290	183	198	224	-3	-1
Civil	113	102	119	144	113	0	0	86	72	82	115	160	74	86
Juvenile	210	324	270	560	660	450	214	221	290	251	547	618	397	180
Child Support	99	161	225	208	272	173	175	114	118	191	177	245	131	115
Total	4,994	4,708	4,337	5,087	5,071	77	2	4,951	4,654	4,179	4,781	4,830	-121	-2

					9	Change 20	<u>)01 -</u>					9	Change 20	<u>001 -</u>
<u>County</u>	2001	<u>CA</u> 2002	SES FILED 2003	<u>2004</u>	2005	<u>2005</u> # +/-	<u>%</u>	<u>2001</u>	<u>CASE</u> 2002	<u>S DISPOSE</u> 2003	<u>D</u> 2004	<u>2005</u>	<u>2005</u> # +/-	<u>%</u>
Chilton														_
Traffic	5,044	4,243	4,474	5,868	4,999	-45	-1	5,452	4,215	4,275	5,861	5,292	-160	-3
Criminal	2,619	2,919	2,762	2,862	2,935	316	12	2,582	2,837	2,745	2,746	3,132	550	21
Sm Clms	881	865	867	1,085	922	41	5	801	918	790	1,195	826	25	3
Civil	207	223	232	288	282	75	36	208	188	223	298	257	49	24
Juvenile	421	426	379	391	419	-2	0	442	393	381	400	434	-8	-2
Child Support	199	270	438	319	269	70	35	259	228	435	317	264	5	2
Total	9,371	8,946	9,152	10,813	9,826	455	5	9,744	8,779	8,849	10,817	10,205	461	5
Choctaw														
Traffic	879	1,614	1,300	864	1,431	552	63	918	1,191	1,530	927	1,204	286	31
Criminal	653	627	998	847	870	217	33	621	535	821	896	900	279	45
Sm Clms	594	581	359	410	410	-184	-31	544	479	365	1,046	365	-179	-33
Civil	83	68	69	79	83	0	0	48	90	60	114	70	22	46
Juvenile	77	78	100	70	64	-13	-17	73	62	92	105	58	-15	-21
Child Support Total	197 2,483	208 3,176	198 3,024	268 2,538	187 3,045	-10 562	-5 23	211 2,415	168 2,525	243 3,111	250 3,338	191 2,788	-20 373	-9 15
Clarke														
Traffic	1,172	2,051	1,461	1,151	1,764	592	51	1,439	1,930	1,534	1,201	1,634	195	14
Criminal	1,261	1,354	1,263	1,445	1,669	408	32	1,289	1,331	1,341	1,355	1,596	307	24
Sm Clms	859	806	751	954	980	121	14	892	1,146	857	907	898	6	1
Civil	178	168	159	178	206	28	16	186	260	178	175	174	-12	-6
Juvenile	156	146	149	195	184	28	18	150	161	138	183	176	26	17
Child Support	700	647	594	535	494	-206	-29	418	637	798	615	501	83	20
Total	4,326	5,172	4,377	4,458	5,297	971	22	4,374	5,465	4,846	4,436	4,979	605	14
Clay														
Traffic	1,211	1,440	742	567	539	-672	-55	1,232	1,419	773	621	524	-708	-57
Criminal	617	466	482	527	521	-96	-16	547	490	489	520	485	-62	-11
Sm Clms	275	284	266	255	236	-39	-14	285	260	272	235	224	-61	-21
Civil	82	75	83	95	87	5	6	76	66	87	92	76	0	0
Juvenile	128	162	120	162	162	34	27	147	97	163	140	168	21	14
Child Support Total	176 2,489	212 2,639	199 1,892	202 1,808	185 1,730	9 -759	5 -30	160 2,447	153 2,485	224 2,008	206 1,814	171 1,648	11 -799	7 - 33
	·	·	·	·					·	·		·		
Cleburne														
Traffic	7,568	7,998	8,719	8,738	10,986	3,418	45	7,393	7,778	8,127	9,003	10,235	2,842	38
Criminal	839	626	857	1,046	966	127	15	842	548	737	1,127	954	112	13
Sm Clms	360	252	203	134	199	-161	-45	179	323	187	122	340	161	90
Civil Total	57 8,824	60 8,936	73 9,852	74 9,992	87 12,238	30 3,414	53 39	40 8,454	58 8,707	61 9,112	79 10,331	90 11,619	50 3,165	125 37
Coffee														
Elba Division														
Traffic	3,681	3,026	1,909	2,052	2,064	-1,617	-44	3,781	3,052	2,066	2,028	1,917	-1,864	-49
Criminal	709	737	867	621	730	21	3	772	708	753	620	752	-20	-3
Sm Clms	654	611	474	558	494	-160	-24	542	589	404	403	687	145	27
Civil	75	63	74	62	58	-17	-23	72	65	51	48	70	-2	-3
Juvenile	240	170	128	120	154	-86	-36	226	180	130	122	143	-83	-37
Child Support	101	95	92	107	92	-9	-9	121	91	55	92	81	-40	-33
Total	5,460	4,702	3,544	3,520	3,592	-1,868	-34	5,514	4,685	3,459	3,313	3,650	-1,864	-34

					<u>(</u>	Change 20	001 -						Change 20	<u>001 -</u>
County			SES FILED			2005					-		2005	
Enterprise	<u>2001</u>	<u>2002</u>	<u>2003</u>	<u>2004</u>	<u>2005</u>	<u># +/-</u>	<u>%</u>	<u>2001</u>	<u>2002</u>	<u>2003</u>	<u>2004</u>	<u>2005</u>	<u># +/-</u>	<u>%</u>
Division														
Traffic	2,415	1,790	1,281	1,968	2,553	138	6	2,615	1,753	1,307	1,919	2,282	-333	-13
Criminal	1,350	1,504	1,620	1,550	1,718	368	27	1,351	1,471	1,336	1,432	1,671	320	24
Sm Clms	896	1,005	776	957	1,025	129	14	978	955	614	736	1,135	157	16
Civil	184	159	214	227	239	55	30	187	192	128	148	173	-14	-7
Juvenile	496	520	549	527	510	14	3	565	476	561	507	475	-90	-16
Child Support	242	182	190	259	218	-24	-10	337	191	82	148	197	-140	-42
Total	5,583	5,160	4,630	5,488	6,263	680	12	6,033	5,038	4,028	4,890	5,933	-100	-2
Coffee Total	0.000	4.040	2 400	4.000	4 6 1 7	1 470	24	0.000	4.005	0.070	2.047	4 100	2 107	24
Traffic Criminal	6,096	4,816	3,190	4,020	4,617	-1,479 389	-24 19	6,396	4,805	3,373	3,947	4,199 2,423	-2,197 300	-34 14
Sm Clms	2,059 1,550	2,241 1,616	2,487 1,250	2,171	2,448 1,519	-31	-2	2,123 1,520	2,179	2,089 1,018	2,052 1,139	2,423 1,822	302	20
Civil	259	222	288	1,515 289	297	-31	-2 15	259	1,544 257	1,018	1,139	243	-16	-6
Juvenile	736	690	677	209 647	664	-72	-10	239 791	656	691	629	243 618	-173	-22
Child Support	343	277	282	366	310	-72	-10	458	282	137	240	278	-173	-39
Total	11,043	9,862	8,174	9,008	9,855	-1,188	-11	11,547	9,723	7,487	8,203	9,583	-1,964	-17
.														
Colbert	4.040	0.000		4.040	2 002	010	10	4 050	0.074		4 404	2 4 4 2	1 0 1 1	20
Traffic Criminal	4,613	3,332	5,774	4,049	3,803 2,214	-810 121	-18 6	4,653	3,271	5,444	4,421	3,442 2,070	-1,211 -62	-26 -3
Sm Clms	2,093 1,068	1,678 1,150	2,242 1,115	1,897	2,214 1,124	56	5	2,132 900	1,589 1,483	2,187	1,808 881	2,070	-02 32	-3 4
Civil	351	318	355	1,097 390	468	117	33	900 341	301	1,171 334	356	369	28	4 8
Juvenile	446	409	355 312	390 388	408 310	-136	-30	399	384	334 337	306	309 311	-88	-22
Child Support	440 268	409 311	312	325	314	46	17	272	258	333	300	315	-00 43	-22
Total	8,839	7,198	10,165	8,146	8,233	-606	-7	8,697	7,286	9,806	8,094	7,439	-1,258	-14
Gamma														
Conecuh Traffic	1,889	1,663	1,423	1,519	1,218	-671	-36	2,160	1,683	1,426	1,483	1,326	-834	-39
Criminal	312	282	596	556	451	139	45	338	297	670	479	494	156	46
Sm Clms	421	281	378	394	507	86	20	425	319	357	273	407	-18	-4
Civil	73	65	50	61	66	-7	-10	80	45	61	53	52	-28	-35
Juvenile	158	159	120	131	118	-40	-25	137	156	115	131	119	-18	-13
Child Support	234	455	334	290	245	11	5	219	299	303	233	177	-42	-19
Total	3,087	2,905	2,901	2,951	2,605	-482	-16	3,359	2,799	2,932	2,652	2,575	-784	-23
Coosa														
Traffic	3,147	2,218	2,395	2,285	1,919	-1,228	-39	2,997	2,375	2,271	2,471	1,850	-1,147	-38
Criminal	722	584	584	602	874	152	21	710	564	570	622	806	96	14
Sm Clms	156	179	197	165	195	39	25	127	143	265	138	180	53	42
Civil	50	40	53	49	53	3	6	37	35	40	45	50	13	35
Juvenile	229	213	179	133	157	-72	-31	215	203	157	180	152	-63	-29
Child Support	22	72	73	63	48	26	118	16	36	46	56	29	13	81
Total	4,326	3,306	3,481	3,297	3,246	-1,080	-25	4,102	3,356	3,349	3,512	3,067	-1,035	-25
Covington														
Traffic	3,062	2,063	2,035	1,736	1,703	-1,359	-44	2,932	2,454	2,025	1,798	1,729	-1,203	-41
Criminal	2,542	2,458	2,638	2,949	2,860	318	13	2,262	2,627	2,561	2,738	2,934	672	30
Sm Clms	833	855	770	670	792	-41	-5	796	964	713	725	740	-56	-7
Civil	282	227	255	264	261	-21	-7	237	307	236	282	255	18	8
Juvenile	958	779	787	740	692	-266	-28	997	780	795	761	682	-315	-32
Child Support	359	437	435	445	452	93	26	548	430	357	397	615	67	12
Total	8,036	6,819	6,920	6,804	6,760	-1,276	-16	7,772	7,562	6,687	6,701	6,955	-817	-11

						<u>(</u>	Change 20	001 -						Change 2	<u>001 -</u>
Co	ounty			SES FILED			2005			-	ES DISPOSE		~~~-	2005	
. .		<u>2001</u>	<u>2002</u>	<u>2003</u>	<u>2004</u>	<u>2005</u>	<u># +/-</u>	<u>%</u>	<u>2001</u>	<u>2002</u>	<u>2003</u>	<u>2004</u>	<u>2005</u>	<u># +/-</u>	<u>%</u>
Crensha	w Traffic	1 500	2.015	1,365	1,733	1,598	65	4	1 511	2,103	1 296	1,719	1,533	22	1
	Criminal	1,533 795	2,015 950	1,030	855	971	176	22	1,511 756	2,103	1,386 939	1,719	1,037	22	37
	Sm Clms	376	315	367	335	404	28	7	373	338	342	350	421	48	13
	Civil	92	79	80	73	92	_0	0	86	84	79	80	88	2	2
	Juvenile	153	242	194	202	206	53	35	149	240	191	193	206	57	38
	Child Support	142	251	237	185	163	21	15	102	224	267	231	132	30	29
	Total	3,091	3,852	3,273	3,383	3,434	343	11	2,977	3,810	3,204	3,616	3,417	440	15
Cullman						44.005	4 5 5 0		=				10.007	0.000	05
	Traffic	7,343	5,035	6,103	7,415	11,895	4,552	62	7,994	5,274	6,387	7,087	10,827	2,833	35
	Criminal Sm Clms	4,395 2,148	3,737 2,210	4,293 1,846	3,957 1,583	4,382 1,526	-13 -622	0 -29	4,629 2,637	4,272 2,474	4,124 2,081	3,955 1,483	3,866 1,255	-763 -1,382	-16 -52
	Civil	2,148 549	2,210 551	584	682	626	-022	-25	2,037	628	521	659	600	-1,302	- <u>52</u> 6
	Juvenile	1,014	827	736	788	899	-115	-11	1,074	821	723	711	724	-350	-33
	Child Support	220	334	345	363	371	151	69	253	336	435	361	360	107	42
	Total	15,669	12,694	13,907	14,788	19,699	4,030	26	17,151	13,805	14,271	14,256	17,632	481	3
Dale															
	Traffic	4,167	2,346	2,908	3,004	2,355	-1,812	-43	4,431	2,472	2,789	2,927	2,472	-1,959	-44
	Criminal Sm Clms	1,485	1,302	1,208	1,287	1,363 1,112	-122 -100	-8 -8	1,527	1,348	1,192 927	1,273	1,293 1,039	-234	-15 10
	Civil	1,212 287	1,118 217	946 256	921 327	334	-100	-0 16	1,263 268	1,052 213	927 222	991 318	238	-224 -30	-18 -11
	Juvenile	207 994	1,067	1,007	1,014	1,062	68	7	986	1,072	934	966	1,090	-00 104	11
	Child Support	682	732	735	830	712	30	4	881	720	669	716	667	-214	-24
	Total	8,827	6,782	7,060	7,383	6,938	-1,889	-21	9,356	6,877	6,733	7,191	6,799	-2,557	-27
Dallas															
	Traffic	4,972	3,326	4,337	7,434	5,640	668	13	4,737	3,689	3,637	7,162	4,969	232	5
	Criminal	2,118	1,791	1,525	1,801	1,800	-318	-15	2,110	1,736	1,517	1,680	1,791	-319	-15
	Sm Clms Civil	1,171 334	1,404 299	1,314 339	929 344	1,024 404	-147 70	-13 21	1,812 296	1,055 253	1,009 384	822 325	743 300	-1,069 4	-59 1
	Juvenile	334 852	299 745	559 666	487	404 690	-162	-19	290 932	833	584 694	525 521	656	-276	-30
	Child Support	898	870	907	852	519	-379	-42	626	686	895	849	826	200	32
	Total	10,345	8,435	9,088	11,847	10,077	-268	-3	10,513	8,252	8,136	11,359	9,285	-1,228	-12
DeKalb															
	Traffic	3,066	2,283	2,523	1,696	2,450	-616	-20	3,783	2,240	2,573	1,765	2,033	-1,750	-46
	Criminal	1,073	1,274	1,216	1,782	1,960	887	83	1,079	1,253	1,126	1,331	1,704	625	58
	Sm Clms Civil	1,089 304	1,282 325	898 319	783 370	619 329	-470 25	-43 8	1,246 369	1,135 316	959 265	953 381	861 412	-385 43	-31 12
	Juvenile	304 471	525 517	460	423	719	248	53	583	437	373	434	412	-92	-16
	Child Support	225	258	280	287	259	34	15	248	218	255	259	257	9	4
	Total	6,228	5,939	5,696	5,341	6,336	108	2	7,308	5,599	5,551	5,123	5,758	-1,550	-21
Elmore															
	Traffic	7,447	6,647	5,868	7,453	7,053	-394	-5	7,482	6,946	5,737	7,327	6,803	-679	-9
	Criminal	3,183	2,785	2,729	3,092	3,210	27	1	3,122	3,043	2,732	3,015	3,154	32	1
	Sm Clms	1,274	1,280	1,358	1,143	1,426	152	12	1,271	1,270	1,271	1,224	1,237	-34	-3
	Civil	495	443	490	469	543	48	10	481	446	445	458	523	42	9
	Juvenile Child Support	805 541	925 722	750 678	960 573	923 610	118 69	15 13	811 575	897 673	763 695	887 587	884 631	73 56	9 10
	Child Support Total	13,745	12,802	11,873	13,690	13,765	20	0	13,742	13,275	695 11,643	13,498	13,232	- 510	-4
				-					-		-				

					c	Change 20	001 -						Change 2	001 -
County			SES FILED		_	2005				ES DISPOSE	_		2005	
	<u>2001</u>	<u>2002</u>	<u>2003</u>	<u>2004</u>	<u>2005</u>	<u># +/-</u>	<u>%</u>	<u>2001</u>	<u>2002</u>	<u>2003</u>	<u>2004</u>	<u>2005</u>	<u># +/-</u>	<u>%</u>
Escambia	0.010	0.407	0.400	0.070	4 000	4 005	50	0.407	0.450	4.047	0.000	4 700	1 500	50
Traffic Criminal	3,213 1,102	2,167	2,120	3,378	4,898 1,341	1,685 239	52 22	3,197	2,458	1,947 988	2,990	4,786 1,253	1,589 112	50 10
Sm Clms	561	1,028 690	1,149 627	1,337 635	794	239	42	1,141 576	1,032 620	900 593	1,240 566	649	73	13
Civil	174	139	170	225	227	53	30	176	131	136	144	185	9	5
Juvenile	460	474	529	551	605	145	32	404	434	427	348	477	73	18
Child Support	287	371	531	389	394	107	37	236	232	537	438	470	234	99
Total	5,797	4,869	5,126	6,515	8,259	2,462	42	5,730	4,907	4,628	5,726	7,820	2,090	36
Etowah														
Traffic	2,646	4,424	2,794	3,185	4,464	1,818	69	2,609	3,953	3,093	2,996	3,837	1,228	47
Criminal	4,649	4,763	4,049	4,611	3,979	-670	-14	4,490	4,727	4,050	4,357	4,189	-301	-7
Sm Clms	2,318	2,565	2,289	2,492	1,885	-433	-19	2,621	2,466	2,163	1,723	1,377	-1,244	-47
Civil	959	1,011	1,009	1,325	1,112	153	16	990	985	917	1,019	846	-144	-15
Juvenile	963	967	901	1,115	1,134	171	18 -3	987	889	904	1,026	1,171	184	19
Child Support Total	979 12,514	1,214 14,944	919 11,961	873 13,601	954 13,528	-25 1,014	-3 8	923 12,620	1,062 14,082	1,031 12,158	828 11,949	851 12,271	-72 -349	-8 -3
		,			,	,		,						
Fayette														
Traffic	1,967	2,610	1,909	2,154	1,872	-95	-5	2,031	2,464	1,854	2,097	2,168	137	7
Criminal	990	974	827	1,006	760	-230	-23	1,007	915	804	919	785	-222	-22
Sm Clms	305	246	339	265	262	-43	-14	287	282	306	267	298	11	4
Civil	81	64	63	80	75	-6	-7	75	52	69	60	86	11	15
Juvenile	222	270	312	242	276	54	24	229	267	295	237	282	53	23
Child Support Total	101 3,666	247 4,411	188 3,638	154 3,901	164 3,409	63 -257	62 -7	83 3,712	208 4,188	207 3,535	186 3,766	167 3,786	84 74	101 2
Total	3,000	4,411	3,030	3,901	3,409	-257	-/	3,712	4,100	3,555	3,700	3,700	74	2
Franklin														
Traffic	4,968	4,797	5,538	4,401	6,351	1,383	28	5,115	4,721	5,663	4,289	5,807	692	14
Criminal	1,830	1,837	1,775	1,759	2,594	764	42	1,847	1,807	1,808	1,749	2,357	510	28
Sm Clms	607	704	634	690	738	131	22	590	684	642	590	788	198	34
Civil	120	105	141	154	177	57	48	11	112	128	133	164	153	1,391
Juvenile	562	477	517	419	537	-25	-4	541	473	502	441	508	-33	-6
Child Support	156	168	232	194	179	23	15	147	139	206	232	194	47	32
Total	8,243	8,088	8,837	7,617	10,576	2,333	28	8,251	7,936	8,949	7,434	9,818	1,567	19
Conova														
Geneva Traffic	2,731	2,125	2,404	1,891	1,765	-966	-35	2,686	1,810	2,484	1,737	1,810	-876	-33
Criminal	1,455	1,673	1,238	1,791	1,516	61	4	1,251	1,521	1,190	1,532	1,368	117	9
Sm Clms	482	519	473	482	444	-38	-8	469	411	417	337	358	-111	-24
Civil	124	116	144	186	193	69	56	84	69	97	116	148	64	76
Juvenile	493	561	512	487	459	-34	-7	478	522	502	463	453	-25	-5
Child Support	232	266	387	392	361	129	56	152	263	288	456	343	191	126
Total	5,517	5,260	5,158	5,229	4,738	-779	-14	5,120	4,596	4,978	4,641	4,480	-640	-13
Greene														
Traffic	2,528	2,136	2,808	2,398	1,700	-828	-33	2,620	2,124	2,347	2,945	1,645	-975	-37
Criminal	440	540	497	670	567	127	29	468	449	468	652	577	109	23
Sm Clms	148	178	164	148	106	-42	-28	142	154	145	148	107	-35	-25
Civil Juvenile	79 190	108 174	114	89 134	78 155	-1 -35	-1 -18	80 184	96 173	108 98	96 121	72 145	-8 -39	-10 -21
Child Support	190 348	174 368	110 343	134 385	320	-35 -28	-18	184 347	173 352	98 304	121 357	335	-39 -12	-21 -3
Total	3,733	3,504	4,036	3,824	2,926	-20 -807	-0 -22	3,841	3,348	3,470	4,319	2,881	-12 -960	-25
	-		-						•	-	•			

•					<u>(</u>	Change 20	<u>)01 -</u>					9	Change 2	
<u>County</u>	<u>2001</u>	<u>2002 م</u>	ASES FILED 2003	2004	2005	<u>2005</u> # +/-	<u>%</u>	<u>2001</u>	<u>CASE</u> 2002	ES DISPOSEI 2003	<u>0</u> <u>2004</u>	2005	<u>2005</u> # +/-	<u>%</u>
Hale						<u></u>	<u></u>						<u> </u>	70
Traffic	2,805	2,960	2,306	2,112	2,622	-183	-7	2,707	2,979	1,836	1,831	2,589	-118	-4
Criminal	543	495	486	603	760	217	40	399	404	371	590	693	294	74
Sm Clms	787	635	425	405	379	-408	-52	748	683	486	389	335	-413	-55
Civil	95	81	99	107	93	-2	-2	91	77	99	107	82	-9	-10
Juvenile	213	176	162	152	185	-28	-13	182	178	147	136	138	-44	-24
Child Support	380	490	536	548	410	30	8	332	449	470	580	340	8	2
Total	4,823	4,837	4,014	3,927	4,449	-374	-8	4,459	4,770	3,409	3,633	4,177	-282	-6
Henry														
Traffic	4,183	4,075	3,560	3,339	3,957	-226	-5	4,444	4,176	3,507	3,348	3,758	-686	-15
Criminal	1,255	1,440	986	1,131	1,358	103	8	1,251	1,407	1,112	1,005	1,398	147	12
Sm Clms	671	697	734	631	755	84	13	656	715	687	662	721	65	10
Civil	83	92	72	108	86	3	4	63	72	99	82	82	19	30
Juvenile	295	315	274	260	268	-27	-9	283	280	279	259	283	0	0
Child Support	197	265	228	236	196	-1	-1	213	237	228	192	216	3	1
Total	6,684	6,884	5,854	5,705	6,620	-64	-1	6,910	6,887	5,912	5,548	6,458	-452	-7
Houston														
Traffic	9,225	7,660	6,371	4,061	3,162	-6,063	-66	9,302	7,440	7,223	4,208	3,088	-6,214	-67
Criminal	5,007	5,398	3,933	5,618	6,222	1,215	24	4,809	4,892	4,256	4,849	6,169	1,360	28
Sm Clms	4,031	3,959	4,148	4,833	4,688	657	16	4,247	3,883	3,872	4,922	4,461	214	5
Civil	833	812	1,065	1,172	1,045	212	25	864	764	1,087	1,168	963	99	11
Total	19,096	17,829	15,517	15,684	15,117	-3,979	-21	19,222	16,979	16,438	15,147	14,681	-4,541	-24
Jackson														
Traffic	5,744	4,520	2,756	2,639	2,442	-3,302	-57	5,790	4,553	3,085	2,500	2,524	-3,266	-56
Criminal	4,464	3,937	3,693	3,738	3,495	-969	-22	4,269	4,039	3,659	3,652	3,506	-763	-18
Sm Clms	1,155	1,282	1,098	1,175	1,127	-28	-2	1,129	1,254	1,075	1,113	1,096	-33	-3
Civil	308	303	279	354	322	14	5	340	300	261	348	290	-50	-15
Juvenile	783	690	644	641	833	50	6	830	717	570	657	771	-59	-7
Child Support Total	332 12,786	369 11,101	455 8,925	376 8,923	481 8,700	149 -4,086	45 -32	314 12,672	370 11,233	408 9,058	352 8,622	401 8,588	87 -4,084	28 -32
Jefferson Bessemer Division														
Traffic	6,703	3,708	6,145	4,139	3,315	-3,388	-51	6,365	3,842	6,084	4,332	3,424	-2,941	-46
Criminal	4,309	4,431	4,232	3,980	4,450	141	3	4,268	4,448	4,329	3,934	4,440	172	4
Sm Clms	2,027	3,246	2,401	2,424	2,237	210	10	2,850	3,210	3,255	2,459	1,884	-966	-34
Civil	1,087	1,075	1,121	1,264	1,255	168	15	1,059	982	1,525	1,250	1,139	80	8
Juvenile	1,335	1,150	649	438	424	-911	-68	1,246	1,255	659	452	369	-877	-70
Child Support	1,074	454	119	19	18	-1,056	-98	821	195	93	19	17	-804	-98
Total	16,535	14,064	14,667	12,264	11,699	-4,836	-29	16,609	13,932	15,945	12,446	11,273	-5,336	-32
Birmingham	10,000	,	11,001	,_0	11,000	.,		10,000	10,002	10,010	,	,	0,000	
Traffic	17,141	23,443	22,666	16,936	16,372	-769	-4	17,073	21,304	22,482	19,085	15,956	-1,117	-7
Criminal	15,731	17,678	17,810	16,306	16,639	908	6	15,824	17,334	17,144	16,545	16,475	651	4
Sm Clms	11,885	12,926	13,145	13,197	13,140	1,255	11	12,310	12,696	12,962	13,076	13,038	728	6
Civil	8,718	8,351	8,976	9,428	9,415	697	8	8,684	8,409	8,760	8,180	7,457	-1,227	-14
Juvenile	0,710	0,001	0,010	0,120	3,110	001	0	0,004	0,-00	0,100	0,100	7,107	.,	
Child Support			Jefferson-Bi	mingham .luv	venile and Ch	ild Support	Cases	are included in	the Jefferson-	Bessemer Div	ision Number	rs		
Total	53,475	62,398	62,597	55,867	55,566	2,091	4		59,743	61,348	56,886	52,926	-965	-2
	,	,000	,00.	,001	,000	_,		- 5,00 .	,	,	,000	,0	500	-

					G	Change 20	001 -						Change 2	001 <u>-</u>
County	0004		SES FILED	0004	_	2005		0004			_		2005	
Jefferson Total	<u>2001</u>	<u>2002</u>	<u>2003</u>	<u>2004</u>	<u>2005</u>	<u># +/-</u>	<u>%</u>	<u>2001</u>	<u>2002</u>	<u>2003</u>	<u>2004</u>	<u>2005</u>	<u># +/-</u>	<u>%</u>
Traffic	23,844	27,151	28,811	21,075	19,687	-4,157	-17	23,438	25,146	28,566	23,417	19,380	-4,058	-17
Criminal	20,040	22,109	22,042	20,286	21,089	1,049	5	20,092	21,782	21,473	20,479	20,915	823	4
Sm Clms	13,912	16,172	15,546	15,621	15,377	1,465	11	15,160	15,906	16,217	15,535	14,922	-238	-2
Civil	9,805	9,426	10,097	10,692	10,670	865	9	9,743	9,391	10,285	9,430	8,596	-1,147	-12
Juvenile	1,335	1,150	649	438	424	-911	-68	1,246	1,255	659	452	369	-877	-70
Child Support Total	1,074 70,010	454 76,462	119 77,264	19 68,131	18 67,265	-1,056 -2,745	-98 -4	821 70,500	195 73,675	93 77,293	19 69,332	17 64,199	-804 -6,301	-98 -9
Totai	70,010	70,402	77,204	00,131	07,205	-2,745	-4	70,500	13,015	11,295	09,332	04,199	-0,301	-9
Lamar														
Traffic	2,172	2,308	2,027	2,781	2,668	496	23	2,176	2,334	2,031	2,413	2,856	680	31
Criminal	1,029	892	994	966	1,117	88	9	1,047	877	1,034	905	1,073	26	2
Sm Clms	277	326	319	267	214	-63	-23	292	308	313	284	237	-55	-19
Civil	69	68	60	92	69	0	0	67	71	64	95	67	0	0
Juvenile	177	162	191	146	130	-47	-27	159	167	181	132	136	-23	-14
Child Support Total	94 3,818	162 3,918	136 3,727	140 4,392	136 4,334	42 516	45 14	79 3,820	159 3,916	137 3,760	155 3,984	123 4,492	44 672	56 18
	-,	-,	- /		,			-,		.,	- ,	, -		
Lauderdale														
Traffic	5,284	4,268	8,771	8,692	7,665	2,381	45	5,487	4,051	8,496	8,531	7,683	2,196	40
Criminal	3,070	2,989	3,493	3,143	3,883	813	26	3,279	2,903	3,387	2,931	3,752	473	14
Sm Clms	1,170	1,282	1,321	1,230	1,190	20	2	1,321	1,210	1,228	1,274	1,170	-151	-11
Civil Total	461 9,985	433 8,972	561 14,146	709 13,774	541 13,279	80 3,294	17 33	504 10,591	432 8,596	470 13,581	558 13,294	717 13,322	213 2,731	42 26
		,				,		,					,	
Lawrence														
Traffic	5,482	4,536	3,256	4,898	7,325	1,843	34	5,288	4,723	3,476	4,637	6,933	1,645	31
Criminal	1,476	1,581	1,520	1,662	1,780	304	21	1,665	1,513	1,730	1,440	1,791	126	8
Sm Clms	519	452	425	548	559	40	8	527	500	388	501	565	38	7
Civil Juvenile	130 495	104 630	142 599	185 512	170 451	40 -44	31 -9	127 512	106 579	124 567	174 498	156 425	29 -87	23 -17
Child Support	495 223	630 260	599 228	245	431 294	-44	-9 32	272	220	231	498 243	425 245	-07	-17
Total	8,325	7,563	6,170	8,050	10,579	2,254	27	8,391	7,641	6,516	7,493	10,115	1,724	21
Lee					7.040			0.450				7 0 5 7	700	40
Traffic	7,788	5,635	6,216	7,381	7,810 4,091	22 69	0 2	8,150	5,667	6,052	7,361	7,357 4,171	-793 -84	-10 -2
Criminal Sm Clms	4,022 1,614	3,725 1,685	4,016 1,718	4,743 2,008	2,288	674	42	4,255 1,671	3,871 1,661	3,872 1,619	4,606 1,755	2,201	-04 530	-2 32
Civil	790	791	901	969	1,035	245	31	649	905	808	893	828	179	28
Total	14,214	11,836	12,851	15,101	15,224	1,010	7	14,725	12,104	12,351	14,615	14,557	-168	-1
Limestone Traffic	6,728	6 160	5,550	6 029	9,754	3,026	45	7 240	6.215	E E00	E 7E1	9,075	1,735	24
Criminal	2,544	6,169 2,133	2,900	6,038 3,323	9,754 3,429	3,020 885	45 35	7,340 2,650	6,315 2,001	5,502 2,720	5,751 3,187	9,075 3,314	664	24 25
Sm Clms	1,307	1,103	1,292	1,435	839	-468	-36	1,272	1,167	1,211	1,181	1,111	-161	-13
Civil	306	289	367	428	450	144	47	298	291	324	377	457	159	53
Juvenile	544	516	515	586	610	66	12	523	565	452	561	593	70	13
Total	11,429	10,210	10,624	11,810	15,082	3,653	32	12,083	10,339	10,209	11,057	14,550	2,467	20
1														
Lowndes Traffic	3,277	2,373	2,169	1,502	3,852	575	18	3,445	2,465	2,287	1,467	3,581	136	4
Criminal	1,280	2,373 1,157	2,109 965	1,502	1,160	-120	-9	1,327	1,060	1,089	1,407	1,238	-89	-7
Sm Clms	282	307	190	182	205	-77	-27	391	337	208	183	194	-197	-50
Civil	106	104	97	81	89	-17	-16	138	96	116	79	84	-54	-39
Juvenile	247	262	258	260	186	-61	-25	249	236	269	259	172	-77	-31
Child Support	330	362	443	390	418	88	27	293	419	544	505	475	182	62
Total	5,522	4,565	4,122	3,538	5,910	388	7	5,843	4,613	4,513	3,579	5,744	-99	-2

						Change 20	001 -						Change 2	001 -
<u>County</u>	<u>2001</u>	<u>ca</u> 2002	ASES FILED 2003	<u>2004</u>	2005	<u>2005</u> <u># +/-</u>	<u>%</u>	<u>2001</u>	<u>casi</u> 2002	ES DISPOSEI 2003	<u>D</u> 2004	<u>2005</u>	<u>2005</u> <u># +/-</u>	
Macon	0.444	2.469	0.464	0.440	2,636	522	25	0.400	0.011	0.000	0.007	2,691	502	23
Traffic Criminal	2,114 634	3,168 574	2,164 503	2,416 450	2,030	-131	-21	2,189 623	2,911 513	2,309 552	2,297 424	2,091	-209	-34
Sm Clms	335	453	386	402	564	229	68	384	382	356	327	422	38	10
Civil	149	130	148	183	174	25	17	156	93	146	134	144	-12	-8
Juvenile	268	293	250	249	258	-10	-4	184	229	192	222	194	10	5
Child Support	337	382	475	313	326	-11	-3	319	325	407	299	300	-19	-6
Total	3,837	5,000	3,926	4,013	4,461	624	16	3,855	4,453	3,962	3,703	4,165	310	8
Madison														
Traffic	12,221	11,681	8,595	7,702	8,201	-4,020	-33	11,553	11,928	9,178	7,964	8,180	-3,373	-29
Criminal	7,803	8,386	8,737	9,722	10,206	2,403	31	7,836	8,045	8,904	9,391	9,849	2,013	26
Sm Clms	4,211	5,045	5,493	6,431	5,532	1,321	31	4,194	4,796	5,230	5,995	5,152	958	23
Civil	2,579	2,656	2,975	3,216	3,172	593	23	2,578	2,630	2,874	3,018	3,185	607	24
Juvenile	2,348	2,201	1,879	2,154	2,260	-88	-4	2,260	2,189	1,800	2,005	2,401	141	6
Child Support Total	587 29,749	1,165 31,134	1,072 28,751	1,012 30,237	926 30,297	339 548	58 2	578 28,999	678 30,266	1,104 29,090	1,069 29,442	1,265 30,032	687 1,033	119 4
Marengo Traffic	2,117	2,476	1,562	1,750	1,746	-371	-18	2,224	2,241	1,766	1,678	1,743	-481	-22
Criminal	1,004	2,476	934	899	870	-134	-13	2,224	2,241 874	863	877	863	-461	-22 -14
Sm Clms	729	1,007	554 764	874	674	-55	-8	711	935	836	843	615	-96	-14
Civil	136	1,007	174	150	128	-8	-6	114	143	149	135	136	-30	19
Juvenile	269	309	341	297	323	54	20	249	289	339	308	321	72	29
Child Support	171	199	158	694	561	390	228	138	167	200	461	356	218	158
Total	4,426	5,064	3,933	4,664	4,302	-124	-3	4,437	4,649	4,153	4,302	4,034	-403	-9
Marion														
Traffic	2,232	2,935	2,318	5,373	5,093	2,861	128	1,356	2,229	2,186	11,162	4,759	3,403	251
Criminal	1,417	1,276	1,797	2,015	1,732	315	22	1,314	1,318	1,600	1,693	1,553	239	18
Sm Clms	778	941	712	998	800	22	3	419	587	573	4,246	760	341	81
Civil	224	261	250	259	187	-37	-17	132	147	178	313	157	25	19
Juvenile	303	334	348	452	422	119	39	322	306	354	424	371	49	15
Child Support Total	143 5,097	172 5,919	179 5,604	157 9,254	157 8,391	14 3,294	10 65	116 3,659	134 4,721	169 5,060	214 18,052	213 7,813	97 4,154	84 114
														
Marshall Albertville Division														
Traffic	2,487	1,521	2,277	2,361	2,539	52	2	2,558	1,622	2,116	2,422	2,341	-217	-8
Criminal	964	892	1,048	1,141	1,071	107	11	902	912	1,098	1,044	1,083	181	20
Sm Clms	1,778	1,816	1,373	1,088	928	-850	-48	1,831	1,664	1,297	1,308	911	-920	-50
Civil	308	282	270	380	274	-34	-11	242	260	301	327	304	62	26
Juvenile	0	0	666	815	1,052	1,052		0	0	478	727	953	953	
Child Support	0	0	365	265	289	289		0	0	148	322	269	269	
Total Guntersville Division	5,537	4,511	5,999	6,050	6,153	616	11	5,533	4,458	5,438	6,150	5,861	328	6
Traffic	2,666	1,609	2,006	2,163	1,948	-718	-27	2,820	1,744	1,967	2,243	1,815	-1,005	-36
Criminal	1,119	971	1,195	1,445	1,346	227	20	1,099	1,012	1,130	1,445	1,358	259	24
Sm Clms	1,202	1,493	1,231	783	786	-416	-35	1,162	1,413	1,190	855	1,104	-58	-5
Civil	401	428	418	450	384	-17	-4	391	410	346	453	449	58	15
Juvenile	1,315	1,394	773	683	684	-631	-48	1,259	1,364	972	628	679	-580	-46
Child Support	258	411	244	213	211	-47	-18	305	382	387	267	177	-128	-42
Total	6,961	6,306	5,867	5,737	5,359	-1,602	-23	7,036	6,325	5,992	5,891	5,582	-1,454	-21

					<u>(</u>	Change 20	001 -						Change 2	<u>001 -</u>
<u>County</u>	<u>2001</u>	<u>2002</u>	ASES FILED 2003	<u>2004</u>	<u>2005</u>	<u>2005</u> # +/-	<u>%</u>	<u>2001</u>	<u>casi</u> 2002	ES DISPOSE 2003	<u>D</u> 2004	<u>2005</u>	<u>2005</u> <u># +/-</u>	<u>%</u>
Marshall Total														
Traffic	5,153	3,130	4,283	4,524	4,487	-666	-13	5,378	3,366	4,083	4,665	4,156	-1,222	-23
Criminal	2,083	1,863	2,243	2,586	2,417	334	16	2,001	1,924	2,228	2,489	2,441	440	22
Sm Clms	2,980	3,309	2,604	1,871	1,714	-1,266	-42	2,993	3,077	2,487	2,163	2,015	-978	-33
Civil	709	710	688	830	658	-51	-7	633	670	647	780	753	120	19
Juvenile	1,315	1,394	1,439	1,498	1,736	421	32	1,259	1,364	1,450	1,355	1,632	373	30
Child Support Total	258 12,498	411 10,817	609 11,866	478 11,787	500 11,512	242 -986	94 -8	305 12,569	382 10,783	535 11,430	589 12,041	446 11,443	141 -1,126	46 -9
Mahila														
Mobile Traffic	17,086	16,114	19,217	19,654	17,989	903	5	18,774	15,691	18,153	20,866	17,914	-860	-5
Criminal	14,007	14,150	16,208	18,076	18,557	4,550	32	14,165	13,851	15,742	18,465	19,033	4,868	34
Sm Clms	6,259	7,819	7,389	6,642	7,232	973	16	6,303	6,911	5,941	6,091	6,561	258	4
Civil	5,526	5,235	5,747	5,273	4,835	-691	-13	5,663	4,207	3,577	4,222	6,921	1,258	22
Total	42,878	43,318	48,561	49,645	48,613	5,735	13	44,905	40,660	43,413	49,644	50,429	5,524	12
Monroe														
Traffic	2,214	2,505	2,132	2,407	1,996	-218	-10	2,255	2,423	2,132	2,353	1,946	-309	-14
Criminal	920	1,174	865	939	820	-100	-11	873	1,120	932	805	911	38	4
Sm Clms	673	677	540	672	631	-42	-6	590	654	562	599	615	25	4
Civil	155	126	146	159	160	5	3	113	107	126	174	176	63	56
Juvenile	475	382	351	395	397	-78	-16	457	360	304	396	363	-94	-21
Child Support Total	154 4,591	137 5,001	115 4,149	248 4,820	320 4,324	166 -267	108 -6	144 4,432	139 4,803	108 4,164	291 4,618	249 4,260	105 -172	73 -4
Montgomery														
Traffic	10,799	7,795	9,737	9,021	13,381	2,582	24	11,251	7,930	9,439	9,197	12,829	1,578	14
Criminal	6,672	5,379	5,371	5,648	5,118	-1,554	-23	6,510	6,107	5,093	5,887	5,205	-1,305	-20
Sm Clms	10,259	9,746	9,048	9,374	8,731	-1,528	-15	8,508	11,430	8,893	6,471	6,013	-2,495	-29
Civil Total	4,765 32,495	4,856 27,776	5,132 29,288	5,176 29,219	4,697 31,927	-68 -568	-1 -2	4,134 30,403	4,969 30,436	4,981 28,406	4,700 26,255	4,123 28,170	-11 -2,233	0 -7
- Ctar	02,400		20,200	20,210	01,021		-	00,400	00,400	20,400	20,200	20,110	2,200	•
Morgan														
Traffic	6,472	4,703	6,387	6,715	5,716	-756	-12	6,461	4,773	6,066	6,459	5,949	-512	-8
Criminal	3,255	3,592	4,433	3,945	4,124	869	27	3,192	3,631	4,346	3,609	4,003	811	25
Sm Clms	2,871	3,151	3,367	2,941	2,783	-88	-3	2,933	3,139	3,212	3,147	2,735	-198	-7
Civil	890	859	1,063	1,080	1,056	166	19	934	873	996	1,114	1,023	89	10
Juvenile	1,365	1,263	1,312	1,432	1,411	46	3	1,302	1,285	1,230	1,337	1,320	18	1
Child Support Total	809 15,662	866 14,434	967 17,529	993 17,106	896 15,986	87 324	11 2	768 15,590	873 14,574	894 16,744	1,053 16,719	885 15,915	117 325	15 2
Perry														
Traffic	3,095	2,418	2,711	2,235	2,406	-689	-22	2,586	2,126	2,552	2,899	3,060	474	18
Criminal	590	543	503	482	422	-168	-28	626	533	488	506	394	-232	-37
Sm Clms	630	464	298	220	183	-447	-71	611	568	289	249	212	-399	-65
Civil	83	78	71	73	67	-16	-19	84	81	75	77	50	-34	-40
Juvenile	101	155	119	81	79	-22	-22	93	181	116	79	90	-3	-3
Child Support	358	397	447	582	440	82	23	325	404	367	441	604	279	86
Total	4,857	4,055	4,149	3,673	3,597	-1,260	-26	4,325	3,893	3,887	4,251	4,410	85	2
Pickens														
Traffic	2,177	2,504	1,729	1,217	1,983	-194	-9	2,104	2,421	1,914	1,184	1,725	-379	-18
Criminal	1,026	1,076	962	1,068	1,221	195	19	885	1,057	1,009	953	1,184	299	34
Sm Clms	395	444	354	337	290	-105	-27	427	416	354	332	294	-133	-31
Civil	79	72	79	97	78	-1	-1	80	78	57	109	74	-6	-8
Juvenile	463	411	229	282	232	-231	-50	478	288	206	224	204	-274	-57
Child Support Total	485 4,625	566 5,073	534 3,887	535 3,536	466 4,270	-19 -355	-4 -8	530 4,504	520 4,780	490 4,030	543 3,345	474 3,955	-56 -549	-11 -12

					<u>(</u>	Change 20	<u> 001 -</u>						Change 2	<u>001 -</u>
<u>County</u>	<u>2001</u>	<u>CA</u> 2002	SES FILED 2003	<u>2004</u>	<u>2005</u>	<u>2005</u> # +/-	<u>%</u>	<u>2001</u>	<u>CASE</u> 2002	ES DISPOSE 2003	<u>D</u> 2004	<u>2005</u>	<u>2005</u> # +/-	
	2001	2002	2003	2004	2005	<u># */-</u>	<u>70</u>	2001	2002	2003	2004	2005	<u># */-</u>	<u>%</u>
Pike														
Traffic	4,212	3,668	3,407	2,867	3,891	-321	-8	4,237	3,775	3,530	2,562	3,812	-425	-10
Criminal	1,055	1,182	887	1,497	779	-276	-26	1,052	1,219	915	1,360	948	-104	-10
Sm Clms	1,174	1,430	1,333	1,220	1,277	103	9	1,232	1,322	1,366	1,253	1,226	-6	0
Civil	255	274	300	298	324	69	27	244	268	280	313	327	83	34
Juvenile	441	520	751	879	752	311	71	428	508	743	883	764	336	79
Child Support	523	665	449	457	516	-7	-1	473	624	552	440	492	19	4 -1
Total	7,660	7,739	7,127	7,218	7,539	-121	-2	7,666	7,716	7,386	6,811	7,569	-97	-1
Randolph														
Traffic	1,371	1,253	1,109	1,001	874	-497	-36	1,458	1,270	1,083	1,047	849	-609	-42
Criminal	1,026	984	955	1,004	947	-79	-8	1,079	1,031	926	1,000	952	-127	-12
Sm Clms	893	771	821	619	694	-199	-22	928	792	784	642	698	-230	-25
Civil	114	119	140	154	136	22	19	108	122	133	156	143	35	32
Juvenile	240	313	241	396	260	20	8	241	291	242	387	227	-14	-6
Child Support	141	161	209	99	112	-29	-21	97	147	220	102	109	12	12
Total	3,785	3,601	3,475	3,273	3,023	-762	-20	3,911	3,653	3,388	3,334	2,978	-933	-24
Russell														
Traffic	3,634	3,835	2,906	3,547	3,269	-365	-10	3,495	3,719	3,142	3,655	3,053	-442	-13
Criminal	3,096	2,633	2,702	2,942	2,730	-366	-12	2,869	2,802	2,594	3,029	2,738	-131	-5
Sm Clms	977	1,130	829	938	921	-56	-6	1,122	1,145	862	910	908	-214	-19
Civil	636	653	705	806	706	70	11	685	666	683	791	716	31	5
Juvenile	1,271	1,736	1,602	1,670	2,380	1,109	87	1,173	1,678	1,582	1,666	2,339	1,166	99
Child Support	670	795	752	624	701	31	5	741	841	1,121	1,097	1,006	265	36
Total	10,284	10,782	9,496	10,527	10,707	423	4	10,085	10,851	9,984	11,148	10,760	675	7
St. Clair Ashville														
Division														
Traffic	2,166	1,586	2,249	1,966	2,363	197	9	2,168	1,492	1,814	2,093	2,382	214	10
Criminal	813	677	729	929	964	151	19	725	703	683	875	937	212	29
Sm Clms	244	411	270	250	216	-28	-11	221	384	313	250	223	2	1
Civil	151	148	143	176	138	-13	-9	151	137	140	166	138	-13	-9
Juvenile	287	594	603	815	856	569	198	289	555	617	753	800	511	177
Child Support	99	238	230	121	93	-6	-6	61	160	165	70	44	-17	-28
Total Pell City Division	3,760	3,654	4,224	4,257	4,630	870	23	3,615	3,431	3,732	4,207	4,524	909	25
Traffic	2,927	7,532	9,936	11,458	12,094	9,167	313	2,953	6,323	8,334	13,245	11,375	8,422	285
Criminal	1,195	1,700	1,360	1,902	1,505	310	26	1,181	1,639	1,333	1,678	1,660	479	41
Sm Clms	548	572	598	629	673	125	23	568	487	602	647	588	20	4
Civil	230	197	299	372	345	115	50	201	177	266	343	342	141	70
Juvenile	526	977	1,265	1,141	887	361	69	544	1,079	1,244	1,110	906	362	67
Child Support	217	282	173	198	132	-85	-39	113	285	121	187	165	52	46
Total	5,643	11,260	13,631	15,700	15,636	9,993	177	5,560	9,990	11,900	17,210	15,036	9,476	170
St. Clair Total														
Traffic	5,093	9,118	12,185	13,424	14,457	9,364	184	5,121	7,815	10,148	15,338	13,757	8,636	169
Criminal	2,008	2,377	2,089	2,831	2,469	461	23	1,906	2,342	2,016	2,553	2,597	691	36
Sm Clms	792	983	868	879	889	97	12	789	871	915	897	811	22	3
Civil	381	345	442	548	483	102	27	352	314	406	509	480	128	36
Juvenile	813	1,571	1,868	1,956	1,743	930	114	833	1,634	1,861	1,863	1,706	873	105
Child Support Total	316 9,403	520 14,914	403 17,855	319 19,957	225 20,266	-91 10,863	-29 116	174 9,175	445 13,421	286 15,632	257 21,417	209 19,560	35 10,385	20 113

					C	Change 20	001 -					(Change 2	<u>001 -</u>
<u>County</u>			SES FILED		_	2005				ES DISPOSE	_	_	2005	
	<u>2001</u>	<u>2002</u>	<u>2003</u>	<u>2004</u>	<u>2005</u>	<u># +/-</u>	<u>%</u>	<u>2001</u>	<u>2002</u>	<u>2003</u>	<u>2004</u>	<u>2005</u>	<u># +/-</u>	<u>%</u>
Shelby														
Traffic	5,552	5,528	6,507	6,970	9,177	3,625	65	5,464	5,249	5,958	7,169	8,647	3,183	58
Criminal	4,137	4,812	5,076	5,158	5,611	1,474	36	3,946	4,824	4,418	4,655	4,956	1,010	26
Sm Clms	1,637	1,539	1,702	1,662	1,772	135	8	1,590	1,407	1,639	1,773	1,680	90	6
Civil	748	843	1,042	1,156	1,230	482	64	728	776	917	1,120	1,017	289	40
Juvenile	993	1,126	1,047	983	1,247	254	26	1,019	1,074	1,094	894	1,074	55	5
Child Support	452	590	578	596	448	-4	-1	312	563	725	627	440	128	41
Total	13,519	14,438	15,952	16,525	19,485	5,966	44	13,059	13,893	14,751	16,238	17,814	4,755	36
Sumter														
Traffic	2,585	1,572	1,359	1,790	3,226	641	25	2,593	1,718	1,378	1,736	2,736	143	6
Criminal	436	516	441	581	613	177	41	469	492	454	569	602	133	28
Sm Clms	381	335	225	273	286	-95	-25	405	354	238	274	293	-112	-28
Civil	43	52	57	60	68	25	58	42	44	48	66	66	24	57
Juvenile	111	98	91	93	111	0	0	89	104	82	106	88	-1	-1
Child Support	414	531	479	509	426	12	3	313	481	487	572	505	192	61
Total	3,970	3,104	2,652	3,306	4,730	760	19	3,911	3,193	2,687	3,323	4,290	379	10
Talladega														
Talladega														
Traffic	4,436	3,177	4,377	4,503	6,554	2,118	48	4,832	3,186	4,064	4,909	6,133	1,301	27
Criminal	1,415	1,476	1,607	1,541	1,643	228	16	1,528	1,457	1,318	1,873	1,480	-48	-3
Sm Clms	601	735	771	718	835	234	39	487	608	802	801	767	280	57
Civil	269	266	334	379	287	18	7	238	261	322	395	293	55	23
Juvenile	635	630	556	566	626	-9	-1	565	652	484	521	571	6	1
Child Support	646	779	860	794	561	-85	-13	375	686	461	1,004	786	411	110
Total	8,002	7,063	8,505	8,501	10,506	2,504	31	8,025	6,850	7,451	9,503	10,030	2,005	25
Sylacauga					4 700		_					4 000	105	
Traffic	1,678	1,485	1,862	1,111	1,789	111	7	1,697	1,533	1,791	1,177	1,882	185	11
Criminal	1,512	1,331	1,419	2,011	1,448	-64	-4	1,373	1,345	1,577	1,892	1,513	140	10
Sm Clms	854	755	759	763	1,081	227	27	883	882	705	774	910	27 65	3
Civil Juvenile	240 558	199 387	285 504	329 442	316 522	76 -36	32 -6	232 599	207 338	239 510	346 378	297 517	-82	28 -14
Child Support	558 476	543	676	539	450	-30 -26	-5	599 441	338 290	584	606	428	-02	-14
Total	5,318	4,700	5,505	5,195	5,606	288	5	5,225	4,595	5,406	5,173	5,547	322	6
Talladega Total														
Traffic	6,114	4,662	6,239	5,614	8,343	2,229	36	6,529	4,719	5,855	6,086	8,015	1,486	23
Criminal	2,927	2,807	3,026	3,552	3,091	164	6	2,901	2,802	2,895	3,765	2,993	92	3
Sm Clms	1,455	1,490	1,530	1,481	1,916	461	32	1,370	1,490	1,507	1,575	1,677	307	22
Civil	509	465	619	708	603	94	18	470	468	561	741	590	120	26
Juvenile	1,193	1,017	1,060	1,008	1,148	-45	-4	1,164	990	994	899	1,088	-76	-7
Child Support Total	1,122 13,320	1,322 11,763	1,536 14,010	1,333 13,696	1,011 16,112	-111 2,792	-10 21	816 13,250	976 11,445	1,045 12,857	1,610 14,676	1,214 15,577	398 2,327	49 18
iotai	10,020	,	14,010	10,000		2,:02		10,200	,	12,001	14,010	10,011	2,021	
Tallapoosa														
Dadeville Division														
Traffic	1,577	2,270	2,231	1,592	1,540	-37	-2	1,454	1,988	2,321	1,371	1,486	32	2
Criminal	748	841	922	1,222	847	99	13	659	726	625	1,043	819	160	24
Sm Clms	274	345	500	374	421	147	54	290	283	476	372	329	39	13
Civil	102	85	129	126	141	39	38	85	71	111	148	100	15	18
Juvenile	177	380	286	391	296	119	67	202	347	289	373	301	99	49
Child Support	195	233	177	204	133	-62	-32	215	204	194	180	150	-65	-30
Total	3,073	4,154	4,245	3,909	3,378	305	10	2,905	3,619	4,016	3,487	3,185	280	10

County					<u> </u>	Change 20	<u>)01 -</u>		0.4.51		_	<u>9</u>	Change 2	
<u>County</u>	<u>2001</u>	<u>2002</u>	ASES FILED 2003	<u>2004</u>	<u>2005</u>	<u>2005</u> <u># +/-</u>	<u>%</u>	<u>2001</u>	<u>2002</u>	ES DISPOSEI 2003	<u>2004</u>	<u>2005</u>	<u>2005</u> <u># +/-</u>	<u>%</u>
Alex City Division														
Traffic	1,415	1,173	1,191	1,227	952	-463	-33	1,481	1,272	1,125	1,298	930	-551	-37
Criminal	1,029	1,039	1,115	903	985	-44	-4	1,063	950	1,127	946	1,030	-33	-3
Sm Clms	696 244	535	583	605	651 386	-45	-6 12	574	567	584	501	617 322	43	7 11
Civil Juvenile	344 383	476 503	394 433	563 389	380 380	42 -3	-1	289 385	448 433	314 425	506 390	322 432	33 47	12
Child Support	263	303	433 262	267	187	-76	-29	210	455 263	263	197	158	-52	-25
Total	4,130	4,029	3,978	3,954	3,541	-589	-14	4,002	3,933	3,838	3,838	3,489	-513	-13
Tallapoosa Total			·	·	,				·	ŗ	·			
Traffic	2,992	3,443	3,422	2,819	2,492	-500	-17	2,935	3,260	3,446	2,669	2,416	-519	-18
Criminal	1,777	1,880	2,037	2,125	1,832	55	3	1,722	1,676	1,752	1,989	1,849	127	7
Sm Clms	970	880	1,083	979	1,072	102	11	864	850	1,060	873	946	82	9
Civil	446	561	523	689	527	81	18	374	519	425	654	422	48	13
Juvenile	560	883	719	780	676	116	21	587	780	714	763	733	146	25
Child Support Total	458 7,203	536 8,183	439 8,223	471 7,863	320 6,919	-138 -284	-30 -4	425 6,907	467 7,552	457 7,854	377 7,325	308 6,674	-117 -233	-28 -3
Tuscaloosa														
Traffic	15,411	16,590	14,130	19,322	23,170	7,759	50	14,541	16,469	14,113	18,793	23,491	8,950	62
Criminal	7,686	8,082	7,794	8,507	7,716	30	0	7,689	7,991	7,803	8,668	7,967	278	4
Sm Clms	4,598	4,414	4,321	4,296	4,090	-508	-11	4,489	4,519	4,389	4,525	3,817	-672	-15
Civil Total	1,747 29,442	1,541 30,627	1,892 28,137	1,890 34,015	1,876 36,852	129 7,410	7 25	1,653 28,372	1,622 30,601	1,809 28,114	1,913 33,899	1,841 37,116	188 8,744	11 31
Walker														
Traffic	4,719	4,323	4,387	4,052	4,153	-566	-12	4,794	4,348	4,525	4,057	4,154	-640	-13
Criminal	2,702	3,002	3,056	3,270	2,757	55	2	2,515	2,511	3,184	3,388	2,645	130	5
Sm Clms	807	969	852	925	937	130	16	829	925	807	1,065	929	100	12
Civil	461	422	521	535	500	39	8	448	422	472	466	454	6	1
Child Support	422	567	534	532	500	78	18	331	487	455	532	441	110	33
Total	9,111	9,283	9,350	9,314	8,847	-264	-3	8,917	8,693	9,443	9,508	8,623	-294	-3
Washington														
Traffic	1,711	2,267	1,958	1,298	1,908	197	12	1,680	2,265	2,075	1,381	1,648	-32	-2
Criminal	1,051	1,092	865	853	884	-167	-16	957	985	977	815	895	-62	-6
Sm Clms	482	367	273	309	378	-104	-22	454	341	233	259	432	-22	-5
Civil	80	58	64	79	73	-7	-9	70	43	53	70	71	1	1
Juvenile	141	147	123	133	118	-23	-16	143	141	115	113	117	-26	-18
Child Support Total	283 3,748	310 4,241	277 3,560	284 2,956	326 3,687	43 -61	15 -2	424 3,728	231 4,006	224 3,677	355 2,993	244 3,407	-180 -321	-42 -9
Wilcox														
Traffic	1,605	1,909	1,425	1,178	2,313	708	44	1,621	1,887	1,431	1,139	1,978	357	22
Criminal	787	697	671	844	621	-166	-21	705	753	620	772	676	-29	-4
Sm Clms	249	301	273	232	248	-1	0	278	298	258	167	296	18	6
Civil	68	68	57	84	86	18	26	72	53	69	61	85	13	18
Juvenile	394	264	293	246	215	-179	-45	178	132	179	159	126	-52	-29
Child Support Total	320 3,423	270 3,509	225 2,944	393 2,977	288 3,771	-32 348	-10 10	204 3,058	252 3,375	313 2,870	304 2,602	208 3,369	4 311	2 10
Winston														
Traffic	2,775	2,501	2,077	1,468	1,601	-1,174	-42	2,842	2,618	1,701	1,765	1,399	-1,443	-51
Criminal	923	1,016	1,050	1,567	1,200	277	30	957	889	992	1,606	1,175	218	23
Sm Clms	499	411	424	326	390	-109	-22	504	380	390	300	407	-97	-19
Civil	114	125	165	153	143	29	25	107	124	125	140	138	31	29
Juvenile	133	149	175	157	182	49	37	108	149	152	139	141	33	31
Child Support	67	73	68	63	67	0	0	62	57	49	38	43	-19	-31
Total	4,511	4,275	3,959	3,734	3,583	-928	-21	4,580	4,217	3,409	3,988	3,303	-1,277	-28

County		c	ASES FILED			<u>Change 20</u> <u>2005</u>	<u>01 -</u>		CAS	SES DISPOSI	ED		<u>Change 20</u> 2005	<u>001 -</u>
	<u>2001</u>	<u>2002</u>	<u>2003</u>	<u>2004</u>	<u>2005</u>	# +/-	<u>%</u>	<u>2001</u>	2002	<u>2003</u>	<u>2004</u>	<u>2005</u>	<u># +/-</u>	<u>%</u>
ALABAMA TO	TALS													
Traffic	334,977	312,411	306,528	311,921	349,562	14,585	4	339,580	309,191	303,957	322,908	336,523	-3,057	-1
Criminal	176,649	176,830	179,476	191,189	193,056	16,407	9	175,068	175,014	175,769	186,342	190,223	15,155	9
Sm Clms	99,945	106,752	100,784	100,608	98,900	-1,045	-1	100,991	105,823	98,834	98,611	92,388	-8,603	-9
Civil	42,376	41,560	45,832	48,602	46,655	4,279	10	41,130	40,268	42,043	44,168	44,591	3,461	8
Juvenile	32,335	33,570	32,357	32,908	34,916	2,581	8	31,509	32,185	31,199	31,642	33,063	1,554	5
Child Support	<u>21,487</u>	<u>25,134</u>	<u>24,919</u>	24,433	<u>22,055</u>	<u>568</u>	<u>3</u>	<u>19,740</u>	<u>21,990</u>	24,405	<u>24,744</u>	22,323	<u>2,583</u>	<u>13</u>
TOTALS	707,769	696,257	689,896	709,661	745,144	37,375	5	708,018	684,471	676,207	708,415	719,111	11,093	2

Table 3: Jury Trials as a Percent of Case Dispositions, Fiscal Years 2004 & 2005

		FY	2004 Crimir	nal	F	Y 2004 Civi	I	FY	2005 Crimiı	nal	F	Y 2005 Civi	I
	Circuit/Counties Choctaw, Clarke &	Trials	Dispositions	%	Trials	Dispositions	%	Trials	Dispositions	%	Trials	Dispositions	%
1st	Washington	18	701	2.6%	6	632	0.9%	9	919	1.0%	3	566	0.5%
	Butler, Crenshaw &				-			_			-		
2nd	Lowndes	16	758	2.1%	6	482	1.2%	22	844	2.6%	5	468	1.1%
3rd	Barbour & Bullock	9	690	1.3%	4	551	0.7%	3	711	0.4%	2	510	0.4%
	Bibb, Dallas, Hale, Perry &												
4th	Wilcox,	27	1149	2.3%	3	1093	0.3%	13	1,334	1.0%	8	1,134	0.7%
	Chambers, Macon,												
5th	Randolph & Tallapoosa	27	1282	2.1%	12	1225	1.0%	37	1,338	2.8%	11	1,099	1.0%
6th	Tuscaloosa	35	3129	1.1%	30	1995	1.5%	38	3,974	1.0%	29	1,945	1.5%
7th	Calhoun & Cleburne	20	2675	0.7%	15	1245	1.2%	27	3,360	0.8%	20	1,217	1.6%
8th	Morgan	67	1862	3.6%	8	1045	0.8%	107	2,081	5.1%	12	1,079	1.1%
9th	Cherokee & DeKalb	9	1601	0.6%	3	594	0.5%	30	1,879	1.6%	4	609	0.7%
10th	Birmingham	267	7403	3.6%	138	8177	1.7%	302	7,438	4.1%	126	8,350	1.5%
4446	Bessemer	24	1506	1.6%	13	2021	0.6%	36	1,704	2.1%	2	1,792	0.1%
11th	Lauderdale Coffee & Pike	37	671	5.5%	13	791	1.6%	16	595	2.7%	12	859	1.4%
12th 13th	Mobile	24 100	1534 7727	1.6% 1.3%	12 68	811 4532	1.5% 1.5%	14 122	2,187 7,712	0.6% 1.6%	5 46	894 4,720	0.6% 1.0%
14th	Walker	2	867	0.2%	2	732	0.3%	4	1,044	0.4%	40	736	0.1%
15th	Montgomery	63	2344	2.7%	16	3262	0.5%	84	2,608	0.4 <i>%</i> 3.2%	22	3,190	0.7%
16th	Etowah	23	1923	1.2%	17	1263	1.3%	42	1,686	2.5%	14	1,522	0.9%
Totti	Ltoward	20	1020	1.2 /0		1200	1.070	-12	1,000	2.070	14	1,022	0.070
17th	Greene, Marengo & Sumter	16	523	3.1%	12	580	2.1%	14	434	3.2%	4	427	0.9%
18th	Shelby	16	1709	0.9%	14	1487	0.9%	22	2,027	1.1%	11	1,367	0.8%
									,			*	
19th	Autauga, Chilton & Elmore	45	1959	2.3%	11	1317	0.8%	34	1,977	1.7%	9	1,453	0.6%
20th	Henry & Houston	100	2471	4.0%	9	1323	0.7%	142	3,012	4.7%	13	1,105	1.2%
21st	Escambia	5	573	0.9%	2	362	0.6%	4	607	0.7%	6	381	1.6%
22nd	Covington	42	633	6.6%	15	295	5.1%	38	628	6.1%	6	310	1.9%
23rd	Madison	32	6075	0.5%	43	3048	1.4%	36	6,781	0.5%	33	2,594	1.3%
24th	Fayette, Lamar & Pickens	5	736	0.7%	10	402	2.5%	3	983	0.3%	4	368	1.1%
25th	Marion & Winston	22	947	2.3%	16	570	2.8%	19	710	2.7%	8	433	1.8%
26th	Russell	33	1094	3.0%	6	505	1.2%	50	1,532	3.3%	1	563	0.2%
27th	Marshall	7	1303	0.5%	3	784	0.4%	3	1,189	0.3%	5	785	0.6%
28th	Baldwin	68	2721	2.5%	22	1389	1.6%	72	3,476	2.1%	33	1,507	2.2%
29th	Talladega	22	1439	1.5%	13	878	1.5%	32	1,308	2.4%	19	834	2.3%
30th	Blount & St Clair* Colbert	12 14	960 607	1.3% 2.3%	6 11	678 556	0.9% 2.0%	6 19	954 670	0.6% 2.8%	4	753 556	0.5% 1.8%
31st 32nd	Cullman	2	692	2.3% 0.3%	3	556 766	2.0% 0.4%	13	668	2.0% 1.9%	10 4	556 745	0.5%
33rd	Dale & Geneva	25	1072	2.3%	3	568	0.4 %	31	1,187	2.6%	6	534	1.1%
34th	Franklin	7	427	1.6%	3	312	1.0%	13	384	3.4%	2	306	0.7%
35th	Conecuh & Monroe	, 13	397	3.3%	10	453	2.2%	10	388	2.6%	3	418	0.7%
36th	Lawrence	3	708	0.4%	1	247	0.4%	7	789	0.9%	2	286	0.7%
37th	Lee	19	1146	1.7%	10	763	1.3%	28	1,551	1.8%	8	762	1.0%
38th	Jackson	6	1205	0.5%	4	413	1.0%	8	1,160	0.7%	3	511	0.6%
39th	Limestone	3	1057	0.3%	0	553	0.0%	0	1,055	0.0%	6	528	1.1%
40th	Clay & Coosa	9	560	1.6%	1	182	0.5%	19	531	3.6%	1	182	0.5%
41st	Blount	30	543	5.5%	3	550	0.5%	9	785	1.1%	5	385	1.3%
	Statewide Totals	1,324	69,379	1.9%	597	49,432	1.2%	1,538	76,200	2.0%	528	48,783	1.1%

Note: includes jury begun no verdict

Table 4: Jury Expenses, Fiscal Years 2001 - 2005

Circu	uit/Counties		FY 2001		FY	2002	F	Y	2003	F	Y 2	004		FY	2005
		Trials	Expenses	Trials		Expenses	Trials		Expenses	Trials		Expenses	Trials	E	xpenses
	Choctaw, Clarke &					-						-			
1st	Washington	16	\$ 24,080	23	\$	24,520	25	\$	22,400	24	\$	20,590	12	\$	20,710
	Butler, Crenshaw &														
2nd	Lowndes	23	. ,	21		7,540	34		14,840	22		10,100	27		22,260
3rd	Barbour & Bullock	21	\$ 16,830	16	\$	13,160	16	\$	10,560	13	\$	12,840	5	\$	6,850
441	Bibb, Dallas, Hale, Perry &				•	50 4 40		•	17.000		•	40.000		•	~~ ~~~
4th	Wilcox,	47	\$ 53,690	49	\$	53,140	42	\$	47,220	30	\$	40,000	21	\$	30,800
5th	Chambers, Macon,	20	\$ 60,200	65	¢	76,890		¢	72,400	39	¢	52,950	40	ድ	61,250
6th	Randolph & Tallapoosa Tuscaloosa	39 149		124		78,890 58,990	57 82	•	48,630	39 65		35,470	48 67		45,950
7th	Calhoun & Cleburne	35		36		33,880	42	•	49,280	35		33,080	47		42,950
8th	Morgan	78		52		30,490	99	•	40,440	75		30,160	120		59,010
9th	Cherokee & DeKalb	21		11		11,260	11	·	11,380	12		8,260	34		10,320
	Birmingham	584		480		363,080	453		342,560	405		226,260	436		259,520
	Bessemer	62		58		60,560	55		67,430	37		45,520	40		49,540
11th	Lauderdale	69	\$ 24,810	84	\$	26,540	67	\$	27,370	50	\$	21,260	30	\$	19,750
12th	Coffee & Pike	46	\$ 24,960	30	\$	24,130	37	\$	24,160	36	\$	17,950	19	\$	19,830
13th	Mobile	212	\$ 158,530	260	\$	153,400	234	\$	153,990	168	\$	92,600	168	\$	110,580
14th	Walker	7	\$ 24,350	11	\$	18,830	8	\$	21,880	4	\$	8,920	5		16,030
	Montgomery	111		111	\$	115,140	107		121,030	79		68,460	106	\$	90,280
16th	Etowah	67	\$ 57,200	44	\$	78,580	64	\$	72,030	40	\$	41,570	56	\$	50,330
4.741	0		A 45 000		•	47 540		•	44.050		•	11 100		•	44.400
	Greene, Marengo & Sumter	r 33 40		20		17,510	29		14,650	28		11,100	18		14,130
1811	Shelby	40	\$ 33,670	29	ф	28,290	26	Ф	44,590	30	Ф	34,210	33	Φ	38,080
19th	Autauga, Chilton & Elmore	95	\$ 40,940	85	¢	31,050	85	¢	38,790	56	¢	14,810	43	¢	31,120
	Henry & Houston	100		102		89,840	150	•	106,980	109		92,840	155		101,990
	Escambia	21		18		9,680	15		8,170	7		7,990	100		6,090
			÷,		•	-,		•	-,	-	Ŧ	.,		+	-,
22nd	Covington	57	\$ 23,220	68	\$	25,290	65	\$	24,970	57	\$	17,280	44	\$	19,360
23rd	Madison	74	\$ 91,610	96	\$	77,850	61	\$	62,710	75	\$	45,920	69	\$	52,650
	Fayette, Lamar & Pickens	9		19		14,000	6	•	10,780	15		11,170	8		17,130
	Marion & Winston	20	. ,		\$	21,150	20	•	24,550	38		16,420	27		16,210
	Russell	66	. ,	54		20,340	41	•	14,440	39		13,420	52		16,590
	Marshall	15		19		28,910	25	•	38,830	10		17,070	8		23,280
	Baldwin	117 26	. ,	153		88,750 19,770	173 32		86,630 19,590	90 35		46,410	108		63,660 20,900
	Talladega Blount & St Clair*	26 37		26 47		22,520	23		19,590			17,360 11,040	51 12		20,900 11,940
	Colbert	26			գ \$	17,660	23 19	·	16,000			17,040	29		15,930
0100		20	φ 10,000		Ψ	17,000	10	Ψ	10,000	20	Ψ	17,000	25	Ψ	10,000
32nd	Cullman	26	\$ 20,000	14	\$	19,170	16	\$	16,970	5	\$	10,390	17	\$	12,190
	Dale & Geneva	38		26		23,530	30		24,830	28		15,230	37		25,280
34th	Franklin	15		15	\$	8,200	18	\$	11,350	10	\$	9,470	15	\$	11,800
35th	Conecuh & Monroe	24	\$ 15,200	41	\$	41,460	7		15,380	23		13,560	13	\$	11,200
	Lawrence	22		17		9,660	18	\$	8,510	4		3,420	10	\$	7,290
37th		58		50		30,800	49	\$	27,230	29		20,510	36	\$	22,700
	Jackson	13		12		13,030	7		12,050	10		10,500	12		7,660
	Limestone	18			\$	14,210	9		15,180	3		6,200	6		11,530
	Clay & Coosa	16	\$ 7,550		\$	6,730	18		7,920	10		6,150	20		8,220
41st	Blount*		¢ 4 000 000	19	-	15,740	39		19,360	33	-	12,960	15		14,960
	Statewide Totals	2,553	\$ 1,938,330	∥ 2,451	\$	1,845,270	2,414	\$	1,835,070	1,921	\$	1,248,510	2,089	ֆ 1	,497,850

Note: includes jury begun no verdict

* In June 2001, the 30th Circuit was split to form two circuits - the 30th Circuit (St. Clair County) and the 41st Circuit (Blount County).

	Circuit/Counties	F١	Y 2001	F١	Y 2002	F١	Y 2003	F١	Y 2004	F١	(2005	% Ch 2001-2005	ange 2002-2003
	Choctaw, Clarke &					1							
1st	Washington	\$	1,505	\$	1,066	\$	896	\$	858	\$	1,726	15%	101%
2nd	Butler, Crenshaw & Lowndes	\$	620	\$	359	\$	413	\$	459	\$	825	33%	80%
3rd	Barbour & Bullock Bibb, Dallas, Hale, Perry &	\$	801	\$	823	\$	660	\$	988	\$	1,370	71%	39%
4th	Wilcox,	\$	1,142	\$	1,084	\$	1,149	\$	1,333	\$	1,467	28%	10%
5th	Chambers, Macon, Randolph & Tallapoosa	\$	1,544	\$	1,183	\$	1,248	\$	1,358	\$	1,276	-17%	-6%
6th	Tuscaloosa	φ \$	435	φ \$	476	φ \$	593	φ \$	546	φ \$	686	58%	-0 <i>%</i> 26%
7th	Calhoun & Cleburne	φ \$	1,087	φ \$	941	\$	1,173	\$	945	\$	914	-16%	-3%
8th	Morgan	\$	468	\$	586	\$	408	\$	402	\$	492	5%	22%
9th	Cherokee & DeKalb	\$	755	\$	1,024	\$	875	\$	688	\$	304	-60%	-56%
10th	Birmingham	\$	697	\$	756	\$	761	\$	559	\$	595	-15%	7%
	Bessemer	\$	1,300	\$	1,044	\$	1,226	\$	1,230	\$	1,239	-5%	1%
11th	Lauderdale	\$	360	\$	316	\$	409	\$	425	\$	658	83%	55%
12th	Coffee & Pike	\$	543	\$	804	\$	653	\$	499	\$	1,044	92%	109%
13th	Mobile	\$	744	\$	590	\$	658	\$	551	\$	658	-12%	19%
14th	Walker	\$	3,479	\$	1,712	\$	2,735	\$	2,230	\$	3,206	-8%	44%
15th	Montgomery	\$	1,127	\$	1,037	\$	1,131	\$	867	\$	852	-24%	-2%
16th	Etowah	\$	854	\$	1,786	\$	1,125	\$	1,039	\$	899	5%	-14%
17th	Greene, Marengo & Sumter	\$	481	\$	876	\$	509	\$	396	\$	782	63%	97%
18th	Shelby	\$	842	\$	976	\$	1,648	\$	1,140	\$	1,154	37%	1%
19th	Autauga, Chilton & Elmore	\$	431	\$	365	\$	1,405	\$	264	\$	724	68%	174%
20th	Henry & Houston	\$	950	\$	881	\$	713	\$	852	\$	658	-31%	-23%
21st	Escambia	\$	560	\$	538	\$	545	\$	1,141	\$	609	9%	-47%
22nd	Covington	\$	407	\$	372	\$	384	\$	303	\$	440	8%	45%
23rd	Madison	\$	1,255	\$	811	\$	1,045	\$	612	\$	763	-39%	25%
24th	Fayette, Lamar & Pickens	\$	1,406	\$	737	\$	2,156	\$	745	\$	214	-85%	-71%
25th	Marion & Winston	\$	1,029	\$	1,627	\$	1,368	\$	432	\$	600	-42%	39%
26th	Russell	\$	400	\$	377	\$	344	\$	344	\$	319	-20%	-7%
27th	Marshall	\$	1,802	\$	1,522	\$	1,557	\$	1,707	\$	2,910	61%	70%
28th	Baldwin	\$	785	\$	580	\$	498	\$	516	\$	589	-25%	14%
29th	Talladega	\$	726	\$	760	\$	612	\$	496	\$	410	-44%	-17%
30th	St Clair	\$	783	\$	479	\$	740	\$	613	\$	995 540	27%	62%
31st	Colbert	\$	500 760	\$	841	\$	847	\$	684	\$	549 717	10%	-20%
32nd	Cullman	\$ ¢	769 716	\$ ¢	1,369	\$ ¢	1,061	\$ ¢	2,078 544	\$ ¢	717 683	-7% -5%	-65% 26%
33rd 34th	Dale & Geneva Franklin	\$ \$	582	\$ ¢	905 547	\$ \$	827 631	\$ ¢	947	\$ ¢	083 787	-5% 35%	-17%
34m 35th	Conecuh & Monroe	э \$	633	\$ \$	1,011	э \$	2,563	\$ \$	947 590	\$ \$	862	36%	46%
36th	Lawrence	ф \$	437	φ \$	500	φ \$	2,505 568	φ \$	855	φ \$	729	50 <i>%</i> 67%	-15%
37th	Lee	φ \$	625	φ \$	584	φ \$	616	φ \$	707	φ \$	631	1%	-11%
38th	Jackson	φ \$	519	φ \$	934	φ \$	1,086	φ \$	1,050	φ \$	639	23%	-39%
39th	Limestone	φ \$	1,007	φ \$	1,156	φ \$	2,368	φ \$	2,067	φ \$	1,922	91%	-7%
40th	Clay & Coosa	Ψ \$	2,423	φ \$	472	φ \$	1,122		615	\$	411	-83%	-33%
41st	Blount	Ψ	_, .20	Ť	., _	\$	828	\$	393	\$	997	0070	154%
	Average Jury Cost Per Trial	\$	697	\$	758	\$	753	\$	760	\$	717	3%	-6%
		•	-					• *		• *			

*In June 2001, the 30th Circuit was split to form two circuits - the 30th Circuit (St. Clair County) and the 41st Circuit (Blount County).

		Case	es Filed			Cases Disposed	
Municipal Court Statistics		Traffic	Non-Traffic	Total	Traffic	Non-Traffic	Total
	Population	<u>2005</u>	<u>2005</u>	<u>2005</u>	<u>2005</u>	<u>2005</u>	<u>2005</u>
County City							
BALDWIN Daphne	21,000	2,969	586	3,555	3,526	726	4,252
Fairhope	12,500	3,086	1172	4,258	3,121	829	3,950
Foley	10,000	2,811	1,739	4,550	2,783	1,743	4,526
Gulf Shores	6,000	1,725	818	2,543	1,828	767	2,585
Loxley	1,348	2,180	164	2,344	1,582	138	1,720
Orange Beach	3,800	1,625	426	2,051	1,385	449	1,834
Robertsdale	3,991	3,297	385	3,682	2,728	394	3,322
Silverhill	62	662	57	719	689	52	741
Spanish Fort	57,000	786	123	909	480	69	549
Summerdale	655	3,094	244	3,338	3,028	219	3,247
BIBB Brent	4,447	1,046	346	1,392	1,093	358	1,451
Centreville	2,500	1,250	281	1,531	1,198	239	1,437
BLOUNT Blountsville	1,768	779	280	1,059	694	234	928
Oneonta	5,576	884	424	1,308	808	223	1,031
Snead	748	474	102	576	438	97	535
CALHOUN Anniston	24,276	9,030	3,495	12,525	10,187	3,659	13,84
Jacksonville	18,283	1,403	685	2,088	1,496	718	2,214
Ohatchee	1,251	1,460	58	1,518	1,197	32	1,229
Oxford	21,000	1,208	1,286	2,494	1,237	1,273	2,510
Piedmont	5,700	1,086	460	1,546	708	243	951
CHEROKEE Centre	3,216	501	145	646	507	134	641
CHILTON Clanton	8,000	1,027	670	1,697	890	519	1,409
Jemison	2,278	1,027	284	1367	899	237	1136
Maplesville	674	667	138	805	489	68	557
	1,820	195	34	229	185	23	208
Thorsby CHOCTAW Butler	1,952	195	34	229	185	23	208
	300	85	34 16	101	63	23 14	206 77
Pennington		65 16					
Silas	558		0	16	0	0	0
	152	10	4	14	8	4	12
CLARKE Coffeeville	360	77	44	121	72	40	112
Fulton	600	63	1	64	0	0	0
CLAY Lineville	2,424	738	195	790	738	195	933
COFFEE Enterprise	22,000	2,005	1,396	3,401	1,649	1103	2,752
COLBERT Cherokee	1,500	364	46	410	305	0	305
Muscle Shoals		2,096	698	2,794	1266	472	1,738
	9,500	1,479	380	1,859	834	174	1,008
CONECUH Evergreen	3,660	758	214	972	703	202	905
Repton	300	191	7	198	68	4	72
COVINGTON Andalusia	10,500	1,493	538	2,031	1280	533	1,813
Florala	2,600	701	212	913	623	141	764
Lockhart	484	255	11	266	0	0	0
Орр	7,500	923	436	1,359	960	424	1,384
CRENSHAW Brantley	950	1,614	63	1,677	1,753	60	1,813
Luverne	2,552	435	107	542	509	142	631

			es Filed		_	Cases Disposed	
Municipal Court Sta	listics	Traffic	Non-Traffic	Total	Traffic	Non-Traffic	Tota
	Populatio	<u>n 2005</u>	<u>2005</u>	<u>2005</u>	2005	<u>2005</u>	200
CULLMAN Cullmar		3,593	584	4,177	3,401	579	3,98
Hancev	ille 2,951	1,238	371	1,609	626	108	734
DALE Dalevill		1,607	484	2,091	1,591	557	2,14
Midland		1,124	282	1,406	1,039	252	1,29
Napier	•	479	50	529	431	43	474
Ozark	18,000	3,859	310	4,169	4,652	658	5,31
Pinckar		333	1	334	311	1	312
DEKALB Collins		607	202	809	555	178	733
Crossvi		300	59	359	327	53	380
Fort Pa		2,950	1,247	4,197	2,911	1,168	4,07
Fyffe	1,094	564	67	631	417	53	470
Hammo		708	163	871	592	132	724
Henaga		377	94	471	348	97	445
Powell	926	108	10	118	108	10	118
Sylvani		490	93	583	401	66	467
ELMORE Millbroo	•	1,561	453	2,014	1,521	343	1,86
Tallass		876	433 541	1,417	858	395	1,00
Wetum	,	2,491	397	2,888	2,174	382	2,55
ESCAMBIA Atmore	7,676	880	444		899	446	1,34
ETOWAH Altoona		174	89	1,324 263	147	65	212
	900						
Attalla		1,664	980	2,644	1,697	955	2,65
Gadsde		7175	2511	9686	0	0	0
Hokes I		602	46	648	599	43	642
Rainbo	-	1,213	480	1693	1,195	457	1,65
Sardis		413	83	496	380	65	445
Southsi	•	1,312	408	1,720	1,319	381	1,70
FAYETTE Fayette	4,545	1,156	227	1,383	1,239	277	1,51
FRANKLIN Phil Ca	•	134	31	165	106	0	106
Red Ba		306	251	557	272	211	483
GENEVA Geneva		233	106	339	234	98	332
Hartford	,	447	202	649	525	239	764
Samsor		243	238	481	139	167	306
Slocom	,	526	127	653	453	86	539
GREENE Eutaw	3,000	360	11	371	360	11	371
HALE Greens	•	451	317	768	310	350	660
HOUSTON Cottonv		583	42	625	508	34	542
JACKSON Scottsb		2,710	1,374	4,084	2,382	1,252	3,63
Section		401	34	435	355	10	365
Skyline	843	168	13	181	0	0	0
JEFFERSON Argo	1,860	1,481	261	1,742	1,407	218	1,62
Bessen		5,038	3,760	8,798	3,867	2,517	6,38
Birming		70,443	43,099	113,542	46,447	30,026	76,47
Brooksi		701	25	726	658	19	677
Fairfield	12,500	1,276	971	2,247	1,095	923	2,01
Garden	dale 13,000	1,751	1,455	3,206	1,604	1,463	3,06
Graysvi	lle 2,344	194	172	366	175	166	341
Homew	ood 25,000	7,146	2,109	9,255	7,143	2,607	9,75
Hueyto	vn 20,000	2,198	823	3,021	1,783	654	2,43
Irondale		2,126	575	2,701	2,405	701	3,10

		Case	s Filed			Cases Disposed	
Municipal Court Statis	tics	Traffic	Non-Traffic	Total	Traffic	Non-Traffic	Total
	Population	<u>2005</u>	<u>2005</u>	<u>2005</u>	2005	<u>2005</u>	<u>2005</u>
Kimberly	1,801	936	379	1,315	299	0	299
Leeds	1,000	747	997	1,744	980	1,089	2,069
Morris	1,827	1,170	278	1,448	1121	156	1,277
Mountain	Brook 20,000	5,203	443	5,646	5,611	522	6,133
Trussville	16,500	3,695	1,518	5,213	3,787	1,542	5,329
LAUDERDALE Killen	1,118	540	88	628	490	93	583
Rogersvill	e 1,199	1177	296	1,473	802	194	996
LAWRENCE Courtland	769	93	67	160	83	60	143
Town Cre	ek 1,275	1,705	191	1,896	1,292	70	1,362
LEE Auburn	36,988	10,593	2,506	13,099	10,322	20,802	12,404
Opelika	25,000	6,953	0	6,953	0	0	0
LIMESTONE Ardmore	1,034	424	143	567	486	169	655
Athens	18,967	3,780	477	4,305	1,962	343	4,267
LOWNDES Hayneville	e 1,058	120	0	120	0	0	0
MACON Notasulga	a 916	421	17	438	378	16	394
MADISON Huntsville		24,704	16,774	41,478	23,047	16,066	39,113
Madison	35,000	4,258	789	5,047	4,841	1,021	5,862
New Hope	e 2,700	1,227	190	1,417	1,126	165	1,291
MARENGO Demopoli	s 7,538	836	835	1,671	0	0	0
Linden	2,424	439	186	625	538	204	742
MARION Guin	2,389	141	18	159	141	18	159
Hacklebu	rg 1,527	233	16	249	0	0	0
Winfield	4,545	1,036	161	1,197	1,261	199	1,460
MARSHALL Albertville	18,000	4,737	1,712	6,449	3,903	1,529	5,432
Arab	7,100	2,321	910	3,231	2,344	1,009	3,354
Douglas	530	615	210	825	520	165	685
Grant	665	596	58	654	548	61	609
MOBILE Dauphin I	sland 1,300	334	200	534	204	189	393
Mobile	198,950	31,131	14,864	45,995	30,998	12,839	43,837
Mount Ve	rnon 1,680	817	264	1,081	0	0	0
Prichard	28,000	4,850	1,748	6,598	2,863	720	3,583
Satsuma	6,000	1,441	613	2,054	1,445	544	1,989
MONROE Excel	587	169	68	237	76	37	113
IONTGOMERY Montgom	ery 200,983	46,688	6,613	53,301	30,898	4,644	35,542
MORGAN Decatur	25,000	14,905	4,496	19,401	13,551	4,477	18,028
Falkville	1,202	769	303	1,072	570	153	723
Hartselle	12,500	2,730	673	3,404	2,560	600	3,160
Trinity	1,841	990	150	1,140	962	103	1,065
PICKENS Carrollton	938	207	93	300	191	68	259
Gordo	1,633	863	198	1,061	843	179	1,022
Pickensvi		126	79	205	0	0	0
PIKE Brundidge	e 2,341	463	78	541	383	71	454
RANDOLPH Wadley	622	66	23	89	62	21	83
Wedowee		206	164	370	215	175	390
RUSSELL Hurtsbord	707	68	29	97	77	27	104
Phenix Ci	ty 28,500	8,542	1,876	10,418	7,468	1,544	9,012

		Case	s Filed	Cases Disposed				
Municipal Court Statistics		Traffic	Non-Traffic	Total	Traffic	Non-Traffic	Total	
	Population	<u>2005</u>	<u>2005</u>	<u>2005</u>	<u>2005</u>	<u>2005</u>	<u>2005</u>	
SHELBY Alabaster	25,000	4,073	691	4,764	3,321	592	3,913	
Columbiana	3,400	16,198	93	1,712	0	0	0	
Harpersville	1,620	2,897	439	3,336	2,748	316	3,064	
Helena	13,800	4,166	361	4,527	4,124	344	4,468	
Montevallo	5,000	3,322	698	4,020	3,484	685	4,169	
Vincent	1,853	1,343	264	1,607	1464	254	1,718	
ST. CLAIR Margaret	1,169	319	64	383	249	45	294	
Moody	8,050	1,124	415	1,539	1,215	437	1,652	
Odenville	1,131	411	65	476	418	68	486	
Ragland	1,989	388	77	465	332	62	394	
Riverside	1,564	665	43	708	782	48	830	
Springville	2,532	419	137	556	367	112	479	
Steele	1,093	187	27	214	178	25	203	
SUMTER Livingston	3,297	277	126	403	263	123	386	
TALLAPOOSA Camp Hill	1,600	1,262	147	1,409	926	108	1,034	
Dadeville	3,259	998	265	1,263	968	278	1,246	
FUSCALOOSA Brookwood	1,483	319	33	352	240	11	251	
Lake View	1,357	433	40	473	432	40	472	
Northport	20,000	4,518	755	5,273	4,631	766	5,397	
Tuscaloosa	77,906	18,863	5,372	24,235	18,382	5,110	23,492	
Vance	1,300	278	34	312	276	30	306	
WALKER Jasper	14,052	4,975	3,370	8,345	4,508	3,346	7,854	
VASHINGTON Chatom	1,193	202	103	305	173	87	260	
Millry	950	214	43	257	52	0	52	
WILCOX Camden	2,650	202	104	306	11	5	16	
Pine Hill	966	1,063	156	1,219	1,217	169	1,386	
WINSTON Addison	723	293	182	475	188	84	272	
Arley	290	210	19	229	141	6	147	
Double Springs	1,006	124	55	179	112	39	151	
TOTALS	1,965,959	458,404	161,445	605,176	366,608	151,564	501,58	



We, the people of the State of Alabama, in order to establish justice, insure domestic tranquility, and secure the blessings of liberty to ourselves and our posterity, invoking the favor and guidance of Almighty God, do ordain and establish the following Constitution and form of government for the State of Alabama:

Preamble, Constitution of Alabama 1901

Except as otherwise provided by this Constitution, the judicial power of the state shall be vested exclusively in a unified judicial system which shall consist of a supreme court, a court of criminal appeals, a court of civil appeals, a trial court of general jurisdiction known as the circuit court, a trial court of limited jurisdiction known as the district court, a probate court and such municipal courts as may be provided by law.