Agenda Item 5.4Implementation of the ASCOBANS Triennial
Work Plan (2007-2009)

Review of New Information on Population Distribution, Sizes and Structures

Document 31 Whales, porpoises and dolphins – order Cetacea

Action Requested • Take note of the information provided

Submitted by Se

Sea Watch Foundation



NOTE: IN THE INTERESTS OF ECONOMY, DELEGATES ARE KINDLY REMINDED TO BRING THEIR OWN COPIES OF DOCUMENTS TO THE MEETING

Whales, porpoises and dolphins Order Cetacea

Compiled by P.G.H. Evans

An order of mostly marine mammals, with a few freshwater species, distributed throughout the oceans of the world: 84 species arranged in c.40 genera [558, 922, 989, 1245]. Divided into 2 suborders: Mysticeti, baleen whales, mostly very large marine mammals, filter feeders with baleen plates but no teeth; Odontoceti, a more varied group of small (porpoise), medium (dolphin) and large (whale) species, mostly toothed, some of which occur in fresh water. Phylogenetically, Cetacea are very closely related to Artiodactyla, especially (among extant mammals) Hippopotamidae, and could formally be classified as a family of Artiodactyla; phylogenetic classifications group them as an Order Cetartiodactyla. This relationship is indicated not only by genetic analyses (e.g. [733, 962]) but also by a series of fossils (Pakicetidae) from the early Eocene-Oligocene of Pakistan which show limb reduction, skull and dental changes bridging the transition from terrestrial ungulates to aquatic whales [1145]. The conservative retention of an Order Cetacea for this handbook is a compromise between practical and theoretical mammalogy.


Cetaceans are highly modified in all aspects, physiological, anatomical and ecological, from the basic mammalian form. The skin is essentially naked (a few whiskers may remain on the snout of juveniles), and cetaceans rely on a subcutaneous fat layer (blubber) for insulation. Their front limbs are reduced to flippers, the wrist bones are reduced to small unrecognisable discs of bone and the hind limbs are apparently absent (tiny internal vestiges of their skeleton in baleen whales are all that remain). Vertical undulation of the elongate body provides the propulsion for their swimming, aided by horizontal tail flukes that contain no skeleton. Most species have a middorsal fin, which also lacks any skeletal support.

The skull is elongate, the nostrils relocated mid-dorsally as a blowhole, and the braincase compressed anteroposteriorly, so that the occipital (posterior) surface meets the frontal bones. The eyes are very low on the side of the head. Mysticetes have long, toothless jaws, and keratinous (compressed hair) baleen plates hanging from the upper jaws. These are frayed internally, producing a filtering fringe that separates plankton or fish from a mouthfull of water. Most odontocetes have numerous identical teeth (up to 210, 45–65 in each jaw, in *Stenella longirostris*), strongly contrasting with the differentiated teeth (incisors, canines, premolars, molars) that characterise most mammals, and indeed pakicetids and early whales; some (females) are essentially toothless, and their males have only a pair of tusks (modified canines?). The snouts are usually elongate, but the jaws are slender, for cetaceans swallow their food whole, do not (cannot) chew it, so have simple-looking jaws, slender jaw muscles and loose jaw joints with slight condyles and shallow glenoids.

Odontocetes, at least, use echolocation to locate their prey, producing clicks that are transmitted out through the bones of the snout, and perhaps concentrated (beamed) by a fatty melon on top of the face. Returning echoes are transmitted well through water, poorly through air, but because soft tissue is essentially water, their bodies are 'transparent'; to overcome this problem, and give directional hearing, the inner ear is encased in dense bone but separated from the rest of the skeleton by pockets of air. Sound travels into the inner ear through a solid ear canal, thus left and right ears hear sounds differentially. There is no evidence that mysticetes use echolocation, but they certainly use sounds extensively in communication, and their inner ears are modelled similarly.

Externally, most cetaceans have no obvious neck, the body being smoothly tapered, and internally the neck vertebrae are compressed, often partially or completely fused. The thoracic vertebrae and ribs are about as numerous as in terrestrial mammals (9–16 pairs, but usually 12–13 pairs), but the lumbar and caudal vertebrae are more numerous, flat-ended, with tall dorsal spines on most of them. The large whales suffocate when stranded because their rib cages are too slight to support their weight; compression of their chests, forcing air from the lungs into the more rigid bronchii, is one of their adaptations to diving.

Many species, baleen whales in particular, move to higher latitudes to feed in summer on the rich plankton and the fish associated with it, but travel to tropical waters to calf during the winter. Tropical waters are largely devoid of plankton, so little feeding is possible, but the warmer waters Plate 13: Cetaceans



A Blue whale Balaenoptera musculus B Fin whale B. physalus C Sperm whale Physeter macrocephalus D Northern right whale Eubalaena glacialis E Humpback whale Megaptera novaeangliae F Sei whale B. borealis G Gray whale Eschrichtius robustus

are more suitable for young calves. This means that southern and northern populations are 6 months out of phase. Atlantic and Pacific populations are also somewhat isolated, though contact is possible through the Indian and Southern Oceans. This has permitted a degree of separation of stocks, allowing partial or complete speciation. However, conventional taxonomy of such large, elusive mammals has been and remains challenging, though molecular markers are yielding valuable insights. It is often still uncertain whether populations in tropical or higher latitudes, Pacific or Atlantic, N or S hemispheres, are in complete genetic contact, partially isolated or separated into several species. Specific taxonomy is therefore uncertain in many genera, and changing rapidly as new genetic techniques reveal un suspected differences.

The larger whales, in part because of their thick blubber, have been severely persecuted by humans since at least the Middle Ages, and commercial whaling in the late 19th-early 20th centuries reduced all the larger, more vulnerable species to commercial extinction. This was successively true of the right and bowhead whales, then in turn the gray whale, humpback, blue, fin and sei whales [342]; the sperm whale was also severely persecuted, but its largely tropical range and deep-diving behaviour offered it some sanctuary. International agreements made by the International Whaling Commission (IWC) successively gave them protection from 1935 (right whale), 1966 (humpback), 1967 (blue whale), 1985 (sperm whale) and 1986 (fin, sei, minke), though even that was, we now know, flouted by some whaling fleets [87, 1255]. Some stocks of most species have shown a modest recovery over the last 40 years, but this has prompted renewed pressure from some whaling nations, who wish the IWC to allow some reopening of commercial whaling. A small amount of scientific whaling was in any case permitted, and Iceland, Norway and Japan in particular have availed themselves of this exemption; coastal whaling in national waters seems likely to resume in the N Atlantic, facilitated by the establishment amongst whaling nations of the North Atlantic Marine Mammal Commission (NAMMCO) in 1992.

From the Middle Ages, cetaceans stranded on British coasts were legally 'Royal Fish', and belonged to the crown; originally, they provided a source of meat, oil and other products, but latterly became a nuisance; their legal status was exploited to require the notification of strandings to the British Museum (Natural History), resulting in a valuable sequence of reports on stranded cetaceans for most of the 20th century [404, 406–408, 485, 1073, 1074]. This recording system persists, but is now supplemented by routine sea-watch surveys from headlands, dedicated cruises and survey flights, and the results of commercial as well as impromptu whale-watching, so that the distribution of live, as well as dead, cetaceans is better documented [973]. Distributions around the British Isles have been mapped specially for this account by P.G.H. Evans. Other study techniques for cetaceans include, for live animals at sea: direct observations [354, 477], photo-ID [354, 477], and acoustic monitoring [450]; and for stranded, bycaught and captured individuals: pathology, toxicology, morphometrics, genetic and dietary methods (see [661] for reviews of post-mortem methods for sample collection).

Legislation has also progressed. Several of the coastal species are now protected within national and European waters, while larger species, once hunted commercially off the W coast of Ireland [367] and off NW Scotland [181, 1148], are now protected by a moratorium on commercial hunting under IWC auspices. International protection for cetaceans includes Appendix I or II of the CMS Agreement on the Conservation of Migratory Species of Wild Animals (Bonn Convention, 1983); Appendix II or III of the Bern Convention on the Conservation of European Wildlife and Natural Habitats; and Annex IV Animal and Plant Species of Community Interest in Need of Strict Protection of the EC Habitats Directive (1992). Species are listed on List C1 of Council Regulation and since 1985, have largely been treated by the European Community as if on CITES Appendix II (trade controlled to prevent overexploitation). See Table 12.1.

Cetaceans are protected under the Wildlife and Countryside Act 1981 and the Wildlife (Northern Ireland) Order 1985. The international Agreement on the Conservation of Small Cetaceans in the Baltic and North Seas (ASCOBANS) (1992) applies to all odontocetes besides the sperm whale (see Chapter 4).

Table 12.1Conservation status of cetacean species recorded around the British IslesSpecies	Bonn Convention	Bern Convention	CITES	EU Habitats	ASCOBANS	IWC	IUCN
Northern right whale	la	Ш	1	IV	-	Protected	EN
Minke whale	-	III	lc	IV	-	Lim Catch	LR/nt
Sei whale	la	III	1	IV	-	Protected	EN
Blue whale	1	II	1	IV	-	Protected	EN
Fin whale	la	II	1	IV	-	Protected	EN
Humpback	1	II	1	IV	-	Protected	VU
Sperm whale	 & ^a	III	1	IV	-	Protected	VU
Pygmy sperm	-	II	Ш	IV	-	-	LR/Ic
Northern bottlenose	-	Ш	1	IV	+	-	LR(cd)
Sowerby's	-	Ш	Ш	IV	+	-	DD
Blainville's	_	Ш	Ш	IV	+	_	DD
True's beaked whale	-	Ш	Ш	IV	+	-	DD
Cuvier's beaked whale	_	II	Ш	IV	+	_	DD
Beluga	П	III	Ш	IV	+	_	VU
Narwhal	II	Ш	Ш	IV	+	-	DD
Long-finned pilot whale	II	Ш	Ш	IV	+	-	LR/Ic
Killer whale	-	Ш	Ш	IV	+	-	LR(cd)
False killer whale	_	Ш	Ш	IV	+	_	LR/Ic
Melon-headed whale	-	III	Ш	IV	+	-	LR/Ic
Risso's dolphin	llp	Ш	Ш	IV	+	_	DD
Common dolphin	la	Ш	Ш	IV	+	-	LR/Ic
Striped dolphin	-	Ш	Ш	IV	+	-	LR(cd)
Fraser's dolphin	-	III	Ш	IV	+	-	DD
Atlantic white-sided dolphin	II ^b	Ш	Ш	IV	+	-	LR/Ic
White-beaked dolphin	II ^b	Ш	Ш	IV	+	-	LR/Ic
Bottlenose dolphin	II ^b	Ш	Ш	II & IV	+	_	DD
Harbour porpoise	ll ^b	Ш	Ш	II & IV	+	-	VU

Cetacea

^a The species, or a separate population of that species, or a higher taxon which includes that species is included in Appendix II of the Convention.

^b North Sea and Baltic populations.

^c Except population of West Greenland.

IUCN Categories: DD, Data Deficient; EN, Endangered; VU, Vulnerable; LR, Lower Risk; nt, near threatened; cd, conservation dependent; lc = least concern.

SUBORDER MYSTICETI (BALEEN WHALES)

A small group of *c*.13 species, nowadays arranged in 4 families: right whales Balaenidae, pygmy right whale, Neobalaenidae, gray whale Eschrichtiidae and rorquals Balaenopteridae [989, 1245]. Validity of Eschrichtiidae in question [494].

FAMILY BALAENIDAE (RIGHT WHALES)

A small family of 2 genera, 2–4 species [1245], the Arctic bowhead *Balaena mysticetus* and 1–3 species of right whale, *Eubalaena*, one of which occurs, now rarely, in the NE Atlantic. Pygmy right whale *Caperea marginata* (S hemisphere) sometimes included. Have very long baleen plates, suspended from highly arched upper jaws; sieve plankton by swimming slowly, at surface.

Northern right whale Eubalaena glacialis

Balaena glacialis Müller 1776, North Cape, Norway. *Balaena britannica* Gray 1870, Dorset, England. *Fiormhiol mór na bioscáine* (Irish Gaelic).

RECOGNITION

Large head, narrow rostrum with highly arched lower jaws, dark skin and absence of dorsal fin render them unmistakable (Plate 13). Have lightcoloured callosities on their heads (see below). Seen along animal's axis, blow distinctively V shaped, can reach 7 m high. Feeding, occurring at surface, may lead to reports of sea monsters, as these whales skim with their mouths wide open, narrow rostrums raised in the air, and baleen plates partially exposed above the water. Broad allblack flukes are raised above the water on diving (Fig. 12.1).

DESCRIPTION

Relatively rotund, squarish in the chin, generally black, occasionally with white belly and chin patches. Head forms 25% of the total body length in adults, up to 35% in juveniles. Narrow, strongly arched rostrum and strongly bowed lower jaws are characteristic of the species. The skull can be up to 5 m in length and weigh as much as 1000 kg, with a distinctive supraoccipital bony shield. Vertebral formula C7, D14, and L11 (10–12) [1163].

Grey or black thickened skin patches, callosities, found on rostrum, behind the blowholes, over the eyes, on the corners of the chin, and variably along the lower lip and jawlines. Their arrangement is unique to each right whale, can be used for individual recognition [475]. Callosities appear light yellow or cream coloured

due to large infestations of whale lice *Cyamus*; consist of spikes of columnar epithelial tissue, appearing barnacle-like, but no barnacles have ever been found on N Atlantic right whales. Baleen plates black or brown, 205–270 plates on each side; very long, average 2–2.8 m long but relatively narrow (up to 18 cm) (Fig. 12.2). No grooves along the throat. Tail broad (up to 6 m tip to tip), all black.

MEASUREMENTS

Length: newborn *c*.4.4–4.8 m; on reaching maturity *c*.13.0–16.0 m; adult typically 14–16 m (max. 18 m), females averaging *c*.1 m longer than males [27, 967]. Weight *c*.50–56 t, occasionally to 90 t. Blubber layer up to 20 cm thick, provides both insulation and energy storage.

RELATIONSHIPS

Genetic data [1013] clearly separate *Eubalaena* (right whales) from *Balaena* (bowhead), identify 3 *Eubalaena* species (*japonica*, N Pacific; *australis*, S hemisphere; and *glacialis*, N Atlantic), and suggest that *Eubalaena* populations in N and S Atlantic have been separated for *c*.1 million years [1044].

VARIATION

Morphological variation between populations in different ocean basins, with differences in callosity patterns and maximum adult sizes reported. However, within N Atlantic, genetic data from historical samples suggest ocean-wide interbreeding [1014], Recent re-sighting off Norway of known individual from New England demonstrates the relative ease with which this whale can traverse large distances [561]. Suggests that local variation within N Atlantic population likely to be confined to coloration (white vs black ventral patterns) and callosity patterns.

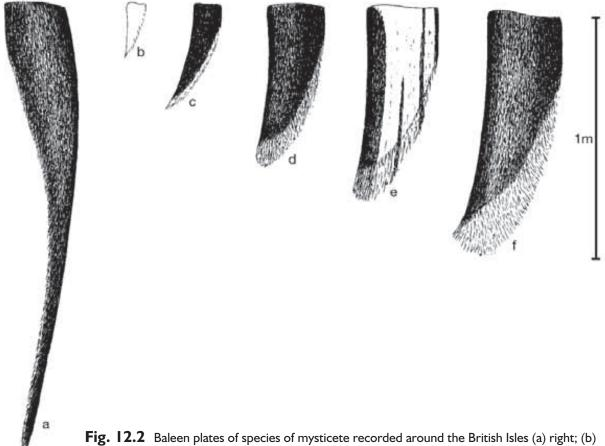
DISTRIBUTION

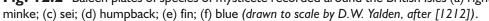
In N hemisphere, normally restricted to between 20° and 70° N (mainly temperate zone) [651]. In E North Atlantic, once ranged from NW Africa, Azores and Mediterranean, N to Bay of Biscay, W Ireland, Hebrides, Shetland, Faroes, Iceland, and Svalbard. Since 1920s, sightings sporadic: from Canaries, Madeira, Spain, Portugal, British Isles and Iceland [182, 346, 353, 1168]. Historically, good evidence that E North Atlantic right whales calved in Cintra Bay, (W Sahara) during winter [964]. Whaling records indicate occurred off Hebrides and Ireland in early summer (mainly June), possibly having spent winter in Bay of Biscay (the Basque fishery operated mainly between October and February); may have moved on to Scandinavian feeding areas later [11, 273, 367, 1148]. Recent findings identify an historic

Northern right whale



Fig. 12.1 Flukes of four large whales that usually show them on diving: (a) Northern right (*photo S.Kraus*), (b) blue (*photo P.G.H. Evans*), (c) humpback (*photo P.G.H. Evans*) and (d) sperm (*photo F. Ugarte*) whales. The pattern of black and white under the humpback whale's tail is very variable, and used for individual identification.





right whaling ground off Norway in the 1600s [1103]. The few recent sightings in British and Irish waters have all occurred May–September [346, 360].

In W North Atlantic, range extended from Texas, Florida, and Bermuda in S, to the Gulf of St Lawrence and the coasts of Nova Scotia, Newfoundland and S Greenland in N. Most cows give birth in coastal waters of SE USA during winter [656]. Males and adult females without calves rarely seen there; whereabouts during winter remain unknown. In spring, aggregations observed in the Great South Channel, E of Cape Cod, and in Massachusetts Bay [1046, 1249]. In summer and autumn, observed in the Bay of Fundy, between Maine and Nova Scotia, and in an area on the continental shelf 50 km S of Nova Scotia [651, 652, 1127].

Individuals seen off Iceland and Norway matched animals seen in W North Atlantic [641], and preliminary genetic data indicate that separation between E and W Atlantic stocks unlikely. Given few sightings in E, best hope for the return of right whales to European waters is re-colonisation from W North Atlantic population

HISTORY

Little fossil material is available on *Eubalaena* from the N Atlantic.

Hunting right whales, started by the Basques >1000 years ago [972], led to development of all whaling [11]. Continued until 1935, when international protection given to this species by the League of Nations [967] (see Relations with humans, below).

HABITAT

No specific contemporary habitat identified in E North Atlantic. Historical whaling data suggest that most taken off GB and Ireland were <40 km from land, over the continental shelf [340, 972, 1148]. Historical whaling records identify a former right whale summering ground off Norway [1103]. Some calving certainly occurred in the coastal waters of Morocco (formerly W Sahara) in winter months, late 1800s [966]. Northern areas presumed to be feeding habitats for the few right whales that survive.

In W North Atlantic, several habitat types recognised. Feeding grounds have been identified as areas with high concentrations of copepods [615, 764]. Scotian shelf hypothesised to be a breeding ground because of the high proportion of courtship groups present there [1127]. Coastal waters of SE USA have been shown to be a calving habitat, with few males present, and no feeding activity [654].

Although nearly all right whale cows in W Atlantic give birth off SE USA, North substructuring evident within population. From genetic and photo-ID data inferred that one group of cows (representing about 1/3 of the population) does not bring its calves to Bay of Fundy nursery area [1044]. Subsequent work suggested strong maternally directed site fidelity in right whales [737], with offspring returning to the mother's summer habitat. Implies another, unknown, summer-autumn nursery area; most of coastal zone of E North America has been surveyed over the past 25 years, so this unknown location is probably offshore and/or further N. Suggests a group of whales under-represented in photo-ID surveys, could alter population estimates.

SOCIAL ORGANISATION AND BEHAVIOUR

Poorly understood. Seen either singly or in pairs, except for courtship activity. Pairs of apparently unrelated individuals sometimes associate for several weeks at a time. In feeding areas, large aggregations of whales sometimes seen, but these appear to be acting independently, with few interactions. Echelon feeding in Cape Cod Bay of 2 skimming right whales reported. Engage in many typical whale behaviours, such as breaching, fluking upon diving, flipper slapping, and lobtailing (slamming the tail down on the water surface).

Courtship groups can be large and boisterous (up to 40 animals), appear to be multiple males competing for access to a single female. Courtship and mating activities occur at the surface, with associated underwater acoustic signals [899].

Speculation that males engage in sperm competition [185], and that females actively solicit competition among males to ensure the best mate [650, 898]. Mature males (n = 11, N Pacific population) had testes with a combined average weight of 972 kg, and penis lengths that averaged 2.3 m [185]. Mother–calf bonds strong for the first 10 months; subsequent interactions appear to be rare.

Vocalisations: Relatively vocal; substantial information on N Atlantic right whale [899, 900, 1149, 1173]; see also [1205]. Produce mainly moans in the range 400–3200 Hz, lasting 0.5–6.0 s, often with both pulsive and tonal components [254, 907]. Maximum source level 182 dB re 1 μ Pa @ 1 m [1204]. More complex calls are often associated with sexual activity; described as usually very harsh, strident or like a growl [254, 898]. These are AM moans, with major energy around 0.05–0.2 kHz. 3 classes of right whale sounds have been described: blows, gunshots, and

tonal calls [898]. Most common call is an FM upsweep with major energy around 0.05–0.2 kHz; thought to be a contact call because all whales produce it, but only when separated. Also common is the high call, an FM sweep with major energy at 0.2–0.5 kHz, with multiple frequency shifts, and greater harmonic structure, made during social activity. During social interactions, other broadband sounds made, including blows (with major energy 0.1–0.4 kHz) and slaps (major energy 0.05–1 kHz); only made during social interaction, and may serve as threats [255, 899, 900].

FEEDING

Skim feeders on zooplankton, both at the surface and at depth, depending on patch locations and density [106]. Feed primarily on copepods but also occasionally on euphausiids [616, 764, 881, 1206]. In N Atlantic, identified feeding grounds are areas of high concentrations of copepod *Calanus finmarchius*, specifically the larger stages (C4, C5, and adult) [106, 627]. Feeding documented by observing open-mouth skimming at the surface, or defecation, in all 4 of the northern habitats in W North Atlantic, but not in the calving grounds off the SE USA. No feeding documented recently in E North Atlantic.

BREEDING

Calves born in winter, early December–late March, although newborn calves occasionally reported outside this season [656]. Gestation estimated at 12–13 months [128]. Infants born at 4–5 m, grow rapidly, attain 8–9 m by end of their 1st year [473]. Lactation lasts 10–12 months, although juveniles may rarely suck up to 17 months. Average age at sexual maturity for females is probably 9–10 years, although one female gave birth at 5 years [474, 656].

Cows give birth to a single calf every 3-5 years. Calving intervals increased from slightly over 3 years in the 1980s to >5 years by the late 1990s, but returned to *c*.3 years after 2001 [656]. Causes of this variation unknown.

POPULATION

Since 1980, have been studied using photographic identification of individuals from both aerial and shipboard surveys [180, 475]. Individually identifiable from their callosity patterns. In total, 500 right whales are catalogued in the N Atlantic population, but because of known and estimated mortality, currently estimated to number *c*.400 animals. Despite increases in survey effort, few new adult individuals have been added each year to the catalogued population since 1985, suggesting that most of W North Atlantic population is currently documented.

In E North Atlantic, scattered sightings suggest

that the eastern stock, if it survives, is represented at most by a few tens of individuals. At least 134 right whales killed in whaling activities 1900– 1926, mostly around the British Isles [182]. One cow and calf killed off Madeira, 1967 [762]. Sightings few; comprise 23 sightings of 48 whales reported, 1901–1980 [182], and a few additional sightings reported to right whale researchers over the last 20 years. Special efforts should be made to photograph any observed in E North Atlantic, for comparison with W North Atlantic catalogue.

Right whales have been sexed on appearance of the genital area, or, for cows, the long-term association with a newborn calf, and by using genetic techniques [179]. Of 60 calves sexed since 1980, 28 were females and 32 males, not significantly different from 1:1. Is seasonal segregation by sex in this population. Primarily adult females use the calving ground off SE USA, and males are rarely observed there; cows with calves rarely observed in the summering Scotian shelf area, which is dominated by males [179].

MORTALITY

Mortality rates estimated at 26–31% in year 1, 10% in year 2, 5% in year 3, and 1–4% for the next 7 years [808]. Adult mortality rates apparently very low; only 3 adults are known to have died of natural causes in this population since 1970. Longevity remains unknown, although at least one N Atlantic female had a sighting history extending over 60 years. Over 50% of mortality in this population caused by human activities, primarily ship collisions and entanglements in fishery gear [649, 655, 808].

May be low levels of predation by killer whales; *c*.7% of the N Atlantic population displays scars from their attacks, but anecdotal reports of orca/right whale encounters suggest that right whales can defend themselves adequately. No fatal diseases or epizootics reported, although lesions and parasites, thought to be related to illness, have been reported [472, 1010, 1011].

PARASITES

3 species of cyamids reported: *Cyamus ovalis, C. gracilis* and *C. erraticus*. Appear to have no long-term effect, although living on the sloughing skin of the whales [1020]. Both *Giardia* spp. and *Cryptosporidium* spp. reported [1010]. Diatom *Cocconeis ceticola* common on baleen plates. No recent review of endoparasites, but 3 species of helminths reported from N Pacific right whales [637].

RELATIONS WITH HUMANS

Right whales so called from being the right whale to kill: gave high yields of oil and baleen, slow moving and floated after death. During early 20th century, Scottish whale fishery took 94 off Outer Hebrides and 6 off Shetland, 1903–1928, although only 3 after 1918 [1148]. None obtained when whaling resumed 1950–1951 [181]. In W Ireland, 18 caught 1908–1914, but none in 1920 or 1922 [367]. Right whaling in the N Atlantic well reviewed in [972].

Contemporary threats to right whales more insidious, but no less devastating. Over 50% of all mortality due to collisions with large ships and entanglement in fishing gear [639, 649, 655, 808]. Almost 75% of all right whales in N Atlantic display scars from entanglement in fishing gear some time in their lives. Lines from lobster or crab pots and groundfish gill nets appear to be primarily responsible, although all fixed gear presents a risk [581]. Extensive efforts in USA currently under way to develop alternative fishing methods and strategies for managing shipping to reduce kills. Cumulative impacts of all human activities not well understood, may be affecting health and reproduction of this species [651]. In addition, consequences to right whales from global climate changes may be anticipated [612].

Studies currently under way worldwide to gain better understanding of biology and conservation needs of *Eubalaena* spp. Most rely on individual identification [475, 653, 908]. Aerial and shipboard photographic surveys, as well as studies on life history, genetics, feeding behaviour and habitat use, are all currently used in research on N Atlantic right whales [106, 180, 410, 475, 617, 642, 737, 764, 1044, 1095].

Listed by IUCN as Endangered and has full international and national legal protection (see Table 12.1), including complete protection under IWC; large-scale violations of this protection in the 1960s by the Soviet whaling fleet apparently did not occur in the N Atlantic.

Where locally abundant (S Africa; Argentina; Bay of Fundy, Canada), thriving whale-watching businesses have developed. Concerns over disturbance from boats remain untested. Is an icon of humanity's failure to manage any marine 'resources'.

LITERATURE

Good overviews of historical topics [186]. Habitat and feeding reviewed in [615]. Up-to-date review of the conservation status and biology of N Atlantic right whales [651].

PRINCIPAL AUTHORS S.D. Kraus & P.G.H. Evans

FAMILY ESCHRICHTIIDAE (GRAY WHALE)

Nominally, a family with 1 genus and species. Genetic evidence clusters this species within *Balaenoptera*, closer to big rorquals than minke whale [494].

Gray whale Eschrichtius robustus

Balaenoptera robustus Lilljeborg 1866; Gräsö, Sweden.

Rachianectes glaucus Cope 1869.

Californian gray whale, scrag whale.

RECOGNITION

A moderately large baleen whale (males average 12.2 m, females 12.8 m) with a grey back, mottled white (Plate 13). Baleen plates short (40–50 cm), grey with a white fringe. Throat with just 2 grooves. Skull without the high arched rostrum of a right whale, but with a narrower snout than a rorqual.

DISTRIBUTION

Confined to N hemisphere. Found in both W and E Pacific. E Pacific population migrates from winter breeding grounds in warmer waters off Baja California, N up Pacific coasts of USA and Canada to feed in summer in shallow seas of Bering Strait and further N. W Pacific population less well known, but may have bred off S Korea, and summered in the Sea of Okhotsk. Atlantic population extinct; may have bred off Florida and in the Bay of Biscay, feeding in summer in the Gulf of St Lawrence and the Baltic Sea, but too few records to do more than speculate.

HISTORY

Extinct in Atlantic, and nearly exterminated in the Pacific as well. As a coastal species, was very vulnerable to hunting, during migration and on S breeding grounds. In Pacific, believed to have recovered now to *c*.20 000 in American waters, but only 2000 in Asian waters.

Evidence for former presence in Atlantic derives partly from some rather uncertain descriptions by early whalers of the 'scrag whale', which had no dorsal fin but several knobs along its back – features of this but no other baleen whale; better descriptions from early Norse writings [697]. Definite subfossil remains of 10 specimens from American E coast [777] and 7 from European coasts [189], most of which now radiocarbon dated; another, Dutch, specimen currently under study. Latest in America dated 275 bp, i.e. 1675 AD. The 2 latest from Europe are from Pentewan, Cornwall (1329 bp) and Babbacombe Bay, Devon (340 bp, i.e. 1610 AD). These strongly support notion that the species just survived into era of commercial whaling; uncertain whether a longer history of aboriginal hunting contributed to its decline.

Original description of *(E.) robustus* based on European subfossil, acceptance that Pacific *Rachianectes glaucus* was conspecific required about a century [990].

Reintroduction barely feasible, but global warming and opening up of NW passage round N Canada may offer opportunity for natural recolonisation.

GENERAL ECOLOGY

Unusual among baleen whales in feeding largely on bottom fauna, especially amphipods. W Pacific population feeds for 4 months in summer in shallow Arctic waters. Migrates S, starting late September, passing Californian coast in December, to reach shallow lagoons on the coasts of Baja California. Calves born January, accompany mothers on migration back N starting February. Mating also takes place January, gestation lasts 12 months. Females breed at 2 years old, have 1 calf every other year [585, 990].

Presumed that European population would have fed in Baltic or White Sea, migrating S to breed in Bay of Biscay or along Moroccan coast.

AUTHORS

A.C. Kitchener, J.M. Mead & D.W. Yalden

FAMILY BALAENOPTERIDAE (RORQUALS)

A small family, usually accorded 2 genera, *Megaptera* and *Balaenoptera*, which includes the largest known mammals. Shorter baleen, less bowed upper jaws, than Balaenidae (Fig. 12.2), but strongly pleated throat which expands to allow intake of large volumes of water containing prey; water squeezed out through baleen plates by large muscular tongue, leaving prey caught on baleen.

GENUS Megaptera

A monospecific genus [494, 1021]; morphologically distinguished from *Balaenoptera* by very long pectoral flippers, bulkier body.

Humpback whale Megaptera novaeangliae

Balaena Novae Angliae Borowski, 1781; type locality coast of New England, USA. *Megaptera longimanna moorei* Gray, 1866; R. Dee

estuary, Cheshire, England. *Miol mór dronnach* (Irish Gaelic).

RECOGNITION

At close range, impossible to mistake for any other whale. Flippers, 1/3 body length, are the longest of any cetacean; knobs (tubercles) on the head are diagnostic (Plate 13). At a distance can be confused with any large rorqual; however, habit of raising tail before a deep dive separates it from all rorquals except blue whale (typically larger, bluish, not black) (Fig. 12.1). Trailing edge of tail prominently serrated, frequently has much white on underside (cf. sperm, right whales, which also raise their tails on diving; right whale lacks a dorsal fin, sperm whale differs in colour and overall form, and usually in habitat). Back is prominently arched before a dive, accentuating the dorsal fin. Blow often bushier than for other large rorquals, and lacks V-shape of right whales.

DESCRIPTION

Flippers very long and narrow, generally all or largely white; rounded knobs (tubercles) present on rostrum, on both upper and lower jaws; 270-400 baleen plates per side (up to 70 cm long imes30 cm wide), generally black with black or oliveblack bristles (Fig. 12.2). Skin generally black dorsally; ventrally varies from white to mottled to black. Flukes scalloped on trailing edge. Dorsal fin highly variable in size and shape, from almost absent to high and falcate. Body more robust than other balaenopterids. From 14 to 35 ventral grooves, up to 38 cm wide, extending almost from tips of lower jaws to umbilicus. Females and males are not distinguishable dorsally, but females possess a grapefruit-sized lobe at rear end of genital slit, absent in males.

Tail flukes butterfly-shaped, more rounded (less obviously triangular) than those of right or sperm whales. Flukes distinctly notched, with distinctive serrations on trailing edge (Fig. 12.1). Pigmentation of underside of tail variable, from all white to all black; these markings unique to each whale, widely used for individual identification. A large catalogue of identified individuals exists for N Atlantic and other oceans.

MEASUREMENTS

Length: newborn calf 4.0–4.6 m; at independence (*c*.1 year) 8–10 m [251]; at sexual maturity13.9 m (females), 13.0 m (males) [236]. Females *c*.1–1.5 m longer than males [236]. Reliably recorded maximum lengths 15.5 m (female) and 14.75 m (male), though pre-whaling populations may have contained some larger individuals. Adult weights to *c*.45 t.

DISTRIBUTION

Worldwide, occasionally to ice edge. Highly migratory; feeds in summer in high latitudes, mates and calves in winter, in tropical waters, though a few overwinter on feeding grounds. Strong individual fidelity to feeding areas; in N Atlantic, include the Gulf of Maine, Gulf of St Lawrence, Newfoundland/Labrador, Greenland, Iceland and Norway. Matching of photographically and genetically identified individuals indicates E North Atlantic population migrates primarily to West Indies [740, 1121], though some animals winter near Cape Verde islands [565, 980]; genetic analysis suggests a 3rd, unknown, breeding area. Despite fidelity to specific feeding grounds, whales from all N Atlantic areas mix spatially and genetically in the W Indies in winter.

Sightings from around the British Isles have increased markedly since the early 1980s; occur in 3 main areas – N Isles, S to E Scotland; N Irish Sea to W Scotland; and Celtic Sea between S Ireland, W Wales and SW England [340, 346, 360]. Since 1980, have also been 7 strandings around British Isles, all but one (Kent) in those same regions [120, 574, 1074]. In shelf waters, humpbacks occur mainly May-September, but extend through some sightings winter (November-March), confirmed by acoustic detection with SOSUS hydrophone arrays in the Atlantic W of the British Isles [235, 256]. Sightings in Ireland, mainly along S coast, increase through summer to peak in September, rapidly declining thereafter [122].

Regional whaling catches (76 animals, 1903– 1929) occurred off Shetland, Outer Hebrides and NW Ireland, all on continental shelf, mainly in July–August [181, 1148]. The small number taken may reflect unimportance of the region to the species, or depletion from earlier exploitation.

HISTORY

The frequently coastal distribution of the humpback made it easy prey for whalers; often the first species to be depleted in an area. Most populations under study appear to be recovering well. Catches in the Scottish whale fishery amounted to 51 (Shetland) and 19 (Outer Hebrides), 1903–1929 [181], but none taken in the latter area in 1950–1951. In W Ireland, 6 humpbacks were taken 1908–1914, but none 1920, 1922 [367]. No subsequent records around British Isles until 1966. Many more humpbacks taken off Norway in the late 19th century, may have affected the local stock.

SOCIAL ORGANISATION AND BEHAVIOUR

No strongly organised social structure [247]. Typically found in small unstable groups or alone, though large feeding aggregations can occur in summer and large competitive groups of males can form around females in breeding areas. Group size in summer often correlated with size of exploited prey patch.

Vocalisations: Produce 3 kinds of sounds: (1) songs produced solitarily, ranging from <20 Hz to 4 kHz (occasionally to 8 kHz) with source levels estimated at 144–174 dB re 1 μ Pa @ 1 m; (2) group or 'social' sounds often associated with agonistic behaviour among males, ranging from 50 Hz to >10 kHz (though mainly below 3 kHz); (3) sounds made in summer during feeding bouts, at c.20 Hz-2 kHz, and 0.2-0.8 s duration, with estimated source levels of 175–192 dB re 1 μPa @ 1 m [993]. In winter (and occasionally at other times), males sing long, complex songs, the primary purpose of which is probably to attract females [906, 1166]. Songs change markedly over time in length, form and content, yet all whales within a population sing essentially the same song. Song regularly recorded in recent years during winter in deep water off W Scotland and Ireland, and probably originates from humpbacks migrating SW from Norwegian waters [235]. Breeding males frequently engage in aggressive contests with each other over females, but mating almost never observed, thus details of female mate choice remain unclear.

Humpbacks are known for their frequent highenergy aerial displays, which include breaching, lobtailing and flippering; these behaviours occur at all times of year and in widely different contexts; likely to perform a variety of social or other functions.

FEEDING

Diet: Euphausiids (krill) (*Meganyctiphanes, Thysanöessa, Euphausia* and *Pseudoeuphasia*), also small schooling fish, notably herring and sprat *Clupea* spp., sandeel *Ammodytes*, and capelin *Mallotus*.

Feeding methods: Vary with prey type, but always end with lunges of varying speed. Humpback blows clouds or nets of bubbles to entrap prey (especially fish). Specialised variations on this technique are often individual-specific; a common example is lobtail feeding, in which the whale slaps the water surface, perhaps to create bubbles or stun fish. No feeding on breeding grounds in winter.

BREEDING

Strongly seasonal, with most births in low latitudes in winter (peak January–March). Gestation period *c*.12 months. Lactation up to a year. Calving intervals typically 2–3 years, with occasional annual calving [247]. Age at sexual maturity varies by population, from 4 to >10 years for both sexes [236, 246, 414].

POPULATION

Longevity at least 48 years [236]; possibly much longer. Annual population growth rate *c*.3.1–6.5% in W North Atlantic, annual juvenile/adult mortality *c*.4% [98, 1122]. Overall, N Atlantic population has recovered well from exploitation, estimated at 10 400–11 570 in 1992 [1102, 1122]. Status of E North Atlantic population unclear, although clearly larger than was once thought. However, remains relatively uncommon around British Isles [360, 973].

PARASITES/COMMENSALS

Heavily invested with barnacles *Coronula* and *Conchoderma* spp. and whale lice *Cyamus* spp. Large number of endoparasites recorded, including trematodes, cestodes, nematodes and acanthocephalans [288]. Nematode *Ogmogaster ceti* commensal on baleen plates.

RELATIONS WITH HUMANS

Heavily exploited by whaling, population reduced by >90%. Little whaling in British waters. Protected in N Atlantic since 1955, and worldwide from 1966 (though USSR continued to hunt humpbacks illegally until 1973) (see Table 12.1). Vulnerable to ship strikes, entanglement in fishing gear and disturbance from industrial noise [668, 694, 971].

LITERATURE

Detailed species review [249].

AUTHORS

P.J. Clapham & P.G.H. Evans

GENUS Balaenoptera

A genus currently comprising 7 species, 4 of which occur in NE Atlantic, but perhaps more species if some S populations distinct from N. Genetic evidence clusters *Eschrichtius* within *Balaenoptera*, possibly also *Megaptera* [494, 1021]. Differs from *Megaptera* in shorter flippers, more streamlined body, from *Eschrichtius* by many more pleats on throat (85–90).

Minke whale Balaenoptera acutorostrata

Balaenoptera acutorostrata Lacépède, 1804; Cherbourg, France.

Lesser rorqual; little piked whale; *morfil pigfain* (Welsh); *muc-mhara-mhionc* (Scottish Gaelic); *miol mór mince* (Irish Gaelic).

RECOGNITION

Smallest baleen whale around British Isles. Blow low (2 m), inconspicuous, not always visible; typically seen at same time as 30 cm tall, re-curved dorsal fin situated 2/3 along back. Typical breathing sequence 3–6 blows at intervals of <1 min, followed by a longer dive typically lasting 6–12 min. Flippers have diagonal white band on upper surface (Plate 14). Head slender, pointed, triangular, with straight rather than curved borders to rostrum. Pale chevrons sometimes seen between blowhole and dorsal fin.

DESCRIPTION

General form similar to fin and sei whales, but sharply pointed snout. Baleen plates short (max. 20 cm long \times 12 cm wide), yellowish white; 230–



Fig. 12.3 Minke whale lunging through surface, showing distended throat typical of feeding rorquals. Note also white blaze on flipper showing through the water splash (*photo P. Anderwald*).

342 on each side of upper jaw (Fig. 12.2). Plates sometimes with black streaking; fringed with fine white bristles. General body colour dark grey to black on back, lightening to white on belly and undersides of flippers. Light chevron across dorsal surface in 2 parts: one thin and crescentshaped, just above and behind flippers, the other larger and usually more diffuse, between flippers and dorsal fin. Flippers approximately 1/8 body length, narrow, have distinctive white band on upper surface. 50-70 throat grooves, ending just behind flippers, but in front of navel. Dorsal fin a little more than 1/3 anterior to tail flukes, tall relative to body (compared to fin and blue whales), and usually distinctly sickle shaped (Plate 14). Tail flukes broad with small median notch.

RELATIONSHIPS

Smallest of 7 nominal species of *Balaenoptera*; molecular phylogenies suggest may be basal to rest of family (*Eschrichtius, Megaptera* and the larger *Balaenoptera*) [494, 1021].

MEASUREMENTS

Length: newborn *c*.2.4–2.8 m; at sexual maturity *c*.7.3–7.45 m (female), 6.8–7.0 m (male); adult *c*.8.5 m (female), *c*.8.0 m (male). Adult weight 5–14 t (data from Norwegian/Icelandic specimens).

VARIATION

In N hemisphere, average *c*.0.5 m smaller than in Antarctic. On morphological [879, 1032] and genetic evidence [526, 1188, 1189], Antarctic form now recognised as separate species, *B. bonaerensis* [187, 945]. Dwarf form in S hemisphere more closely related to N hemisphere animals than to *B. bonaerensis* [542, 1189]; *B. acutorostrata* thus divided into 3 subspecies: *B. a. acutorostrata* in N Atlantic, *B. a. scammoni* (formerly *davidsoni*) in N Pacific and dwarf form (unnamed) in S hemisphere [37, 187, 526, 542, 758, 931, 932].

In N Atlantic, morphometric differences between minke whales from W Greenland, Icelandic and Norwegian waters [243], supported by isozyme and microsatellite evidence [47, 291, 292]. However, microsatellite analyses [55] suggest only weak genetic differentiation between areas, and DNA studies of minkes from Iceland and N Norway suggested mixing of these breeding stocks [90, 891]. Mixing of breeding stocks on feeding grounds clearly demonstrated in N Pacific, where Korean (= Asian coastal) and W North Pacific stocks mix seasonally in Sea of Okhotsk [452, 1188].

DISTRIBUTION

Commonest of all baleen whales, both in N

Atlantic and around British Isles, mainly in temperate and polar regions. Widely distributed along Atlantic seaboard of GB and Ireland, W and N Norway, Faroes and Iceland, often seen close to coast. Also in N and C North Sea, regularly S to Yorkshire coast. Small numbers in Irish Sea, but rare in S North Sea, Channel, and Bay of Biscay [340, 346, 360, 857, 973].

Is the baleen whale most likely to be observed from land, particularly from headlands along coasts of W Scotland and N Isles (Fig. 12.4). Most sightings July–September, but can be seen any time May–October, and some remain in coastal waters year-round [360, 973]. General offshore movement in autumn, possibly associated with breeding, although breeding locations unknown. Unknown whether extensive migrations occur, although one satellite-tagged immature individual entrapped in fishing gear in Danish waters travelled to N and W of British Isles, then to Azores, Canaries and finally into W Mediterranean [1140].

HISTORY

Fossils of balaenopteroid whales discussed in [1118], but none known of this species.

HABITAT

Occurs mainly over continental shelf of temperate and subarctic regions, often very close to land, sometimes entering estuaries, bays or inlets. Often feeds around banks and in areas of upwelling or strong currents around headlands and small islands, primarily during summer. In Scottish waters, feeding minke whales in late summer commonly associated with flocks of auks, Manx shearwaters, kittiwakes and various *Larus* gulls. Breeding areas unknown.

SOCIAL ORGANISATION AND BEHAVIOUR

Usually seen singly or in pairs, sometimes aggregates into larger groups of *c*.10–20 individuals when feeding. Evidence from recognisable individuals indicates seasonal site fidelity over small geographic range [326, 327, 443]. Genetic data indicate some differentiation among populations at small geographical scale [452, 1188, 1189].

Moderately fast swimmer, cruises at 5– 26 km/h, capable of bursts >40 km/h. Often arches tail stock when beginning long dive, without raising flukes above surface. Frequently approaches vessels, will both bow- and stern-ride. Breaching not uncommon. Frequently feeds near other cetacean species, e.g. harbour porpoises, white-beaked and Atlantic white-sided dolphins, and humpback whales [341, 353].

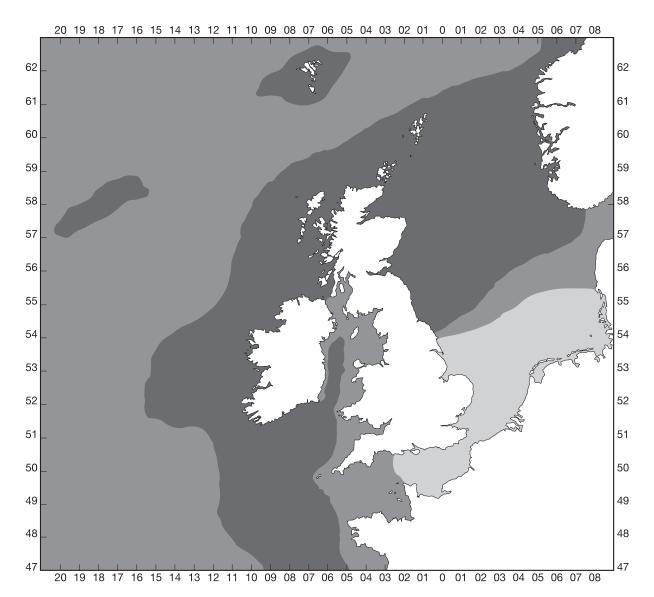


Fig. 12.4 Minke whale Balaenoptera acutorostrata: distribution around the British Isles.

Vocalisations: Involve intense low-frequency broadband (0.5–1 kHz bandwidth) and harmonic down-sweeps with maximum source level of 165 dB re 1 μ Pa. These include short broadband downsweeps (mainly 0.13–0.06 kHz lasting 200–300 ms); 'grunts' (mainly between 0.08–0.14 kHz, but up to 2 kHz, lasting 165–320 ms); and thumps (often downsweeps; mainly 0.1–0.2 kHz, lasting 50–70 ms) [337, 1047, 1149, 1247].

FEEDING

Diet: Most catholic feeder of the rorquals; in N hemisphere takes more fish (sandeels, herring, sprat, cod, capelin, haddock, saithe and whiting) than others, but euphausiids and pteropods also taken, especially in higher latitudes [157, 497, 498, 844, 852, 878, 927, 1085].

Feeding methods: Like humpback and fin whale,

minke whale uses variety of methods depending on nature of prey: engulfing prey with open mouth from behind, or side- and lunge-feeding using surface to trap fish shoals (Fig.12.3). Known individuals revisiting same bank or bay over period of several years fed at same site using same feeding strategy [529]: 2 types of foraging specialisations, used exclusively by individual whales; some fed on ephemeral patches of herring, brought to surface by feeding auks, others pursued prey in deeper water, herding them against air/water interface. Similar feeding specialization not observed off W coast of Scotland [56].

BREEDING

Births mainly around December, probably in temperate offshore waters, possibly in subtropics. Gestation 10 months. Lactation <6 months, calving interval of 1-2+ years. Sexual maturity at

c.7–10 years, at least in Antarctic minkes [544, 706, 1080, 1123]. However, difficult to read ear plugs of N Atlantic minkes, due to indistinct layering.

POPULATION

Only published population estimate for minke whales in British waters is from North Sea, English Channel and Celtic Sea; line transect survey (SCANS), July 1994, estimated 8450 (95% CI 5000–13 500) [481]. More extensive line transect survey (SCANS II) over NW European continental shelf, July 2005, gave overall estimate of 16 395 (including 10 500 in area equivalent to 1994 study) [478]. Population estimate for entire C/NE North Atlantic (based on data from 1996-2001) 174 000 (95% CI 125 000-245 000) [559]. Previously, stock seasonally inhabiting Norwegian and Barents Seas estimated at 86 700 individuals (95% CI 61 000-117 000) [1052]. Assessing minke whale numbers difficult and controversial since inconspicuous at sea and may react to survey vessels.

Population changes in NE Atlantic uncertain; effort-related sightings surveys hint that increased in British shelf waters during 1980s–1990s [152, 346, 360].

Spatial and temporal segregation by sex and maturity [240, 587, 588, 1064]; of 225 minke whales caught during Norwegian scientific whaling programme (1992–1994), 45.8% males, 54.2% females [852]. Lifespan *c*.40–50 years, but 1 individual 57.5 years. Annual adult mortality 9–10% [873], but likely to vary between populations and times.

MORTALITY

Besides humans, main predator of minke whale is killer whale. In Antarctic waters, remains of minke whales identified in 70–85% of killer whale stomachs [196, 325, 1075]. Transient killer whales in E North Pacific also observed preying on minkes in recent years. Extent of this in N Atlantic unknown, but scars seen apparently from killer whale teeth [590, 591]. Serological investigation of 129 minke whales from NE Atlantic revealed no evidence of morbillivirus antibodies [1131].

PARASITES AND PATHOGENS

Ectoparasites: Rare, but some carry whale lice *Cyamus* spp., mostly at posterior ends of ventral grooves or around umbilicus, and parasitic copepod *Pennella balaenopterae* sometimes embedded in skin, on dorsal surface or near urinogenital opening.

Endoparasites: Include 3 trematodes (*Fasciola skrajabini*, *Lecithodesmus goliath*, *Ogomogaster plicatus*, 3 nematodes (*Anisakis simplex*, *Crassicauda crassicauda*, *Porrocaecum decipiens*), 3 acantho-cephalans

(*Bolbosoma balaena*, *B. brevicolle*, *B. nipponicum*), and at least 1 cestode *Tetrobothrius affinis* [107, 127, 302, 442, 670, 874].

RELATIONS WITH HUMANS

Because of small size, not a target of Scottish and Irish whale fisheries in early 20th century. Only exploited more recently, when stocks of larger rorquals depleted and, in some cases, protected. Since late 1920s, whaling for this species carried out along Norwegian coast, expanding just before World War II to Spitsbergen and Shetland-Faroes, later extending to Barents Sea, Iceland, Jan Mayen, W Greenland and Labrador. Most whaling currently by Norway, but limited commercial fishery resumed by Iceland, 2006, after some years of scientific whaling completed in 2007. In August 2007, Iceland decided not to issue a new commercial quota for the time being. Since 1993, Norway gradually increased its catch limit year by year, taken under objection to IWC's commercial whaling moratorium; has been 1052 whales since 2006, but fewer actually caught.

Latest of baleen whales exploited by whaling industry, previously considered too small to be worth hunting. Stock reduced by whaling to 45– 70% of pre-exploitation abundance [971]. In 1984, NE Atlantic Stock considered depleted by IWC, declared Protection stock. In 1986, IWC moratorium on commercial whaling came into effect with zero catch limits for all species. Legally protected in European, British and Irish waters (Table 12.1).

Sometimes gets entangled in fishing gear, mainly gillnets set for salmon and creel lines [555]. Several reports from British Isles; one photographed off W Ireland managed to get inside a salmon cage [347].

Pollutant levels of PCBs in blubber of minke whales relatively high [636, 1094]. Concentrations of PCB and DDT across N Atlantic generally increase from W to E, highest PCB levels in animals from Barents Sea [523]. Highest ¹³⁷Cs levels found in North Sea [156].

Now focus of British whale-watching industry, mainly off W coast of Scotland; also off Iceland, is most common species near Husavik, centre of Icelandic whale-watching industry. May suffer from sounds made by ship traffic (and particularly whale-watching) and seismic testing from oil and gas exploration in certain regions [338, 1202]. Collisions with vessels occur (e.g. one struck by ship in Firth of Forth, E Scotland [1]. Active sonar used by military may have killed 2 minke whales off Bahamas.

LITERATURE

Review [1123], updated in [914]; monograph

[544]; detailed research analyses [139, 1179]; popular account [528].

AUTHORS

P. Anderwald, P.G.H. Evans, A.R. Hoelzel & V. Papastavrou

Fin whale Balaenoptera physalus

Balaena physalus Linnaeus, 1758; Svalbard. Common rorqual, finback; *muc-an-scadain* (Scottish Gaelic); *miol mór eiteach* (Irish Gaelic).

RECOGNITION

2nd largest of all whales, females up to 24 m in length. Uniform slate grey (Plate 13) (blue whale lighter, mottled). Generally does not show tail flukes when diving, but rolls in high arch. Relatively small dorsal fin with little curvature. White on right lower lip and palate diagnostic (all other balaenopterids symmetrically dark). Tall (4– 6 m) blow, shaped like an inverted cone, followed by long shallow roll showing fin, repeated up to 7 times at intervals of 10–20 s (50 s when feeding at surface) before dive, commonly of 5–15 min, sometimes as short as 25 s (similar sei whale often rises to surface at shallow angle, does not arch its back, and dives more frequently).

DESCRIPTION

General form slender. Slender head, V-shaped and flattened from above but with prominent median ridge (cf. 3 ridges in Bryde's whale). Baleen plates relatively short (maximum 72 cm long \times 30 cm wide), 260–480 on each side of upper jaw (Fig. 12.2). Plates on right side usually yellowish-white for 75–100 cm from front end. Remaining plates

of right side, and all of left side, slaty grey alternating with longitudinal yellowish bands. Fringes brownish grey to greyish white. General body colour uniformly dark grey to brownish grey above, grading to white below including lower surface of flukes and inner surfaces of flippers (cf. sei whale). Most have pale grey chevron on each side behind head, and may have dark stripe or blaze running up and back from eye, light stripe arching down to where flipper joins body. Fairly slender pointed flippers, about 1/7 body length. Throat grooves 56-100, ending posterior to maximum cross-section of body (i.e. around navel). Dorsal fin 1/3 along back from tail, c.60 cm tall (i.e. taller than in much larger blue whale) though appears relatively small compared with sei and minke whale (Fig. 12.5). Behind fin, back is ridged to tail flukes, which are broad, triangular, with slight median notch and slightly concave trailing edge.

RELATIONSHIPS

Of 7 species of *Balaenoptera*, 4 (not tropical Bryde's whale) regularly occur in European seas. Blue, fin and sei whales tend to live in deep waters, smaller minke whale occurs primarily over the continental shelf. Molecular (mtDNA) phylogeny suggests closer to humpback than blue whale [494], though rare hybrids with blue whale known [123, 1112].

MEASUREMENTS

Length: newborn *c*.6.4 m, but considerably smaller (5.3 m) in the Mediterranean; at sexual maturity *c*.18.3 m (female), *c*.17.7 m (male); adult usually *c*.20.0 m (female), *c*.18.5 m (male); maximum, N Atlantic, 24.0 m (female), 22.0 m (male). Weight *c*.20 t (15 m whale) to 80 t (25 m whale, S hemisphere) [863].



Fig. 12.5 Fin whale rolling into dive, showing small fin, placed far back (photo P.G.H. Evans).

VARIATION

In N hemisphere, average c.1–2 m smaller than in S hemisphere. DNA studies indicate genetic differences between populations in W and E North Atlantic and resident Mediterranean population [124, 894].

DISTRIBUTION

Worldwide, mainly in temperate and polar seas, both hemispheres. Although fin whales may show seasonal latitudinal migration, remaining in polar seas only during summer, those further S around the British Isles appear to be present year-round [256, 360]. The commonest large whale in E North Atlantic, Bay of Biscay and Mediterranean. Distributed around British Isles mainly along Atlantic seaboard, along or beyond edge of continental shelf (Fig. 12.6). Most sightings in coastal waters come from Shetland, Outer Hebrides, SW Ireland and the Celtic Sea between S Ireland and SW England [340, 346, 360, 941, 1125, 1126]. Most sightings in northern GB June-August, further S September-February. Some indication from sightings that move generally northwards off NW Scotland June–October [1125] when numbers may concentrate in areas like Rockall Trough and Faroe-Shetland Channel.

Of 50 verified strandings around British Isles, 1913–1992, 27 (1.35/year) occurred 1913–1932, dropping to 5 (0.25/year) 1933–1952 and 4 (0.20/year) 1953–1972, before rising again to 14 (0.70/year) 1973–1992 [120, 404, 406–408, 485, 1073, 1074]. Paucity of strandings 1932–1972 attributed to decline following intense human exploitation [408].

HISTORY

No fossil or archaeological material known.

HABITAT

Most commonly recorded in deep waters (400–2000 m depth) off the edge of the continental shelf, in some localities (e.g. lower Bay of Fundy) occurs in shallow areas (<200 m depth). Appears to favour areas with high topographic variation – underwater sills or ledges, upwellings and frontal zones between mixed and stratified waters with high zooplankton concentrations [345, 981, 982, 1252].

SOCIAL ORGANISATION AND BEHAVIOUR

Usually seen singly or in pairs (mainly mother with dependent calf), can form larger pods of 3– 20, perhaps part of broader group of hundreds of individuals spread over wide area, especially on feeding grounds [794, 1233]. Aggregations usually associated with feeding; differences in group size result from different feeding situations or from geographical segregation by sex or age class [9, 1233]. Individuals may change associations with one another over short time period, suggesting fluid relationships at least on feeding grounds [338, 1233]. Lunging behaviour frequently observed, mainly when groups present [218, 338]. Breaching occasional, whale typically landing on its belly [743]; surface sexual behaviour involving excited chases also described [1128].

Fast swimmers: 2–6.5 km/h when feeding, 6–9 km/h during normal travel, up to 30 km/h in short bursts when migrating or cruising, and up to 41 km/h when alarmed [563, 666, 704]. Tagged fin whales tracked at 4.1–12.6 km/h [1207, 1233], and averaged 6–9 km/h when tracked by laser rangefinder [861]. May dive to depths >470 m [895].

Vocalisations: Mainly low-frequency pulses (moans), usually FM downsweeps (though sometimes constant frequency, upsweeps or wavers) from c.4 to 17 Hz (but can reach 125 Hz) lasting 0.5-1 s, often repeated in series with regular interpulse intervals (5-45 s) [257, 337, 1150, 1203]. Maximum source level is 186 dB re 1 μPa @ 1 m [1209]. Short sequences (2–30 repetitions) produced by both sexes, probably serve for communication over distances up to 30 km, possibly more, between widely spaced individuals [1203]. Long (up to 30 h) patterned sequences of single or paired pulses with stereotyped repetition patterns (often interrupted by 20 min rest periods) produced by slow-swimming adult males, mainly October–April, thought to be reproductive song displays. Additional sounds include rumbles of very long duration (c.30 s), 10-30 Hz with extensive frequency and amplitude modulation, thought to be agonistic [337]; and high-frequency clicks (16–28 kHz, duration 8.8 s) recorded at close range [1149].

FEEDING

Diet: Feeds mainly on planktonic crustacea (mainly euphausiids, e.g. *Meganyctiphanes norvegica,* also copepods), but also take fish (e.g. herring, capelin, sandeels, mackerel, and blue whiting), and cephalopods [589, 610, 791, 1080]. Relationship between fin whale distribution and *Meganyctiphanes* abundance demonstrated in W Mediterranean [982].

Feeding methods: Uses variety of methods: engulfing prey from behind by distending the throat grooves and taking large gulp of water and prey, to side- and lunge-feeding involving some herding of prey into tight concentration. Coordinated swimming among several whales,

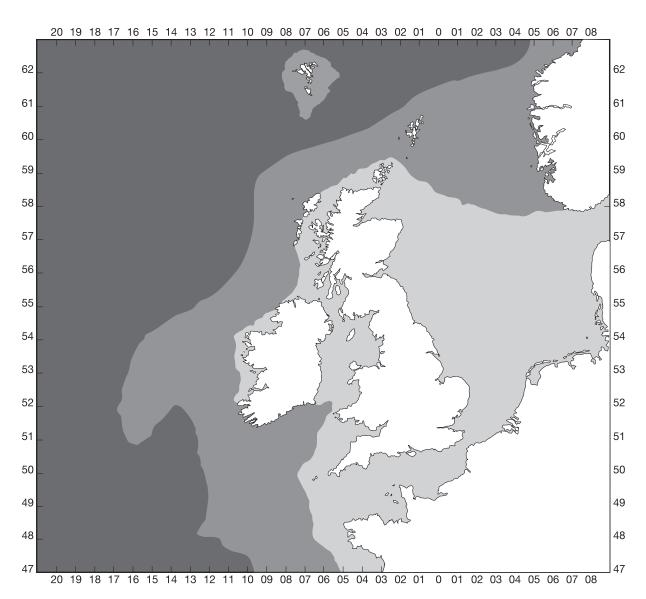


Fig. 12.6 Fin whale Balaenoptera physalus: distribution around the British Isles

surface-feeding on the euphausiid *Nyctiphanes couchii*, observed in S Mediterranean [218]. In NW Atlantic, fin whale's consumption of prey estimated at 533 kg/day [470].

BREEDING

Births occur mainly in autumn–winter. Gestation period 11–12 (mean 11.25) months; lactation period 6–7 months. Age at sexual maturity 6–10 years (females) and 8–12 years (males), with indication that exploited populations (such as Iceland) mature earlier [705, 1080]. Calving interval now estimated to be *c*.3 years [706]; photo-ID studies, Gulf of Maine, indicate average time between consecutive births is 2.71 years [9].

POPULATION

No current estimates for whole N Atlantic population, but recent sightings surveys suggest

>46 000 (still below its former size), including 17 000 for British Isles–Spain–Portugal stock [193, 554]. Estimate of 3500 for W Mediterranean, from sightings surveys [388]. IWC estimate for C/NE North Atlantic, 1996–2001, is 30 000 (95% CI 23 000–39 000) [559].

Can live to 85–90 years [342]. Average annual mortality estimated at 4% [873], but this varies between areas and over time.

MORTALITY

Killer whales may sometimes attack and kill fin whales [501, 573, 933, 1157].

PARASITES AND PATHOGENS

External parasites, e.g. copepod *Pennella* sp., amphipods *Cyamus*, and cirripeds including *Coronula* sp., *Conchoderma auritum*, *C. virgatum*, and *Xenobalanus globicipitis*, tend to infect whales in

warmer waters but are lost in polar regions. Diatoms, e.g. *Cocconeis*, appear as surface films over skin of animals summering in high latitudes. Often infected by nematode *Crassicauda crassicauda*; severe infections thought to cause congestion of kidney and renal failure [669]. Other internal parasites include cestodes and acanthocephalans [416].

One stranded, Belgium, 1997, showed positive antibodies to morbillivirus [568].

RELATIONS WITH HUMANS

Heavily exploited, at least 75 000 taken (mostly S oceans) since invention of steam catcher boats and explosive harpoon gun in mid-19th century, but given full protection from commercial whaling in 1986. Original (pre-exploitation) population estimate for N hemisphere, 58 000 [342].

In 1903–1928, Scottish catches of 4536 (Shetland) and 1492 (Outer Hebrides) [1148]; further 46 caught, Outer Hebrides, 1950–1951 [181]. Irish catches 435, 1908–1914, and 157, 1920 and 1922 [367]. Seem to have depleted local stocks, species scarce in region thereafter. Most catches made off edge of continental shelf, particularly N and W of Shetlands. Until mid-1980s, whaling in Spanish waters may have reduced occurrences off SW GB and Ireland. Intense whaling conducted in Strait of Gibraltar, from 1921 to late 1950s, mostly targeting fin whales, ended with collapse of local stock [863]. Small numbers (from population numbering c.3000 in 2005) still taken by subsistence whale fishery in Greenland, but protected from commercial whaling since 1986.

Occasionally caught accidentally in fishing gear in E Canada and Mediterranean (<1 per year [555, 863]). Collapse of capelin stocks off Newfoundland, late 1970s, thought to have reduced summering populations [1234].

Levels of pollutants including heavy metals (such as mercury), PCBs and other organohalogen compounds usually low, compared to other marine mammals [13, 17, 108, 378, 379, 1027]; levels higher in N Atlantic and Mediterranean than elsewhere (DDT in blubber 0.2–10 μ g/g, PCB 0.5–8 μ g/g [12].

Noise and disturbance from vessels and industrial activities may also have negative impact in some coastal areas [336, 338, 1128], and concerns expressed about impact of seismic sounds from oil and gas exploration along NE Atlantic shelf break [352]. Collisions between fin whales and vessels, particularly ferries, known, including reports in Birtish waters, but most serious concern is in Mediterranean, in areas of heavy traffic [198, 896].

Legally protected in European, British and Irish waters and listed by IUCN as Endangered, with the

Mediterranean population proposed as Data Deficient (Table 12.1).

LITERATURE

Good reviews [12, 415].

AUTHORS

G. Notarbartolo di Sciara & P.G.H. Evans

Sei whale Balaenoptera borealis

Balaenoptera borealis Lesson, 1828; Lubeck Bay, Schleswig-Holstein, Germany.

Muc-mhara-sei (Scottish Gaelic); *miol mór an tuaisceart* (Irish Gaelic).

RECOGNITION

Dark steely-grey back, often with grey or white round scars. Right lower lip and mouth cavity usually uniformly grey (unlike fin whale) and no white on undersides of flippers or tail flukes (Plate 13). Prominent dorsal fin, strongly re-curved and more erect than fin whale, often visible simultaneously with blow. Blow moderately tall (c.3 m), shaped like an inverted cone. Along with dorsal fin, remains in view for relatively long periods before typically making shallow dive. May blow 2-3 times at 20 s intervals followed by dive of 5–6 min duration, or 5–6 times at 30–40 s intervals before longer dive of 15-30 min. Slender head with slightly arched forehead, though not as rounded as blue whale, with single prominent median ridge (cf. Bryde's whale which has 3 distinct ridges). Baleen plates relatively narrow (length:breadth ratio typically >2.2 whereas always less than this in Bryde's whale).

DESCRIPTION

Slender, streamlined body. Baleen plates relatively short, 300-410 on each side of upper jaw, uniformly grey-black but with fine (0.1 mm in diameter at base), almost silky white fringes (Fig. 12.2). Generally dark grey on back and sides, and rear part of belly, but greyish white on middle part of throat grooves. Relatively small pointed flippers, about 1/11 body length; c.30-60 throat grooves (averaging *c*.50), all ending well before navel (in fin and Bryde's whale they end at or beyond navel). Dorsal fin fairly erect, usually 25-60 cm high, strongly re-curved and located a little more than 1/3 along back from tail (i.e. slightly further forward than in fin whale and much further forward than in blue whale) (Fig. 12.7). Relatively small tail flukes, broad and triangular, with median notch.

MEASUREMENTS

Length: newborn c.4.4 m; at sexual maturity



Fig. 12.7 Sei whale rolling into dive, showing recurved dorsal fin (photo S. Kraus).

c.14.0 m (female), *c*.13.6 m (male); adult *c*.14.5 m (female), *c*.14.0 m (male); maximum 19.5 m. Weight: newborn 680 kg, adult *c*.20–30 t.

VARIATION

N hemisphere animals average *c*.0.5–1.0 m smaller than those found in S hemisphere. Closely related to Bryde's whale [42, 313, 315, 494, 1021, 1189], from which it was only relatively recently distinguished. Genetic studies indicate little mixing between populations of N and S hemispheres, but apparently little differentiation within ocean basins [314, 597, 1189].

DISTRIBUTION

Worldwide, mainly offshore in deep waters. Seasonal migrations from polar and cold temperate regions (mainly around Iceland, in Greenland Sea and W Barents Sea) in summer, to warm temperate and subtropical waters (off Spain, Portugal and NW Africa) in winter.

Summering populations are concentrated in deep waters of central N Atlantic, N to Iceland. In W North Atlantic, reported from 2 main locations: Scotian shelf and Labrador in summer, off Florida, Gulf of Mexico and Caribbean in winter, although some of latter may be misidentified Bryde's whales [543, 571, 592]. In E North Atlantic, thought to winter off NW Africa, Spain and Portugal and in Bay of Biscay, migrating N to summering grounds off Shetland, the Faroes, Norway, and Svalbard [346, 352, 360, 543]. Rarely seen in coastal waters of British Isles, though probably under-recorded because difficult to identify (Fig. 12.8). Most records come from waters >200 m deep, between N Isles and Faroes, and in Rockall Trough; occurs occasionally in coastal waters off Shetland, Hebrides and between S Ireland and SW England [346, 360, 973, 1216].

Around GB, off Outer Hebrides was caught mainly in June along the shelf edge near St Kilda; off Shetland waters, also from the shelf edge, mainly July–August. Recent sightings around British Isles generally in summer, July–October, particularly in August [360]. Off S Ireland, most casual sightings July–November [122]; to S, seen regularly in Bay of Biscay in autumn–winter [267].

HABITAT

Favours pelagic, temperate deep waters, 500–3000 m deep. Seems to have a more offshore distribution than fin whales or other balaenopterids [543, 1080].

HISTORY

No fossil or archaeological material known. Heavily exploited in the past; see Relations with humans, below.

SOCIAL ORGANISATION AND BEHAVIOUR

Relatively non-social species, usually seen singly or in pairs; otherwise in groups of up to 5.

12 Whales, porpoises and Cetacea: Order Cetacea

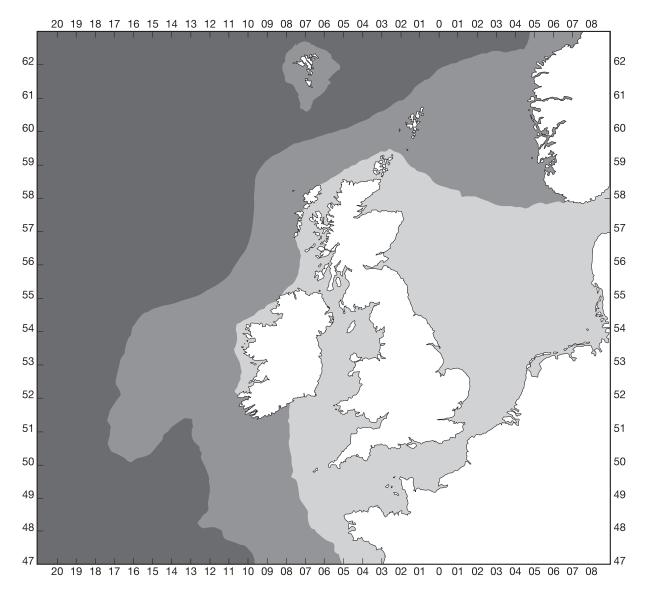


Fig. 12.8 Sei whale Balaenoptera borealis: distribution around the British Isles.

Occasional larger aggregations, up to 30, generally associated with feeding [195]. Some segregation by age and reproductive status likely; in S Ocean, pregnant females migrate first, and younger individuals rarely reach highest latitudes [415, 543].

Very fast swimmer (possibly fastest of all rorquals), attaining 55 km/h, though usually travels at 3.6–30 km/h [704]. Usually does not dive very deeply, and so generally surfaces and dives again at shallow angle. Sometimes breaches clear of water.

Vocalisations: Little studied, but include 3 kHz pulsed clicks each <1 s long. Recorded sounds consisted of 2 phrases of 0.5–0.8 s duration, spaced 0.4–1 s apart. Each phrase consisted of 210–220 FM sweeps in 1.5–3.5 kHz range [640, 1149].

FEEDING

Diet: In N Atlantic, mainly copepods (*Calanus, Eucalanus, Metridia*, and *Temora*); also euphausiids (*Thysanoessa* and *Meganyctiphanes*). Small schooling fishes and squid important in some areas [610, 840, 985, 1157].

Feeding methods: Prey taken near surface, captured either by taking large mouthfuls of water with plankton or by skimming close to surface with half-open mouth and then swallowing [543, 609, 610, 836, 837].

BREEDING

Reproductive biology reviewed in [417, 706, 1080]. Births mainly in winter (particularly November– December), possibly offshore from NW Africa or W of Iberia. Gestation 10.5–13 months; lactation 6–9 months; calving interval 2–3 years. Age at sexual maturity 5.6–11.7 years (females) and 7–11.7 years (males), although in places has declined from 10–11 years to 6–8 years, following exploitation.

POPULATION

Longevity *c*.65 years [342]. Annual adult mortality *c*.9–10% in exploited Icelandic population [714]. Main natural predator is probably killer whale: lethal attacks witnessed, mainly in Pacific [848].

No current estimates exist for the N Atlantic population; recent sightings surveys indicate >13 500, evident depletion of stocks from some of former whaling grounds [230, 244, 594, 1079, 1080].

PARASITES/COMMENSALS

White scars in skin may be caused by copepod crustaceans of genus *Pennella*, or lesions made by the shark *Isistius* or by lampreys. Copepods *Balaenophilus* and *Haematophagus* commonly infest baleen.

Internal parasites very prevalent; acanthocephalan *Bolbosoma turbinella* common in intestine, along with cestodes *Tetrabothrius affinis* and *Balaenoptera turbinella*. Nematodes frequent in kidney and in erectile tissue of penis and urethra of males [417]. In N Pacific, often heavily infected with stomach nematode *Anisakis simplex* and trematode *Lecithodesmus spinosus*; 7% of individuals infected with a disease causing loss of baleen plates [986].

RELATIONS WITH HUMANS

Heavily exploited wherever it was common, particularly 1955–1975. Original (pre-exploitation) population, N hemisphere, estimated at 66 000 [417]. Off N Norway alone, 4000 killed, 1885–1900 [543]. Total commercial protection since 1986, but recent scientific take off Iceland, and limited subsistence whaling off Greenland.

Catches in Scottish and Irish waters earlier this century suggest that sei whales were less abundant than fin whales – still true. Off Scotland, catches of 1839 (Shetland) and 375 (Outer Hebrides), 1903–1928 [1148] with 3 more 1950–1951 (Outer Hebrides) [181]. Off W Ireland, 88 caught, 1908–1914, and a further 3, 1920, 1922 [367]. Off Outer Hebrides, caught particularly along the shelf edge near St Kilda, mainly in June; N of Shetland, mainly taken July–August.

No information exists on fisheries interactions or pollutant levels. Noise and disturbance from vessels and industrial activities potentially damaging in more heavily used areas, and seismic soundings for oil and gas exploration along Atlantic Frontier also a potential problem [352].

Legally protected in European, British and Irish

waters, listed by IUCN as Endangered (Table 12.1)

LITERATURE

Detailed account [543]; valuable summaries [417, 545].

PRINCIPAL AUTHOR P.G.H. Evans

Blue whale Balaenoptera musculus

Balaena musculus Linnaeus, 1758; Firth of Forth, Scotland.

Physalus sibbaldii Gray, 1847; Yorkshire.

Sulphur-bottomed whale, Sibbald's rorqual; *muc-mhara-mhor* (Scottish Gaelic); *miol mór gorm* (Irish Gaelic).

RECOGNITION

Largest whale, reaching 28 m length. Distinctly pale bluish grey over most of body, mottled with grey or greyish white (Plate 13). Very small dorsal fin, variable in shape but usually with little curvature, distinctly more than 2/3 along back so that seen only just prior to dive, some time after blow. Tall (to 10–12 m) vertical blow, denser and broader than fin whale. Typically, makes several shallow dives at intervals of c.20 s. Very broad, long body with broad, flat U-shaped head and single ridge extending from raised area forwards of blowholes towards tip of snout to form prominent 'splash guard'.

DESCRIPTION

Largest and heaviest mammal known. Body form robust with broad snout and large head up to 25% of total length. Baleen plates relatively short (90 cm long \times 50 cm wide), 260–400 on each side of upper jaw, stiff and coarsely fringed, and jet black in colour (Fig. 12.2). Body generally bluish grey, mottled with grey or greyish white; sometimes has mustard yellow coloration mainly on belly (caused by diatoms from periods spent in high latitudes). Pigmentation patterns sufficiently variable to allow some individual recognition; 2 main types: dark blue-grey, mottled with sparse pale patches, or pale background mottled with sparser dark patches. Sometimes has distinct chevrons, curving down and angled back from apex on both sides of back behind blowholes. Young animals usually paler grey. Flippers long (up to 15% of body length), slim, with underside and pointed tips white or pale greyish-blue. 55-88 throat grooves, extending more than 1/2 way along body to navel. Dorsal fin > 1/3 along towards tail; very small, usually <33 cm high; variable in shape from nearly triangular to moderately falcate (Fig. 12.9). Tail flukes predominantly grey on both sides



Fig. 12.9 Blue whale rolling into dive, showing small dorsal fin (photo P.G.H. Evans).

and broad, triangular with slight median notch, usually lifted only slightly before diving (Fig. 12.1). May have white patches on ventral surface of tail, also useful for individual identification.

MEASUREMENTS

Length: newborn *c*.6–7 m; at sexual maturity *c*.21–23.0 m (female), 20–21.6 m (male); adult *c*.26.0 m (female), 24.0 m (male); larger in S hemisphere, to max. 33.6 m. Weight: newborn 2–3 t, adult 80–150 t [1257].

VARIATION

3 subspecies designated: Antarctic form *B. m. intermedia* is a few metres larger than N hemisphere *B. m. musculus*. Taxonomic status of small 3rd subspecies, pygmy blue whale *B. m. brevicauda*, in sub-Antarctic zone of S Indian Ocean and SW Pacific, requires confirmation. In N Atlantic, E and W subpopulations recognised for purpose of management [416]; also need confirmation by genetic studies, although photo-ID suggests that whales from Iceland and Azores do not mix with those from NE USA, E Canada or W Greenland [1058].

RELATIONSHIPS

Of 7 species of *Balaenoptera*, 4 (not tropical Bryde's whale) occur regularly in European seas. Blue, fin and sei whales tend to live in deep waters, smaller minke whale occurs primarily over the continental shelf. Molecular (nuclear and mtDNA) phylogeny suggests closer to Bryde's and sei than fin or

humpback whale [62, 494, 1021], though rare hybrids with humpback and fin whales known [123, 1112].

DISTRIBUTION

Worldwide in all seas, mainly in warm temperate– subtropical waters during winter, summering in cold temperate and polar seas.

In N Atlantic, occurs from Caribbean to Davis Strait S Greenland in W, and from Canaries, Cape Verdes and W Africa to Jan Mayen, Svalbard and Barents Sea in E. Best-known population lives in St Lawrence, April–January, where 350 individuals have been photographed [1056–1058].

Presence around British Isles evident primarily from whale fisheries of early 20th century; small numbers regularly passed W of GB and Ireland during summer in deep waters off edge of continental shelf [181, 1148]. More recently, sightings [346, 360, 973, 1216] and acoustic monitoring [234, 256] reveal small numbers in deep waters of Faroe-Shetland Channel and Rockall Trough, S to Bay of Biscay. Thought to winter in tropical and subtropical seas where they breed, then migrate to feed during summer months in cold temperate and polar waters. Supported by recent sightings in Azores and Canaries during winter-spring, and in high latitudes, May–September; but recent monitoring using SOSUS acoustic arrays suggests that some remain in high latitudes throughout winter [234, 2561.

4 strandings on British/Irish coasts, 1913–1923,

but none since [408, 1072]. Only 1 recent welldocumented sighting, one off NW coast of Ireland, May 1977, although also sighted over Wyville Thompson Ridge and in Faroe-Shetland Channel [346, 358, 360]. Also a few sightings in Bay of Biscay, N of Spain [20, 267, 1026].

HABITAT

Usually found in deep waters (100–1000 m); in some regions, occurs regularly close to land, in depths of 200 m or less [1055, 1080]. In Iceland, tends to be seen closer to the coast than fin or sei whales [1080].

HISTORY

No fossil or archaeological material known.

SOCIAL ORGANISATION AND BEHAVIOUR

Relatively non-social; usually seen singly or in pairs; larger aggregations of >50 occasionally occur around concentrations of food [1056, 1257]. Mother–calf pairs often observed away from schools of males and non-reproductive females [838]. Extended associations between males for as long as 3 weeks observed in St Lawrence estuary [1056]. When male–female pair approached by another whale, vigorous surface displays lasting 5– 15 min observed; all 3 may race high out of water, almost breaching, and porpoising forward in explosive manner.

Fast swimmer, 2–6.5 km/h while feeding, 3– 33 km/h while travelling or migrating, and >30 km/h when being pursued [704, 997].

When diving, lifts tail stock only slightly, generally dives at a shallow angle. Rarely dives to >100 m, but may go down to 500 m [416]. Only occasionally breaches clear of water.

Vocalisations: Throughout year, but with peaks from midsummer into winter. Include 17–30 Hz moans lasting 15–38 s, sometimes with higherpitched pulses, and clicks at 6–8 or 21–31 kHz. Low-frequency sounds are very loud (*c*.188 dB re 1 μ Pa @ 1 m); thought to allow communication over great distances (possibly even across ocean basins) [256, 1056, 1257].

FEEDING

Diet: Feeds almost exclusively on planktonic crustaceans, mainly euphausiids (*Thysanoessa*, *Nemotoscelis* and *Meganyctiphanes*; and, in Antarctic, *Euphausia* species), although will also take copepods (e.g. *Temora*), and, less frequently, amphipods, cephalopods, and occasionally small fish (perhaps accidentally) [610, 836, 839, 1157, 1257]. Observed feeding on pelagic red crabs *Pleuroncodes planipes* off Baja California [987].

Feeding methods: Thought to feed in deep waters, primarily at 100-200 m [839]. During deep dives, typically remains below surface for 8-15 min (max. 36 min). Feeding occurs primarily during summer, at higher latitudes. Although surface feeding often seen during day, more usually dives deep to plankton swarms during daylight hours, feeding near surface in evening, following ascent of prey in water column [1056]. When feeding just below surface, often surfaces slowly, belly first, exposing throat grooves of ventral pouch, rolling to breathe and expelling water from mouth before diving again. In high krill concentrations, feeds by lunging with mouth wide open, gulping large mouthfuls of plankton and water, before closing mouth and expelling water by muscular action of throat grooves and tongue through still-exposed baleen plates. If prey close to surface, lunges vigorously on sides or vertically, projecting massive lower jaw several metres up through surface [1055].

BREEDING

Reproductive biology summarised in [706, 1257]. Mating thought to occur late autumn–winter, with births during winter. Breeding grounds not known, thought to be in tropical Atlantic off NW Africa. In N Pacific, adults with young seen regularly in winter, Gulf of California. Gestation 10–11 months. Lactation 6–8 months (weaned at *c*.16 m long), calving interval *c*.2–3 years. Sexual maturity reached at 5–15 years, but mainly 8–10 years for both sexes.

POPULATION

Lifespan estimated at 30 years [1096], 80– 90 years [849]. Annual adult mortality possibly *c*.10–12%.

Main natural predator is probably killer whale. No reports of attacks in N Atlantic, but 25% of blue whales photographed in Gulf of California have raked scars of killer whale teeth [1056].

Populations everywhere seriously depleted by whaling. N Atlantic population severely reduced by over-exploitation, thought to be no more than 1500, mostly in W where are some signs of recent recovery [971]. No precise estimates for whole region; recent line-transect surveys suggested a maximum of 442 whales [1082], later extrapolated to overall population estimate of 1000-2000 animals [1080], but without details of how derived. These surveys did not cover entire N Atlantic range of species, may be misleading to extrapolate from high-density areas around Iceland. Long-term photo-ID study identified 350 individuals in Gulf of St Lawrence [1056, 1057], but not possible to derive an abundance estimate from this [480].

PARASITES/COMMENSALS

Ectoparasites/commensals: Copepod *Penella balaenopterae* found embedded in the skin; commensal copepod *Balaenophilus unisetus* found on baleen. Diatom *Cocconeis ceticola* may cover part or all of body when in cold waters [1257].

Endoparasites: Nematode *Crassicauda crassicauda*, cestodes *Tetrobothrius affinis*, *T. wilsoni*, *T. schaeferi*, *Priapocephalus grandis*, *Diplogonoporus balaenopterae* and acanthocephalan *Bolbosoma nipponicum*.

RELATIONS WITH HUMANS

Prime target of over-exploitation late 19th–mid 20th century; numbers killed worldwide greatest 1920–1940, peaking at 30 000 in 1930–1931 season. In N Atlantic, 11 000 were taken over this period, mainly off Iceland.

Off Scotland, 85 taken, 1903–1928, from Shetland and 310 from Outer Hebrides [1148]. In 1950–1951, a further 6 captured off Outer Hebrides [181]. Off Ireland, 98 killed 1908–1914, and 27 in 1920, 1922 [367]. Most captures from deep waters beyond edge of continental shelf.

Despite protection from commercial whaling in 1966, catches by USSR continued into the 1970s in secret [184, 248]. Only now is there any sign of a slight recovery of stocks, mainly in E North Pacific [250] but also possibly N Atlantic [965, 971].

Persistent contaminants such as PCBs found in blue whales off E Canada may have impact on reproduction [1056]. Little information on incidental capture in fishing gear but thought to be relatively unimportant. Sound from shipping, including whale-watching boats, may have a negative effect [338]. Collisions with ships reported, California [99]; in St Lawrence, 25% of blue whales photographed have scars attributable to vessel strikes [1056]. Seismic testing during oil and gas exploratory activities also has potential to disturb blue whales in areas like Atlantic Frontier W of British Isles, although this has yet to be demonstrated [352]. With their restricted diet of euphausiid crustaceans, could be particularly vulnerable to climate change [250, 7191.

Has strong international and local legal protection (Table 12.1); completely protected since 1994 by IWC, listed by IUCN as Endangered.

LITERATURE

No detailed scientific review since [1257]. Popular reviews include [199, 416], with overview in [1056].

AUTHOR

P.G.H. Evans

SUBORDER ODONTOCETI (TOOTHED WHALES)

FAMILY PHYSETERIDAE (SPERM WHALES)

A family of only 2 genera and 3 species, 2 of which occur, occasionally, in NE Atlantic. Sperm whale *Physeter* is much the largest odontocete, but the 2 species of *Kogia* are small whales, *c*.3 m long. Distinguished by narrow lower jaws with numerous teeth, but toothless upper jaws. Squid specialists. Blunt heads containing spermaceti organ: large bladder full of special liquid wax. Genetically isolated within Odontoceti, perhaps closest to Ziphiidae.

GENUS PHYSETER

Monospecific. Linnaeus used both *P. macrocephalus* and *P. catodon*; former given priority by first reviser (ICZN Code Article 24) [548, 945].

Sperm whale Physeter macrocephalus

Physeter macrocephalus Linnaeus, 1758; European Sea, restricted to Berckhey near Wassenaar, The Netherlands [548].

Physeter catodon Linnaeus, 1758, Northern (= N Atlantic) Ocean, restricted to Scheldt Estuary, The Netherlands [548].

Muc-mhara-sputach (Scottish Gaelic); *caisealóid* (Irish Gaelic).

RECOGNITION

Readily distinguished at sea by single blowhole at apex of head, displaced to left, producing low (1.5– 5 m), bushy, obliquely left, forward-facing blow (Fig. 12.10). Dark, smooth barrel-shaped 'head', disproportionately large, behind which is low dorsal fin (Plate 13). Forepart of head may show pronounced swollen hump, particularly on left side around blowhole. Usually raises large, triangular, flexible flukes above surface to initiate dives (fluking-up). Ashore, easily distinguished by massive head, long, thin tooth-bearing lower-jaw, with corresponding tooth sockets in upper jaw, and single S-shaped blowhole at front left side of head.

Skull: The only asymmetrical skull of this size (the left naris is much larger, and offset left) with concave premaxilla, frontal region rising to a high, basin-like structure. Mandibles very characteristic; long, narrow fused region indented with sockets for up to 25 pairs of large, peg-like or slightly re-curved teeth. Posterior end of each mandible extends to form broad, relatively thin pan bone. Each mandible resembles an upside-down rifle in shape.



Fig. 12.10 Sperm whale, showing asymmetrical blow through left nostril (photo P.G.H. Evans).

DESCRIPTION

Most striking feature is huge, barrel-shaped head; may account for up to 1/3 of body length in males, has long, thin lower jaw slung below (Plate 13). General body colour dark grey or brownish grey. Paler patches on belly in genital area. Inside of mouth, and skin on upper and lower jaw pale cream or white; particularly striking when viewed underwater. Head of male often marked by numerous pale scratches and scars inflicted by teeth of other sperm whales; round impressions due to suckers and tentacles of squid sometimes visible on head. Scarring particularly common on sexually mature males, may lead to anterior portion of head acquiring a very pale coloration with white, callous-like patches on tip of snout. After-part of the body often deeply corrugated. Short, ill-defined grooves in throat region diagnostic of Physeteridae. Large, rounded paddle-like flippers. Small dorsal fin (often topped by white or yellowish rough callus, particularly in mature females); often, several pronounced bumps along spinal ridge running back to insertion of triangular and deeply-notched tail flukes. Flukes quite stiff, with straight or slightly convex trailing edge (Fig. 12.1); have uniform, plain coloration, unlike patterned flukes of humpbacks. Pronounced keel runs along underside of tailstock. Lower jaw contains c.20–26 pairs of large (up to 25 cm and 1 kg) peg-like teeth (declining in size towards the front and back). Each fits into a deep matching socket in upper jaw; rudimentary teeth sometimes found between these sockets, vestigial teeth sometimes just erupting. Teeth apparently not essential for feeding, erupt some time after weaning, and not at all in some females. Disproportionate size of head is due to development of 2 huge fatty bodies, spermaceti organ, and, between it and upper jaws, the 'junk' (also containing spermaceti chambers, surrounded by connective tissue), both of which are unique to Physeteridae and thought to be involved in sound production, and possibly also in buoyancy; in addition, the large head in adult males serves as a fighting organ.

RELATIONSHIPS

Closest living relatives are 2 much smaller *Kogia* sp. Despite suggestion that sperm whales more closely related to baleen whales than to other odontocetes [785], current genetic and morphological evidence supports traditional view that they belong within odontocetes, though occupying basal position; separated early in modern cetacean evolution, *c*.20 mya [434, 518, 763, 779].

MEASUREMENTS

Length: newborn 4 m; at sexual maturity 9 m (female), 12 m (male); at physical maturity 11 m, rarely up to 12.5 m (female), 15.8 m, rarely up to 18.5 m (male), though large bulls have become rare after selection by whalers. Weight at physical maturity 13.5 t (female), 44 t (male) [130, 988].

12 Whales, porpoises and Cetacea: Order Cetacea

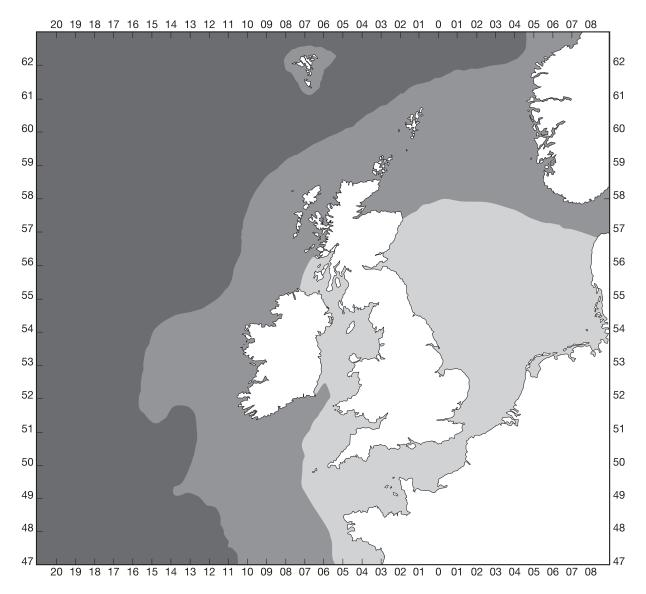


Fig. 12.11 Sperm whale Physeter macrocephalus: distribution around British Isles.

VARIATION

Limited understanding of stock structure. Genetic studies fail to identify distinct stocks within ocean basins [725, 727]. Surprisingly little variation even globally (using maternally inherited mtDNA); variously explained by one or more of following interpretations: historical population bottleneck, stronger selection on mitochondrial genome, the demographic consequence of matrilineal social system, or indirect effects of selection of cultural traits transmitted from mothers [725, 726, 1230, 1232].

DISTRIBUTION

Worldwide, in deep waters of all seas. Females and juvenile males have a more limited range than adolescent and mature males, confined to warmer waters, generally with sea surface temperatures (SST) >15° C, between $c.45^{\circ}$ N and $c.45^{\circ}$ S. Young

males accompany females in tropical and subtropical waters but from ages of 14–21 years move increasingly to higher latitudes. Only large males found in highest latitudes, sometimes even close to ice edge, but generally in most productive deep waters.

In E North Atlantic, widely distributed in deep waters off continental shelf, along Mid-Atlantic Ridge and around mid-Atlantic islands (Azores, Madeira, Canaries, Cape Verdes), from Iceland and Norway S to Iberian peninsula and E into Mediterranean. Some known preferred feeding areas for males include deeper waters along continental slope W of Portugal and N of Spain, W and N of British Isles, off Iceland, and Lofoten I. in Norway [360, 973, 1081, 1084]. Areas with aggregations of mixed groups of females with immature males include Azores, Madeira, and Canaries. Calving and mating are known to occur there, as well as in the Caribbean and Mediterranean.

Have been no systematic surveys for sperm whales in British and Irish waters (Fig. 12.11). Some areas of predictable abundance identified, but to some extent reflect patchy distribution of survey effort. Generally, only males come as far N as British Isles; virtually all sightings come from deep waters off continental shelf. Waters around Rockall, to N of Outer Hebrides, N and W of Shetland in Faroe-Shetland Channel, and in Bay of Biscay all have relatively high densities [282, 346, 350, 360, 941, 973, 1135, 1216]. Formerly, sightings off British Isles were almost exclusively of larger males, singly or in small groups; more recently, more records of smaller individuals in larger groups noted, including mass strandings of immature males [350, 360].

Often stray into North Sea when travelling S; causes of such 'navigational errors' still unknown; often become disorientated and eventually stranded, thought to be due to poor navigation abilities in shallow water and lack of food: the North Sea has been called a 'sperm whale trap'. Strandings may concern single animals or groups of up to 16, though groups and hence strandings may become scattered in place and time. Most strandings in the North Sea occur November-February [569, 1100, 1158]; peaks recorded late 18th century and 1990s-early 21st century; poorly understood, but may partly be related to higher sea temperatures, possibly affecting the distribution of squid [928]. Number of strandings on British and Irish coasts increased markedly: 12 in 1913-1948, 31 in 1949–1986 and 53 in 1987–1994 [121, 350]. Unclear whether due to changes in whale distribution, or to increased mortality due to unknown causes. In recent years, have been several well-publicised occurrences of sperm whales (all mature or adolescent males) entrapped in enclosed waters: 2 groups in Scapa Flow (Orkney), 1 in Hebrides, and 1 in the Firth of Forth.

Sightings in British and Irish waters mainly July–December, but increasing evidence of small groups remaining at high latitudes into winter, when most coastal sightings and mass strandings take place [121, 346, 350, 360, 1100, 1158]. During Scottish and Irish whaling, early 20th century, most sperm whales caught June–August [367, 1148]. Some indication of southwards movement in late summer [360].

HABITAT

Mainly offshore either in mid ocean or over submarine canyons at edges of continental shelf or beyond; can occur close to coasts of volcanic and oceanic islands in waters >200 m (and usually 500–2000 m) depth. Concentrations occur in areas a few hundred km across, characterised by relatively high deep-water biomass resulting from increased primary productivity due to upwellings [566]. Occasionally stray into shallow waters; see above.

SOCIAL ORGANISATION AND BEHAVIOUR

Most social of the great whales. In high latitudes, typical group size is 1-2 but tight coordinated groups of 6-10 (occasionally more) may be encountered. Core social units are called 'mixed groups', believed to be matrilines, comprising around 12 adult females plus their calves, and immature male and female offspring [1229, 1232]. Sometimes, 2 or more such groups may travel together for a few days, forming a larger group of c.20–30. Typically, females remain to become longterm members of these family units, but young males leave as they reach puberty (from 14-15 years onwards), forming bachelor herds. Members of mixed groups stay together for extended periods (probably for life in the case of females); show communal care (baby-sitting) of young (which possibly extends to communal suckling). Mixed groups may number tens of animals, but are usually spread over several miles while still in contact, so rarely seen together at the surface. Groups of males too, may consist of widely scattered subgroups, which join and split up frequently.

Groupings of sperm whales also spaced out over the ocean at scales of up to *c*.700 km (320 nm), associated with the presence of high relief features [566]. As males get older, form smaller and smaller bachelor groups, and range to higher latitudes. Socially mature adult males associate briefly with matrilineal groups to breed, occasionally fighting with other males. Photo-ID studies (using mainly tail-fluke margins) and radio telemetry have helped understand movement patterns. Females have home ranges generally *c*.1000 km across whereas males roam more widely, and largely seem to forage independently.

Adults spend *c*.75% of their lives in making deep dives for feeding; this continues day and night. Typically spend 10–12 min at the surface (termed 'logging'), blowing strongly and regularly every 10–15 s and moving very slowly (1–4 km/h), before fluking-up to initiate a long deep dive. Dives typically last 25–50 min, exceptionally to 138 min [448, 449, 897, 1043, 1208]. Usually reach depths of 300–1000 m; dives of >2000 m observed [1210]; depths of 3195 m inferred from observation and stomach contents [258, 703]. Members of mixed groups come together at the surface *c*.once a day

forming tight socialising/resting aggregations of 6–30 whales. Individuals, particularly juveniles, may breach clear of the surface, or lobtail [1201].

Patterns of migration not well known. In temperate waters, females appear to show a poorly defined seasonal N–S migration; some mature males migrate from high latitudes to join female groups to breed. Recent acoustic surveys indicate that sperm whales are common off the British Isles in winter [234, 1135].

Vocalisations: Very vocal [448, 734, 1213], but makes only short, impulsive, broadband (c.0.1-30 kHz) click-type vocalisations. These can be very powerful – up to 223 dB re 1 μ Pa @ 1 m [804]. Long, regular click sequences, produced at rates of around 2/s during deep dives, are probably used for echolocation; stereotyped patterns of clicks (3 to c.20 clicks lasting 0.2-2 s), termed 'codas', heard from socialising female groups, may be more important for communication. Groups of females have distinctive coda repertoires, probably acquired culturally from within family units. Slow, ringing clicks or 'clangs' repeated every 6-8 s are produced almost entirely by large males; function unclear, may be to attract females or repel other males. Accelerating series of clicks, called 'creaks', are thought to represent foraging attempts towards potential prey. Typically quiet at the surface, except during periods of social activity.

FEEDING

Diet: Varied, dominated by medium-sized mesopelagic squid; males tend to take larger items than females, and more likely to eat demersal fish, from high latitudes [608, 988]. Most prey have mantle lengths of 20-100 cm; in N Atlantic, are mostly Onychoteuthidae and Ommastrephidae, although giant Architeuthis and bottom-living octopus also taken. In some areas (e.g. Iceland) deep-living fish, including rays, sharks, lantern fish, lump-suckers, red fish Sebastes and gadids, are the dominant prey [262, 747]. Crustaceans very occasionally eaten, including giant mysids and benthic crabs [608]. Stomach contents from recent European mass strandings often empty, but otherwise revealed squid Gonatus sp. the most important prey (likely ingested in N Atlantic); both deep-sea octopus and coastal species also frequent [1033]. Loligo forbesi and octopus also found in Scottish specimens, Histioteuthis bonnellii and Teuthowenia megalops in one of the Danish animals.

Sperm whales apparently dominate this deep ocean trophic level in terms of biomass removed, estimated globally at *c*.100 million t/year, and comparable with current annual catch by all human marine fisheries [1232].

BREEDING

Mating system poorly understood. For most of their lives, mature males and females live hundreds or thousands of miles apart. Mating takes place over an extended season (probably February–June in N Atlantic); believed that largest 'prime' males account for most matings, migrate to lower latitudes to achieve this, but not all mature males migrate to female areas each year. Tooth scars suggest fierce competitions take place between males. Males join mixed groups for short periods, when breeding presumably takes place. In N Atlantic, single young born mainly June-September, after 16–17 months gestation. Fetal sex ratio is c.1:1. Lactation extended, at least 19-42 months, but some young continue to take milk up to 13 years; late sucking apparently primarily for social reasons ('comfort' behaviour). Solid food generally first taken after 1 year. Sperm whales have one of the lowest breeding rates of any mammal, with calving intervals of 3-15 years (generally around 5 years, but varying with region and history of exploitation, and declining with age). Sexual maturity reached around 18-19 years by males, 7-12 years by female, but males generally do not play active role in breeding before their late 20s. Growth rates very slow, physical maturity not reached until around age 30 years (female) and 50 years (male). Breeding parameters reviewed in [130, 988].

POPULATION

Longevity estimated as 65–70 years, and annual adult mortality low at *c*.5–8% (slightly higher in males) [956, 988]. Once a common, ecologically dominant, animal in offshore waters. Numbers substantially reduced by whaling. In N Atlantic alone, over 20 000 animals have been taken since 1950. Numbers now recovering, though at an unknown rate. No reliable estimates for current N Atlantic or world populations; likely to be a few hundred thousand globally.

MORTALITY

Although killer whale and sharks are potential predators, and harassment by pilot whales has been observed, sperm whales are largely capable of driving them away. Females rapidly form a cluster either in 'marguerite' or 'wagon wheel' formation where members of group either place their heads together to form a circle or face their attackers in a tight group facing out, using their jaws for defence [1232]. Young calves remain protected in the centre, and adults may assist one another in defence.

PARASITES/COMMENSALS

Remarkably clear of external parasites. Cyamids

(notably *Neocyomus physeter*) usually occur. Remora frequently attach to calves and juveniles. 24 species of parasitic helminths reported [988], though air-sinus flukes *Nasitrema*, lungworms Pseudaliidae and kidney worms *Crassicauda* surprisingly absent. Cestodes include *Phyllobothrium*, *Monorygma*, and *Tetrabothrius*; nematodes include *Anisakis simplex* and *A. physeteris*; and acanthocephalans include *Bolbosoma* and *Corynosoma*.

RELATIONS WITH HUMANS

Since early 18th century, sperm whales have been especially valuable to whaling industry for waxy spermaceti (used originally for lamps and candles, later as a lubricant in engineering and textile industries), blubber, meat for fertiliser, and ambergris (an intestinal deposit highly valued as a fixative in cosmetic industry). Sperm whale populations, including those W of GB, were the target of devastating worldwide, open-boat whaling by 'Yankee' whalers in the 18th-19th centuries. Later, after populations of most baleen whale species had become depleted, sperm whales formed main target of modern whaling industry. In 1903–1929, Scottish whale fishery took 19 sperm whales off Shetland, and 76 off Outer Hebrides; 1 taken off Hebrides in 1950–1951 [181, 1148]. Off Ireland, 48 taken 1908-1914, and a further 15 1920–1922 [367]. Most catches occurred in deep waters, just off the edge of the continental shelf. Recent whaling for this species in N Atlantic occurred around Iceland, Spain, Madeira and Azores. The last catches were made in 1987.

Sperm whales are known to interact with some fisheries, including long lines and deep water trawls; in Mediterranean, young sperm whales sometimes caught in drift nets or set nets, and may be victims of ship strikes, particularly fast ferries, in areas such as the Canaries and W Mediterranean. Some killed by ingesting plastic. Contaminant levels usually somewhat higher than in baleen whales. Relatively high cadmium levels probably natural [534].

Nowadays, sperm whales are the mainstay of 2 commercial whale-watching operations in the NE Atlantic. Large males can be observed off Lofoten I., and mixed groups in Azores, Madeira and Canaries. Legally protected in European, British and Irish waters (Table 12.1).

LITERATURE

Most detailed treatment is [1232], which updates and expands upon [988]; popular introduction [449]; succinct overview [1231].

PRINCIPAL AUTHORS J.C.D. Gordon & P.G.H. Evans

GENUS Kogia

Contains 2 closely related species, pygmy sperm whale *K. breviceps* and dwarf sperm whale *K. sima*. Are among the least known cetaceans and were only recently separated [482]. Only pygmy sperm whale has been recorded from British and Irish waters.

Pygmy sperm whale Kogia breviceps

Physeter breviceps Blainville, 1838; S Africa. *Caisealóid beag* (Irish Gaelic).

RECOGNITION

Both *Kogia* spp. have robust bodies. Surface slowly, with indistinct blow. May lie still at surface, showing back and dorsal fin. *Kogia* sp. difficult to tell apart at sea. Both have falcate dorsal fins but that of pygmy sperm whale proportionally smaller: typically 5–9% of snout–fin length (9–16% in dwarf sperm whale) [745]. May be confused with blunt-headed dolphins of similar size; distinguished by slower movements and square head (Plate 16). Noticeably smaller than similar-looking beaked whales. Usually has crescent-shaped, light marking on side of head between eye and flippers ('false gill'), giving head a shark-like appearance.

Skull resembles miniature sperm whale. Blowhole slightly left of midline, placed further back in pygmy than dwarf sperm whale; tip of snout to blowhole is 10.5–13% of body length (in dwarf sperm whale, <10% of body length). Lower jaw narrow, underslung, ends well behind the tip of the snout, carries 10–16 pairs of sharp pointed teeth; no upper teeth (dwarf sperm whale sometimes has 1–3 pairs of teeth in upper jaw). No reported sexual dimorphism.

DESCRIPTION

Conical head, 1/6 of body length (cf. 1/3 in sperm whale), which becomes squarer with age. No beak. Blowhole on top of head, but right naris passes through a valve structure ('museau de singe') unique to Physeteridae, thought to be used for sound production. Oil-filled spermaceti organ in *Kogia* is small, lies above skull behind a large melon [203]. Short, ill-defined grooves in throat region. Body dark blue-grey on back, outer margins of flippers and upper surface of tail flukes, lightening to pale grey on flanks and dull white belly (sometimes with pinkish tinge). Skin may have wrinkled appearance. Flippers relatively long (up to 14% of body length), wide at the base tapering to rounded point. Low, slightly re-curved dorsal fin placed just behind centre of back. Tail with concave trailing edge, distinct median notch. Low and inconspicuous blow during slow sluggish roll.

Unlike sperm whale, no obvious sexual dimorphism. Skull of both Kogia spp. has an unusually short rostrum (the shortest among living cetaceans), and marked asymmetry with no independent jugal, a well-developed facial depression, and a pronounced sagittal septum extending from the narial aperture to the vertex. In pygmy sperm whale, this is broad near its apex and slopes gradually into cranial fossae on each side (dwarf sperm whale has a narrow steep-sided septum, often pinched posteriorly) [203, 1016]. Cranial fossae are elongated anterioposteriorly, posterior walls slope gradually from the dorsal rim of the skull (in dwarf sperm whale, dorsal rim of each fossa is steep, giving a cupped appearance to the skull).

RELATIONSHIPS

Dwarf sperm whale *K. sima* is closely related, only recently distinguished as a separate species; tends to inhabit warmer waters [203], in E North Atlantic, recorded from Senegal [203], Spain [1172], and France [283, 331], as well as W Mediterranean [78]; might yet occur off British Isles.

MEASUREMENTS

Length: newborn c.1.2 m; at sexual maturity c.2.3-2.7 m (both sexes); adult maximum c.3.30 m (both sexes) [203, 937]. Typical weight 300–400 kg, although 450 kg male reported from E Canada [766].

VARIATION

No information.

DISTRIBUTION

Poorly known; apparently worldwide in tropical, subtropical and temperate seas of both hemispheres. Rarely sighted, most information from strandings, mostly on coasts of N America. Records in N Atlantic range from equatorial waters N to Nova Scotia in W and British Isles in E.

On Atlantic coasts of British Isles, 12 strandings: singles in Co. Clare, in April 1966; Co. Galway, October 1985; Glamorgan, October 1980; Devon, October 1993 and January 1997; a live stranding in Pembrokeshire, October 1997; singles in Co. Mayo, sometime in 1998 and in July 1999; an adult and calf, live stranded in Loch Ryan, Wigtownshire, October 1999; singles in Co. Galway in June 2000; Devon, January 2002; and Co. Kerry, July 2002 [120, 360, 408, 1040, 1073]. Also strandings from Netherlands [883], Atlantic coasts of France [330, 333], Spain [853], Portugal [978, 1060, 1061], and the Azores [759, 1143]. Also 3 sightings reported from waters around British Isles: 1 in North Sea off NE England, August 1979; 2 in deep waters off NW Ireland, on successive days in June 1982 [346, 360].

HISTORY

No fossils attributable to this species, but Kogiinae is represented in the Pliocene [53]; a few, incomplete, fossils listed in [828].

HABITAT

Occurs in deep waters; dietary analysis indicates feeding in deep zone of continental shelf and slope waters [938, 1040].

SOCIAL ORGANISATION AND BEHAVIOUR

Poorly known. Apparently not gregarious, observations mainly of single individuals or small groups of 3–4, rarely up to 6 animals [937]. Slight sexual size dimorphism, small group size and small relative testis size all suggest a promiscuous mating system [937]. Relatively easy to approach, although it rarely approaches vessels [607, 787]. Occasionally breaches, but more usually lies apparently motionless on the surface. A relatively slow swimmer, perhaps *c*.5–6 km/h, although capable of much more rapid bursts of speed [814].

Vocalisations: Not studied in detail; echolocation clicks recorded at 60–200 kHz (dominant frequency 120 kHz) [204, 1028]. Possible sound production mechanisms suggested in [260].

FEEDING

Diet: Predominantly mesopelagic squid, such as *Histioteuthis, Chiroteuthis,* and *Lycoteuthis,* also fish and crustacea [759, 766, 938, 1040]. Females with calves take more inshore species whereas adult males consume cephalopods that inhabit continental shelf edge and slope [938].

BREEDING

Breeding season unknown in N Atlantic. Off S Africa, conceptions occur April–September, with prolonged calving season March–August [937]. Gestation period thought to be *c*.11 months [787, 937]. Age at sexual maturity estimated at *c*.4 years (both sexes), with ovulation in females occurring every *c*.1.5 years (17.7 months, assuming 1 dentinal growth layer group = 1 year) [937]. 24% of all mature animals examined along coast of S Africa found to be simultaneously pregnant and lactating, indicating a postpartum oestrus [937]. Lactation thought to last *c*.12 months [937]. Lifespan unknown.

POPULATION

No estimates for population size or status, nor on sex ratio, age structure or mortality rates.

MORTALITY

A few reports of evidence of attacks by killer whales and sharks, although the species of shark was not identified [1040]; false killer whale also a possible predator.

PARASITES AND PATHOGENS

Cyamid whale lice have been reported attached to infected tissue from a wound on the flanks of an individual [206]; nematodes have been found in abundance in the forestomach, and trematodes encysted in the blubber, particularly ventrally and in anal region [203, 288, 828]. Heart failure and pneumonia have each been noted in stranded animals, although their role in mortality is rarely known [166, 203, 870].

RELATIONS WITH HUMANS

The status of the species is unknown but there are reports of mortality caused by a variety of human activities. Occasionally in various harpoon fisheries, e.g. E Caribbean, Indonesia, Japan [203]. Found in fish markets in Sri Lanka [677], estimated >80/year die there in fishing gear [679]. Fisheries-related mortality also reported Caribbean coast of Colombia, coastal Brazil; Japanese squid gillnets may take incidentally, N Pacific [882, 919]. Stranded animals frequently show evidence of collisions with vessels [766]; may move away from or dive to avoid aircraft or large vessels [818, 993]. Very little information on pollutant levels; high zinc levels (163 mg/kg wet weight) in 1 female, Argentina, but generally low levels of other metals and organochlorines (DDT, PCBs) from this and 5 other individuals from SE USA, S Africa and Australia [622, 643, 673, 741]. Plastic bags in stomachs of some individuals may have prevented feeding, led to death [203, 1016, 1117].

Legally protected in European, British and Irish waters (Table 12.1).

LITERATURE

Most recent reviews [203, 765]; original biological data [1016]; genetic variation [237].

AUTHORS

R. Leaper & P.G.H. Evans

FAMILY ZIPHIIDAE (BEAKED WHALES)

A small family of 6 genera, 21 species [1245], of which 3 genera and 6 species occur in NE Atlantic. Characterised by obvious elongate beak, sharply demarcated from prominent melon, and most species have few or no teeth – none in most females, 1–2 pairs of lower tusks in males (only the southern *Tasmacetus* has numerous teeth, like other odontocetes). Mostly occur in deep water, specialise in eating squid. Occupy position in Odontoceti above Physeteridae, but basal to all others.

GENUS Hyperoodon

A genus of 2 species, the southern *H. planifrons* and northern *H. ampullatus*. Largest ziphiid, distinguished by enlarged, bulbous head. Males have a single pair of lower tusks at the tip of the jaws (as also in *Ziphius*, some *Mesoplodon*) (Fig. 12.12).

Northern bottlenose whale Hyperoodon ampullatus

Balaena ampullatus Forster, 1770; Maldon, Essex, England.

Balaena rostrata Muller, 1776.

Delphinus butskopf Bonnaterre, 1789; R. Thames.

Hyperoodon butskopf Lacépède, 1804; near London. *Hyperoodon bidens* Fleming, 1828; Essex.

Hyperoodon latifrons Gray, 1846; Orkney (based on different skull morphology of males).


Bottle-nosed whale or bottlenose whale, latter favoured [551]; *miol bolgshrónach* (Irish Gaelic).

RECOGNITION

Large bulbous head (particularly in male) and short bottle-nosed beak. Usually 1 pair of teeth in lower jaw (of male, rarely visible on live animals), no teeth visible in mouth of female. Solid bony maxillary crests on sides of skull becoming larger and heavier with age, especially in males.

DESCRIPTION

Largest of British beaked whales, distinguished from other ziphiids by large bulbous forehead and distinct short dolphin-like beak (Plate 14). Older males have single pair of conical teeth (up to 41 mm long), erupting at tip of lower jaw; in females, these rarely appear through gum. 2nd pair sometimes buried in gums behind 1st; minute vestigial teeth may be embedded in gums of upper and lower jaws. Pair of V-shaped throat grooves. Coloration very variable, from chocolate brown to yellowish-brown above, caused by diatom coating on skin; lighter on flanks and belly, with irregular patches or blotches; male forehead becomes lighter with age [145, 458]. Plate 14: Cetaceans



A Minke whale Balaenoptera acutorostrata
 B Northern bottlenose whale Hyperoodon ampullatus
 C Killer whale Orcinus orca
 D Cuvier's beaked whale Ziphius cavirostris
 E Long-finned pilot whale Globicephala melas

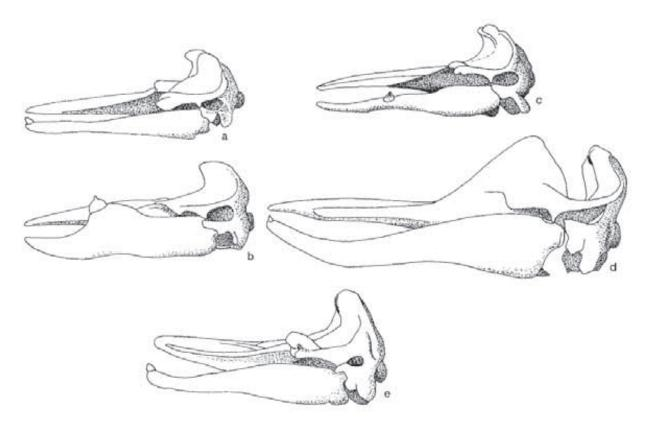


Fig. 12.12 Skulls of male ziphiids, to show position of tusks (a) True's; (b) Blainville's; (c) Sowerby's; (d) Bottlenose; (e) Cuvier's (*drawn to scale by D.W. Yalden, after [1212]*).

Newborn calves grey, with dark eye-patches and light-coloured head. Long, fairly robust, cylindrical body. Single crescent-shaped blowhole in depression behind forehead giving single low (<2 m) bushy blow, slightly forward-pointing. Short tapering flippers, can fold into underlying indentation in body. Falcate dorsal fin of moderate height (30 cm), 2/3 along back. Broad, un-notched tail flukes with concave trailing edge. At sea, usually seen in groups of 1–4, sometimes up to 14. Dives generally 30–40 min, max. 70 min [536]. May be confused with Cuvier's or Sowerby's beaked whales, minke whale, or sperm whale. Main distinguishing feature is shape of head.

RELATIONSHIPS

Anti-tropical distribution of northern and southern bottlenose whales prevents interbreeding; relationships to other ziphiids unresolved [763]. Supposed equatorial Indo-Pacific bottlenose whales [935] confirmed as Longman's beaked whales *Indopacetus pacificus* [289].

MEASUREMENTS

Dimorphic, males larger than females. Length: newborn *c*.3.4 m; at sexual maturity *c*.6.9 m (female), *c*.7.5 m (male); adult 7.0–8.5 m (female), 8.0–9.5 m (male). Weight *c*.6–8 t.

DISTRIBUTION

Temperate and Arctic N Atlantic, from ice-edge to Azores, particularly in deep waters. Main regions of concentration, identified from former whaling activities, appear to be W of Norway, W of Spitsbergen, N of Iceland, Davis Strait off Labrador, off Faroes and in the Gully off E Canada [968]. Majority of sightings and strandings off British coasts, July-September [352, 360, 407]. Strandings recorded on all coasts of GB and Ireland [404, 406–408, 485, 1073]. One immature female famously swam up R. Thames, London, 19-21 January 2006. In adjacent waters, sighted primarily in waters >1000 m depth, such as Faroe-Shetland Channel, Rockall Trough, and S Bay of Biscay [340, 346, 360, 973, 1194, 1215, 1236] (Fig. 12.13).

Increased stranding frequency in British waters in late summer–autumn cited as evidence of S migration from polar regions [407, 872], reported most commonly between Iceland and Jan Mayen late April–early June, then off Scotland June–July [145, 1148] However, alternative explanations equally plausible, and S migration hypothesis contradicted by sightings also off Azores during summer [264]; stomach contents of one off Faroes, August, suggested that had recently been much further S [261]. Genetic studies also show little link between populations that might be caused by seasonal migration [290].

HISTORY

Commercial whaling of bottlenose whales began in 1850 by Scottish whalers [776]. Commercial fishery ceased in 1973, when GB banned import of whale meat for pet food [968]. See Relations with humans, below.

HABITAT

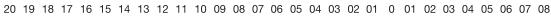
Primarily found in waters >500 m [110, 111, 540, 973, 1194]. Perhaps associated with submarine canyons [540, 1246], possibly due to influx of squid or other food [539].

SOCIAL ORGANISATION AND BEHAVIOUR

British populations little known; most information

from 10-year study in the Gully, E Canada. Groups may contain any mix of age and sex classes. Juvenile whales (from newborn to 3 years old) seen with different escorts, although mostly associated with presumed mother. Most associations between individuals appear to be brief, but males sometimes form bonds that last for years [459]. Aggressive behaviour rare, although conflict between mature males observed [456].

Often curious, will approach vessels. Also show caring behaviour, will remain beside wounded companions, making them particularly vulnerable to hunting. Dive deeply, to at least 1450 m, for up to 70 min [536]. After a long dive, remain at the surface for >10 min, blowing regularly, but may remain at surface for hours at a time. Rarely show tail flukes at onset of dive. Rarely exhibit percussive behaviour; lobtailing seen more often than breaching.



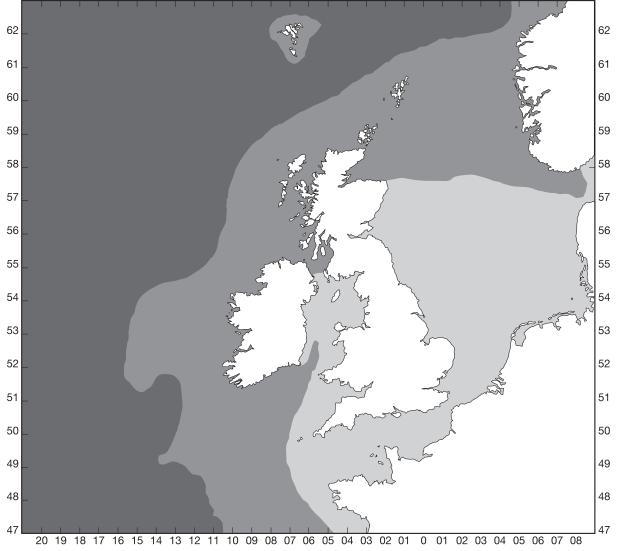


Fig. 12.13 Northern bottlenose whale Hyperoodon ampullatus: distribution around British Isles.



Fig. 12.14 Northern bottlenose whale, adult female and calf (photo S. Hooker).

Vocalisations: Includes high-frequency (24 kHz) echolocation clicks [537]. Whistles (3–16 kHz) and chirps (3–16 kHz) lasting 115–850 ms recorded from one encounter [1248], but nearby pilot whales may have confounded this, since not found in a more detailed study [537].

FEEDING

Diet: Mainly adult squid *Gonatus*, off British Isles likely to be *G. fabricii* [261, 538, 693, 1034]. Other squid and fish (including herring *Clupea harengus* and redfish *Sebastes* sp.) occasionally eaten [111].

Feeding methods: Appears to forage largely at or near sea floor [536].

BREEDING

Mating system unknown, though possibly some male territoriality [540]. Young born late spring–summer; gestation period >12 months [110]. Lactation period uncertain, at least 1 year, calving interval at least 2–3 years (Fig. 12.14). Sexual maturity reached at 7–11 years in male, *c*.11 years in female [239].

POPULATION

No detailed population estimates for N Atlantic; IWC N Atlantic sightings surveys (NASS), 1987 and 1989, suggested *c*.40 000 [829, 1178]. Still locally abundant [466, 968]. Former N Atlantic stock poorly estimated, but surely heavily depleted by whaling. Sex ratio likely to be 1:1. Longevity at least 37 years [239], probably much more.

MORTALITY

Causes of mortality little known; killer whales and sharks likely predators, especially of young animals. Norwegian whalers observed attacks by killer whales on a free-swimming animal, as well as 2 harpooned animals [590, 591].

PARASITES AND PATHOGENS

Include lice and barnacles [461, 872] and several species of endoparasites mainly from the digestive system [288, 302].

RELATIONS WITH HUMANS

Previously hunted for oil and animal food. Scottish and Norwegian whalers took in total 60 000 throughout N Atlantic, 1850–1920 [535]. Since 1920, yearly catches, primarily by Norwegian whalers, much reduced and total of *c*.5900 taken [776]. Small numbers taken off Scotland early in 1900s, though preference given to larger rorquals. In 1908–1927, 26 captured around Shetland and 1 in Outer Hebrides [1148]. Most catches in deep waters off edge of continental shelf.

As yet no attempt at commercial whale-

watching, due to offshore nature of distribution.

Contaminant load investigated for one stranded specimen in North Sea; PCB and DDT levels similar to other local cetaceans [541], relatively high levels of cadmium in liver [486]. Oil and gas development off Hebrides and in N North Sea may present acoustic and contaminant threats; like other beaked whales, *Hyperoodon* may be susceptible to trauma induced by midfrequency active sonar and other loud sound sources [281, 757]. Ship collisions implicated in some strandings [120].

Legally protected in European, British and Irish waters (Table 12.1). Designated as 'Lower Risk (conservation dependent)' [971], and 'completely protected' under management procedures of IWC.

LITERATURE

Review of species [776]; summary for genus [455]; review of past exploitation and current conservation status, N Atlantic [968].

AUTHORS

S.K. Hooker, S. Gowans & P.G.H. Evans

GENUS Ziphius

A monospecific genus, a large whale with a single pair of tusks at the tip of the lower jaws (as also in *Hyperoodon*), head much less bulbous, skull without the huge maxillary 'wings'. (Fig. 12.12). Short beak when compared to *Mesoplodon*, leading to alternative name, goose-beaked whale.

Cuvier's beaked whale Ziphius cavirostris

Ziphius cavirostris G. Cuvier, 1823; mouth of the Rhône, France.

Cuvier's whale, goose-beaked whale; *miol mór le gob gé* (Irish Gaelic).

RECOGNITION

Is 2nd-largest beaked whale in European waters, with the typical ziphiid pattern (small fin located in the middle 1/3 of the back), and often pale body. In addition, it has a sloping (or slightly bulbous) forehead with short, indistinct beak and upcurved mouth line. This not easy to distinguish, can be confused with *Mesoplodon* because both tend to break the surface beak-first, making it look longer. Often pale head and anterior back (entire back sometimes white in older animals); body often scarred (Plate 14), and sometimes covered with patches of yellow diatoms. One pair of small conical teeth at tip of lower jaw in males.

DESCRIPTION

Long stout body with small head; concave or slightly S-shaped mouth line (likened to goose beak) (Fig. 12.15). Beak generally shorter than in other ziphiids, mostly ill-defined, with slightly protruding lower jaw. Single pair of conical teeth (up to *c*.60 mm long and *c*.35 mm in diameter) at tip of lower jaw, erupting only in adult males and then protruding forward from mouth. 2nd pair of teeth or tiny rudimentary teeth sometimes present [165]. Converging pair of throat grooves. Coloration variable; most commonly brownish grey but sometimes blue-grey; paler grey or even white head and (anterior) back (particularly in older males); often has linear pale scars on back and sides and cream or white oval blotches on



Fig. 12.15 Cuvier's beaked whale. Note pale body and distinctive sgape of head. (photo N. Aguilar).

sides and posterior abdomen. Sometimes yellow diatoms in patches over body. Distance from snout to blowhole less than in *Hyperoodon*, forehead far less bulbous. Low, inconspicuous blow that can be heard at a distance in calm weather. Small, narrow flippers with pointed tip, located low down on flanks, fitting in a depression of the body. Dorsal fin varying from small, triangular to relatively tall (up to 38 cm), sickle-shaped, situated about 2/3 along back. Somewhat concave tail flukes, like other beaked whales, normally lacking distinct median notch.

Skull relatively short and broad, with welldeveloped cranial vertex and enlarged, asymmetrical nasal bones overhanging the bony nares (Fig. 12.12). No bony maxillary crests on rostrum, but (in adult males) a densely ossified mesorostral canal and a characteristic prenarial basin.

RELATIONSHIPS

No congeners, relationships to other ziphiids unresolved [763, 962].

MEASUREMENTS

Length: newborn *c*.2.7 m; at sexual maturity c.5.8 m (female), *c*.5.5 m (male); max. recorded length 7.0 m (both sexes). Weight up to *c*.3 t.

VARIATION

No information on geographical variation or genetic polymorphisms.

DISTRIBUTION

Most widespread of beaked whales, probably worldwide in warm and warm–temperate seas. Like other beaked whales, appears to favour deeper waters, occurring off continental shelf edges. Apparently prefers warmer waters, rarely recorded as far N as British Isles (1 record from Iceland). Further S, is the most common ziphiid off the Iberian peninsula, in the Bay of Biscay, and the only species occurring regularly in the Mediterranean. Seen year-round in the Canaries.

Around British Isles, only 6 well-documented sightings: singles in the N North Sea, E of Orkney, August 1980; off Co. Cork, S Ireland, August 1984; SW of Mizen Head, Co. Cork, July 1987; 2– 3 individuals with a mixed pod of long-finned pilot whales and bottlenose dolphins off NW Ireland, August 1987; 3 off Skye, September 1988; and 2 off Co. Cork, June 1998 [340, 346, 360]. By contrast, at least 12 sightings 1995– 1998, (total of 36 individuals) from ferry surveys in Bay of Biscay (S of 46° N), 75% in February– May [1237].

On coasts of British Isles, 65 strandings in 1913–2005, of which 41 since 1963 [120, 360, 408, 1073, 1022, 1074]. All but 2 of these from the

Atlantic seaboard – SW England, S and W Ireland, W Scotland and the N Isles. Almost 50% occurred January–March. Only 6 well-documented records from the North Sea – 2 strandings on Swedish W coast, April 1867 and August 1872; 1 stranded, Scheldt Estuary, Netherlands, July 1914; 1 near Wells, Norfolk, August 1989; another at Walcott near Happisburgh, Norfolk; and 1 near Dunkerque, France in March 1980 [360, 1192].

HISTORY

Frequent fossil remains of the early ziphiid, *Choroeziphius*, found in the Tertiary North Sea area, but supposed fossil ziphiid *Ziphius* (*Dolichodon*) *geelongensis*, early Pliocene, Australia, is erroneous [397].

HABITAT

Mainly found in deep waters, possibly favouring continental or island slopes at depths of 500–3000 m. Sightings from Greece along shelf slope in waters 650–1000 m deep [943, 944]; in NW Mediterranean, most sightings from depths of 750–2000 m [815].

SOCIAL ORGANISATION AND BEHAVIOUR

Not often seen; most sightings are singletons or small groups of 2–12 (occasionally up to 25) [403, 517, 678, 685, 815]. Mean group size, NW Mediterranean, 2.3; larger groups partially segregated by age and sex [815]. Social organisation unknown; extensive scarring on dorsal surface and flanks of males, presumed due to intraspecific aggression [806].

Vocalisations: D-tag studies reveal main vocalizations to be echolocation clicks and buzzes [582]. Usual clicks are FM, have a characteristic upward sweep shape, with most energy at 30-50 kHz [1265]. Mostly restricted to deep, long foraging dives, up to 85 min and to depths of 1990 m; average foraging dives 58 min, to 1070 m [1167]. Echolocation used in the deepest part of the dives, normally >500 m; vocal phase averages 33 min [582, 1167]. Foraging dives are usually interspersed by series of shorter (mean 15 min) and shallower (mean 250 m) dives with no vocal activity. Function of these intermediate dives still unknown; may relate to processing lactic acid produced during long foraging dives [1167]. Average duration of surfacing intervals 2 min; occasionally may stay on surface for long periods and before foraging dives usually surfaces for 4-5 min. Rarely breaches, but often shows head when surfacing, presumably after a deep dive.

FEEDING

Diet: Mainly a great variety of squid; particularly

Histioteuthis reversa and H. bonnellii, also Gonatus spp., Todarodes sagittatus, Ancistoteuthis lichtensteini, Heteroteuthis dispar, Chiroteuthis veranyi, Octopoteuthis sicula, Ommastrephes bartramii, and members of the families Brachioteuthidae, Cranchiidae, Lycoteuthidae, Onychoteuthidae, and Pholidoteuthidae; sometimes crustaceans and fish, including Gadiformes such as Antimora sp. and blue whiting Micromesistius poutassou, but the latter may not be primary prey [137, 221, 259, 304, 374, 378, 400, 685, 806, 850, 880, 939, 1035, 1017, 1157, 1197].

Feeding methods: During the vocal phase of each foraging dive, performs *c*.30 buzzes that are interpreted as prey capture attempts [582, 1167]. Average of 12 foraging dives/24 h performed during day and night.

BREEDING

Little information. Possibly protracted breeding season. No seasonal pattern found [517]. Length of largest reported fetus 267 cm; shortest calf 269 cm [774]. No information on gestation or lactation periods.

POPULATION

No population estimates. Longevity >36 years for males and *c*.30 years for females, assuming that 1 dentinal growth layer group in teeth = 1 year [1017].

Photo-ID studies suggest territorial fidelity to certain areas (Hawaii, Canaries); also observed off Bahamas, although individuals identified there not re-sighted since mass mortality in 2000, related to the use of mid-frequency military sonar [252].

MORTALITY

Killer whale observed feeding on a fresh carcass, Mediterranean [860]; oval scars, thought to be due to cookie-cutter shark *Isistius brasiliensis*, found on skin of many specimens from the Canaries [806].

PARASITES AND PATHOGENS

Commensals include barnacles *Xenobalanus* from the flukes and dorsal fin [96, 168, 806] and *Conchoderma* on erupted apical teeth [398, 435, 787]; parasitic copepods *Pennella* found in blubber of flanks [806]. Nematodes *Anisakis* [398, 618, 806, 889] and *Crassicauda* [302, 806], and cestodes *Phyllobothrium* encysted in the blubber [620, 806, 1157] recorded.

RELATIONS WITH HUMANS

Occasionally taken in fisheries for small cetaceans off Japan [850, 880] and E Caribbean [200, 205, 311]. Incidentally caught in many types of fisheries [311, 555].

Few specimens analysed for pollutants. A mature male, stranded New Zealand, had low levels of pesticides and mercury [398]. 4 mature animals, stranded Bermuda, contained moderate levels of PCBs and pesticides [638]. Single animals in S Adriatic (Italy) and W Mediterranean (Corsica) had relatively high levels of total mercury in the liver and cadmium in the kidney [411, 1129]. In 10 *Ziphius* stranded in Kyparissiakos Gulf (SE Ionian Sea, Greece) in May 1996, DDT 11.2–35.1 μ g/g wet wt (mean value 20.9 μ g/g), PCBs (sum of 13 congeners) 3.0–12.4 μ g/g wet wt (mean value 7.5 μ g/g) [495].

Military sonar in mid-frequency range (1–10 kHz) shown to cause mass strandings of ziphiids, particularly Cuvier's beaked whale [355, 369, 402, 403, 757].

Legally protected in European, British and Irish waters (Table 12.1).

LITERATURE

General review [517]; European information well reviewed in [1000].

AUTHORS

P.G.H. Evans, C. Smeenk & K. Van Waerebeek

GENUS Mesoplodon

A genus of c.14 poorly known species, found in deeper waters of all oceans, but mostly known from occasional strandings: many known from only a handful of specimens. All morphologically rather similar. Differ from other ziphiids in more slender (less bulbous) head and smaller size. A single pair of teeth in the lower jaws, erupting from the gum only in mature males, their shape and position diagnostic for the species; may be near the tip or up to 1/2 way back, flattened or recurved (Fig. 12.12). Believed to take mesopelagic squid and fish [775], thought to employ a sucking action when feeding; have pleated throats [520]. Phylogenetic relationships within family unresolved [763, 942].

Sowerby's beaked whale Mesoplodon bidens

Physeter bidens Sowerby, 1804; Moray, Scotland. Sowerby's whale, North Sea beaked whale; *miol mór gobach an tuaisceart* (Irish Gaelic).

RECOGNITION

Rarely seen at sea, difficult to distinguish from other *Mesoplodon*, but usually dark brown or grey uniform coloration on back. Shares their prominent forehead bulge, sickle-shaped dorsal fin almost 2/3 along back, and inconspicuous blow. Diagnostic features are long, slender beak and




Fig. 12.16 Sowerby's beaked whale, showing narrow elongate beak characteristic of *Mesoplodon*, posteriorly placed tusks of this species (*photo J. Benney*).

moderately arched lower jaw, with 1 pair of laterally compressed triangular teeth (only visible in adult male) placed slightly behind midpoint of gape (Fig. 12.16).

DESCRIPTION

Long, slender, spindle-shaped body, small head with bulge in front of crescent-shaped blowhole and welldefined slender beak, pair of deep grooves forming V-shape below (Plate 15). Relatively small flippers, 1/7–1/9 body length, often tucked into flipper pockets. Dorsal fin triangular or slightly sickleshaped, almost 2/3 along back. Un-notched tail flukes have trailing edge slightly concave. Dark grey coloration, paler on belly, with light spots and, especially in adult males, single linear scars scattered over back and flanks. Young animals have lighter bellies and fewer spots. Pair of teeth extruding outside of mouth in adult males, set on rising curve of lower jawline slightly behind midpoint of gape; project backwards, then slightly forwards at tip, up to 3 cm exposed above gum. In females and young, are smaller, concealed beneath gum.

Premaxillae project anteriorly to nasals at vertex of skull, when viewed from above, rostrum slender, not dorsoventrally deepened. Teeth located at posterior limit of mandibular symphysis: no other N Atlantic beaked whale species has tooth sockets overlapping posterior limit of symphysis (Fig. 12.12).

RELATIONSHIPS

One of 5 species of *Mesoplodon* in N Atlantic; relationships unresolved [962].

MEASUREMENTS

Length: newborn *c*.2.4 m; adult *c*.4.5–5 m. Weight: a 2.7-m calf weighed 185 kg; adult estimated *c*.1000–1400 kg [328].

VARIATION

No information on geographical variation, intrapopulation differences or genetic polymorphisms.

HISTORY

No archaeological or fossil material known, but fragments of *Mesoplodon*-like animals found in Red Crag and Suffolk Crag in E England (Upper Miocene) and from the phosphate beds of N and S Carolina [775].

DISTRIBUTION

Known only from the temperate N Atlantic, mainly in European waters; distribution presumably centred on deep waters of mid and E North Atlantic, mostly N of other *Mesoplodon* species [360, 728, 973]. Although many stranded in North Sea, most probably a consequence of passive drift of carcasses. In N European waters, confirmed sightings S of Iceland, in the Norwegian Sea, W of Norway, around the Faroes, N and W of British Isles, in the Channel Approaches and Bay of Biscay [140, 223, 346, 360, 695, 762, 1215, 1236]. Further S and W, recorded from Madeira [1260] and the Azores [979, 1088].

Although rarely seen (or at least specifically identified), have been *c*.80 strandings around British Isles, 1913–2007, with 55 of these since 1963 [120, 360, 408, 974, 1073, 1074]. Occurred mainly in N Isles, N & W Scotland and along the E coast of GB, but also from English Channel, W Ireland, and other European coasts of North Sea. Occurred in all months but mostly July–November.

HABITAT

Although most strandings from North Sea, bycatches on shelf edge of NW Atlantic and distribution of sightings suggest that, like other beaked whales, mostly inhabits deep ocean basins and trenches with depths of 700 m or more.

SOCIAL ORGANISATION AND BEHAVIOUR

Very poorly known. Strandings generally of single individuals or mothers with calves; once, 3 juveniles [974]. Most sightings either singles or pairs, but with groups of 4–10 recorded [346, 353, 360, 678, 696, 1236].

Intraspecific combat between adult males inferred from development of teeth and higher incidence of scarring, as for Blainville's beaked whale [730, 731].

Fast swimmer, often at surface, and clearly mainly pelagic. Echolocating sound pulses recorded from young animals kept in a dolphinarium for a few hours. One stranded alive was reported as lowing like a cow.

FEEDING

Diet: Very poorly known, but believed to favour mesopelagic squid (e.g. members of family Ommastrephidae). Small numbers of otoliths from fish (Gadidae, Merlucciidae and Ammodytidae) found in stomachs of 3 stranded on E coast of Scotland, 1992–1996 [1030].

BREEDING

Virtually unknown. Mating and birth possibly occur in late winter and spring [678]. No data on gestation or lactation periods, or calving interval.

POPULATION

No population estimates; like other *Mesoplodon*, pelagic distribution and difficulty of observing and identification at sea mean the species may be more common than the few records suggest. No information on age structure or mortality rates. **MORTALITY**

No information; killer whale and false killer whale potential predators (cf. [775]).

PARASITES AND PATHOGENS

Little information. Gooseneck barnacles *Conchoderma* found attached to teeth of males stranded on Scottish coasts [974, 1165]. Cestode *Tetrabothrius* sp. found in one stranded on English coast [442].

RELATIONS WITH HUMANS

Formerly hunted off Newfoundland [1065]. Occasionally captured accidentally in fishing gear such as gillnets [775, 792, 1050]. 12 mesoplodonts of unknown species (but probably this one) recorded as bycatches in one year in swordfish gillnet fishery along shelf edge of E USA [1219].

Oil and gas exploration W of British Isles (along Atlantic Frontier) may pose a threat [349, 352], although military sonar in mid-frequency range (1–10 kHz) likely to be more important (cf. Cuvier's whale) [355]. One washed up, Belgium, was a victim of a ship strike [632].

Legally protected in European, British and Irish waters (Table 12.1).

LITERATURE

Useful general review of *Mesoplodon* [775] but no comprehensive treatise on this species. Variation in the genus as a whole considered in [729].

AUTHORS

P.G.H. Evans, J.S. Herman & A.C. Kitchener

True's beaked whale Mesoplodon mirus

Mesoplodon mirum True, 1913; Beaufort Harbour, North Carolina, USA.

Miol mór gobach le clár-fiacla (Irish Gaelic).

RECOGNITION

Not yet identified with certainty at sea, because of the great difficulty in distinguishing it from other *Mesoplodon* species. Back slate grey, often with pale spots and linear scars, which may be in closely spaced pairs (Plate 15). Like others of genus, may have a prominent bulge on forehead, with sickleshaped dorsal fin, inconspicuous blow. Diagnostic feature is short but clearly defined beak sloping into slightly bulbous forehead, with single pair of teeth (exposed above gum only in adult male) at extreme tip of lower jaw.

DESCRIPTION

Long spindle-shaped body, more robust than Sowerby's and more similar to Cuvier's beaked whale. Small head with bulge in front of crescentshaped blowhole; short but pronounced beak, pair

of throat grooves forming V-shape below. Relatively small narrow flippers often tucked into flipper pockets and triangular or slightly sickleshaped dorsal fin situated almost 2/3 along back. Tail flukes have trailing edge slightly concave; usually no notch, but some show slight median notch. Coloration bluish-grey on back, lighter on belly, with light spots and, especially in adult males, linear scars which may be paired; pale patches may be present in anal and genital regions. Single pair of teeth, slightly compressed laterally $(25 \times 13 \text{ mm})$, oval in cross-section, directed forward and upward at extreme tip of lower jaw; exposed above gum and outside mouth in adult males (Fig. 12.12). In females and young, are smaller and concealed below gum.

Premaxillae project anteriorly to nasals at vertex of skull, when viewed from above; teeth slightly laterally compressed, ratio of anteroposterior to transverse breadth >1.66 (cf. rounded oval teeth in Cuvier's beaked whale, with which it can be confused).

RELATIONSHIPS

One of 5 *Mesoplodon* spp. recorded from N Atlantic; relationships unresolved [763, 942].

MEASUREMENTS

Length *c*.4.5–5.5 m; shortest reported calf 2.33 m. Weight *c*.800–1400 kg.

VARIATION

No information on geographical variation, intrapopulation differences or genetic polymorphisms.

DISTRIBUTION

Range very poorly known; may be widespread in deep waters of temperate Atlantic extending to SW Indian Ocean; records from E North America, NW Europe, NW Africa and S Africa [75, 728, 769, 776, 1015].

Of 10 strandings from Europe since 1899, 9 from W Ireland (Killadoon, Co. Mayo to Long Strand, Co. Cork) [51, 120, 360, 406, 483, 484, 1002, 1181]. This includes 2 specimens, one in University College Museum, Galway [51], thought to be from a stranding in Galway Bay around 1899, and another washed ashore in 1903/1904 on Aran Is., Co. Galway, in Galway Museum [52]. Variously identitified as Hector's beaked whale and Cuvier's beaked whale, reassessed as *M. mirus* [483, 484] (both omitted in [120]). No definite records from GB; supposed skull from S Uist, Outer Hebrides, 1931, proved to be *Ziphius* [404, 633, 768].

One other European record, France [104], although also reported from Canaries [1187]. Sightings thought to be of this species on the basis of uniform bluish grey coloration and short but prominent beak, October 1993, N of Canaries [1134]; July 1997, Bay of Biscay [1193]; and off Azores [1119].

Irish strandings occurred February–November, mostly June–July.

HISTORY

No archaeological or fossil material attributable to this species is known, but see *M. bidens* (cf. [775]).

HABITAT

Not known, but presumably deep ocean basins and trenches.

SOCIAL ORGANISATION AND BEHAVIOUR

No information. Putative sightings have been of singles or pairs. Intraspecific combat between adult males inferred from development of teeth and higher incidence of scarring, as for Blainville's beaked whale [731].

FEEDING

Diet: No data, believed to take mesopelagic squid and fish [775].

Feeding methods: Thought to employ suction when feeding [520].

BREEDING

No information.

POPULATION

No information; like other *Mesoplodon*, probably under-recorded, because of pelagic distribution and difficulties of observing and identifying it at sea.

MORTALITY

No information; killer whale or false killer whale potential predators (cf. [775]).

PARASITES AND PATHOGENS

A few parasitic copepods *Pennella* sp. found on flanks of 2 specimens, USA [775]. Unidentified trematodes found in liver and bile duct, and nematodes in stomach and intestine [775]. Male, stranded Co. Mayo, November 1987, had many commensal barnacles, *Conchoderma*, growing around its teeth [1180]. *Conchoderma* (usually in blubber of flanks) and cestode cysticerci *Monorhygma* (between the peritoneal membrane and the body wall in the posterior abdomen) frequent [775]. *Xenobalanus globicipitis* reported, attached to flukes of 2 from S Africa [1017].

RELATIONS WITH HUMANS

No information. Legally protected in European, British and Irish waters (Table 12.1).

LITERATURE

Useful general review of *Mesoplodon* [775], but no detailed treatise on this species.

AUTHORS

P.G.H. Evans, J.S. Herman & A.C. Kitchener

Gervais' beaked whale *Mesoplodon europaeus Dioplodon europaeus* Gervais, 1855; English Channel. Gulf Stream beaked whale, Gervais' beaked whale, Antillean beaked whale, European beaked whale.

RECOGNITION

Rarely seen at sea, when it would be difficult to distinguish from other *Mesoplodon* species. Back usually uniformly dark grey, sometimes with pale linear scars. Like other *Mesoplodon*, may have a prominent bulge on forehead, sickle-shaped dorsal fin situated almost 2/3 along back, and inconspicuous blow. Diagnostic features are moderately long, slender beak, relatively straight mouthline, and 1 pair of laterally compressed, triangular teeth in lower jaw (exposed above gum only in adult male) about 1/3 along gape from tip of snout. In transverse section, rostrum ventrally flattened (cf. dorsally flattened in Blainville's).

DESCRIPTION

Long spindle-shaped body, proportionately small head with slight bulge in front of crescent-shaped blowhole and on forehead; pronounced, slender beak, with pair of deep grooves forming V-shape below. Relatively small narrow flippers often tucked into flipper pockets. Triangular or slightly sickle-shaped dorsal fin situated almost 2/3 along back. Un-notched tail flukes may have a small (c.3 cm) median projection on the slightly concave trailing edge. Coloration dark grey or indigo dorsally, sometimes becomes medium or light grey on lower flanks and belly, with single pair of scars, especially in adult males. Juveniles have a white belly. In some adult females, white patch, c.15 cm diameter, extends from just before genital slit to just behind anus. Rosy patch under the flipper in the freshly stranded Spanish specimen [1172a]. Single pair of flattened, triangular teeth (c.7–8 cm \times 3–5 cm), set 1/3 of gape from tip of lower jaw, exposed above gum and outside mouth only in adult males. In females and young, teeth usually smaller, concealed below gum.

Premaxillae project anteriorly to nasals at vertex of skull, when viewed from above, rostrum slender, not dorsoventrally deepened. Teeth set back from tip of mandible, but anterior to posterior limit of symphysis. Gray's beaked whale, *M. grayi*, a Southern Ocean species recorded once from the Netherlands, has teeth similarly placed but very long and slender rostrum.

RELATIONSHIPS

One of 5 *Mesoplodon* spp. recorded from N Atlantic; relationships unresolved [763, 942].

MEASUREMENTS

Length: newborn thought to be *c*.2.1 m; physically mature adults usually 4.2–4.8 m (max. probably 5 m). Weight *c*.600–1200 kg.

VARIATION

No information on geographical variation, intrapopulation differences, or genetic polymorphisms.

DISTRIBUTION

Known only from the Atlantic; apparently favours warm temperate and subtropical waters. Type specimen found floating in the English Channel, 1848, but most records come from W Atlantic, between Long Island, New York and E Caribbean; most records S of North Carolina. Is the most common *Mesoplodon* in E USA, Gulf of Mexico [570, 775].

Several recent strandings in E North Atlantic [360]. In W Ireland, a male stranded, Ballysadare, Co. Sligo, January 1989 [1007]. In Canaries, 5 strandings involving 11 specimens, 1985–1997, and 3 sighted, January 1998 [226]. Other strandings in Portugal [1061], S Spain [1172a], Azores [1119], Mauritania [999] and Guinea-Bissau [977].

HISTORY

No archaeological or fossil material known, but fragments of *Mesoplodon*-like animals in phosphate beds of N and S Carolina, and also from Red Crag and Suffolk Crag in E England (Upper Miocene) [775].

HABITAT

Not well known, but apparently deep ocean basins and trenches.

SOCIAL ORGANISATION AND BEHAVIOUR

Very little information on behaviour: nearly all records are of strandings. The 3 seen off Tenerife, Canaries (in 1700 m depth) approached the vessel and swam around it for about 10 min [226]. May associate at times with Cuvier's [1187], and Blainville's beaked whales [756].

FEEDING

Diet: Very poorly known, presumably mesopelagic squid and fish, like other *Mesoplodon* [775]. Traces of squid beaks (but no fish remains) found in stomachs of 3 stranded specimens [775]. Those

from the Canaries contained squid beaks and mandibles of the deep-sea fish *Chauliodus sloani* [756].

BREEDING

Negligible information. One specimen 48 years old (assuming 1 dentine tooth growth layer = 1 year) [775].

POPULATION

Unknown; pelagic distribution, and difficulty in observation and identification at sea, mean that may be more common than few records imply.

MORTALITY

No information for this species, but see Blainville's beaked whale.

PARASITES AND PATHOGENS

Numerous parasitic cyamids, *Isocyamus delphini*, found on a healing wound on the flank of an adult male [775]. Nematode *Anisakis* found in the stomach, and cestode cysticerci *Monorhygyma* and *Phyllobothrium* found in the posterior abdomen (between the peritoneal membrane and body wall) and the blubber (mainly of the flanks) respectively [756, 775]. Unidentified trematodes have also been found in the liver and bile duct of specimens [775]. Teeth of adult males often bear commensal barnacles: *Conchoderma* cf. *C. auritum* identified [775].

RELATIONS WITH HUMANS

Hunted off New Jersey coast, 19th century, and more recently in Jamaica [807]. Occasionally taken in the local small cetacean fisheries, E Caribbean [792]. One individual, later identified as *M. europaeus*, entangled in a pound net off New Jersey, 1905 [26] Legally protected; see Table 12.1 and Chapter 4.

LITERATURE

Useful general review of *Mesoplodon* [775] but no detailed treatise on this species.

AUTHORS

P.G.H. Evans, J.S. Herman & A.C. Kitchener

Blainville's beaked whale Mesoplodon densirostris

Delphinus densirostris Blainville, 1817; Seychelles, Indian Ocean.

Dense beaked whale, Atlantic beaked whale, tropical beaked whale; *miol mór gobach na h-Eorpa* (Irish Gaelic).

RECOGNITION

More commonly seen at sea than other N Atlantic Mesoplodon species: either quite common in some areas, or more coastal and easier to identify to species. High-arching lower jaw distinctive, surmounted in adult males by massive pair of flattened, triangular teeth; these tilt slightly forward, are often encrusted with barnacles (Plate 15). Usually dark grey or brown on the back, lighter grey on the abdomen, and commonly with large grey or pale blotches (sometimes described as pinkish) dorsally, may disappear after death. Head often flattened directly in front of blowhole, with moderately long, slender beak (in Gervais' beaked whale, the rostrum is ventrally flattened). The long beak is the first part of the body to break the surface, and its curved shape readily distinguishes this from other Mesoplodon species.

DESCRIPTION

Long spindle-shaped body, small head with slight bulge in front of crescent-shaped blowhole; pronounced slender beak and highly arched mouthline, with pair of deep grooves forming Vshape below. Relatively small narrow flippers often tucked into flipper pockets; triangular or slightly sickle-shaped dorsal fin situated almost 2/3 along back. Un-notched tail flukes. Coloration dark grey or brown on back and pale grey on belly; juveniles and adult females may be lighter grey on dorsal surface with white belly. Greyish white or pink blotches over back and flanks; linear scars and scratches (sometimes paired), at least in adult males, which are often covered with intricate network of pale scars, mainly between dorsal fin and blowhole. Younger males and females may also have scars, but less numerous. All sexes/ages may have yellowish patches of diatoms on the body. Lower mandible sometimes white. Brownish hue may show on the head, shading to light grey on the edge of the upper lip and on the lateral and ventral lower jaw. In adult males, single pair of flattened, triangular teeth (c.12 \times 8 cm) set anteriorly on apex of arch of lower jaw, up to 4 cm erupted from gum and exposed outside mouth (Fig. 12.17). In females and young, teeth smaller $(c.6 \times 3-5 \text{ cm})$, usually concealed below gum [126, 515, 1171].

Premaxillae project anteriorly to nasals at vertex of skull, when viewed from above, rostrum dorsoventrally deepened. Teeth located on upward arch of stepped mandible, well behind posterior limit of symphysis (Fig. 12.12).

RELATIONSHIPS

One of 5 *Mesoplodon* spp. recorded from the N Atlantic; relationships unresolved [763, 942].

MEASUREMENTS

Limited to very few specimens. Length at birth thought to be *c*.2.1 m; maximum probably *c*.4.8 m; physically mature adults usually 4.1-4.8 m. Apparent age at sexual maturity *c*.9 years (based on data from related species *M. europaeus*). Weight *c*.700–1100 kg.

VARIATION

No information on geographical variation, intrapopulation differences or genetic polymorphisms.

DISTRIBUTION

One of the most widely distributed species of *Mesoplodon*, recorded from tropical and warm temperate seas of all oceans. In the Atlantic, mostly recorded from SE USA, Gulf of Mexico and Caribbean; records range from Nova Scotia to S Brazil [229, 351, 546, 570, 775, 782].

In E North Atlantic, recorded from France [219], Portugal [976, 1061], Spain [228, 1172] and Madeira [484], but most records come from the Canaries where sightings frequent [22, 224, 998]. Here, occur year-round, with individuals identified over several years, suggesting site fidelity [24, 58] as also recorded in Bahamas [252] and Hawaii [772].

Only 1 record from British Isles: adult female, stranded July 1993 at Aberaeron, W Wales [360, 515]. Considered to have a more offshore distribution than some other *Mesoplodon* [807], Welsh and another, Icelandic, extralimital record [926], perhaps carried on North Atlantic Drift. The type specimen described by De Blainville in 1817 now thought to be from Seychelles, not France [377, 462].

HISTORY

No archaeological or fossil material attributable to this species known, but see under *M. bidens* (cf. [775]).

HABITAT

Poorly known, likely to be deep ocean basins and trenches of >700 m depth. Frequently seen near oceanic archipelagos such as Hawaii, Bahamas and Canaries, where great depths occur near shore. Sightings around Hawaii were made over 700–1000 m, with depths of up to 5000 m occurring nearby [775, 1067]. In the Canaries, may approach coast near the slope, and follow this to forage at depths usually >500 m [22].

SOCIAL ORGANISATION AND BEHAVIOUR

Most sightings have been of singles or pairs [225]. Pods of 3–7 (off Hawaii) [1067], 1–7 (off Canaries) [58]. Calves or juveniles never observed alone at the surface, groups strongly synchronous. Typically only 1 adult male, accompanied by 1 or more adult female–calf pairs and juveniles, suggests harem structure [58]. Support similar observations in Bahamas [252, 253]. Sometimes approach vessels; may lie on the surface during calm weather. Scarring incidence much higher in adult males than other sex/age groups, suggesting that males are aggressive to each other, perhaps compete for mates [731].

Spend on average only 2 min at the surface between dives. Make deep foraging dives to 800– 1300 m, commonly for 45–60 min (revealed by time–depth recorders) [22, 1167]. Employ stereotyped diving and foraging behaviour, with long, deep foraging dives undertaken day and night, separated on average by 1.5 h, during which they make shallow, silent, short dives (mean 20 min) with no foraging function [22].

Vocalisations: Before 2003, only recordings came from 2 stranded animals that produced short whistles and chirps which when analysed were definitely pulsed, at frequencies ranging from <1 kHz to >6 kHz [201]. Use of attached D-tags that record sounds emitted by diving whales has revolutionised our knowledge [22, 582, 583, 736, 1167]. Uses echolocation to forage, producing long series of ultrasonic clicks interspaced by pauses and buzzes. Buzzes during dives indicate prey capture attempts; performs some 30 of these per deep foraging dive.Mostly silent <200 m depth, vocalising only in deep parts of foraging dives.

FEEDING

Diet: Little information on food preferences; presumed to favour mesopelagic and benthopelagic squid and fish [775]. Traces of squid beaks (but no fish remains) found in stomachs of 3 stranded specimens [775]. The female stranded in Wales contained the lower beak of a squid, Histioteuthis reversa [515]. However, S African specimens contained remains of fish Cepola, Lampanyctus, and Scopelogadus, and one had 2 squid beaks, Todarodes sagittatus and Octopoteuthis spp. [1017]. One stranded, in Canaries, had remains of squids Octopoteuthis sicula, Histioteuthis meleagroteuthis, H. reversa and Histioteuthis Type A, as well as myctophid and gadid fishes [1041].

Feeding mthods: Thought to employ suction when feeding [520]. Tagging studies suggest that catch around 30 prey per foraging dive, with little variation in swimming speed, suggesting that targeted prey are relatively small, scarcely mobile relative to whale [22].

BREEDING

Very little information. Presumed minimum age at sexual maturity 9 years (based on data from one individual *M. europaeus* [1017]). The Welsh specimen was 21 years old, assuming 1 tooth growth layer = 1 year, and was considered to have borne a number of calves [515].

POPULATION

Unknown; recent sightings indicate that, at least in some localities (e.g. Canaries, Bahamas, Hawaii), the species concentrates in certain areas with site fidelity for many years. May be locally abundant, but populations do not seem numerous, and calves few relative to adults, suggesting slow recruitment [23].

MORTALITY

Virtually no information, but tooth scars on a female thought to have been caused by killer whale or false killer whale [775].

PARASITES AND PATHOGENS

Unidentified adult cestodes present in proximal intestine of juvenile male, New Jersey [775]; nematode *Anisakis simplex* and cestode *Tetrabothrius* sp. found in female stranded, Wales [442]. Clumps of stalked barnacle *Conchoderma* sp. recorded on teeth of male animals [353, 775, 787]. *Xenobalanus* sp. and unidentified balanoid barnacle found deeply embedded on the flank of one, S Africa [775].

Two vaginal fibromas described from a stranded specimen [376].

RELATIONS WITH HUMANS

No commercial fishery, but occasionally taken in small cetacean fisheries of Taiwan, Japan and Korea [553, 605, 775, 792]. Accidentally killed in fishing gear off Sri Lanka, Seychelles, and W coast of Australia [679, 775].

Pollutants (PCBs, DDT) present in blubber of stranded animals from NW Atlantic [1138], Wales [673] and Mediterranean [19], but levels all comparatively low.

Live-stranded individuals occasionally held in captivity for limited periods but have invariably died [775].

Major threat probably comes from use of military sonar in mid-frequency range (1–10 kHz), has been responsible for mass strandings of ziphiids, including Blainville's beaked whale [355, 369, 757].

Legally protected in European, British and Irish waters (Table 12.1).

LITERATURE

Useful general review of Mesoplodon [775]; for this

species, most detailed information in unpublished PhD thesis [22]. Additional information on population analysis in [252, 772].

AUTHORS

P.G.H. Evans, N. Aguilar de Soto, J.S. Herman & A.C. Kitchener

FAMILY MONODONTIDAE

Currently considered to comprise 2 monospecific genera, *Monodon* and *Delphinapterus*; both occur as rare vagrants in British waters. No biological data collected from these occasional visitors, so accounts below derived from their normal range. Closest to Phocoenidae [763]. Irrawaddy dolphin *Orcaella brevirostris* once assigned to Monodontidae, but similarities superficial, genetic evidence places it clearly in Delphinidae [684, 700].

GENUS Delphinapterus

Beluga Delphinapterus leucas

Delphinapterus leucas Pallas, 1776; mouth of R. Ob, Siberia.

White whale; míol mór bán (Irish Gaelic).

RECOGNITION

Only medium-sized cetacean lacking dorsal fin and with uniform white body colour (Plate 15) (whiteness only achieved in adulthood, but all British records are of adults). Smaller animals varying shades of grey. Stout body with small head and pronounced melon. Upper profile of skull broad and flat, distinguished from narwhal by having erupted teeth in both upper and lower jaws. Unique among cetaceans in having all, or almost all, of the neck vertebrae unfused.

DESCRIPTION

Head has slight beak, looks unusually small compared with body, due to great thickness (up to 15 cm) of blubber covering thorax and abdomen. Neck uniquely flexible and visually distinct. 8–11 pairs of simple peg-like teeth in upper jaw, 8–9 pairs in lower jaw, often curved and worn, maximum 40 in total; in old adults, may be worn flat to gumline. Melon bulbous and malleable. Skin soft, often with small transverse ridges, and frequently scarred. Adults pure white or (in early summer) yellowish. Calves grey or grey-brown, often blotched. Juveniles become progressively lighter with age (becoming pure white by age 9 years in males and 7 years in females), although females often still light grey at sexual maturity. Pectoral fins short, rounded; progressively turned up at their tips in adulthood. Tail fluke is deeply notched and changes shape with age, developing a lobe on each side of trailing edge. A distinct ridge takes the place of a dorsal fin.

RELATIONSHIPS

Only close relative is Monodon. Within species, variations in beluga body size and growth parameters [317, 1124], mtDNA and microsatellite analysis [740], contaminant patterns [550], and vocal dialects suggest some geographical differentiation, although evidence for limited gene exchange weak [865] and may be result of sampling separate stable pods comprising family units [893]. However, mtDNA confirms that belugas tend to return to their natal areas year among after vear, dispersal summering concentrations limited even where there are few geographical barriers [183, 866]; satellite tracking supports this [991].

MEASUREMENTS

Size varies geographically, larger further N [1124]. Vagrants to GB probably derive from either Svalbard or White Sea populations, which contain some of largest individuals. Length: newborn *c*.1.6 m [176]; at sexual maturity (varies between geographical areas) *c*.270–379 cm (female), *c*.310–415 cm (male) [505]; adult female typically 3–4 m (max. 4.7 m), male 4–5 m (max. 5.7 m) [317, 505]. Weight: newborn 79 kg [176]; adult typically 400–1000 kg (female), 1000–1700 kg (male) [317, 505].

DISTRIBUTION

Arctic, circumpolar. Normally occurs at or near iceedge, seasonal distributions largely dictated by annual sea-ice cycle. Most S population resident in Gulf of St Lawrence, Canada.

Only stranding on British coast, October 1932, in R. Forth near Stirling. Most reliable sightings from N North Sea. Singletons off Clare Island, Co. Mayo, September 1948; off Soay, Skye, in 1950; between Orkney and Burray, October 1960; in Gourock Bay, late summer 1964, and possibly same individual at Arrochar, Loch Long; off Yorkshire coast, Whitby, June 1987, with possibly the same animal off Northumberland, March 1988; in Cork harbour, June 1988; off Applecross, W Scotland, April 1995; and singles in Shetland, September 1996 and August 1997 [360].

Single belugas also seen from mainland European North Sea coasts. Some may involve the same individuals of this highly visible and unmistakable species.

HISTORY

Fossils in Pleistocene clays in NE North America

reflect successive range expansions and contractions associated with glacial maxima and minima. Earliest monodontid is extinct beluga *Deuebola brachycephala* from late Miocene, Baja California, Mexico, indicating that this family once occupied temperate zone [100].

HABITAT

Cold marine waters near or within sea ice. Enters estuaries and river mouths for brief periods in summer, probably linked to annual synchronised epidermal moult. In many Arctic regions (e.g. E Canadian Arctic and W Greenland), believed to migrate ahead of advancing polar ice front [373], but in some areas (e.g. White, Barents and Kara Seas) occurs year-round, remaining in polynyas in deeper water during winter [635].

SOCIAL ORGANISATION AND BEHAVIOUR

Gregarious, rarely seen alone, so single vagrants to temperate waters are geographically and socially abnormal. Basic social unit is mother-calf pair, but previous calf also sometimes present. Mediumterm associations between adult males shown by radio-tracking Aggregations [755]. often hundreds, even thousands of whales, but within these are smaller groups of 2–20, often of similar ages or reproductive status. Mating system not known; probably promiscuous, since no indication of any long-term male-female relationships. Mature males and females appear to mix only during breeding season on winter grounds [1106].

Unusually among cetaceans, has an annual moult; enters sheltered shallow coastal and estuarine waters, actively rubs its skin on gravel substrates [1105, 1115]. Never breaches, but in aggregations may spyhop, tail wave, or tail slap. Facial expression and physical contact, including biting, appear to be important forms of communication within herd [176].

Swims slowly, typically 1–3 km/h but up to 6 km/h during prolonged migration [1104, 1133], which may extend 1100 km from shore and penetrate 700 km into dense polar ice cap with 90% ice cover [1133]. Contrary to expectations, now known to be a capable diver; routinely submerges to seabed, maximum recorded depth >1100 m for up to 25 min [746, 749, 752, 754, 991].

Forages individually, between bouts of resting, beginning with slow directed movement combined with passive acoustic localisation, followed by short sprints and rapid changes of direction using echolocation for orientation and prey capture [108a].

Vocalisations: Known as the 'sea canary', the

Plate 15: Cetaceans



A True's beaked whale Mesoplodon mirus
 B Blainville's beaked whale M. densirostris
 C Sowerby's beaked whale M. bidens
 D False killer whale Pseudorca crassidens
 E Beluga Delphinapterus leucas (adult)
 F Risso's dolphin Grampus griseus
 G Narwal Monodon monoceros (female)

beluga is very vocal during periods of socialisation, a great variety of whistles, chirps and grunts being clearly heard both above and below water, with as many as 50 call types recognised [1093]. Communicative and emotive calls broadly divided into whistles and pulsed calls typically at frequencies of 0.1–12 kHz. Excellent echolocation system, well adapted to ice-covered waters, and capable of detecting targets at some distance and in high levels of ambient noise and backscatter [69, 70].

FEEDING

Diet: Catholic. Mainly fish, both benthic and pelagic, depending upon seasonal habitat (including arctic cod *Arctogadus glacialis*, polar cod *Boreogadus saida*, salmon *Oncorhynchus* spp., herring *Clupea harengus*, capelin *Mallotus villosus*, smelt *Osmerus nordax* and saffron cod *Eleginus gracilis*), with squid and invertebrates also taken in various parts of range [505, 635, 1054, 1186].

Feeding methods: Feeds both near surface and on seabed, in depths up to 550 m [754].

BREEDING

Single calf born in late spring–early summer, at time of entry to warmer coastal waters or before. Gestation period uncertain, but most likely 13– 15 months. Lactation period 2 or more years. Modal calving interval probably 3 years. Mating believed to occur mainly in late winter–early spring, whilst still on wintering grounds or during spring migration.

On assumption of 2 pairs of tooth laminae deposited per year (cf. 1 pair in other odontocetes), both sexes reach sexual maturity around 5–8 years of age, males probably a year or two later than females in same population.

POPULATION

Possibly 30 different stocks around the Arctic [556], though estimate will change with better information on movements and genetics. Population sizes range from a few tens in stocks that have been subjected to over-hunting, to tens of thousands. Total world population probably *c*. 150 000 [556, 830].

Longevity difficult to establish because tooth wear affects age estimation, but probably few animals reach 30 years, and a 40-year-old is exceptional.

MORTALITY

Due to difficulties in determining age and biases in harvest data, no reliable estimates of mortality rates.

Killer whale, walrus and polar bear are natural

predators [635]. Belugas also prone to ice entrapment; may starve, suffocate and become easy prey to humans and polar bears [176, 1078].

RELATIONS WITH HUMANS

Most populations have been hunted; native harvests continue in several areas, sometimes unsustainably. Maintained in many captive facilities; trained by U.S. and Soviet navies for submarine warfare roles. One in Brighton aquarium, 1878, was one of the first cetaceans in captivity. Legally protected in European, British and Irish waters (Table 12.1).

Increasing human activities in areas that are occupied seasonally by belugas (e.g. St Lawrence R., Canada) have caused habitat destruction, disturbance from vessel traffic, incidental capture in fishing gear and pollution [176, 624, 625, 690, 781].

LITERATURE

Popular introduction to the species [745]. Most detailed academic review available is [176], now somewhat dated. More recent academic reviews [155, 506]; popular account [865].

AUTHORS

A.R. Martin & P.G.H. Evans

GENUS Monodon

Narwhal Monodon monoceros

Monodon monoceros Linnaeus, 1758; Arctic seas.

RECOGNITION

Body shape similar to beluga: blunt head, no dorsal fin, and pectoral fins which turn up distally with age, especially in males (Plate 15). Agerelated change in tail-fluke shape similar to, but even more marked than, beluga. All but youngest males have an unmistakable tusk. Skull similar to beluga, but no erupted teeth in upper jaw (except tusk in males) and none at all in lower.

DESCRIPTION

Stout body with small rounded head, bulbous forehead and very slight beak. One pair of teeth in upper jaw only, left tooth of male greatly extended as spiralled tusk (up to 2.7 m long) pointing forwards and erupting through upper lip. Extremely rarely, both teeth are thus elongated; frequency of this abnormality greatly exaggerated in museum collections. In females, teeth are embedded in skull and rarely or never erupt. Body mottled grey-green, cream and black; older males look lighter, partly because of accumulation of white scar tissue. Newborn are blotchy slate grey or bluish grey; mottling increases in juveniles. Pectoral fins short, have upturned tip in adults; in very old males, may describe a complete circle, almost touching dorsal surface of fin.

MEASUREMENTS

Length: newborn *c*.1.6 m; at sexual maturity 3.6 m (females), 4.2 m (males); adult female 4.0 m (max. 4.15 m), male (excluding tusk) 4.2 m (max. 4.75 m). Tusk erupts at body length of 2.6 m, reaches 1.5 m at sexual maturity, and *c*.2.0 m at physical maturity (max. 2.67 m). Weight: newborn 80 kg, adult 500–1600 kg (males considerably larger than females).

VARIATION

Low genetic (nucleotide and haplotype) diversity revealed by mtDNA, suggests rapid expansion from small founder population after last glaciation [892]. Some genetic differences between populations in Baffin Bay and E Greenland, but also between 2 summering and 1 autumn ground in W Greenland; suggests fidelity to feeding localities [892].

DISTRIBUTION

Discontinuous, (mainly high) Arctic, circumpolar (60–85° N). Rare outside Arctic. Centres of distribution are E Canada/W Greenland and E Greenland/Svalbard/Franz Josef Land. Recorded only 6 times in British waters, presumably involving vagrants from this latter population. Single animals were stranded in 1648, 1800 and 1808, and 2 in Thames estuary, 1949. Only live sighting, 2 off Orkney, also in 1949. No verified records since then [360].

HISTORY

Fossils from Pleistocene, England and Germany, also along Russian Arctic coasts; suggests different range before or during most recent glaciation, as do remains from early Postglacial both N (Ellesmere I.) and S (Gulf of St Lawrence) of present range [503].

HABITAT

Usually in deep offshore waters near or within sea ice. In summer, ventures N into fjords and bays as they become ice-free, occasionally using waters <10 m deep; in autumn, moves S offshore into shelf slope waters of 1000–2000 m depth as coastal areas freeze up. In winter, remains in highly consolidated ice, usually in leads or holes [312, 504].

SOCIAL ORGANISATION AND BEHAVIOUR

Presence of tusk, scarring of adult males, and sexual dimorphism in body size imply polygyny, though not confirmed directly. Social, groupforming species, rarely seen alone; usually small groups, 5–10, migrating together, but sometimes coalesce into larger herds. Vagrants to GB presumably usually aberrant individuals, but multiple records in 1949 show that not always so. Structure of pods similar to those of belugas: small, tightly-knit groups of whales of similar age/sexual status identifiable within often much larger aggregations. These aggregations may cover several km, move as a unit, and can comprise thousands of whales. Adult males usually segregated from groups of females with calves (sometimes accompanied by immature males).

Deep divers, can dive to >1000 m (max. recorded 1164 m) [504], and probably actively chasing prey at these depths [753]. On surface, swim slowly (*c*.5 km/h) [312].

Vocalisations: Include whistles of 300 Hz–18 kHz, often rising or falling in pitch, lasting 0.5–1 s; pulsed tones of 500 Hz–5 kHz; and echolocating clicks of 500 Hz–48 kHz at 3–10 clicks/s at 48 kHz, and faster click rates (110–150 clicks/s) at 19 kHz [392, 786]. Whistles may be social signals between individuals within groups.

FEEDING

Diet: Mainly squid and fish (both pelagic and demersal), with some invertebrates. Common prey include polar cod *Boreogadus saida*, arctic cod *Arctogadus glacialis*, redfish *Sebastes marinus*, Greenland halibut *Reinhardtius hippoglossoides*, and squid *Gonatus fabricii* [372, 507].

Feeding methods: Little feeding apparently takes place during period in open water (August).

BREEDING

Little known. Calving (single calf) occurs in summer (July–August) in both Greenland and Canada, with mating in early spring, and gestation length *c*.13–16 months. Modal inter-birth interval is, by inference, probably *c*.3 years. Lactation *c*.2 years.

No reliable method for ageing from either protruding tusk or embedded teeth: contain distinctive growth layers in both dentine and cementum, but these merge and become unreadable with age.

POPULATION

Probably 3 main populations – E Canada/ Baffin Bay, Foxe Basin/N Hudson Bay and E Greenland/Svalbard/Franz Josef Land. No precise estimates of abundance; aerial surveys suggest low tens of thousands, low thousands and low thousands respectively for these 3 stocks [556, 830].

MORTALITY

Little known. Annual adult mortality probably <10% [623]. Occasional large-scale mortality of whales trapped in savssats (open water in sea ice), which then freeze over (as in Disko Bay, W Greenland [1078]). Like belugas, when entrapped in ice, large numbers may asphyxiate, may then be exploited by Inuit and polar bear.

PARASITES AND COMMENSALS

Whale lice *Cyamus monodontis* and *C. nodosus* found in fold of skin at the base of the tusk, and in any deep wounds. Among endoparasites are *Stenurus alatus*, *Pseudalius alatus*, *Torynurus alatus* and *Pharurus alatus* in middle ear sinuses, *Anisakis simplex* in stomach and intestine, *Ascaris simplex* in the stomach, *Terranova decipiens* and *Porrocaecum decipiens* in the intestine, and *Halocercus monoceris* in the lungs [500].

RELATIONS WITH HUMANS

Hunting for tusks and skin (muktuk) continues in Canada and Greenland. Harvest averaged 550/year in Greenland and 280/year in Canada, 1993–1995 [503]. Some international trade in tusks. No known threats from other human activity, although some have relatively high levels of organochlorines and heavy metals. Legally protected in European, British and Irish waters (Table 12.1).

Mythical horse-like unicorn, with spiralled horn on its forehead, derived from traded narwhal tusks, brought S from Arctic. Long viewed as having healing properties.

LITERATURE

Good academic review [500]; modern ecological study [155]; more recent general account [503].

AUTHORS

A.R. Martin & P.G.H. Evans

FAMILY PHOCOENIDAE (PORPOISES)

A small family of small cetaceans: 3 genera with 6 species of porpoises, only 1 of which occurs in N Atlantic. Distinguished from dolphins by short face, lacking a beak, and by spade-shaped teeth. Poss-ibly closer to Monodontidae than Delphinidae [763].

GENUS Phocoena

A small genus of 4–5 species: spectacled porpoise *P. dioptrica* (S hemisphere), vaquita *P. sinus* (Gulf of California), Burmeister's porpoise *P. spinipinnis* (S America) and harbour porpoise *P. phocoena* (N Pacific and N Atlantic), probably also Dall's porpoise *Phocoenoides dalli* (N Pacific).

Harbour porpoise Phocoena phocoena

Delphinus phocoena Linnaeus, 1758; Swedish seas. *Llamhidydd* (Welsh); *peileag* (Scottish Gaelic); *neesic, pellach* (Shetland); *much mhara* (Irish Gaelic).

RECOGNITION

Smallest British cetacean, <2 m in length (usually c.1.5 m) (Plate 16). Rarely leaps clear of water, as do dolphins. Short blunt head, no beak, and dorsal fin small, triangular, situated in centre of back. Upper and lower jaws contain spade-shaped teeth (conical in all delphinids) (Fig. 12.17).

DESCRIPTION

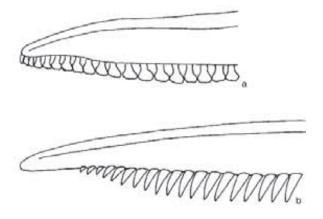
Small rotund body with small head, no obvious forehead or beak. 19–28 pairs of small spade-shaped teeth in each jaw. Dark grey back with paler grey patch on flanks and white belly, though coloration of back and sides variable. Grey line from flippers to jawline. Short, slightly rounded flippers. Upper and lower jaws, chin, flippers and flukes grey or blackish. Low triangular dorsal fin centrally placed on back (Fig. 12.18). Central notch in tail flukes.

RELATIONSHIPS

No congeners in N Atlantic; closest to Dall's porpoise *Phocaenoides dalli*, N Pacific, which belongs within *Phocoena* [763].

MEASUREMENTS

Length: newborn 65-85 cm (max. c.90 cm); at



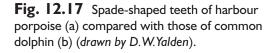




Fig. 12.18 Harbour porpoise rolling, showing short triangular fin (photo M.E. Baines).

sexual maturity typically 138–147 cm (female), 127–135 cm (male); adult *c*.160 cm (female), *c*.145 cm (male), max. 189 cm (female), 163 cm (male) [708, 711]. Adult weight 50–55 kg (max. 81 kg in females, 54 kg in males).

VARIATION

Using skull material, differences between samples from Denmark and the Netherlands indicate some geographical segregation of Baltic and North Sea populations [627]; Dutch, German and Danish North Sea specimens differ, as do North Sea, Skagerrak, Kattegat and Baltic samples, indicating some degree of separation [628]. Additional studies of tooth ultrastructure [709] and genetics (using mtDNA, nuclear DNA, microsatellites and allozymes) indicate some differentiation in North Sea and adjacent waters, with possible subpopulations occurring in Irish Sea, N vs S North Sea, and E (Danish) vs W (English) North Sea [43, 45, 46, 709, 710, 1151, 1156, 1157, 1196]. Contrarily, extensive microsatellite study of 752 porpoises from locations throughout E North Atlantic range (including Black Sea) imply continuous population structure, with significant isolation only by distance, except in SE part (on a large scale, Black Sea; on a smaller scale, Portuguese waters) where isolation and/or major changes in oceanographic features occur [380].

DISTRIBUTION

Occurs from cool (sub)tropical to subarctic seas of N hemisphere. In E North Atlantic, widely distributed over continental shelf from Barents Sea, S to coasts of Portugal and Spain, and off W Africa from Morocco to Senegal. Isolated population in Black Sea. During 1960s, became scarce in S North Sea, English Channel and Bay of Biscay [6, 346, 1099]. Nevertheless, remained the most frequently observed, and stranded, cetacean around British Isles; most abundant around Scotland, parts of Wales, and off W and S Ireland [340, 346, 360, 481, 857, 973, 1004] (Fig. 12.19). Since late 1980s, particularly late 1990s, sharp increase in sightings and strandings in Dutch and Belgian waters, rising to spectacular peak in 2005/06. This sudden change not well understood; probably reflects a shift in distribution, maybe caused by a decrease in sandeels, a known important prey, further N [210, 211], a recovery in some North Sea herring stocks [344], or a combination of the two. Similar increases in sightings rates off SE England from 1990s [360]. SCANS II survey of NW European shelf waters, July 2005, also indicated a distributional shift with higher densities in S North Sea compared with N North Sea, reversing situation from SCANS I in July 1994 [478].

Occurs year-round in coastal waters of British Isles; distinct seasonal peaks, July–October, in

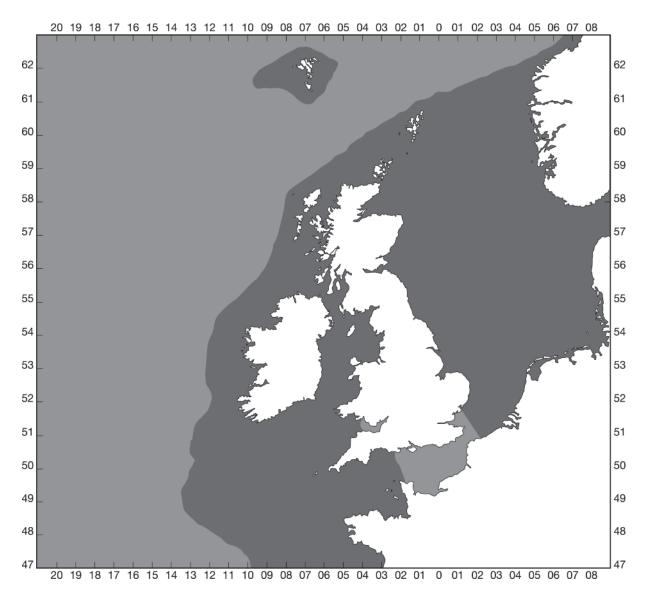


Fig. 12.19 Harbour porpoise Phocoena phocoena: distribution around British Isles.

some places [340, 346, 360, 857], but along S English coast and in Dutch waters, is a distinct peak January–April [6, 210, 360]; suggests a seasonal shift in distribution [212].

HISTORY

No fossil or archaeological material known in GB, although there are archaeological finds in the Netherlands and elsewhere in Europe.

HABITAT

Occupies (sub)tropical to cool temperate and subarctic (mainly 11–14 °C) waters, usually (but not exclusively) over the continental shelf at depths of 20–100 m. Consequently is commonly found in coastal bays and estuaries, around headlands, and within tidal channels; in most parts of NW Europe, is the most common cetacean within 10 km of the coast.

SOCIAL ORGANISATION AND BEHAVIOUR

Only a few detailed studies of social organisation or behaviour. Due to their small size and inconspicuous habits, difficult to observe for extended periods. Rarely bow-ride and only in certain circumstances approach moving vessels. Few individuals bear marks that allow recognition of individuals. Most detailed behavioural observations are of captive animals (e.g. [49]), although surface behaviour described for Denmark [1108], Scotland [348], Wales [929] and Germany [1049].

In British waters (as elsewhere), usually solitary or in small loose groups of 2–10 [340, 346, 960]; in most months, median group size is 2, rising to 3 August–October [346]. Larger aggregations of several hundreds observed, but these appear to be temporary coalitions of smaller

groups; off GB, occur primarily in February–April and August–October, either associated with longdistance movements or at feeding concentrations [346, 348, 689]. Group size of Dutch animals from 13 years of observations averaged 1.2–1.6 [1250]. Group composition appears fluid, except for adult females with dependent calves. Patterns of strandings and bycatches suggest segregation by age and sex. Individuals extremely mobile, often travelling >50 km/day [961]; some satellite-tagged in N Danish waters made seasonal movements to winter around Shetland [1139]. Genetic evidence from GB and elsewhere indicates that males disperse more widely than females [45, 709, 1155, 1196].

Surfacing behaviour varies with environmental conditions. In calm weather, rolls slowly at the surface, occasionally resting at or just below the surface for a minute or more, when sexual activity may also be observed [39, 348]. Swims at 6-12 km/h; can reach 22 km/h when pursued. Usually swims unobtrusively, rarely showing more than the upper back. However, in rough seas or in tidal rips, surfaces rapidly, almost clearing the water to breathe. Can remain submerged for up to 5 min and usually takes a series of breaths between long dives. In Bay of Fundy, recorded diving to 226 m [1226]. Off Denmark, 14 with satellite-linked dive recorders averaged 29 dives/h, April-August, and 43 October-November [1142]. Dived day and night, but with peak activity during daylight hours, spending 55% of time in upper 2 m during April-August. Max. dive depths were to sea bottom (30-50 m) in Belt seas and Kattegat, and 132 m in deeper Skagerrak; most frequent depths 14-32 m. Dive durations typically 4-6 min, but possibly up to 10-15 min [1142]. Unlike dolphins, does not bow-ride, but sometimes approaches sterns of slower vessels, particularly in late summer [348].

Does not associate with other species, but may co-occur with minke whale, fin whale or humpback in a restricted area, presumably at food aggregations; seabirds (e.g. shags, gannets, auks and gulls) often aggregate nearby as well [341, 348]. Where bottlenose dolphins and harbour porpoises co-occur (e.g. E Scotland, W Wales), dolphins have been known to kill porpoises [575, 1018], possibly as a result of interspecific competition for food.

Vocalisations: Produces high-frequency sounds for echolocation and communication, but not the frequency-modulated whistles typical of delphinids. High-frequency sounds are comprised entirely of click trains, produced in 2 narrow frequency bands: one weaker and of longer duration (*c*.0.2 ms) at 1–20 kHz [447, 1048], the

other at 120–160 kHz (peaking around 130 kHz) of shorter duration (c.0.02 ms) [40, 447, 595, 803]. Repetition rates of pulses range between 0.5 and 1000 clicks/s [40]. Maximum source level estimated at 149–177 dB re 1 μ Pa at 1 m [25]. More intense bursts of clicks used during foraging [1175, 1176].

FEEDING

Diet: Can vary both geographically and seasonally. Primarily small (mainly 75-200 mm) schooling fish, found in the water column or on the sea floor. Small cephalopods (mainly Sepiolidae) also consumed, but less frequently than fish. Analyses of tissues from porpoises bycaught at 4 Scan-dinavian localities (from North Sea to Barents Sea), using stable isotopes and trace element cadmium, correlated well with both bathymetry and latitude, indicating a shift in feeding habits from pelagic prey species in deep N waters to more coastal and/or demersal prey in relatively shallow North Sea and Skagerrak [381]. This supports dietary studies from various geographical regions using stomach contents. In France, mainly blue whiting Micromesistius poutassou, scad Trachurus trachurus, and hake *Merluccius merluccius* [304]. In Germany, mainly sole Solea solea and cod Gadus morhua [692] or sandeels (Ammodytidae) and sole [112]. Herring Clupea harengus, sprat Clupea sprattus and gadoids (particularly cod and whiting Merlangius *merlangus*) predominated in large samples (n =179, n = 145 stomachs) from Denmark and Scandinavia respectively [2, 117, 154, 1039]; gadoids (particularly whiting and *Trisopterus* spp.), sandeel and gobies Gobiidae predominated in large samples (n = 100, n = 58) from GB [746]; gadoids (mainly whiting) and gobies were the main species in a sample of 62 from the Netherlands [1039]. From 188 stomach samples, Scotland (mostly E coast) main prey were whiting and sandeels, although there were differences between regions, seasons and years [1037]. Off Ireland, mainly Trisopterus spp., whiting, and herring [119]. Echosounder survey of porpoiseprey associations, Shetland, found significant spatiotemporal associations only with sandeel, despite abundance of gadoid fish (whiting and saithe Pollachius virens), which presumably not favoured when sandeels abundant [348].

In much of North Sea, herring became scarcer in the 1970s. Where herring present, frequently major component of diet [2, 423, 698, 950, 951, 963], presumably because fatty and energy rich [344]. In parts of North Sea and in Baltic, stomach contents include gobies as well as cephalopods (Sepiolidae), crustaceans, polychaetes and other molluscs [113, 692, 738, 1039]. **Feeding methods:** Little is known of how porpoises find and catch their prey in the wild (although several recent captive studies [599, 1176]). Circumstantial evidence that seasonal movements into coastal waters of British Isles, and longer-term status changes in North Sea, related to timing of spawning of herring, sandeels and gadoids [344, 348, 975].

Food requirements: Not well understood; preliminary work with captive animals suggests that adult porpoises require a daily ration of 4–9.5% of body mass, and juveniles up to 15% [599, 645, 717]. Porpoises increase food consumption in the late summer and increase their body weight, reach peak weight with increased fat storage by midwinter [712, 717]. This aids insulation in the cold months and provides a temporary energy surplus.

BREEDING

Young born mainly May–August though some as early as March; peak in June [6, 375, 598, 708, 711, 805, 1108]. Some evidence for seasonal movements nearshore in various areas around British Isles, may be related to parturition or calfrearing during summer [346, 348, 357].

Mating season April–September, with a peak in July–August; gestation period *c*.10–11 months; calving interval 1–2 years [375, 598, 708, 713, 1108]. Lactation period may last up to 10 months [711, 713, 805], with calves starting to feed independently after *c*.2–3 months [348]. Age at sexual maturity 3–5 years, little difference between sexes [7, 708, 711, 713].

POPULATION

From line transect surveys (SCANS I) conducted July 1994 [481], population estimated at 341 366 (CV = 0.14; 95% CI 260 000–449 000) from North Sea (c.250 000), Baltic (33 000 in Kattegat/ Skagerrak), Channel (0) and Celtic Sea (36 000). In Norwegian waters, estimates of 11 000 (95% CI: 4 790–25 200) for Barents Sea and Norwegian waters N of 66° N, and 82 600 (95% CI 52 100– 131 000) for S Norway and N North Sea, made during July 1989 [136]. Repeat survey, July 2005 (SCANS II), covering a wider area (continental shelf seas from SW Norway, S to Atlantic Portugal), gave an estimate of 386 000 (CV = 0.20) [478].

Longevity relatively short, usually up to 12 years, but maximum of 24 years in both sexes [708, 711, 713].

MORTALITY

Suffers predation from sharks (including Greenland shark, great white shark and mako) [63, 1144, 1239], and killer whales [340, 547, 573]. In Moray Firth, NE Scotland, and Cardigan Bay, W Wales, also

attacked by bottlenose dolphins [575, 1018].

PARASITES AND PATHOGENS

Whale-lice *Isocyamus delphinii* found on Dutch animals [401]. 22 helminths reported [955]. Internal parasites include the nematodes *Anisakis simplex* (stomach), *Stenurus minor* (cranial sinuses), *Pseudalius inflexus* (bronchi, lung, and heart), *Torynurus convolutus* (bronchi), *Halocercus invaginatus* and *H. tauricus* (in lungs); trematode *Campula oblonga* (bile and pancreatic ducts); *Crassicauda* sp. (subdermally in blubber); cestode *Diphylobothrium stemmacephalum* (intestine) [48, 89, 92, 93, 304, 441, 442, 487, 713, 955, 1097].

HEALTH STATUS

Some from British waters had morbillivirus infection, although not thought to be cause of death [611, 1222]; antibodies to morbillivirus found in porpoises from Bay of Fundy [334] and British Isles [173] although its significance as a cause of mortality remains uncertain. In a large sample, 32% had positive antibodies to *Brucella* [576], and a Dutch sample gave 27% positive (n = 70) [1]. Lung infections a common cause of death [577]. Frequent pox lesions on skin [88].

RELATIONS WITH HUMANS

Living in Europe mainly on the continental shelf, is exposed to a variety of human activities. Was formerly hunted in drive fisheries in the Baltic and off Faroes. However, major threats currently appear to be fishery conflicts. Incidentally caught in a variety of fishing gear: bottom-set gillnets for hake, cod, turbot and sole; fixed nets or traps for cod or salmon; herring weirs; trawls, drift nets, and purse seines for cod, herring or plaice. Recent independent observer schemes estimate annual bycatches in English and French bottom-set gillnet fisheries of at least 6% of the harbour porpoise population (2237 out of an estimated population of 36 280) in the Celtic Sea W of Cornwall; Danish bottom-set gillnet fishery killed 4% of the population in C and N North Sea (6785 out of an estimated 185 000) [481, 1162, 1182], though have decreased recently [1183]. Bycatches also identified as main cause of mortality (at least 28%) for stranded porpoises in England and Wales [631]. Autopsies similarly showed that bycatch caused at least 50% of stranded porpoises in the Netherlands, 1990s [425], and even higher recently [687]; similar figure for German porpoises [1077].

Examined for pollutants in many areas (reviewed in [16, 1226]). High levels of particular pollutants (notably organohalogen compounds such as DDT and PCBs, heavy metals such as mercury, copper, and zinc) found in small samples

from certain locations (e.g. the Netherlands [644]; Sweden [886]; NW England [672], but levels of some compounds (particularly DDT) have decreased recently in parts of the North Sea and Baltic [16, 460]. Both organochlorine and heavy metal levels generally low in British and Irish waters [671a, 672, 770, 1003, 1218], but PCB levels still high enough to cause concern in some localities, early 1990s [16], including Moray Firth, NE Scotland [1218], and the Netherlands [1045]. Despite slight decrease over the last 20 years, PCB concentrations in many GB-stranded porpoises, 1989-2002 high enough to cause adverse physiological effects in other mammals [580, 928]. Brominated flame-retardants highest in N Irish Sea (median value 2.9 μ g/g lipid, Irish and Scottish coasts), and W coast of Scotland (5.1 μ g/g lipid) [1264].

Effects of these pollutants not clearly known; PCBs cause immunosuppression as well as reproductive impairment [16, 1136]. Females can transfer organochlorine compounds to their fetuses. Whereas no correlation initially found between PCB levels, body condition and cause of death in GB porpoises [663], nor in organochlorine levels and adrenocortical hyperplasia [662], mortality from infectious diseases considered to be associated with chronic exposure to both PCBs [471, 579] and mercury [114] in a much larger sample.

Often live in the vicinity of vessel traffic, may experience sound disturbance as well as danger of ship strikes. Off Shetland, porpoises showed shortterm avoidance of speedboats and large ferries, although reactions varied with group size, social status, and season [348, 349, 359]. Pile-driving activities during windfarm construction shown to result in both short-term and longer-term avoidance by porpoises [227, 1141].

Legally protected in European, British and Irish waters (Table 12.1). Listed by IUCN [971] as 'vulnerable'.

LITERATURE

General review [960]; aspects of biology, diet, management and conservation well covered in special IWC issue [135] and a NAMMCO volume [499]; anatomy and physiology reviewed in [827, 962] and feeding in [1031].

PRINCIPAL AUTHORS

P.G.H. Evans, C.H. Lockyer, C.S. Smeenk, M. Addink & A.J. Read

FAMILY DELPHINIDAE (DOLPHINS)

The most diverse family of cetaceans, with 34–36 species in 17–18 genera [558, 971, 945, 1245]. Relationships within Delphinidae poorly understood [962]. Mostly small, fast-swimming, predators of fish, though largest take other mammals and birds. In British waters, 7 species, each in a different genus, occur regularly, and another 4 occur irregularly.

Bottlenose dolphin Tursiops truncatus

Delphinus truncatus Montagu, 1821; R. Dart, Devon. *Dolffin trwyn potel* (Welsh); *muc-bhiorach* (Scottish Gaelic); *deilf bolgshrónach* (Irish Gaelic).

RECOGNITION

Robust dolphin (Plate 16) with short, stout beak. Melon clearly distinct from beak. Coloration generally counter-shaded tones of grey. Some subtle patterning but no strongly contrasting colour patches (cf. other dolphins). Dorsal fin tall, slender, sickle-shaped, placed midway along back. Usually identified by eliminating other species first. Can be confused with harbour porpoise and white-beaked dolphin. Key features are coloration, dorsal fin, blunt beak and demarcated melon.

Behaviour at sea variable. May swim alone or in schools of up to 50 individuals; rarely, schools of hundreds. Often boisterous, with leaps and splashing, readily approach boats and ride pressure waves.


DESCRIPTION

Body: Robust, torpedo-shaped; stout head with blunt bottle-end beak. Abrupt junction between upper jaw and beak. Dorsal fin central on back, tall, generally sickle-shaped, but can be triangular, particularly in young animals. Flippers pointed. Moderately keeled tail stock, tail flukes with deep median notch.

Coloration: Variable. Generally counter-shaded; black, brown or dark grey on back, lighter grey flanks and white or cream on belly. Calves generally paler, often light grey, cream or olive. Neonates marked with several vertical pale bars at intervals along body. Adults may have indistinct cape from apex of melon broadening from blowhole to dorsal fin. Skin frequently marked with pale scars, particularly around jaws. Discoloured skin patches from disease common in British waters.

Skull: Broad with short rostrum. Teeth stout and conical, 19–26 per quadrant (Fig. 12.20). Tooth enamel smooth, tips often worn flat. Morphology

Plate 16: Cetaceans



 A Pygmy sperm whale Kogia breviceps
 B Bottlenose dolphin Tursiops truncatus
 C Atlantic white-sided dolphin Leucopleurus acutus
 D White-beaked dolphin Lagenorhynchus albirostris
 E Fraser's dolphin Lagenodelphis hosei
 F Striped dolphin Stenella coeruleoalba
 G Melon-headed whale Peponocephale electra
 H Harbour porpoise Phocoena phocoena
 I Short-beaked common dolphin Delphinus delphis Bottlenose dolphin

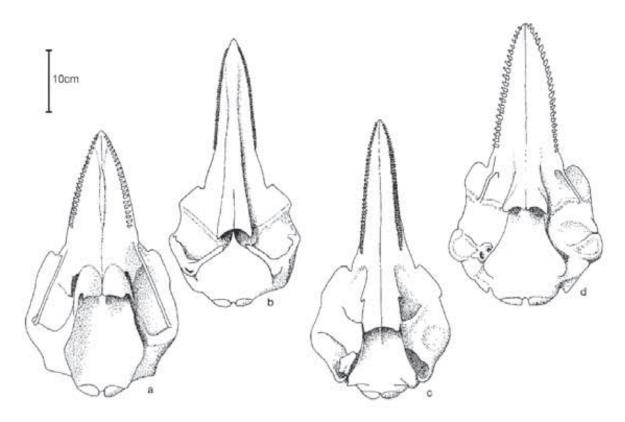


Fig. 12.20 Palates of (a) white-beaked, (B) common, (c) striped and (d) bottle nose dolphins, to show longer beaks with more (*c*.45) teeth of common and striped dolphins, and the characteristic grooves in the palate of common dolphin (*drawn by D.W. Yalden*).

variable between regions and habitats, typically larger and more robust in colder climates.

RELATIONSHIPS

Tursiops recently split into 2 species: bottlenose dolphin *T. truncatus* widespread, in tropical and temperate waters worldwide, including around British Isles; Indo-Pacific bottlenose dolphin *T. aduncus*, restricted to coastal waters of warm temperate–tropical Indo-Pacific. Genus remains under review, may be split further in future. Genetically close to *Stenella* and *Delphinus*, though phylogeny within Delphinidae not well resolved [962].

MEASUREMENTS

Highly variable between regions. Animals around British Isles perhaps amongst world's largest. Length: newborn c.1.20–1.30 m, adult *c*.3.20 m (female), *c*.3.42 m (male) [1024]. Weight to 365 kg. Age and length at sexual maturity unknown for European populations. Likewise, level of sexual dimorphism unknown, but adult males in W Atlantic 10% longer than females [1154].

VARIATION

Highly variable in morphology, pigmentation and

behaviour across range and habitats. Distinct ecotypes identified in adjacent inshore and offshore areas off E USA and S Africa. Ecotypic and other variation not described for NE Atlantic but other differences include ranging patterns, social organisation and disease [701, 1242, 1251]. Significant genetic variation found in coastal dolphins in British and European waters, boundaries coinciding with transitions in environmental features such as surface salinity, productivity and temperature [832, 901]. Local populations (e.g. off NE Scotland) have lower genetic diversity [901].

DISTRIBUTION

Worldwide in coastal and offshore tropical and temperate waters. In NE Atlantic, locally common from N Africa to N Scotland (Fig. 12.21). Degree of site fidelity in coastal habitats variable: groups apparently resident in Scottish NE coast, Sound of Barra (Scotland), Cardigan Bay (Wales) and Shannon estuary (Ireland) [360], but other groups off Cornwall, Devon (England) and W Isles (Scotland) more mobile. Probably once common in S North Sea [1177]. Current N limit of coastal range, N Scotland. Frequent sightings at or beyond the continental shelf break, offshore distribution extends N at

12 Whales, porpoises and Cetacea: Order Cetacea

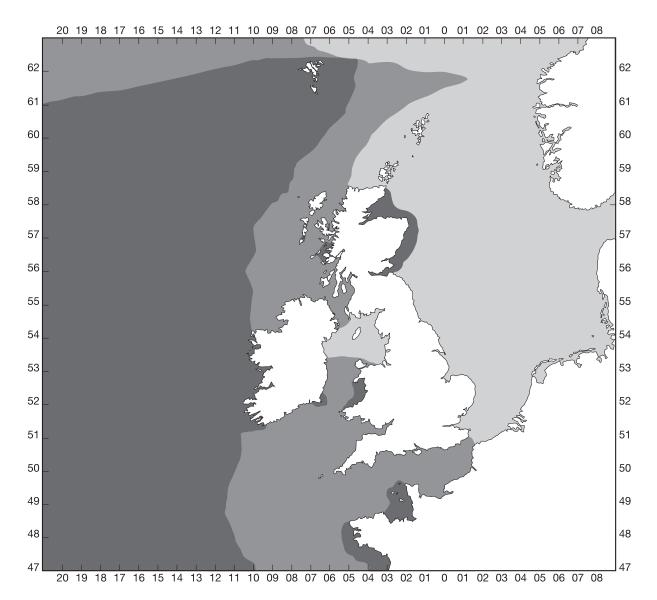


Fig. 12.21 Bottlenose dolphin *Tursiops truncatus*: distribution around British Isles.

least to Faroes [767, 973]. Little known about ecology of offshore animals though often associated with pilot whales *Globicephala melas*. Relationship between offshore and coastal bottlenose dolphins unknown. Local migrations in coastal areas probably driven by prey availability [1251, 1241]. Lone animals occasionally resident in small coastal areas, may associate with humans [707].

HISTORY

Genus *Tursiops* arose *c*.5 mya. *T. truncatus* in fossil record from Pleistocene, recovered from Atlantic and Pacific basins and coastal habitats. Most evidence from area around Mediterranean but specific point of origin unknown [101].

Known in British waters from Anglo-Saxon era (7th–10th centuries AD), when archaeological evidence indicates targeted fishery of population

near the Humber estuary [514]. This population now apparently extinct, other similar changes elsewhere: dolphins in S North Sea became increasingly rare during 20th century, new groups appeared to have settled during the 19th or 20th century (Moray Firth, Scotland; Cornwall, Devon) [342, 1159, 1177, 1240, 1251]. Thus coastal communities can be dynamic and result from extinctions or changes in distribution. Such range shifts may be rapid or gradual, taking a decade or more [1244].

HABITAT

Cosmopolitan in British waters: found offshore, at the shelf break and close inshore. Inshore distribution includes estuaries and harbours; brief forays into fresh water. Areas of strong tidal currents and steep bottom relief particularly favoured [492].

SOCIAL ORGANISATION AND BEHAVIOUR

Most often found in small schools (2–50); sightings of single animals or hundreds comparatively rare. School size generally correlated with habitat; larger schools in more open and offshore environments (Fig. 12.22). School composition best studied in coastal areas where schools dynamic, change composition frequently, forming 'fission-fusion' societies. Small groups (20 animals) more stable, typically a mixture of males, females, calves and adults. Seem to show longerterm associations. Studies in N America, Australia suggest that adult females with young preferentially associate with other females and their calves, subadults with other subadults, and adult males form stable alliances with other males of similar age [275, 1107, 1221]. Male alliances thought to influence female movements and mating partners; this not observed in British dolphin communities, males may adopt a different mating strategy [1240].

Cooperation between individuals common, includes baby-sitting and coordinated hunting; with increased defence against predators and infanticide [904], probably main reasons for sociality of this species. Relationships between individuals complex, suggest high degree of individual recognition, long-term memory of previous encounters [275]. Generally slow swimmers (*c*.4 km/h), can reach 54 km/h [716]. Frequently approach boats to ride pressure waves. Surface behaviour diverse, includes breaches, slapping tails on the surface, side-rolls and a variety of exhalations including rapid loud exhalations and blowing raspberries. Functions of these behaviours poorly understood.

Vocalisations: Diverse. Echolocation clicks (used for orientation and foraging) are intense, short duration, broadband clicks (40–130 kHz) [68]; broadcast in episodic trains, can continue for duration of dive, culminate in buzzes and whines as approach target. Burst pulse vocalisations (barks, yelps and donkey brays, 0.2–16 kHz,) may have a variety of social and feeding-related functions [564]. Whistles, pure-tone frequency-modulated calls ranging from 2–20 kHz, produced in social contexts.

FEEDING

Diet: Generally considered selective opportunistic; includes a wide variety of benthic and pelagic, solitary and schooling, fish and cephalopods. Individuals may specialise on particular prey species or switch as availability changes particularly with area and season. Documented prey in British waters include gadoids (cod, saithe, whiting, haddock), salmon, sprats, sandeels, flatfish and cephalopods [1034].



Fig. 12.22 Cetaceans often form mixed schools, here long-finned pilot whales (foreground) and bottle nose dolphins (*photo D. Stroud*).

Feeding methods: Independent and cooperative feeding observed. Local topography, shore line, water surface or tidal interfaces, may be used to herd prey [493, 701, 715]. Exploits human fisheries in several parts of the world, particularly trawling and gillnets. Other than direct competition for prey and accidental capture in fishing nets, few interactions between human fisheries and bottlenose dolphins in British waters are known. Echolocation undoubtedly important for prey detection, may also use passive listening and vision. Probably feeds day and night.

Food requirements: Captive dolphins consume 3–6% of body weight in food per day.

BREEDING

Mating system unclear but violent interactions between males, heavy body scarring, subtle size dimorphism and formation of male–male alliances suggest competition for access to females. In addition, large testis size and high concentrations of spermatozoa in ejaculate imply polygamy. Thus probably a promiscuous system, each sex mating with several partners, but plasticity in behaviour and morphology suggests that mating systems may vary between populations.

Females are spontaneous sporadic ovulators, cycling repeatedly within season. Males may be sexually active throughout the year with prolonged elevation of testosterone during the mating season(s). Single calf (twins exceptionally rare), gestation c.12 months. Extended season for births, though peak May-November in British waters [340, 1240], may be timed to coincide with warmest water temperatures. Sex ratio of births *c*.1:1. Specifics of female behaviour associated with the birth unclear. Frequent claims of nursery areas, but evidence lacking. Calves dependent on milk for 18-20 months. Weaning gradual, suckling may last several years. Mating and pregnancy occur while previous calf still associating with mother. Calf may leave mother at birth of subsequent calf or remain in association. Interbirth interval variable from 2 to 5 years, generally shorter if calf dies prematurely.

Neonates swim and breathe without aid immediately after birth, gain hydrodynamic advantage from mother by positioning just below and behind her dorsal fin. Breaths taken during awkward lunges through the water surface. Sucking frequent when mother stationary or swimming. Calves gradually become more adept at swimming and gain independence, interacting with males and females from a wide range of age groups. Levels of independence displayed by calf thought to be a compromise between increased social learning and elevated chances of predation or infanticide. Fathers probably play no part in raising young.

Growth rates greatest during period of suckling, i.e. first 1.5–2 years. Asymptotic size reached around or shortly after puberty. Age at sexual maturity varies regionally, around 5–13 years (females), 10–15 years (males) [1220]. Males may reach >20 years before attaining breeding status [1220]. Females appear to reproduce throughout life, without reproductive senescence. Precise ageing possible by examining tooth sections. Off Florida, females may live to 50 and males to 40–45 years.

POPULATION

Estimates of inshore dolphins around the British Isles total at least 490 individuals [80, 465, 549, 1228, 1243]; at least 85 occur coastally in the English Channel and off W France [702]. Wide-scale SCANS-II survey, 2005, W European continental shelf waters (W Baltic, North Sea and Atlantic margin as far as S Spain) estimated 12 600 bottlenose dolphins in this area (CV=27%), mostly offshore. Numbers W of continental shelf break unknown.

MORTALITY

Causes of death diverse. Disease probably most common cause, killer whale or shark predation less frequent in British waters than elsewhere. Death from attack by other bottlenose dolphins, physical injury, hypothermia, natural poisoning, starvation and mother–calf separation recorded. Eventual mortality often the result of several factors in combination.

PARASITES/COMMENSALS

Of all cetaceans, parasites and diseases of bottlenose dolphins best known due to worldwide distribution, prevalence in captivity and frequency of stranding. Range of organisms diverse [1220]. Ectoparasites including barnacles and remoras generally common, but rare off NW Europe. Endoparasites diverse and common, include trematodes, cestodes and nematodes. Viral, bacterial, protozoan and fungal pathogens frequently described [1220].

RELATIONS WITH HUMANS

The best-known and most widely exhibited of all dolphins in aquaria. Lone wild individuals sometimes associate with bathers and small vessels [707]. Coastal populations increasingly targeted for dolphin-watching activities. Anthropogenic threats diverse. Hunts outlawed but direct physical injury from boat strikes, underwater explosions, and entanglement in fishing equipment occur [147, 856, 993]. Organochlorines,

heavy metals, petrochemicals and other toxins thought to affect immune and reproductive abilities [584]. Habitat alteration and overfishing may reduce prey abundance [905], and noise disturbance may disrupt social communication and foraging [993].

Legally protected in European, British and Irish waters (Table 12.1). Key bottlenose dolphin habitats in the Moray Firth and Cardigan Bay designated as Special Areas of Conservation under EU Habitats Directive (see Chapter 4).

LITERATURE

General review [1220], see also species account in [922].

AUTHOR

B. Wilson

GENUS Stenella

Coined by Gray in 1866, *Stenella* considered a subgenus of *Steno* until Oliver raised it to a genus in 1922. Widely distributed, mainly in warm and temperate waters. *Stenella* generally considered to include 5 species of long-beaked slender dolphins [910, 917]: only 1, *S. coeruleoalba* in European waters; pantropical spotted dolphin *S. attenuata*, worldwide in tropical waters; spinner dolphin *S. longirostris*, also worldwide in tropical waters; clymene dolphin *S. clymene*, in tropical and subtropical Atlantic; Atlantic spotted dolphin *S. frontalis*, also in tropical and warm temperate Atlantic. Also a number of poorly differentiated forms; taxonomy has been very confused.

Striped dolphin Stenella coeruleoalba

Delphinus coeruleo-albus Meyen, 1833; off Rio del Plata, E coast of S America *Delphinus styx* Gray, 1846; S Africa. *Delphinus euphrosyne* Gray, 1846 N Pacific. Euphrosyne or blue-white dolphin; *deilf riabach* (Irish Gaelic).

RECOGNITION

Small, swift dolphin (Plate 16) with slender beak, superficially resembling common dolphin but shorter beak. Always in groups. Frequently breaches clear of water, showing black lateral stripes from eye to flipper and eye to anus that give its name; distinctive light grey blaze on upper flanks, above and behind eye to side of dorsal fin; lacks yellow patches of common dolphin. Skull with similarly numerous teeth but lacking deep palatal grooves of common dolphin (Fig. 12.20).

DESCRIPTION

Slender torpedo-shaped body with elongated beak (to c.10-12 cm). In each jaw, 39–50 pairs of sharp, slightly incurved teeth (c.3 mm in diameter). Distinct groove separates beak from forehead. Coloration variable, dark grey or bluish grey on back, lighter grey flanks, and white belly. 2 distinctive black stripes on flanks, 1 from eye to anus (often doubled by a secondary thinner and lighter stripe originating from this band and turning downwards towards the flippers) and a 2nd thick black stripe from below eye to flippers (Fig. 12.23). Conspicuous light grey blaze originates above and behind eye, narrowing to point below dorsal fin; posterior part of flanks light grey sometimes upwards over dorsal surface of tail stock. Tapering, black flippers inserted in white region, although some individuals show rather pale flippers towards base; slender sickle-shaped, centrally-placed, black dorsal fin. Narrow tail-stock with no obvious keel; dark tail flukes with median notch.

RELATIONSHIPS

Molecular evidence suggests that *S. coeruleoalba* closest to *S. clymene*, then *S. frontalis*; also close to *Delphinus*. Spotted and spinner dolphins *S. attenuata*, *S. longirostris* should probably be in a different genus [763].

MEASUREMENTS

Length: newborn *c*.0.80–0.95 m; at sexual maturity 1.94–1.97 m (female), 2.01–2.28 m (male); adult female 1.85 m (mean) to 2.25 m (max.), male 2.0 (mean) to 2.4 m (max.) Weight: newborn 7–10 kg, adult mean 70–90 kg, max. *c*.130 kg [310, 674, 948].

VARIATION

Some intraspecific variation in pigmentation [59, 409, 1169]. Specimens from NE Atlantic longer, heavier than those from Mediterranean [60, 310]; these 2 populations are genetically distinct [167, 426, 1170]. Within Mediterranean population, specimens from S seem to be longer than those from N [208], and inshore and offshore dolphin groups significantly differentiated genetically [430]. No skeletal differences detected between E and W Atlantic populations [60]. Nuclear and mtDNA indicate Atlantic population more genetically diverse than Mediterranean one, the latter having significant heterozygote deficiency [167, 1170]. Bycaught striped dolphins from Celtic Sea showed no significant genetic differentiation (using 13 microsatellite loci) from ones stranded on SW coast of Ireland; both had similar low levels of genetic diversity to Mediterranean population [788].




Fig. 12.23 Striped dolphins, showing the eponymous stripes (photo M. Reichelt).

DISTRIBUTION

Worldwide, mainly in tropical and warm temperate waters. In NE Atlantic, occurs mainly offshore from the continental shelf of Spain, Portugal and France (also in W Mediterranean). An occasional visitor around British Isles, recorded mainly from SW [120, 346, 358, 360]; occasionally strays in shelf waters further N to Scotland, where both sightings and live strandings recorded [346, 360, 1074] (Fig. 12.24). Records in mid Atlantic to 62° N suggest that distribution offshore extended northward by Gulf Stream [346, 358, 360].

Only 5 strandings (average 0.09/year) on British and Irish coasts 1913–1969; 9 strandings (average 0.60/year) 1970–1984; sharp increase, to 145 strandings (average 9.67/year), 1985–1999 [120, 188, 408, 816, 1002, 1072, 1074]. Some earlier *Stenella* may have been misidentified as *Delphinus*, as possible also with some Irish specimens [120, 867], but recent increase in both strandings and sightings, including records since mid 1980s from Scotland, indicate that species is ranging further N, possibly reflecting warmer sea temperatures [346, 360]. Has also been recorded recently from Icelandic, Danish, Swedish and Norwegian waters (with sightings up to 66.5° N) [144, 560].

Around British Isles (Fig. 12.24), most sightings July–September, whereas strandings

mainly December-March [120, 346, 360, 864, 1074].

HISTORY

No fossil material found. Often depicted in ancient Greek and Roman art.

HABITAT

An oceanic species of warm and temperate waters (modal SST, NE Atlantic, 19 °C); mainly occurs well beyond continental shelf in depths of >1000 m; occasionally comes on to the shelf, where recorded in waters of 60 m depth or less [360, 384, 386]. From Sea Watch database, 75% of sightings in NW European seas recorded at SSTs of 12.5–16.5 °C (total range including outliers 9.5– 18 °C), but upper limits likely to be skewed low since data come from N part of its range [54].

SOCIAL ORGANISATION AND BEHAVIOUR

Sightings in British and Irish waters either single individuals (sometimes in mixed herds with common dolphins) or more usually groups up to 30 individuals [346, 358, 973]. Elsewhere, group size may number hundreds or even low thousands of animals; in European Atlantic waters, groups of 6–60 most common [973], modal group size 30 [384]. May show strong segregation by age, some

Striped dolphin



Fig. 12.24 Striped dolphin Stenella coeruleoalba: distribution around British Isles.

schools entirely comprising immatures, and others mixed with mature and immature males and females [799]. Some evidence of segregation of sexes outside breeding season, especially around British Isles, where recent strandings predominantly males [120, 834, 1022, 1074]. Fast swimmer (13–25 km/h [665]); frequently breaches clear of water. May also bow-ride, although less inclined than common dolphins to approach vessels.

Vocalisations: Emits clicks from 0.3 to >100 kHz (max. source level 168 dB) at repetition rates of up to 900 clicks/s, and FM whistles from 3.5 to 28.5 kHz (mainly around 10 kHz, max. source level 170 dB) [1204, 1263].

FEEDING

Diet: In E North Atlantic, feeds on a variety of

meso- and benthopelagic fish, including sprat Sprattus sprattus, blue whiting Micromesistius *poutassou*, *Trisopterus* spp., *Atherina* spp., silvery pout Gadiculus argenteus, whiting Merlangius merlangus, hake Merluccius merluccius, scad Trachurus trachurus, bogue Boops boops, anchovy Engraulis encrasicholus, Chauliodus sloanei, garfish Belone belone, myctophids and gobies. Squid are also frequently taken, including Chirotheutis spp., Loligo spp., Histioteuthis reversa and H. bonnelli, Alloteuthis subulata, Todarodes sagittatus, T. eblanae, Ancistroteuthis lichtensteini, Illex coindetii, Abraliopsis pferrei, Onychoteuthis banksii, Brachioteuthis riisei, Sepietta oweniana, and Heteroteuthis dispar and crustaceans such as Pasiphaea multidentata, and P. sivado, Acanthephyra pelagica and Sergetes spp. [119, 138, 304, 675, 945, 996, 1032, 1113, 1253].

Fatty acid profiles from tissues of stranded animals along Scottish, Irish, French and Spanish

Atlantic coasts show no clear geographical separation, suggesting broadly similar diets [675]. However, stable isotope analysis of stranded animals from French Channel and Irish Atlantic coasts indicates a more oceanic diet for Irish specimens [296]. Stomach contents also differ geographically: haddock/saithe/pollack Trisopterus spp. and whiting more than 1/2 estimated prey weight in Scottish strandings; Trisopterus spp. and hake most frequently recorded from Irish strandings; in French Atlantic waters, 61% of estimated prey weight comprised a wide variety of fish, whereas squid Todarodes sagittatus and gobies together made up c.70% of prey weight in Galician strandings [675], and cephalopods comprised 56% of prey weight in bycaught animals from oceanic waters, Bay of Biscay, with fish (39%), particularly lanternfish, next in importance [996]. Probably change their diet as they move over the shelf [1113].

BREEDING

Reproductive parameters found to vary with exploitation pressure and populations [21, 309, 602]. Gestation period *c*.12 months, but lactation period between 8 and 20 (probably usually 12-14) months. Calving interval c.2-4 years. Sexual maturity reached at c.12/14 years and 182/180 cm (males/females) in Mediterranean; at 7-14 years, 211-228 cm (males) and 15-18 years, 194-197 cm (females) in E North Atlantic [309, 675]. In sample (n = 60) of Irish strandings and bycaught animals, age at sexual maturity was 15+ years (males) and 6-10 years (females) [621, 948]; asymptotic lengths were 233 cm (males) and 203 cm (females), although males exhibited a slower growth rate than females [1008]. Breeding season extended and probably variable: July-October in Mediterranean, mainly April-May in NE Atlantic [309].

POPULATION

Only population estimate for NE Atlantic covered continental shelf off SW Ireland and NW France (excluding Bay of Biscay) and NW Spain, extending up to 20° W: 73 843 (36 113–150 990) [454]. In NW Mediterranean, population estimated at 50 634 (32 254–79 488) [387], and for whole W Mediterranean basin, 225 000 (131 000–386 000) [385].

In NE Atlantic, sex ratio varied from 1:1.08 male:female in sample from tuna drift net bycatches (n = 406, 1992–1993 seasons), to 1:0.75 in a sample of stranded specimens (n = 761 from 1970 to 1999); both samples possibly unrepresentative because of age/sex segregation [269–271]. No significant variation in sex ratio from Irish strandings [621].

Longevity *c*.30–35 years, maybe up to 58 years [918]. No mortality rates calculated for European populations.

MORTALITY

Severe die-off due to morbillivirus infection in C and W Mediterranean, 1990–1992. Over 1100 carcasses were collected on Spanish, French and Italian coasts; nevertheless, not possible to evaluate impact on total population [18, 149, 903]. Most significant pathologies were subacute to chronic pneumonia, encephalitis and lymphoid depletion [323]. Did not affect all age classes equally: fully mature dolphins (11–20 years old) most affected [209]. Those that died during initial stages of morbillivirus outbreak (1990–1992) were significantly more inbred than those that died later [1170].

Possible predators are sharks and killer whale [271, 676].

PARASITES

Many parasites recorded, including 10 trematodes, 6 cestodes, 8 nematodes, 2 acanthocephalans and 9 crustaceans [952]. In European waters, frequently infested with nematodes, notably Anisakis simplex (which may provoke gastric ulceration [77]), Stenurus ovatus, Skrjabinalius guevarai, and Crassicauda spp. Other endoparasites include tapeworms (mainly Phyllobothrium delphini and Monorygma grimaldii, but also Strobilocephalus triangularis, Scolex pleuronectis and Tetrabothrium forsteri), and trematodes Pholeter gastrophilus, Nasitrema sp., Zalophotrema atlanticum, Campula rochebruni, C. palliata, Oschmarinella mascomai and acanthocephalan Bolbosoma vasculosum [4, 304, 308, 370, 442, 739, 869]. Ectoparasitic crustaceans Conchoderma auritum, Isocyamus delphini, and Xenobalanus globicipites, Lepas spp., Syncyamus aequus and Penella spp. [4, 75, 304, 308, 370, 442, 739, 869, 1109]. Oval or circular scars on skin caused by lampreys or remoras.

RELATIONS WITH HUMANS

Occasionally hunted in S Europe (including Mediterranean). Substantial bycatch in French tuna drift net fishery operating in an area from 44–51.5° N, includes Bay of Biscay from 6° to 21° W; annual catches around 1200, representing *c*.1.6% of estimated population in area [272, 453, 454]. Much smaller GB albacore driftnet fishery, 1995, caused estimated bycatch of 104 striped dolphins [1053]. Irish albacore driftnet fishery, 1996, caused estimated bycatch of 134 striped dolphins, extrapolated to 964 in 1998 due to increased effort [489]; these caught mainly on N edge of Porcupine Seabight, a gently sloping area of relatively high productivity, 500–2000 m in depth [1006]. Overall,

estimated *c*.12 635 striped dolphins killed incidentally by combined French, Irish and GB tuna driftnet fisheries, 1990–2000 [1005]. With recent ban on driftnets and change to pelagic trawls, number of Irish bycaught striped dolphins has declined (8 striped dolphins out of 145 cetaceans in 1999 [153].

High pollutant levels (max. 833 μ g/g wet weight PCBs and 706 μ g/g wet weight total DDT) found in blubber of striped dolphins from French Mediterranean [30]; mean levels much lower, show slight decrease over 1987–1993 [162]. Mµg/g dry weight in liver, W Mediterranean specimens [74], up to 42.6 μ g/g dry weight of cadmium in kidney [744]. Total PCB concentration may be twice as high in adult males as females, which transfer contaminants to offspring during gestation and lactation; pollutant concentrations therefore decline with age in females [161]. Mediterranean die-off due to morbillivirus infection probably facilitated by known immunosupressive capacity of PCBs; casualties contained high levels (up to 778 μ g/g wet weight in blubber) of PCBs and 440 μ g/g wet weight of DDT [14, 15, 160].

Never maintained successfully in captivity. Legally protected in European, British and Irish waters (Table 12.1).

LITERATURE

Worldwide review [918]; recent overview [61].

AUTHORS

P.G.H. Evans & A. Collet

GENUS Delphinus

Differs from all other delphinids by the deep lateral grooves in the palate (Fig. 12.20).

Common dolphin Delphinus delphis

Delphinus delphis Linnaeus, 1758; European seas. Short-beaked common dolphin; *dolffin cyffredin* (Welsh); *deilf cyffredin* (Scottish Gaelic).

RECOGNITION

Small, swift dolphin with long slender beak (Plate 16). Often attracted to moving vessels; frequently leaps clear of water revealing distinctive hourglass pattern of yellow and light grey intersecting patches on flanks. In stranded specimens, when colour pattern has disappeared, presence of deep palatal grooves in lateral-posterior part of palate distinguishes it from striped dolphin (Fig. 12.20).

DESCRIPTION

Slender torpedo-shaped body, with long (23-

34 cm) dark beak; 41-56 pairs of small, sharppointed teeth (diameter c.3 mm) in each jaw. Chevron-shaped groove separates beak from low, receding forehead. Dorsal fin centrally located on back, slender and sickle-shaped to erect. Coloration variable both within and between populations [362, 521, 790, 913]. Species best identified by unique 'hourglass' or crisscross colour pattern formed from interaction of dorsal overlay and cape, resulting in distortions of the usual delphinine lateral and ventral fields. Lower margin of dorsal overlay passes high anteriorly and dips to cross ventral margin of low-riding cape, yielding four-part pattern of dark grey to black uppermost portion or spinal field (cape under dorsal overlay); yellow thoracic patch, dirty grey posterior portion or flank patch (undiluted dorsal overlay/lateral field), and white abdominal field [922]. Accessory abdominal stripes more common on animals from N Atlantic; distal flank blaze is either absent or less conspicuous on animals from the N Pacific [31, 521]. Dorsal fin black, but often with large creamy central patch; flipper variable, from black to light grey, particularly in E North Atlantic. Tail flukes dark grey or black, with distinct median notch. Anomalous pigmented forms described in several regions including NE Atlantic [921].

Distinct stripe runs parallel to lower margin of cape, from flipper to anus, passing below corner of gape and fusing with lip patch at >1/2 of gape length in NE Atlantic population [31]. Coloration of area adjacent to genital blaze is sexually dimorphic, males displaying prominent black blaze just above the genital opening, and females a narrower band of black and grey counter-shading [363].

RELATIONSHIPS

Both morphological and genetic data suggest 2 species: short-beaked common dolphin Delphinus *delphis* and long-beaked common dolphin *Delphinus* capensis; latter possibly contains 2 subspecies in Indo-Pacific region, nominate D. c. capensis and the extremely long-beaked D. c. tropicalis [521, 572, 833, 1012]. Recent research fails to confirm reciprocal monophyly of *D. delphis* vs *D. capensis* [33, 684]; have perhaps only very recently diverged [33, 626]. Overall, D. delphis populations, although highly morphologically variable, show low genetic differentiation (with evidence of gene flow across oceans), reflecting high mobility and a fluid social structure (by contrast, D. capensis exhibits high differentiation [833]). Closest to some of Stenella spp. (see above).

In N Atlantic, anatomical and genetic evidence concur that only short-beaked common dolphin present [33, 824, 833, 1184, 1224].

MEASUREMENTS

Length: newborn 90–110 cm [268, 821], average 93 cm [1]. *D. delphis* in NE Atlantic among largest documented, with maximum body lengths 250–270 cm [404, 406, 408, 485]. However, since 1980s max. body lengths of 250 cm (males) and 230 cm (females) reported, with most individuals <230 cm [268, 919, 821, 1087]. Weight: newborn 8–10 kg; mature individuals up to 135 kg.

Sexual size dimorphism evident, with ratio of 1.06 (male:female) for body length in NE Atlantic; some cranial and other body measurements also exhibit sexual dimorphism [820, 821]. Mature males have prominent postanal hump [821].

DISTRIBUTION

Occurs worldwide, in both temperate and tropical waters. In NE Atlantic, ranges widely from subtropical waters off Africa to 70° N [217, 345,

360, 363, 496, 1216]. Occurs along mid-Atlantic ridge S of Charlie Gibbs Fracture Zone, in areas of higher SST (14 °C), and from E North Atlantic to 35 °W [217, 1200]. In W North Atlantic mostly reported between the coast and continental shelf; suggests that during summer may be distributed across entire N Atlantic. Majority of on-shelf sightings reported below 60° N latitude, and more northerly incursions offshore likely to be influenced by warm currents of N Atlantic Drift [360, 973]. On GB continental shelf, common in W half of English Channel and S Irish Sea (particularly around Celtic Deep); in smaller numbers N to Sea of Hebrides and S part of Minch [360]. Also common S and W of Ireland [122]. In some years (e.g. since c.2000), occurs further N and E in shelf seas - in N Hebrides, around Shetland and Orkney, and in N North Sea [360, 732], probably due to stronger flow of N Atlantic

20 19 18 17 16 15 14 13 12 11 10 09 08 07 06 05 04 03 02 01 0 01 02 03 04 05 06 07 08

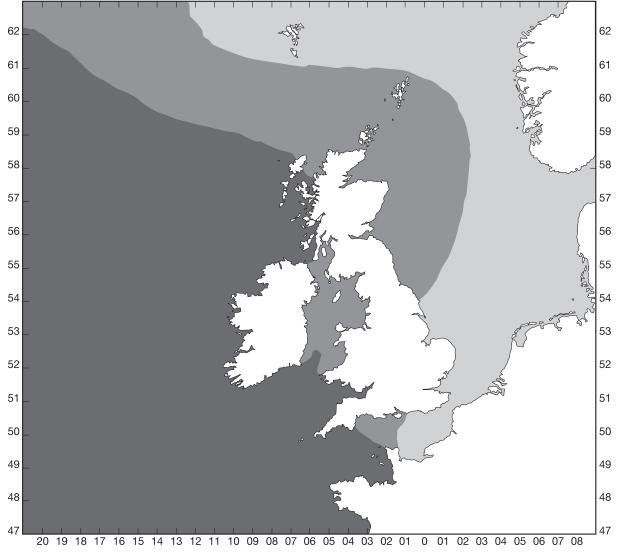


Fig. 12.25 Common dolphin Delphinus delphis: distribution around British Isles.

current. Generally rare in C–S North Sea and E English Channel [360, 973] (Fig. 12.25).

Distribution patterns in European seas show long-term changes. During 1930s-1970s, more strandings along Dutch and Danish coasts [91, 629], coinciding with decline along Irish and English coasts; strongly suggests a shift in general distribution [345, 356, 404, 406, 819, 824, 1071]. Decrease in strandings along English coastline appeared to coincide with changes in fish stocks off SW coast of England, and an increase in SST (Russell cycle) between 1920s and 1960s; result was that herring and whiting (along with other fish) became scarcer in English Channel, shifted their distribution northwards, with common dolphins following [356, 404, 824, 1111]. Since 1965, conditions of 1920s have returned, and have been more strandings of common dolphins along SW coast of England [361], S and W coasts of Ireland [819].

In W Scotland, sightings peak in June–July, then decline markedly; in Irish Sea, numbers peak in summer but continue to be present through winter, particularly in S [353, 360]. In W English Channel, S to Bay of Biscay, also occurs year-round, but numbers highest in winter [172, 360, 859].

HABITAT

Distribution correlated with prominent undersea topography such as seamounts and sea escarpments [362, 363], and continental slope waters [429, 1059]. From Sea Watch database, 75% of sightings in NW European waters occurred at SSTs of 11.5–15 °C (total range including outliers 6–19 °C [54].

VARIATION

Using genetic (mtDNA and microsatellite) and morphometric analyses of cranial specimens, low genetic differentiation reported between NE and NW Atlantic *D. delphis* populations, suggesting either recent separation or at least some gene flow [833, 1224].

Cranial morphometric analysis reveals population differentiation within E North Atlantic; female Portuguese common dolphins segregated from more northerly regions, may mix with those in the Mediterranean or further S [824]. No significant variation between W Mediterranean and adjacent North Atlantic (Straits of Gibraltar, Portugal), indicating gene flow [831]. Little differentiation between areas within NE Atlantic, suggesting high levels of gene flow [833, 789, 1184], with low or non-significant F_{st} values and high number of shared haplotypes, although significant F_{ST} values reported using cytochrome *b* gene for both males and females within NE Atlantic [33], but sample sizes small.

Contaminant studies (cadmium levels) suggest 2 ecological stocks, in neritic and oceanic waters, Bay of Biscay, but also based on small sample sizes (from oceanic stock) [667].



Fig. 12.26 Common dolphins leaping (photo P.G.H. Evans).

SOCIAL ORGANISATION AND BEHAVIOUR

In NE Atlantic, usually travel in schools of 6–15 individuals (Fig 12.26); larger concentrations, hundreds or even thousands, sometimes observed, associated with feeding or large-scale movements [217, 340, 453, 721, 973, 1174].

Commonly bow-rides; exhibits a variety of above-surface activities, including forward and side breaches, somersaults, and tail-smacking. One, radio-tagged in NE Pacific, travelled 270 nautical miles (500 km) from capture site in 10 days [362], and even greater movements documented in E tropical Pacific [293]. Generally very agile and active, travelling at 15–20 km/h, sometimes twice as fast. Maximum recorded dive depth 280 m [362].

Evidence of age and sex segregation from sightings, mass live strandings and bycatch observed during both summer [353, 444] and winter [284, 819, 826]. In Portuguese bycatches, spring–summer, sexually mature females found only with young calves; sexually immature males either formed separate groups or joined mature male groups, with complete absence of sexually immature female groups [1087]. Elsewhere in Pacific [371] and off New Zealand [842], nursery groups and male bachelor groups reported, although large mixed groups comprising juveniles, mature males, mature females and their calves also observed [843].

Vocalisations: Include whistles of 1–50 kHz (mainly 5–20 kHz, duration 0.05–2.02 s, max. source level 172 dB); echolocation clicks, not adequately described but may reach 150 kHz (max. source levels 170 dB) at repetition rates of 30–200 clicks/s; pulsed calls, i.e. 'buzzes' and 'barks' [57, 361, 809, 1132, 1204]. Clicks and whistles may be produced simultaneously [335].

FEEDING

Diet: Includes variety of fish and squid. Reported to be opportunistic feeder [1259], but in NE Atlantic diet predominately comprises a few main species, which vary depending on season and region. Horse mackerel, mackerel, Norway pout and sardines dominant in stomachs of stranded specimens from British Isles, but other species included whiting, herring, scad, sprat and sandeel [119, 280, 451, 663, 902, 1029]. Cephalopods included mainly Loligo spp., Alloteuthis subulata, Ancistroteuthis lichtensteini, Todarodes sagittatus. T. eblane and Sepiola atlantica, although other squid species, octopus and cuttlefish also consumed. In French inshore waters, 4 taxa contributed to majority of dietary remains: anchovy, sardine, horse mackerel, and Trisopterus spp. [780]. Diet displayed strong inter-annual and seasonal variations, reflecting prey availability in area [780]. In Portuguese waters, sardine, blue whiting, *Atherina* sp., *Trachurus* and scombrid species comprised 84% of total estimated weight, with *Sardina pilchardus* most important [1086]. In Galician waters, blue whiting and sardine together comprised >56% of prey weight consumed; main cephalopods *Loligo vulgaris* and *L. forbesi*; signs of opportunistic feeding, with higher numbers of sardines consumed in years of higher sardine abundance and lower recruitment of blue whiting; other species included scad, sandeels, scaldfish, sole, gobies, garfish, and *Atherina* sp. [1038].

Feeding methods: Food-herding behaviour frequently observed with apparent cooperation between school members [342, 344]. Where preferred prey species are very abundant, tend to be selective for those species. Thus, in inshore areas during winter, mainly prey upon small pelagic fish, whereas beyond continental shelf edge in summer, apparently feed predominantly nocturnally (when deep scattering layer near surface) on squids and mesopelagic fishes, e.g. myctophids [177, 178, 491, 947a].

BREEDING

In NE Atlantic, reproduction seasonal; mating and calving May–September as indicated both by marked seasonal changes in testes mass, cellular activity, in males and by presence of ovulating and recently pregnant females [819, 823]. Newborn calves sighted or stranded in W European waters May–September [268, 340, 360, 864, 928, 1022]. In Irish waters, gestation period *c*.11.5 months, with annual pregnancy rate (APR) 28.2%, calving interval 42.5 months, lactation period 10.4 months and resting period 20.7 months [819]. Low APR of 25% for NE Atlantic confirmed by data collected for EU BIOCET project, from stranded animals along Irish, French and Galician (N Spain) coasts, over a 2 year period.

Although lactation may last up to 10 months after parturition, dietary studies showed that while calves aged 0–3 months had only milk in their stomachs (n = 8), those aged 3–6 months had both milk and solid food (n = 3) [178, 819].

Average age at sexual maturity (ASM) for males 11.86 years. Mature males ranged from 8 to 28 years, and 195 to 233 cm in length (Irish and French data) [823]. Combined testes mass for mature males 0.45–5 kg – relatively large considering overall size, suggesting sperm competition and promiscuous mating system [823]. Females off Irish coast attained sexual maturity between 9 and 10 years of age. Immatures ranged in body length from 93 to 184 cm, pubertal individuals from 189 to 206 cm and sexually matures from 183 to 216 cm [819]. ASM of 8 years (SE = 0.69) calculated for BIOCET project, but with 89% of mature individuals >10 years [674].

POPULATION

Several surveys using line transect methods have estimated population abundance levels in the NE Atlantic. MICA survey, summer 1993, estimated population of 61 888 (95% CI 35 461-108 010) in area where French tuna driftnet fishery operated (Bay of Biscay, continental shelf W to $c.20^{\circ}$ W, and S to c.43° N) [454]. SCANS I survey, July 1994, included the Celtic shelf to c.11° W and 48° S, gave estimate of 75 450 (CV = 0.67; 95% CI 23 000-249 000) [481]. Where surveys overlapped in area along shelf edge (11° W-51° N to 8° W-48° N), total summer population estimated at c.120 000 [453]. During August 2002, the ATLANCET aerial survey covered 140 000 km² of continental shelf and shelf break in Bay of Biscay; overlapped with SCANS I survey area in S Celtic Sea, gave estimate of 17 639 (95% CI 11 253-27 652) [994, 1227]. NASS Faroese ship-based survey, 1995, covering 2 large areas to N and W of Ireland (NASS east and NASS west), gave estimate of 273 159 (95% CI 153 392-435 104) for western block [217], whereas SIAR survey estimated only 4496 (95% CI 2414-9320) within area c.120 000 km² off W Ireland during 30 July-22 August 2000. Differences may have resulted from survey design and/or precise area covered [864].

MICA and SCANS I did not use a doubleplatform method, nor correct for animals missed on track line (g(0)) and responsive movements; estimates from these surveys may therefore be inaccurate. In 2005, SCANS II surveyed same area as SCANS I, but increased to include Irish Sea, waters off W and N Ireland, W Scotland, and continental shelf waters off France, Spain and Portugal. Total summer abundance for those NE Atlantic shelf waters *c*.63 400 (CV = 0.46) [478].

MORTALITY

Possible predators are sharks, and killer or false killer whales, although no cases reported in European waters [676]. Bottlenose dolphins reported to attack common dolphins in NE Atlantic; carcass of sexually mature lactating female stranded on W coast of Ireland extensively bruised, especially along ventral abdomen between both pectoral fins, and had >25 sets of recent bottlenose dolphin rake marks along body [822].

Maximum age reported in NE Atlantic, 28 years [823]. No mortality rates calculated for this population.

HEALTH STATUS

In British waters, overall increase in numbers stranded since early 1990s, with 3-fold increase since 1999. Most reported in January-March, along SW coast of GB [579]. Increase in strandings attributed to increase in reporting effort, and/or increase in numbers caught in fishing gear, and/or increase in relative density of animals in W English Channel during winter [1023]. During 2000–2004, 61.1% (116/190) of autopsied stranded D. delphis diagnosed as incidentally caught in fishing gear, with 15.3% dying as result of a live stranding event, and 3.7% from starvation [1023]. In previous 10 years (1990–1999), data from 212 autopsies found that 56% of individuals died as result of entanglement in fishing gear, 8.9% from a live stranding event, 3.7% from pneumonia, with cause of death in 22.2% of cases undetermined [114, Table 3.3].

In general, common dolphins caught in fishing nets were in good health, and in good nutritional condition. Overall, mortality due to infectious disease rare. A few recent cases of fatal Brucella sp. meningoencephalitis in common dolphins in Scottish waters [580]. Overall, low seroprevalence of antibodies to morbilliviruses in common dolphins and other GB-stranded cetaceans examined 1989–1999, and probably therefore only accidental host to cetacean morbillivirus [1023]. [173, 174]. Pathological evidence that common dolphins (and other cetaceans) can suffer in vivo gas bubble formation [580]; 5 common dolphins stranded on British coasts 1992-2004 showed acute and chronic systemic gas and fat embolism, which caused acute and chronic lesions in various organs including liver, spleen, kidneys, and lymph nodes [580, 1023].

PARASITES

Often infested with nematodes, including lungworm *Halocerus delphini*, stomach worm *Anisakis simplex*, which may provoke gastric ulceration, and tissue worm *Crassicauda* sp. [77, 488]. Cestodes, e.g. *Phyllobothrium delphini* and *Monorygma* sp., and trematodes, e.g. liver fluke *Campula* sp. and stomach fluke *Pholeter gastrophilus*, also reported [488]. Whale lice and barnacles *Xenobalanus globicipites* observed only rarely.

RELATIONS WITH HUMANS

Main current cause of concern for NE Atlantic population is large-scale but poorly documented incidental capture in fishing nets [489, 813, 1160, 1161]. In 1990s, extensive bycatch by W European tuna driftnet fisheries [489] led to closure of these fisheries in 2002. Recent PETRACT project estimated total bycatch of common dolphins in GB, Irish, French, Dutch and Danish pelagic trawls, December 2003–May 2005. Incidental captures reported only in bass and tuna fisheries, with <*c*.1000 dolphins/year, *c*.95% identified as common dolphins [859]. Also reported bycaught in following fisheries in NE Atlantic: French, Irish and GB hake fisheries [813, 1161]; Dutch horsemackerel fishery [279]; and also in Spanish trawls, gillnets and seine nets [720]; and Portuguese gill, beach seine and trawl nets [1087]; consequent bycatch mortality rates not determined.

Numerous contaminants investigated in NE Atlantic, including mercury [533], cadmium [295, 667], lead [232], hexabromocyclododecane [1264], DDT and PCBs [10, 30, 163, 164, 663]. A Σ-PCB level of $17 \,\mu g/g$ lipid reported as threshold level for effects on reproduction in bottlenose dolphin [1051]. However, in W European waters, 40% of the D. delphis sample exceeded this threshold value [928]. Highest PCB concentrations in blubber were generally in resting mature females with high numbers of corpora albicantia on their ovaries; unclear whether high contaminant burdens prevented them from reproducing, and inhibited ovulation, or females not reproducing for some other reason, either physical or social, and therefore accumulated high contaminant levels, as unable to pass burdens on to their offspring via placenta or through lactation.

Legally protected in European, British and Irish waters (Table 12.1).

LITERATURE

Worldwide review [363]; overview [913].

AUTHORS

S. Murphy, P.G.H. Evans & A. Collet

GENUS Lagenorhynchus

Conventionally a genus of about 6 species of slender dolphins with fewer, larger teeth than *Delphinus* or *Stenella*. However, taxonomy uncertain, molecular data suggest that may not be monophyletic on current taxonomy [962], and *L. acutus* certainly belongs in a different genus from *L. albirostris* (see below).

White-beaked dolphin Lagenorhynchus albirostris

Lagenorhynchus albirostris Gray, 1846; Great Yarmouth, England.

Deilf-gheal-ghobach (Scottish Gaelic); *deilf na ngoba bána* (Irish Gaelic).

RECOGNITION

Large, very stout dolphin (Plate 16) with short (5– 8 cm) beak (often white in colour), black back except behind dorsal fin, where pale grey to whitish area extends from flanks, forming a distinctive pale 'saddle'; also grey to whitish blaze on flanks forward of dorsal fin. Black and whitish pattern very distinctive in the field, less obvious in dead animals. Large, often erect, sickle-shaped dorsal fin, centrally placed. Flippers larger, less clearly sickle-shaped than in white-sided dolphin, with fairly straight front margin. Adult skull distinguished from that of white-sided dolphin by being larger and broader, with wider and clearly tapering rostrum and with fewer and larger teeth.

DESCRIPTION

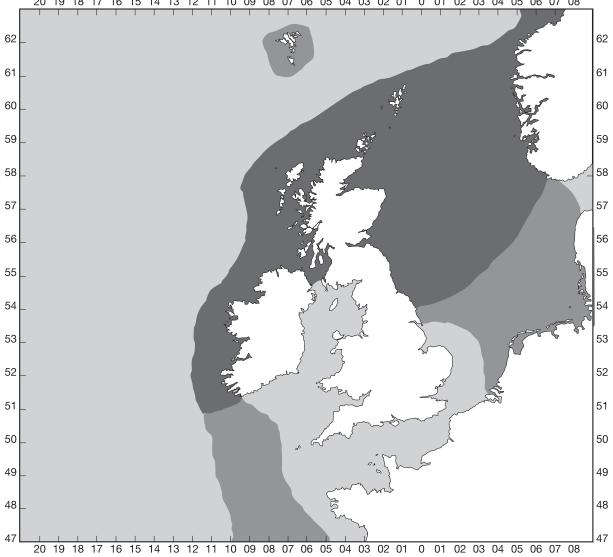
Very stout torpedo-shaped body, rounded snout



Fig. 12.27 Dorsal view of a white-beaked dolphin, showing both the beak and the characteristic black/white pattern on the flanks (*photo D. Burn*).

with short, fairly stubby beak and 22-28 pairs of small (c.7 mm diameter), sharp-pointed teeth in each jaw. Dark grey or black on back, tail and top of head; dark flank patch of varying extent below dorsal fin, separated from dark back by paler grey coloration of flanks. Pale grey to whitish area extending from flanks over dorsal surface behind fin and back to tail stock ('saddle': less distinct in young animals); pale grey to whitish blaze extending from below dorsal fin forward, sometimes forming pale 'chevron' over head or back (and sometimes passing over the blowhole) (Fig. 12.27). Beak generally white (not always easy to see in the field), but often blotched or spotted with dark grey; sometimes nearly all grey, always paler and contrasting with blackish dorsal surface. Pale eye ring, sometimes connected to beak by thin, white line. Flippers and tail blackish; front edge of flippers near base and lower surface of tail often freckled with white. Ventral surface white; on central part of abdomen restricted to narrow band between greyish flank patches. Centrally placed, tall (c.15% body length), sickle-shaped dorsal fin. Thick tail stock, gradually tapering towards the slightly notched tail flukes, with concave trailing edges.

Adult skull larger, broader, than Atlantic whitesided dolphin, with wider, clearly tapering rostrum, fewer and larger teeth (Fig. 12.20). Lachrymal short and thick, not extending backward below frontal; ramus of lower jaw high, upper margin ascending behind tooth row, ending in a prominent coronoid process. Scapula much wider than high, more or less mushroom-shaped, with clearly concave hind margin. Upper process (acromion) directed nearly horizontally forward; ventral margin of lower process (coracoid) clearly projecting downward below glenoid fossa. Front



20 19 18 17 16 15 14 13 12 11 10 09 08 07 06 05 04 03 02 01 0 01 02 03 04 05 06 07 08

Fig. 12.28 White-beaked dolphin Lagenorhynchus albirostris: distribution around British Isles.

margin of flipper skeleton nearly straight, particularly the radius; combined width of radius/ulna at their distal end about equal to length of radius. These skeletal characters more similar to bottlenose dolphin than to Atlantic white-sided dolphin [1, 112, 800, 969].

RELATIONSHIPS

Analysis of cytochrome *b* [684], osteological characters including skeletal pathology (see below) and occurrence of apparently unique ectoparasite (see below) evidence that white-beaked dolphin not closely related to Atlantic white-sided dolphin, best placed in different genus. Generic name *Lagenorhynchus* thereby restricted to *L. albirostris*, type species for the genus.

MEASUREMENTS

Length: newborn 110–120 cm; at sexual maturity 230–250 cm (female), 250–260 cm (male); adults generally 240–270 cm (female), 250–280 cm (male); max. *c*.3.0 m (female), 3.1 m (male). Weight: newborn *c*.40 kg, adult max. 306 kg (female) (although one pregnant female, Netherlands, weighed 387 kg), 354 kg (male) [413, 630, 970].

VARIATION

Specimens from E and W Atlantic differ in skull characters [783]. Animals in British waters and North Sea may be partially separated from other populations [857, 858]; see also [876].

DISTRIBUTION

Restricted to northern N Atlantic, from SW and CE Greenland, Svalbard and Barents Sea, S to about Cape Cod (USA) and Bay of Biscay. Occurs over much of N European continental shelf; common in British and Irish waters, most abundantly in C and N North Sea across to W Scotland and Ireland; occasional off S Ireland, in the Irish Sea, W Channel, and N Bay of Biscay [97, 340, 345, 346, 360, 481, 857, 858, 973, 1236] (Fig 12.28). Similar distribution to the Atlantic white-sided dolphin, though less pelagic, generally more abundant on the continental shelf [340, 346, 360, 481, 857, 858, 973].

General decline (numbers sighted per unit effort), NW Scotland, since early 1980s; may reflect distributional change [346, 360]. Strandings significantly increased in S North Sea since 1960s, now regularly occur in S Bight [91, 630]. Other important concentrations occur off N Norway [876].

Recorded throughout the year in British waters, but largest numbers seen in late summer, July– September. May move offshore in winter, though poorer coverage may explain lower numbers seen then in nearshore waters [340, 341, 360, 857, 858].

HISTORY

No fossil or archaeological material known.

HABITAT

Found in cool and subarctic waters, usually over the continental shelf in waters 50–100 m deep. From Sea Watch database, 75% of sightings in NW European waters occurred at SSTs of 11–13 °C (total range including outliers 3–17 °C) [54].

SOCIAL ORGANISATION AND BEHAVIOUR

Most groups <10 individuals, but herds up to 50 not uncommon off NW Scotland, and a few sightings of groups numbering 100-500. Some segregation by age and sex, and, within larger aggregations, subgroups of 2-5 individuals commonly observed. Strandings of small groups (2–7 animals) not uncommon [970]. Otherwise, social structure poorly known. Groups of juveniles may be separated from groups of adults with calves [970]. Apparently adult males generally stay further offshore: of white-beaked dolphins stranded in the Netherlands, juveniles (<2.2 m) show a sex ratio of 1:1, but larger animals predominantly females. Predominance of females among stranded animals also found Denmark, Germany [630].

Moderately fast swimmer, usually travels at 6– 12 km/h, attains bursts of 30 km/h [353]. Frequently approaches boats and bow-rides. Often breaches clear of the surface, leaping vertically, falling back into the water usually on its back or side, sometimes directly on to belly [97, 353]. Sometimes associates with fin, sei, and humpback whales, as well as with long-finned pilot and killer whales. Sometimes mixed herds with Atlantic white-sided dolphins, occasionally also with bottlenose dolphin, Risso's dolphin or common dolphin [148, 213, 340, 353, 467, 586, 970].

Vocalisations: Poorly known. Include whistles of 6.5–15 kHz (often *c*.8 kHz), with average source levels (SL) of 180 dB re 1 μ Pa @ 1 m. Echolocation clicks up to at least 325 kHz, with click bursts of 100–750 pulses/s, and maximum SL of 214 dB re 1 μ Pa @ 1 m (mean SL = 204 dB, mean inter-click interval = 51 ms) [795, 796, 957, 970, 1204].

FEEDING

Diet: Great variety of fish (including *Clupea*, *Mallotus*, *Gadus*, *Merlangius*, *Melanogrammus*, *Trisopterus*, *Eleginus*, *Merluccius*, *Trachurus*, *Scomber*, various species of Ammodytidae, Gobiidae, Soleidae, Pleuronectidae and Bothidae), snow crab *Chionoecetes opilio* and octopus *Eledone cirrhosa*. Analyses of stomach contents, North Sea and Newfoundland, reveal cod *Gadus morhua*, whiting *Merlangius merlangus* and hake *Merluccius merluccius* as dominant prey [1, 340, 630, 970, 1032] [324, 428, 1101].

Feeding methods: Herds fish cooperatively. Groups seen hunting in a broad front, dolphins swimming parallel to each other at regular distances; fish shoals then encircled and trapped near the surface. Seabirds, particularly northern gannet, kittiwake, and other gull species often closely associate with feeding white-beaked dolphin groups [1, 341, 342].

BREEDING

Data limited. Births mainly in late spring-summer (May–August), with some in September–October [340, 346, 360, 408, 630, 970]. Gestation period *c*.10–11 months. Lactation period, calving interval and age at sexual maturity unknown. 3 pregnant animals, Newfoundland, at least 7 years old [324].

POPULATION

SCANS I survey, North Sea and adjacent waters, June–July 1994, gave estimate of 7856 (95% CI 4032–13 301) white-beaked dolphins, or of 11 760 (95% CI 5587–18 528) combining white-beaked and unidentified *Lagenorhynchus* (great majority probably white-beaked). All records were from North Sea and directly NW of Scotland, between $c.54-60^{\circ}$ N, 6° W–7° E [481]. Repeat survey (SCANS II), July 2005, covering a wider area (continental shelf seas from SW Norway, S to Atlantic Portugal), gave estimate of 22 700 (CV = 0.42) [478].

MORTALITY

Observed fleeing from pod of killer whales; frequently have scars thought to be caused by sharks and killer whales, but direct evidence of predation lacking [340, 970, 353]. Longevity at least 32 years (males) and 39 years (females) [413]. No information on mortality rates.

PARASITES AND PATHOGENS

2 whale-lice recorded: *Scutocyamus parvus* found on animals from North Sea; unknown from other dolphin species; a few records of *Isocyamus delphinii*, also from North Sea [1, 401].

Endoparasites: Nematodes *Anisakis simplex* (digestive tract) and *Halocercus lagenorhynchi* (bronchi) [170, 324, 441, 1065]; also *Pseudo-terranova* sp. (stomach) [64], with trematode *Pholeter gastrophilus* also found [442].

Dystocia (birth trauma in mother, rather uncommon in other dolphins) found several times

[424, 631]. Pneumonia occasional [424, 631]; in 1 animal stranded on Dutch coast, dystocia was associated with morbillivirus, in another with rhabdovirus [630, 885]; morbilli- and rhabdovirus also found in other animals from Dutch coast; 1 stranded in Suffolk had antibodies to morbillivirus [173]. Poxvirus in the skin reported [88]. Diseased jaws and teeth frequent in older animals [646, 970]. Discarthrosis (spondylosis deformans) and spondyloarthritis (spondyloarthropathy: reactive arthritis of the vertebrae) much more common in white-beaked dolphins than in other cetaceans; in one study, discarthrosis reported in 54% of 22 adult females and in 42% of 7 males [646-648]. A few animals found with kyphosis (S-shaped vertebral column) [646, 970]

RELATIONS WITH HUMANS

Organochlorine levels in blubber, kidney and muscle of 27 white-beaked dolphins from Newfoundland were high, considering that all <7 years old; also high levels of lead in kidney, liver and muscle. May have been overwintering in highly polluted Gulf of St. Lawrence [817]. Organochlorine levels in animals from GB generally low [770], as also in Denmark [50], E USA [619], although sample sizes small. Except for lead, heavy metals examined in an adult female, Liverpool Bay, also low [671a, 672]; same true for 7 stranded along Belgian and N French coasts [294].

Other threats poorly known, although small numbers reported bycaught from midwater trawls and driftnets set mainly for cod, mackerel, salmon or herring [347, 855].

Legally protected in European, British and Irish waters (Table 12.1).

LITERATURE

Most recent scientific review [970].

AUTHORS

P.G.H. Evans & C.S. Smeenk

GENUS Leucopleurus

Included in *Lagenorhynchus* by most authors, but molecular and genetic evidence argue for separation (see below). Since *L. albirostris* is type species for *Lagenorhynchus*, the generic name *Leucopleurus* (Gray 1866) is applicable to *L. acutus*.

Atlantic white-sided dolphin Leucopleurus acutus

Delphinus (Grampus) acutus Gray, 1828; type locality probably North Sea.

Deilf-chliathaich-ghil (Scottish Gaelic); *deilf le cliathán bán* (Irish Gaelic).

RECOGNITION

Similar to white-beaked dolphin but somewhat smaller. Large, robust dolphin (Plate 16) with short beak, black back; distinctive long, white patch on flanks; narrow, yellow-ochre band extending backwards on tail stock. Large, sickle-shaped dorsal fin, centrally placed. Flippers smaller, much more clearly sickle-shaped than in white-beaked dolphin, with strongly curved front margin. Skull smaller, narrower, with more but smaller teeth.

DESCRIPTION

Stout, torpedo-shaped body, rounded snout with short (c.5 cm) beak. Black on back including tail, top of head and upper jaw; dark grey flanks and side of head; long and narrow, sharply demarcated white patch on flanks from below front edge of dorsal fin to about halfway between dorsal fin and tail (Fig. 12.29), but not extending over back (as often in white-beaked dolphin). Sharply demarcated, long, narrow yellow-ochre band extending on to tail stock, starting as a thin line above the white flank patch and widening towards the tail, set off from grey flanks below by a black line originating from the tail stock. White belly and lower jaw. Flippers pointed and strongly re-curved, black; narrow dark stripe extends from angle of mouth to flipper insertion. Black eye patch, from which a thin black line extends forward to the dark upper jaw, and very thin black line from eye patch to ear opening (not visible in the field). Clearly demarcated black patch around genital/anal opening. Relatively tall (*c*.12% body length), centrally placed, sickle-shaped dorsal fin. Very high tail stock, parallel-sided, particularly in adult males, in which it suddenly narrows close to the slightly notched tail flukes, which have a concave trailing edge.

Adult skull smaller and narrower than in white-beaked dolphin, with narrower and only slightly tapering rostrum and with more (29–40) and smaller (c.4 mm diameter) teeth. Lachrymal long and narrow, extending far backward below frontal. Ramus of lower jaw low, upper margin behind tooth row nearly horizontal over about 2/3 of its length, no pronounced coronoid process. Scapula only slightly broader than high, with nearly straight hind margin. Upper process (acromion) directed more or less upward, ventral margin of lower process (coracoid) not or only slightly projecting below glenoid fossa (joint socket). Flipper skeleton strongly curved, particularly the radius; combined width of radius/ulna at the distal end greater than height of radius [1, 112, 800, 969, 970].

RELATIONSHIPS

Previously thought closely related to white-beaked dolphin *Lagenorhynchus albirostris*, and thus placed in same genus. Cytochrome *b* sequences indicate that not closely related, best placed in separate genera [684]. Corroborated by considerable skeletal differences, and occurrence of seemingly unique ectoparasite on white-beaked dolphin (see above).



Fig. 12.29 Atlantic white-sided dolphins rolling, to show distinctive white and yellow-ochre band on flanks. (*photo P.H.G. Evans*).

MEASUREMENTS

Length: newborn 108–122 cm; at sexual maturity 2.0–2.2 m (female), 2.3–2.4 m (male); adult, generally 210–240 cm (female), 210–260 cm (male); max. *c*.253 cm (female), *c*.274 cm (male). Weight: newborn *c*.25 kg; max 182 kg (female), 234 kg (male) [8, 1007, 1066].

VARIATION

No differences in skull characters between specimens from E and W Atlantic [783].

DISTRIBUTION

Restricted to N North Atlantic, mainly in offshore waters, from SW Greenland, Iceland and W Barents Sea S to Virginia (USA) and the Bay of Biscay. Less common than white-beaked dolphin on European continental shelf [346, 360, 481, 858, 876, 973]. Off British Isles, concentrated around

Hebrides, N Isles and N North Sea, but extends S along Atlantic seaboard, mainly outside or near the continental shelf (*c*.200 m depth), W and S of Ireland and Bay of Biscay; rare in the Irish Sea, English Channel and S North Sea (Fig. 12.30) [279, 340, 346, 360, 630, 688, 858, 969, 973, 1236].

HISTORY

No fossil or archaeological material known.

HABITAT

More pelagic than white-beaked dolphin, occurring mainly along edges or seaward of continental shelves, over depths of 100–300 m. Sometimes comes on to continental shelf, may enter fjords and inlets with depths <50 m. From Sea Watch database, 75% of sightings in NW European seas recorded at SSTs of 7–13 °C (total range including outliers 6–17.5 °C) [54]. In

20 19 18 17 16 15 14 13 12 11 10 09 08 07 06 05 04 03 02 01 0 01 02 03 04 05 06 07 08

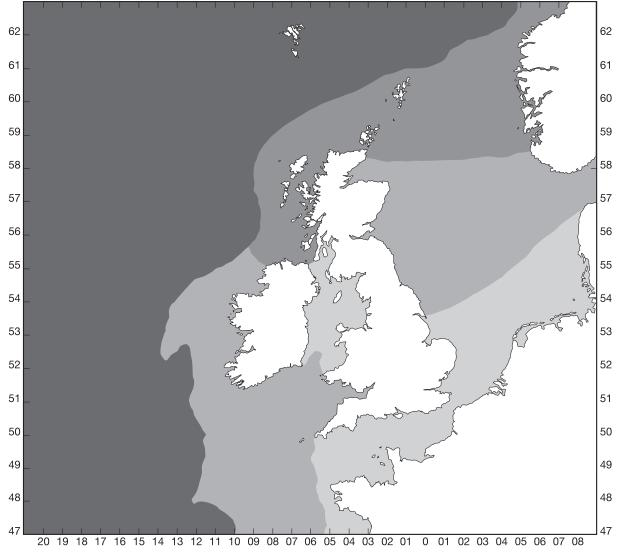


Fig. 12.30 Atlantic white-sided dolphin Leucopleurus acutus: distribution around British Isles.

European seas, occur mainly in SSTs of c.7-12 °C [360]. In E USA, occupies waters of 1–13 °C in spring and autumn, but most occur in waters of c.5-11 °C [1059].

SOCIAL ORGANISATION AND BEHAVIOUR

Very gregarious; groups in E North Atlantic frequently 10s–100s, particularly offshore [340, 346, 360]. Groups up to 1000 recorded on American continental shelf and at shelf edge W and S of Ireland [688, 969]. Within large aggregations, subgroups of 2–15 animals may be distinguished [148, 353, 428, 467, 688]. Groups include both sexes, ages mixed, but possibly with some age segregation, since in 2 mass strandings, immatures aged 3–6 years (assuming 1 dentinal growth layer = 1 year) were absent from breeding groups consisting of adults and calves [1007, 1066]. However, immatures found with adults in bycatches W and S of Ireland [8]. Otherwise, social structure poorly known.

Fast swimmer, travelling over long distances at 14 km/h [760]. Bow-rides occasionally. Frequently breaches, though not as much as white-beaked, bottlenose or common dolphins. Mixed herds frequently formed with white-beaked dolphins, less often with bottlenose and common dolphins; sometimes associate with long-finned pilot whales, northern bottlenose whales, sperm whales, fin whales, and humpback whales [148, 213, 457, 467, 606, 969].

Vocalisations: Include whistles of 7–16 kHz frequency, with mean peak frequencies of 8–12 kHz, and mean duration 0.5 s, and broadband echolocation clicks at 0.2–180 kHz with peak frequencies of 60–80 kHz and single pulse duration of 0.25–1 ms [1204].

FEEDING

Diet: Wide variety of fish (including *Clupea*, *Osmerus*, *Gadus*, *Merlangius*, *Micromesistius*, *Trisopterus*, *Merluccius*, *Scomber* and Salmonidae), squid (*Illex*, *Loligo*) and shrimps [1, 304, 340, 427, 969, 1066, 1101, 1195].

Stomachs of 17 animals in a mass stranding, Co. Mayo, Ireland, September 1994, contained otoliths of gadoid fishes including *Trisopterus* sp., herring *Clupea harengus*, horse mackerel (scad) *Trachurus trachurus*, as well as an argentine *Argentina sphyraena* and a squid beak [1007]. Stomachs of 50 white-sided dolphins from bycatch of Dutch mesopelagic trawl fishery for mackerel and horse-mackerel, 1992–1994, at shelf edge (near 200 m depth contour) W and S of Ireland, revealed mainly mackerel *Scomber scombrus* (67% prey weight) and Gadidae (mainly silvery pout *Gadiculus argenteus*: 9% prey weight), various other fish including lantern fish *Notoscopelus kroeyerii*, and cephalopods (13% prey weight, at least 12 species). Nearly all collected in February–March, when mackerel arrive in the area on southward migration, probably attracting white-sided dolphins from deeper waters. One animal, same area, September, showed Gadidae (45% prey weight: mainly silvery pout and blue whiting *Micromesistius poutassou*) and cephalopods (52% prey weight: nearly all Ommastrephidae). In all cases, horse-mackerel was conspicuously absent from stomachs, despite being important target of Dutch fisheries [279, 280].

Feeding methods: Small groups frequently seen herding fish by surface-rushing in a crescent-shaped configuration [353, 688].

BREEDING

Data limited. Births mainly late spring–summer (May–August) [340, 358, 408, 969, 1066], sometimes as early as February and as late as September [8, 1007]. Gestation period *c*.11 months [1007, 1066]. Lactation period *c*.18 months [1066]. Calving interval 2–3 years, some animals being both lactating and pregnant [1007, 1114]. Age at sexual maturity 7–11 years (males) and 6–12 years (females), assuming 1 dentine layer/year [8, 1066].

POPULATION

No comprehensive population estimates; estimate of 5587–18 528 *Lagenorhynchus* includes an unknown proportion of white-sided dolphins [481]. Most commonly observed over GB continental shelf July–September; apparently concentrated in deep waters off shelf edge November–May [340, 346, 360, 688, 857, 858, 973].

Greatest number of dentine layers reported so far is 27 in a female, implying age of at least 27 years, and 22 in a male [1066]. Population structure unknown.

MORTALITY

Sharks and killer whales are likely predators, but no attacks reported.

PARASITES AND PATHOGENS

Internal parasites (with body locations where known) found in stranded specimens [79, 131, 438,441, 442, 1007, 1195] include:

Trematodes: *Pholeter gastrophilus* (stomach and duodenum), *Oschmarinella laevicaecum* (bile ducts and hepatopancreatic ducts).

Cestodes: Tetrabothrius forsteri (upper intestine),

Phyllobothrium delphini (blubber), *Strobilocephalus triangularis, Monorygma grimaldii* (abdomen, peritoneum and testes).

Nematodes: *Anisakis simplex* (trachea and stomach), *Stenurus globicephalae* (stomach and cranial sinuses), *Crassicauda grampicola* (subcutaneous tissue, mammary glands, see below), *Crassicauda* sp. (subcutaneous tissue; frequently observed, with over 50% of the animals affected in some studies [424, 437, 438, 1007]), *Pseudalius inflexus* (bronchi and lungs), *Torynurus convolutus* (head sinuses), and *Bolbosoma* sp. (intestine).

In 2 mass strandings, Maine (USA), September 1974 and Ireland, September 1994, high incidence of parasitic mastitis caused by the nematode Crassicauda grampicola [437, 438, 1007]: 14/30 females in Maine, 5/7 adult females in Ireland, also recorded in bycatch victims [424]. Can severely damage the mammary glands and thus affect milk production [438]. From Irish stranding, neoplasia found in 3/19 animals; 2 cases of benign intestinal leiomyomas and 1 of intestinal fibroma [1007]. In Maine, 4/41 animals had various papillomas, 5 had intestinal leiomyomas. Adrenal lesions such as nodular hyperplasia and cyst formation were found in 20 /23 females (and in 1 male) of Maine sample [437]. 2 cases of adrenal adenoma [438]. Brucella sp. isolated from a male stranded, Scotland [399].

RELATIONS WITH HUMANS

Not hunted commercially, though taken opportunistically by drive fisheries for small whales in Faroes, up to 500 taken some years [141], formerly also in Norway and Canada. Probably hunted in small numbers off SW Greenland [502]. Incidental mortality in fishing gear reported from British Isles, Ireland and Canada [279, 347, 969]. Numerous in bycatches from former Dutch trawl fishery for mackerel and horse-mackerel near the shelf edge W and S of Ireland. About 90% of this mortality in February– March [279].

Few examined for pollutants, and few details given (e.g. [158, 294]). 17 animals from mass stranding, Ireland, and 5 stranded, Scotland, analysed for chlorobiphenyls (CBs) and organochlorine pesticides [660, 770]. Levels generally low, but 2 adult males had CB levels of >40 and >60 μ g/g in blubber. Similar concentrations in 2 bycaught males (1 adult) from Canada. Some of Irish animals also had relatively high levels of pesticides, particularly *p*,*p*'-DDE, dieldrin and HCB, as had the 2 males from Canada [660, 770]. Juvenile stranded, NW Ireland, had a high concentration (44 μ g/g wet weight) of mercury in the liver [672], much higher than in

adult male from Canada [660]. High levels of cadmium in the kidneys of 2 stranded, Belgium, perhaps related to diet [294].

Legally protected in European, British and Irish waters (Table 12.1).

LITERATURE

Good review [969], brief popular overview [245].

AUTHORS

P.G.H. Evans & C.S. Smeenk

GENUS Lagenodelphis

Described by Fraser in 1956 from a skeleton brought back from Sarawak over 50 years previously, holotype in NHM, London; external morphology and colour pattern not described until early 1970s [916]; a monospecific genus, intermediate between *Lagenorhynchus* and *Delphinus* in characters.

Fraser's dolphin Lagenodelphis hosei

Lagenodelphis hosei Fraser, 1956; mouth of Lutong R., Baram, Borneo.

RECOGNITION

Small, stocky dolphin with a short but distinct beak, small flippers and dorsal fin (Plate 16). Deep palatal grooves; 34–44 teeth in each jaw. Usually in groups, frequently leaps clear of water, showing dark grey to black back, grey flanks and white to pink belly with broad darker stripes from beak to flipper and from eye to genital area. At a distance, eye-to-anus stripe may resemble striped dolphin, and not always visible, but body shape distinctive.

DESCRIPTION

Small dolphin with very short beak (3-6 cm), general shape not as slender as Delphinus sp. but not as stocky as *Lagenorhynchus* sp. Forehead slopes gradually to short beak; 34-44 pointed teeth in each jaw; deep palatal grooves. Small flippers; small pointed subtriangular dorsal fin, placed centrally on back. Coloration variable [918]: greybrown back and appendages, pale grey flanks separated from whitish or pinkish belly by a thick dark stripe running from eye to genital area (although dark stripe sometimes missing on juveniles), giving appearance of 'masked' dolphin (possibly a feature of adult males). Sometimes another dark thick stripe from beak to flipper, but both dark stripes may be faint or absent in some populations. Dorsal fin slightly falcate in calves and females, more erect or canted in adult males. Similarly, postanal hump either absent or slight in females and young, well developed in adult males.

RELATIONSHIPS

Member of subfamily Delphininae. Cytochrome *b* mtDNA sequences suggest closer to *Stenella*, *Tursiops*, *Delphinus*, and *Sousa* than to *Lagenorhynchus* [684]. Morphologically, skull structure similar to common dolphin *D. delphis* in possessing deep palatal grooves but to *S. longirostris*, *S. coeruleoalba*, and *S. clymene* in several other characteristics.

MEASUREMENTS

Length: newborn *c*.0.9–1.1 m; at sexual maturity *c*.2.1–2.2 m (female), *c*.2.2–2.3 (male) [918]; adult mean 2.2 m, max. 2.64 m (female), mean 2.4 m, max. 2.70 m (male); weight up to 209 kg. Body size may vary over range, Atlantic animals larger than E Pacific [171, 419].

HABITAT

Primarily found in open oceans, particularly warm equatorial waters (between 30° N and 30° S), such as deep waters around oceanic islands where sometimes come very close to coast. Extensions into higher latitudes may be associated with incursion of warm oligotrophic waters. Depth preferences apparently *c*.500–5000 m, although can occur in shallower waters adjacent to continental shelf.

DISTRIBUTION

Poorly known: worldwide in tropical pelagic waters, with rare intrusions into temperate coastal waters (South Australia, Uruguay, British Isles, France). Live sightings in N Atlantic reported from Caribbean (e.g. Dominica, Martinique), Azores and Canaries. First record in European waters, from mass stranding, N Brittany coast, 1984 [171]. Only 1 confirmed record in British waters; a single male stranded on S Uist, Scotland, 1996 [150].

SOCIAL ORGANISATION AND BEHAVIOUR

Most schools 100–1000 individuals but small groups of 4–15 seen. Social structure unknown, groups of mixed sexes and ages reported. Fast, very active swimmers (*c*.20 km/h and more), making low-angle splashy leaps. May approach boats to bow-ride but can also actively avoid boats. Breaches are common. Often associateS with other cetaceans, particularly *Peponocephala electra*, but also others (*Globicephala macrorhynchus, Pseudorca crassidens, Stenella attenuata, S. longirostris, S. coeruleoalba, Grampus griseus, Tursiops truncatus* and *Physeter macrocephalus*).

Vocalisations: Information limited, but sounds include at least 2 types of whistles similar in frequency to those produced by *Stenella* (0.5 s and

0.2 s duration), burst pulse vocalisations and echolocation clicks [683, 1211].

FEEDING

Diet: Unknown while in British waters. Specimens stranded on N Brittany coast had fed on blue whiting *Micromesistius poutassou, Trisopterus s*pp., whiting *Merlangius merlangus* and *Sepia* sp. [171]. In tropical E Pacific and Sulu Sea, feeds on mesopelagic fishes (Myctophidae and Chauliodontidae), shrimps (Oplophoridae), and (in Sulu Sea) squid [319, 1001].

Feeding methods: Takes prey from near surface to depths of at least 500 m; in S Indian Ocean and W Pacific, it may also feed far below the surface [1017, 1153]. In French Polynesia, during daylight hours mainly observed travelling or resting, so possibly feeding largely nocturnally at least in some regions [418]. Myoglobin levels comparable to levels in deepest divers like northern bottlenose whale and sperm whale [321].

BREEDING

Only sparse data available; suggest no strong breeding seasonality. Births may occur year-round, but in Japanese waters peaks in spring and autumn, whereas in S Africa peak in summer. Males reach sexual maturity from 7–10 years of age, and females from 5–8 years. Single testis weight 1–2 kg in mature specimens, which suggests polyandrous or promiscuous breeding strategy [918]. Annual ovulation rate *c*.0.49, gestation period *c*.12.5 months. No information on lactation period. Calving interval *c*.2 years.

POPULATION

Presumably only transient in British waters; no confirmed sightings of live animals despite extensive sighting efforts. Abundance elsewhere in Atlantic unknown; not uncommon in Caribbean, occurs in large groups. Only data on sex ratio and age structure comes from 2 mass strandings, France, Japan [32, 171]. Both schools comprised juveniles and adults of both sexes (aged 5–16 years, France; up to 17.5 years, Japan).

MORTALITY

Probable predators are large sharks, killer whales and false killer whales. Cookie-cutter sharks (*Isistius brasiliensis*) thought to inflict circular wounds.

PARASITES

As many other delphinids, often infested by *Phyllobothrium delphini* and *Monorygma grimaldii*, other cestodes found: *Strobicephalus triangularis* and

Tetrabothrius sp.; trematode *Campula* sp.; nematodes *Anisakis simplex* and *Stenurus ovatus*; acanthocephalan *Bulbosoma* sp. [918]. External parasite, *Xenobalanus* sp. also reported.

RELATIONS WITH HUMANS

Those captured for exhibition died within 14– 100 days [476]. Small numbers harpooned in Lesser Antilles and W Pacific, incidental captures in various nets in tropical E Pacific and Philippines, S Africa, Japan and Sri Lanka [265, 318, 679]. Levels of organochlorine pollutants reported for 1 specimen [868].

Legally protected in European, British and Irish waters (Table 12.1).

LITERATURE

General reviews for the species [320, 918].

AUTHOR

P.G.H. Evans

Melon-headed whale *Peponocephala electra Lagenorhynchus electra* Gray, 1846; N Pacific.

Lagenormynchus electra Glay, 1846, N Pac

RECOGNITION

Very dark, almost black, with slender form. (Plate 16) Triangular head with rounded forehead but with very indistinct beak, often white lips. Dark mask-like eye patch distinct in good light or under water. Centrally placed sickle-shaped dorsal fin. Flippers have pointed tips (in very similar pygmy killer whale, are usually rounded at tip, more sinuous along rear margin). At close range, and from above, an important distinguishing feature is longer, less-rounded head (in pygmy killer whale, is much shorter and more rounded).

Skull resembles *Lagenorhynchus* but with more rounded cranium, much larger antorbital notches, and much shorter tooth row relative to total length of rostrum. From 20–26 teeth in each half of upper and lower jaw (cf. pygmy killer whale, <15). High tooth count separates skull from other small beakless whales.

DESCRIPTION

Torpedo-shaped body with triangular head and rounded forehead, and slightly underslung jaw presenting a very indistinct beak. In each jaw, 20– 26 small, sharply pointed teeth. Mouth terminal to subterminal, angles slightly upward towards eyes. Posterior segment of gape turns slightly downward, ending just below or forward of eye, and thickened at base of lower lips. Body moderately robust in front half, tapering to slender peduncle. Coloration dark grey but with paler belly, particularly around anus and genital region; lips often white, light grey or pink. Indistinct pale grey anchor-shaped throat patch, and, in some populations, indistinct downward-pointing darker triangle or cape below dorsal fin. Cape is narrow over the head, thorax, and anterior half of tail stock, but dips downward near dorsal fin to form dark triangular region with its apex pointing ventrally, lower limit ill-defined (unlike pygmy killer whale). Dark eye patch broadens as extends from eye to melon, giving appearance of wearing a mask. Long (to 52 cm or more), dark, narrow, tapered flippers, generally pointed at tips, with relatively straight rear edges. Tall (to c.30 cm) centrally placed sickle-shaped dorsal fin, pointed at tip. Slender tail stock, but some males have pronounced ventral keel posterior to anus. Males also have proportionately longer flippers and broader tail flukes than females [129, 802].

Skull typically delphinid in shape but with very broad rostrum and deep antorbital notches; resembles bottlenose dolphin in size, shape and tooth count, but teeth of melon-headed whale much smaller and more delicate looking, distance between antorbital notch and end of tooth row proportionally greater, and premaxillaries do not converge at midlength of rostrum.

RELATIONSHIPS

No congeners. Considered closely allied to false killer whale *Pseudorca crassidens* and pygmy killer whale *Feresa attenuata* [849], but morphological [601] and genetic [1076] evidence indicate the species is most closely related to the pilot whales *Globicephala* spp.; these 4 genera a distinct clade [962].

MEASUREMENTS

Length: newborn *c*. 1 m [191]; adults *c*.2.3–2.8 m (males possibly slightly larger than females, asymptotic lengths 2.52 m and 2.43 m). Appears smaller (*c*.2.0–2.4 m) in French Polynesia and Caribbean [419]. Weight *c*.160–228 kg.

VARIATION

No information except that dorsal cape clearly visible in E tropical Pacific, Gulf of Mexico, and Philippines, but not around Hawaii [925]. No obvious variation between French Polynesia and Caribbean, however, with cape clearly visible in both regions under suitable light conditions [419].

DISTRIBUTION

Poorly known; occurs around the world in deep offshore tropical and subtropical waters, mainly between 40° N and 35° S. In N Atlantic, most frequently reported from E coast USA (Maryland), Gulf of Mexico (Texas, Louisiana), and Caribbean (St Vincent, Dominica, Puerto Rico). Rather few

sightings or strandings reported from E North Atlantic: include strandings from Senegal and sightings off Sierra Leone and Cape Verde, Western Africa. Stranding near Charlestown, Cornwall, September 1949, previously identified as *Lagenorhynchus albirostris* [408], found on reexamination to be *Peponocephala electra* [784]; is first record for GB and Europe. Since then, 2 live stranded in France near La Rochelle, August 2003. Such extralimital records may reflect incursions of warmer water further N.

HISTORY

No fossil or archaeological material known.

HABITAT

Occurs mainly in deep warm waters (>1000 m depth), seaward of the edge of continental shelves; can be observed around oceanic islands, where schools may aggregate during daylight hours [419].

SOCIAL ORGANISATION AND BEHAVIOUR

Little information, but groups often very large, 150-1500 individuals [190, 925, 1067, 1191]. Schools tend to be highly packed, travel rapidly with frequent course changes, creating a crescent of water that may obscure clear view of the animals. Is reported to bow-ride slow-moving vessels; sometimes breaches. Relatively inconspicuous at sea, has been recorded swimming just under the surface with dorsal fins exposed, occasionally coming above the surface sufficiently to expose the head and upper body. On diving, tail stock strongly arched. Like pilot whales, sometimes spy-hops with head above the water. During fast porpoising, a pair of 'water moustaches' escape from each side of the head during expiration [419.

Social organisation not known, stranded groups include both sexes and varying ages. Mass strandings reported on several occasions, and one exhibited a female preponderance of 2:1, implies some sexual segregation [718], supported by observation of male-only groups of 10–15 [419, 476]. Associations with Fraser's dolphin frequently reported [298, 682, 801, 925], but may also associate with spinner dolphins and bottlenose dolphins [319]. Scavenging seabirds (e.g. Parkinson's petrels) may associate with herds of melon-headed whales [936].

Vocalisations: Poorly known.

FEEDING

Diet: Small fish, larger ommastrephid squid (e.g. *Dosidicus gigas*), and shrimps [129, 207, 513, 571, 925, 916].

Feeding methods: Has been reported herding and possibly attacking small dolphins (*Stenella* spp.) escaping from tuna seine nets in the tropical Pacific [678], although possibility of confusion with *Feresa*.

BREEDING

Season poorly known, but, in N hemisphere, a neonate was found in July and a near-term (80 cm) fetus collected in October [925], and in S hemisphere, newborn calves also observed during warm season [419]. Gestation period *c*.12 months [191]. Lactation period and calving interval unknown. Males mature somewhere between 3 and 7 years; females between 4 and 12 years (assuming I dentinal/cemental growth layer group = 1 year) [191]. Smallest mature female 230 cm [925]; smallest mature male 248 cm [129].

POPULATION

Only population estimate is 45 000 from a recent survey of E tropical Pacific [1191]; no information on abundance in N Atlantic, but large herds may be seen in E Caribbean [353]. Longevity up to 47 years (on growth layers) [191].

MORTALITY

Mass strandings reported in Australia, Vanuatu, Seychelles, Japan, Brazil, Kwajalein Atoll, Hawaii and Costa Rica [925, 1111], with suggestion that may be caused by panic response in the school when a few members accidentally strand [802], or in case of Hawaii stranding, possibly use of midfrequency sonar in the vicinity [1111]. No information on predation on this species, but scars thought to be caused by sharks observed, and those of the cookie-cutter shark *Isistius brasiliensis* found on stranded specimen [129].

PARASITES AND PATHOGENS

Remoras observed attached to free-swimming animals in tropical E Pacific [925]. Cyamid whale lice have been found on the exterior [801], and traces of barnacles possibly of the genus *Xenobalanus* on the tail flukes [190].

Internal parasites include trematode *Nastrema* gondo (tympanic cavity); nematodes *Stenurus* globicephalae (tympanic cavity), *Anisakis simplex* and *A. typica* (stomach); and acanthocephalan *Bolbosoma* sp. (rectum); and cestodes *Monorygma* (intestines) and *Halocercus* (host tissue not specified), *Phyllobothrium chamissoni* (blubber, intestines, and between peritoneum and abdominal muscles) [129, 190, 220, 288, 811].

RELATIONS WITH HUMANS

Rarely encountered by humans. Taken opportunistically in various drive fisheries,

particularly off Japan [798]. A herd of c.500 animals came into Sturga Bay, Japan, March 1965, half driven ashore and consumed [849]; further 200 animals were trapped in Taiji Bay, Japan, 1980 [797]. Elsewhere, 4 animals landed by small whale fishery on St Vincent, Lesser Antilles [207]; a male calf caught in a tuna net off Guatemala, tropical E Pacific [911]; occasionally harpooned or netted near Sri Lanka and in the Philippines [476, 679, 682]. Specimens from a mass stranding in E Australia, 1973, used as bait in lobster pots [190]. More systematically, melon-headed whales have been taken in the well-established harpoon fishery for sperm whales and various small cetaceans near Lamalera, Indonesia [102, 681]. Focus of whale-watching opportunistic commercial operations in the Marquesas [419].

Sometimes bycaught in various fisheries, including harpoon and drift net fisheries in Philippines [318], Indonesia, Malaysia, and Caribbean; in N Indian Ocean off Sri Lanka [681], and occasionally in E Pacific tuna purse seine fishery [911]. Has been held in captivity in the Philippines, on Hawaii, and in Japan, but generally has not thrived [476, 1067]. In Hawaiian waters, said to have aggressively approached divers [923], but many non-aggressive interactions with divers reported from French Polynesia [419].

Legally protected in European, British and Irish waters (Table 12.1).

LITERATURE

Reviews [923, 925].

AUTHOR

P.G.H. Evans

GENUS Globicephala

A genus of 2 closely related species, only 1 of which occurs in NE Atlantic; other has a tropical to warm temperate distribution.

Long-finned pilot whale *Globicephala melas Delphinus melas* Traill, 1809; Scapa Bay, Orkney. *Globicephala melaena* Thomas, 1898.

Pilot whale, blackfish, caa'ing whale (Shetland), pothead whale; *muc-mhara-chinn-mhoir* (Scottish Gaelic); *miol phiolótach* (Irish Gaelic).

RECOGNITION

Black or dark grey medium-sized whale (Plate 14), with square bulbous head; low dorsal fin, sickle-shaped in subadults and females but more broad-based in adult males, situated slightly forward of centre of back. Long slender flippers. Male larger, with broader dorsal fin and more

bulbous head, than female. Skull similar in shape to killer and false killer but has much smaller teeth.

DESCRIPTION

Long slender body becoming more robust with age, with square bulbous head extending over upper lip, particularly in old males. In each jaw, 8–12 pairs of small (<13 mm diameter) peg-like teeth. Flippers long (usually >15% of body length), pointed and sickle-shaped (in shortfinned pilot whales and similar false killer whales, <15% of body length [143, 909, 1063, 1258]. Coloration black or dark grey on back and flanks (young born lighter grey) with 3 areas of lighter pigmentation which are variable in extent and intensity: the throat patch (an anchor-shaped area of grevish white on chin extending to grev on belly, also called the throat chevron), the postdorsal saddle patch (a grey area behind and below the dorsal fin extending down to the midpoint of the body), and the postocular (or postorbital) blaze (a light grey stripe extending backwards from behind the eye, often connecting with the leading edge of the dorsal patch). Fairly low dorsal fin, slightly forwards of midpoint (to the front 1/3 on longer adult males), with long base, sickle-shaped (in adult females and immatures) to broad, with hump on leading edge (in adult males), usually black, but sometimes grey. As changes shape with age, dorsal fin becomes more rounded and less dolphin-like. Thick keel on tail stock, more pronounced on adult males. Tail flukes have concave trailing edge, are deeply notched in centre. Sexual dimorphism of individual features (e.g. dorsal fin, melon overhang) are all related to larger body size in males [143], i.e. there is no indication of allometric growth patterns.

RELATIONSHIPS

2 closely related species of pilot whale: longfinned, *G. melas*, and short-finned, *G. macrorhynchus*; differ in a few morphological features, principally pectoral fin length, but also skull features. Their primary difference is distributional: short-finned is found in tropical waters (>25° C), while long-finned has antitropical distribution in temperate waters of N and S hemispheres [297]. Relationships to other Globicephalinae uncertain, seem closest to *Peponocephala*, then *Feresa* and *Pseudorca* [962].

MEASUREMENTS

Length: newborn *c*.175–178 cm (weighing 60– 80 kg); at sexual maturity *c*.3.0–4.0 m (female), *c*.5.0 m (male); adult *c*.4.0–5.0 (max. 6.0) m (female), *c*.5.5–6.0 (max. 8.5) m (male).

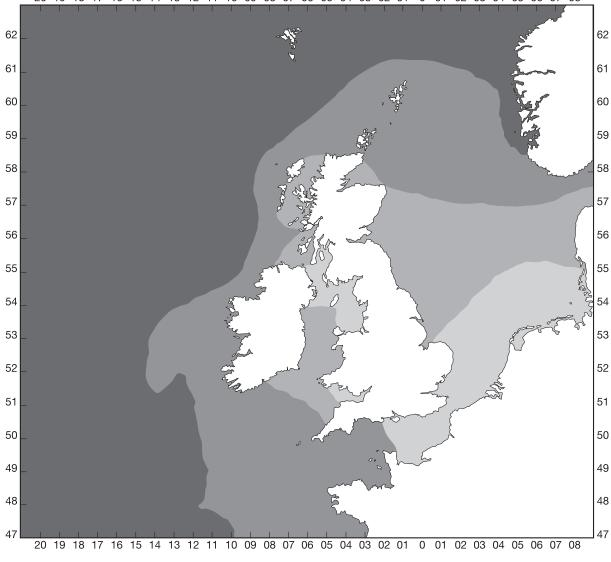
12 Whales, porpoises and Cetacea: Order Cetacea

VARIATION

Pigmentation patterns noted to vary between N and S hemisphere populations of long-finned pilot whales in the Atlantic, separated by tropical shortfinned pilot whale G. macrorhynchus, when they were first proposed as separate species [959]. Later suggested that indicated subspecific variation [297], but even this has been questioned [985]. Morphometric differences have been reported between pilot whales of E and W North Atlantic [142]. Genetic studies showing differences between pilot whales off Greenland and elsewhere in Atlantic suggest SST as an isolating mechanism, perhaps through temperature-dependent distribution of favoured prey [412]. Variability in pigmentation patterns was noted between individual Faroese pilot whales, but this could not be related to school membership [143], and thus was unlikely to be genetic. Variation in isozyme frequencies suggest that there may be restricted gene flow between certain pods [41, 42]. Analyses of pollutant levels and profiles in Faroese pilot whales showed pod-specific variability, implying 2 subpopulations with 2 different food resources [160, 231]. Genetic analyses of numerous loci have revealed high levels of variation between pods because of the high degrees of relatedness within pods [35, 38].

DISTRIBUTION

Widespread in temperate regions of the world, mainly in offshore waters. Common and widely distributed in NE Atlantic from Iberian peninsula and Bay of Biscay, N to Faroes and Iceland; also common in Mediterranean. (Short-finned pilot whale overlaps this distribution, with strandings in N Spain [446, 854]). Around British Isles, during 1970s–early 1980s, was the most



20 19 18 17 16 15 14 13 12 11 10 09 08 07 06 05 04 03 02 01 0 01 02 03 04 05 06 07 08

Fig. 12.31 Long-finned pilot whale *Globicephala melas*: distribution around British Isles.

commonly observed whale species [340, 358], but has since become relatively uncommon [346, 358, 360]. Mainly pelagic, seaward of continental shelf edge, with main concentrations occurring in Faroe-Shetland Channel, Rockall Trough, Porcupine Bight and SW approaches to English Channel [360, 973, 1216]. Thus, most sightings over the shelf occur in northern GB (NW and N Scotland), W of Ireland, and in W English Channel [358, 360, 973]. Rare throughout North Sea, except northern-most sector (Fig. 12.31).

Sighted in all months of the year, but numbers in shelf waters highest November–January; possibly associated with an autumn inshore movement following their prey [358, 360]. Sightings offshore from weather ships, 700 km W of Scotland, showed lowest numbers over same period [340, 358].

HABITAT

In E North Atlantic, usually occurs in deep temperate and subpolar waters of 200–3000 m depth (particularly around 1000 m isobath) seaward and along edges of continental shelf where bottom relief is greatest; may occasionally venture into coastal waters, entering fjords and bays [360].

SOCIAL ORGANISATION AND BEHAVIOUR

Gregarious; herds of 20-40 common, sometimes may number hundreds-low thousands (though probably representing temporary coalitions of social groups, particularly during mating/breeding period) [340, 346, 358]. Samples from mass strandings and coastal drive fisheries have revealed herd structure [41, 42, 306, 748, 751, 1062]. Most groups comprise females with calves, immatures and 1 or more adult males. Sex ratio of groups often biased 3:1 in favour of females. All individuals within a pod, including adult males, related [36]; however, males were not the fathers of the calves in their pod, and so mating must be occurring between males and females from different pods [44]. Paternal alleles suggest that fetuses within a cohort may share same father or have related fathers [36], indicating some degree of variability in male mating success. Adult males may serve a defensive role for the pod, often position themselves between a vessel approaching a herd and females with young.

Photo-ID has been attempted with this species [215, 885a, 1214], but use limited by low recognisability of individuals [73].

Relatively slow swimmer, travelling at *c*.5–15 km/h, though may attain *c*.40 km/h. Rarely bow-rides although may allow boats to approach. Usually moves through water in undemonstrative

manner, scarcely ever breaching clear of water (generally only young animals), though may slap surface with tail. Frequently lies vertically in water with head and top of flippers above surface. On occasions, observed resting motionless on surface. Dolphins (mainly bottlenose and Atlantic white-sided) may associate with pilot whale herds (Fig. 12.22).

Tracking studies reveal very variable travel patterns. Off the Faroes, one small group of 4 related individuals averaged 70–111 km/24 h, but the maximum distance travelled was 200 km/24 h [146]. Other studies have tracked pilot whales for 3144 km over 94.5 days in NW Atlantic [761].

Diving behaviour characterised by short, shallow daytime dives (<16 m), with longer (mean *c*.8 min, deep dives occurring at night [85]. Maximum dive durations *c*.26 min [506, 761, 835], and maximum depth 648 m [85].

Vocalisations: Include variety of whistles mainly at 3.4–4.7 kHz lasting 0.65–1.0 s, and echolocation clicks of 0.1–100 kHz [1137], [1214]. Comparisons found vocalisations of long-finned pilot whales to be lower in frequency, longer in duration, and over a narrower frequency range than for short-finned pilot whale [984, 1120, 1137].

FEEDING

Diet: Mainly squid (notably *Todarodes*, but also *Ommastrephes*, *Loligo*, *Gonatus* and *Sepia*), but also variety of fish (*Anguilla*, *Conger*, *Dicentrarchus*, *Gadus*, *Merluccius*, *Molva*, *Pollachius*, *Scomber*, *Solea*, *Trachurus* and *Trisopterus*) [3, 118, 259, 304, 305, 344, 421, 422, 887, 930]. Diet varies with reproductive condition: lactating females ate a greater proportion of fish off the Faroes [305].

Feeding methods: Observations of captive animals show they can use suction feeding [123].

BREEDING

No distinct breeding season, although some evidence for slight peak in births, late winter–early spring (January–March) [340, 346, 751]. Further N, in Faroes, conceptions peak April–July, most births July–September [306, 748], though differences may only reflect variation between pods. Gestation period *c*.14–16 months. Lactation *c*.22 months. Calving interval 3–4 years. Various estimates of age at sexual maturity: 10–12 years (male) and 6–7 years (female) for shore-driven specimens, Newfoundland [1062]; 9–14 years (male) and *c*.7 years (female) from British mass strandings [751]; and 15–20 years (male) and 9–10 years (female) for shore-driven specimens from Faroes [306, 307, 748].

POPULATION

Surveys across the N Atlantic estimated 778 000 (CV 0.295) long-finned pilot whales in 1989, but coverage did not extend fully into British waters, accuracy of estimates limited by difficulty of estimating group size and distance to centre of group [194]. Longevity at least 20 years (male) and 25 years (female), possibly higher due to difficulty in reading dentine layers in teeth of older animals [751]. Lifespan estimated elsewhere at 40–50 years [1063]. Although segregation of sexes in herds may occur, skewed sex ratios (*c*.60% females) suggest higher mortality rates for males than females.

PARASITES AND COMMENSALS

Studied intensively in 125 Faroese specimens [953]; 15 species were recorded: whale louse Isocyamus delphini common around natural openings and wounds; barnacle Xenobalanus globicipitis rare, around natural openings or on edge of dorsal fin and flukes; 3 trematodes, mainly Pholeter grastrophilus, also Leucasiella sp., and rarely Odhneriella sp., in stomach and intestine; 4 cestodes Trigonocotyle sp., Phyllobothrium delphini, Diphyllobothrium sp., Monorygma grimaldii, either within blubber or in intestine; 5 nematodes, mainly Anisakis simplex and 3 Sternus spp., also Crassicauda sp., in gut (Anisakis), lungs, air sinuses, and tympanic bullae (Sternus spp.), and within mammary glands (Crassicauda sp.); and one acanthocephalan Bolbosoma sp. in intestine.

RELATIONS WITH HUMANS

Organised drives have taken place for at least 11 centuries in Faroes, average annual catch of 850 from 1709 to 1992 [1262]; still continue. Other drive fisheries have operated opportunistically, mainly in Shetland and Orkney, but also in Outer Hebrides and W Ireland, until early 20th century. Extensive fishery in Newfoundland, Canada, 1947–1972. Otherwise, small numbers taken by the coastal Norwegian small whale fishery, off W Greenland and Iceland. Legally protected in European, British and Irish waters (Table 12.1).

Accidental capture in fishing nets is also a problem: off France, 50–100/year were estimated killed in nets [912]; off USA, incidentally caught in mackerel trawl fishery and in a variety of squid fisheries [366, 1198]. Bycatch mortality also reported in British waters, mainly in English Channel during 1960s and 1970s [340, 356].

Relatively high levels (up to 95 μ g/g wet weight in blubber) of PCBs found in stranded animals in GB [751] and up to 995 μ g/g PCBs in an immature from W Mediterranean [30]. PCB levels generally similar between animals in Faroes [1091] and W Atlantic [778, 1152]. High levels of DDT, PBDE, mercury and cadmium also recorded from Faroes [160, 231, 686, 699, 841, 845]. Pollutant levels in pilot whale meat consumed by Faroese may exceed 'safe' levels of toxicity allowed for human consumption [1091]. Faroese pilot whales have adapted to high cadmium levels by increasing levels of metallothionein, a known aid to detoxification [34].

Pilot whales change vocalisations in vicinity of military sonar [983], increasing number of whistles; significance currently unknown. Exposure to military sonar previously implicated in some cetacean deaths [578]. Ship strikes may also pose a threat, as has been suggested for the related short-finned pilot whale [22].

AUTHORS

J.R. Boran, P.G.H. Evans & A.R. Martin

GENUS Pseudorca

A monospecific genus, resembling *Orcinus* in few, robust, teeth (7–12 in each jaw) but these circular in cross-section.

False killer whale Pseudorca crassidens

Phocoena crassidens Owen, 1846; Lincolnshire Fens (subfossil).

Blackfish; cráin dubh bréagach (Irish Gaelic).

RECOGNITION

Almost all black, form slender (Plate 15). No beak. Small, slender, tapered head with rounded snout projecting beyond extremity of lower jaw. Tall sickle-shaped dorsal fin, centrally placed. Skull with large teeth, proportionately somewhat smaller than those of killer whale and circular (not oval) in cross-section.

DESCRIPTION

Long slender body with small, tapered head; underslung jaw contains 7-12 pairs of large (25 mm diameter) teeth, circular in cross-section [1116]; slightly fewer (6–10) similar teeth in upper jaw. Melon extends further forward on adult males [773]. Coloration all black except for a blaze of grey (variable from indistinct to nearly white) known as the throat patch or throat chevron [790] on belly between flippers. Sometimes also a light grey postorbital blaze on sides of face. Black, narrow tapered flippers (1/10 body length) with broad hump on front margin near middle, giving distinctive 'elbowed' appearance. Tall (to 40 cm), sickle-shaped (rounded to sharply pointed) dorsal fin just behind midpoint of back [1116].

RELATIONSHIPS

Most closely related to killer whale *Orcinus*, pygmy killer whale *Feresa* and long- and short-finned pilot whales *Globicephala*, often grouped as subfamily Globicephalinae [846, 847], though other studies have placed these in a subfamily Orcininae [192]. Seems closest to *Feresa*, then *Globicephala* [962], placement of *Orcinus* less certain.

MEASUREMENTS

Length: newborn *c*.160–190 cm; at sexual maturity *c*.3.3–4.3 m (female), *c*.3.7–4.6 m (male); adult *c*.4.5 m (max. 5.1) (female), *c*.5.4 m (max. 6.1) (male). Weight *c*.1200–2000 kg.

VARIATION

Morphological comparisons of false killer whales stranded in Australia, S Africa and Scotland [634] showed the 3 groups to be distinct in various features (e.g. overall width and length of the skull, rostrum and mandible). Skulls larger in Scottish animals; differences also noted in growth rates and extent of sexual dimorphism; greatest differences between Scotland and the 2 southern populations, which were more similar. All 3 populations distinct, should be managed as separate stocks [634].

DISTRIBUTION

Worldwide, but mainly in tropical and warm temperate offshore waters. In NE Atlantic, only occasionally N of the British Isles, and records here confined to a few mass strandings: in 1927 (c.150 at Dornoch Firth, NE Scotland) [522]; 1934 (c.25 in S Wales); 1935 (c.75 in S Wales and 41 in SE Scotland) [343, 360, 909]. No strandings since 1935 [408, 1072]. Pelagic, usually occurring in deep waters off the continental shelf edge, so rarely observed at sea; 5 sightings since 1976, variously between 5 and 54 km from land: 2 off W Scotland, 1 S of Cornwall towards the French coast, and 2 off NE Scotland [358, 360]. The first 3 involve single individuals, but the 2 sightings in N North Sea were herds of 10-20 and 100-150 animals. 4 sightings were in July and August [360].

HISTORY

Known from subfossil material from the upper Pleistocene [742, 888]

HABITAT

Found primarily in deep offshore waters, although populations off Hawaii, Costa Rica and Japan reported in waters of *c*.200 m depth [5, 600, 871]. Migrations into cooler, northern waters have been reported in the NW Pacific [84, 600].

SOCIAL ORGANISATION AND BEHAVIOUR

Mass strandings and observations at sea indicate that may form large herds up to *c*.300 animals, though groups of 10–30 more common. Herds are of mixed age and sex.

Very fast swimmer, up to 55 km/h, and very manoeuvrable. Captive speed tests found a maximum 8.0 m/s [1009]. May breach clear of water; may bow-ride vessels. Often associates with other dolphin species.

Photo-ID of individuals, exploiting naturally occurring marks and scars, conducted off W coast of Costa Rica [5]; 59 identified at 2 sites, and same ones seen over 2 years.

Vocalisations: Comprise whistles ranging 5.3–8.2 kHz (significantly higher than for pilot whales and killer whales [984]) and echolocation clicks with peak frequencies *c*.100 kHz [71, 175, 197, 586, 825, 1146]. Able to discriminate between complex harmonic whistles and simpler ones, suggesting that can understand complex vocalisations [1261]. Characteristics of echolocation signals from wild animals suggest that *Pseudorca* should be able to detect fish prey up to 210 m and small squid up to 80 m [735]. Hearing sensitivity is best around 16–64 kHz [1147].

In captivity, false killer whales reported to be as 'trainable' as bottlenose dolphins, although also considered the most aggressive species [300]. Can recognise themselves in mirrors, indicating a high degree of self-awareness [301].

FEEDING

Diet: Primarily squid (e.g. *Berryteuthis* and *Gonatopsis* in NE Pacific [84]; *Ommastrephes* in SW Atlantic [28, 1042]; *Thysanoteuthis, Argonauta* in central E Atlantic [516] and large fish (e.g. *Seriola, Thunnus, Sarda)* [1116]. Has been known to prey on dolphins (*Stenella, Delphinus*), for example during tropical E Pacific tuna purse seine fishery [924] and has also been reported attacking sperm whales [890].

BREEDING

Females are spontaneous ovulators and seasonally polyestrous, but with no obvious calving peak [65]. Gestation period 15.5 months (but possibly down to 11). 1 captive birth documented at 14 months gestation, using urine and blood serum hormone analyses [871]. 1 birth observed, central E Atlantic, in May [862]. Lactation period 18–24 months [603, 947]. Calving interval reported in one population at almost 7 years [82]. Sexual maturity at *c*.8–14 years (both sexes) [946, 947]. Hybrids reported with bottlenose dolphins [851].

POPULATION

No estimates of population size in the Atlantic. Sex ratio in Scottish mass strandings around 0.8:1 (male:female). Longevity averages 30–40 years [946, 947], with the oldest female reported at 63 years (measured by dentinal growth layer groups) and the oldest male 58 years [604].

Recent study of genetic variability and population structure suggests at least 'oceanbasin-scale population structure' between the NE Atlantic and the Indian Ocean, but additional samples needed to refine this definition [238]. Better sampling in the tropical and subtropical Pacific between 15° S and 40° N found at least 2 distinct populations around Hawaii: one small island-associated population (100–200 animals) and a much larger pelagic one, suggesting local adaptations to specific island habitats via a matrilineal social structure [238].

MORTALITY

No detailed information on mortality rates, but age structure suggests fairly high immature mortality.

PARASITES AND PATHOGENS

Known parasites collected from stranded animals include trematodes *Nasitrema* sp., nematodes *Stenurus, Anisakis* and the acanthocephalan *Bolbosoma* [871]. Trematode infestation has been suggested as the cause for at least one mass stranding via damage to the 8th cranial nerve [812]. Scars caused by shark-suckers *Remora*, a commensal fish, are frequently found on the body.

Morbillivirus has been found in false killer whales stranded along E coast of America [334].

RELATIONS WITH HUMANS

Has been actively hunted off Japan [603], and from St Vincent, W Indies, in the 1970s [202]. Caught live off Florida for display as performing animals in many dolphinaria [792]. Accidental bycatch reported from gill net fishery off Australia [490]. Legally protected in European, British and Irish waters (Table 12.1).

Pollutant levels of 728 μ g/g wet weight of mercury in liver and 1400 μ g/g wet weight DDE in blubber reported from stranded animals off British Columbia [84], where high levels of PCB and DDT also reported [567].

AUTHORS

J.R. Boran & P.G.H. Evans

Risso's dolphin Grampus griseus

Delphinus griseus Cuvier, 1812; Brest, France. Grampus; *Dolffin risso* (Welsh); *deilf-risso* (Scottish Gaelic); *deilf liath* (Irish Gaelic).

RECOGNITION

Large, robust dolphin (Plate 15) with blunt rounded head, slight melon but no beak; greyish (whitening with age), often with numerous white scars on flanks; tall sickle-shaped dorsal fin in midpoint of back. Few teeth, all in lower jaw.

DESCRIPTION

Stout torpedo-shaped body narrowing behind dorsal fin to quite narrow tail stock, blunt snout, rounded with slight melon and no beak. Deep Vshaped crease down middle and front of head from blowhole to top lip, seen only at close range. Has 2–7 (usually 4) peglike teeth at tip of each lower jaw, often badly worn and sometimes lost; no upper teeth. Coloration dark to light grey on back and flanks (Fig. 12.32), palest in older individuals so that head and anterior portion of dorsal surface may be pure white; many conspicuous white scars on flanks of adults; white belly enlarging to oval or anchor-shaped patch on chest and chin (cf. pilot whale). Newborn young overall light grey, changing to chocolate brown as juveniles. Long (17% body length), narrow, pointed flippers, usually dark. Tall, centrally placed, re-curved dorsal fin (taller, more erect in adult males); dark, but may lighten with age, particularly along leading edge. Dark tail flukes with median notch and concave trailing edge.

RELATIONSHIPS

No congeners. Cytochrome *b* sequences place *Grampus* with *Globicephala*, *Feresa*, *Pseudorca*, and *Peponocephala* in distinct subfamily Globicephalinae, supporting earlier inferences from anatomy and blood proteins [684, 763], but relationships between these 5 uncertain.

MEASUREMENTS

Length: newborn *c*.1.35 m; at physical maturity *c*.2.31 m [949]; at sexual maturity 2.60–2.84 m (females), 2.62–2.97 m (males) [915]; adult *c*.3.3–3.8 m. Male slightly larger than female: maxima 3.83 m (male) and 3.66 m (female). Weight 350–400 kg.

VARIATION

Both morphometric [60] and genetic variation demonstrated between regions and ocean basins. Strong significant genetic differentiation found between animals sampled in British waters and those from the Mediterranean, using both microsatellite and mtDNA analysis [433]. The British sample also showed lower genetic diversity.

DISTRIBUTION

Worldwide in tropical and temperate seas in both



Fig. 12.32 Risso's dolphins, showing the grey colour (paler in older dolphins) and taller fin that distinguishes them from the similarly blunt-headed pilot whale (*photo P.G.H. Evans*).



Fig. 12.33 Risso's dolphin Grampus griseus: distribution around British Isles.

hemispheres. In W North Atlantic, occurs from Newfoundland to Lesser Antilles. In E North Atlantic, reaches N limits of its regular range in Northern Isles of Scotland (though has been recorded off Norway), S to Iberia and Mediterranean. Also occurs around oceanic islands like the Azores, Canaries and Cape Verde.

Widely distributed in coastal waters of British Isles, primarily on Atlantic seaboard but also in N North Sea [340, 346, 358, 360, 973]. Major British/Irish populations around Hebrides, but regular also off Northern Isles, in Irish Sea (particularly St George's Channel and around N Wales and Isle of Man), and off W Ireland [346, 360, 973]. Elsewhere, rare in C and S North Sea, and all but W end of English Channel (Fig. 12.33). Regular again in W France, Bay of Biscay, around Iberian Peninsula, and in Mediterranean. On occasions (as in recent years), ranges further into C North Sea, apparently following cephalopod prey. Occurs in much of Mediterranean, most frequently in NW in deep pelagic waters, particularly over steep shelf slopes and submarine canyons [76, 216]. However, estimates of abundance are available only for few regions, and information on their distribution is generally lacking.

Around British Isles, nowhere common; seen most frequently May–September, peaking in July– September [360].

HISTORY

No fossil or archaeological material known.

HABITAT

A widespread pelagic species, preferring warm water (range 7.5–28 °C, but mainly 5–20 °C, and rarely <10 °C [83, 659]), generally favouring continental slope waters. In E Pacific, typically occurs seaward of 180 m isobath, seen in coastal areas only where continental shelf relatively close to shore [657, 680]; depth averaged 1000 m. Steep sections along edge of continental shelf also identified as high-use areas in E USA and Gulf of Mexico [105, 468, 613, 614].

Over continental shelf around British Isles, seen mainly over slopes of 50–100 m depth [66, 67, 358, 360]. In Mediterranean, recorded mainly from 500–1000 m depth in Ligurian Sea [76, 365, 420], and at depths of 400–1200 m (particularly 800–1000 m) off SE Spain [215, 216].

SOCIAL ORGANISATION AND BEHAVIOUR

Form small to medium-sized pods of 2–50 animals (most commonly 6–12 in British waters, 15–20 in Spain, and 5–20 in Ligurian Sea) (Fig. 12.33), although they may be seen singly or in groups of

several hundreds or even thousands. Photo-ID studies indicate that groups can be stable over the long term, individuals associating from one year to the next [66, 67, 342, 353, 430, 657], although associations mostly weak [430]. Limited evidence on genetic similarity among individuals within and among groups in NW Mediterranean, suggests a fluid social structure [430]. Sex and age composition of groups not well known; segregation by age and sex known to occur, with groups of calfless adults, juveniles, and females with calves [353, 657]. Aggressive behaviour frequently observed, is assumed to cause the intense scarring seen on some older animals [66, 67, 342]. Caring behaviour reported around animal wounded by a harpoon [934].

A relatively slow swimmer. When travelling, swims at *c*.4–12 km/h, but when frightened can speed up to 20–25 km/h [353, 934a, 940]. Usually slightly wary of vessels; occasionally bow-rides (mainly juveniles), and regularly engages in a variety of surface behaviours including breaching (particularly juveniles), spyhopping, tail-slapping, and communal diving.

In N Atlantic, Risso's dolphins sometimes seen swimming with other cetaceans, including long-finned pilot whales, white-beaked, Atlantic white-sided dolphins, common and bottlenose dolphins [66, 67, 233, 340, 353, 659]; in N Pacific, even observed bow-riding and apparently harassing gray whales [1070], as well as showing aggressive behaviour towards long-finned pilot whales [1068, 1069]. In Mediterranean, occasionally seen swimming with striped dolph-ins [431].

Vocalisations: Include a variety of clicks, whistles, and pulsed calls. Whistles, rarely heard, range over 2.5-20 kHz, usually 8-12 kHz, average duration 0.67 s, and maximum source level of 170 dB re 1 µPa @ 1 m [1204]. Clicks have peak frequency 65 kHz, last 40-100 s [68]. Click frequencies are from 0.2 to >100 kHz, with repetition rates of 4-200/s. Click-bursts last 0.2-1.5 s, maximum source level 175 dB re 1 μ Pa @ 1 m [1204]. 8 different kinds of sounds in 3 main categories recognised in Hebridean Risso's dolphins: clicks in discrete series (echolocation clicks, creaks, grunts) with repetition rates of 37–167 pulses/s; fast sequences of pulses (buzzes, squeaks, squeals, moans) with high repetition rates of 187-3750 pulses/s, resulting in harmonics; and whistles of 9-13.2 kHz [115, 116].

FEEDING

Diet: Mainly cephalopods, particularly octopus *Eledone cirrhosa*, cuttlefish *Sepia officinalis* and squids *Todarodes sagittatus*, *Loligo forbesi* and *L. vulgaris*,

Gonatus spp., *Histioteuthis reversa* and *H. bonnellii, Ancistroteuthis lichtensteinii, Sepiola oweniana* and various Cranchiidae; occasionally small fish (e.g. cod *Gadus morhua*) [67, 109, 222, 259, 263, 266, 304, 339, 792, 939, 1164, 1254, 1266].

Feeding methods: Limited information on diel patterns of activity; off Santa Catalina, California, feeding mainly nocturnal [1068].

BREEDING

Poorly known. Off British Isles (from records of fetuses and newborn calves), births mainly from early spring to summer (March-July) [340, 346, 353, 408], although suggested elsewhere that occur mainly in winter (December-February) [316, 1157]. Examination of 51 stranded animals, NW Mediterranean, indicated calving between end of winter and early summer [949], but number of calves there peaks in July, despite proportion of adults to calves largely the same throughout year [430]. Possible that calves born in most months of the year [233]. Gestation lasts c.13-14 months (recently estimated at 13.87 months [949]); lactation period and calving interval unknown. Age at sexual maturity 3-4 years [680, 1017]. Suspected hybrids from mating with bottlenose dolphin found on Irish coast [405], and hybrid calf of these species successfully produced in captivity in Japan.

POPULATION

In W North Atlantic, 29 000 estimated off E USA and 2700 in N Gulf of Mexico [1199]. No population estimates for any region in E North Atlantic. Study in N Minches, Scotland, identified at least 142 individuals [66, 67]. Similarly, at least 345 individuals photo-identified in NW Mediterranean, 1990–2004 [432].

Oldest individual (male) examined estimated at >29 years (on basis that 1 tooth growth layer = 1 year [949]). One recognisable individual, 'Pelorus Jack', accompanied vessels over 24 years from 1888 [29, 680].

MORTALITY

No instances of predation known [573], but have been observed fleeing from a pod of killer whales [353]. No information on mortality rates.

PARASITES AND PATHOGENS

External parasites include *Isocyamus delphini* and *Xenobalanus globicipitis* [691, 1017]. Internal parasites include the trematode *Nasitrema* spp., cestodes *Phyllobothrium delphini*, *Monorygma grimaldii*, and *Tetrabothrius*, and nematodes *Stenurus minor* and *Crassicauda grampicola* [304, 659, 954].

RELATIONS WITH HUMANS

Hunted in small numbers in several regions of world [552, 553, 792, 965, 971], and previously including Mediterranean [332] and Lesser Antilles [205]. Widely caught incidentally in fishing gear [792, 659, 919]; killed deliberately in Japan to reduce competition with fisheries; has been observed stealing fish from longlines [603]. Recent annual takes estimated at *c*.250–500 [971]. Bycatches off Sri Lanka thought to be unsustainable [658].

Pollutant burdens are only poorly known; levels of total PCBs very high (466 and 2061 μ g/g wet weight) in blubber of 2 animals stranded on Spanish Mediterranean coast [276]. DDT levels in one of them also high (670 μ g/g wet weight), but much lower in a Welsh specimen, which also had low levels of heavy metals (with exception of cadmium and zinc) [671]. One stranded, S Adriatic Sea (Italy), had relatively high levels of total mercury in the liver and cadmium in the kidney [1129]. Effects of disturbance from oil and gas exploration, other industrial activities, and shipping largely unknown [469, 659].

Small numbers live-captured for dolphinaria, particularly in Japan [552, 965]. Legally protected in European, British and Irish waters (Table 12.1).

LITERATURE

General review [659].

AUTHOR P.G.H. Evans

P.G.H. Evans

GENUS Orcinus

A monospecific genus, characterised by few (10–12) pairs of robust, oval-sectioned, teeth.

Killer whale Orcinus orca

Delphinus orca Linnaeus, 1758; European seas. Orca, grampus, blackfish; swordfish, pied whal' (Shetland); *lleiddiad* (Welsh) *mada-chuain* (Scottish Gaelic); *cráin dubh, orc* (Irish Gaelic).

RECOGNITION

Striking black and white pattern (white patch near eye, large white patch extending from belly to flanks, and less distinct pale grey saddle behind dorsal fin). Tall dorsal fin, triangular or sickleshaped, centrally placed (Fig. 12.34). Broad rounded flippers. Teeth large, pointed and anterioposteriorly compressed.

DESCRIPTION

Powerfully built, robust torpedo-shaped body with conical head, and indistinct beak (Plate 14). 10–12



Fig. 12.34 Killer whales, showing taller fin of adult male (foreground), as well as characteristic pale saddle and white eye-spot (*photo F. Ugarte*).

pairs of large conical teeth. Coloration very striking: black on back and sides, white ventrally from chin and underside of flippers narrowing rearward along the belly and expanding as a 3pointed lobe around the urogenital region and along the sides up the flanks. Distinctive, conspicuous white oval patch above and behind eye ('eye spot'). Lighter grey saddle over back behind dorsal fin often shows individual variation. Large, rounded, paddle-shaped flippers; conspicuous centrally-placed dorsal fin, sickle-shaped in adult females and immatures, but very tall (to 1.8 m) and erect (triangular, sometimes tilted forwards) in adult male. Tail flukes black above, white below, with shallow median notch and concave trailing edge.

RELATIONSHIPS

The largest member of Delphinidae. Often grouped with false killer whale *Pseudorca*, pygmy killer whale *Feresa*, Irrawaddy dolphin *Orcaella* and the 2 pilot whales *Globicephala* in a subfamily Globicephalinae [846, 847] or Orcininae [601, 773]; current view has *Orcinus* outside Globicephalinae, but nearest relatives uncertain [192, 962].

MEASUREMENTS

Length: newborn 208–220 cm; at sexual maturity *c*.4.5–4.9 m (female), *c*.5.7–5.8 m (male); adult 5.6–5.7 m (female), *c*.9.4–9.5 m (male). Weight 2500–3000 kg (female), 4000–5000 kg (male).

VARIATION

Regional variation in E North Pacific attributed to existence of 2 'forms' or 'types', specialising on either fish or marine mammal prey (originally termed 'residents' and 'transients', respectively) based on long-term studies along the coasts of W Canada and NW USA [133, 134, 877]. Variation in genetics, morphology, social organisation, feeding ecology and acoustic behaviour all well documented (e.g. [299, 395, 396, 530, 995, 1217]). Genetic studies indicate ongoing gene flow between 'resident' and 'transient' types in E North Pacific, but at rate low enough to maintain differentiation between all putative populations in that region [531]. Fish-feeding populations similar to 'resident' type have been reported in N Atlantic off Norway [1089, 1090, 1130], but in British waters, same pod observed hunting both fish and marine mammals on same day [1]. Worldwide variability in pigmentation and body size suggest further regional phenotypes [125, 364, 1185], yet worldwide genetic diversity is low [530].

DISTRIBUTION

Worldwide, from tropical to polar seas. In NE Atlantic, apparently most numerous around Iceland, Faroes, and in localised regions off W Norway. Widely distributed in small numbers around British Isles (Fig. 12.35), mainly Atlantic seaboard and in N North Sea [340, 358, 360, 973]. Regularly sighted off Scotland, in N Isles and Hebrides; rare in Irish Sea, C and S North Seas

Killer whale

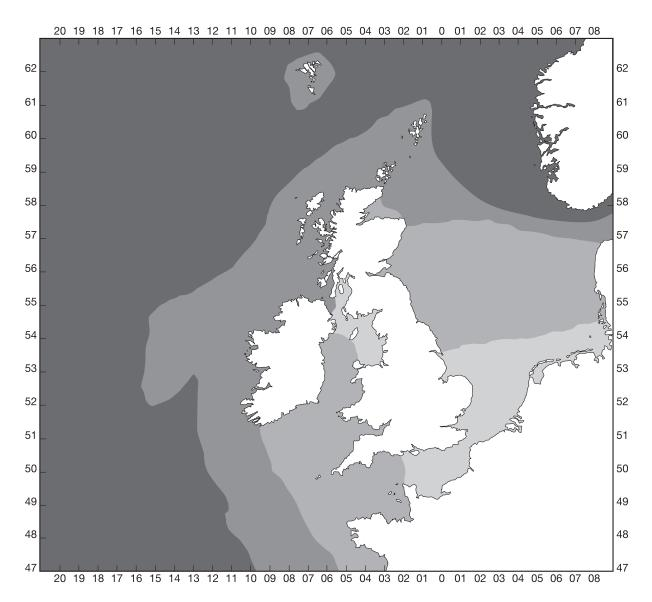


Fig. 12.35 Killer whale Orcinus orca: distribution around British Isles.

and English Channel. Recorded in British waters in all months, but most sightings in coastal waters May–September [360]. Offshore, between Shetland and Norway and in N North Sea, regularly occurs November–March, associates with pelagic trawling for mackerel [277, 278, 723]. In April–June, concentrates along continental slope N of Shetland, making onshore movements around N Isles and Caithness coast [343, 360, 1216].

HISTORY

Earliest fossils attributed to *Orcinus* from Pliocene, Italy [220a, 519]. Fossil teeth reported from Suffolk [724].

HABITAT

Found in a wide variety of habitats: common in cold, nearshore waters, but also reported from the

polar ice pack to tropical oceanic islands. Individual populations often develop feeding specialisations which restrict distribution, e.g. on pinnipeds, bringing them near breeding rookeries, or on spawning fish, bringing them to spawning grounds.

SOCIAL ORGANISATION AND BEHAVIOUR

Sightings around British Isles mainly of single individuals or small groups <15, but groups of 100–300 sighted in N North Sea and E of Shetland, generally associated with trawling activities [343, 358, 360, 723]. Elsewhere, groups commonly up to 40, sometimes >100, although these probably represent temporary coalitions. Social structure intensively studied along the Pacific coast of USA and Canada [94, 132]. Groups often matriarchal, basic social unit being mothers with calves, including immatures of both sexes and one or more adult males. Single animals are mainly subadults and adult males [132, 343, 511]. 'Resident' groups seem to form extended family units; certainly members remain within the pod for many years [94, 287, 396]. Other evidence that pods remain stable from one generation to the next comes from presence of distinct, pod-specific vocal dialects (even among pods in a localised area), with some shared call-types, but always including predominant calls unique to the pod [169, 389-391, 393, 394, 527, 995, 1130]. The smaller 'transient' pods have a less predictable home range in E North Pacific and smaller vocal repertoire [94, 132] Some transient individuals photographically identified in California and Alaska, 2300 km apart [445].

'Resident' killer whale pods apparently maintain communal, seasonal territories with large home ranges that may extend for 320–480 km, and even within a single day can range 120–160 km [95]. Fast swimmers, travelling at 14–22 km/h, can attain 50 km/h. No particular diurnal pattern of behaviour has been observed but foraging activities were related to tidal cycle, and amounted to 53% of time spent [368]. Spent 20% of time in percussive foraging; 13% in more obvious play; 12% in rest or sleep; 2% in intermingling behaviour [510, 525, 884].

Average maximum dive depth 140.8 m (max. 264 m, n = 34 individuals) in the inland waters of the NE Pacific; max. depth 330 m [86]. No significant differences in diving rates by age or sex, but adult males had higher rates of deep dives than adult females, perhaps due to sex-based differences in feeding patterns. Also, most deep diving occurred during the day, perhaps due to diurnal vertical migrations of favoured salmon prey, vision-dependent feeding or preferences for resting at night with lower levels of vessel noise [86].

Vocalisations: Well studied; include a variety of whistles of variable duration, mainly of 6-12 kHz frequency, a tonal call primarily in the frequency range 1–6 kHz, and very short (41 μ s) broad-band echolocation clicks, some with low- and highfrequency peaks near 29 kHz and 105 kHz [169, 390, 527, 810, 1092]. Source level of clicks made by Norwegian and Icelandic killer whales was 199 dB re 1 μPa @ 1 m [1092]. A specific highintensity call, peak frequency 680 Hz and duration 3.1 s, recorded from foraging killer whales off Iceland but never off Norway [1092]; usually heard just prior to sound of underwater tail slap, thought to be used as an aid to herding herring prey into tight schools before using tail slaps [1092]. Underwater tail slaps produce broadband, multi-pulsed sounds with source level of 191 dB re 1 μ Pa @ 1 m, which can be heard by other whales at distances of up to 3–4 km [1092]. Mammal-eating killer whales often hunt silently, perhaps adapting to the hearing sensitivity of their mammalian prey [103, 299]. Suggested to be one of the few animals capable of vocal learning [383].

FEEDING

Diet: Highly varied; includes fish, squid, marine mammals and even occasionally turtles and birds, though individuals (or social groups) typically specialise [340, 343, 395, 1157, 1235]. Fish prey include *Salmo, Clupea, Gadus, Scomber, Pleuro-grammus, Hippoglossus, Sardinella* and *Sarda*. Marine mammals include minke, humpback and long-finned pilot whales, harbour porpoise, and various seals including grey seal. Auks and kittiwakes have also been taken in Faroese waters. Squid include members of Loliginidae (e.g. *Loligo*).

Feeding methods: Often use tidal rips in which to capture fish such as salmon, cooperatively herding them into tight clusters, at the same time breaching, lobtailing and slapping the water with their flippers [274, 509, 562]. Cooperative feeding on grey seal seen off N Scotland: adult male made the kill, then moved aside for other pod members to feed [340]. Intentional stranding on beach to capture seals (off Argentina and Crozet Is.) suggests a large degree of social learning [151, 524, 722], involved single individuals dominant in provisioning other pod members [524]. Cooperative feeding on schooling herring well documented off Norway [322, 1089, 1090, 1092]; cooperative foraging on salmon in E North Pacific suggested by way subgroups converged [525]. Echolocation studies show that can detect individual large fish at ranges up to 100 m [72], and herring schools within a few km [1092]. Males tend to dive deeper than females; most deep diving occurs during the day [86].

BREEDING

Births probably mainly in late autumn and winter (October–January), may be associated with offshore movement at this time [343, 358, 360]. Fetal lengths from Norwegian specimens suggest that mating peaks around October–November [241, 242]. Precise breeding areas not known. Gestation period *c*.12 (possibly up to 16) months. Lactation period unknown, but at least 12 months. Calving interval at least 3, maybe sometimes up to 8–9 years. Age at sexual maturity 15–16 years in male, 8–10 years in female [132, 241, 242, 593].

POPULATION

Population estimates incomplete; 1987 survey of N Atlantic from Icelandic and Faroese vessels estimated 6618 animals (95% confidence limits 3500–12 500) [466]. Longevity, based on life history table analysis, was 60 years for males and 90 years for females [877]. Individuals up to 35 years found off Norway [241]. One population had a finite annual rate of increase of 2.92%, relatively high for such a long-lived mammal [877]. Although subject to cropping (for display in oceanaria) and natural population increase, no evidence of density dependence in any life history parameters [877]. However, one population has not recovered from captures for oceanaria, is on list of endangered species, USA [532].

MORTALITY

Has no known predators. Mortality curves Ushaped for both sexes, but narrower for males [877]. Annual mortality estimates in the wild (based on horizontal estimates following individuals over time) low, perhaps 3.9% for mature males and as low as 1.1% for mature females [877]. Mortality in captivity variously estimated at 6.2–8.9%, significantly higher than for wild populations [303, 329, 1098]. Sex differences in mortality for captive animals (males 8.5%, females 5%) not significantly different, possibly due to a small sample size [1098]. Diseases reported from captivity and strandings include pneumonia, systemic mycosis, bacterial infections (of the tooth pulp cavity and of the vestigial hair follicles), atherosclerosis and Chidiak–Higashi syndrome [285, 464, 519] Depleted populations may be more susceptible to infectious diseases [436].

PARASITES AND PATHOGENS

Endoparasites: Include cestodes *Trigonocotyle spasskyi* and *Phyllobothrium* sp., a nematode *Anasakis simplex* and trematode *Fasciola skriabini* [288].

Ectoparasites: Rare, but barnacles *Xenobalanus globicipitus* and *Cryptolepas rhachianecti*, remoras Echeneididae and whale-louse *Cyamus antarcticensis* reported [285, 1025].

RELATIONS WITH HUMANS

Has been hunted opportunistically in E Canadian Arctic, W Greenland and Faroes (in latter case using similar driving methods as used on pilot whales). Commercial catches primarily by Norway both in coastal waters and offshore [593]; total catch 1938–1981, 2455 whales [875]. Live capture fishery conducted sporadically off Iceland since 1975, for dolphinaria [1083]. One animal ('Keiko', star of the film *Free Willy*) returned to Iceland for potential reintroduction to the wild in 1998. In 2002, he 'escaped' during open ocean training, was found 2 months later 1400 km away in Norway. He was held in a Norwegian bay until 2003, when he died of pneumonia.

Sometimes perceived as threat to herring, halibut, tuna and salmon, and bottomfish fisheries, but no evidence for any serious effects on these businesses. For example, in Prince William Sound, Alaska, only a few specific pods developed habits of stealing fish off longlines and this predation amounted to <3% of the overall monetary value of the fishery [1256].

In E North Pacific, various pollutants (PCBs, PBDEs, PBBs and PCNs) collected from known animals; similar high concentrations in fisheating, southern 'resident' populations that live around the industrialised areas of Seattle and Vancouver and the mammal-eating 'transients' who feed at high trophic levels [958]. Toxicity information non-existent for cetaceans, but levels of PCBs (mean for male transient whales $251.2\pm54.7 \ \mu g/kg$) were 3 times those correlated with immunotoxicity in captive harbour seals [1019]. Off Prince William Sound, Alaska, the site of the Exxon Valdez oil spill, killer whales had 237.7 μ g/g PCB and 346 μ g/g DDT, levels similar to those found in the belugas of the heavily industrialised St Lawrence River. Of individually identified killer whales, 25 last seen in Prince William Sound swimming through oil slicks from the spill have disappeared, presumed dead [286].

Whale-watching now so popular that some populations may be suffering acoustic threats through masking of natural communication [382, 1238].

Legally protected in European, British and Irish waters (Table 12.1).

LITERATURE

Succinct review [519]; more extensive one [285]; studies of Pacific coast population [81, 396].

AUTHORS

J.R. Boran, A.R. Hoelzel & P.G.H. Evans

REFERENCES

- 1 Author's data.
- 2 Aarefjord, H. *et al.* (1995) Diet of the harbour porpoise (*Phocoena phocoena*) in Scandinavian waters. *Report of the International Whaling Commission* (Special Issue No. **16**), 211–222.
- 3 Abend, A.G. & Smith, T.D. (1997) Differences in stable isotope ratios of carbon and nitrogen between long-finned pilot whales (*Globicephala melas*) and their primary prey in the western north Atlantic. *ICES Journal of Marine Science*, 54(3), 500–503.
- 4 Abril, E. *et al.* (1991) A new species of the genus *Zalophotrema* (Digenea: Campulidae), *Zalophotrema atlanticum* n. sp., from the liver of the striped dolphin *Stenella coeruleoalba* (Meyen, 1833) (Cetacea: Delphinidae) in Atlantic waters. *Systematic Parasitology*, **18**, 133–138.
- 5 Acevedo-Gutierrez, A. *et al.* (1997) Resightings and behavior of false killer whales (*Pseudorca crassidens*) in Costa Rica. *Marine Mammal Science*, **13**(2), 307–314.
- 6 Addink, M. & Smeenk, C.S. (1999) The harbour porpoise *Phocoena phocoena* in Dutch coastal waters: analysis of stranding records for the period 1920–1994. *Lutra*, **41**, 55– 80.
- 7 Addink, M.J. et al. (1995) *The harbour porpoise* Phocoena phocoena *in Dutch waters: life history, pathology and historical records.* IWC document SC/47/SM 5.
- 8 Addink, M. *et al.* (1997) A note on life-history parameters of the Atlantic white-sided dolphin (*Lagenorhynchus acutus*) from animals bycaught in the northeastern Atlantic. *Report of the International Whaling Commission*, **47**, 637–639.
- 9 Agler, B.A. *et al.* (1993) Reproduction of photographically identified fin whales, *Balaenoptera physalus*, from the Gulf of Maine. *Journal of Mammalogy*, **74**, 577–587.
- 10 Aguilar, A. (1983) Spain progress report on cetacean research, June 1981 to May 1982. *Report of the International Whaling Commission*, **33**, 245–248.
- 11 Aguilar, A. (1986) A review of old Basque whaling and its effect on the right whales (*Eubalaena glacialis*) of the North Atlantic. *Report of the International Whaling Commision* (Special Issue 10), 191–200.
- Aguilar, A (2002) Fin whale *Balaenoptera physalus*, pp. 435– 438 in Perrin, W.F. *et al.* (eds.) *Encyclopaedia of marine mammals*. Academic Press, San Diego, CA.
- 13 Aguilar, A. & Borrell, A. (1988) Age and sex related changes in organochlorine compound levels in fin whales from the eastern north Atlantic. *Marine Environmental Research*, 25, 195–211.
- 14 Aguilar, A. & Borrell, A. (1993) A possible link between striped dolphin mass mortality and toxic contaminents in the Mediterranean Sea, p. 36 in Miyazaki, N. (ed.) *Mammals and toxic contaminants*. International Marine Biological Institute, Kamogawa, Japan.
- 15 Aguilar, A. & Borrell, A. (1994) Abnormally high polychlorinated biphenyl levels in striped dolphins (*Stenella coeruleoalba*) affected by the 1990–92 Mediterranean epizootic. *Science of the Total Environment*, **154**, 237–247.
- 16 Aguilar, A. & Borrell, A. (1995) Pollution and harbour porpoises in the eastern North Atlantic. *Report of the International Whaling Commission, Special Issue* 16, 231–242.
- 17 Aguilar, A. & Jover, L. (1982) DDT and PCB residues in the fin whale, *Balaenoptera physalus*, of the North Atlantic. *Report* of the International Whaling Commission, **32**, 299–301.
- 18 Aguilar, A. & Raga, J.A. (1993) The striped dolphin epizootic in the Mediterranean Sea. *Ambio*, 22, 524–528.
- 19 Aguilar, A. et al. (1982) A note on the organochlorine contamination in a Blainville's beaked whale, *Mesoplodon densirostris* (de Blainville, 1817) from the Mediterranean Sea. Departmento de Zoologia, Universidad de Barcelona, Publications, 7, 85–90.

- 20 Aguilar, A. *et al.* (1983) Report of the 'Ballena 1' whale marking and sighting cruise in the waters off western Spain. *Report of the International Whaling Commission*, **31**, 457–459.
- 21 Aguilar, A. *et al.* (1994) Striped dolphins from Mediterranean and the Sea of Japan: two sides of the same coin? p. 127 in Evans P.G.H. (ed.) *European research on cetaceans – 8.* European Cetacean Society.
- 22 Aguilar de Soto, N. (2006) *Acoustic and diving behaviour of the short-finned pilot whale* (Globicephala macrorhynchus) *and Blainville's beaked whale* (Mesoplodon densirostris) *in the Canary Islands. Implications on the effects of man-made noise and boat collisions.* PhD thesis, University of La Laguna, Tenerife.
- 23 Aguilar de Soto, N. Personal communication.
- 24 Aguilar de Soto, N. *et al.* (2004) High concentrations of beaked whales observed close to the shore of El Hierro (Canary Islands). In Evans, P.G.H. (ed.) *European research on cetaceans – 18.* European Cetacean Society.
- 25 Akamatsu, T. *et al.* (1992) The rate with which a harbor porpoise uses echolocation at night, pp. 299–316 in Thomas, J.A. *et al.* (eds.) *Marine mammal sensory systems*. Plenum Press, New York.
- 26 Allen, G.M. (1906) Sowerby's whale on the American coast. *American Naturalist*, **40**, 357–370.
- 27 Allen, J.A. (1908) The north Atlantic right whale and its near allies. *Bulletin of the American Museum of Natural History*, **24**(18), 227–329.
- 28 Alonso, M.K. *et al.* (1999) Stomach contents of false killer whales (*Pseudorca crassidens*) stranded on the coasts of the Strait of Magellan, Tierra del Fuego. *Marine Mammal Science*, 15(3), 712–724.
- 29 Alpers, A. (1963) Dolphins. John Murray, New Zealand.
- 30 Alzieu, C. & Duguy, R. (1979) Teneurs en composes organochlores chez les cétacés et pinnipèdes frequentant les côtes françaises. *Oceanologia Acta*, 2, 107–120 (in French).
- 31 Amaha, A. (1994) Geographic variation of the common dolphin, Delphinus delphis (Odontoceti: Delphinidae). PhD thesis, Tokyo University of Fisheries, Tokyo.
- 32 Amano, M. *et al.* (1996) Life history of Fraser's dolphin *Lagenodelphis hosei*, based on a school captured off Pacific coast of Japan. *Marine Mammal Science*, **12**, 199–214.
- 33 Amaral, A.R. *et al.* (2007) New insights on population genetic structure of *Delphinus delphis* from the northeast Atlantic and phylogenetic relationships within the genus inferred from two mitochondrial markers. *Marine Biology*, **151** (5).
- 34 Amiard Triquet, C. & Caurant, F. (1997) Adaptation of the delphinids *Globicephala melas* (Traill, 1809) to cadmium contamination. *Bulletin de la Societé Zoologique de France – Evolution et Zoologie*, **122**(2), 127–136.
- 35 Amos, B. *et al.* (1991) Breeding behaviour of pilot whales revealed by DNA fingerprinting. *Heredity*, **67**, 49–55.
- 36 Amos, B. *et al.* (1993) A review of molecular evidence relating to social organisation and breeding system in the long-finned pilot whale. *Report of the International Whaling Commission, Special Issue*, **14**, 209–217.
- 37 Amos, W. & Dover, G.A. (1991) The use of satellite DNA sequences in determining population differentiation in the minke whale. *Report of the International Whaling Commission Special Issue*, 13, 235–244.
- 38 Amos, W. et al. (1993) Social structure of pilot whales revealed by analytical DNA profiling. Science, 260, 670–672.
- 39 Amundin, M. (1974) Functional analysis of the surfacing behaviour in the harbour porpoise, *Phocoena phocoena* (L.). *Zeitschrift für Säugetierkunde*, **39**, 313–318.
- 40 Amundin, M. (1991) *Sound production in odontocetes withg emphasis on the harbour porpoise* Phocoena phocoena. Doctoral dissertation, University of Stockholm.
- 41 Andersen, L.W. (1988) Electrophoretic differentiation

among local populations of the long-finned pilot whale, *Globicephala melaena*, at the Faroe Islands. *Canadian Journal of Zoology*, **66**, 1884–1892.

- 42 Andersen, L.W. (1993) Further studies on the population structure of the long-finned pilot whale, *Globicephala melas*, off the Faroe Islands. *Report of the International Whaling Commission, Special Issue* **14**, 219–231.
- 43 Andersen, L.W. (2003) Harbour porpoises (*Phocoena phocoena*) in the North Atlantic: Distribution and genetic population structure, pp. 11–29 in Haug, T. et al. (ed) *Harbour porpoises in the North Atlantic*. NAMMCO Scientific Publications, Volume 5, Tromsø.
- 44 Andersen, L.W. & Siegismund, H.R. (1994) Geneticevidence for migration of males between schools of the long-finned pilot whale, *Globicephala melas. Marine Ecology Progress Series*, **105**(1–2), 1–7.
- 45 Andersen, L.W. *et al.* (1997) A combined DNAmicrosatellite and isozyme analysis of the population structure of the harbour porpoise in Danish waters and West Greenland. *Heredity*, **78**, 270–276.
- 46 Andersen, L.W. *et al.* (2001) Conservation genetics of the harbour porpoise, *Phocoena phocoena*, in eastern and central North Atlantic. *Conservation Genetics*, 2, 309–324.
- 47 Andersen, L.W. *et al.* (2003) Genetic population structure of minke whales *Balaenoptera acutorostrata* from Greenland, the North East Atlantic and the North Sea probably reflects different ecological regions. *Marine Ecology Progress Series*, 247, 263–280.
- 48 Andersen, S.H. (1965) L'alimentation du marsouin (*Phocoena phocoena*) en captivité. *Vie et Milieu*, 16, 799–810 (in French).
- 49 Andersen, S. and Dziedzic, A. (1964) Behaviour patterns of captive harbour porpoises *Phocaena phocaena* (L.). *Bulletin Institution Océanographie, Monaco*, **63**, 1–20.
- 50 Andersen, S.H. & Rebsdorff, A. (1976) Polychlorinated hydrocarbons and heavy metals in harbour porpoise (*Phocoena phocoena*) and white-beaked dolphin (*Lagenorhynchus albirostris*) from Danish waters. *Aquatic Mammals*, **4**, 14–20.
- 51 Anderson, R.J. (1901) A note on a beaked whale. *Irish Naturalist*, **10**, 117–119.
- 52 Anderson, R.J. (1904) The teeth in 'Mesoplodon hectori'. Irish Naturalist, 13, 126.
- 53 Anderson, S. & Jones, J.K. (1967) *Recent mammals of the world. A synopsis of families*. Ronald Press, New York.
- 54 Anderwald, A. (2002) *Niche differentiation of cetaceans in the northeast Atlantic.* MSc thesis, University of Zurich.
- 55 Anderwald, P. *et al.* (2007) Do North Atlantic minke whales show population sub-structuring? p. 35 in *European research on cetaceans –21.* European Cetacean Society.
- 56 Anderwald, P. et al. Personal communication.
- 57 Ansmann, I. et al. (2007) Variation in the whistle characteristics of short-beaked common dolphins, *Delphinus delphis*, at two locations around the British Isles. *Journal of the Marine Biological Association of the UK*, 87, 19–26.
- 58 Aparicio, C. *et al.* (2006) Resident and reproductive populations of beaked whales in El Hierro, Canary Islands, in Evans, P.G.H. & Ridoux, V. (eds.) *European research on cetaceans – 19.* European Cetacean Society.
- 59 Aquarone, M. & Notarbartolo di Sciara, G. (1992) Pigmentation patterns of the striped dolphin, *Stenella coeruleoalba* (Meyen, 1933), in the central Mediterranean Sea, pp. 203–204 in Evans, P.G.H. (ed.) *European Research on Cetaceans – 6*. European Cetacean Society.
- 60 Archer, F.I. (1996) Morphological and genetic variation of striped dolphins (Stenella coeruleoalba, Meyen 1833). PhD Thesis, Scripps Institution of Oceanography, University of California San Diego.
- 61 Archer, F.I. (2002) Striped dolphin *Stenella coeruleoalba*, pp. 1201–1203 in Perrin, W.F. *et al.* (eds.) *Encyclopaedia of marine*

mammals. Academic Press, San Diego, CA.

- 62 Árnason, Ú. & Gullberg, A. (1994) Relationships of baleen whales established by cytochrome b gene sequence comparison. *Nature*, **367**, 726–728.
- 63 Arnold, P.W. (1972) Predation on harbour porpoise *Phocoena phocoena* by white shark, *Carcharodon carcharias. Journal of the Fisheries Research Board of Canada*, **29**, 1213–1214.
- 64 Arvy, L. (1982) Phoresies and parasitism in cetaceans: a review. *Investigations on Cetacea*, **14**, 233–335.
- 65 Atkinson, S. *et al.* (1999) Monitoring of progesterone in captive female false killer whales, *Pseudorca crassidens*. *General and Comparative Endocrinology*, **115**(3), 323–332.
- 66 Atkinson, T. et al. (1997) Notes on the natural markings on Risso's dolphins (*Grampus griseus*) photographed in the coastal waters around the Eye Peninsula, Isle of Lewis, Scotland, p. 209 in Evans, P.G.H. et al. (eds.) European research on cetaceans – 11. European Cetacean Society.
- 67 Atkinson, T. *et al.* (1998) A photo-identification study of Risso's dolphins in the Outer Hebrides, Northwest Scotland, p. 102 in Evans, P.G.H. & Parsons, E.C.M. (eds.) *European research on cetaceans – 12*. European Cetacean Society.
- 68 Au, W.L. (1993) *The sonar of dolphins*. Springer-Verlag, New York.
- 69 Au, W.W.L. *et al.* (1985) Demonstration of adaptation in beluga whale *Delphinapterus leucas* echolocation signals. *Journal of the Acoustical Society of America*, **77**, 726–730.
- 70 Au, W.W.L. et al. (1987) Propagation of beluga echolocation signals. *Journal of the Acoustical Society of America*, **82**, 807– 813.
- 71 Au, W.W.L. *et al.* (1995) Echolocation signals and transmission beam pattern of a false killer whale (*Pseudorca crassidens*). *Journal of the Acoustical Society of America*, **98**(1), 51–59.
- 72 Au, W.W.L. et al. (2004) Echolocation of free-ranging killer whales (Orcinus orca) and modeling of foraging for chinook salmon (Onchorhynchus tshawytscha). Journal of the Acoustic Society of America, 115(2), 901–909.
- 73 Auger-Methe, M. & Whitehead, H. (2007) The use of natural markings in studies of long-finned pilot whales (*Globicephala melas*). *Marine Mammal Science*, 23(1), 77–93.
- 74 Augier, H. *et al.* (1993) Mercury contamination of the striped dolphin *Stenella coeruleoalba* Meyen from the French Mediterranean coasts. *Marine Pollution Bulletin*, 26, 306–310.
- 75 Aznar, F.J. *et al.* (1994) On the identity and emigration of *Scolex pleuronectis* lavae (Cestoda) in the striped dolphin, pp. 243–246 in Evans, P.G.H. (ed.) *European research on cetaceans 8*. European Cetacean Society.
- 76 Azzellino, A. *et al.* (2007) Habitat use and preference of cetaceans along the continental slope and the adjacent pelagic waters in the Western Ligurian Sea. *Deep-Sea Research Part I* (in press).
- 77 Babin, P. et al. (1994) Ulcères parasitaires gastriques chez les cétacés odontocètes échoués sur les côtes de France. Le Point Vétérinaire, 26, 77–81 (in French).
- 78 Bacetti, N. *et al.* (1991) First record of *Kogia simus* (Cetacea, Physeteridae) from the Mediterranean Sea. *Mammalia*, 55, 152–154.
- 79 Baer, J.G. (1932) Contribution à l'étude des cestodes de cétacés. *Revue suisse de Zoologie*, **39**, 195–228 (in French).
- 80 Baines, M.E. et al. (2002) Comparison of the abundance and distribution of harbour porpoises (*Phocoena phocoena*) and bottlenose dolphins (*Tursiops truncatus*) in Cardigan Bay, UK. European research on cetaceans – 16. European Cetacean Society.
- 81 Baird, R.W. (2000) The killer whale: foraging specializations and group hunting, pp. 127–153 in Mann, J. *et al.* (eds.) *Cetacean societies: field studies of whales and dolphins*. University of Chicago Press, Chicago.
- 82 Baird, R.W. (2002) False killer whale Pseudorca crassidens, pp.

411–412 in Würsig, B. *et al.* (eds.) *Encyclopaedia of marine mammals.* Academic Press, San Diego.

- 83 Baird, R.W. & Stacey, P.J. (1991) Status of Risso's dolphin, *Grampus griseus*, in Canada. *Canadian Field Naturalist*, **105**, 233–242.
- 84 Baird, R.W. *et al.* (1989) First records of false killer whales (*Pseudorca crassidens*) in Canada. *Canadian Field Naturalist*, 103, 368–371.
- 85 Baird, R.W. *et al.* (2002) Diving and night-time behavior of long-finned pilot whales in the Ligurian Sea. *Marine Ecology Progress Series*, 237, 301–305.
- 86 Baird, R.W. *et al.* (2005) Factors influencing the diving behaviour of fish-eating killer whales: sex differences and diel and interannual variation in diving rates. *Canadian Journal of Zoology*, **83**, 257–267.
- 87 Baker, C.S. & Clapham, P.J. (2004) Modelling the past and future of whales and whaling. *Trends in Ecology and Evolution*, **19**, 365–371.
- 88 Baker, J.R. (1992) Causes of mortality and parasites and incidental lesions in dolphins and whales from British waters. *Veterinary Record*, **130**, 569–572.
- 89 Baker, J.R. & Martin, A.R. (1992) Causes of mortality and parasites and incidental lesions in harbour porpoises (*Phocoena phocoena*) from British waters. *Veterinary Record*, 130, 554–558.
- 90 Bakke, I. *et al.* (1996) Lack of population subdivision among the minke whales from Icelandic and Norwegian waters based on mitochondrial DNA sequences. *Marine Biology*, **125**, 1–9.
- 91 Bakker, J. & Smeenk, C. (1987) Time-series analysis of *Tursiops truncatus, Delphinus delphis,* and *Lagenorhynchus albirostris* strandings on the Dutch coast, pp. 14–19 in Broekema, J.W. & Smeenk, C. (eds.) *European research on cetaceans – 1.* European Cetacean Society.
- 92 Balbuena, J.A. *et al.* (1987) Some data on parasites of the harbour porpoise *Phocoena phocoena* in French Atlantic waters, pp. 56–58 in Broekema, J.W. & Smeenk, C. (eds.) *European research on cetaceans – 1.* European Cetacean Society.
- 93 Balbuena, J.A. *et al.* (1994) Lung-worms (Nematoda: Pseudaliidae) of harbour porpoises (*Phocoena phocoena*) in Norwegian waters: patterns of colonization. *Parasitology*, 108, 343–349.
- 94 Balcomb, K.C. & Bigg, M.A. (1986) Population biology of the three resident killer whale pods in Puget Sound and off southern Vancouver Island, pp. 85–95 in Kirkevold, B. & Lockard, J.S. (eds.) *Behavioral biology of killer whales*. A.R. Liss, New York.
- 95 Balcomb, K.C. et al. (1982) Killer whales in Greater Puget Sound. Report of the International Whaling Commission, 32, 681–685.
- 96 Bane, G.W. & Zullo, V.A. (1981) Observation on a stranded goosebeaked whale (*Ziphius cavirostris*, Cuvier, 1823) and its ectocommensal barnacles (*Xenobalanus globicipitis*). *Journal* of the Elisha Mitchell Scientific Society, **96**, 1–3.
- 97 Baptist, H.J.M. (1987) Waarnemingen van zeezoogdieren in de Nederlandse sector van de Noordzee. *Lutra*, **30**, 93– 104 (in Dutch).
- 98 Barlow, J. & Clapham, P.J. (1997) A new birth-interval approach to estimating demographic parameters of humpback whales. *Ecology*, 78, 535–546.
- 99 Barlow, J. et al. (1995) US Pacific marine mammal stock assessments. NOAA Technical Memorandum NMFS-SWFSC-219.
- 100 Barnes, L.G. (1984) Fossil Odontocetes (Mammalia: Cetacea) from the Almejas Formation, Isla Cedros, Mexico. Paleobios, Museum of Paleontology, University of California.
- 101 Barnes, L.G. (1990) The fossil record and evolutionary relationships of the genus *Tursiops*, pp. 3–26 in Leatherwood, S. & Reeves, R.R. (eds.) *The bottlenose dolphin.*

Academic Press, San Diego.

- 102 Barnes, R.H. (1991) Indigenous whaling and porpoise hunting in Indonesia, pp. 99–106 in Leatherwood, S. & Donovan, G.P. (eds.) *Cetaceans and cetacean research in the Indian Ocean sanctuary*. UNEP Marine Mammal Technical Report No. 3.
- 103 Barrett-Lennard, L.G. *et al.* (1996) The mixed blessing of echolocation: differences in sonar use by fish-eating and mammal-eating killer whales. *Animal Behaviour*, **51**, 553– 565.
- 104 Barriety, L. (1962) Echouage a Bidart d'un Mesoplodon mirus. Centre de Recherches scientifiques, Biarritz, Bulletin, 4, 93–94 (in French).
- 105 Baumgartner, M.F. (1997) The distribution of Risso's dolphin (*Grampus griseus*) with respect to the physiography of the northern Gulf of Mexico. *Marine Mammal Science*, **13**, 614–628.
- 106 Baumgartner, M.F., et al. (2007) Enormous carnivores, microscopic food, and a restaurant that's hard to find, pp. 138–171 in Kraus, S.D. & Rolland, R.M. (eds.) The urban whale: North Atlantic right whales at the crossroads. Harvard University Press, Cambridge, MA.
- 107 Bayliss, H.A. (1932) A list of worms parasitic in Cetacea. Discovery Reports, 6, 393–418.
- 108 Beland, P. et al. (1992) Toxicology and pathology of St. Lawrence marine mammals. Final report, Wildlife Toxicology Fund, WWF, St Lawrence National Institute of Ecotoxicology, Quebec, Canada.
- 108aBel'kovitch, V.M. & Sh'ekotov, M.N. (1990) The belukha whale – belukha: natural behavior and bioacoustics. Akademiia Nauk, Moscow. English translation (1993) by M.A. Svanidze, Woods Hole Oceanographic Institution, Woods Hole, MA.
- 109 Bello, G. & Pulcini, M. (1989) On a Risso's dolphin (*Grampus griseus*) stranded off the coast of the Gulf of Taranto. *Atti Simposio Nazionale Cetacei*, June 1989, Mola di Bari.
- 110 Benjaminsen, T. (1972) On the biology of the bottlenose whale, *Hyperoodon ampullatus* (Forster). *Norwegian Journal of Zoology*, **20**, 233–241.
- 111 Benjaminsen, T. & Christensen, I. (1979) The natural history of the bottlenose whale, *Hyperoodon ampullatus*, pp. 143–164 in Winn, H.E. & Olla, B.L. (eds.) *Behaviour of marine animals: current perspectives in research*. Plenum Press, New York.
- 112 Benke, H. (1993) Investigations on the osteology and the functional morphology of the flipper of whales and dolphins (Cetacea). *Investigations on Cetacea*, 24, 9–252.
- 113 Benke, H. & Siebert, U. (1996) The current status of harbour porpoises (*Phocoena phocoena*) in German waters. *International Whaling Commission*, document SC/47/SM 49.
- 114 Bennett, P.M. et al. (2001) Exposure to heavy metals and infectious disease mortality in harbour porpoises from England and Wales. Environmental Pollution, 112, 33–40.
- 115 Benoldi, C. *et al.* (1997) Risso's dolphin acoustic survey in the Hebridean waters, Scotland, pp. 232–236 in Evans, P.G.H. *et al.* (eds.) *European research on cetaceans 11*. European Cetacean Society.
- 116 Benoldi, C. *et al.* (1998) Comparison between Risso's dolphin vocal repertoire in Scottish waters and in the Mediterranean Sea, pp. 235–239 in Evans, P.G.H. & Parsons, E.C.M. (eds.) *European research on cetaceans – 12*. European Cetacean Society.
- 117 Berggren, P. (1996) A preliminary assessment of the status of harbour porpoises (Phocoena phocoena) in the Swedish Skaggerak, Kattegat and Baltic Seas. IWC document SC/47/SM 50.
- 118 Bernard, H.J. & Reilly, S.B. (1998) Pilot whales *Globicephala* Lesson, 1828, pp. 245–279 in Ridgway, S.H. & Harrison, R.J. (eds.) *Handbook of marine mammals*, Vol. 6. Academic Press, London.

- 119 Berrow, S.D. & Rogan, E. (1995) Stomach contents of harbour porpoise and dolphins in Irish waters, pp. 179–181 in Evans, P.G.H. (ed.) *European research on cetaceans – 9*. European Cetacean Society.
- 120 Berrow, S.D. & Rogan, E. (1997) Review of cetaceans stranded on the Irish coast, 1901–95. *Mammal Review*, 27, 51–76.
- 121 Berrow, S. *et al.* (1993) An analysis of sperm whale *Physeter macrocephalus* stranding and sighting records from Britain and Ireland. *Journal of Zoology*, **230**, 333–337.
- 122 Berrow, S. et al. (2001) Irish Whale and Dolphin Group cetacean sighting schemes. Irish Whale & Dolphin Group, Final Report to the Heritage Council.
- 123 Berubé, M. & Aguilar, A. (1998) A new hybrid between a blue whale, *Balaenoptera musculus*, and a fin whale, *B. physalus*. Frequency and implications of hybridization. *Marine Mammal Science*, **14**, 82–98.
- 124 Bérubé, M. *et al.* (1998) Population genetic structure of North Atlantic, Mediterranean Sea and Sea of Cortez fin whales, *Balaenoptera physalus* (Linnaeus, 1758): analysis of mitochondrial and nuclear loci. *Molecular Ecology*, **7**, 585– 599.
- 125 Berzin, A.A. & Vladimirov, V.L. (1983) A new species of killer whale (*Cetacea, Delphinidae*) from Antarctic waters. *Zoologicheskii Zhurnal*, **62**, 287–295.
- 126 Besharse, J.C. (1971) Maturity and sexual dimorphism in the skull, mandible and teeth of the beaked whale *Mesoplodon densirostris. Journal of Mammalogy*, **52**, 297–314.
- 127 Best, P.B. (1982) Seasonal abundance, feeding, reproduction, age, and growth in minke whales off Durban. *Report of the International Whaling Commission*, **32**, 759–786.
- 128 Best, P.B. (1994) Seasonality of reproduction and the length of gestation in southern right whales *Eubalaena australis*. *Journal of Zoology*, 232, 175–189.
- 129 Best, P.B. & Shaughnessy, P.D. (1981) First record of the melon-headed whale (*Peponocephala electra*) from South Africa. *Annals of the South African Museum*, **83**, 33–47.
- 130 Best, P.B. et al. (1984) Patterns of reproduction in sperm whales, Physeter macrocephalus. Report of the International Whaling Commission, Special Issue, 6, 51–79.
- 131 Beverley-Burton, M. (1978) Helminths of the alimentary tract from a stranded herd of Atlantic white-sided dolphin, *Lagenorhynchus acutus, Journal of the Fisheries Research Board of Canada*, **35**, 1356–1359.
- 132 Bigg, M.A. (1982) An assessment of killer whale (*Orcinus orca*) stocks off Vancouver Island, British Columbia. *Report of the International Whaling Commission*, **32**, 655–666.
- 133 Bigg, M.A. et al. (1987) Killer whales: a study of their identification, genealogy and natural history in British Columbia and Washington state. Phantom Press, Nanaimo, Canada.
- 134 Bigg, M.A. et al. (1990) Social organization and genealogy of resident killer whales (Orcinus orca) in the coastal waters of British Columbia and Washington State. Report of the International Whaling Commission, Special Issue, 12, 383–405.
- 135 Bjørge, A. & Donovan, G. (eds.) (1995) Biology of the Phocoenids. *Report of the International Whaling Commission*, Special Issue, 16, 1–552.
- 136 Bjørge, A. & Øien, N. (1995) Distribution and abundance of harbour porpoise, *Phocoena phocoena*, in Norwegian waters. *Report of the International Whaling Commission, Special Issue*, 16, 89–98.
- 137 Blanco, C. & Raga, J.A. (2000) Cephalopod prey of two Ziphius cavirostris (Cetacea) stranded on the western Mediterranean coast. Journal of the Marine Biological Association of the UK, 80, 381–382.
- 138 Blanco, C. et al. (1994) Food habits of Stenella coeruleoalba in the western Mediterranean during the 1990 die-off, with special reference to squids, pp. 196–198 in Evans, P.G.H. (ed.).European research on cetaceans – 8. European Cetacean Society.

- 139 Blix, A.S. et al. (1995) Whales, seals, fish and man. Elsevier, Amsterdam.
- 140 Bloch, D. (1998) Cetaceans of the Faroe Islands. *Shetland Sea Mammal Group Annual Report.*
- 141 Bloch, D. & Hoydal, K. (1990) Denmark. Progress report on cetacean research, June 1988 to May 1989. Part 2. Faroe Islands. *Report of the International Whaling Commission*, 40, 192–194.
- 142 Bloch, D. & Lastein, L. (1993), Morphometric segregation of long-finned pilot whales in eastern and western North Atlantic, *Ophelia*, **38**, 55–68.
- 143 Bloch, D. et al. (1993) Some external characters of the longfinned pilot whale off the Faroe Islands and a comparison with the short-finned pilot whale. *Report of the International Whaling Commission, Special Issue*, **14**, 117–135.
- 144 Bloch, D. et al. (1996) Strandings of striped dolphins (*Stenellacoeruleoalba*) in Iceland and the Faroe Islands and sightings in the Northeast Atlantic, north of 50°N latitude. *Marine Mammal Science*, **12**, 125–132.
- 145 Bloch, D. *et al.* (1996) The northern bottlenose whale in the Faroe Islands. *Journal of Zoology*, **239**, 123–140.
- 146 Bloch, D. et al. (2003) Short-term movements of longfinned pilot whales Globicephala melas around the Faroe Islands. Wildlife Biology, 9(1), 47–58.
- 147 Bloom, P.R.S. & Jager, M. (1994) The injury and subsequent healing of a serious propeller strike to a wild bottlenose dolphin (*Tursiops truncatus*) resident in cold waters off the Northumberland coast of England. *Aquatic Mammals*, **20**, 59–64.
- 148 Boer, R. de (1989) Waarneming van een gemengde groep witflankdolfijnen *Lagenorhynchus acutus* en witsnuitdolfijnen *L. albirostris* in de centrale Noordzee. *Lutra*, **32**, 181–184 (in Dutch).
- 149 Bompar, J.M. et al. (1992) Stenella coeruleoalba affected by morbillivirus. Preliminary study for the French Mediterranean continental coast, pp. 27–32 in Proceedings of the Mediterranean striped dolphin mortality, international workshop, Palma de Mallorca, 4–5 November 1991. Greenpeace.
- 150 Bones, M. et al. (1998) Fraser's dolphin (Lagenodelphis hosei) stranded in South Uist: first record in U.K. waters. Journal of Zoology, 246, 460–461.
- 151 Boran, J.R. & Heimlich, S.L. (1999) Social learning in cetaceans: hunting, hearing and hierarchies, pp. 282–307 in Box, H. & Gibson, K. (eds.) *Mammalian social learning: comparative and ecological perspectives*. Cambridge University Press, Cambridge.
- 152 Boran, J.R. *et al.* (1999) Cetaceans of the Hebrides: seven years of surveys. In Evans, P.G.H. *et al.* (eds.) *European research on cetaceans – 13*. European Cetacean Society.
- 153 Bord Iascaigh Mhara (2000) Diversification trials with alternative tuna fishing techniques including the use of remote No. 98/010. Bord Iascaigh Mhara (Irish Sea Fisheries Board), Dun Laoghaire, Co. Dublin.
- 154 Børjesson, P. & Berggren, P. (1996) Seasonal variation in the diet of harbour porpoises (*Phocoena phocoena*) from the Kattegat and Skaggerak seas, p. 261 in Evans, P.G.H. (ed.) *European research on cetaceans – 10*. European Cetacean Society.
- 155 Born, E.W. *et al.* (eds.) (1994) Studies of white whales (*Delphinapterus leucas*) and narwhals (*Monodon monoceros*) in Greenland and adjacent waters. *Meddr Grønland, Biosciences*, **39**, 1–259.
- 156 Born, E. *et al.* (2002) Regional variation of caesium-137 in minke whales *Balaenoptera acutorostrata* from West Greenland, the Northeast Atlantic and the North Sea. *Polar Biology*, **25**, 907–913.
- 157 Born, E. *et al.* (2003) Population substructure of North Atlantic minke whales (*Balaenoptera acutorostrata*) inferred from regional variation of elemental and stable isotopic

signatures in tissues. Journal of Marine Systems, 43, 1-17.

- 158 Borrell, A. (1993) PCB and DDTs in blubber of cetaceans from the northeastern North Atlantic. *Marine Pollution Bulletin*, 26, 146–151.
- 159 Borrell, A. & Aguilar, A. (1991) Were PCBs levels abnormally high in striped dolphins affected by the western Mediterranean die-off? pp. 88–90 in Evans, P.G.H. (ed.) European research on cetaceans – 5. European Cetacean Society.
- 160 Borrell, A. & Aguilar, A. (1993) DDT and PCB pollution in blubber and muscle of long-finned pilot whales off the Faroe Islands. *Report of the International Whaling Commission, Special Issue*, 14, 351–358.
- 161 Borrell, A. *et al.* (1994) Evaluation of toxicity and agerelated variation of coplanar PCB levels in Mediterranean striped dolphin, pp. 222–225 in Evans, PG.H. (ed.) *European research on cetaceans – 8*. European Cetacean Society.
- Borrell, A. *et al.* (1996) Organochlorine compound levels in striped dolphins from the western Mediterranean Sea during the period 1987–93, pp. 281–285 in Evans, P.G.H. (ed.) *European research on cetaceans 10*. European Cetacean Society.
- 163 Borrell, A. et al. (1998) Organochlorine compound levels in common dolphins from the Atlantic and Mediterranean waters off Spain, pp. 328–331 in Evans, P.G.H. & Parsons, E.C.M. (eds.) European research on cetaceans– 12. European Cetacean Society.
- 164 Borrell, A. *et al.* (2001) Organochlorine compounds in common dolphins (*Delphinus delphis*) from the Atlantic and Mediterranean waters of Spain. *Environmental Pollution*, **114**, 265–274.
- 165 Boschma, H. (1951) Rows of small teeth in ziphioid whales. Zoologische Mededelingen Leiden, 31, 139–148.
- 166 Bossart, G.D. et al. (1985) Cardiomyopathy in stranded pygmy and dwarf sperm whales. Journal of the American Veterinary Medical Association, 187, 1137–1140.
- 167 Bourret, V.J.R. et al. (2007) Genetic variation and population structure of western Mediterranean and northern Atlantic *Stenella coeruleoalba* populations inferred from microsatellite data. *Journal of the Marine Biological Association of the UK*, 87, 265–269.
- 168 Boutiba, Z. et al. (1997) A stranding record of the Cuvier's beaked whale in Algerian waters, pp. 173–175 in European research on cetaceans – 10. European Cetacean Society.
- 169 Bowles, A.E. et al. (1988) Ontogeny of stereotyped calling of a killer whale calf, Orcinus orca, during her first year. Rit Fiskideildar, 11, 251–275.
- 170 Brattey, J. & Clark, K.J. (1992) Effect of temperature on egg hatching and survival of larvae of *Anisakis simplex* B (Nematoda: Ascaroidea). *Canadian Journal of Zoology*, **70**, 274–279.
- 171 Bree, P.J.H. van *et al.* (1986) Le dauphin de Fraser Lageodelphis hosei (Cetacea, Odontoceti), espèce nouvelle pour la faune d'Europe. Mammalia, **50**, 57–86 (in French).
- 172 Brereton, T. et al. (2005) Ecology and status of the common dolphin Delphinus delphis in the English Channel and Bay of Biscay 1995–2002, pp 15–22 in Stockin, K. et al. (eds.) Proceedings of the workshop on common dolphins: current research, threats and issues, Kolmarden, Sweden. European Cetacean Society.
- 173 Bressem, M.F. van *et al.* (1998) Further insight on the epidemiology of cetacean morbillivirus in the northeastern Atlantic. *Marine Mammal Science*, **14**, 605–613.
- 174 Bressem, M.F. van *et al.* (2001) An insight into the epidemiology of dolphin morbillivirus worldwide. *Veterinary Microbiology*, 81, 287–304.
- 175 Brill, R.L. *et al.* (1992) Target detection, shapediscrimination, and signal characteristics of an echolocating false killer whale (*Pseudorca crassidens*). *Journal of the Acoustical Society of America*, **92**(3), 1324–1330.

- 176 Brodie, P.F. (1989) The white whale *Delphinapterus leucas*, pp. 119–144 in Ridgway, S.H. & Harrison, R. (eds.) *Handbook of marine mammals, Volume 4: River dolphins and the larger toothed whales.* Academic Press, San Diego, CA.
- 177 Brophy, J.T. (2003) *Diet of the common dolphin* (Delphinus delphis) *in Irish waters*. MSc thesis, University College Cork.
- 178 Brophy, J. et al. (2004) Feeding ecology of common dolphins (Delphinus delphis) in the North east Atlantic, p. 44 in European research on cetaceans – 19. European Cetacean Society.
- 179 Brown, M.W. *et al.* (1994) Sexual composition and analysis of reproductive females in the North Atlantic right whale (*Eubalaena glacialis*) population. *Marine Mammal Science*, 10(3), 253–265.
- 180 Brown, M.W. et al. (2007) Surveying for discovery, science nd management, pp. 105–136 in Kraus, S.D. & Rolland, R.M. (eds.) (2007) The urban whale: North Atlantic right whales at the crossroads. Harvard University Press, Cambridge, MA.
- 181 Brown, S.G. (1976) Modern whaling in Britain and the North-east Atlantic Ocean. *Mammal Review*, 6, 25–36.
- 182 Brown, S.G. (1986) Twentieth-century records of right whales (*Eubalaena glacialis*) in the northeast Atlantic Ocean, pp. 121–127 in Brownell, R.L. *et al.* (eds.) *Right whales: past and present status*. International Whaling Commission, Cambridge.
- 183 Brown Gladden, J.G. et al. (1997) Matriarchal genetic population structure of North American beluga whales *Delphinapterus leucas* (Cetacea: Monodontidae). *Molecular Ecology*, 6, 1033–1046.
- 184 Brownell, R.L., Jr (1995) Japanese and Soviet exploitation of pygmy blue whales. *IBI Reports*, **5**, 25–29.
- 185 Brownell, R.L. & Ralls, K. (1986) Potential for sperm competition in baleen whales, pp. 97–112 in Donovan, G.P. (ed.) *Behavior of whales in relation to management*. International Whaling Commission, Cambridge.
- 186 Brownell, R. et al. (eds.) (1986) Report of the workshop on the status of right whales. Report of the International Whaling Commission, Special Issue 10.
- 187 Brownell, R.L. et al. (2000) Worldwide taxonomic status and geographic distribution of minke whales (*Balaenoptera acutorostrata* and *B. bonaerensis*). *Report of the International Whaling Commission* SC/52/O27.
- 188 Bruton, T. & Greer, J. (1985) Euphrosine dolphin Stenella coeruleoalba (Meyen). Irish Naturalists' Journal, 21, 538–540.
- 189 Bryant, P.J. (1995) Dating remains of gray whales from the eastern North Atlantic. *Journal of Mammalogy*, 76, 857–861.
- 190 Bryden, M.M. et al. (1977) Melon-headed whale, Peponocephala electra, on the east coast of Australia. Journal of Mammalogy, 58, 180–187.
- 191 Bryden, M.M. et al. (1977) Some aspects of the biology of Peponocephala electra (Cetacea: Delphinidae). I. General and reproductive biology. Australian Journal of Marine and Freshwater Research, 28, 703–15.
- 192 Buchholtz, E.A. & Schur, S.A. (2004) Vertebral osteology in Delphinidae (Cetacea). Zoological Journal of the Linnean Society, 140, 383–401.
- 193 Buckland, S.T. *et al.* (1992) Fin whale abundance in the eastern North Atlantic, estimated from Spanish NASS-89 data. *Report of the International Whaling Commission*, **42**, 457– 460.
- 194 Buckland, S.T. *et al.* (1993) Distribution and abundance of long-finned pilot whales in the north Atlantic, estimated from NASS-87 and NASS-89 data. *Report of the International Whaling Commission, Special Issue*, **14**, 33–49.
- 195 Budylenko, G.A. (1977) Distribution and composition of sei whale schools in the southern hemisphere. *Report of the International Whaling Commission, Special Issue*, 1, 121–123.
- 196 Budylenko, G.A. (1981) Distribution and some aspects of the biology of killer whales in the South Atlantic. *Report of*

the International Whaling Commission, 31, 523-526.

- 197 Busnel, R.G. & Dziedzic, A. (1968) Characteristiques physiques des signaux acoustiques de *Pseudorca crassidens*. *Mammalia*, **32**, 1–6 (in French).
- 198 Cagnolaro, L. & Notarbartolo di Sciara, G. (1992) Research activities and conservation status of cetaceans in Italy. Bollettino dei Musei e degli Istituti Biologica dell'Universita di Genova, 56–7, 53–85.
- 199 Calambokidis, J. & Steiger, G. (1997) *Blue whales*. Colin Baxter Photography, Grantown-on-Spey, Scotland.
- 200 Caldwell, D.K. & Caldwell, M.C. (1971) Beaked whales, Ziphius cavirostris, in the Bahamas. Florida Academy of Sciences Quaternary Journal, 34, 157–160.
- 201 Caldwell, D.K. & Caldwell, M.C. (1971) Sounds produced by two rare cetaceans stranded in Florida. *Cetology*, **4**, 1–6.
- 202 Caldwell, D.K. & Caldwell, M.C. (1975) Dolphin and small whale fisheries of the Caribbean and West Indies: occurrence, history, and catch statistics – with special reference to the Lesser Antillean island of St. Vincent. *Journal of the Fisheries Research Board of Canada*, **32**, 1105– 1110.
- 203 Caldwell, D.K. & Caldwell, M.C. (1989) Pygmy sperm whale *Kogia breviceps* (de Blainville, 1838): Dwarf sperm whale *Kogia simus* Owen, 1866, pp. 235–260 in Ridgway, S.H. & Harrison, R. (eds.) *Handbook of marine mammals*, *Volume 4: River dolphins and the larger toothed whales*. Academic Press, San Diego, CA.
- 204 Caldwell, D.K. *et al.* (1966) Production of pulsed sounds by the pigmy sperm whale, *Kogia breviceps. Bulletin of Southern Californian Academy of Sciences*, **65**(4), 245–248.
- 205 Caldwell, D.K. et al. (1971) Cetaceans from the Lesser Antillean island of St. Vincent. Fishery Bulletin, 69, 303–312.
- 206 Caldwell, D.K. *et al.* (1971) A preliminary report on some ectoparasites and nasal-sac parasites from small odontocete cetaceans from Florida and Georgia. *Marineland (Florida) Research Laboratory Technical Reports*, **5**, 1–7.
- 207 Caldwell, D.K. *et al.* (1976) First records for Fraser's dolphin (*Lagenodelphis hosei*) in the Atlantic and the melon-headed whale (*Peponocephala electra*) in the western Atlantic. *Cetology*, 25, 1–4.
- 208 Calzada, N. & Aguilar, A. (1994) Geographical variation in body size in western Mediterranean striped dolphins *Stenella coeruleoalba*, pp. 128–131 in Evans, P.G.H. (ed.) *European research on cetaceans – 8*. European Cetacean Society.
- 209 Calzada, N. *et al.* (1991) Age and sex composition of striped dolphin die-off in the western Mediterranean, pp. 81–83 in Evans, P.G.H. (ed.).*European research on cetaceans – 5*. European Cetacean Society.
- 210 Camphuysen, C.J. (2004) The return of the harbour porpoise (*Phocoena phocoena*) in Dutch coastal waters. *Lutra*, **47**, 113–122.
- 211 Camphuysen, C.J. (2006) A marked increase in harbour porpoises in the southern North Sea. *Shetland Sea Mammal Report 2004*, 20–24.
- 212 Camphuysen, C.J. & Leopold, M.F. (1993) The harbour porpoise *Phocoena phocoena* in the southern North Sea, particularly the Dutch sector. *Lutra*, **36**, 1–24.
- 213 Camphuysen, C.J. *et al.* (1995) Distant feeding and associations with cetaceans of gannets *Morus bassanus* from Bass Rock, May 1994. *Seabird*, **17**, 36–43.
- 214 Cañadas, A.M. & Sagarminaga, R. (1996) Preliminary results of photo-identification studies on Risso's dolphins (*Grampus griseus*) undertaken during surveys of cetacean distribution and dynamics along the south-east coast of Spain: 1992–1995, pp. 221–224 in Evans, P.G.H. (ed.) *European research on cetaceans – 10*. European Cetacean Society.
- 215 Cañadas, A. & Sagarminaga, R. (2000) The northeastern Alboran Sea, an important breeding and feeding ground

for the long-finned pilot whale (*Globicephala melas*) in the Mediterranean Sea. *Marine Mammal Science*, **16**(3), 513–529.

- 216 Cañadas, A. *et al.* (2002) Cetacean distribution related with depth and slope in the Mediterranean waters off southern Spain. *Deep Sea Research*, **I 49**, 2053–2073.
- 217 Cañadas, A. *et al.* (in press) *Distribution of short-beaked common dolphins* (Delphinus delphis) *in the central and eastern North Atlantic with an abundance estimate for part of this area.* NAMMCO Scientific Publications, Tromsø.
- 218 Canese, S. *et al.* (2006) The first identified winter feeding ground of fin whales (*Balaenoptera physalus*) in the Mediterranean Sea. *Journal of the Marine Biological Association of the UK*, **86**(5119), 1–5.
- 219 Canneyt, O. van. Personal communication.
- 220 Cannon, L.R.G. (1977) Some aspects of the biology of *Peponocephala electra* (Cetacea: Delphinidae). II Parasites. *Australian Journal of Marine and Freshwater Research*, **28**, 717–722.
- 220aCapellini, G. (1883) Di un'orca fossile scoperta a cetona in Toscana. *Memorie dell'Accademia delle Scienze dell'Instituto di Bologna*, **4**, 1–25.
- 221 Carlini, R. *et al.* (1992) Cephalopods from the stomachs of Cuvier's beaked whale (*Ziphius cavirostris* Cuvier, 1823) stranded at Fiumino, Central Tyrrhenian Sea, pp. 190–191 in Evans, P.G.H. (ed.) *European research on cetaceans – 6*. European Cetacean Society.
- 222 Carlini, R. *et al.* (1992) Cephalopods from the stomachs of Risso's dolphins, *Grampus griseus*, (Cuvier, 1812) stranded along the central Tyrrhenian coast, pp. 196–198 in Evans, P.G.H. (ed.) *European research on cetaceans – 6*. European Cetacean Society.
- 223 Carlstrom, J. *et al.* (1997) Record of a new northern range of Sowerby's beaked whale (*Mesoplodon bidens*). *Polar Biology*, 17, 459–461.
- 224 Carrillo, M. & Lopez-Jurado, L.F. (1998) Structure and behaviour of a Blainville's beaked whale (*Mesoplodon densirostris*) group in Tenerife (Canary Islands), p. 74 in Evans, P.G.H. & Parsons, E.C.M. (eds.) *European research on cetaceans – 12*. European Cetacean Society.
- 225 Carrillo, M. & Lopez-Jurado, L.F. Personal communication.
- 226 Carrillo, M. & Martin, V. (1999) First sighting of Gervais' beaked whale (*Mesoplodon europaeus* Gervais, 1855) (Cetacea; Ziphiidae) from the North Oriental Atlantic coast, p. 53 in *European research on cetaceans –13*. European Cetacean Society.
- 227 Carstensen, J. *et al.* (2006) Impacts on harbour porpoises from offshore wind farm construction: acoustic monitoring of echolocation activity using porpoise detectors (T-PODs). *Marine Ecology Progress Series*, **321**, 295–308.
- 228 Casinos, A. & Filella, S. (1981) Notes on cetaceans of the Iberian coasts: IV. A specimen of *Mesoplodon densirostris* (Cetacea, Hyperoodontidae) stranded on the Spanish Mediterranean coast. *Säugetierkundliche Mitteilungen*, **29**, 61– 67.
- 229 Castello, H.P. & Pinedo, M.C. (1980) *Mesoplodon densirostris* (Cetacea: Ziphiidae), primeiro registro para o Atlantico Sul Occidental. *Boletino Instituto Oceanografico S. Paulo*, **29**, 91–94 (in Portuguese).
- 230 Cattanach, K.L. *et al.* (1993) Sei whale abundance, estimated from Icelandic and Faroese NASS-87 and NASS-89 data. *Report of the International Whaling Commission*, 43, 315–321.
- 231 Caurant, F. *et al.* (1993) Factors influencing the accumulation of metals in pilot whales (*Globicephala melas*) off the Faroes Islands. *Report of the International Whaling Commission, Special Issue,* 14, 369–390.
- 232 Caurant, F. et al. (2006) Lead contamination of small cetaceans in European waters – the use of stable isotopes for identifying the sources of lead exposure. *Marine Environmental Research*, 62, 131–148.

- 233 CETAP (1982) A characterisation of marine mammals and turtles in the mid and North Atlantic areas of the US outer continental shelf. Final Report of the Cetacean and Turtle Assessment Program to the US Dept. Interior under contract AA551-CT8-48. Department of the Interior, Washington, DC.
- 234 Charif, R.A. & Clark, C.W. (2000) Acoustic monitoring of large whales off north west Britain and Ireland: a two-year study, October 1996–September 1998. Report No. 313, JNCC, Aberdeen.
- 235 Charif, R. *et al.* (2001) Acoustic detections of singing humpback whales in deep waters off the British Isles. *Marine Mammal Science*, **17**, 751–768.
- 236 Chittleborough, R.G. (1965) Dynamics of two populations of the humpback whale, *Megaptera novaeangliae* (Borowski). *Australian Journal of Marine and Freshwater Research*, **16**, 33–128.
- 237 Chivers, S.J. *et al.* (2005) Genetic variation of *Kogia* spp. with preliminary evidence for two species of *Kogia sima*. *Marine Mammal Science*, **21**(4), 619–634.
- 238 Chivers, S.J. et al. (2007) Genetic variation and evidence for population structure in eastern North Pacific false killer whales (*Pseudorca crassidens*). Canadian Journal of Zoology, 85, 783–794.
- 239 Christensen, I. (1973) Age determination, age distribution and growth of bottlenose whales, *Hyperoodon ampullatus*, in the Labrador Sea. *Norwegian Journal of Zoology*, **21**, 331–340.
- 240 Christensen, I. (1975) Preliminary report on the Norwegian fishery for small whales: expansion of Norwegian whaling to Arctic and Northwest Atlantic waters, and Norwegian investigations of the biology of small whales. *Journal of the Fisheries Research Board of Canada*, **32**(7), 1083–1094.
- 241 Christensen, I. (1982) Killer whales in Norwegian coastal waters. *Report of the International Whaling Commision*, **32**, 633–642.
- 242 Christensen, I. (1984) Growth and reproduction of killer whales, Orcinus orca, in Norwegian coastal waters. Report of the International Whaling Commission, Special Issue, 6, 253– 258.
- 243 Christensen, I. et al. (1990) Morphometric comparison of minke whales (*Balaenoptera acutorostra*) from different areas of the North Atlantic. *Marine Mammal Science*, 6, 327–338.
- 244 Christensen, I. et al. (1990) Review of the biology, exploitation and present abundance of large baleen whales and sperm whales in Norwegian and adjacent waters. IWC/SC/42/05, presented to the Scientific Committee of the International Whaling Commission.
- 245 Cipriano, F. (2002) Atlantic white-sided dolphin *Lagenorhynchus acutus*, pp. 49–51 in Perrin, W.F. *et al.* (eds.) *Encyclopaedia of marine mammals*. Academic Press, San Diego, CA.
- 246 Clapham, P.J. (1992) The attainment of sexual maturity in humpback whales. *Canadian Journal of Zoology*, **70**, 1470– 1472.
- 247 Clapham, P.J. (1996) The social and reproductive biology of humpback whales: an ecological perspective. *Mammal Review*, **26**, 27–49.
- 248 Clapham, P.J. & Brownell, R.J., Jr (1996) Potential for interspecific competition in baleen whales. *Report of the International Whaling Commission*, 46, 361–367.
- 249 Clapham, P.J. & Mead, J.G. (1999) Megaptera novaeangliae. Mammalian Species, **604**, 1–9.
- 250 Clapham, P.J. *et al.* (1999) Baleen whales: conservation issues and the status of the most endangered populations. *Mammal Review*, **29**(1), 35–60.
- 251 Clapham, P.J. *et al.* (1999) Length at birth and at independence in humpback whales. *Journal of Cetacean Research and Management*, **1**, 141–146.
- 252 Claridge, D.E. (2005) *Social structure of Blainville's beaked* whale in Bahamas. MSc thesis, University of Aberdeen.
- 253 Claridge, D.E. et al. (1999) Harem society identified in

dense-beaked whales (*Mesoplodon densirostris*) from the Bahamas. *13th Biennial Conference on the Biology of Marine Mammals*. Hawaii.

- 254 Clark, C.W. (1982) The acoustic repertoire of the southern right whale: a quantitative analysis. *Animal Behaviour*, **30**, 1069–1071.
- 255 Clark, C.W. (1990) Acoustic behaviour of mysticete whales, pp. 571–583 in Thomas, J. & Kastelein, R. (eds.) Sensory abilities of cetaceans. Plenum Press, New York.
- 256 Clark, C.W. & Charif, R.A. (1998) Acoustic monitoring of large whales to the west of Britain and Ireland using bottom-mounted hydrophone arrays, October 199 –September 1997. JNCC Report No. 281.
- 257 Clark, C.W. et al. (2002) Vocal activity of fin whales, Balaenoptera physalus, in the Ligurian Sea. Marine Mammal Science, 18(1), 286–295.
- 258 Clarke, M.R. (1976) Observations on sperm whale diving. Journal of the Marine Biological Association of the UK, 56, 809– 810.
- 259 Clarke, M.R. (1986) Cephalopods in the diet of odontocetes, pp. 281–322 in Bryden, M.M. & Harrison, R.J. (eds.) *Research on dolphins*. Clarendon Press, Oxford.
- 260 Clarke, M.R. (2003) Production and control of sound by the small sperm whales, *Kogia breviceps* and *K. sima* and their implications for other Cetacea. *Journal of the Marine Biological Association of the UK*, **83**, 241–263.
- 261 Clarke, M.R. & Kristensen, T.K. (1980) Cephalopod beaks from the stomachs of two northern bottlenosed whales (*Hyperoodon ampullatus*). Journal of the Marine Biological Association of the UK, **60**, 151–156.
- 262 Clarke, M.R. & MacLeod, N. (1976) Cephalopod remains from sperm whales caught off Iceland. *Journal of the Marine Biological Association of the UK*, **56**, 733–749.
- 263 Clarke, M.R. & Pascoe, P.L. (1985) The stomach contents of a Risso's dolphin (*Grampus griseus*) stranded at Thurlestone, South Devon. *Journal of the Marine Biological Association of the* UK, **65**, 663–665.
- 264 Clarke, R. (1981) Whales and dolphins of the Azores and their exploitation. *Report of the International Whaling Commission*, **31**, 607–615.
- 265 Cockcroft, V.G. (1990) Catches of dolphins in the Natal shark nets, 1980 to 1988. *South African Journal of Wildlife Research*, **20**, 44–51.
- 266 Cockcroft, V.G. et al. (1993) The diet of Risso's dolphin (Grampus griseus) from the east coast of South Africa. Zeitschrift für Säugetierkunde, 58, 286–293.
- 267 Coles, P. *et al.* (2001) A report on the whales, dolphins and porpoises of the Bay of Biscay and English Channel, 2000. *Orca*, **2**, 9–61.
- 268 Collet, A. (1981) *Biologie du dauphin commun* Delphinus delphis *L. en Atlantique Nord-Est*. Thèse de doctorat de troisième cycle, Université de Poitiers (in French).
- 269 Collet, A. (1992) Age et statut reproducteur des cétacés capturés, programme GERDAU, données 1992. Unpublished report, IFREMER-DRV/PE-92.2.511145 (in French).
- 270 Collet, A. (1993) Age et statut reproducteur des cétacés capturés, programme GERDAU, données 1993. Unpublished report, IFREMER-DRV/PE-92.2.511145 (in French).
- 271 Collet, A. Personal communication.
- 272 Collet, A. & Mison, V. (1995) Analyse des échouages de cétacés sur le littoral français, in Morisur, Y. et al. (eds.). Bycatch and discarding in pelagic trawl fisheries. Final report, contract EC DG XIV-C-1, study BIOECO/93/017 (in French).
- 273 Collett, R. (1909) A few notes on the whale Balaena glacialis and its capture in recent years in the North Atlantic by Norwegian whalers. Proceedings of the Zoological Society of London, 7, 91–97.
- 274 Condy, P.R. *et al.* (1978) The seasonal occurrence and behaviour of killer whales, *Orcinus orca*, at Marion Island.

Journal of Zoology, **184**, 449–464.

- 275 Connor, R.C. et al. (1992) Dolphin alliances and coalitions, pp. 415–443 in Harcourt, A.H. & De Waal, F.B.M. (eds.) *Coalitions and alliances in humans and other animals*. Oxford University Press, Oxford.
- 276 Corsolini, S. *et al.* (1995) Toxicity assessment of polychlorinated biphenyl isomers including non-ortho coplanar PCBs in cetaceans from the Mediterranean Sea, pp. 269–272 in Evans, P.G.H. & Nice, H. (eds.) *European research on cetaceans – 9*. European Cetacean Society.
- 277 Couperus, A.S. (1993) Killer whales and pilot whales near trawlers east of Shetland. *Sula*, **7**, 41–52.
- 278 Couperus, A.S. (1994) Killer whales (*Orcinus orca*) scavenging on discards of freezer trawlers north-east of the Shetland islands. *Aquatic Mammals*, **20**, 47–51.
- 279 Couperus, A.S. (1997) Interactions between Dutch midwater trawl and Atlantic white-sided dolphins (*Lagenorhynchus acutus*) southwest of Ireland. *Journal of Northwest Atlantic Fishery Science*, **22**, 209–218.
- 280 Couperus, A.S. (1999) Diet of Atlantic white-sided dolphins southwest of Ireland, p. 107 in Evans, P.G.H. & Parsons, E.C.M. (eds.) *European research on cetaceans – 12*. European Cetacean Society.
- 281 Cox, T.M. *et al.* (2006) Understanding the impacts of anthropogenic sound on beaked whales. *Journal of Cetacean Research and Management*, **7**, 177–187.
- 282 Cresswell, G. & Walker, D. (2001) A report on the whales, dolphins and seabirds of the Bay of Biscay and English Channel. Organisation Cetacea (ORCA), Cambridge.
- 283 Creton, P. et al. (1992) A dwarf sperm whale, *Kogia simus*, stranded in Brittany: second record from Atlantic European waters, pp. 100–102 in Evans, P.G.H. (ed.) *European research* on cetaceans – 6. European Cetacean Society.
- 284 Dabin, W. et al. (2003) Reconstructing individual female reproductive histories from the examination of ovarian scars in cetaceans: challenging results from the common dolphin, pp. 77–78 in European research on cetaceans – 17. European Cetacean Society.
- 285 Dahlheim, M.E. & Heyning, J. (1999) Killer whale Orcinus orca (Linnaeus, 1738), pp. 281–322 in Ridgway, S.H.& Harrison, R.J. (eds.) Handbook of marine mammals, Vol. 6, The second book of dolphins. Academic Press, London.
- 286 Dahlheim, M.E. & Matkin, C.O. (1994) Assessment of injuries to Prince William Sound killer whales, pp. 163–171 in Laughlin, T.R. (ed.) *Impacts of the Exxon Valdez oil spill on marine mammals*. Academic Press, San Diego, CA.
- 287 Dahlheim, M.E. et al. (1997) Killer whales of southeast Alaska. Day Moon Press, Seattle, WA.
- 288 Dailey, M.D. & Brownell, R.L. Jr (1972) A checklist of marine mammal parasites, pp. 528–589 in Ridgway, S.H. (ed.) *Mammals of the sea, biology and medicine*. C.C. Thomas, Springfield, IL.
- 289 Dalebout, M.L. et al. (2003) Appearance, distribution, and genetic distinctiveness of Longman's beaked whale, Indopacetus pacificus. Marine Mammal Science, 19, 421–461.
- 290 Dalebout, M.L. *et al.* (2006) Nuclear and mitochondrial markers reveal distinctiveness of a small population of bottlenose whales (*Hyperoodon ampullatus*) in the western North Atlantic. *Molecular Ecology*, **15**, 3115–3129.
- 291 Daníelsdóttir, A.K. *et al.* (1992) Genetic variation at enzyme loci in North Atlantic minke whales, *Balaenoptera acutorostrata. Biochemical Genetics*, **30**, 189–202.
- 292 Daníelsdóttir, A.K. *et al.* (1995) Genetic variation in northeastern Atlantic minke whales (*Balaenoptera acutorostrata*), pp. 105–118 in Blix, A.S. *et al.* (eds.) *Whales, seals, fish and man.* Elsevier, Amsterdam.
- 293 Danil, K. & Chivers, S.J. (2006) Habitat-based spatial and temporal variability in life history characteristics of female common dolphins *Delphinus delphis* in the eastern tropical Pacific. *Marine Ecology Progress Series*, **318**, 277–286.

- 294 Das, K. (2002) Trace metal contamination and detoxification processes in marine mammals from European coasts. PhD thesis, University of Liège.
- 295 Das, K. *et al.* (2000) Tuna and dolphin associations in the North-east Atlantic: Evidence of different ecological niches from stable isotope and heavy metal measurements. *Marine Pollution Bulletin*, **40**, 102–109.
- 296 Das, K. *et al.* (2003) Marine mammals from northeast Atlantic: relationship between their trophic status as determined by δ^{13} C and δ^{15} N measurements and their trace metal concentrations. *Marine Environmental Research*, **56**, 349–365.
- 297 Davies, J.L. (1960) The southern form of the pilot whale. *Journal of Mammalogy*, **41**, 29–34.
- 298 Dawbin, W.H. (1974) Cetacea of the S.W. Pacific. Report, FAO/ACMRR Working Party on Marine Mammals. Ad hoc group II – Small Cetaceans and Sirenians, La Jolla, CA.
- 299 Deecke, V.B. *et al.* (2005) The vocal behaviour of mammaleating killer whales: communicating with costly calls. *Animal Behaviour*, **69**, 395–405.
- 300 Defran, R.H. & Pryor, K. (1980) The behavior and training of cetaceans in captivity, pp. 247–305 in Herman, L. (ed.) *Cetacean behavior: mechanisms and functions*. Wiley-Interscience, New York.
- 301 Delfour, F. & Marten, K. (2001) Mirror image processing in three marine mammal species: killer whales (*Orcinus orca*), false killer whales (*Pseudorca crassidens*) and California sea lions (*Zalophus californianus*). *Behavioural Processes*, 53(3), 181–190.
- 302 Delyamure, S.L. (1968) *Helminthofauna of marine mammals* (ecology and phylogeny). Israel Program for Scientific Translations, Jerusalem (Original Russian edition Akademii Nauk, Moscow, 1955).
- 303 DeMaster, D.P. & Drevenak, D.J. (1988) Survivorship patterns in three species of captive cetaceans. *Marine Mammal Science*, **4**, 297–311.
- 304 Desportes, G. (1985) La nutrition des odontocètes en Atlantique Nord-Est (côtes Françaises – Iles Feroë). PhD thesis, University of Poitiers.
- 305 Desportes, G. & Mouritsen, R. (1993) Preliminary results on the diet of long-finned pilot whales off the Faroe Islands. *Report of the International Whaling Commission, Special Issue*, 14, 305–324.
- 306 Desportes, G. *et al.* (1993) Reproductive maturity and seasonality of long-finned pilot whales, off the Faroe Islands. *Report of the International Whaling Commission, Special Issue*, **14**, 233–262.
- 307 Desportes, G. *et al.* (1994) Growth-related changes in testicular mass and plasma testosterone concentrations in long-finned pilot whales, *Globicephala melas. Journal of Reproduction and Fertility*, **102**(1), 237–244.
- 308 Di Cave, D. *et al.* (1993) Parasitic metazoa of striped dolphin (*Stenella coeruleoalba* Meyen, 1833) (Cetacea: Delphinidae), stranded along Central Italian coast, p. 188 in Evans, P.G.H. (ed.) *European research on cetaceans* – 7. European Cetacean Society.
- 309 Di-Méglio, N. & Collet, A. (1994) Reproductive parameters in striped dolphins from the Mediterranean and Atlantic coast of France, pp. 145–147 in Evans, P.G.H (ed.) *European research on cetaceans – 8*. European Cetacean Society.
- 310 Di-Méglio, N. *et al.* (1996) Growth comparison in striped dolphins, *Stenella coeruleoalba*, from the Atlantic and Mediterranean coast of France. *Aquatic Mammals*, **22**, 11–21.
- 311 Di Natale, A. (1995) Driftnets impact on protected species: observers data from the Italian fleet and proposal for a model to assess the number of cetaceans in the by-catch. *International Commission for the Conservation of Atlantic Tunas Collective Volume of Scientific Papers*, 44, 255–263.
- 312 Dietz, R. & Heide-Jørgensen, M.P. (1995) Movements and swimming speed of narwhals, *Monodon monoceros*, equipped

with satellite transmitters in Melville Bay, Northwest Greenland. *Canadian Journal of Zoology*, **73**, 2120–2132.

- 313 Dizon, A. *et al.* (1996) An interim phylogenetic analysis of sei and Bryde's whale mitochondrial DNA control region sequences. *Report of the International Whaling Commission*, 46, 669.
- 314 Dizon, A. et al. (eds.) (1997) Molecular genetics of marine mammals. Special Publication No. 3, Society for Marine Mammalogy, San Francisco, CA.
- 315 Dizon, A. *et al.* (1998) Molecular phylogeny of the Bryde's whale/sei whale complex. Separate species status for the pygmy Bryde's form? *Report of the International Whaling Commission*, **47**, 398.
- 316 Dohl, T.P. et al. (1983) Cetaceans of central and northern California 1980–1983. Status, abundance and distribution. Final report submitted to Pacific OCS Region, Minerals Management Service, US Department of the Interior, LA. OCS Study MMS-84-0045.
- 317 Doidge, D.W. (1990) Age-length and length-weight comparisons in the beluga, *Delphinapterus leucas*, pp. 59–68 in Smith, T.G. *et al.* (eds.) *Advances in research on the beluga whale*, Delphinapterus leucas. *Canadian Bulletin of Fisheries and Aquatic Sciences*, **224**.
- 318 Dolar, M.L.L. (1994) Incidental takes of small cetaceans in fisheries in Palawan, Central Visayas and Northern Mindanao in the Philippines. *Report of the International Whaling Commission, Special Issue*, **15**, 355–363.
- 319 Dolar, M.L.L. (1999) Abundance, distribution and feeding ecology of small cetaceans in the eastern Sulu Sea and Tañon Strait, *Philippines*. PhD dissertation, University of California, San Diego, CA.
- 320 Dolar, M.L.L. (2002) Fraser's dolphin Lagenodelphis hosei, pp. 485–487 in Würsig, B. et al. (eds.) Encyclopaedia of marine mammals. Academic Press, San Diego, CA.
- 321 Dolar, M.L.L. *et al.* (1999) Myoglobin in pelagic small cetaceans. *Journal of Experimental Biology*, **202**, 227–236.
- 322 Domenici, P. et al. (2000) Killer whales (Orcinus orca) feeding on schooling herring (Clupea harengus) using underwater tail-slaps: kinematic analyses of field observations. Journal of Experimental Biology, 203, 283–294.
- 323 Domingo, M. *et al.* (1991) Morbillivirus infection in striped dolphins *Stenella coeruleoalba* in the Mediterranean Sea, p.
 97 in Evans, P.G.H. (ed.) *European research on cetaceans 5* European Cetacean Society.
- 324 Dong, J.H., et al. (1996) A contribution to the biology of the white-beaked dolphin, Lagenorhynchus albirostris, in waters off Newfoundland. Canadian Field Naturalist, 110, 278–287.
- 325 Doroshenko, N.W. (1978) On inter-relationship between killer whales (predator-prey) in the Antarctic. *Marine Mammals Abstract Report of the 7th All-Union Meeting Moscow*, 3, 107–109.
- 326 Dorsey, E.M. (1983) Exclusive adjoining ranges in individually identified minke whales (*Balaenoptera* acutorostrata) in Washington State. Canadian Journal of Zoology, **61**, 174–81.
- 327 Dorsey, E.M. *et al.* (1990) Minke whales (*Balaenoptera acutorostrata*) from the west coast of North America: individual recognition and small-scale site fidelity. *Report of the International Whaling Commission, Special Issue*, **12**, 357–368.
- 328 Dudok van Heel, W.H. (1974) Remarks on a live ziphiid baby (*Mesoplodon bidens*). Aquatic Mammals, **2**, 3–7.
- 329 Duffield, D.A. & Miller, K.W. (1988) Demographic features of killer whales in oceanaria in the United States and Canada. *Rit Fiskideildar*, **11**, 297–306.
- 330 Duguy, R. (1966) Quelques données nouvelles sur un Cétacé rare sur les côtes d'Europe: Le Cachalot à tête courte, *Kogia breviceps* (Blainville, 1838). *Mammalia*, **30**(2), 259–269 (in French).
- 331 Duguy, R. (1987) Deux espèces nouvelles pour les côtes de

France: *Kogia simus* (Physetridae) et *Phoca groenlandica* (Phocidae). ICES 75th meeting, Santander, C.M. 1987/N, 6 (in French).

- 332 Duguy, R. & Hussenot, E. (1982) Occasional captures of delphinids in the northeast Atlantic. *Report of the International Whaling Commission*, **32**, 461–462.
- 333 Duguy, R. & Robineau, R. (1973) Cétacés et phoques des côtes de France. Guide d'identification. *Annales de la Société d'Histoire Naturelle de la Charente-Maritime*, Supplement, 1–93 (in French).
- 334 Duignan, P.J. et al. (1995) Morbillivirus infection in cetaceans of the western North Atlantic. Veterinary Microbiology, 44, 241–249.
- 335 Dziedzic, Z.A. (1978) Etude expérimentale des émissions sonar de certains delphinidés et notamment D. delphis et T. truncatus. Thèse de doctorat d'etat es sciences appliquées, Université de Paris VII (in French).
- 336 Edds, P.L. (1980) Variations in the vocalisations of fin whales, Balaenoptera physalus, in the St. Lawrence river. MSc thesis, University of Maryland.
- 337 Edds, P.L. (1988) Characteristics of finback *Balaenoptera physalus* vocalizations in the St. Lawrence Estuary. *Bioacoustics*, 1, 131–149.
- 338 Edds, P.L. & Macfarlane, J.A.F. (1987) Occurrence and general behavior of balaenopterid cetaceans summering in the St. Lawrence Estuary, Canada. *Canadian Journal of Zoology*, **65**, 1363–1376.
- 339 Eggleton, J. (1905) The occurrence of Risso's dolphin, *Grampus griseus* Cuv., in the Forth. *Transactions of the Natural History Society of Glasgow*, **7**, 253–257.
- 340 Evans, P.G.H. (1980) Cetaceans in British waters. *Mammal Review*, **10**, 1–52.
- 341 Evans, P.G.H. (1982) Associations between seabirds and cetaceans a review. *Mammal Review*, **12**, 187–206.
- 342 Evans, P.G.H. (1987) *The natural history of whales and dolphins*. Christopher Helm/Academic Press, London.
- 343 Evans, P.G.H. (1988) Killer whales (*Orcinus orca*) in British and Irish waters. *Rit Fiskidieldar* 11, 42–54.
- 344 Evans, P.G.H. (1990) European cetaceans and seabirds in an oceanographic context. *Lutra*, **33**, 95–125.
- 345 Evans, P.G.H. (ed.) (1990) Report of the European Cetacean Society sightings workshop, Palma de Mallorca, 1 March. European Cetacean Society Newsletter Special Issue, 10, 1–10.
- 346 Evans, P.G.H. (1992) Status review of cetaceans in British and Irish waters. Report to UK Department of Environment. Sea Watch Foundation, Oxford.
- 347 Evans, P.G.H. (1994) Cetacean bycatches in UK and Ireland. Discussion Paper for Ministry of Agriculture, Fisheries & Food Bycatch Working Group, London.
- 348 Evans, P.G.H. (1996) *Ecological studies of the harbour porpoise in Shetland, North Scotland.* Report for WWF-UK. Sea Watch Foundation, Oxford.
- 349 Evans, P.G.H. (1996) Human disturbance of cetaceans, pp.
 376–394 in Dunstone, N. & Taylor, V. (eds.) *The exploitation of mammals principles and problems underlying their sustainable use*. Cambridge University Press, Cambridge.
- 350 Evans, P.G.H. (1997) Ecology of sperm whales (*Physeter macrocephalus*) in the eastern North Atlantic, with special reference to sightings and strandings records from the British Isles, pp. 37–46 in Jacques, T.G. & Lambertsen, R.H. (eds.) Sperm whale deaths in the North Sea: science and management. Bulletin de L'Institut Royal des Sciences Naturelles de Belgique. Biologie, 67 Supplement.
- 351 Evans, P.G.H. (1997) Guide to dive sites and other marine life. Dominica Nature Island Series, vol. 4. Dominica Ministry of Tourism, Government Headquarters, Roseau.
- 352 Evans, P.G.H. (1998) Biology of cetaceans of the northeast Atlantic (in relation to seismic energy). *Proceedings of the seismic and marine mammal workshop*, June 23–25, London.
- 353 Evans, P.G.H. Personal communication.

References

- 354 Evans, P.G.H. & Hammond, P.S. (2004) Monitoring cetaceans in European waters. *Mammal Review*, 34, 131– 156.
- 355 Evans, P.G.H. & Miller, L. (eds.) (2004) *Active sonar and cetaceans*. Proceedings of workshop held at the ECS 17th annual conference, Las Palmas, Gran Canaria, 8 March 2003. European Cetacean Society.
- 356 Evans, P.G.H. & Scanlan, G. (1989) Historical review of cetaceans in British and Irish waters. Unpublished report to Greenpeace Environmental Trust, Cetacean Group, Mammal Society, Oxford.
- 357 Evans, P.G.H. & Wang, J. (2002) Re-examination of distribution data for the harbour porpoise around Wales and the UK with a view to site selection for this species. Countryside Council for Wales Scientific Publication Series, Bangor.
- 358 Evans, P.G.H. *et al.* (1986) *Analysis of cetacean sightings in the British Isles, 1958–1985.* Nature Conservancy Council, Peterborough.
- 359 Evans, P.G.H. *et al.* (1994) A study of the reactions of harbour porpoises to various boats in the coastal waters of SE Shetland, pp. 60–64 in Evans, P.G.H. (ed.) *European research on cetaceans – 8.* European Cetacean Society.
- 360 Evans, P.G.H. et al. (2003) UK cetacean status review. Report to English Nature and Countryside Council for Wales. Sea Watch Foundation, Oxford.
- 361 Evans, W.E. (1973) Echolocation by marine delphinids and one species of freshwater dolphin. *Journal of the Acoustical Society of America*, **54**, 191–199.
- 362 Evans, W.E. (1975) *Distribution, differentiation of populations, and other aspects of the natural history of* Delphinus delphis *Linnaeus in the northeastern Pacific.* PhD thesis, University of California, Los Angeles, CA.
- 363 Evans, W.E. (1994) Common dolphin, white-bellied porpoise *Delphinus delphis* Linnaeus, 1758, pp. 191–224 in Ridgway, S.H. & Harrison, R. (eds.) *Handbook of Marine mammals, Vol. 5.* Academic Press, London.
- 364 Evans, W.E. et al. (1982) Geographic variation in the color pattern of killer whales. *Report of the International Whaling Commission*, 32, 687–694.
- 365 Fabbri, F. *et al.* (1992) A preliminary investigation into the relationship between the distribution of Risso's dolphin and depth, pp. 146–151 in Evans, P.G.H. (ed.). *European research on cetaceans – 6.* European Cetacean Society.
- 366 Fairfield, C.P. *et al.* (1993) Pilot whales incidentally taken during the distant water fleet Atlantic mackerel fishery in the Mid-Atlantic Bight, 1984–1988. *Report of the International Whaling Commission, Special Issue*, **14**, 107–116.
- 367 Fairley, J.S. (1981) *Irish whales and whaling*. Longstaff Press, Dublin.
- 368 Felleman, F.L. *et al.* (1991) Feeding ecology of the killer whale (*Orcinus orca*), pp. 113–147 in Pryor, K. & Norris, K.S. (eds.) *Dolphin societies*. University of California Press, Berkeley, CA.
- 369 Fernández, A. et al. (2005) 'Gas and fat embolic syndrome' involving a mass stranding of beaked whales (family Ziphiidae) exposed to anthropogenic sonar signals. Veterinary Pathology, 42, 446–457.
- 370 Fernandez, M. *et al.* (1991) Parasites collected in the striped dolphin die-off in the Spanish Mediterranean, pp. 101–104 in Evans, P.G.H. (ed.) *European research on cetaceans 5*. European Cetacean Society.
- 371 Ferrero, R.C. & Walker, W.A. (1995) Growth and reproduction of the common dolphin, *Delphinus delphis* Linnaeus, in the offshore waters of the North Pacific Ocean. *Fishery Bulletin*, **93**, 483–494.
- 372 Finley, K.J. & Gibb, E.J. (1982) Summer diet of the narwhal (*Monodon monoceros*) in Pond Inlet, northern Baffin Island. *Canadian Journal of Zoology*, **60**, 3353–3363.
- 373 Finley, K.J. & Renaud, W.E. (1980) Marine mammals inhabiting the Baffin Bay North Water in winter. *Arctic*, **33**,

724–738.

- 374 Fiscus, C.H. (1997) Cephalopod beaks in a Cuvier's beaked whale (*Ziphius cavirostris*) from Amchitka Island, Alaska. *Marine Mammal Science*, **13**, 481–486.
- 375 Fisher, H.D. & Harrison, R.J. (1970) Reproduction in the common porpoise (*Phocoena phocoena*) of the North Atlantic. *Journal of Zoology*, 161, 471–486.
- 376 Flom, J.O. et al. (1980) Vaginal fibromas in a beaked whale. Journal of Wildlife Diseases, 16, 99–102.
- 377 Flower, W.H. (1878) A further contribution to the knowledge of the existing ziphioid whales. *Transactions of the Zoological Society of London*, **10**, 415–437.
- 378 Focardi, S. et al. (1991) Subcutaneous organochlorine levels in fin whales (*Balaenoptera physalus*) from the Ligurian Sea, pp. 93–96 in Evans, P.G.H. (ed.) European research on cetaceans – 5. European Cetacean Society.
- 379 Focardi, S. et al. (1992) Organochlorines and trace elements in skin biopsies of *Balaenoptera physalus* and *Stenella coeruleoalba*, pp. 230–233 in Evans, P.G.H. (ed.) European research on cetaceans – 6. European Cetacean Society.
- 380 Fontaine, M.C. *et al.* (2007) Rise of oceanographic barriers in continuous populations of a cetacean: the genetic structure of harbour porpoises in Old World waters. *BMC Biology*, 5, 30.
- 381 Fontaine, M.C. *et al.* (2007) Long-term feeding ecology and habitat use in harbour porpoises *Phocoena phocoena* from Scandinavian waters inferred from trace elements and stable isotopes. *BMC Ecology*, **7**, 1.
- 382 Foote, A.D. *et al.* (2004) Whale-call response to masking boat noise. *Nature, London*, **428**, 910.
- 383 Foote, A.D. *et al.* (2006) Killer whales are capable of vocal learning. *Biology Letters*, 2, 509–512.
- 384 Forcada, J. et al. (1990) Distribution of common and striped dolphins in the temperate waters of the eastern North Atlantic, pp. 64–66. in Evans, P.G.H. et al. (eds.) European Research on cetaceans – 4. European Cetacean Society.
- Forcada, J. *et al.* (1992) Population abundance of striped dolphins inhabiting the western Mediterranean sea, pp. 105–107 in Evans, P.G.H. (ed.) *European research on cetaceans* 6. European Cetacean Society.
- 386 Forcada, J. (1994) Striped dolphin habitats in the Northwest Mediterranean, p. 95 in Evans, P.G.H. (ed.). *European research on cetaceans – 8*. European Cetacean Society.
- 387 Forcada, J. *et al.* (1994) Striped dolphin abundance in the Northwestern Mediterranean, pp. 96–98 in Evans, P.G.H. (ed.). *European research on cetaceans 8*. European Cetacean Society.
- 388 Forcada J. *et al.* (1996) Distribution and abundance of fin whales (*Balaenoptera physalus*) in the western Mediterranean sea during the summer. *Journal of Zoology*, 238, 23–34.
- 389 Ford, J.K.B. (1984) Call traditions and dialects of killer whales (Orcinus orca) in British Columbia. PhD thesis, University of British Columbia.
- 390 Ford, J.K.B. (1989) Acoustic behavior of resident killer whales (*Orcinus orca*) off Vancouver Island, British Columbia. *Canadian Journal of Zoology*, **67**, 727–745.
- 391 Ford, J.K.B. (1991) Vocal traditions among resident killer whales (Orcinus orca) in coastal waters of British Columbia. *Canadian Journal of Zoology*, 69, 1454–1483.
- 392 Ford, J.K.B. & Fisher, H.D. (1978) Underwater acoustic signals of the narwhal (*Monodon monoceros*). *Canadian Journal of Zoology*, **56**, 552–560.
- 393 Ford, J. & Fisher, H. (1982) Killer whale (Orcinus orca) dialects as an indicator of stocks in British Columbia. Report of International Whaling Commission, 32, 671–679.
- 394 Ford, J.K.B. & Fisher, H.D. (1983) Group-specific dialects of killer whales (*Orcinus orca*) in British Columbia, pp. 129– 161 in Payne, R.S. (ed.) *Communication and behavior of*

whales. Westview Press, Boulder, CO.

- 395 Ford, J.K.B. *et al.* (1998) Dietary specialization in two sympatric populations of killer whales (*Orcinus orca*) in coastal British Columbia and adjacent waters. *Canadian Journal of Zoology*, **76**, 1456–1471.
- 396 Ford, J.K.B. et al. (2000) Killer whales: the natural history and genealogy of Orcinus orca in British Columbia and Washington State. UBC Press, Vancouver.
- 397 Fordyce, R.E. (1982) A review of Australian fossil Cetacea. Memoirs of the National Museum of Victoria, 43, 43–58, pl. 2.
- 398 Fordyce, R.E. *et al.* (1979) Stranding of a Cuvier's beaked whale *Ziphius cavirostris* Cuvier, 1823, at New Brighton, New Zealand. *Mauri Ora*, 7, 73–82.
- 399 Foster, G. et al. (1996) Isolation of Brucella species from cetaceans, seals and an otter. Veterinary Record, 138, 583– 586.
- 400 Foster, N.R. & Hare, M.P. (1990) Cephalapod remains from a Cuvier's beaked whale (*Ziphius cavirostris*) stranded in Kodiak, Alaska. *Northwestern Naturalist*, **71**, 49–51.
- 401 Fransen, C.H.J.M. & Smeenk, C. (1991) Whale-lice (Amphipoda: Cyamidae) recorded from the Netherlands. *Zoologische Mededelingen Leiden*, **65**, 393–405.
- 402 Frantzis, A. (1998) Does acoustic testing strand whales? *Nature, London,* **392,** 29.
- 403 Frantzis, A. & Cebrian, D. (1999) A rare, atypical mass stranding of Cuvier's beaked whales: Cause and implications for the species' biology, pp. 332–335 in Evans, P.G.H. & Parsons, E.C.M. (eds.) European research on cetaceans – 12. European Cetacean Society.
- 404 Fraser, F.C. (1934) *Report on Cetacea stranded on the British coasts from 1927 to 1932.* No. **11**. British Museum (Natural History), London.
- 405 Fraser, F.C. (1940) Three anomalous dolphins from Blacksod Bay, Ireland. *Proceedings of Royal Irish Academy* (B), 45, 413–455.
- 406 Fraser, F.C. (1946) *Report on Cetacea stranded on the British coasts from 1933 to 1937*. No. **12**. British Museum (Natural History), London.
- 407 Fraser, F.C. (1953) *Report on Cetacea stranded on the British coasts from 1938 to 1947*. No. **13**. British Museum (Natural History), London.
- 408 Fraser, F.C. (1974) *Report on Cetacea stranded on the British coasts from 1948 to 1966* No. **14**. British Museum (Natural History), London.
- 409 Fraser, F.C. & Noble, B.A. (1970) Variation of pigmentation pattern in Meyen's dolphin, *Stenella coeruleoalba* (Meyen). *Investigation on Cetacea*, 2, 147–163.
- 410 Frasier, T.R. *et al.* (2007) Right whales past and present as revealed by their genes, pp. 200–231 in Kraus, S.D. & Rolland, R.M. (eds.) *The urban whale: North Atlantic right whales at the crossroads.* Harvard University Press, Cambridge, MA.
- 411 Frodello, J.P. *et al.* (2002) Metal levels in a Cuvier's beaked whale (*Ziphius cavirostris*) found stranded on a Mediterranean coast, Corsica. *Bulletin of Environmental Contamination and Toxicology*, **69**, 662–666.
- 412 Fullard, K.J. *et al.* (2000) Population structure of longfinned pilot whales in the North Atlantic: a correlation with sea surface temperature? *Molecular Ecology*, **9**(7), 949–958.
- 413 Galatius, A. & Kinze, C.C. (2007) Aspects of life history of white-beaked dolphins (*Lagenorhynchus albirostris*) from Danish waters, p. 75 in *European research on cetaceans – 21*. European Cetacean Society.
- 414 Gabriele, C.M. *et al.* (2007) Age at first calving of female humpback whales in Southeastern Alaska. *Marine Mammal Science*, **23**, 226–239.
- 415 Gambell R. (1985) Fin whale Balaenoptera physalus (Linnaeus, 1758), pp. 171–192 in Ridgway, S.H. & Harrison, R. (eds.) Handbook of marine mammals. Vol. 3. The sirenians and baleen whales. Academic Press, London.

- 416 Gambell, R. (1979) The blue whale. *Biologist*, **26**(5), 209–215.
- 417 Gambell, R. (1985) Sei whale, pp. 155–170 in Ridgway, S.H.
 & Harrison, R. (eds.) *Handbook of marine mammals. Vol. 3. The sirenians and baleen whales.* Academic Press, London.
- 418 Gannier, A. (2000) Distribution of Cetaceans off the Society Islands (French Polynesia) as obtained from dedicated survey. *Aquatic Mammals*, **26**(2), 111–126.
- 419 Gannier, A. Personal communication.
- 420 Gannier, A. & Gannier, O. (1994) Abundance of *Grampus griseus* in northwestern Mediterranean, pp. 99–102 in Evans, P.G.H. (ed.) *European research on cetaceans 8*. European Cetacean Society.
- 421 Gannon, D.P. et al. (1997) Feeding ecology of long-finned pilot whales *Globicephala melas* in the western north Atlantic. Marine Ecology Progress Series, **148**(1–3), 1–10.
- 422 Gannon, D.P. et al. (1997) Stomach contents of long-finned pilot whales (*Globicephala melas*) stranded on the US mid-Atlantic coast. *Marine Mammal Science*, **13**(3), 405–418.
- 423 Gannon, D.P. et al. (1998) Autumn food habits of harbor porpoises, *Phocoena phocoena*, in the Gulf of Maine. *Fishery Bulletin*, 96, 428–437.
- 424 García Hartmann, M. Personal communication.
- 425 García Hartmann, M. et al. (2004) The diagnosis of by-catch: Examining harbour porpoises Phocoena phocoena stranded on the Dutch coast from 1990 to 2000. Report, National Museum of Natural History (Naturalis), Leiden, The Netherlands/Zoo Duisburg, Duisburg, Germany.
- 426 García-Martinez, J. *et al.* (1999) Genetic differentiation in the striped dolphin *Stenella coeruleoalba* from European waters according to mitochondrial DNA (mtDNA) restriction analysis. *Molecular Ecology*, **8**, 1069–1073.
- 427 Gaskin, D.E. (1982) The ecology of whales and dolphins. Heinemann, London.
- 428 Gaskin, D.E. (1992) Status of the Atlantic white-sided dolphin, *Lagenorhynchus acutus*, in Canada. *Canadian Field Naturalist*, **106**, 64–72.
- 429 Gaskin, D.E. (1992) Status of the common dolphin, Delphinus delphis, in Canada. Canadian Field Naturalist, **106**, 55–63.
- 430 Gaspari, S. (2004) Social and population structure of striped and Risso's dolphins in the Mediterranean Sea. PhD thesis, University of Durham.
- 431 Gaspari, S. Personal communication.
- 432 Gaspari, S. *et al.* (2007) Risso's dolphins (*Grampus griseus*) in UK waters are differentiated from a population in the Mediterranean Sea and genetically less diverse. *Conservation Genetics*, **8**, 727–732.
- 433 Gaspari, S. *et al.* (in prep.) Individual associations and kin social structure of Risso's dolphins (*Grampus griseus*) in the Northwest Mediterranean Sea.
- 434 Gatesy, J. (1998) Molecular evidence for the phylogenetic affinities of Cetacea, pp. 63–111 in Thewissen, G.M. (ed.)*The emergence of whales: evolutionary patterns in the origin of cetacea*. Plenum Press, New York.
- 435 Gauthier, H. (1938) Observations sur un cétacé du genre Ziphius mort au large d'Alger. Bulletin du Station d'Aquiculture et Pêche, Castiglioni, 1, 181–204 (in French).
- 436 Gaydos, J.K. *et al.* (2004) Evaluating potential infectious disease threats for southern resident killer whales, *Orcinus orca*: a model for endangered species. *Biology and Conservation*, **117**(3), 253–262.
- 437 Geraci, J.R. et al. (1978) A mass stranding of the Atlantic whitesided dolphin, Lagenorhynchus acutus: a study into pathobiology and life history. Marine Mammal Commission, Washington, DC.
- 438 Geraci, J.R. *et al.* (1978) Parasitic mastitis in the Atlantic white-sided dolphin, *Lagenorhynchus acutus*, as a probable factor in herd productivity. *Journal of the Fisheries Research Board of Canada*, **35**, 1350–1355.

- 439 Geraci, J.R. *et al.* (1987) Tumors in cetaceans: analysis and new findings. *Canadian Journal of Fisheries and Aquatic Sciences*, **44**, 1289–1300.
- 440 Gervais, P. (1855) *Histoire naturelle des mamifères*. L. Curmer, Paris (in French).
- 441 Gibson, D.I. & Harris, E.A. (1979) The helminth parasites of cetaceans in the collection of the British Museum (Natural History). *Investigations on Cetacea*, **10**, 309–324.
- 442 Gibson, D.I. *et al.* (1998) A survey of the helminth parasites of cetaceans stranded on the coast of England and Wales during the period 1990–1994. *Journal of Zoology*, **244**, 563–574.
- 443 Gill, A. & Fairbairns, R.S. (1995) Photo-identification of the minke whale *Balaenoptera acutorostrata* off the Isle of Mull, Scotland, pp. 129–132 in Blix, A.S. *et al.* (eds.) *Whales, seals, fish and man.* Elsevier, Amsterdam.
- 444 Glanville, E. et al. (2003) Common dolphin Delphinus delphis (L.). Irish Naturalists' Journal, 27, 241–242.
- 445 Goley, P.D. & Straley, J.M. (1994) Attack on gray whales (*Eschrichtius robustus*) in Monterey Bay, California, by killer whales (*Orcinus orca*) previously identified in Glacier Bay, Alaska. *Canadian Journal of Zoology*, **72**, 1528–1530.
- 446 Gonzalez, A.F. *et al.* (2000) First recorded mass stranding of short-finned pilot whales (*Globicephala macrorhynchus* Gray, 1846) in the northeastern Atlantic. *Marine Mammal Science*, **16**(3), 640–646.
- 447 Goodson, A.D. *et al.* (1995) Source levels and echolocation signal characteristics of juvenile harbour porpoises *Phocoena phocoena*, pp. 41–54 in Nachtigall P.E. *et al.* (eds.) *Harbour porpoises, laboratory studies to reduce bycatches.* De Spil, Woerden, The Netherlands.
- 448 Gordon, J.C.D. (1987) *The behaviour and ecology of sperm whales off Sri Lanka*. PhD dissertation, University of Cambridge.
- 449 Gordon, J.C.D. (1998) *Sperm whales*. Colin Baxter Photography, Grantown-on-Spey.
- 450 Gordon, J.C.D. & Tyack, P. (2001) Acoustic techniques for studying cetaceans, pp. 293–324 in Evans, P.G.H. & Raga, J.A. (eds.) *Marine mammals: biology and conservation*. Kluwer Academic/Plenum Press, London.
- 451 Gosselin, M. (2001) Aspects of the biology of common dolphins (Delphinus delphis) subject to incidental capture in fishing gears in the Celtic Sea and Channel. MSc thesis, Heriot-Watt University, Edinburgh.
- 452 Goto, M. & Pastene, L.A. (1996) Population genetic structure in the western North Pacific minke whale examined by two independent RFLP analyses of mitochondrial DNA. *Report of the International Whaling Commission*, 47, 531–537 (SC/48/NP5).
- 453 Goujon, M. (1996) Captures accidentelles du filet maillant derivant et dynamique des populations da dauphins au large du Golfe de Gascogne. PhD thesis, Laboratoire Halieutique, D.E.E.R.N., Ecole Nationale Superieure Agronomique de Rennes, France (in French).
- 454 Goujon, M. *et al.* (1994) A study of the ecological impact of the French tuna driftnet fishery in the North-East Atlantic, pp. 47–48 in Evans, P.G.H. (ed.) *European research on cetaceans – 8.* European Cetacean Society.
- 455 Gowans, S. (2002) Bottlenose whales *Hyperoodon ampullatus* and *H. planifrons*, pp.128–129 in Perrin, W.F. *et al.* (eds.). *Encyclopaedia of marine mammals*. Academic Press, San Diego, CA.
- 456 Gowans, S. & Rendell, L. (1999) Head-butting in northern bottlenose whales (*Hyperoodon ampullatus*): a possible function for big heads? *Marine Mammal Science*, **13**, 1342– 1350.
- 457 Gowans, S. & Whitehead, H. (1995) Distribution and habitat partitioning by small odontocetes in the Gully, a submarine canyon on the Scotian Shelf. *Canadian Journal* of *Zoology*, **73**, 1599–1608.

- 458 Gowans, S. *et al.* (2000) Reliability of photographic and molecular techniques for sexing northern bottlenose whales (*Hyperoodon ampullatus*). *Canadian Journal of Zoology*, 78, 1224–1229.
- 459 Gowans, S. *et al.* (2001) Social organization in northern bottlenose whales (*Hyperoodon ampullatus*): not driven by deep-water foraging. *Animal Behaviour*, **62**, 369–377.
- 460 Granby, K. & Kinze, C.C. (1991) Organochlorines in Danish and West Greenland harbour porpoises (*Phocoena phocoena*). *Marine Pollution Bulletin*, **22**, 458–462.
- 461 Gray, D. (1882) Notes on the characteristics and habits of the bottlenose whale (*Hyperoodon rostratus*). *Proceedings of the Zoological Society of London*, **1882**, 726–731.
- 462 Gray, J.E. (1846) On the cetaceous animals. pp. vxii, 1353, pls 37 in Volume I, part III, Mammalia of Richardson, J. & Gray, J.E. (eds.) *The zoology of the voyage of H.M.S. Erebus and Terror, under the command of Captain Sir James Clark Ross during the years 1839 to 1843*... 2 vols, quarto, 1844–1875. Longmans, Brown, Green and Longmans, London.
- 463 Gray, J.E. (1866) *Catalogue of seals and whales in the British Museum*, 2nd ed. British Museum, London.
- 464 Greenwood, A.G. & Taylor, D.C. (1985) Captive killer whales in Europe. *Aquatic Mammals*, 1, 10–12.
- 465 Grellier, K. & Wilson, B (2003) Bottlenose dolphins (*Tursiops truncatus*) in the Sound of Barra: a resident community off the Scottish west coast. *Aquatic Mammals*, 29, 378–382.
- 466 Gunnlaugsson, T. & Sigurjónsson, J. (1990) NASS-87: estimation of whale abundance based on observations made onboard Icelandic and Faeroese survey vessels. *Report* of the International Whaling Commission, **40**, 571–580.
- 467 Haase, B.J.M. (1987) A mixed herd of white-beaked dolphins *Lagenorhynchus albirostris* and white-sided dolphins *L. acutus* in the southern North Sea. *Lutra*, **30**, 105–106.
- 468 Hain, J.H. et al. (1981) General distribution of cetaceans in the continental shelf waters of the NE United States, pp. 11.1–11.345 in A characterisation of marine mammals and turtles in the mid and North Atlantic areas of the US outer continental shelf. Cetacean and Turtle Assessment Program, Annual Report for 1979, contract AA551-CT8-48. US Department of the Interior, Washington, DC.
- 469 Hain, J.H. et al. (1985) The role of cetaceans in the shelf edge region of the northeast U.S. Marine Fisheries Review, 47, 13–17.
- 470 Hain, J.H. *et al.* (1992) The fin whale (*Balaenoptera physalus*) in waters of the northeastern United States continental shelf. *Report of the International Whaling Commission*, **42**, 653– 669.
- 471 Hall, A.J. *et al.* (2006) The risk of infection from polychlorinated biphenyl exposure in harbour porpoise (*Phocoena phocoena*) – a case-control approach. *Environmental Health Perspectives*, **114**, 704–711.
- 472 Hamilton, P.K. & Marx, M.J. (2005) Skin lesions on North Atlantic right whales: categories, prevalence, and change in occurrence in the 1990's. *Diseases of Aquatic Organisms*, 68, 71–82.
- 473 Hamilton, P.K. et al. (1995) Weaning in North Atlantic right whales. Marine Mammal Science, 11(3), 386–390.
- 474 Hamilton, P.K. *et al.* (1998) Age structure and longevity in North Atlantic right whales *Eubalaena glacialis* and their relation to reproduction. *Marine Ecology Progress Series*, **171**, 285–292.
- 475 Hamilton, P.K.A. et al. (2007) Right whales tell their own stories: the photo-identification catalog; pp. 75–104 in Kraus, S.D. & Rolland, R.M. (eds.) The urban whale: North Atlantic right whales at the crossroads. Harvard University Press, Cambridge, MA.
- 476 Hammond, D.D. & Leatherwood, S. (1984) Cetaceans livecaptured for Ocean Park, Hong Kong April 1974–February 1983. *Report of the International Whaling Commission*, 34, 491– 495.

- 477 Hammond, P.S. (2001) Assessment of marine mammal population size and status, pp. 269–291 in Evans, P.G.H. & Raga J.A. (eds.) *Marine mammals: biology and conservation*. Plenum Press/Kluwer Academic, London.
- 478 Hammond, P.S. Personal communication.
- 479 Hammond, P.S. *et al.* (1990) Individual recognition of cetaceans: use of photo-identification and other techniques to estimate population parameters. *Report of the International Whaling Commission, Special Issue,* **12**.
- 480 Hammond, P.S. *et al.* (1990) A note on problems in estimating the number of blue whales in the Gulf of St Lawrence from photo-identification data. *Report of the International Whaling Commission*, **12**, 141–142.
- 481 Hammond, P.S. *et al.* (2002) Abundance of harbour porpoises and other cetaceans in the North Sea and adjacent waters. *Journal of Applied Ecology*, **39**, 361–376.
- 482 Handley, C.O., Jr (1966) A synopsis of the genus *Kogia* (pygmy sperm whales), pp. 62–69. in Norris, K.S. (ed.) *Whales, dolphins and porpoises.* University of California Press, Berkeley, CA.
- 483 Harmer, S.F. (1918) Notes on Cetacea stranded on the British coasts during 1913–1917. Proceedings of the Zoological Society of London, 147–161.
- 484 Harmer, S.F. (1924) On *Mesoplodon* and other beaked whales. *Proceedings of the Zoological Society of London*, 541–587.
- 485 Harmer, S.F. (1927) Report on Cetacea stranded on British coasts from 1913 to 1926. Report No. 10. British Museum (Natural History), London.
- 486 Harms, U. *et al.* (1978) Further data on heavy metals and organochlorines in marine mammals from German coastal waters. *Meeresforschung*, **26**, 153–161.
- 487 Harreras, V. et al. (1997) Helminth parasites of the digestive tract of the harbour porpoise *Phocoena phocoena* in Danish waters: a comparative geographical analysis. *Diseases of Aquatic Organisms*, 28, 163–167.
- 488 Harris, E.A. *et al.* (1995) Parasites of stranded cetaceans, p.
 39 in *Studies on the biology of cetacea*. A report to the Welsh office. WEP/100/154/6. Natural History Museum, London.
- 489 Harwood, J. *et al.* (1999) *Assessment and reduction of the bycatch of small cetaceans (BYCARE)*. Final report to the European Commission under FAIR contract CT05-0523.
- 490 Harwood, M.B. *et al.* (1984) Incidental catch of small cetaceans in a gillnet fishery in northern Australian waters. *Report of the International Whaling Commission* **34**, 555–559.
- 491 Hassani, S. *et al.* (1997) Diets of albacore, *Thunnus alalunga*, and dolphins, *Delphinus delphis* and *Stenella coerulaeoalba*, caught in the Northeast Atlantic albacore drift-net fishery: a progress report. *Journal of Northwest Atlantic Fishery Science*, 119–123.
- 492 Hastie, G.D. *et al.* (2004) Functional mechanisms underlying cetacean distribution patterns: hotspots for bottlenose dolphins are linked to foraging. *Marine Biology*, 144, 397–403.
- 493 Hastie, G.D. *et al.* (2006) Diving deep in a foraging hotspot: acoustic insights into bottlenose dolphin dive depths and feeding behaviour. *Marine Biology*, **148**, 1181–1188.
- 494 Hatch, L. *et al.* (2006) Phylogenetic relationships among the baleen whales based on maternally and paternally inherited characters. *Molecular Phylogenetics and Evolution*, 41, 12–27.
- 495 Hatzianestis, J. *et al.* (1998) Organochlorine levels in Cuvier's goosebeaked whales from Ionian Sea, Hellas. *Fresenius Environmental Bulletin*, **7**, 345–350.
- 496 Haug, T. (1981) On some reproduction parameters in fin whales, *Balaenoptera physalus* (L.) caught off Norway. *Report* of the International Whaling Commission, **31**, 373–378.
- 497 Haug, T. *et al.* (1995) Spatial and temporal variations in northeast Atlantic minke whale *Balaenoptera acutorostrata* feeding habits, pp. 225–239 in Blix, A.S. *et al.* (eds.) *Whales, seals, fish and man.* Elsevier, Amsterdam.

- 498 Haug, T. *et al.* (2002) Variations in minke whale (*Balaenoptera acutorostrata*) diet and body condition in response to ecosystem changes in the Barents Sea. *Sarsia*, 87, 409–422.
- 499 Haug, T. et al. (2003) Harbour porpoises in the North Atlantic. Scientific Publications Volume 5, NAMMCO, Tromsø.
- 500 Hay, K.A. & Mansfield, A.W. (1989) Narwhal Monodon monoceros Linnaeus, 1758, pp. 145–176 in Ridgway, S.H. & Harrison, R. (eds.) Handbook of marine mammals, Volume 4: River dolphins and the larger toothed whales. Academic Press, San Diego, CA.
- 501 Heide-Jørgensen M.P. (1988) Occurrence and hunting of killer whales in Greenland. *Rit Fiskideildir*, **11**, 115–135.
- 502 Heide-Jørgensen, M.P. (1990) Small cetaceans in Greenland: hunting and biology. North Atlantic Studies, 2, 55–58.
- 503 Heide-Jørgensen, M.P. (2002) Narwhal. Monodon monoceros, pp. 783–787 in Perrin, W.F. et al. (eds.) Encyclopaedia of marine mammals. Academic Press, San Diego, CA.
- 504 Heide-Jørgensen, M.P. & Dietz, R. (1995) Some characteristics of narwhal, *Monodon monoceros*, diving behaviour in Baffin Bay. *Canadian Journal of Zoology*, 73, 2120–2132.
- 505 Heide-Jørgensen, M.P. & Teilmann, J. (1994) Growth, reproduction, age structure and feeding habits of white whales (*Delphinapterus leucas*) in West Greenland. *Meddr Grønland, Biosciences*, **39**, 195–212.
- 506 Heide-Jørgensen, M.P. & Wing, Ø. (eds.) (2002) Belugas in the North Atlantic and the Russian Arctic. NAMMCO Scientific Publications, Volume 4, Tromsø.
- 507 Heide-Jørgensen, M.P. *et al.* (1994) A note on the diet of narwhals (*Monodon monoceros*) in Inglefield Bredning (NW Greenland). *Meddr Grønland, Biosciences*, **39**, 213–216.
- 508 Heide-Jørgensen, M.P. *et al.* (2002) Diving behaviour of long-finned pilot whales *Globicephala melas* around the Faroe Islands. *Wildlife Biology*, 8(4), 307–313.
- 509 Heimlich-Boran, J.R. (1986) Fishery correlations with the occurrence of killer whales in greater Puget Sound, pp. 113–131 in Kirkevold, B.C. & Lockard, J.S. (eds.) *Behavioral biology of killer whales*. A.R. Liss, New York.
- 510 Heimlich-Boran, J.R. (1988) Behavioral ecology of killer whales (*Orcinus orca*) in the Pacific Northwest. *Canadian Journal of Zoology*, **66**, 565–578.
- 511 Heimlich-Boran, S.L. (1986) Cohesive relationships among Puget Sound killer whales, pp. 251–284 in Kirkevold, B. & Lockard, J.S. (eds.) *Behavioral biology of killer whales*. A.R. Liss, New York.
- 512 Heimlich-Boran, S.L. (1988) Association patterns and social dynamics of killer whales (Orcinus orca) in Greater Puget Sound. MA Thesis, Moss Landing Marine Laboratories, San Jose State University, CA.
- 513 Hembree, D. (1984) Cetacean catch during 1982 by aboriginal subsistence fishery in Lembata, Indonesia. *Report of the International Whaling Commission*, PS/WP 3.
- 514 Herman, J.S. & Dobney, K.M. (2001) Evidence for an Anglo-Saxon dolphin fishery in the North Sea. European Cetacean Society Annual Conference, Rome.
- 515 Herman, J.S. *et al.* (1994) The most northerly record of Blainville's beaked whale, *Mesoplodon densirostris*, from the eastern Atlantic. *Mammalia*, **58**, 657–661.
- 516 Hernandez-Garcia, V. (2002) Contents of the digestive tract of a false killer whale (*Pseudorca crassidens*) stranded in Gran Canaria (Canary Islands, central east Atlantic). *Bulletin of Marine Science*, **71**(1), 367–369.
- 517 Heyning, J.E. (1989) Cuvier's beaked whale Ziphius cavoirostris G. Cuvier, 1823, pp. 289–308 in Ridgway, S.H. & Harrison, R. (eds.) Handbook of marine mammals, Volume 4: River dolphins and the larger toothed whales. Academic Press, San Diego, CA.
- 518 Heyning, J.E. (1997) Sperm whale phylogeny revisited:

analysis of the morphological evidence. *Marine Mammal Science*, **13**, 596–613.

- 519 Heyning, J.E. & Dahlheim, M.E. (1988) Orcinus orca. Mammalian Species, **304**, 1–9.
- 520 Heyning, J.E. & Mead, J. (1996) Suction feeding in beaked whales: morphological and observational evidence. *Natural History Museum of Los Angeles City, Contributions to Science*, **464**, 1–12.
- 521 Heyning, J.E. & Perrin, W.F. (1994) Evidence of two species of common dolphins (genus *Delphinus*) from the eastern North Pacific. *Natural History Museum of Los Angeles City, Contributions to Science*, **442**.
- 522 Hinton, M.A.C. (1928) Stranded whales at Dornoch Firth. *Natural History Magazine*, **1**, 131–138.
- 523 Hobbs, K.E. *et al.* (2003) Levels and patterns of persistent organochlorines in minke whale (*Balaenoptera acutorostrata*) stocks from the North Atlantic and European Arctic. *Environmental Pollution*, **121**, 239–252.
- 524 Hoelzel, A.R. (1991) Killer whale predation on marine mammals at Punta Norte, Argentina; foraging strategy, provisioning and food sharing. *Behavioural Ecology and Sociobiology*, **29**, 197–204.
- 525 Hoelzel, A.R. (1993) Foraging behaviour and social group dynamics in Puget Sound killer whales. *Animal Behaviour*, 45, 581–591.
- 526 Hoelzel, A.R. & Dover, G.A. (1991) Mitochondrial D-loop DNA variation within and between populations of the minke whale. *Report of the International Whaling Commission*, *Special Issue*, 13, 171–182.
- 527 Hoelzel, A.R. & Osborne, R.W. (1986) Killer whale call characteristics; implications for cooperative foraging strategies, pp. 373–406 in Kirkevold, B.C. & Lockard, J.S. (eds.) *Behavioral biology of killer whales*. A.R. Liss, New York.
- 528 Hoelzel, R. & Stern, J. (2000) *Minke whales*. Colin Baxter Photography, Grantown-on-Spey.
- 529 Hoelzel, A.R. *et al.* (1989) The foraging specialisations of individual minke whales. *Animal Behaviour*, **38**, 786–794.
- 530 Hoelzel, A.R. et al. (2002) Low worldwide genetic diversity in the killer whale (Orcinus orca): implications for demographic history. Proceedings of the Royal Society of London Series B, 269, 1467–1473.
- 531 Hoelzel, A.R. *et al.* (2007) Evolution of population structure in a highly social top predator, the killer whale. *Molecular Biology and Evolution*, **24**(6), 1407–1415.
- 532 Hogarth, W.M. (2005) Endangered and threatened wildlife and plants: Endangered status for southern resident killer whales. *Federal Register*, **70**(222), 69903–69912.
- 533 Holsbeek, L. *et al.* (1998) Heavy metals in dolphins stranded on the French Atlantic coast. *Science of the Total Environment*, 217, 241–249.
- 534 Holsbeek, L. *et al.* (1999) Heavy metals, organochlorines and polycylic aromatic hydrocarbons in sperm whales stranded in the southern North Sea during the 1994/1995 winter. *Marine Pollution Bulletin*, **38**, 304–313.
- 535 Holt, S.J. (1977) Does the bottlenose whale necessarily have a sustainable yield, and if so is it worth taking? *Reports of the International Whaling Commission*, **27**, 206–208.
- 536 Hooker, S.K. & Baird, R.W. (1999) Deep-diving behaviour of the northern bottlenose whale, *Hyperoodon ampullatus* (Cetacea: Ziphiidae). *Proceedings of the Royal Society of London Series B*, **266**, 671–676.
- 537 Hooker, S.K. & Whitehead, H. (2002) Click characteristics of northern bottlenose whales (*Hyperoodon ampullatus*). *Marine Mammal Science*, **18**, 69–80.
- 538 Hooker, S.K. *et al.* (2001) Diet of northern bottlenose whales inferred from fatty-acid and stable-isotope analyses of biopsy samples. *Canadian Journal of Zoology*, **79**, 1442–1454.
- 539 Hooker, S.K. *et al.* (2002) Ecosystem consideration in conservation planning: energy demand of foraging bottlenose whales (*Hyperoodon ampullatus*) in a marine

protected area. *Biological Conservation*, **104**, 51–58.

- 540 Hooker, S.K. et al. (2002) Fluctuations in distribution and patterns of individual range use of northern bottlenose whales. *Marine Ecology Progress Series*, 225, 287–297.
- 541 Hooker, S.K. *et al.* (2007) Changes in persistent contaminant concentration and CYP1A1 protein expression in biopsy samples from northern bottlenose whales, *Hyperoodon ampullatus*, following the onset of nearby oil and gas development *Environmental Pollution* (in press).
- 542 Hori, H. et al. (1994) World-wide population structure of minke whales deduced from mitochondrial DNA control region sequences. Paper SC/46/SH14 presented to the IWC Scientific Committee, May 1994.
- 543 Horwood, J. (1987) The sei whale. Academic Press, London.
- 544 Horwood, J.W. (1990) *Biology and exploitation of the minke whale*. CRC Press, Boca Raton, FL.
- 545 Horwood, J. (2002) Sei whale *Balaenoptera borealis*, pp. 1069–1071 in Perrin, W.F. *et al.* (eds.) *Encyclopaedia of marine mammals*. Academic Press, San Diego, CA.
- 546 Houston, J. (1990) Status of Blainville's beaked whale, Mesoplodon densirostris, in Canada. Canadian Field Naturalist, 104, 117–120.
- 547 Hoyt, E. (1984) *Orca: the whale called killer.* Camden House Publishing, Camden East, Ontario.
- 548 Husson, A.M. & Holthuis, L.B. (1974) *Physeter macrocephalus* Linnaeus, 1758, the valid name for the sperm whale. *Zoologische Mededelingen Leiden*, 48, 205–217, pls 1–3.
- 549 Ingram, S.N. (2000) *The ecology and conservation of bottlenose dolphins in the Shannon estuary.* PhD thesis, University College Cork.
- 550 Innes, S. *et al.* (2002) Stock identity of belugas (*Delphinapterus leucas*) in eastern Canada and West Greenland based on organochlorine contaminants in their blubber, pp. 51–68 in Heide-Jørgensen, M.P. & Wing, Ø. (eds.) *Belugas in the North Atlantic and the Russian Arctic.* NAMMCO Scientific Publications, Volume 4, Tromsø.
- 551 International Whaling Commission (1975) Report of the meeting on smaller cetaceans, Montreal, April 1–11, 1974, Subcommittee on Small Cetaceans, Scientific Committee, International Whaling Commission. *Journal of the Fisheries Research Board of Canada*, **32**, 889–983.
- 552 International Whaling Commission (1984) Report of the sub-committee on small cetaceans. *Report of the International Whaling Commission*, **34**, 144–160.
- 553 International Whaling Commission (1989) Report of the subcommittee on small cetaceans. *Report of the International Whaling Commission*, **39**, 117–129.
- 554 International Whaling Commission (1992) Report of the comprehensive assessment special meeting on north Atlantic fin whales. *Report of the International Whaling Commission*, **42**, 595–644.
- 555 International Whaling Commission (1994) Report of the workshop on mortality of cetaceans in passive fishing nets and traps. *Report of the International Whaling Commission, Special Issue,* **15**, 1–71.
- 556 International Whaling Commission (2000) Report of the standing sub-committee on small cetaceans. *Journal of Cetacean Research and Management*, 2 (Supple.), 235–263.
- 557 International Whaling Commission (2000) Report of the Scientific Committee. *Journal of Cetacean Research and Management*, **2**(suppl.), 1–367.
- 558 International Whaling Commission (2001) Report of the working group on nomednclature. *Journal of Cetacean Research and Management*, **3**(suppl.), 363–367.
- 559 International Whaling Commission. www.iwcoffice.org
- 560 Isaksen, K. & Syvertsen, P.O. (2002) Striped dolphins, Stenella coeruleoalba, in Norwegian and adjacent waters. Mammalia, 66, 33–41.
- 561 Jacobsen, K.-O. *et al.* (2004) Two-way trans-Atlantic migration of a North Atlantic right whale (*Eubalaena*

glacialis). Marine Mammal Science, 20, 161–166.

- 562 Jacobson, J. (1986) The behavior of Orcinus orca in Johnstone Strait, British Columbia, pp. 135–185 in Kirkevold, B.C. & Lockard, J.S. (eds.) Behavioral biology of killer whales. A.R. Liss, New York.
- 563 Jahoda, M. *et al.* (2003) Mediterranean fin whale's (*Balaenoptera physalus*) response to small vessels and biopsy sampling assessed through passive tracking and timing of respiration. *Marine Mammal Science*, **19**(1), 96–110.
- 564 Janik, V.M. (2000) Food-related bray calls in wild bottlenose dolphins (*Tursiops truncatus*). *Proceedings of the Royal Society of London Series B*, 267, 923–927.
- 565 Jann, B. Personal communication.
- 566 Jaquet, N. (1996) How spatial and temporal scales influence understanding of sperm whale distribution: a review. *Mammal Review*, **26**, 51–65.
- 567 Jarman, W.M. *et al.* (1996) Levels of organochlorine compounds, including PCDDS and PCDFS, in the blubber of cetaceans from the west coast of North America. *Marine Pollution Bulletin*, **32**(5), 426–436.
- 568 Jauniaux, T. et al. (1998) Lesions of morbillivirus infection in a fin whale (*Balaenoptera physalus*) stranded along the Belgian coast. Veterinary Record, **143**, 423–424.
- 569 Jauniaux, T. et al. (1998) Postmortem investigations on winter stranded sperm whales from the coasts of Belgium and the Netherlands. Journal of Wildlife Diseases, 34, 99–109.
- 570 Jefferson, J.A. & Schiro, A.J. (1997) Distribution of cetaceans in the offshore Gulf of Mexico. *Mammal Review*, 27, 27–50.
- 571 Jefferson, T.A. & Barros, N.B. (1997) *Peponocephala electra*. *Mammalian Species*, **553**, 1–6.
- 572 Jefferson, T.A. & Van Waerebeek, K. (2002) The taxonomic status of the nominal dolphin species, *Delphinus tropicalis* van Bree, 1971. *Marine Mammal Science*, 18, 787–818.
- 573 Jefferson, T.A. *et al.* (1991) A review of killer whale interactions with other marine mammals: predation to co-existence. *Mammal Review*, **22**, 151–180.
- 574 Jepson, P.D. (ed.) (2006) Cetacean Strandings Investigation and Co-ordination in the UK 2000–2004. Final report to Defra. www.defra.gov.uk/wildlife-countryside/resprog/findings/ cetaceanar/index.htm
- 575 Jepson, P.D. & Baker, J.R. (1998) Bottlenosed dolphins (*Tursiops truncatus*) as a possible cause of acute traumatic injuries in porpoises (*Phocoena phocoena*). Veterinary Record, 143, 614–615.
- 576 Jepson, P.D. *et al.* (1997) Antibodies to *Brucella* in marine mammals around the coast of England and Wales. *Veterinary Record*, **141**, 513–515.
- 577 Jepson, P. et al. (2000) Pulmonary pathology of harbour porpoises (*Phocoena phocoena*) stranded in England and Wales between 1990 and 1996. *Veterinary Record*, **146**, 721– 728.
- 578 Jepson, P.D. et al. (2003) Gas-bubble lesions in stranded cetaceans – was sonar responsible for a spate of whale deaths after an Atlantic military exercise? *Nature*, **425** (6958), 575–576.
- 579 Jepson, P.D. et al. (2005) Relationships between PCBs and health status in UK-stranded harbour porpoises (*Phocoena* phocoena). Environmental Toxicology and Chemistry 24, 238–248.
- 580 Jepson, P.D. *et al.* (2005) Acute and chronic gas bubble lesions in cetaceans stranded in the United Kingdom. *Veterinary Pathology*, **42**, 291–305.
- 581 Johnson, A.J. et al. (2007) The entangled lives of right whales and fishermen: can they coexist? pp. 380–408 in Kraus, S.D. & Rolland, R.M. (eds.). The urban whale: North Atlantic right whales at the crossroads. Harvard University Press, Cambridge, MA.
- 582 Johnson, M. et al. (2004) Beaked whales echolocate on prey. Proceedings of the Royal Society of London, Series B, 271, S383–S386.

- 583 Johnson, M. et al. (2006) Foraging Blainville's beaked whales (*Mesoplodon densirostris*) produce distinct click types matched to different phases of echolocation. Journal of Experimental Biology, 209, 5038–5050.
- 584 Johnston, P.A. et al. (1996) Cetaceans and environmental pollution: the global concerns, pp. 219–263 in Simmonds, M.P. & Hutchinson, J.D. (eds.) The conservation of whales and dolphins. Wiley, Chichester,.
- 585 Jones, M.L. *et al.* (eds) (1984) *The gray whale* Eschrichtius robustus. Academic Press, Orlando, FL.
- 586 Jones, P.H. (1984) Cetaceans seen in the Irish Sea and approaches, late summer 1983. *Nature in Wales*, 3, 62–64.
- 587 Jonsgård, Å. (1951) Studies on the little piked whale or minke whale (*Balaenoptera acuto-rostrata* Lacépède). Norsk Hvalfangsttidsskrift, **40**, 80–95.
- 588 Jonsgård, Å. (1962) Population studies on the minke whale Balaenoptera acuto-rostrata Lacépède, pp. 159–167 in LeCren, E.O. & Holdgate, M.W. (eds.) The exploitation of natural animal populations. Blackwell Scientific Publications, Oxford.
- 589 Jonsgård, Å. (1966) Biology of the North Atlantic fin whale (*Balaenoptera physalus*). Taxonomy, distribution, migration and food. *Hvalraad Skrift*, **49**, 1–62.
- 590 Jonsgård, Å. (1968) A note on the attacking behaviour of the killer whale (Orcinus orca). Norsk Hvalfangst Tidende, 57, 84–85.
- 591 Jonsgård, Å. (1968) Another note on the attacking behaviour of killer whale (Orcinus orca). Norsk Hvalfangst Tidende, 57, 175–176.
- 592 Jonsgård, Å. & Darling, K. (1977) On the biology of the eastern North Atlantic sei whale, *Balaenoptera borealis* Lesson. *Report of the International Whaling Commission, Special issue*, 1, 121–123.
- 593 Jonsgård, Å. & Lyshoel, P.B. (1970) A contribution to the biology of the killer whale, Orcinus orca (L.). Norwegian Journal of Zoology, 18, 41–48.
- 594 Joyce, G.G. et al. (1990) The Faroese NASS-89 sightings cruise. Paper SC/42/O 11 presented to the Scientific Committee of the International Whaling Commission.
- 595 Kamminga, C. (1990) Echolocation signal types of odontocetes, pp. 9–21 in *Animal sonar*. Vol. A156. NATO Advanced Studies Institute, Brussels.
- 596 Kamminga, C. & van Velden, J.G. (1987) Investigations on cetacean sonar VIII: sonar signals of *Pseudorca crassidens* in comparison with *Tursiops truncatus*. *Aquatic Mammals*, 13, 43–49.
- 597 Kanda, N. *et al.* (2006) Genetic characteristics of Western North Pacific sei whales, *Balaenoptera borealis*, as revealed by microsatellites. *Marine Biotechnology*, **8**, 86–93.
- 598 Karakosta, C.V. *et al.* (1999) Testicular and ovarian development in the harbour porpoise (*Phocoena phocoena*). *Journal of Zoology*, **111**, 111–121.
- 599 Kastelein, R.A. *et al.* (1997) Food consumption and body weight of harbour porpoises (*Phocoena phocoena*), pp. 217–233 in Read, A.J. *et al.* (eds.) *The biology of the harbour porpoise*. De Spil, Woerden, Netherlands.
- 600 Kasuya, T. (1971) Consideration of distribution and migration of toothed whale off the Pacific coast of Japan based on aerial sighting records. *Scientific Report of the Whales Research Institute*, **25**, 1–103.
- 601 Kasuya, T. (1973) Systematic consideration of recent toothed whales based on the morphology of tympanoperiotic bone. *Scientific Report of the Whales Research Institute*, 25, 1–103.
- 602 Kasuya, T. (1985) Effect of exploitation on reproductive parameters of spotted and striped dolphins off the Pacific coast of Japan. *Scientific Reports of the Whales Research Institute*, 36, 107–138.
- 603 Kasuya, T. (1985) Fishery-dolphin conflict in the Iki Island area of Japan, pp. 253–272 in Beddington, J.R. *et al.* (eds.)

Marine mammals and fisheries. Allen & Unwin, London.

- 604 Kasuya, T. (1986) False killer whales, pp. 178–187 in Tamura, T. et al. (eds.) Report of investigation in search of solution for dolphin-fishery conflict in the Iki Island area. Japan Fisheries Agency, Tokyo.
- 605 Kasuya, T. & Nishiwaki, M. (1971) First record of *Mesoplodon densirostris* from Formosa. *Scientific Report of the Whales Research Institute*, **23**, 129–137.
- 606 Katona, S. *et al.* (1978) Observations on a white-sided dolphin, *Lagenorhynchus acutus*, probably killed in gillnets in the Gulf of Maine. *Fisheries Bulletin US*, **76**, 475–476.
- 607 Katona, S. et al. (1983) A field guide to the whales, porpoises and seals of the Gulf of Maine and Eastern Canada, Cape Cod to Newfoundland, 3rd ed. Charles Scribner's Sons, New York.
- 608 Kawakami, T. (1980) A review of sperm whale food. *Scientific Reports of the Whales Research Institute*, **32**, 199–218.
- 609 Kawamura, A. (1974) Food and feeding ecology in the southern sei whale. *Scientific Reports of the Whales Research Institute*, **26**, 25–144.
- 610 Kawamura, A. (1980) A review of food of balaenopterid whales. *Scientific Reports of the Whales Research Institute*, **32**, 155–197.
- 611 Kennedy, S. et al. (1988) Viral distemper now found in porpoises. *Nature, London*, **336**, 21.
- 612 Kenney, R.D. (2007) Right whales and climate change: Facing the prospect of a greenhouse future, pp. 436–459 in Kraus, S.D. and Rolland, R.M. (eds.) *The urban whale: North Atlantic right whales at the crossroads*. Harvard University Press, Cambridge, MA.
- 613 Kenney, R.D. & Winn, H.E. (1986) Cetacean high use habitats of the NE United States continental shelf. *Fisheries Bulletin, US*, **84**, 345–357.
- 614 Kenney, R.D. & Winn, H.E. (1987) Cetacean biomass densities near submarine canyons compared to adjacent shelf/slope areas. *Continental Shelf Research*, **7**, 107–114.
- 615 Kenney, R.D. & Wishner, K.F. (1995) The South Channel Ocean Productivity Experiment. *Continental Shelf Research*, 15, 373–384.
- 616 Kenney, R.D. *et al.* (1986) Estimation of prey densities required by western North Atlantic right whales. *Marine Mammal Science*, 2(1), 1–13.
- 617 Kenney, R.D. *et al.* (1995) Cetaceans in the Great South Channel, 1979–1989: right whale (*Eubalaena glacialis*). *Continental Shelf Research*, **15**(4/5), 385–414.
- 618 Kenyon, K.W. (1961) Cuvier beaked whales stranded in the Aleutian Islands. *Journal of Mammalogy*, **42**, 71–76
- 619 Kerkshoff, M. *et al.* (1981) Heptachlor epoxide in marine mammals. *Science of the Total Environment*, **19**, 41–50.
- 620 Kikuchi, S. et al. (1995) Morphology of Crassicauda giliakiana (Nematoda; Spiruridae) from a Cuvier's beaked whale Ziphius cavirostris. Japanese Journal of Parasitology, 44, 228– 237.
- 621 Kilgallen, N. (2003) Age determination and the analysis of tooth anomalies in the dentine of striped dolphins, Stenella coeruleoalba (Meyen, 1833), in the northeast Atlantic. BSc thesis, University College Cork.
- 622 King, C.A. (1987) Organochlorines in bottlenose dolphins (Tursiops truncatus) and pygmy sperm whales (Kogia breviceps) from southeastern Florida. MSc thesis, University of Miami, FL.
- 623 Kingsley, M. (1989) Population dynamics of the narwhal *Monodon monoceros*: an initial assessment (Odontoceti: Monodontidae). *Journal of Zoology*, **219**, 201–208.
- 624 Kingsley, M.C.S. (2001) Beluga surveys in the St Lawrence: a reply to Michaud and Béland. *Marine Mammal Science*, **17**, 213–218.
- 625 Kingsley, M.C. (2002) Status of the belugas of the St. Lawrence estuary, Canada, pp. 239–258 in Heide-Jørgensen, M.P. & Wing, Ø. (eds.) Belugas in the North Atlantic and the Russian Arctic. NAMMCO Scientific

Publications, Volume 4, Tromsø.

- 626 Kingston, S.E. & Rosel, P.E. (2004) Genetic differentiation among recently diverged delphinid taxa determined using AFLP markers. *Journal of Heredity*, 95, 1–10.
- 627 Kinze, C.C. (1985) Intraspecific variation in Baltic and North Sea harbour porpoises (*Phocoena phocoena* (L. 1758)) *Vidensjabelige Meddelelser fra Dansk Naturhistirisk Forening*, 146, 63–67.
- 628 Kinze, C.C. (1990) Non-metric analyses of harbour porpoises (*Phocoena phocoena*) from the North and Baltic seas: implications for stock identity. *International Whaling Commission*, document SC/42/SM 35.
- 629 Kinze, C.C. (1995) Danish whale records 1575–1991 (Mammalia, Cetacea). *Steenstrupia*, **21**, 155–196.
- 630 Kinze, C.C. *et al.* (1997) The white-beaked dolphin (*Lagenorhynchus albirostris*) and the white-sided dolphin (*Lagenorhynchus acutus*) in the North and Baltic Seas: review of available information. *Report of the International Whaling Commission*, **47**, 675–681.
- 631 Kirkwood, J.K. *et al.* (1997) Entanglement in fishing gear and other causes of death in cetaceans stranded on the coasts of England and Wales. *Veterinary Record*, **141**, 94–98.
- 632 Kiszka, J. & Jauniaux, T. (2002) Suspicion of collision in a Sowerby's beaked whale (*Mesoplodon bidens*) stranded on the northern French coast, p. 59 in *European research on cetaceans* – 16. European Cetacean Society.
- 633 Kitchener, A.C. & Herman, J.S. (1995) Re-identification of the supposed True's beaked whale *Mesoplodon mirus* from Scotland. *Journal of Zoology*, **236**, 353–357.
- 634 Kitchener, D.J. *et al.* (1990) Variation in skull and external morphology in the false killer whale, *Pseudorca crassidens*, from Australia, Scotland and South Africa. *Mammalia*, **54**, 119–135.
- 635 Kleinenberg, S.E. *et al.* (1964) *Beluga* (Delphinapterus leucas): *investigations of the species*. Academy of Sciences of the USSR, Moscow. [Translated by Israel Program for Scientific Translations, 1969].
- 636 Kleivane, L. & Skaare, J.U. (1998) Organochlorine contaminants in northeast Atlantic minke whales (*Balaenoptera acutorostrata*). *Environmental Pollution*, **101**, 231–239.
- 637 Klumov, S.K. (1962) [The northern right whales in the Pacific Ocean.] *Trudy Instituta Okeanologii*, **58**, 202–297 (in Russian).
- 638 Knap, A.H. & Jickells, T.D. (1983) Trace metals and organochlorines in the goosebeaked whale. *Marine Pollution Bulletin*, 14, 271–274.
- 639 Knowlton, A.R. & Brown, M.W. (2007) Running the gauntlet: right whales and vessel strikes, pp. 409–443 in Kraus, S.D. & Rolland, R.M. (eds.) *The urban whale: North Atlantic right whales at the crossroads*. Harvard University Press, Cambridge, MA.
- 640 Knowlton, A.R. *et al.* (1991) Sounds recorded in the presence of sei whales, *Balaenoptera borealis*, p. 40. in *Abstracts, 9th Biennial Conference on Biology of Marine Mammals,* Chicago, IL, December 1991.
- 641 Knowlton, A.R. et al. (1992) Long-distance movements of North Atlantic right whales, (Eubalaena glacialis). Marine Mammal Science, 8(4), 397–405.
- 642 Knowlton, A.R. et al. (1994) Reproduction in North Atlantic right whales. Canadian Journal of Zoology, 72, 1297–1305.
- 643 Kock, A.C. de *et al.* (1994) Persistent organochlorine residues in small cetaceans from the east and west coasts of southern Africa. *Science of the Total Environment*, **154**, 153–162.
- 644 Koeman, J.H. *et al.* (1972) Persistant chemicals in marine mammals. *TNO-Nieuws*, **27**, 570–578.
- 645 Koga, T. (1991) Relationship between food consumption and growth of harbour porpoises *Phocoena phocoena* in captivity. *International Marine Biology Research Institute Reports*,

2, 71–73.

- 646 Kompanje, E.J.O. (1995) On the occurrence of spondylosis deformans in white-beaked dolphins *Lagenorhynchus albirostris* (Gray, 1846) stranded on the Dutch coast. *Zoologische Mededelingen Leiden*, **69**, 231–250.
- 647 Kompanje, E.J.O. (1996) Intervertebral disc degeneration and discarthrosis in white-beaked dolphins *Lagenorhynchus albirostris*, pp. 21–25 in *European Association of Zoo and Wildlife Veterinarians (EAZWV) 1st scientific meeting, May 16–18.* Rostock, Germany.
- 648 Kompanje, E.J.O. (1999) Considerations on the comparative pathology of the vertebrae in Mysticeti and Odontoceti; evidence for the occurrence of discarthrosis, zygarthrosis, infectious spondylitis and spondyloarthritis. *Zoologische Mededelingen Leiden*, **73**, 99–130.
- 649 Kraus, S.D. (1990) Rates and potential causes of mortality in North Atlantic right whales (*Eubalaena glacialis*). *Marine Mammal Science*, **6**(4), 278–291.
- 650 Kraus, S.D. & Hatch, J.J. (2001) Mating strategies in the North Atlantic right whale (*Eubalaena glacialis*). *Journal of Cetacean Research and Management*, Special Issue 2, 237–244.
- 651 Kraus, S.D. & Rolland, R.M. (eds.) (2007) The urban whale: North Atlantic right whales at the crossroads. Harvard University Press, Cambridge, MA.
- 652 Kraus, S.D. *et al.* (1982) Preliminary notes on the occurrence of the north Atlantic right whale *(Eubalaena glacialis)* in the Bay of Fundy. *Report of the International Whaling Commission*, **32**, 407–411
- 653 Kraus, S.D. et al. (1986) Migration and calving of right whales (*Eubalaena glacialis*) in the western North Atlantic, pp. 139–144 in Brownell, R.L. Jr et al. (eds.) Right whales: past and present status, Reports of the International Whaling Commission, Special Issue, **10**.
- 654 Kraus, S.D. et al. (1986) The use of photographs to identify individual north Atlantic right whales (Eubalaena glacialis), pp. 145–151 in Brownell, R.L. Jr et al. (eds.) Right whales: past and present status, Reports of the International Whaling Commission, Special Issue, 10.
- 655 Kraus, S.D. *et al.* (2005) North Atlantic right whales in crisis. *Science*, **309**, 561–562.
- 656 Kraus, S.D. *et al.* (2007) High investment, low return: the strange case of reproduction in *Eubalaena glacialis*, pp. 172– 199 in Kraus, S.D. & Rolland, R.M. (eds.) *The urban whale: North Atlantic right whales at the crossroads.* Harvard University Press, Cambridge, MA.
- 657 Kruse, S. (1989) *Aspects of the biology, ecology and behaviour of Risso's dolphin* (Grampus griseus) *off the Californian coast.* MSc thesis, University of California.
- 658 Kruse, S. et al. (1991) Records of Risso's dolphins, Grampus griseus, in the Indian Ocean, 1891–1986, pp. 66–77 in Leatherwood, S. & Donovan, G. (eds.) Cetaceans and cetacean research in the Indian Ocean Sanctuary. United Nations Environmental Programme, Nairobi.
- 659 Kruse, S. et al. (1999) The Risso's dolphin, pp.183–212 in Ridgway, S.H. & Harrison, R. (eds.) Handbook of marine mammals. Vol. 6. The second book of dolphins. Academic Press, London.
- 660 Kuehl, D.W. *et al.* (1991) Chemical residues in dolphins from the U.S. Atlantic coast including Atlantic bottlenose obtained during 1987/88 mass mortality. *Chemosphere*, **22**, 1071–1084.
- 661 Kuiken, T. & García Hartmann, M. (1992) Proceedings of 1st ECS workshop on cetacean pathology: dissection techniques and tissue sampling. *European Cetacean Society Newsletter, Special Issue*, **17**, 1–39.
- 662 Kuiken, T. et al. (1993) Adrenocortical hyperplasia, disease, and chlorinated hydrocarbons in the harbour porpoise (*Phocoena phocoena*). Marine Pollution Bulletin, **26**, 440–446.
- 663 Kuiken, T. *et al.* (1994) PCBs, cause of death and body condition in harbour porpoises (*Phocoena phocoena*) from

British waters. Aquatic Toxicology, 28, 13–28.

- 664 Kuiken, T. et al. (1994) Mass mortality of common dolphins (*Delphinus delphis*) in south west England due to incidental capture in fishing gear. *Veterinary Record*, **134**, 81–89.
- 665 Lafortuna C.L. *et al.* (1993) Respiratory pattern in freeranging striped dolphins, pp. 241–246 in Evans, P.G.H. (ed.) *European research on cetaceans* – 7. European Cetacean Society.
- 666 Lafortuna C.L. *et al.* (1998) Locomotor behaviour and respiratory patterns in Mediterranean fin whales (*Balaenoptera physalus*) tracked in their summer feeding grounds, pp. 156–160 in Evans, P.G.H. & Parsons E.C.M. (eds.) *European research on cetaceans – 12.* European Cetacean Society.
- 667 Lahaye, V. *et al.* (2005) Long-term dietary segregation of common dolphins *Delphinus delphis* in the Bay of Biscay, determined using cadmium as an ecological tracer. *Marine Ecology Progress Series*, **305**, 275–285.
- 668 Laist, D.W. *et al.* (2001) Collisions between ships and great whales. *Marine Mammal Science*, **17**(1), 35–75.
- 669 Lambertsen, R.H. (1986) Disease of the common fin whale (*Balaenoptera physalus*): crassicaudiosis of the urinary system. *Journal of Mammalogy*, **67**, 353–366.
- 670 Larsen, F. & Kapel, F. (1981) Collection of biological material of minke whales off west Greenland 1979. *Report of the International Whaling Commission*, **31**, 279–287.
- 671 Law, R.J. (1994) Collaborative UK Marine Mammal Project: summary of data produced 1988–1992. *Fisheries Research Technical Report*, MAFF Direct. Fish. Res., Lowestoft, **97**, 1– 42.
- 671aLaw, R.J. *et al.* (1991) Concentrations of trace metals in the livers of marine mammals (seals, porpoises and dolphins) from waters around the British Isles. *Marine Pollution Bulletin*, **22**, 183–191.
- 672 Law, R.J. *et al.* (1992) Trace metals in the livers of marine mammals from the Welsh coast and the Irish Sea. *Marine Pollution Bulletin*, **24**, 296–304.
- 673 Law, R.J. et al. (1997) Metals and chlorobiphenyls in tissues of sperm whales (*Physeter macrocephalus*) and other cetacean species exploiting similar diets, pp. 79–90 in Jacques, T.G. & Lambertsen, R.H. (eds.) Sperm whale deaths in the North Sea. Science and Management. Bulletin de L'Institut Royal des Sciences Naturelles de Belgique. Biologie, **67**, supplement, 1–133.
- 674 Learmonth, J.A. et al. (2004) Measurement of reproductive output in small cetaceans from the Northeast Atlantic. BIOCET workpackage 5 – Final Report. Project Reference EVK3-2000-00027.
- 675 Learmonth, J.A. et al. (2004) Dietary studies on small cetaceans in the NE Atlantic using stomach contents and fatty acid analyses.
 BIOCET workpackage 6 – Final Report. Project Reference EVK3-2000-00027.
- 676 Leatherwood, J.S. et al. (1973) Observations of sharks attacking porpoises (Stenella spp. and Delphinus cf D. delphis). Unpublished report no. 908 of the Naval Undersea Center, San Diego, CA.
- 677 Leatherwood, S. (1985) Further notes on cetaceans of Sri Lanka. *Cetology*, **50**, 1–12.
- 678 Leatherwood, S. & Reeves, R.R. (1983) Sierra Club handbook of whales and dolphins. Sierra Club books, San Francisco, CA
- 679 Leatherwood, S. & Reeves, R.R. (1989) Marine mammal research and conservation in Sri Lanka 1985–1986. *UNEP Marine Mammal Technical Report*, **1**, 1–138.
- 680 Leatherwood, S. *et al.* (1980) Distribution and movements of Risso's dolphin, *Grampus griseus*, in the eastern North Pacific. *Fisheries Bulletin*, U.S., **77**, 951–963.
- 681 Leatherwood, S. et al. (1991) Records of the 'blackfish' (killer, false killer, pygmy killer and melon-headed whales) in the Indian Ocean, pp. 33–65 in Leatherwood, S. & Donovan, G.P. (eds.) Cetaceans and cetacean research in the Indian Ocean sanctuary. UNEP Marine Mammal Technical

Report No. 3.

- 682 Leatherwood, S. *et al.* (1992) Marine mammal species confirmed from Philippine waters. *Siliman Journal*, **36**, 65– 86.
- 683 Leatherwood, S. *et al.* (1993) Occurrence and sounds of Fraser's dolphins (*Lageodelphis hosei*) in the Gulf of Mexico. *Texas Journal of Science*, **45**, 349–354.
- 684 LeDuc, R.G. *et al.* (1999) Phylogenetic relationships among the delphinid cetaceans based on full cytochrome B sequences. *Marine Mammal Science*, **15**, 619–648.
- 685 Lefkaditou, E. & Poulopoulos, Y. (1998) Cephalopod remains in the stomach-content of beaked whales, *Ziphius cavirostris* (Cuvier, 1823), from the Ionian Sea. *Rapports et Procès-verbaux de la Commission Internationale de la Mer Méditerranée*, **35**, 460–461.
- 686 Lehman, J.W. & Peterle, T.J. (1971) DDT in Cetacea. Investigations in Cetacea, **3**, 349–351.
- 687 Leopold, M.F. & Camphuysen, C.J. (2006) Bruinvisstrandingen in Nederland in 2006: achtergronden, leeftijdsverdeling, sexratio, voedselkeuze en mogelijke oorzaken. Rapport (Ext. rep. C083/06). IJmuiden: IMARES (www.metis.wur.nl/result.cfm) (in Dutch).
- 688 Leopold, M.F. & Couperus, A.S. (1995) Sightings of Atlantic white-sided dolphins *Lagenorhynchus acutus* near the southeastern limit of the known range in the North-East Atlantic. *Lutra*, **38**, 77–80.
- 689 Leopold, M. et al. (1992) The elusive harbour porpoise exposed: strip transect counts off southwestern Ireland. Netherlands Journal of Sea Research, 29, 395–402.
- 690 Lesage, V. & Kingsley, M.C.S. (1998) Updated status of the St Lawrence River population of the beluga, *Delphinaperus leucas. Canadian Field Naturalist*, **112**, 98–114.
- 691 Leung, Y.M. (1967) An illustrated key to the species of whale lice (amphipoda. Cyamidae) ectoparasites on Cetacea, with a guide to the literature. *Crustaceana*, **12**, 279–291.
- 692 Lick, R.R. (1991) Parasites from the digestive tract and food analysis of harbour porpoise *Phocoena phocoena* from German coastal waters, pp. 65–68 in Evans, P.G.H. (ed.). *European research on cetaceans* – 5. European Cetacean Society.
- 693 Lick, R. & Piatkowski, U. (1998) Stomach contents of a northern bottlenose whale (*Hyperoodon ampullatus*) stranded at Hiddensee, Baltic Sea. *Journal of the Marine Biological Association of the UK*, **78**, 643–650.
- 694 Lien, J. (1994) Entrapments of large cetaceans in passive inshore fishing gear in Newfoundland and Labrador (1979–1990), pp. 149–157 in Perrin, W.F. et al. (eds.) *Gillnets* and Cetaceans. Report of the International Whaling Commission, Special Issue, **15**.
- 695 Lien, J. & Barry, F. (1990) Status of Sowerby's beaked whale, *Mesoplodon bidens*, in Canada. *Canadian Field Naturalist*, **104**, 125–130.
- 696 Lien, J. *et al.* (1990) Multiple strandings of Sowerby's beaked whales, *Mesoplodon bidens*, in Newfoundland. *Canadian Field Naturalist*, **104**, 414–420.
- 697 Lindquist, O. (2000) The North Atlantic gray whale (Eschrichtius robustus): an historical outline based on Icelandic, Danish-Icelandic, English and Swedish sources dating from ca 1000 AD to 1792. Occasional Papers 1, Universities of St Andrews and Stirling.
- 698 Lindroth, A. (1962) Baltic salmon fluctuations 2: porpoise and salmon. *Report of the Institute of Freshwater Research Drottningholm*, **44**, 105–112.
- 699 Lindstrom, G. *et al.* (1999) Identification of 19 polybrominated diphenyl ethers (PBDEs) in long-finned pilot whale (*Globicephala melas*) from the Atlantic. *Archives of Environmental Contamination and Toxicology*, **36**(3), 355–363.
- 700 Lint, D.W. et al. (1990) Evolution and systematics of the

Beluga whale *Delphinapterus leucas*, and other odontocetes: a molecular approach. *Canadian Bulletin of Fisheries and Aquatic Science*, **224**, 7–22.

- 701 Liret, C. *et al.* (1994) Foraging activity pattern of bottlenose dolphins, *Tursiops truncatus*, around Ile de Sein, Brittany, France, and its relations with some environmental parameters, pp. 188-191 in Evans, P.G.H. (ed.) *European research on cetaceans – 8*. European Cetacean Society.
- 702 Liret, C. et al. (1998) English and French coastal Tursiops from Cornwall to the Bay of Biscay, 1996. Photo-Identification Catalogue, Ministère de l'Environnement, France & Sea Watch Foundation, UK.
- 703 Lockyer, C. (1977) Observations on diving behaviour of the sperm whale *Physeter catodon*, pp. 591–609 in *A voyage of discovery*. Pergamon Press, Oxford.
- 704 Lockyer, C. (1981) Growth and energy budgets of large baleen whales from the Southern Hemisphere, pp. 379–487 in *Mammals in the seas. Volume III. General papers and large cetaceans.* Fisheries Series No. 5, FAO, Rome.
- 705 Lockyer, C. (1981) The age at sexual maturity in fin whales off Iceland. *Report of the International Whaling Commission*, **31**, 389–393.
- 706 Lockyer, C. (1984) Review of baleen whale (Mysticeti) reproduction and implications for management. *Report of the International Whaling Commission, Special Issue*, 6, 27–50.
- 707 Lockyer, C.H. (1990) Review of incidents involving wild, sociable dolphins, worldwide, pp. 337–353 in Leatherwood,
 S. & Reeves, R.R. (eds.) *The bottlenose dolphin*. Academic Press, San Diego, CA.
- 708 Lockyer, C. (1995) Investigations of aspects of the life history of the harbour porpoise, *Phocoena phocoena*, in British waters. *Report of the International Whaling Commission*, *Special Issue*, 14, 189–197.
- 709 Lockyer, C. (1999) Application of a new method to investigate population structure in the harbour porpoise, *Phocoena phocoena*, with special reference to the North and Baltic Seas. *Journal of Cetacean Research and Management*, 1, 297–304.
- 710 Lockyer, C. (2003) A review of methods for defining population structure in the harbour porpoise (*Phocoena phocoena*), pp. 41–69 in Haug, T. *et al.* (ed.) *Harbour porpoises in the North Atlantic.* NAMMCO Scientific Publications, Volume 5, Tromsø.
- 711 Lockyer, C. (2003) Harbour porpoises (*Phocoena phocoena*) in the North Atlantic: Biological parameters, pp. 71–89. in Haug, T. *et al.* (ed.) *Harbour porpoises in the North Atlantic*. NAMMCO Scientific Publications, Volume 5, Tromsø.
- 712 Lockyer, C. (2007) All creatures great and smaller: a study in cetacean life history energetics. *Journal of the Marine Biological Assossication of the UK*, **87**, 1035–1045.
- 713 Lockyer, C. & Kinze, C. (2003) Status, ecology and life history of harbour porpoise *Phocoena phocoena*), in Danish waters, pp. 143–175 in Haug, T. *et al.* (ed.) *Harbour porpoises in the North Atlantic.* NAMMCO Scientific Publications, Volume 5, Tromsø.
- 714 Lockyer, C. & Martin, A.R. (1983) The sei whale off western Iceland. II. Age, growth and reproduction. *Report of the International Whaling Commission*, **33**, 465–476.
- 715 Lockyer, C.H. & Morris, R.J. (1986) The history and behaviour of a wild, sociable bottlenose dolphin (*Tursiops truncatus*) off the north coast of Cornwall. *Aquatic Mammals*, **12**, 3–16.
- 716 Lockyer, C. & Morris, R.J. (1987) Observations on diving behaviour and swimming speeds in a wild juvenile *Tursiops truncatus*. *Aquatic Mammals*, **13**, 27–30.
- 717 Lockyer, C. *et al.* (2003) Monitoring growth and energy utilisation of the harbour porpoise (*Phocoena phocoena*) in human care, pp. 107–120 in Haug, T. *et al.* (ed.) *Harbour porpoises in the North Atlantic.* NAMMCO Scientific Publications, Volume 5, Tromsø.

- 718 Lodi, L.F. et al. (1990) Mass stranding of Peponocephala electra (Cetacea Globicephalinae) on Piracanga Beach, Bahia, Brazil. Scientific Report of Cetacean Research, 1, 79–84.
- 719 Loeb, V. *et al.* (1997) Effects of sea-ice extent and krill or salp dominance in the Antarctic food web. *Nature, London*, 387, 897–900.
- 720 López, A. *et al.* (2003) Fishery by-catches of marine mammals in Galician waters: results from on-board observations and an interview survey of fishermen. *Biological Conservation*, **111**, 25–40.
- 721 López, A. et al. (2004) Distribution patterns of small cetaceans in Galician waters. *Journal of the Marine Biological* Association of the UK, 84, 283–294.
- 722 Lopez, J.C. & Lopez, D. (1985) Killer whales (Orcinus orca) of Patagonia, and their behavior of intentional stranding while hunting nearshore. Journal of Mammalogy, 66, 181– 183.
- 723 Luque, P.L. *et al.* (2006) Opportunistic sightings of killer whales from Scottish pelagic trawlers fishing for mackerel and herring off North Scotland (UK) between 2000 and 2006. *Aquatic Living Resources*, **19**, 403–410.
- 724 Lydekker, R. (1887) The Cetacea of the Suffolk Crag. Quarterly Journal of the Geological Society of London, 43, 7–18.
- 725 Lyrholm, T. & Gyllensten, U. (1998) Global matrilineal population structure in sperm whales as indicated by mitochondrial DNA sequences. *Proceedings of the Royal Society of London Series B*, **265**, 1679–1684.
- 726 Lyrholm, T. *et al.* (1996) Low diversity and biased substitution patterns in the mitochondrial DNA control region of sperm whales: Implications for estimates of time since common ancestry. *Molecular Biology and Evolution*, 13, 1318–1326.
- 727 Lyrholm, T. et al. (1999) Sex-biased dispersal in sperm whales: Contrasting mitochondrial and nuclear genetic structure of global populations. Proceedings of the Royal Society of London Series B, 266, 347–354.
- 728 MacLeod, C.D. (2000) Review of the distribution of *Mesoplodon* species (order Cetacea, family Ziphiidae) in the North Atlantic. *Mammal Review*, **30**, 1–8.
- 729 MacLeod, C.D. (2005) *Niche partitioning, distribution and competition in North Atlantic beaked whales.* PhD thesis, University of Aberdeen.
- 730 MacLeod, C.D. (2006) A review of body length and sexual size dimorphism in the family *Ziphiidae*. *Journal of Cetacean Research and Management*, **7**, 301–308.
- 731 MacLeod, C.D. & Claridge, D.E. (1998) Scarring in a living population of dense-beaked whales (*Mesoplodon densirostris*) off Great Abaco Island, the Bahamas: levels, causes and insights provided on the natural history of the species, p. 215 in Evans, P.G.H. & Parsons, E.C.M. (eds.) *European research on cetaceans 12.* European Cetacean Society.
- 732 MacLeod, C.D. *et al.* (2005) Climate change and the cetacean community of north-west Scotland. *Biological Conservation*, **124**, 477–483.
- 733 Madsen, O. *et al.* (2001) Parallel adaptive radiation in two major clades of placental mammals. *Nature, London,* **409**, 610–614.
- 734 Madsen, P.T. (2002) *Sperm whale sound production*. PhD dissertation, University of Aarhus.
- 735 Madsen, P.T. *et al.* (2004) Echolocation clicks of two freeranging, oceanic delphinids with different food preferences: false killer whales *Pseudorca crassidens* and Risso's dolphins *Grampus griseus*. *Journal of Experimental Biology*, **207**(11), 1811–1823.
- 736 Madsen, P. et al. (2005) Biosonar performance of foraging beaked whales (*Mesoplodon densirostris*). Journal of Experimental Biology, 208(2), 181–194.
- 737 Malik, S. et al. (1999) Assessment of mitochondrial DNA structuring and nursery use in the North Atlantic right whale (Eubalaena glacialis). Canadian Journal of Zoology, 77,

1217-1222.

- 738 Malinga, M. & Kuklik, I. (1996) Food consumption of harbour porpoises (*Phocoena phocoena*) in Polish waters of the Baltic Sea, p. 260 in Evans, P.G.H. (ed.) *European research on cetaceans* – 10. European Cetacean Society.
- Mandfredi, M.T. *et al.* (1992) Parasitological findings in striped dolphins, *Stenella coeruleoalba*, pp. 234–237 in Evans, P.G.H. (ed.) *European research on cetaceans – 6*. European Cetacean Society.
- 740 March, B.G.E. de *et al.* (2002) An overview of genetic relationships of Canadian and adjacent populations of belugas (*Delphinapterus leucas*) with emphasis on Baffin Bay and Canadian eastern arctic populations, pp. 17–38 in Heide-Jørgensen, M.P. & Wing, Ø. (eds.) *Belugas in the North Atlantic and the Russian Arctic.* NAMMCO Scientific Publications, Volume 4, Tromsø.
- 741 Marcovecchio, J.E. *et al.* (1994) Environmental contamination and marine mammals in coastal waters from Argentina: an overview. *Science of the Total Environment*, **154**, 141–151.
- 742 Marcuzzi, G. & Pilleri, G. (1971) On the zoogeography of Cetacea. *Investigations on Cetacea*, **3**, 101–170.
- 743 Marini, L. *et al.* (1996) Aerial behavior in fin whales (*Balaenoptera physalus*) in the Mediterranean Sea. *Marine Mammal Science*, **12**(3), 489–495.
- 744 Marsili, L. et al. (1992) Chlorinated hydrocarbons and heavy metals in tissues of *Stenella coeruleoalba* stranded along the Apulian and Sicilian coasts (summer 1991), pp. 105–107 in Evans, P.G.H. (ed.) *European research on cetaceans – 6*. European Cetacean Society.
- 745 Martin, A.R. (1990) *Whales and dolphins*. Salamander Books, London.
- 746 Martin, A.R. (1996) *The diet of harbour porpoises* (Phocoena phocoena) *in British waters*. IWC document SC/47/SM48.
- 747 Martin, A.R. & Clarke, M.R. (1986) The diet of sperm whales (*Physeter macrocephalus*) captured between Iceland and Greenland. *Journal of the Marine Biological Association of the UK*, **66**, 779–790.
- 748 Martin, A.R. & Rothery, P. (1993) Reproductive parameters of female long-finned pilot whales (*Globicephala melas*) around the Faroe Islands. *Report of the International Whaling Commission, Special Issue,* **14**, 263–304.
- 749 Martin, A.R. & Smith, T.G. (1992) Deep diving in wild, freeranging beluga whales, *Delphinapterus leucas*. *Canadian Bulletin of Fisheries and Aquatic Sciences*, **49**, 462–466.
- 750 Martin, A.R. *et al.* (1984) Migration of humpback whales between the Caribbean and Iceland. *Journal of Mammalogy*, **65**, 330–333.
- 751 Martin, A.R. *et al.* (1987) Aspects of the biology of pilot whale (*Globicephala melaena*) in recent mass strandings on the British coast. *Journal of Zoology*, **211**, 11–23.
- 752 Martin, A.R. *et al.* (1993) Studying the behaviour and movements of high Arctic belugas with satellite telemetry. *Symposia of the Zoological Society of London*, **66**, 195–210.
- 753 Martin, A.R. et al. (1994) Diving behaviour of narwhals (Monodon monoceros) on their summer grounds. Canadian Journal of Zoology, 72, 118–125.
- 754 Martin, A.R. *et al.* (1998) Dive form and function in belugas (*Delphinapterus leucas*) of the Canadian high Arctic. *Polar Biology*, **20**, 218–228.
- 755 Martin, T. (1996) *Beluga whales*. Colin Baxter Photography, Grantown-on-Spey.
- 756 Martín, V. et al. (1990) Records of Gervais' beaked whale Mesoplodon europaeus on the Canary Islands, p. 95 in Evans, P.G.H. et al. (eds.) European research on cetaceans – 4. European Cetacean Society.
- 757 Martín, V. et al. (2004) Mass stranding of beaked whales in the Canary Islands, p. 78 in Evans, P.G.H. & Miller, L.A. (eds.) Workshop on active sonar and cetaceans, Gran Canaria. European Cetacean Society.

- 758 Martinez, I. & Pastene, L.A. (1999) RAPD-typing of Central and Eastern North Atlantic and Western North Pacific minke whales, *Balaenoptera acutorostrata*. *ICES Journal of Marine Science*, **56**, 640–651.
- 759 Martins, H.R. *et al.* (1985) A pygmy sperm whale, *Kogia breviceps* (Blainville, 1838) (Cetacea: Odontoceti) stranded on Faial Island, Azores, with notes on cephalopod beaks in stomach. Universidade dos Açores, Ponta Delgada. *Ciencias Biológicas*, 6, 63–70.
- 760 Mate, B.R. & Stafford, M. (1994) Movements and dive behavior of a satellite-monitored Atlantic white-sided dolphin (*Lagenorhynchus acutus*) in the Gulf of Maine. *Marine Mammal Science*, **10**, 116–121.
- 761 Mate, B.R. et al. (2005) Movements and dive habits of a satellite-monitored longfinned pilot whale (*Globicephala* melas) in the northwest Atlantic. Marine Mammal Science, 21(1), 136–144.
- 762 Maul, G.E. & Sergeant, D.E. (1977) New cetacean records from Madeira. *Bocagiana*, 43, 1–8.
- 763 May-Collado, L. & Agnarsson, I. (2006) Cytochrome b and Bayesian inference of whale phylogeny. *Molecular Phylogenetics and Evolution*, **38**, 344–354.
- 764 Mayo, C.A. & Marx, M.K. (1990) Surface foraging behavior of the North Atlantic right whale and associated plankton characteristics. *Canadian Journal of Zoology*, 68, 2214–2220.
- 765 McAlpine, D.F. (2002) Pygmy and dwarf sperm whales (*Kogia breviceps* and *Kogia sima*), pp. 1007–1009 in Perrin, W.F. et al. (eds.) Encyclopedia of marine mammals. Academic Press, San Diego, CA.
- 766 McAlpine, D.F. et al. (1997) New records for the pygmy sperm whale, *Kogia breviceps* (Physeteridae) from Atlantic Canada with notes on diet and parasites. *Marine Mammal Science*, **13**(4), 701–704.
- 767 McBrearty, D.A. *et al.* (1986) Observations on small cetaceans in the north-east Atlantic Ocean and the Mediterranean Sea: 1978–1982, pp. 225–249 in Bryden, M.M. & Harrison, R. (eds.) *Research on dolphins*. Clarendon Press, Oxford,.
- 768 McCann, C. (1964) The supposed occurrence of True's beaked whale (*Mesoplodon mirus*) on the Scottish coast – a correction. *Scottish Naturalist*, **71**, 78–80.
- 769 McCann, C. & Talbot, F.H. (1963) The occurrence of True's beaked whale (*Mesoplodon mirus* True) in South African waters, with a key to South African species of the genus. *Proceedings of the Linnaean Society of London*, **175**, 137–144.
- 770 McKenzie, C. et al. (1998) Organochlorine contaminants in
 13 marine mammal species stranded on the coast of
 Scotland, 1990–96. SOAEFD Scottish Fisheries Working Paper,
 Marine Laboratory, Aberdeen.
- 771 McKenzie, C. *et al.* (1998) Concentrations and patterns of organic contaminants in Atlantic white-sided dolphins *(Lagenorhynchus acutus)* from Irish and Scottish coastal waters. *Environmental Pollution*, **98**, 15–27.
- 772 McSweeney, D. *et al.* (2007) Site fidelity, associations, and movements of Cuvier's (*Ziphius cavirostris*) and Blainville's (*Mesoplodon densirostris*) beaked whales off the island of Hawai'i. *Marine Mammal Science*. In press.
- 773 Mead, J.G. (1975) Anatomy of the external nasal passages and facial complex of the *Delphinidae*. *Smithsonian Contributions, Zoology*, 207, 1–72.
- 774 Mead, J.G. (1984) Survey of reproductive data for the beaked whales (Ziphiidae), pp. 91–96 in Perrin, W.F. *et al.* (eds.) *Reproduction in whales, dolphins and porpoises. Report of the International Whaling Commission, Special Issue,* **6**.
- 775 Mead, J.G. (1989) Beaked whales of the genus *Mesoplodon*, pp. 349–430 in Ridgway, S.H. & Harrison, R. (eds.) *Handbook of marine mammals. Vol. 4: River dolphins and the larger toothed whales.* Academic Press, London.
- 776 Mead, J.G. (1989) Bottlenose whales Hyperoodon ampullatus (Forster, 1770) and Hyperoodon planifrons Flower, 1882, pp.

321–348 in Ridgway, S.H. & Harrison, R. (eds.) *Handbook of marine mammals. Vol. 4: River dolphins and the larger toothed whales.* Academic Press, London.

- 777 Mead, J.G. & Mitchell, E.D. (1984) Atlantic gray whales,
 pp. 33–53 in Jones, M.L. *et al.* (eds.) *The gray whale* Eschrichtius robustus. Academic Press, Orlando, FL.
- 778 Meador, J.P. *et al.* (1993) Toxic metals in pilot whales (*Globicephala melaena*) from strandings in 1986 and 1990 on Cape Cod, Massachusetts. *Canadian Journal of Fisheries and Aquatic Science*, **50**, 2698–2706.
- 779 Messenger, S.L. & McGuire, J.A. (1998) Morphology, molecules, and the phylogenetics of cetaceans. *Systematic Biology*, **47**, 90–124.
- 780 Meynier, L. (2004) Food and feeding ecology of the common dolphin, Delphinus delphis, in the Bay of Biscay: intraspecific dietary variation and food transfer modelling. MSc thesis, University of Aberdeen.
- 781 Michaud, R. & Béland, P. (2001) Looking for trends in the endangered St. Lawrence beluga population. A critique of Kingsley, M.C.S. 1998. *Marine Mammal Science*, 17, 206–212.
- 782 Mignucci-Giannoui, A.A. (1996) Marine mammal strandings in Puerto Rico and the United States and British Virgin Islands. PhD thesis, University of Puerto Rico.
- 783 Mikkelsen, A.M.H. & Lund, A. (1994) Intraspecific variation in the dolphins *Lagenorhynchus albirostris* and *L. acutus* (Mammalia: Cetacea) in metrical and non-metrical skull characters, with remarks on occurrence. *Journal of Zoology*, 234, 289–299.
- 784 Mikkelsen, A.M.H. & M. Sheldrick (1992) The first recorded stranding of a melon-headed whale (*Peponocephala electra*) on the European coast. *Journal of Zoology*, **227**, 326– 329.
- 785 Milinkovitch, M.C. *et al.* (1993) Revised phylogeny of whales suggested by mitochondrial ribosomal DNA sequences. *Nature, London*, **361**, 346–348.
- 786 Miller, L. et al. (1995) The click-sounds of narwhals (Monodon monoceros) in Inglefield Bay, North-west Greenland. Marine Mammal Science, 11(4), 491–502.
- 787 Minasian, S.M. et al. (1984) The world's whales; the complete illustrated guide. Smithsonian Books, Washington, DC.
- 788 Mirimin, L. (2007) Molecular genetics of three dolphin species occurring in the eastern North Atlantic. PhD thesis, University College Cork.
- 789 Mirimin, L. et al. (2007) Stock structure in the common dolphin Delphinus delphis in the Northeast Atlantic: analysis of genetic material. NECESSITY Contract 501605 Periodic Activity Report No 2 – Annex 8.1.a.
- 790 Mitchell, E. (1970) Pigmentation pattern evolution in delphinid cetaceans: an essay in adaptive coloration. *Canadian Journal of Zoology*, **48**, 717–740.
- 791 Mitchell, E.D. (1974) Present status of Northwest Atlantic fin and other whale stocks, pp. 108–169 in Schevill, W.E. (ed.) *The whale problem*. Harvard University Press, Cambridge, MA.
- 792 Mitchell, E.D. (1975) *Porpoise, dolphin and small whale fisheries* of the world, pp. 1–29 Monograph 3, IUCN, Gland.
- 793 Mitchell, E. (1977) Evidence that the northern bottlenose whale is depleted. *Reports of the International Whaling Commission*, **27**, 195–203.
- 794 Mitchell, E.D. (1986) Finner whales, pp. 36–45 in Haley, D. (ed.) Marine mammals of the eastern North Pacific and Arctic waters. Pacific Search Press, Seattle, WA.
- 795 Mitson, R.B. (1990) Very-high-frequency acoustic emissions from the white-beaked dolphin (*Lagenorhynchus albirostris*), pp. 283–294 in Thomas, J.A & Kastelein, R.A. (eds.) Sensory abilities of cetaceans. Laboratory and field evidence. Plenum Press, New York.
- 796 Mitson, R.B. & Morris, R.J. (1988) Evidence of high frequency acoustic emissions from the white-beaked dolphin (*Lagenorhynchus albirostris*). Journal of the Acoustical

Society of America, **83**, 825–826.

- 797 Miyazaki, N. (1980) Catch records of cetaceans off the coast of the Kii Peninsula. *Memoirs of the Natural Science Museum*, 12, 69–82.
- 798 Miyazaki, N. (1983) Catch statistics of small cetaceans taken in Japanese waters. *Report of the International Whaling Commission*, **33**, 621–631.
- 799 Miyazaki, N. & Nishiwaki, M. (1978) School structure of the striped dolphin of the Pacific coast of Japan. *Scientific Reports of the Whales Research Institute*, **30**, 65–115.
- 800 Miyazaki, N. & Shikano, C. (1997) Preliminary study on comparative skull morphology and vertebral formula among the six species of the genus *Lagenorhynchus* (Cetacea: Delphinidae). *Mammalia*, **61**, 573–587.
- 801 Miyazaki, N. & Wada, S. (1978) Observations on cetacea during whale marking cruise in the western tropical Pacific, 1976. Scientific Reports of the Whales Research Institute, **30**, 179– 195.
- 802 Miyazaki, N. et al (1998) Biological analysis of a mass stranding of melon-headed whales (*Peponocephala electra*) at Aoshima, Japan. Bulletin of the National Science Museum, Tokyo, Series A, 24, 31–60.
- 803 Møhl, B. & Andersen, S.H. (1973) Echolocation: high frequency component in the click of the harbour porpoise (*Phocoena phocoena* L.). *Journal of the Acoustical Society of America*, 54, 1368–1372.
- 804 Møhl, B.M. et al. (2000) Sperm whale clicks: directionality and source level revisited. *Journal of the Acoustical Society of America*, 107, 638–648.
- 805 Møhl Hansen, U. (1954) Investigations on reproduction and growth of the porpoise (*Phocoena phocoena*) in the Baltic. *Vidensjabelige Meddelelser fra Dansk Naturhistirisk Forening*, **116**, 369–396.
- 806 Montero, R. & Martin, V. (1992) First account on the biology of Cuvier's whales, *Ziphius cavirostris*, in the Canary Islands, pp. 97–99 in Evans, P.G.H. (ed. *European research on cetaceans* – 6. European Cetacean Society.
- 807 Moore, J.C. (1966) Diagnoses and distributions of of beaked whales of the genus *Mesoplodon* known from North American waters, pp. 32–61 in Norris, K.S. (ed.) *Whales, dolphins, and porpoises*. University of California Press, Berkeley, CA.
- 808 Moore, M.J. et al. (2007) Right whale mortality: a message from the dead to the living, pp. 358–379 in Kraus, S.D. & Rolland, R.M. (eds.) the urban whale: North Atlantic right whales at the crossroads. Harvard University Press, Cambridge, MA.
- 809 Moore, S.E. & Ridgway, S.H. (1995) Whistles produced by common dolphins from Southern California Bight. *Aquatic Mammals*, **21**, 51–63.
- 810 Moore, S.E. *et al.* (1988) Analysis of calls of killer whales, *Orcinus orca*, from Iceland and Norway. *Rit Fiskideildar*, 11, 225–250.
- 811 Morimitsu, T. *et al.* (1986) Parasitogenic octavius neuropathy as a cause of mass stranding of Odontoceti. *Journal of Parasitology*, **72**, 469–472.
- 812 Morimitsu, T. *et al.* (1987) Mass stranding of odontoceti caused by parasitogenic eighth cranial neuropathy. *Journal* of Wildlife Diseases, 23, 586–590.
- 813 Morizur, Y. *et al.* (1999) Incidental catches of marinemammals in pelagic trawl fisheries of the northeast Atlantic. *Fisheries Research*, **41**, 297–307.
- 814 Mörzer Bruyns, W.F.J. (1971) Field guide of whales and dolphins. Mees, Amsterdam.
- 815 Moulins, A. *et al.* (2007) Aspects of the distribution of Cuvier's beaked whale (*Ziphius cavirostris*) in relation to topographic features in the Pelagos Sanctuary (northwestern Mediterranean Sea). *Journal of the Marine Biological Association of the UK*, **87**, 177–186.
- 816 Muir, A.I. et al. (2000) Trends in cetacean strandings on the

British coastline 1994–1999. Report to DETR. Natural History Museum, London.

- 817 Muir, D.C.G. *et al.* (1988) Organochlorine chemical and heavy metal contaminants in white-beaked dolphins (*Lagenorhynchus albirostris*) and pilot whales (*Globicephala melaena*) from the coast of Newfoundland, Canada. Archives of Environmental Contamination and Toxicology. **17**, 613–629.
- 818 Mullin, K.D. et al. (1991) Cetaceans on the upper continental slope in the north-central Gulf of Mexico. OCS Study MMS 91-0027. Report from U.S. National Marine Fisheries Service Pascagoula, MS, for U.S. Minerals Management Service, New Orleans, LA.
- 819 Murphy, S. (2004) *The biology and ecology of the common dolphin* Delphinus delphis *in the North-east Atlantic.* PhD thesis, University College Cork.
- 820 Murphy, S. (2006) Species identification, sexual dimorphism and geographical cranial variation of common dolphins (*Delphinus*) in the eastern North Atlantic. *Marine Mammal Science*, 22(3) 573–599.
- 821 Murphy, S. & Rogan, E. (2006) External morphology of the short-beaked common dolphin *Delphinus delphis*: growth, allometric relationships and sexual dimorphism. *Acta Zoologica*, 87, 315–329.
- 822 Murphy, S. *et al.* (2005) Evidence of a violent interaction between *Delphinus delphis* L. and *Tursiops truncatus* (Montagu). *Irish Naturalists' Journal*, **28**, 42–43.
- 823 Murphy, S. *et al.* (2005) Mating strategy in the male common dolphin *Delphinus delphis*: what gonadal analysis tells us. *Journal of Mammalogy*, **86**, 1247–1258.
- 824 Murphy, S. et al. (2006) Taxonomic status and geographical cranial variation of common dolphins (*Delphinus*) in the eastern North Atlantic. *Marine Mammal Science*, 22, 573–599.
- 825 Murray, S.O. *et al.* (1998) Characterizing the graded structure of false killer whale (*Pseudorca crassidens*) vocalizations. *Journal of the Acoustical Society of America*, 104(3), 1679–1688.
- 826 Murray, T. & Murphy, S. (2003) Common dolphin *Delphinus delphis* L. strandings on the Mullet Peninsula. *Irish Naturalists' Journal*, 27, 240–241.
- 827 Nachtigall, P.E. et al. (eds.) (1995) Harbour porpoises, laboratory studies to reduce bycatch. De Spil Publishers, Woerden, Netherlands.
- 828 Nagorsen, D. (1985) *Kogia simus. Mammalian Species*, **239**, 1– 6.
- 829 NAMMCO (1993) NAMMCO Scientific Committee. Report from the working group of bottlenose and killer whales. NAMMCO, Copenhagen.
- 830 NAMMCO (2000) Report of the NAMMCO Scientific Committee working group on the population status of beluga and narwhal in the North Atlantic, pp. 153–188 in 1999 Annual Report of the North Atlantic Marine Mammal Commission. Tromsø, Norway.
- 831 Natoli, A. *et al.* (2003) Patterns of population subdivision and genetic variability of common bottlenose dolphins (*Tursiops truncatus*) and common dolphins (*Delphinus delphis*) in the Black Sea, Mediterranean Sea and eastern North Atlantic. In *Report of the International Whaling Commission SC*/55/SM11.
- 832 Natoli, A. et al. (2005) Habitat structure and the dispersal of male and female bottlenose dolphins (*Tursiops truncatus*). Proceedings of the Royal Society of London Series B, 272, 1217– 1226.
- 833 Natoli, A. *et al.* (2006) Phylogeography and alpha taxonomy of the common dolphin (*Delphinus* sp.). *Journal of Evolutionary Biology*, **19**, 943–954.
- 834 Natural History Museum, London. Unpublished data
- 835 Nawojchik, R. *et al.* (2003) Movements and dive behavior of two stranded, rehabilitated long-finned pilot whales (*Globicephala melas*) in the Northwest Atlantic. *Marine Mammal Science*, **19**(1), 232–239.

- 836 Nemoto, T. (1959) Food of baleen whales with reference to whale movements. *Scientific Reports of the Whales Research Institute*, 14, 149–290.
- 837 Nemoto, T. (1962) Food of baleen whales collected in recent Japanese Antarctic whaling expeditions. *Scientific Reports of the Whales Research Institute*, **16**, 89–103.
- 838 Nemoto, T. (1964) School of baleen whales in the feeding areas. *Sceintific Reports of the Whales Research Institute*, **18**, 89– 110.
- 839 Nemoto, T. (1970) Feeding pattern of baleen whales in the ocean, pp. 241–252 in Steele, J.H. (ed.) *Marine food chains*. Oliver & Boyd, Edinburgh.
- 840 Nemoto, T. & Kawamura, A. (1977) Characteristics of food habits and distribution of baleen whales with special reference to the abundance of North Pacific sei and Bryde's whales. *Report of the International Whaling Commission, Special Issue*, 1, 80–87.
- 841 NERC (1983) Contaminants in marine top predators. NERC Publication Series C, 23, 1–30.
- 842 Neumann, D.R. et al. (2002) Photo-identification of shortbeaked common dolphins (*Delphinus delphis*) in north-east New Zealand: a photo-catalogue of recognisable individuals. *New Zealand Journal of Marine and Freshwater Research*, 36, 593–604.
- 843 Neumann, D.R. *et al.* (2002) Identifying sexually mature, male short-beaked common dolphins (*Delphinus delphis*) at sea, based on the presence of a postanal hump. *Aquatic Mammals*, **28**, 181–187.
- 844 Neve, P.B. (2000) The diet of the minke whale in Greenland – a short review, pp. 92–96 in Víkingsson, G.A. & Kapel, F.O. (eds.) *Minke, harp and hooded seals: major predators in the North Atlantic ecosystem*. Scientific Publications Volume 2, NAMMCO, Tromsø.
- 845 Nielsen, J.B. *et al.* (2000) Toxic metals and selenium in blood from pilot whales (*Globicephala melas*) and sperm whales (*Physeter catodon*). *Marine Pollution Bulletin*, **40**(4), 348–351.
- 846 Nishiwaki, M. (1963) Taxonomical consideration on genera of *Delphinidae*. Scientific Report of the Whales Research Institute, 17, 93–103.
- 847 Nishiwaki, M. (1964) Revision of 'Taxonomical consideration on genera of *Delphinidae'*. *Scientific Reports of the Whales Research Institute*, **18**, 171–172.
- 848 Nishiwaki, M. (1972) General biology, pp. 3–204 in Ridgway, S.H. (ed.) *Mammals of the sea. Biology and medicine*. C.C. Thomas, Springfield, IL.
- 849 Nishiwaki, M. & Norris, K.S. (1966) A new genus, Peponocephala, for the odontocete cetacean species Electra electra. Scientific ReportS of the Whales Research Institute, 20, 95– 100.
- 850 Nishiwaki, N. & Oguro, N. (1972) Catch of Cuvier's beaked whales off Japan in recent years. *Scientific Reports of the Whales Research Institute*, **24**, 35–41.
- 851 Nishiwaki, M. & Tobayama, T. (1982) Morphological study on the hybrid between *Tursiops* and *Pseudorca*. *Scientific Reports of the Whales Research Institute*, **34**, 109–121.
- 852 Nordøy, E.S. et al. (1995) Food requirements of Northeast Atlantic minke whales, pp. 307–317 in Blix, A.S. et al. (eds.) Whales, seals, fish and man. Elsevier, Amsterdam.
- 853 Nores, C. & Pérez, M.C. (1982) Primera cita de un cachalote pigmeo, *Kogia breviceps* (Blainville, 1838) (Mammalia, Cetacea) para las costas peninsulariEs españolas. *Boletin de Ciencias del Real Istituto de Estudios Asturianos*, **29** (in Spanish).
- 854 Nores, C. & Pérez, C. (1988) Overlapping range between *Globicephala macrorhynchus* and *Globicephala melaena* in the northeastern Atlantic. *Mammalia*, **52**, 51–55.
- 855 Northridge, S.P. (1988) Marine mammals and fisheries. Unpublished report to Wildlife Link. International Institute for Environment and Development & Marine Resources Assessment Group, Centre for Environmental Technology,

Imperial College of Science & Technology, London.

- 856 Northridge, S.P. (1991) An updated world review of interactions between marine mammals and fisheries. FAO Fisheries Technical Paper 251, Suppl. 1, pp.1–58.
- 857 Northridge, S.P. *et al.* (1995) Distribution and relative abundance of harbour porpoises (*Phocoena phocoena L.*), white-beaked dolphins (*Lagenorhynchus albirostris* Gray), and minke whales (*Balaenoptera acutorostrata* Lacepède) around the British Isles. *ICES Journal of Marine Science*, **52**, 55–66.
- 858 Northridge, S. et al. (1997) White-beaked Lagenorhynchus albirostris and Atlantic white-sided dolphin L. acutus distributions in Northwest European and US North Atlantic waters. Report of the International Whaling Commission, **47**, 707–805.
- 859 Northridge, S. *et al.* (2006) *Final PETRACET report to the European commission.* Project EC/FISH/2003/09, 1735R07D, June 2006.
- 860 Notarbartolo di Sciara, G. (1987) Killer whale in the Mediterranean Sea. *Marine Mammal Science*, **3**(4), 356–360.
- 861 Notarbartolo di Sciara, G. *et al.* (1996) Reactions of fin whales to approaching vessels assessed by means of a laser rangefinder, pp. 38–42 in Evans, P.G.H. (ed.) *European research on cetaceans – 10.* European Cetacean Society.
- 862 Notarbartolo di Sciara, G. et al. (1997) Birth at sea of a false killer whale, *Pseudorca crassidens*. Marine Mammal Science, 13(3), 508–511.
- 863 Notarbartolo di Sciara, G. et al. (2003) The fin whale, Balaenoptera physalus (L. 1758), in the Mediterranean Sea. Mammal Review, 33(2), 105–150.
- 864 Ó Cadhla, O. et al. (2003) Cetaceans and seabirds of Ireland's Atlantic margin. Volume II – Cetacean distribution and abundance. Report on research conducted under the 1997 Irish Petroleum Infrastructure Programme: Rockall Studies Group projects 98/6, 99/38 and 00/13.
- 865 O'Corry-Crowe, G.M. (2002) Beluga whale *Delphinapterus leucas*, pp. 94–99 in Perrin, W.F. *et al.* (eds.) *Encyclopaedia of marine mammals*. Academic Press, San Diego, CA.
- 866 O'Corry-Crowe, G.M. *et al.* (1997) Phylogeography, population structure and dispersal patterns of the beluga whale *Delphinapterus leucas* in the western Nearctic revealed by mitochondrial DNA. *Molecular Ecology*, **6**, 955–970.
- 867 O'Riordan C.E. & Bruton, T.E. (1986) Notes on the crania of Euphrosyne dolphin *Stenella coeruleoalba* (Meyen) in the collection of the National Museum of Ireland. *Irish Naturalists' Journal*, **22**, 162–163.
- 868 O'Shea, T.J. *et al.* (1980) Organochlorine pollutants in small cetaceans from the Pacific and South Atlantic oceans, Nov 1968 – June 1976. *Pesticides Monitoring Journal*, **14**, 35–46.
- 869 O'Shea, T.J. et al. (1991) Nasitrema sp.-associated encephalitis in striped dolphin (Stenella coeruleoalba) stranded in the Gulf of Mexico. Journal of Wildlife Diseases, 27, 706–709.
- 870 Odell, D.K. (1987) The mystery of marine mammal strandings. *Cetus*, **7**, 2–6.
- 871 Odell, D.K. & McClune, K.M. (1999) False killer whale *Pseudorca crassidens* (Owen, 1846), pp. 213–243 in Ridgway, S.H. & Harrison, R.J. (eds.) *Handbook of marine mammals*, *Vol. 6, The second book of dolphins.* Academic Press, London.
- 872 Ohlin, A. (1893) Some remarks on the bottlenose-whale (*Hyperoodon*). *Lunds Universitets Arsskrift*, **29**, 1–13.
- 873 Ohsumi, S. (1979) Interspecies relationships among some biological parameters in cetaceans and estimation of natural mortality coefficient of the southern hemisphere minke whale. *Report of the International Whaling Commission*, 29, 397–406.
- 874 Ohsumi, S. *et al.* (1970) Stock of the Antarctica minke whale. *Scientific Reports of the Whales Research Institute*, **22**, 75–125.
- 875 Øien, N. (1988) The distribution of killer whales (Orcinus

orca) in the North Atlantic based on Norwegian catches, 1938–1981, and incidental sightings, 1967–1987. *Rit Fiskideildar*, **11**, 65–78.

- 876 Øien, N. (1996) Lagenorhynchus species in Norwegian waters as revealed from incidental observations and recent sighting surveys. International Whaling Commission, SC/48/SM 15, 1–7, figs 1–8.
- 877 Olesiuk, P.F. et al. (1990) Life history and population dynamics of resident killer whales (Orcinus orca) in the coastal waters of British Columbia and Washington State. Report of the International Whaling Commission, Special Issue, 12, 209–243.
- 878 Olsen, E. & Holst, J.C. (2001) A note on common minke whale (*Balaenoptera acutorostrata*) diets in the Norwegian Sea and the North Sea. *Journal of Cetacean Research and Management*, 3(2), 179–183.
- 879 Omura H. (1975) Osteological study of the minke whale from the Antarctic. *Scientific Reports of the Whales Research Institute*, 27, 1–36.
- 880 Omura, H., et al. (1955) Beaked whale Berardius bairdi of Japan with notes on Ziphius cavirostris. Scientific Reports of the Whales Research Institute, 10, 89–132.
- 881 Omura, H. et al. (1969) Black right whales in the North Pacific. Scientific Reports of the Whales Research Institute, 21, 1– 78.
- 882 Omura, H. *et al.* (1984) A pygmy sperm whale accidentally taken by drift net in the North Pacific. *Scientific Reports of the Whales Research Institute*, **35**, 183–193.
- 883 Oort, E.D. van (1926) Over eenige aan de kust van Nederland waargenomen cetaceeën-soorten. Zoologische Mededeelingen Leiden, 9, 211-214, pl. II (in Dutch).
- 884 Osborne, R.W. (1986) A behavioral budget of Puget Sound killer whales, in Kirkevold, B.C. & Lockard, J.S. (eds.) *Behavioral biology of killer whales*, pp. 211–249. A.R. Liss, New York.
- 885 Osterhaus, A.D.M.E. et al. (1993) Isolation of a virus with rhabdovirus morphology from a white-beaked dolphin (Lagenorhynchus albirostris). Archives of Virology, 133, 189–193.
- 885aOttensmeier, C.A. & Whitehead, H. (2003) Behavioural evidence for social units in long-finned pilot whales. *Canadian Journal of Zoology*, **81**(8), 1327–1338.
- 886 Otterlind, G. (1976) The harbour porpoise (*Phocoena phocoena*) endangered in Swedish waters. *International Council for the Exploration of the Sea, Doc.C.M.* 1976/N, 16, 1–7.
- 887 Overholtz, W.J. & Waring, G.T. (1991) Diet composition of pilot whales *Globicephala* sp. and common dolphins *Delphinus delphis* in the mid-Atlantic bight during spring 1989. *Fisheries Bulletin*, **89**, 723–728.
- 888 Owen, R. (1846) A history of British fossil mammals and birds. London.
- 889 Paggi, L. et al. (1998) A new species of Anisakis Dujardin, 1845 (Nematoda, Anisakidae) from beaked whales (Ziphiidae): allozyme and morphological evidence. Systematic Parasitology, 40, 161–174.
- 890 Palacios, D.M. & Mate, B.R. (1996) Attack by false killer whales (*Pseudorca crassidens*) on sperm whales (*Physeter macrocephalus*) in the Galapagos. *Marine Mammal Science*, **12**, 582–587.
- 891 Palsbøll, P.J. (1990) Preliminary results of RFLP analysis of mtDNA in minke whales from the Davis Strait, northeast and central Atlantic. *Report of the International Whaling Commission* SC/42/NHMi35.
- 892 Palsbøll, P. et al. (1997) Distributionn of mt DNA haplotypes in narwhals, Monodon monoceros. Heredity, 78, 284–292.
- 893 Palsbøll, P.J. et al. (2002) Analysis of mitochondrial control region nucleotide sequences from Baffin Bay belugas (*Delphinapterus leucas*) with emphasis on Baffin Bay and Canadian eastern Arctic populations, pp. 39–50 in Heide-Jørgensen, M.P. & Wing, Ø. (eds.) Belugas in the North

Atlantic and the Russian Arctic. NAMMCO Scientific Publications, Volume 4, Tromsø.

- 894 Palsbøll, P.J. *et al.* (2004) Discerning between recurrent gene flow and recent divergence under a finite-site mutation model applied to North Atlantic and Mediterranean Sea fin whale (*Balaenoptera physalus*) populations. *Evolution*, **58**(3), 670–675.
- 895 Panigada, S. et al. (1999) How deep can baleen whales dive? Marine Ecology Progress Series, 187, 309–311.
- 896 Panigada, S. *et al.* (2006) Mediterranean fin whales at risk from fatal ship strikes. *Marine Pollution Bulletin*, **52**, 1287– 1298.
- 897 Papastavrou, V. et al. (1989) Diving behaviour of the sperm whale, *Physeter macrocephalus*, off the Galapagos Islands. *Canadian Journal of Zoology*, **67**, 839–846.
- 898 Parks, S.E. & Clark, C.W. (2007) Acoustic communication: social sounds and the potential impacts of noise, pp. 310– 332 in Kraus, S.D. & Rolland, R.M. (eds.) (2007) *The urban whale: North Atlantic right whales at the crossroads*. Harvard University Press, Cambridge, MA.
- 899 Parks, S.E. & Tyack, P.L. (2005) Sound production by North Atlantic right whales (*Eubalaena glacialis*) in surface active groups. *Journal of the Acoustical Society of America*, **117**(5), 3297–3306.
- 900 Parks, S.E. *et al.* (2005) The gunshot sound produced by male North Atlantic right whales (*Eubalaena glacialis*) and its potential function in reproductive advertisement. *Marine Mammal Science*, **21**(3), 458–475.
- 901 Parsons, K.M. *et al.* (2002) Mitochondrial genetic diversity and population structuring of UK bottlenose dolphins (*Tursiops truncatus*): is the NE Scotland population demographically and geographically isolated? *Biological Conservation*, **108**, 175–182.
- 902 Pascoe, P.L. (1986) Size data and stomach contents of common dolphins, *Delphinus delphis*, near Plymouth. *Journal of the Marine Biological Association, of the UK*, **66**, 319–322.
- 903 Pastor, X. & Simmonds, M. (1992) *The Mediterranean striped dolphin die-off.* Proceedings of the Mediterranean striped dolphin mortality, international workshop, Palma de Mallorca, 4–5 November 1991. Greenpeace.
- 904 Patterson, I.A.P. *et al.* (1998) Evidence for infanticide in bottlenose dolphins: An explanation for violent interactions with harbour porpoises? *Proceedings of the Royal Society of London Series B*, **265**, 1167–1170.
- 905 Pauly, D et al. (1998) Fishing down marine food webs. Science, 279, 860.
- 906 Payne, R. & McVay, S. (1971) Songs of humpback whales. *Science*, **173**, 585–597.
- 907 Payne, R. & Payne, K. (1972) Underwater sounds of southern right whales. *Zoologica*, **56**, 159–165.
- 908 Payne, R. et al. (1983) External features in southern right whales (*Eubalaena australis*) and their use in identifying individuals, pp. 371–445 in Payne, R. (ed.) *Communication* and behavior of whales. Westview Press, Boulder, CO.
- 909 Peacock, A.D. *et al.* (1936) The false killer whales stranded in the Tay Estuary. *The Scottish Naturalist*, **220**, 93–104.
- 910 Perrin, W.F. (1975) Variation of spotted and spinner porpoise (genus *Stenella*) in the eastern Pacific and Hawaii. *Bulletin of the Scripps Institute of Oceanography*, **21**, 1–206.
- 911 Perrin, W.F. (1976) First record of the melon-headed whale, *Peponocephala electra* in the eastern Pacific, with a summary of world distribution. *Fisheries Bulletin, U.S.*, **74**, 457–458.
- 912 Perrin, W.F. (1994) Report of the workshop on mortality of cetaceans in passive fishing nets and traps. *Report of the International Whaling Commission, Special Issue*, **15**, 6–71.
- 913 Perrin, W.F. (2003) Common dolphins, pp. 245–248 in Perrin, W.F. *et al.* (eds.) *Encyclopedia of marine mammals.* Academic Press, London.
- 914 Perrin, W.F. & Brownell, R.L. (2002) Minke whales Balaenoptera acutorostrrata and B. bonaerensis, pp. 750–754 in

Perrin, W.F. *et al.* (eds.) *Encyclopedia of marine mammals*. Academic Press, London.

- 915 Perrin, W.F. & Reilly, S.B. (1984) Reproductive parameters of dolphins and small whales of the family Delphinidae. *Report of the International Whaling Commission, Special Issue*, 6, 97–133.
- 916 Perrin, W.F. et al. (1973) Rediscovery of Fraser's dolphin Lagenodelphis hosei. Nature, London, **241**, 345–350.
- 917 Perrin, W.F. *et al.* (1987) Revision of the spotted dolphins, *Stenella* spp. *Marine Mammal Science*, **3**, 99–170.
- 918 Perrin, W.F. et al. (1994) Fraser's dolphin Lagenodelphis hosei Fraser, 1956, pp. 225–240 in Ridgway, S.H. & Harrison, R. (eds.) Handbook of marine mammals. Academic Press, London.
- 919 Perrin, W.F. et al. (1994) Gillnets and cetaceans. Report of the International Whaling Commission, Special Issue, **15**.
- 920 Perrin, W.F. et al. (1994) Striped dolphin Stenella coeruleoalba (Meyen, 1933), pp. 129–159 in Ridgway, S.H. & Harrison, R. (eds.) Handbook of marine mammals, Vol. 5. Academic Press, London.
- 921 Perrin, W.F. *et al.* (1995) An anomalously pigmented form of the short-beaked common dolphin (*Delphinus delphis*) from the Southwestern Pacific, Eastern Pacific, and the Eastern Atlantic. *Marine Mammal Science*, **11**, 241–247.
- 922 Perrin, W.F. et al. (eds.) (2002) Encyclopaedia of marine mammals. Academic Press, San Diego, CA.
- 923 Perryman, W.L. (2002) Melon-headed whale *Peponocephala* electra, pp. 733–735 in Perrin, W.F. et al. (eds.) *Encyclopaedia* of marine mammals. Academic Press, San Diego, CA.
- 924 Perryman, W.L. & Foster, T.C. (1980) Preliminary report on predation by small whales, mainly the false killer whale (Pseudorca crassidens) on dolphin (Stenella spp. and Delphinus delphis) in the eastern tropical Pacific. Southwest Fisheries Center, La Jolla, CA LJ-80-05.
- 925 Perryman, W.L. *et al.* (1994) Melon-headed whale *Peponocephala electra* Gray, 1846, pp. 363–386 in Ridgway, S.H. & Harrison, R. (eds.) *Handbook of marine mammals, Vol.* 5. Academic Press, London.
- 926 Petersen, A. Personal communication.
- 927 Pierce, G.J. *et al.* (2004) Diet of minke whales *Balaenoptera acutorostrata* in Scottish (UK) waters with notes on strandings of this species in Scotland 1992–2002. *Journal of the Marine Biological Association of the UK*, **84**, 1241–1244.
- 928 Pierce, G.J. *et al.* (in press). Bioaccumulation of persistent organic pollutants in female common dolphins (*Delphinus delphis*) and harbour porpoises (*Phocoena phocoena*) from western European seas: consequences for reproduction, geographical trends and effects of age, maturation and diet. *Environmental Pollution*.
- 929 Pierpoint, C. Personal communication.
- 930 Pierrepont, J.F. de et al. (2005) Stomach contents of English Channel cetaceans stranded on the coast of Normandy. Journal of the Marine Biological Association of the UK, 85(6), 1539–1546.
- 931 Pijlen, I.A. van *et al.*(1991) Multilocus DNA fingerprinting applied to population studies of the minke whale, *Balaenoptera acutorostrata. Report of the International Whaling Commission, Special Issue*, **13**, 245–253.
- 932 Pijlen, I.A. van *et al.* (1995) Patterns of genetic variability at individual minisatellite loci in minke whale *Balaenoptera acutorostrata* populations from three different oceans. *Molecular Biology and Evolution*, **12**, 459–472.
- 933 Pike, G.C. & MacAskie, A. (1969) Marine mammals of British Columbia. *Fisheries Research Board of Canada Bulletin*, 171, 1–54.
- 934 Pilleri, G. & Gihr, M. (1969) On the anatomy and behaviour of Risso's dolphins (*Grampus griseus* G. Cuvier). *Investigations* on Cetacea, 1, 74–93.
- 934a Pilleri, G. & Knuckey, J. (1969) Behaviour patterns of some Delphinidae. observed in the western Mediterranean.

Zeitschrift für Tierpsychologie, 26, 48–72.

- 935 Pitman, R.L. *et al.* (1999) Sightings and possible identity of a bottlenose whale in the tropical Indo-Pacific: *Indopacetus pacificus? Marine Mammal Science*, **15**, 531–549.
- 936 Pitman, W.L. & Ballance, L.T. (1992) Parkinson's petrel distribution and foraging ecology in the eastern tropical Pacific: aspects of an exclusive feeding relationship with dolphins. *Condor*, **94**, 825–835.
- 937 Plön, S.E.E. *et al.* (1999) Sperm morphology and other aspects of reproduction in *Kogia*, pp. 398–399 in Evans, P.G.H. & Parsons, E.C.M. (eds.) *European research on cetaceans 12*. European Cetacean Society.
- 938 Plön, S.E.E. *et al.* (2000) Stomach content analysis of pygmy and dwarf sperm whales and its ecological implications: is there niche partitioning? pp. 336–339 in Evans, P.G.H. *et al.* (eds.) *European research on cetaceans 13.* European Cetacean Society.
- 939 Podestà, M. & Meotti, C. (1991) The stomach contents of a Cuvier's beaked whale Ziphius cavirostris, and a Risso's dolphin Grampus griseus, stranded in Italy, pp. 58–61 in Evans, P.G.H. (ed.) European research on cetaceans – 5. European Cetacean Society.
- 940 Podestá, M. *et al.* (1997) Sightings of Risso's dolphins in the Ligurian waters, pp. 167–169 in Evans, P.G.H. *et al.* (eds.). *European Research on Cetaceans – 11*. European Cetacean Society.
- 941 Pollock, C. et al. (1997) The distribution of seabirds and cetaceans in the waters around Ireland. Report No. 267. JNCC, Peterborough.
- 942 Price, S.A. *et al.* (2005) A complete phylogeny of the whales, dolphins and even-toed hoofed mammals (Cetartiodactyla). *Biological Reviews*, **80**, 445–473.
- 943 Pulcini, M. (1997) Note about the presence of Cuvier's beaked whale *Ziphius cavirostris* in the Ionian Islands of Greece, p. 176. in Evans, P.G.H. (ed.) *European research on cetaceans 10*. European Cetacean Society.
- 944 Pulcini, M. & Angradi, A.M. (1994) Observations of Cuvier's beaked whale *Ziphius cavirostris* (Cetacea, Odontoceti) in the Ionian Islands of Greece, pp. 116–119 in Evans, P.G.H. (ed.) *European Research on Cetaceans – 8*. European Cetacean Society.
- 945 Pulcini, M. et al. (1992) Stomach contents of striped dolphins, Stenella coeruleoalba (Meyen, 1933), from the south-central Tyrrhenian coast, pp. 194–195 in Evans, P.G.H. (ed.) European research on cetaceans – 6. European Cetacean Society.
- 946 Purves, P.E. (1977) Order *Cetacea*, pp. 266–309 in Corbet,
 G.B. & Southern, H.N. (eds.) *The handbook of British mammals*, 2nd edn. Blackwell, Oxford.
- 947 Purves, P.E. & Pilleri, G. (1978) The functional anatomy and general biology of *Pseudorca crassidens* (Owen) with a review of the hydrodynamics and acoustics in *Cetacea*. *Investigations on Cetacea*, **9**, 67–227.
- 947aPusineri, C. *et al* Food and feeding ecology of the common dolphin (*Delphinus delphis*) in the oceanic northeast Atlantic and comparison with its neritic areas. *Marine Mammal Science*, **23**, 30-47.
- 948 Quinn, O. (2001) *Reproductive parameters and status of the male striped dolphin Stenella coeruleoalba in the North East Atlantic.* BSc thesis, University College Cork.
- 949 Raduán, A. *et al.* (2007) Some aspects on the life history of Risso's dolphins *Grampus griseus* (Cuvier, 1812) in the Western Mediterranean Sea, p. 74 in *European research on cetaceans* – 21. European Cetacean Society.
- 950 Rae, B.B. (1965) The food of the common porpoise (*Phocaena phocaena*). *Journal of Zoology*, **146**, 114–122.
- 951 Rae, B.B. (1973) Additional notes on the food of the common porpoise (*Phocoena phocoena*). *Journal of Zoology*, **169**, 127–131.
- 952 Raga, J.A. (1994) Parasitismus bei cetacea, pp. 132-179 in

Robineau D. *et al.* (eds.) *Handbuch der Saugetiere Europas, Bd. 6/1A, Wale und delphine 1*. Aula-Verlag, Wiesbaden (in German).

- 953 Raga, J.A. & Balbuena, J.A. (1993) Parasites of the longfinned pilot whale, *Globicephala melas* (Traill, 1809), in European waters. *Report of the International Whaling Commission, Special Issue*, **14**, 391–406.
- 954 Raga, J.A. *et al.* (1982) Notes on the cetaceans of the Iberian coasts. V. *Crassicauda grampicola* Johnston and Mawson, 1941 (Nematoda) cause of injuries in the pterygoids of some specimens of *Grampus griseus*. *Säugetierkundliche Mitteilungen*, **30**, 315–318.
- 955 Raga, J.A. *et al.* (1989) New data on helminth parasites of the harbour porpoise *Phocoena phocoena* in Danish waters, pp. 88–90 in Evans, P.G.H. & Smeenk, C. (eds.) *European research on cetaceans* – 3. European Cetacean Society.
- P56 Ralls, K. *et al.* (1980) Differential mortality by sex and age in mammals, with special reference to the sperm whale. *Report of the International Whaling Commission, Special Issue*, 2, 233–243.
- 957 Rasmussen, M. *et al.* (1999) The sounds and calculated source levels from the white-beaked dolfin reported in Icelandic waters, pp. 43–47 in Evans, P.G.H. *et al. European research on cetaceans – 13.* European Cetacean Society.
- 958 Rayne, S. *et al.* (2004) PBDEs, PBBs, and PCNs in three communities of free-ranging killer whales (*Orcinus orca*) from the northeastern Pacific Ocean. *Environmental Science and Technology*, **38**, 4293–4299.
- 959 Rayner, G.W. (1939) *Globobicephala leucosagmaphora*, a new species of the genus *Globicephala*. Annals and Magazine of Natural History, **4**, 543–544.
- 960 Read, A.J. (1999) Harbour porpoise, pp. 323–355 in *Handbook of Marine Mammals* Vol. 6. Academic Press, London.
- 961 Read, A.J. & Westgate, A.J. (1997) Monitoring the movements of harbour porpoises (*Phocoena phocoena*) with satellite telemetry. *Marine Biology*, **130**, 315–322.
- 962 Read, A.J. *et al.* (eds.) (1997) *The biology of the harbour porpoise*. De Spil Publishers, Woerden, Netherlands.
- 963 Recchia, C.A. & Read, A.J. (1989) Stomach contents of harbour porpoises, *Phocoena phocoena* (L.), from the Bay of Fundy. *Canadian Journal of Zoology*, 67, 2140–2146.
- 964 Reeves, R.R. (2001) Overview of catch history, historic abundance and distribution of right whales in the western North Atlantic and in Cintra Bay, West Africa. *Journal of Cetacean Research and Management, Special Issue*, 2, 187–192.
- 965 Reeves, R.R. & Leatherwood, S.L. (1994) 1994–1998 Action plan for the conservation of cetaceans: dolphins, porpoises and whales. IUCN, Gland.
- 966 Reeves, R.R. & Mitchell, E.D. (1990) Right whales, not humpbacks, taken in Cintra Bay. *The American Neptune*, L(2), 119–126.
- 967 Reeves, R.R. *et al.* (1978) The right whale, *Eubalaena glacialis*, in the western North Atlantic. *Report of the International Whaling Commission*, **28**, 303–312.
- 968 Reeves, R.R. et al. (1993) Status of the northern bottlenose whale, Hyperoodon ampullatus. Canadian Field Naturalist, 107, 490–508.
- 969 Reeves, R.R., *et al.* (1999) Atlantic white-sided dolphin *Lagenorhynchus acutus* (Gray, 1828), pp. 31–56 in Ridgway, S.H. & Harrison, R. (eds.) *Handbook of marine mammals*, Vol. 6. Academic Press, San Diego, CA.
- 970 Reeves, R.R. *et al.* (1999) White-beaked dolphin *Lagenorhynchus albirostris* Gray, 1846, pp. 1–30 in Ridgway, S.H. & Harrison, R. (eds.) *Handbook of marine mammals*, Vol. 6. Academic Press, San Diego, CA.
- 971 Reeves, R.R *et al.* (compilers) (2003) *Dolphins, whales and porpoises.* 2002–2010 Conservation Action Plan for the World's Cetaceans. IUCN/SSC Cetacean Specialist Group, Gland.

- 972 Reeves, R.R. et al. (2007) Near-Annihilation of a species: right whaling in the North Atlantic, pp. 39–74 in Kraus, S.D. & Rolland, R.M. (eds.) The urban whale: North Atlantic right whales at the crossroads. Harvard University Press, Cambridge, MA.
- 973 Reid, J.B. et al. (2003) Atlas of cetacean distribution in northwest European waters. JNCC, Peterborough.
- 974 Reid, R.J. Personal communication.
- 975 Reijnders, P.J.H. (1992) Harbour porpoises, *Phocoena phocoena*, in the North Sea: numerical responses to changes in environmental conditions. *Netherlands Journal of Aquatic Ecology*, **26**, 75–85.
- 976 Reiner, F. (1979) Nota sobre um raro Ziphioid, Mesoplodon densirostris, Blainville 1817, nas costas de Portugal. Memórias do Museo do Mar, série zoológica, 1 (in Portuguese).
- 977 Reiner, F. (1980) First record of an Antillean beaked whale, *Mesoplodon europaeus* Gervais 1855, from Republica Popular da Guine-Bissau. *Museo Marinos, Cascias, Memorias, Serie Zoologie*, 1, 1–8.
- 978 Reiner, F. (1981) Nota sobre a ocorréncia de um cachaloteanão *Kogia breviceps* Blainville na Praia de Salgueiros – Vila Nova de Gaia. *Memórias do Museo do Mar, série zoológica*, 2(15), 1–12 (in Portuguese).
- 979 Reiner, F. (1986) First record of Sowerby's beaked whale from the Azores. *Scientific Reports of the Whales Research Institute*, **37**, 103–107.
- 980 Reiner, F. *et al.* (1996) Cetaceans of the Cape Verde archipelago. *Marine Mammal Science*, **12**, 434–443.
- 981 Relini, L.O. *et al.* (1994) *Meganyctiphanes norvegica* and fin whales in the Ligurian Sea: new seasonal pattern, pp. 179– 182 in Evans, P.G.H. (ed.) *European research on cetaceans – 8.* European Cetacean Society.
- 982 Relini, L.O. *et al.* (1998) Notes on ecology of the Mediterranean krill, a mirror of the behaviour of Mediterranean fin whales, p. 119 in Evans, P.G.H. & Parsons, E.C.M. (eds.) *European research on cetaceans – 12*. European Cetacean Society.
- 983 Rendell, L.E. & Gordon, J.C.D. (1999) Vocal response of long-finned pilot whales (*Globicephala melas*) to military sonar in the Ligurian Sea. *Marine Mammal Science*, 15(1), 198–204.
- 984 Rendell, L.E. *et al.* (1999) Quantitative analysis of tonal calls from five odontocete species, examining interspecific and intraspecific variation. *Journal of Zoology*, **249**, 403–410.
- 985 Rice, D.W. (1977) *A list of marine mammals of the world*. NOAA Technical Report NMFS SSRF, 711, 1–75.
- 986 Rice, D.W. (1977) Synopsis of biological data on the sei and Bryde's whale in the eastern North Pacific. *Report of the International Whaling Commission, Special Issue*, **1**, 92–97.
- 987 Rice, D.W. (1978) Blue whale, pp. 170–195 in Haley, D. (ed.) Marine mammals of eastern North Pacific and Arctic waters. Pacific Search Press, Seattle, WA.
- 988 Rice, D.W. (1989) Sperm whale *Physeter macrocephalus* Linnaeus, 1758, pp. 177–233 in Ridgway, S.H. & Harrison, R. (eds.) *Handbook of marine mammals*, Vol. 4. Academic Press, London.
- 989 Rice, D.W. (1998) Marine mammals of the world systematics and distribution. Special Publication No. 4, Society for Marine Mammalogy, San Francisco, CA.
- 990 Rice, D.W. & Wolman, A.A. (1971) The life history and ecology of the gray whale (Eschrichtius robustus). Special Publication No. 3, American Society of Mammalogists, Stillwater, OK.
- 991 Richard, P.R. *et al.* (1997) Study of summer and fall movements and dive behaviour of Beaufort Sea belugas: using satellite telemetry, 1992–1995. *Environmental Studies Research Funds* No. 134, 1–38. http://www.esrfunds.org/ documents/ESRF_134.pdf
- 992 Richardson, J. & Gray, J.E. (eds.) (1846) The zoology of the voyage of H.M.S. Erebus and Terror. London.
- 993 Richardson, W.J. et al. (1995) Marine mammals and noise.

Academic Press, New York.

- 994 Ridoux, V. et al. (2003) Détermination des habitats préférentiels estivaux de prédateurs supérieurs pélagiques du proche Atlantique par observations aeriennes. Rapport contractuel CRMM-ULR/IFREMER (in French).
- 995 Riesch, R. *et al.* (2005) Stability and group specificity of stereotyped whistles in resident killer whales, *Orcinus orca*, off British Columbia. *Animal Behaviour*, **71**, 79–91.
- 996 Ringelstein, J. *et al.* (2006) Food and feeding ecology of the striped dolphin, *Stenella coeruleoalba*, in the oceanic waters of the Northeast Atlantic. *Journal of the Marine Biological Association of the UK*, **86**, 909–918.
- 997 Ritter, F. & Brederlau, B. (1998) First report of blue whales (*Balaenoptera musculus*) frequenting the Canary Island waters, pp. 95–98 in Evans, P.G.H. & Parsons, E.C.M. (eds.) *European research on cetaceans – 12*. European Cetacean Society.
- 998 Ritter, F. & Brederlau, B. (1999) Abundance and distribution of cetaceans off La Gomera (Canary Islands), p. 98 in Evans, P.G.H. *et al.* (eds.) *European research on cetaceans – 13.* European Cetacean Society.
- 999 Robineau, D. (1993) Stranding of a specimen of Gervais' beaked whale (*Mesoplodon europaeus*) on the coast of west Africa (Mauritania). *Marine Mammal Science*, **9**, 438–440.
- 1000Robineau, D. & di Natale, A. (1995) Ziphius cavirostris Cuvier-Schnabelwal, pp. 526–543 in Robineau, D. et al. (eds.) Handbuch der Säugetiere Europas. Meeressäuger Teil IB Wale und Delphine 2. Aula-Verlag, Weisbaden (in German).
- 1001 Robinson, B.H. & Craddock, J.E. (1983) Mesopelagic fishes eaten by Fraser's dolphin, *Lagenodelphis hosei*. Fisheries Bulletin, U.S., 81, 283–289.
- 1002 Rogan, E. Personal communication.
- 1003 Rogan, E. & Berrow, S.D. (1995) The management of Irish waters as a whale and dolphin sanctuary, pp. 671–681 in Blix, A.S. *et al.* (eds.) *Whales, seals, fish and man.* Elsevier, Amsterdam.
- 1004Rogan, E. & Berrow, S. (1996) A review of harbour porpoises, *Phocoena phocoena*, in Irish waters. *Report of the International Whaling Commission*, 46, 595–605.
- 1005 Rogan, E. & Mackey, M. (2007) Megafauna bycatch in driftnets for albacore tuna (*Thunnus alalunga*) in the NE Atlantic. *Fisheries Research* (in press).
- 1006 Rogan, E. et al. (1997) A review of striped dolphins, Stenella coeruleoalba, in the waters around Ireland. Report of the International Whaling Commission SC/49/SM40.
- 1007Rogan, E. et al. (1997) A mass stranding of white-sided dolphins (*Lagenorhynchus acutus*) in Ireland: biological and pathological studies. *Journal of Zoology*, **242**, 217–227.
- 1008Rogan, E. et al. (2004) Age determination in small cetaceans from the NE Atlantic. BIOCET workpackage 4 – Final Report. Project Reference: EVK3-2000-00027.
- 1009Rohr, J.J. *et al.* (2002) Maximum swim speeds of captive and free-ranging delphinids: Critical analysis of extraordinary performance. *Marine Mammal Science*, **18**(1), 1–19.
- 1010Rolland, R.M. et al. (2007) The inner whale: hormones, biotoxins, and parasites, pp. 232–272 in Kraus, S.D. & Rolland, R.M. (eds.) The urban whale: North Atlantic right whales at the crossroads. Harvard University Press, Cambridge, MA.
- 1011 Rolland, R.M. *et al.* (2007) External perspectives on right whale health, pp. 273–309 in Kraus, S.D. & Rolland, R.M. (eds.) *The urban whale: North Atlantic right whales at the crossroads.* Harvard University Press, Cambridge, MA.
- 1012Rosel, P.E. et al. (1994) Genetic analysis of sympatric morphotypes of common dolphins (genus *Delphinus*). *Marine Biology*, **119**, 159–167.
- 1013Rosenbaum, H.C. *et al.* (2000) World-wide genetic differentiation of *Eubalaena*: questioning the number of right whale species. *Molecular Ecology*, 9, 1793–1802.

- 1014Rosenbaum, H.C. *et al.* (2000) Utility of North Atlantic right whale museum specimens for assessing changes in genetic diversity. *Conservation Biology*, **14**(6), 1837–1842.
- 1015Ross, G.J.B. (1969) Evidence for a southern breeding population of True's beaked whale. *Nature, London*, **222**, 585.
- 1016Ross, G.J.B. (1979) Records of pygmy and dwarf sperm whales, genus *Kogia*, from southern Africa, with biological notes and some comparisons. *Annals of the Cape Province Museum of Natural History*, **11**, 259–327.
- 1017Ross, G.J.B. (1984) The smaller cetaceans of the south east coast of Southern Africa. *Annals of the Cape Province Museum of Natural History*, **15**, 173–410.
- 1018Ross, H.M. & Wilson, B. (1996) Violent interactions between bottlenose dolphins and harbour porpoises. *Proceedings of the Royal Society of London*, **263**, 283–286.
- 1019Ross, P. *et al.* (2000) High PCB concentrations in freeranging Pacitic killer whales, *Orcinus orca*: effects of age, sex and dietary preference. *Marine Pollution Bulletin*, **40**, 504– 515.
- 1020Rowntree, V.J. (1996) Feeding, distribution, and reproductive behavior of cyamids (Crustacea: Amphipoda) living on right whales. *Canadian Journal of Zoology*, **74**, 103– 109.
- 1021 Rychel, A.L. *et al.* (2004) Phylogeny of mysticete whales based on mitochondrial and nuclear data. *Molecular Phylogenetics and Evolution*, **32**, 892–901.
- 1022Sabin, R. et al. (2002) Trends in cetacean strandings around the UK coastline and marine mammal post-mortem investigations for the year 2002 (contract CRO 238). Report by the Natural History Museum to DEFRA NO. ECM 516F00/03.
- 1023 Sabin, R.C. et al. (2005) Trends in cetacean strandings around the UK coastline and cetacean and marine turtle investigations 2000 to 2004 inclusive (Contract CRO 238), Cetaceans Strandings Investigation and Co-ordination in the UK. Report to Defra for the period 1 January 2000–31 December 2004.
- 1024SAC Veterinary Services. Unpublished data.
- 1025 Samaras, W.F. (1994) New host record for the barnacle *Cryptolepas rhachianecti* Dall, 1872 (*Balanomorpha: Cornulidae*). *Marine Mammal Science*, **5**, 84–87.
- 1026Sanpera, C. *et al* (1984) Report of the 'Ballena 2' whale marking and sighting cruise in the Atlantic waters off Spain. *Report of the International Whaling Commission*, **34**, 663–666.
- 1027Sanpera, C. *et al.* (1992) Total and organic mercury in tissues and organs of fin whales, *Balaenoptera physalus*, pp. 227–229 in Evans, P.G.H. (ed.) *European research on cetaceans* – 6. European Cetacean Society.
- 1028Santoro, A.K. *et al.* (1989) Pygmy sperm whale sounds (*Kogia breviceps*), p. 59 in *Abstracts of the 8th Biennial Conference on the Biology of Marine Mammals,* Pacific Grove, CA, December.
- 1029Santos, M.B. (1998) Feeding ecology of harbour porpoises, common dolphins and bottlenose dolphins and sperm whales in the Northeast Atlantic. PhD thesis, University of Aberdeen.
- 1030Santos, M.B. Personal communication.
- 1031 Santos, M.B. & Pierce, G.J. (2003) The diet of harbour porpoise (*Phocoena phocoena*) in the eastern North Atlantic. *Oceanography and Marine Biology: an Annual Review, 2003*, **41**, 355–390.
- 1032Santos, M.B. et al. (1994) Diets of small cetaceans from the Scottish coast. ICES Marine Mammal Committee, C.M. 1994/No. 11, 1–16
- 1033 Santos, M.B. et al. (1999) Stomach contents of sperm whales (*Physeter macrocephalus*) stranded in the North Sea, 1990–1996. Marine Ecology Progress Series, **183**, 281–294.
- 1034Santos, M.B. et al. (2001) Stomach contents of northern bottlenose whales *Hyperoodon ampullatus* stranded in the North Sea. *Journal of the Marine Biological Association of the*

UK, **81**, 143–150.

- 1035 Santos, M.B. *et al.* (2001) Feeding ecology of Cuvier's beaked whale (*Ziphius cavirostris*): a review with new information on the diet of this species. *Journal of the Marine Biological Association of the UK*, **81**, 687–694.
- 1036Santos, M.B. et al. (2001) Stomach contents of bottlenose dolphins (*Tursiops truncatus*) in Scottish waters. Journal of the Marine Biological Association of the UK, 81, 873–878.
- 1037 Santos, M.B. et al. (2004) Variability in the diet of harbor porpoises (*Phocoena phocoena*) in Scottish waters 1992– 2003. Marine Mammal Science, **20**, 1–27.
- 1038 Santos, M.B. *et al.* (2004) Variability in the diet of common dolphins (*Delphinus delphis*) in Galician waters 1991–2003 and relationships with prey abundance. ICEM C.M. 2004.
- 1039Santos, M.B. *et al.* (2005) Harbour porpoise (*Phocoena phocoena*) feeding ecology in the eastern North Sea. *ICES CM 2005/Theme Session R:15* (Marine Mammals: Monitoring Techniques, Abundance Estimation, and Interaction with Fisheries).
- 1040 Santos, M.B. et al. (2006) Pygmy sperm whales (Kogia breviceps) in the Northeast Atlantic: new information on stomach contents and strandings. Marine Mammal Science, 22, 600–616.
- 1041 Santos, M.B. *et al.* (2007) Insights into the diet of beaked whales from the atypical mass stranding in the Canary Islands in September 2002. *Journal of the Marine Biological Association of the UK*, **87**, 243–251.
- 1042 Santos, R.A. dos & Haimovici, M. (2001) Cephalopods in the diet of marine mammals stranded or incidentally caught along southeastern and southern Brazil (21–34 degrees S). *Fisheries Research*, **52**(1–2), 99–112.
- 1043 Sarvas, T.H. & Fleming, V. (1999) The effects of the deep scattering layer on the diving behaviour of sperm whales off Andøya, Norway, pp. 341–345 in Evans, P.G.H. *et al.* (eds.) *European research on cetaceans – 13*. European Cetacean Society.
- 1044 Schaeff, C.M. *et al.* (1993) Assessment of the population structure of western North Atlantic right whales (*Eubalaena glacialis*) based on sighting and mtDNA data. *Canadian Journal of Zoology*, **71**, 339–345.
- 1045 Scheppingen, W.B. van *et al.* (1996) Polychlorinated biphenyls, dibenzo-*p*-dioxins, and dibenzofurans in harbor porpoises (*Phocoena phocoena*) stranded on the Dutch coast between 1990 and 1993. Archives of Environmental Contaminants and Toxicology, **30**, 492–502.
- 1046 Schevill, W.E. (1986) Right whale nomenclature. Appendix 5, pp. 221–254 in Brownell, R.L.J. et al. (eds). Right whales: past and present status. International Whaling Commission, Cambridge.
- 1047 Schevill, W.E. & Watkins, W.A. (1972) Intense lowfrequency sounds from an Antarctic minke whale, *Balaenoptera acutorostrata. Breviora*, **388**, 1–7.
- 1048 Schevill, W.E. *et al.* (1969) Click structure in the porpoise, *Phocoena phocoena. Journal of Mammalogy*, **50**, 721–728.
- 1049 Schmidt, R. Personal communication.
- 1050 Schulze, G. (1973) Die Walfunde aus dem Bereich der Ostseekuste der DDR. *Natur und Naturschutz in Mecklenburg*, 11, 97–112 (in German).
- 1051 Schwacke, L.H. et al. (2002) Probabilistic risk assessment of reproductive effects of polychlorinated biphenyls on bottlenose dolphins (*Tursiops truncatus*) from the Southeast United States coast. *Environmental Toxicological Chemistry*, 21, 2752 2764.
- 1052 Schweder, T. *et al.* (1993) Estimates of abundance of the Northeastern Atlantic minke whales in 1989. *Report of the International Whaling Commission*, **43**, 323–331.
- 1053 Sea Mammal Research Unit (1995) *Cetacean bycatch in the UK tuna driftnet fishery in 1995*. Sea Mammal Research Unit contract report to the Ministry of Agriculture, Fisheries and Food. SMRU, Cambridge.

- 1054Seaman, G.A. et al. (1982) Foods of belukha whales (Delphinapterus leucas) in western Alaska. Cetology, 44, 1–19.
- 1055Sears, R. (1983) A glimpse of blue whale feeding in the Gulf of St. Lawrence. *Whalewatcher*, **17**, 12–14.
- 1056 Sears, R. (2002) Blue whale Balaenoptera musculus, pp. 112– 116 in Perrin, W.F. (eds.) Encyclopaedia of marine mammals. Academic Press, San Diego, CA.
- 1057Sears, R. et al. (1990) Photographic identification of the blue whale (Balaenoptera musculus) in the Gulf of St. Lawrence, Canada. Report of the International Whaling Commission, Special Issue, **12**, 335–342.
- 1058 Sears, R. *et al.* (1991) The photographic identification of the blue whale (*Balaenoptera musculus*) in the Gulf of St Lawrence, Canada. *Report of the International Whaling Commission, Special Issue*, **12**, 335–342.
- 1059 Selzer, L.A. & Payne, P.M. (1988) The distribution of white sided (*lagenorhynchus acutus*) and common dolphins (*Delphinus delphis*) vs. environmental features of the continental shelf of the Northeastern United States. *Marine Mammal Science*, 4,141–153.
- 1060Sequeira, M. et al. (1992) Arrojamentos de mamíferos marinhos na costa portuguesa entre 1978 e 1988. Estudos de Biologia e Conversação da Natureza, 7, 1–48 (in Portuguese).
- 1061 Sequeira, M. et al. (1996) Arrojamentos de mamíferos marinhos na costa continental Portuguesa entre 1989– 1994. Estudos de Biologia e Conversação da Natureza, 19, 1–52 (in Portuguese).
- 1062 Sergeant, D.E. (1962) The biology of the pilot or pothead whale, *Globicephala melaena* (Traill) in Newfoundland waters. *Bulletin of the Fisheries Research Board of Canada*, 132, 1–84.
- 1063Sergeant, D.E. (1962) On the external characters of the blackfish or pilot whales (genus *Globicephala*). *Journal of Mammalogy*, 43, 395–413.
- 1064 Sergeant, D.E. (1963) Minke whales, Balaenoptera acutorostrata Lacépède, of the western North Atlantic. Journal of the Fisheries Research Board of Canada, 20(6), 1489– 1504.
- 1065 Sergeant, D.E. & Fisher, H.D. (1957) The smaller cetacea of eastern Canadian waters. *Journal of the Fisheries Research Board of Canada*, 14, 83–115.
- 1066Sergeant, D.E. *et al.* (1980) Life history and Northwest Atlantic status of the Atlantic white-sided dolphin, *Lagenorhynchus acutus. Cetology*, **37**, 1–12.
- 1067Shallenberger, E.W. (1981) The status of Hawaiian cetaceans. Report MMC-77/23, to the Marine Mammal Commission under contract MM7ACo28.
- 1068Shane, S.H. (1995) Behavior patterns of pilot whales and Risso's dolphins off Santa Catalina Island, California. *Aquatic Mammals*, **21**, 195–197.
- 1069Shane, S.H. (1995) Relationship between pilot whales and Risso's dolphins at Santa Catalina Island, California, USA. *Marine Ecology Progress Series*, **123**, 5–11.
- 1070Shelden, K.E.W. *et al.* (1995) Observations of Risso's dolphins, *Grampus griseus* with gray whales, *Eschrichtius robustus*. *Marine Mammal Science*, **11**, 231–240.
- 1071 Sheldrick, M.C. (1976) Trends in the strandings of Cetacea on the British coasts 1913–72. *Mammal Review*, **6**, 15–23.
- 1072 Sheldrick, M.C. (1979) Cetacean strandings along the coast of the British Isles 1913–77, pp. 35–53 in Geraci, J.R. & St Aubin, D.J. (eds.) *Biology of marine mammals*. US Marine Mammal Commission, Washington, DC.
- 1073Sheldrick, M.C. (1989) Stranded whale records for the entire British coastline, 1967–1986. *Investigations on Cetacea*, **22**, 298–329.
- 1074Sheldrick, M. *et al.* (1994) Stranded cetacean records for England, Scotland and Wales, 1987–1992. *Investigations on Cetacea*, **25**, 259–283.
- 1075 Shevchenko, V.I. (1975) The nature of inter-relationships between killer whales and other cetaceans. *Marine*

Mammals Abstract Report of the 6th All-Union Meeting Moscow, **2**, 173–175.

- 1076 Shimura, E. & Numachi, K. (1987) Genetic variability and differentiation in the toothed whales. *Scientific Reports of the Whales Research Institute*, **38**, 141–163.
- 1077 Siebert, U. *et al.* (2001) Post-mortem findings in harbour porpoises (*Phocoena phocoena*) from the German North and Baltic Seas. *Journal of Comparative Pathology*, **124**, 102–114.
- 1078 Siegstad, H. & Heide-Jørgensen, M.P. (1994) Ice entrapments of narwhals (*Monodon monceros*) and white whales (*Delphinapterus leucas*) in Greenland. *Meddr Grønland*, *Biosciences*, **39**, 151–160.
- 1079 Sigurjónsson, J. (1992) Recent studies on abundance and trends in whale stocks in Icelandic and adjacent waters. Proceedings of the Royal Academy of Overseas Science, Brussels, 77– 111.
- 1080 Sigurjónsson, J. (1995) On the life history and autecology of North Atlantic rorquals, pp. 425–441 in Blix, A.S. *et al.* (eds.) *Whales, seals, fish and man*. Elsevier, Amsterdam.
- 1081 Sigurjónsson, J. & Gunnlaugsson, T. (1990) Distribution and abundance of cetaceans in Icelandic and adjacent waters during sightings surveys, July–August 1989. *ICES C.M. 1990/N:5, Marine Mammals Committee, ICES*.
- 1082 Sigurjónsson, J. & Gunnlaugsson, T. (1990) Recent trends in abundance of blue (*Balaenoptera musculus*) and humpback whales (*Megaptera novaeangliae*) of west and southwest Iceland, with a note on occurrence of other cetacean species. *Report of the International Whaling Commission*, **40**, 537–551.
- 1083 Sigurjónsson, J. & Leatherwood, S. (1988) The Icelandic live-capture fishery for killer whales, 1976–1988. *Rit Fiskideildar*, 11, 307–316.
- 1084 Sigurjónsson, J. et al. (1989) NASS-87: shipboard sightings surveys in Icelandic and adjacent waters, June–July 1987. Report of the International Whaling Commission, 39, 395–408.
- 1085 Sigurjónsson J. et al. (2000) A note on stomach contents of minke whales (Balaenoptera acutorostrata) in Icelandic waters, pp. 82–90 in Víkingsson, G.A.and Kapel, F.O. (eds.) Minke, harp and hooded seals: major predators in the North Atlantic ecosystem. Scientific Publications Volume 2, NAMMCO, Tromsø.
- 1086 Silva, M.A. (1999) Diet of common dolphins, *Delphinus delphis*, off the Portuguese continental coast. *Journal of the Marine Biological Association of the UK*, **79**, 531–540.
- 1087 Silva, M.A. & Sequeira, M. (2003) Patterns in the mortality of common dolphins (*Delphinus delphis*) on the Portuguese coast, using strandings records 1975–1998. *Aquatic Mammals*, **29**(1), 88–98.
- 1088 Simas, E. Personal communication.
- 1089Similä, T. & Ugarte, F. (1993) Surface and underwater observations of cooperatively feeding killer whales in northern Norway. *Canadian Journal of Zoology*, **71**, 1494– 1499.
- 1090 Similä, T. *et al.* (1996) Occurrence and diet of killer whales in northern Norway: seasonal patterns relative to the distribution and abundance of Norwegian spring-spawning herring. *Canadian Journal of Fisheries and Aquatic Science*, **53**, 769–779.
- 1091 Simmonds, M.P. *et al.* (1994) Organochlorines and mercury in pilot whale blubber consumed by Faroe islanders. *Science of the Total Environment*, **149**, 97–111.
- 1092 Simon, M. (2004) *Sounds produced by foraging killer whales* (Orcinus orca). MSc thesis, University of Southern Denmark, Odense.
- 1093 Sjare, B.L. & Smith, T.G. (1986) The vocal repertoire of white whales, *Delphinapterus leucas*, summering in Cunningham Inlet, Northwest Territories. *Canadian Journal* of Zoology, 64, 407–415.
- 1094Skaare, J.U. (1995) Organochlorine contaminants in marine mammals from the Norwegian Arctic, pp. 589–598

in Blix, A.S. *et al.* (eds.) *Whales, seals, fish and man*. Elsevier, Amsterdam.

- 1095 Slay, C.S. & Kraus, S.D. (1999) Right whale tagging in the North Atlantic. *Marine Technology Society Journal*, **32**(1), 102– 103.
- 1096 Slijper, E.J. (1962) Whales. Hutchinson, London.
- 1097Slob, C.M. et al. (2001) Lungworms in harbour porpoises (Phocoena phocoena) from Dutch waters. European Cetacean Society Newsletter, Special Issue, 27, 35–40.
- 1098Small, R.J. & DeMaster, D.P. (1995) Survival of five species of captive marine mammals. *Marine Mammal Science*, **11**, 209–226.
- 1099Smeenk, C.S. (1987) The harbour porpoise *Phocoena phocoena* (L., 1758) in the Netherlands: stranding records and decline. *Lutra*, **30**, 77–90.
- 1100Smeenk, C. (1997) Strandings of sperm whales *Physeter macrocephalus* in the North Sea: history and patterns, pp. 15–28 in Jacques, T.G. and Lambertsen, R.H. (eds.) *Sperm whale deaths in the North Sea: science and management. Bulletin de L'Institut Royal des Sciences Naturelles de Belgique. Biologie,* 67(suppl.).
- 1101 Smeenk, C. & Gaemers, P.A.M. (1987) Fish otoliths in the stomachs of white-beaked dolphins *Lagenorhynchus albirostris*, pp. 12–13 in Broekema, J.W. & Smeenk, C. (eds.) *European Cetacean Society: Report of the 1987 Meeting*, Hirtshals, Denmark, 26–28 January.
- 1102Smith, T.D. *et al.* (1999) An ocean-basin-wide mark-recapture study of the North Atlantic humpback whale *(Megaptera novaeangliae). Marine Mammal Science*, **15**, 1–32.
- 1103 Smith, T.D. *et al.* (2006) Using historical records to relocate a long forgotten summer feeding ground of North Atlantic right whales. *Marine Mammal Science*, **22**(3), 723–734.
- 1104Smith, T.G. & Martin, A.R. (1994) Distribution and movements of belugas, *Delphinapterus leucas*, in the Canadian high Arctic. *Canadian Bulletin of Fisheries and Aquatic Sciences*, **51**, 1653–1663.
- 1105 Smith, T.G. *et al.* (1992) Rubbing behaviour of belugas, *Delphinapterus leucas*, in the Canadian high arctic. *Canadian Journal of Zoology*, **70**, 2405–2409.
- 1106Smith, T.G. *et al.* (1994) Herd composition and behaviour of white whales (*Delphinapterus leucas*) in low Canadian arctic estuaries. *Meddr Grønland, Biosciences*, **39**, 175–184.
- 1107Smolker, R.A. *et al.* (1992) Sex differences in patterns of association among Indian Ocean bottlenose dolphins. *Behaviour*, **123**, 38–69.
- 1108Sørensen, T.B. & Kinze, C.C. (1994) Reproduction and growth in Danish harbour porpoises *Phocoena phocoena*. *Ophelia*, **39**(3), 159–176.
- 1109 Soulier, L. & Collet, A. (1994) Note on crustaceans recorded on dolphins incidentally caught in the Northeastern Atlantic, pp. 248–250 in Evans, P.G.H. (ed.) *European research on cetaceans – 8*. European Cetacean Society.
- 1110Southall, B.L. *et al.* (2006) *Hawaiian melon-headed whale* (Peponocephala electra) *mass stranding event of July 3–4 2004.* NOAA Technical Memorandum NMFS-OPR-31.
- 1111 Southward, A.J. (1963) The distribution of some plankton animals in the English Channel and Western Approaches.
 III. Theories about long term biological changes, including fish. *Journal of the Marine Biological Association of the UK*, **43**, 1–29.
- 1112Spilliaert, R. *et al.* (1991) Species hybridization between a female blue whale (*Balaenoptera musculus*) and a male fin whale (*B. physalus*): molecular and morphological documentation. *Journal of Heredity*, **82**, 269–274.
- 1113 Spitz, J. et al. (2006) Dietary plasticity of the oceanic striped dolphin, *Stenella coeruleoalba*, in the neritic waters of the Bay of Biscay. *Journal of Sea Research*, **55**, 309–320.
- 1114St Aubin, D.J. & Geraci, J.R. (1979) Strandings: a rare look into the biology of the Atlantic white-sided dolphin, *Lagenorhynchus acutus*, pp. 190–206 in Geraci, J.R. & St.

Aubin, D.J. (eds.) *Biology of marine mammals: insights through strandings*. U.S. Marine Mammal Commission, Report MMC-77/13.

- 1115St Aubin, D.J. et al. (1990) Seasonal epidermal molt in beluga whales, *Delphinapterus leucas*. Canadian Journal of Zoology, 68, 359–367.
- 1116Stacey, P.J. et al. (1994) Pseudorca crassidens. Mammalian Species, **456**, 1–6.
- 1117Stamper, M.A. *et al.* (2006) Case study: morbidity in a pygmy sperm whale *Kogia breviceps* due to ocean-borne plastic. *Marine Mammal Science*, **22** (3), 719–722.
- 1118Steeman, M.E. (2007) Cladistic analysis and a revised classification of fossil and recent mysticetes. *Zoological Journal of the Linnean Society*, **150**, 875–894.
- 1119Steiner, L. et al. (1998) Marine mammals of the Azores, p. 79 in Evans, P.G.H. & Parsons, E.C.M. (eds.) European research on cetaceans – 12. European Cetacean Society.
- 1120Steiner, W.W. (1981) Species-specific differences in pure tonal whistle vocalizations of five western north Atlantic dolphin species. *Behavioral Ecology and Sociobiology*, 9, 241– 246.
- 1121 Stevick, P.T. *et al.* (2003) Segregation of migration by feeding ground origin in North Atlantic humpback whales (*Megaptera novaeangliae*). Journal of Zoology, **259**, 231–237.
- 1122 Stevick, P.T. *et al.* (2003) North Atlantic humpback whale abundance and rate of increase four decades after protection from whaling. *Marine Ecology Progress Series*, **258**, 263–273.
- 1123 Stewart, B.S. & Leatherwood, S. (1985) Minke whale Balaenoptera acutorostrata, pp. 91–136 in Ridgway, S.H. & Harrison, R. (eds.) Handbook of marine mammals, Vol. 6. Academic Press, London.
- 1124 Stewart, R.E.A. (1994) Size-at-age relationships as discriminators of white whale (*Delphinapterus leucas*) stocks in the eastern Canadian Arctic. *Meddr Grønland, Biosciences*, **39**, 217–225.
- 1125 Stone, C.J. (1997) Cetacean observations during seismic surveys in 1996. Report No. 228, JNCC, Peterborough.
- 1126 Stone, C.J. (1998) Cetacean observations during seismic surveys in 1997. Report No. 278, JNCC, Peterborough.
- 1127 Stone, G.S. *et al.* (1988) Significant aggregations of the endangered right whale, *Eubalaena glacialis*, on the Continental Shelf of Nova Scotia. *Canadian Field Naturalist*, **102**(3), 471–474.
- 1128Stone, G.S. *et al.* (1992) Respiration and surfacing rates of fin whales, *Balaenoptera physalus*, observed from a lighthouse tower. *Report of the International Whaling Commission*, **42**, 739–745.
- 1129Storelli, M.M. *et al.* (1999) Heavy metals and methyl mercury in tissues of Risso's dolphin and Cuvier's beaked whale (*Ziphius cavirostris*) stranded in Italy (South Adriatic Sea). *Bulletin of Environmental Contamination and Toxicology*, **63**, 703–710.
- 1130Strager, H. (1995) Pod-specific call repertoires and compound calls of killer whales, *Orcinus orca Linnaeus*, 1758, in the waters of northern Norway. *Canadian Journal of Zoology*, **73**, 1037–1047.
- 1131 Stuen, S. & Have, P. (1995) Serological investigation of morbillivirus infections in minke whales (*Balaenoptera acutorostrata*), pp. 641–644 in Blix, A.S. *et al.* (eds.) *Whales, seals, fish and man.* Elsevier, Amsterdam.
- 1132 Sturtivant, C.R. *et al.* (1994) A review of echolocation research on the harbour porpoise *Phocena phocena* and the common dolphin *Delphinus delphis*, pp. 164–168 in Evans, P.G.H. (ed.) *European research on cetaceans 8*. European Cetacean Society.
- 1133 Suydam, R.S. *et al.* (2001) Satellite tracking of eastern Chukchi Sea beluga whales in the Arctic Ocean. *Arctic*, **54**(3), 237-243.
- 1134Swann, C. Personal communication, with photographs

- 1135 Swift, R.J. et al. (2002) Studying the distribution and behaviour of cetaceans in the northeast Atlantic using passive acoustic techniques. Report for the Atlantic Frontier Environmental Network. University of Aberdeen.
- 1136Tanabe, S. *et al.* (1988) Capacity and mode of PCB metabolism in small cetaceans. *Marine Mammal Science*, **4**, 103–124.
- 1137Taruski, A.G. (1979) The whistle repertoire of the north Atlantic pilot whale (*Globicephala melaena*) and its relationship to behavior and environment, pp. 345–368 in Winn, H.E. & Olla, B.L. (eds.) *Behavior of marine animals, Vol. 3: Cetaceans.* Plenum Press, New York.
- 1138Taruski, A.G. *et al.* (1975) Chlorinated hydrocarbons in cetaceans. *Journal of the Fisheries Research Board of Canada*, **32**, 2205–2209.
- 1139Teilmann, J. Personal communication.
- 1140Teilmann, J. *et al.* (2004) Journey of a minke whale from Denmark to the Mediterranean, p. 70 in *European research on cetaceans* –18. European Cetacean Society.
- 1141Teilmann, J. *et al.* (2006) Summary on harbour porpoise monitoring 1999–2006 around Nysted and Horns Rev Offshore Wind Farms. Report to Energi E2 A/S and Vattenfall A/S. National Environmental Research Institute.
- 1142Teilmann, J. et al. (in press) Time allocation and diving behaviour of harbour porpoises (Phocoena phocoena) in Danish waters. Journal of Cetacean Research and Management.
- 1143Teixeira, A. (1978) Sobre a ocorréncia de um exemplar de cachalote-anão, *Kogia breviceps* Blainville, 1838, no mar dos Açores. *Memórias do Museo do Mar, série zoológica*, 1(3), 1–5 (in Portuguese).
- 1144Templeman, W. (1963) Distribution of sharks in the Canadian Atlantic. *Bulletin of the Fisheries Research Board of Canada*, **140**, 1–83.
- 1145Thewissen, J.G.M. *et al.* (2001) Skeletons of terrestrial cetaceans and the relationship of whales to artiodactyls. *Nature*, **413**, 277–281.
- 1146Thomas, J.A. & Turl, C.W. (1990) Echolocation characteristics and range detection threshold in a false killer whale (*Pseudorca crassidens*), pp. 321-334 in Thomas, J. & Kastelain, R. (eds.) *Sensory abilities of cetaceans*. Plenum Press, New York.
- 1147Thomas, J.A. et al. (1988) Underwater audiogram of a false killer whale (*Pseudorca crassidens*). Journal of the Acoustical Society of America, 84, 936–940.
- 1148Thompson, D'A.W. (1928) On whales landed at the Scottish whaling stations during the years 1908–1914 and 1920– 1927. Scientific Investigations, Fishery Board of Scotland, 3, 1– 40.
- 1149Thompson, P.O. et al. (1979) Mysticete sounds, pp. 403–431 in Winn, H.E. & Olla, B.L. (eds.) Behavior of marine animals, Vol. 3: Cetaceans. Plenum Press, New York.
- 1150Thompson, P.O. et al. (1992) 20-Hz pulses and other vocalizations of fin whales, *Balaenoptera physalus*, in the Gulf of California, Mexico. *Journal of the Acoustical Society of America*, **92**, 3051–3057.
- 1151Tiedemann, R. (1996) Mitochondrial DNA sequence patterns of harbour porpoises (*Phocoena phocoena*) from the North and the Baltic Sea. *Zeitschrift für Säugetierkunde*, **61**, 104–111.
- 1152Tilbury, K.L. *et al.* (1999) Organochlorines in stranded pilot whales (*Globicephala melaena*) from the coast of Massachusetts. Archives of Environmental Contamination and Toxicology, **37**(1), 125–134.
- 1153Tobayama, T. et al. (1973) Records of the Fraser's Sarawak dolphin (Lagenodelphis hosei) in the western North Pacific. Scientific Reports of the Whales Research Institute, 25, 251–263.
- 1154Tolley, K.A. *et al.* (1995) Sexual dimorphism in wild bottlenose dolphins (*Tursiops truncatus*) from Sarasota, Florida. *Journal of Mammalogy*, **76**, 1190–1198.
- 1155Tolley, K.A. et al. (1999) Genetic population structure of

harbour porpoises (*Phocoena phocoena*) in the North Sea and Norwegian waters. *Journal of Cetacean Research and Management*, **1**, 265–274.

- 1156Tolley, K.A. *et al.* (2001) Mitochondrial DNA sequence variation and phylogeographic patterns in harbour porpoises (*Phocoena phocoena*) from the North Atlantic. *Conservation Genetics*, **2**, 349–361.
- 1157Tomilin, A.G. (1967) *Cetacea. Mammals of the USSR and Adjacent Countries.* Vol IX. Israel Program for Scientific Translation, Jerusalem (original edition in Russian, 1957).
- 1158Tougaard, J. & Kinze, C.C. (eds.) (1999) Proceedings from the workshop on sperm whale strandings in the North Sea : the event – the action – the aftermath. Romø, Denmark, 26–27 May 1998. Biological Papers 1. Fisheries and Maritime Museum, Esbjerg, Denmark.
- 1159Tregenza, N.J.C. (1992) 50 years of cetacean sightings from the Cornish coast, SW England. *Biological Conservation*, **59**, 65–70.
- 1160Tregenza, N.J.C. & Collet, A. (1998) Common dolphins Delphinus delphis bycatch in pelagic trawl and other fisheries in the northeast Atlantic. *Report of the International Whaling Commission*, 48, 453–459.
- 1161Tregenza, N.J.C. *et al.* (1997) Common dolphin, *Delphinus delphis* L., by-catches in set gill nets in the Celtic Sea. *Report of the International Whaling Commission*, **47**, 835–839.
- 1162Tregenza, N.J.C. et al. (1997) Harbour porpoise (Phocoena phocoena L.) by-catch in set gillnets in the Celtic Sea. ICES Journal of Marine Science, 54, 896–904.
- 1163True, F.W. (1904) The whalebone whales of the western North Atlantic. *Smithsonian Contributions to Knowledge*, **33**, 1–332.
- 1164Tsutsumi, T. *et al.* (1961) Studies on the little toothed whales in the west sea areas of Kyusyu – V. About the food of the little toothed whales. *Bulletin of Faculty of Fisheries, Nagasaki University*, **11**, 10–28.
- 1165Turner, W. (1882) On a specimen of Sowerby's whale (Mesoplodon bidens) captured in Shetland. Proceedings of the Royal Society of Edinburgh, 11, 443–456.
- 1166Tyack, P. (1981) Interactions between singing Hawaiian humpback whales and conspecifics nearby. *Behavioral Ecology and Sociobiology*, 8, 105–116.
- 1167Tyack, P. et al. (2006) Extreme diving behaviour of beaked whale species known to strand in conjunction with use of military sonars. *Journal of Experimental Biology*, **209**(21), 4238–4253.

1168Urquiola, E. Personal communication.

- 1169Valentini, T. *et al.*, (1994) Analysis of the variability in the pigmentation of striped dolphins *Stenella coeruleoalba* (Meyen, 1833) in the central Tyrrhenian Sea, pp. 132–135 in Evans, P.G.H. (ed.) *European research on cetaceans 8*. European Cetacean Society.
- 1170Valsecchi, E. *et al.* (2004) The effects of inbreeding on mortality during a morbillivirus outbreak in the Mediterranean striped dolphin. *Animal Conservation*, **7**, 139– 146.
- 1171 Valverde, J.A. (1996) Notes on a specimen of Blainville's beaked whale *Mesoplodon densirostris* (De Blainville, 1817), stranded on the coast of Doñana, Huelva, southern Spain, pp. 184–189 in Evans, P.G.H. (ed.) *European research on cetaceans – 10*. European Cetacean Society.
- 1172Valverde, J.A. & Caminas, J.A. (1997) The dwarf sperm whale *Kogia simus* (Owen 1866), Physeteroidea, in Spain: a correction, pp. 168–171 in Evans, P.G.H. (ed.) *European research on cetaceans – 10.* European Cetacean Society.
- 1172a Valverde, J.A. & Galan, J.M. (1996) Notes on a specimenof Gervais' beaked whale *Mesoplodon europaeus* (Gervais), Ziphioidea, stranded in Andalucia, southern Spain, pp. 177–183 in Evans, P.G.H. (ed.) *European research* on cetaceans – 10. European Cetacean Society.
- 1173 Vanderlaan, A.S.M. et al. (2003) Characterization of North

Atlantic right-whale (*Eublalaena glacialis*) sounds in the Bay of Fundy. *IEEE Journal of Oceanic Engineering*, **28**, 164–173.

- 1174Vazquez, R. et al. (1996) Varamento masivo de Delphinus delphis en Galicia no 1995. Eubalaena, 9, 22–27 (in Spanish).
- 1175Verboom, W.C. & Kastelein, R.A. (1997) Structure of harbour porpoise (*Phocoena phocoena*) click train signals, pp. 343–363 in Read, A.J. *et al.* (eds.) *The biology of the harbour porpoise*. De Spil, Woerden, Netherlands.
- 1176Verfuß, U.L. et al. (2005) Spatial orientation in echolocating harbour porpoises (*Phocoena phocoena*). Journal of Experimental Biology, 208, 3385–3394.
- 1177Verwey, J. & Wolff, W.J. (1982) The bottlenose dolphin (*Tursiops truncatus*), in Reijnders, P.J.H. & Wolff, W.J. (eds.) *Marine mammals of the Wadden Sea*. Balkema, Rotterdam.
- 1178Vikingsson, G. (1993) Northern bottlenose whale (*Hyperoodon ampullatus*). Availability of data and status of research in Iceland. NAMMCO SC-WG/NBK1/7 1–4.
- 1179Vikingsson, G.A. & Kapel, F.O. (eds.) (2000) *Minke, harp and hooded seals: major predators in the North Atlantic ecosystem* Scientific Publications Volume 2, NAMMCO, Tromsø.
- 1180Viney, M. Personal communication.
- 1181Viney, M.& Fairley, J.S. (1983) A stranding of a True's beaked whale *Mesoplodon mirus* in Co. Mayo. *Irish Naturalists' Journal*, **21**, 163–164.
- 1182Vinther, M. (1999) Bycatches of harbour porpoise (*Phocoena phocoena*, L.) in Danish set-net fisheries. *Journal of Cetacean Management and Research*, **1**, 123–135.
- 1183Vinther, M. & Larsen, F. (2004) Updated estimates of harbour porpoise (*Phocoena phocoena*) bycatch in the Danish North Sea bottom-set gillnet fishery. *Journal of Cetacean Management and Research*, **6**, 19–24.
- 1184Viricel, A. (2006) *Spatial and social structure of the common dolphin* Delphinus delphis *in the Northeast Atlantic inferred from genetic data.* MSc thesis, Graduate School of the College of Charleston.
- 1185Visser, I.N. & Makelainen, P. (2000) Variation in eye-patch shape of killer whales (*Orcinus orca*) in New Zealand waters. *Marine Mammal Science* **16**, 459–469.
- 1186Vladykov, V.D. (1946) Etude sur les mammifères aquatiques. IV. Nourriture du marsouin blanc ou beluga (*Delphinapterus leucas*) du fleuve St Laurent. *Contributions de Department des Pecheries*, Quebec, No. 17 (in French).
- 1187Vonk, R. & Martin, V. (1988) First list of odontocetes from the Canaries, pp. 31–35 in Evans, P.G.H. (ed.) *European research on cetaceans – 2*. European Cetacean Society.
- 1188Wada, S. (1991) Genetic distinction between two minke whale stocks in the Okhotsk Sea coast of Japan. *Report of the International Whaling Commission* (SC/43/Mi32).
- 1189Wada, S. & Numachi, K. (1991) Allozyme analyses of genetic differentiation among the populations and species of the *Balaenoptera*. *Report of the International Whaling Commission, Special Issue*, **13**, 125–154.
- 1190Wada, S. et al. (1991) Genetic variability and differentiation of mitochondrial DNA in minke whales. *Report of the International Whaling Commission, Special Issue*, **13**, 203–216.
- 1191Wade, P.R. & Gerrodette, T. (1993) Estimates of cetacean abundance in the eastern tropical Pacific. *Report of the International Whaling Commission*, **42**, 533–539.
- 1192Waerebeek, K. van *et al.* (1997) Cuvier's beaked whale *Ziphius cavirostris* in the North Sea, with a first record for the Netherlands (Scheldt Estuary). *Lutra*, **40**, 1–8.
- 1193Walker, D. *et al.* (2001) True's beaked whale a first confirmed live sighting for the eastern North Atlantic. *Orca*, **2**, 63–66.
- 1194Walker, D. *et al.* (2001) The status and distribution of beaked whales (Ziphiidae) in the Bay of Biscay, pp. 278–282 in Evans, P.G.H. (ed.) *European research on cetaceans 15*. European Cetacean Society.
- 1195Waller, G.H. & Tyler, N.J.C. (1979) Observations on Lagenorhynchus acutus stranded on the Yorkshire coast. The

Naturalist, **104**, 61–64.

- 1196Walton, M.J. (1997) Population structure of harbour porpoises *Phocoena phocoena* in the seas around the UK and adjacent waters. *Proceedings of the Royal Society of London Series B*, **264**, 89–94.
- 1197Wang, J.Y. *et al.* (1995) Records of Cuvier's beaked whales (*Ziphius cavirostris*) from Taiwan, Republic of China. *Asian Marine Biology*, **12**, 111–118.
- 1198Waring, G.T. *et al.* (1990) Incidental take of marine mammals in foreign fishery activities off the northeaster United States, 1977–1988. *Fisheries Bulletin, U.S.*, **88**, 347– 360.
- 1199Waring, G.T. et al. (2001) U.S. Atlantic and Gulf of Mexico marine mammal stock assessments – 2001. NOAA Technical Memorandum NMFS-NE-168.
- 1200Waring, G.T. et al. (2005) Distribution and density estimates of cetaceans along the Mid-Atlantic Ridge during summer 2004, pp. 297–298 in 16th Biennial Conference on the Biology of Marine Mammals, December 12–16, San Diego, CA.
- 1201Waters, S. & Whitehead, H. (1990) Aerial behaviour in sperm whales. *Canadian Journal of Zoology*, 68, 2076–2082.
- 1202Watkins, W.A. (1986) Whale reactions to human activities in Cape Cod waters. *Marine Mammal Science*, **2**, 251–262.
- 1203Watkins, W.A. (1995) Fin whale sounds, pp. 11–13 in Evans, P.G.H. & Nice, H. (eds.) European research on cetaceans – 9. European Cetacean Society.

1204Watkins, W.A. Personal communication.

- 1205Watkins, W.A. & Schevill, W.E. (1972) Sound source location by arrival-times on a non-rigid three-dimensional hydrophone array. *Deep-Sea Research*, **19**, 691–706.
- 1206Watkins, W.A. & Schevill, W.E. (1976) Right whale feeding and baleen rattle. *Journal of Mammalology*, **57**, 58–66.
- 1207Watkins, W.A. *et al.* (1984) Fin whale, *Balaenoptera physalus*, tracked by radio in the Irminger Sea. *Rit Fiskideildar*, **8**, 1– 14.
- 1208Watkins, W.A. *et al.* (1985) Sperm whale acoustic behaviors in the southeast Caribbean. *Cetology*, **49**, 1–15.
- 1209Watkins, W.A. et al. (1987) The 20-Hz signals of finback whales (Balaenoptera physalus). Journal of the Acoustical Society of America, 82, 1901–1912.
- 1210Watkins, W.A. *et al.* (1993) Sperm whales tagged with transponders and tracked underwater by sonar. *Marine Mammal Science*, **9**, 55–67.
- 1211 Watkins, W.A. et al. (1994) Fishing and acoustic behavior of Fraser's dolphin (*Lagenodelphis hosei*) near Dominica, southeast Caribbean. *Caribbean Journal of Science*, **30**, 76–82.
- 1212Watson, L. (1981) Sea guide to whales of the world. Dutton, New York
- 1213Weilgart, L.S. (1990) Vocalizations of the sperm whale (Physeter macrocephalus) of the Galapagos Islands as related to behavioural and circumstantial variables. PhD dissertation, Dalhousie University, Halifax.
- 1214Weilgart, L.S. & Whitehead, H. (1990) Vocalizations of the North Atlantic pilot whale (*Globicephala melas*) as related to behavioral contexts. *Behavioral Ecology and Sociobiology*, 26, 399–402.
- 1215Weir, C.R. (2001) Sightings of beaked whale species (Cetacea: Ziphiidae) in the waters to the north and west of Scotland and the Faroe Islands, pp. 239–243 in Evans, P.G.H. *et al.* (eds.) *European research on cetaceans 14*. European Cetacean Society.
- 1216Weir, C.R. *et al.* (2001) Cetaceans of the Atlantic Frontier, north and west of Scotland. *Continental Shelf Research*, **21**, 1047–1071.
- 1217Weiss, B.M. *et al.* (2006) Vocal behavior of resident killer whale matrilines with newborn calves: the role of family signatures. *Journal of the Acoustical Society of America*, **119**(1), 627–635.
- 1218Wells, D.E. *et al.* (1994) Organochlorine residues in harbour porpoise and bottlenosed dolphins stranded on the coast

of Scotland 1988–1991. *Science of the Total Environment*, **151**, 77–99.

- 1219Wells, D.E. et al. (1997) Patterns of organic contaminants in marine mammals with reference to sperm whale strandings, pp. 91–104 in Jacques, T.G. & Lambertsen, R.H. (eds.) Sperm whale deaths in the North Sea. Science and management. Bulletin de L'Institut Royal des Sciences Naturelles de Belgique. Biologie, 67 (suppl.).
- 1220Wells, R.S. & Scott, M.D. (1999) Bottlenose dolphin, pp. 137–182 in Ridgway, S.H. & Harrison, R. (eds.) *Handbook of marine mammals*, Vol. 6. Academic Press, London.
- 1221 Wells, R.S. *et al.* (1987) The social structure of free-ranging bottlenose dolphins, pp. 247–305 in Genoways, H.H. (ed.) *Current mammalogy*, Vol. 1. Plenum Press, London.
- 1222Welsh, M.J. *et al.* (1992) Characterization of a cetacean morbillivirus isolated from a porpoise (*Phocoena phocoena*). *Archives of Virology*, **74**, 631–641.
- 1223Werth, A. (2000) A kinematic study of suction feeding and associated behavior in the long-finned pilot whale, *Globicephala melas* (Traill). *Marine Mammal Science*, **16**(2), 299–314.
- 1224Westgate, A.J. (2005) *Population structure and life history of short-beaked common dolphins* (Delphinus delphis) *in the North Atlantic.* PhD thesis, Duke University, NC.
- 1225Westgate, A.J *et al.* (1995) Diving behaviour of harbour porpoises, *Phocoena phocoena. Canadian Journal of Fisheries and Aquatic Sciences*, **52**, 1064–1073.
- 1226Westgate, A.J. *et al.* (1996) Concentrations and accumulation patterns of organochlorine contaminants in the blubber of harbour porpoises, *Phocoena phocoena*, from the coast of Newfoundland, the Gulf of St Lawrence and the Bay of Fundy/Gulf of Maine. *Environmental Pollution*, **90**, 1–14.
- 1227WGMME (2005) ICES. Report of the working group on marine mammal ecology. 9–12 May 2005, Savolinna, Finland
- 1228White, R. & Webb, A. (1995) Coastal birds and marine mammals of mid Dorset. JNCC, Peterborough.
- 1229Whitehead, H. (1987) Social organization of sperm whales off the Galapagos: implications for management and conservation. *Report of the International Whaling Commission*, **37**, 195–199.
- 1230Whitehead, H. (1998) Cultural selection and genetic diversity in matrilineal whales. *Science*, **282**, 1708–1711.
- 1231Whitehead, H. (2002) Sperm whale Physeter macrocephalus, pp. 1163–1172 in Perrin, W.F. et al. (eds.) Encyclopaedia of marine mammals. Academic Press, San Diego, CA.
- 1232Whitehead, H. (2003) Sperm whales. Social evolution in the ocean. University of Chicago Press, Chicago.
- 1233Whitehead, H. & Carlson, C. (1988) Social behavior of feeding finback whales off Newfoundland: comparisons with the sympatric humpback whale. *Canadian Journal of Zoology*, **66**, 217–221.
- 1234Whitehead, H. & Carscadden, J.E. (1985) Predicting inshore whale abundance – whales and capelin off the Newfoundland coast. *Canadian Journal of Fisheries and Aquatic Science*, **42**, 976–981.
- 1235Whitehead, H. & Glass, C. (1988) Orcas (killer whales) attack humpback whales. *Journal of Mammalogy*, **66**, 183–185.
- 1236Williams, A. *et al.* (1999) *Cetaceans in the Bay of Biscay.* Unpublished report, Biscay Research Programme.
- 1237Williams, A.D. *et al.* (1999) Seasonal variation in the occurrence of beaked whales in the southern Bay of Biscay, pp. 275–280. In Evans, P.G.H. *et al.* (eds.) *European research on cetaceans 13*. European Cetacean Society.
- 1238Williams, R. *et al.* (2002) Behavioural responses of killer whales (*Orcinus orca*) to whale-watching boats: opportunistic observations and experimental approaches. *Journal of Zoology*, **256**, 255–270.
- 1239Williamson, G.R. (1963) Common porpoise from the stomach of a Greenland shark. *Journal of the Fisheries*

Research Board of Canada, 20, 1085–1086.

- 1240 Wilson, B. (1995) The ecology of bottlenose dolphins in the Moray Firth, Scotland: a population at the northern extreme of the species' range. Dissertation, University of Aberdeen.
- 1241 Wilson, B. *et al.* (1997) Habitat use by bottlenose dolphins: seasonal distribution and stratified movement patterns in the Moray Firth, Scotland. *Journal of Applied Ecology*, **34**, 1365–1374.
- 1242Wilson, B. et al. (1999) Epidermal diseases in bottlenose dolphins: impacts of natural and anthropogenic factors. Proceedings of the Royal Society of London Series B, 266, 1077– 1083.
- 1243 Wilson, B. *et al.* (1999) Estimating size and assessing trends in a coastal bottlenose dolphin population. *Ecological Applications*, **9**, 288–300.
- 1244Wilson, B. *et al.* (2004) Considering the temporal when managing the spatial: a population range expansion impacts protected areas-based management for bottlenose dolphins. *Animal Conservation*, **7**, 331–338.
- 1245Wilson, D.E. & Reeder, D.M. (2005) Mammal species of the world. A taxonomic and geographic reference. John Hopkins University Press, Baltimore, MD.
- 1246 Wimmer, T. & Whitehead, H. (2004) Movements and distribution of northern bottlenose whales, *Hyperoodon ampullatus*, on the Scotian Shelf and in adjacent waters. *Canadian Journal of Zoology*, **82**, 1782–1794.
- 1247Winn, H.E. & Perkins, P.J. (1976) Distribution and sounds of the minke whale, with a review of mysticete sounds. *Cetology*, **19**, 1–11.
- 1248Winn, H.E. *et al.* (1970) Sounds and behavior of the northern bottlenosed whale. *Conference on Biological Sonar and Diving Mammals*, **7**, 53–59.
- 1249Winn, H.E. *et al.* (1986) The distributional biology of the right whale *(Eubalaena glacialis)* in the western North Atlantic, pp. 129–138 in Brownell, R.L. Jr. *et al.* (eds.), *Right whales: past and present status.* Special Issue No. 10, International Whaling Commission, Cambridge.
- 1250Witte, R.H. *et al.* (1998) Increase of the harbour porpoise *Phocoena phocoena* in the Dutch sector of the North Sea. *Lutra*, **40**, 33–40.
- 1251Wood, C.J. (1998) Movement of bottlenose dolphins around the south-west coast of Britain. *Journal of Zoology*, 246, 155–163.
- 1252Woodley, T.H. & Gaskin, D.E. (1996) Environmental characteristics of North Atlantic right and fin whale habitat in lower Bay of Fundy, Canada. *Canadian Journal of Zoology*, 74, 75–84.
- 1253Wurtz, M. & Marrale, D. (1991) On stomach contents of

striped dolphins (*Stenella coeruleoalba*, Meyen 1933) from the Ligurian coast, central Mediterranean Sea, pp. 62–64 in Evans, P.G.H. (ed.) *European research on cetaceans* – 5. European Cetacean Society.

- 1254Wurtz, M. et al. (1992) Cephalopods from the stomachs of a Risso's dolphin (*Grampus griseus* Cuvier, 1812) from the Ligurian Sea, Central Mediterranean. Journal of the Marine Biological Association of the UK, **72**, 861–867.
- 1255Yablokov, A.V. (1994) Validity of Soviet whaling data. *Nature*, **367**, 108.
- 1256Yano, K. & Dahlheim, M.E. (1995) Killer whale, *Orcinus orca*, depredation on longline catches of bottomfish in the southeastern Bering Sea and adjacent waters. *Fishery Bulletin*, **93**, 355–372.
- 1257Yochem, P. & Leatherwood, S. (1985) The blue whale, pp. 193–240 in Ridgway, S.H. & Harrison, R. (eds.) *Handbook of marine mammals*, Vol. 3. Academic Press, London.
- 1258Yonekura, M. et al. (1980) On the external characters of Globicephala macrorhynchus off Taiji, Pacific coast of Japan. Scientific Report of the Whales Research Institute, **32**, 67–95.
- 1259Young, D.D. & Cockcroft, V.G. (1994) Diet of common dolphin (*Delphinus delphis*) off the south east coast of southern Africa: opportunism or specialization? *Journal of Zoology*, 234, 41–53.
- 1260Young, K. *et al.* (1999) Sowerby's beaked whale (*Mesoplodon bidens*) sighting off the Island of Madeira, p. 110 in Evans, P.G.H. *et al.* (eds.) *European research on cetaceans 13*. European Cetacean Society.
- 1261 Yuen, M.M.L. *et al.* (2007) The perception of complex tones by a false killer whale (*Pseudorca crassidens*). *Journal of the Acoustical Society of America*, **121**(3), 1768–1774.
- 1262Zachariassen, P. (1993) Pilot whale catches in the Faroes, 1709–1992. *Report of the International Whaling Commission, Special Issue*, **14**, 69–88.
- 1263Zanardelli, M. *et al.* (1990) Underwater signals by striped dolphins, p. 69 in Evans, P.G.H. *et al.* (eds.) *European research on cetaceans 4.* European Cetacean Society.
- 1264Zegers, B.N. *et al.* (2005) Levels of hexabromocyclododecane in harbor porpoises and common dolphins from western European seas, with evidence for stereoisomer-specific biotransformation by cytochrome P450. *Environmental Science and Technology*, **39**, 2095–2100.
- 1265Zimmer, W.M.X. et al. (2005) Echolocation clicks of freeranging Cuvier's beaked whales (*Ziphius cavirostris*). Journal of the Acoustical Society of America, 117, 3919–3927.
- 1266Zonfrillo, B. *et al* (1988) Notes on a Risso's dolphin from Argyll, with analyses of its stomach contents and mercury levels. *Glasgow Naturalist*, **1988**, 297–303.