DAHLIAS 2022

Ednie Flower Bulbs



To our Valued Dahlia Customer:

It is with great pleasure that we present our 2022 Dahlia Catalog for the coming season. Much work has gone into this new catalog to offer you an updated assortment. We have removed several varieties that have been troublesome over the past few years, and have added in some new varieties. The new varieties are marked on each page.

2021 was a challenging Dahlia Season in many aspects. Many of the issues stemmed from the warm weather last fall. Although, the weather is out of our control, we have put many things in place for 2022 to improve the tuber quality. Later and different washing methods will be the two biggest changes. Also, as mentioned above we removed from our assortment the varieties that do not handle the washing process well in order to sell, only the highest quality tubers.

As we face a new season filled with many uncertainties and many challenges, be sure that we are here to assist you. You may contact us at GrowerSupport@EdnieFlowerBulb.com. Simple things such as correct scheduling and combination shipments can help to combat rising fuel costs.

We are looking forward to your orders once again. Many of you are repeat customers, some for more than 50 years. Thank you for your past business. If you are a new customer... Welcome!!

Please contact your Ball Seed sales representative directly or call the main office of Ball Seed with your orders or questions you may have. Remember, first come – first serve, so order soon to assure best selection. We are available 6 days a week, always closed on Sunday.

We wish you a successful year, so we will have one as well.

Happy Growing! Ednie Flower Bulbs

Table of Contents

Decorative, Giant Flowered, Over 10" flowers	8-10
Decorative, Large Flowered, 8" to 10" flowers	11-12
Decorative, Medium Flowered, 6" to 8" flowers	13-14
Decorative, Small Flowered, Under 6" flowers	15-20
Waterlily	21-22
Ball, Over 2" flowers	23-30
Pompon, Under 2" flowers	31
Cactus & Semi-Cactus	32
Anemone	33
Single	34
Miscellaneous	34
Culture Guide & Practical Tips	35-37
Table of Content	38-39

🙄 = cut flower









GIANT FLOWERED DECO



Café au Lait Rosé 250 mm / 10"

Contraction of the contraction o

6344



Emory Paul 270 mm / 10.5"



Fairway Spur 250 mm / 10''



Bohemian Spartacus 250 mm / 10"

34



Clyde's Choice 250 mm / 10''





Collins and the





Fleurel 250 mm / 10"





Jocondo 250 mm / 10''

34



Hamari Gold 250 mm / 10''



Gitt's Perfection 250 mm / 10"

Lavender Perfection 250 mm / 10"

Ednie Flower Bulbs



Lavender Ruffles 250 mm / 10''

Colli



Kelvin Floodlight 250 mm / 10''

34

Mingus Alex 250 mm / 10''

344





Shiloh Noelle 250 mm / 10''



Sir Alf Ramsey 250 mm / 10"



Wanda's Aurora 250 mm / 10"



White Perfection 250 mm / 10"

34L



Wyn's Farmer John 220 mm / 8.5''



CORATIVE DEC



Almand's Joy 200 mm / 8''

Contraction of the second



Bristol Stripe 220 mm / 8.5"



La Luna 250 mm / 10"




Babylon Purple 200 mm / 8''

Babylon Red 240 mm / 9.5''

94



Co-



Babylon Bronze 220 mm / 8.5''



Libeccio 200 mm / 8''




Lilac Time 200 mm / 8"



Mikayla Miranda 200 mm / 8''

69 H



94

Tyrell 200 mm / 8''




Snowbound 200 mm / 8"





Spartacus 220 mm / 8.5'' 34H



Red Labyrinth 200 mm / 8''



Strawberry Ice 220 mm / 8.5''



Vassio Meggos 200 mm / 8''

34

34

94 4

CORATIVE DEC



Anna Cornelia




Contraste 150 mm / 6''

6344



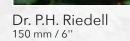
American Dawn 150 mm / 6''



Break Out 160 mm / 6.5''



Dazzling Magic



3







Lady Liberty



Nicholas 150 mm / 6"

34

Collins and the



Patches 150 mm / 6"

Collins and the

Hes



Renate Tozio 170 mm / 6.5''



Seduction 150 mm / 6"

Peaches

170 mm / 6.5"



Tangerine Dream 170 mm / 6.5"

Collins -



Thomas A. Edison 170 mm / 6.5''

34H



CORATIVE DEC



Baccara 140 mm / 5.5"



Arbatax 100 mm / 4''



69

Blue Bell 110 mm / 4.5''



American Sun 110 mm / 4.5''




Colli



6344

Bluetiful 100 mm / 4"



Caramel Antique 110 mm / 4.5''



Bonesta 100 mm / 4''





Crème de Cognac 100 mm / 4''





Contraction of the second

Daisy Duke 80 mm / 3''

COLL.







Diana's Memory 120 mm / 4.5''

Ednie Flower Bulbs



Diva Us 120 mm / 4.5"

Collins and the



David Howard 100 mm / 4''

69

34H

Esli 80 mm / 3''





Fluffles 130 mm / 5"



Contraction of the second

COLL.

Hapet Daydream 130 mm / 5''

1469



French Cancan 140 mm / 5.5''



Ginger Snap 120 mm / 4.5''

Co-







Irish Pinwheel

130 mm / 5"



Karma Amora® 150 mm / 6''

17

Karma Gold ® 130 mm / 5''



Karma Lagoon® 120 mm / 4.5''



Karma Naomi® 140 mm / 5.5''



Karma Prospero® 150 mm / 6''

69 H



Coll

Manoa 100 mm / 4"



La Recoleta 70 mm / 3''



Contraction of the second seco



Love of my life 34H



Milena Fleur 130 mm / 5''



Kick Off 100 mm / 4''



Myrthe 120 mm / 4.5''

Collins and the second second



Night Silence 120 mm / 4.5"



Orange Pekoe

Collins and the




Pink Magic 110 mm / 4.5''

Pink Runner

120 mm / 5"

Collins and the

34



Orange Girl

COLL.



CO L

Princesse Elisabeth 100 mm / 4"



Purple Flame 120 mm / 4.5''



Red Runner 110 mm / 4.5''

1463

Orange & Snow 130 mm / 5''









Salmon Runner 110 mm / 4.5"



Strawberry Cream 90 mm / 3.5''



Sweet Love

Collins and the



Seattle 150 mm / 6"

Contraction of the second seco

6344





Snowstorm 110 mm / 4.5''



Seniors Hope 120 mm / 4.5"



Silver Years

Collins and the



Sweet Nathalie

COLL.

Ednie Flower Bulbs

WATERLILY



Berner Oberland 150 mm / 6''



Karma Maarten Zwaan® 140 mm / 5.5'' 34



69

Mister Frans 140 mm / 5.5''



Eternal Snow 130 mm / 5''



Glory van Heemstede 120 mm / 4.5''

6944








Sam Hopkins 130 mm / 5''

Contraction of the second seco



Yvonne 120 mm / 4.5''



Rancho 150 mm / 6''





Peace Pact 140 mm / 5.5''





Yelno Harmony 120 mm / 4.5"

BALL



American Sunset 100 mm / 4''



Bistro 90 mm / 3.5''



23

Black Diamond 100 mm / 4''



Babette 100 mm / 4''

34



Beatrice 100 mm / 4"

Call.



Blyton Softer Gleam 80 mm / 3''





Bonanza 90 mm / 3.5''



Boom Boom White 90 mm / 3.5"

94



Boy Scout 70 mm / 3''

Contraction of the second











Checkers 140 mm / 5.5"

Ednie Flower Bulbs



Chimacum Davi 100 mm / 4''

34

Copper Boy 100 mm / 4''

944 1

34H

Caro

100 mm / 4"





Cornel 100 mm / 4''



Doris Duke 80 mm / 3''

Collins and the

Contraction of the second

Collins and the



Downham Royal





Cryfield Harmony



Genova 70 mm / 3"

80 mm / 3"

Ednie Flower Bulbs



Golden Scepter 70 mm / 3''

Eveline 100 mm / 4''



Happy Halloween 120 mm / 4.5'' 25

Colli





Isabel 80 mm / 3''






Ivanetti 80 mm / 3''



Jomanda 80 mm / 3''

Collins and the





Jowey Chantal 90 mm / 3.5" 63



Jowey Frambo 100 mm / 4'' Ednie Flower Bulbs

130 mm / 5"



Call

Jowey Joshua 110 mm / 4.5''



Jowey Linda 110 mm / 4.5''

34H



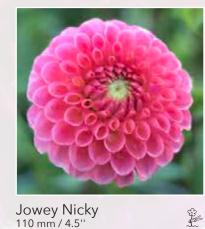
COLL.

Janick's Symphony 100 mm / 4"





Jowey Martina 90 mm / 3.5''



Jowey Nicky 110 mm / 4.5''

Collins of the second s

Contraction of the second

Collins and the



Jowey Mirella 90 mm / 3.5''

Colli



Jowey Marilyn 120 mm / 4.5''

Julio 90 mm / 3.5''

Collins and the



Lakeland Autumn 120 mm / 4.5''

Ednie Flower Bulbs



34



Makwala 90 mm / 3.5" Linda's Baby 90 mm / 3.5"



Marble Ball 90 mm / 3.5''



Maroon Fox 70 mm / 3''

63



63 L

Contraction of the second seco

Co L

Megan Dean 80 mm / 3''

69



Pink Pearl



Natal 60 mm / 1.5"




Orange Symphony 120 mm / 4.5''

6344



69 11 16

Pink Suffusion 90 mm / 3.5"



Orsett Beauty 90 mm / 3.5"



Pink Sylvia (Sandra) 90 mm / 3.5''

34 Ball

Ednie Flower Bulbs



Polventum Supreme 120 mm / 4.5"

Ryecroft Jan 90 mm / 3.5''

Ednie Flower Bulbs



Red Cap 90 mm / 3.5"

Colli



34

69

COLL.

Red Fox 80 mm / 3''

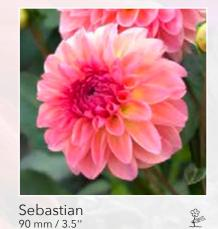
Red Symphony 120 mm / 4.5"

Collins and the



Salsa 34 70 mm / 3''

Robann Regal 90 mm / 3.5''



Sebastian 90 mm / 3.5"




Sefton Silvertop

29




Collins and the





Snoho Sonia 100 mm / 4"




Snowcap 90 mm / 3.5"



Sylvia 110 mm / 4.5''





Wizard of Oz 80 mm / 3''

Contraction of the second seco



90 mm / 3.5"



Wine Eyed Jill 90 mm / 3.5''



Yellow Symphony 120 mm / 4.5''

6344



White Wizard (Light Wizard) 80 mm / 3"



Zundert Mystery Fox 80 mm / 3" 30

POMPON



Burlesca 60 mm / 1.5"

Contraction of the second



Stolze von Berlin 60 mm / 1.5"



White Aster 60 mm / 1.5''



Butercup 40 mm / 1.5"



Franz Kafka 50 mm / 2''

Call



Rocco 40 mm / 1.5"

CACTUS & SEMI-CACTUS



Apricot Star 160 mm / 6.5"



Chat Noir 150 mm / 6"



Karma Bon Bini® 100 mm / 4''



Karma Sangria® 150 mm / 6"

Collins and the

Coll.

Contraction of the second seco



Myrtle's Folly 200 mm / 8''



Omega 200 mm / 8''



Preference 120 mm / 4.5"



Penhill Autumn Shade 200 mm / 8"



Vancouver 150 mm / 6''


ANEMONE



Bon Odori 100 mm / 4''



Rockstar 100 mm / 4''



Take Off 90 mm / 3.5''



Mambo 130 mm / 5''



Polka 130 mm / 5''



Platinum Blonde 90 mm / 3.5"

SINGLE



HS Date 100 mm / 4''



HS Princess 100 mm / 4''

MISCELLANEOUS



Imperialis White



Imperialis 120 mm / 4.5''

Practical Tips Cut flower production of Dahlias

Planting material

We sell #1 size tuber clumps. Not Individual tubers. Dahlia clumps will produce more shoots because they have more eyes on the clump.

Storage

Storage in crates at a temperature of 46°F (8°C) until planting. Open the crates/boxes and bags for ventilation. Avoid strong fans that may cause tubers to dry out.

Types of Dahlias



Pompon



Small & Medium Decorative



Cactus



Large & Giant **Decorative**

Soil

Dahlias will grow in any type of soil. The ideal pH value is 6 to 7. Applying lime will increase the pH. Good drainage is necessary to keep the underground parts of the plant from rotting; this means that water should drain quickly following heavy rainfall. Dahlias have large leaf surfaces and transpire large quantities of water. This water can be absorbed by the roots only when soil moisture levels are adequate. For these reasons, frequent monitoring of the soil moisture is important. Water thoroughly when planting, then lightly until plants are established. As plants grow larger, increase watering frequency. Drip irrigation is recommended. Insufficient moisture results in slow growth, fewer flowers and leaf yellowing.

Nutrients

The soil must contain adequate levels of potassium and phosphate. If the level of phosphate is too low, apply to the soil before planting.

Potassium can also be applied before planting. Incorporate the potassium and phosphate thoroughly into the upper 6" (15cm) of soil. The application of nitrate can influence the vegetative development during the growth period. Monitor the colour of the leaves (they should remain bright green) and strive for a continuous development of leaves and flowers. A nitrate deficiency will result in short plants with a pale leaf colour, but too much nitrate will produce straggling, limp plants, with fewer flowers.

Planting period

Soil should be at least 55°F (13°C) before planting. Planting into cold soil raises the chance of rotting tubers. Dahlias grow best at air temperatures between 60-75°F (15-25°C), but can withstand cooler, or warmer temperatures, they will not tolerate any frost.

Planting density and planting

Standard spacing is two rows, 15-18" (38-45cm) apart in a 3-4" (1-1.2m) wide bed. Space plants 18" (45cm) apart down the row, in an alternating pattern. Use wider spacing for cultivars with a large, more spreading habit. Cover the crown of the tuber on which the growth eyes are located with 1" (2-3cm) of soil. Tubers should be horizontal or pointing down.

Bloom period

Dahlias begin to bloom 10-12 weeks after planting, and continue until frost. Growing in a high tunnel may protect plants from early frosts. Dahlias in the field can be protected from a light frost by running sprinklers on them throughout the night, until air temperatures are above freezing the following morning.

Weed control

Weeds can be controlled by the

use of mulch, manual weeding, or herbicides. Start with a weed free planting bed. Read and follow all chemical labels to ensure the product is labelled for Dahlias. Many growers plant dahlias in landscape fabric to control weeds, and conserve moisture. If grown in landscape fabric in areas with high heat, spread clean straw on the fabric to reduce heat gain from the sun.

Support

Tall dahlias need support. The weight of the plant and its flowers is so great that high wind and heavy rain can knock the plants to the ground. Use Hortonova Crop Support Netting, or Gloeckner Welded Wire Flower Support (Both available on page 118 of the Gloeckner supply catalog.), placed horizontally over the dahlias, soon after planting. Include intermediate supports along the sides of the bed. Growers have also been successful using the Florida Tomato Weave method of staking.

Disbudding

To produce long attractive stems and larger flowers, growers may remove axillary shoots. A dahlia plant continues to produce new offshoots. Harvesting the flowers stimulates this and makes it possible to continue harvesting over a long period. Some growers remove the central stem with a hard "pinch" to encourage earlier branching.

Harvesting flowers

For uniform flower maturity, it is important to cut the flowers every day. On warm days harvest early in the morning or late in the afternoon. Harvest half to fully open, depending on your needs. Cut long stems to encourage the plant to produce more long stems. Bunching can be done immediately in the field or later in the processing facility. Remove the lowest leaves. Trim the flower stems in each bunch to the desired length and place them in a waterfilled container. Use a chlorine tablet to prevent bacterial growth.

Storing flowers

Place the flowers in a cooler at 35°F (2°C) use a holding solution to extend vase life and keep the water in the bucket clean. Dahlias are best "picked today, and sold tomorrow". Holding dahlias overnight in a cooler has shown to reduce premature wilting. Dahlias do not store well for long periods. Pick new and compost the old.



Pests and diseases

Various pests and diseases can affect the production of dahlias for cut flowers. Here are the most common ones accompanied by their control measures. Remember to consider hygiene and to start with healthy starting material. Prevention is better than a cure. Foliage or flowers damaged by insects or disease will not recover. If the problem is addressed, new growth should be fine.

Cause	Symptons	Prevention/control
Dahlia smut (Entyloma dahliae)	Light green to yellow round spots and sometimes angular spots bounded by veins appear primarily on the lowest leaves and measure up to 7/16" (2-10mm) across. The infection occurs mainly during flowering and then particularly under humid conditions.	Use a generous crop rotation period. Choose a planting density that will allow the foliage to dry quickly after rainfall. Remove and destroy diseasedand dead plant parts. If necessary, spray with a fungicide according to instructions.
Aerial stalk rot (Sclerotinia sclerotiorum)	The sudden weakening of one or more stalks on a plant is a symptom of this disease. Large sclerotia with the appearance of rat faeces form inside the hollow stems. Damage occurs primarily on plots that are regularly used for producing host plants such as Dahlia, beans, Chrysanthemum, Liatris and potatoes.	In case of an infestation, spray with a fungicide according to instructions. Remove and destroy diseased plants along with neighbouring plants. Steam infected soil. Use a generous crop rotation period.
Aphids	The upper leaves of young shoots become misshapen or tightly curled. Clusters off black or green aphids can be found on the undersides of these leaves and sometimes on young stems and flower stems as well.	If necessary, spray with a insecticide according to instructions.
Spider mite	Affected leaves turn dark brown in places and fall off prematurely. These symptoms are generally caused by Tetranychus urticae (Red Spider Mite) that occurs on many host plants. Hot dry weather increases the reproduction rate of spider mites.	Spray regularly and according to the instructions with an agent that controls red spider mite.
Thrips (Thrips tabaci)	Affected plants display a noticeably slowed rate of growth. Often, the lowest leaves are shaped normally but the younger leaves are highly misshapen. Flower formation is also disrupted. Hot dry weather increases the reproduction rate of thrips.	Spray with insecticide according to instructions. Be sure to treat the tips of the buds thoroughly.

Table of Content

Name	Page
Almand's Joy	11
American Dawn	13
American Sun	15
American Sunset	23
Anna Cornelia	13
Apricot Star	32
Arabian Night	15
Arbatax	15
Babette	23
Babylon Bronze	11
Babylon Purple	11
Babylon Red	11
Baccara	15
Beatrice	23
Berner Oberland	21
Bistro	23
Black Diamond	23
Blue Bell	15
Bluetiful	15
Blyton Softer Gleam	23
Bohemian Spartacus	8
Bon Odori	33
Bonanza	24
Bonesta	16
Boom Boom White	24
Boy Scout	24
Break Out	13
Bristol Stripe	11
Brown Sugar	24
Burlesca	31
Buttercup	31
Ednia Flamor Rulls	

e		
1	Café au Lait	
3	Café au Lait Rosé	
5	Caitlin's Joy	
23	Caramel Antique	
3	Caro	
32	Chat Noir	
5	Checkers	
5	Chimacum Davi	
23	Clearview Debbie	
1	Clydes Choice	
1	Contraste	
1	Copper Boy	
5	Cornel	
23	Cornel Bronze	
21	Crème de Cognac	
23	Cryfield Harmony	
23	Daisy Duke	
5	David Howard	
5	Dazzling Magic	
23	Diana's Memory	
8	Diva Us	
33	Doris Duke	
24	Downham Royal	
6	Dr. P.H. Riedell	
24	Emory Paul	
24	Esli	
3	Eternal Snow	
1	Eveline	
24	Fairway Spur	
31	Feline Yvonne	
31	Fleurel	

8	Fluffles
8	Franz Kafka
24	French Cancan
16	Genova
24	Gerrie Hoek
32	Ginger Snap
24	Gitt's Attention
24	Gitt's Perfection
16	Glory of Heemstede
8	Golden Scepter
13	Hamari Gold
24	Hapet Blue Eyes
25	Hapet Daydream
25	Happy Halloween
16	Hillcrest Suffusion
25	HS Date
16	HS Princess
16	Imperialis
13	Imperialis White
16	Irish Pinwheel
16	Isabel
25	lvanetti
25	Janick's Symphony
13	Jocondo
8	Jomanda
16	Jowey Chantal
21	Jowey Frambo
25	Jowey Joshua
8	Jowey Linda
17	Jowey Marilyn
9	Jowey Martina

Jowey Mirella	27	Milena Fleur
Jowey Nicky	27	Mingus Alex
Julio	27	Mister Frans
Karma Amora®	17	Myrthe
Karma Bon Bini®	32	Myrtle's Folly
Karma Gold®	17	Natal
Karma Lagoon®	18	Nicholas
Karma Maarten Zwaan®	21	Night Silence
Karma Naomi®	18	Omega
Karma Prospero®	18	Orange & Snow
Karma Sangria®	32	Orange Girl
Kelvin Floodlight	9	Orange Pekoe
Kick Off	18	Orange Symphony
La Luna	11	Orsett Beauty
La Recoleta	18	Otto's Thrill
Lady Liberty	14	Patches
Lakeland Autumn	27	Peace Pact
Lavender Perfection	9	Peaches
Lavender Ruffles	9	Penhill Autumn shade
Libeccio	12	Pink Magic
Lilac Bull	27	Pink Pearl
Lilac Time	12	Pink Runner
Linda's Baby	27	Pink Suffusion
Love of my Life	18	Pink Sylvia (Sandra)
Makwala	27	Platinum Blonde
Mambo	33	Polka
Manoa	18	Polventum Supreme
Marble Ball	28	Préference
Maroon Fox	28	Princesse Elisabeth
Megan Dean	28	Purple Flame
Mikayla Miranda	12	Rancho

Ednie Flower Bulbs

Red Cap	29	S
Red Fox	29	S١
Red Labyrinth	12	Sy
Red Runner	19	Ta
Red Symphony	29	Ta
Renate Tozio	14	Tł
Robann Regal	29	Ту
Rocco	31	Va
Rock Star	33	Va
Ryan C	14	W
Ryecroft Jan	29	W
Salmon Runner	20	W
Salsa	29	W
Sam Hopkins	22	W
Seattle	20	W
Sebastian	29	W
Seduction	14	Ye
Sefton Silvertop	29	Ye
Seniors Hope	20	Y٧
Shiloh Noelle	10	Zu
Silver Years	20	
Sir Alf Ramsey	10	
Snoho Sonia	30	
Snow Cap	30	
Snowbound	12	
Snowstorm	20	
Spartacus	12	
Stolze Von Berlin	31	
Strawberry Cream	20	
Strawberry Ice	12	
Sweet Fabienne	30	
Ednie Flower Bulbs		

Sweet Love	20
Sweet Nathalie	20
Sylvia	30
Take Off	33
Tangerine Dream	14
Thomas A. Edison	14
Tyrell	12
Vancouver	32
Vassio Meggos	12
Wanda's Aurora	10
White Aster	31
White Perfection	10
White Wizard (Light Wizard) 30
Wine Eyed Jill	30
Wizard of Oz	30
Wyn's Farmers John	10
Yellow Symphony	30
Yelno Harmony	22
Yvonne	22
Zundert Mystery Fox	30

To order products from our Catalog,

- Please contact your Ball Seed Sales Representative.
- You can also visit www.BallSeed.com.

Order at www.BallSeed.com/WebTrack or Call Ball Seed: (800) 879-BALL Fax: (800) 234-0370 Call Ball Color Link: (800) 686-7380

BallSeed





Ednie East 37 Fredon Marksboro Road Fredon, New Jersey 07860 **Ednie West** 12400 SE Highway 212 Clackamas, Oregon 97015

www.EdnieFlowerBulb.com "From Bulb to Bloom - Quality, Servive and Expertise"