Proceedings 1979 British Crop Protection Conference - Pests and Diseases EVALUATION OF ETRIMFOS AS AN ACARICIDE ON STORED OILSEED RAPE

Lorna M. Stables, Elisabeth A.M. Good, S.J. Chamberlain

Ministry of Agriculture, Fisheries and Food, Agricultural Science Service, Slough Laboratory, London Road, Slough, Berkshire

<u>Summary</u> The admixture of etrimfos emulsion to two ten-tonne lots of stored oilseed rape controlled a widespread infestation of <u>Acarus</u> <u>siro and Glycyphagus destructor</u> in 3-4 weeks, and afforded protection against infestation for up to 24 weeks. The mean initial level of etrimfos on the seed was shown to be 11.8 ppm.

Little breakdown of etrimfos on the seed occurred during the trial, but preliminary results indicate that 95-100% of the compound was lost during a simulated commercial extraction and refinement of the oil.

#### INTRODUCTION

Production of oilseed rape, <u>Brassica napus</u> L., continues to expand in England and Wales. There has been an increase from 5,130 ha grown in 1971 to 65,000 ha in 1978, and the increase is expected to continue. The seed is grown for its oil which is used mainly for the manufacture of edible oils and fats. Some oil is also used in industry, and the residue remaining after extraction is converted into animal food.

Increased production has led to extended storage periods for the seed, and consequently a greater risk of mite attack, which may occur if the moisture content exceeds 8%. Mite infestations in stored oilseed rape have been reported from Canada and France (Mills, 1976; Fleurat Lessard and Anglade, 1973) but they seem to be particularly important in the UK, where even if the seed is initially dried to a safe moisture content, it tends to reabsorb atmospheric moisture during storage (Anon, 1977; Good, Stables and Wilkin, 1977). The principal mites involved in the UK are Acarus siro and Glycyphagus destructor.

In a heavy infestation, the entire contents of many seeds are consumed and

rejection by buyers is likely. The effect of mite infestations on the quality of the oil produced is less well known. Mills, Sinha and Wallace (1978) found no direct relationship between the fat acidity value of the seed, and increased mite populations. They concluded that mites do not directly degrade the fat component, but may add moisture to the environment to promote growth of fungi.

Control of the mites can be achieved by re-drying the seed, but this is not always practicable. Chemical control in the UK was until recently restricted to gamma-HCH admixture, but widespread resistance to this compound in UK strains of A. siro and G. destructor necessitated a search for alternative compounds (Wilkin, 1975). Good <u>et al.</u> (1977) reported that in laboratory tests, pirimiphos-methyl was effective against both gamma-HCH susceptible and resistant strains of these species, and that it successfully controlled a heavy surface infestation on farmstored seed. This compound is now cleared by the UK Pesticides Safety Precautions Scheme for safe use as a pesticide for admixture with oilseeds.

Another compound found to be promising as an acaricide by Stables (in press) and by Good <u>et al</u> (1977) was etrimfos (<u>0</u>-6-ethoxy-2-ethylpyrimidin-<u> $^{h}$ -yl-0.0</u>-dimethyl phosphorothionate). Like pirimiphos-methyl, it controlled both gamma-HCH susceptible and resistant strains of <u>A. siro</u> and <u>G. destructor</u>, and was effective against laboratory strains of <u>Tyrophagus longior</u> and <u>T. putrescentiae</u>. <u>T. longior</u> has occasionally been recorded on English farm-stored oilseed rape while <u>T. putrescentiae</u> was recorded as the dominant species in French stores (Fleurat Lessard and Anglade, 1973). The potential of etrimfos as an acaricide applied to stored oilseed rape was assessed in a field trial. The breakdown of etrimfos on the seed and during the refinement of the extracted oil was also investigated. The fungal flora of treated and control seed was compared.

.

#### MATERIALS AND METHODS

Delivery and treatment of the seed

Forty tonnes of mite-infested oilseed rape, variety Primor, were obtained in January, 1978, from a farm in South Humberside and transported by lorry in two loads to the Laboratory at Slough. The seed was divided into four 10-tonne lots and stored in a nest of 4 metal bins. One lot of seed from each load was sprayed with etrimfos emulsion as it was discharged into the bin, at an intended dose of 10 ppm (Bins 2 and 3). The two other 10-tonne lots were left untreated as controls (Bins 1 and 4). Despite the fact that the seed had twice been subjected to conveying, and to a road journey of about 200 miles, sampling revealed that the mean numbers of mites in the two loads of seed as they were discharged into the bins were 2,600/kg and 600/kg. Most were <u>A. siro</u>, with very few <u>G. destructor</u>. However, the infestation had been very much higher on the farm.

### Physical and biological assessments

At intervals after treatment (Table 1) samples of approximately 200 g were taken using a grain spear, from two sites per bin, and at depths of  $\frac{1}{4}$ m and 1 m at each site. The temperature at each position was recorded by means of a thermistor probe, and the moisture content of each sample was determined using an electrical resistance meter. The samples were weighed and then sieved using a 710  $\mu$ m aperture sieve. After coning and quartering the sievings to a suitable fraction, the number of live mites/kg were counted and identified to genus. A representative number of adults were also mounted on slides and identified to species.

On every occasion additional samples were taken from each position in the

treated bins. From these samples, two 25 g replicates of seed were taken for residue analysis.

At the end of the trial, one sample per bin was taken for mycological examination by the dilution plating technique of Niles (1972).

Although the trial terminated at 24 weeks, the seed was not disposed of immediately, and some further observations on the mite population were made.

Residue analysis

Etrimfos was removed from the whole seed by cold extraction with n-hexane. The extracts were analysed by gas-liquid chromatography on a 1 m glass column, packed with 5% OV-17 + 0.02% Epikote 1001 on Diatomite CLQ mounted in a Perkin-Elmer F33 gas chromatgraph, using a phosphorus-specific thermionic detector. In addition, some preliminary trials using the extraction and refinement process reported by Good et al. (1977) were carried out. Residues in the extracted and

refined oil were analysed using a column similar to that described above, but mounted in a Perkin-Elmer F17 gas chromatograph, fitted with a flame photometric detector. Residues in the spent meal were also assessed.

#### RESULTS

## Changes in the numbers of mites

The mean numbers of A. siro found at  $\frac{1}{4}$  m and 1 m positions in the bins are shown in Table 1.

## Table 1

Effect of	etrimfos	admixture on	the A. siro	population
	in stored	d oilseed rape	e (mites/kg)	

Bin 4

		(cont	Bin 1 (control)		Bin 2 (treated) ‡ m 1 m		Bin 3 (treated) 1 m 1 m		Bin 4 (control) 1 m	
DAY WEEK "	2346812	18539 9779 12595 15582 12724 19746 14503 17862	1 m 8354 10627 2743 3275 13638 6938 2258 13068 33810	4 m 3190 646 762 154 48 114 19 0 0	3344 979 152 154 10 0 19 0 0	1078 474 0 82 0 38 19 0 19	2382 229 381 0 10 38 0 0 0	5855 2308 11447 1195 5562 3635 2744 3589 24381	2467 1910 1904 343 1257 590 969 675 1409	
11 11 11	16 20 24	137752 56238 88381	64000 31695	000	0 19	0	0	13486 46933	1219 17986	

# All results are the mean of two determinations

One day after treatment, there were more mites in the bins than expected from the counts made during loading. However, the population in the treated bins fell to a negligible level of under 200/kg about 3 weeks after the application of etrimfos, and remained at this level throughout the trial. G. destructor was not found in samples from the treated bins during the trial. The numbers of mites in the control bins increased and reached a maximum of over 137,000/kg at 4 m in bin 1 at 16 weeks and over 46,000/kg at 1 m in bin 4 at 24 weeks. A. siro was far more numerous than G. destructor, which never constituted more than 2% of the population.

Eight weeks after the end of the trial, a heavy infestation of Tarsonemus granarius had developed in both treated bins, only very few being found in one control bin. The numbers of A. siro had declined to near zero on the untreated seed, and a heavy infestation of Cheyletus eruditus had developed.

## Fungal flora

Altogether 28 species of fungi were isolated, mostly in low to barely detectable numbers, apart from, a high count of Aspergillus versicolor (maximum level in treated seed 5.9 x 10' colonies per g), and Penicillium verrucosum var. cyclopium (maximum level in treated seed 3.3 x 10<sup>°</sup> colonies per g). There

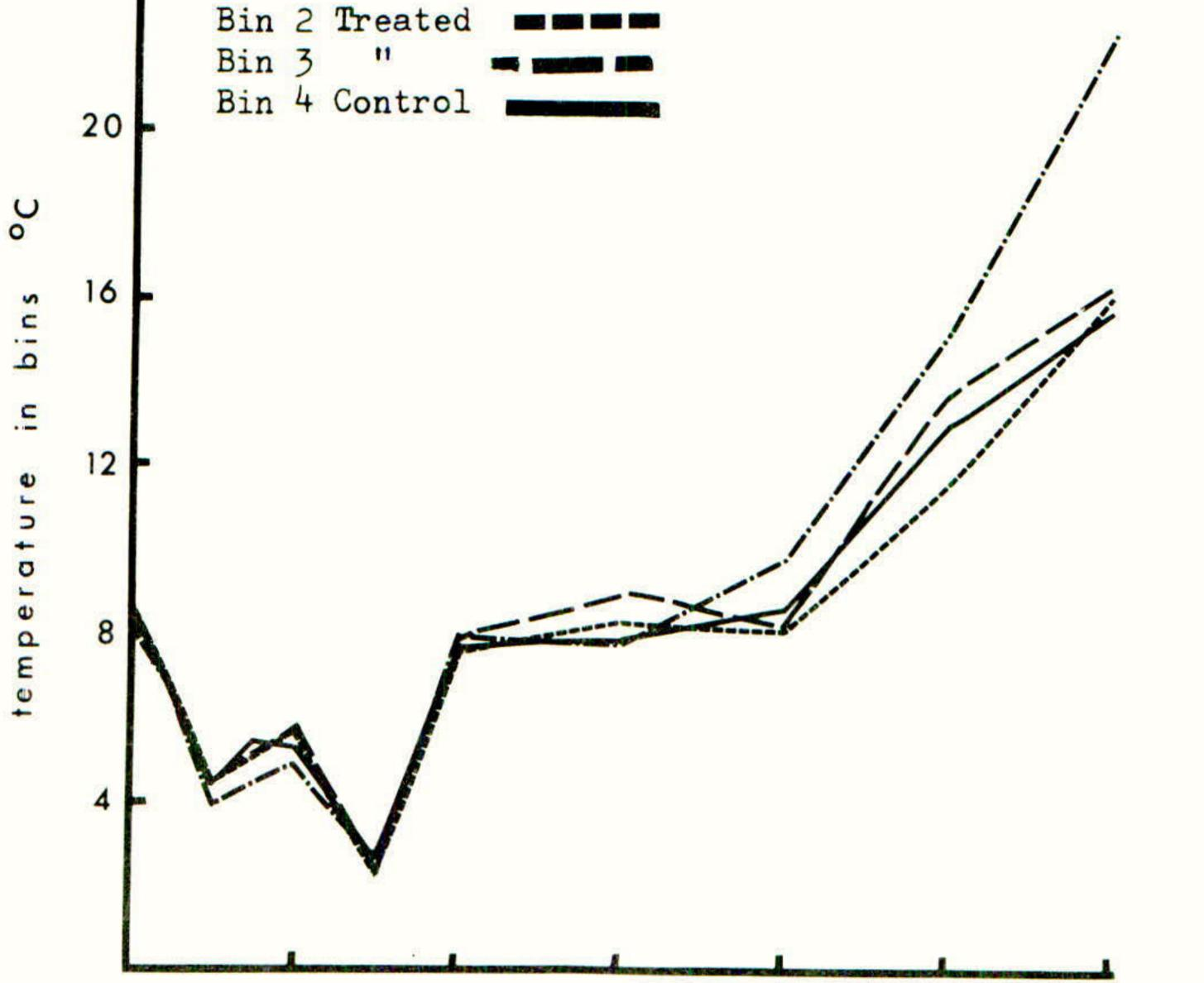
appeared to be no significant differences between either the species found or their numbers in the treated and untreated seed.

Physical conditions

The changes in temperature at individual sampling points generally reflected changes in the ambient temperature. During the weeks in which the mite numbers were decreasing on the treated seed, the temperatures in these bins ranged from  $3.0^{\circ}\text{C} - 9.3^{\circ}\text{C}$ , the mean being  $6.1^{\circ}\text{C}$  (Fig. 1).

## Figure 1

Mean temperatures in the control and treated bins



## 4 8 12 16 20 24 Jan Feb Mar Apr May Jun weeks since treatment

There was no significant difference between temperatures in control or treated bins until week 16 when the mean temperature of bin 1 (control) began to rise more rapidly than the other bins. The temperature continued to rise to  $21^{\circ}C - 23^{\circ}C$  at 24 weeks, a value about 6°C higher than those in the other bins (P = <.001). This was possibly caused by the very heavy mite population, which rose to a much higher level in this bin than in the other control bin (Table 1). Although the heating of cereals as a result of insect activity is well known (Howe, 1962) there appears to be a lack of published evidence of heating in any commodity caused by mites.

The moisture content of the seed at delivery was high, ranging from 9.3% -11.2%, which is a favourable level for mite development. The seed in the first load, corresponding to bin 1 (control) and 2 (treated) was slightly damper than in the second load. Throughout the trial the moisture content did not change appreciably at any of the sampling points.

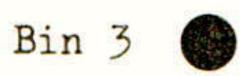
## Etrimfos residues in the seed and oil

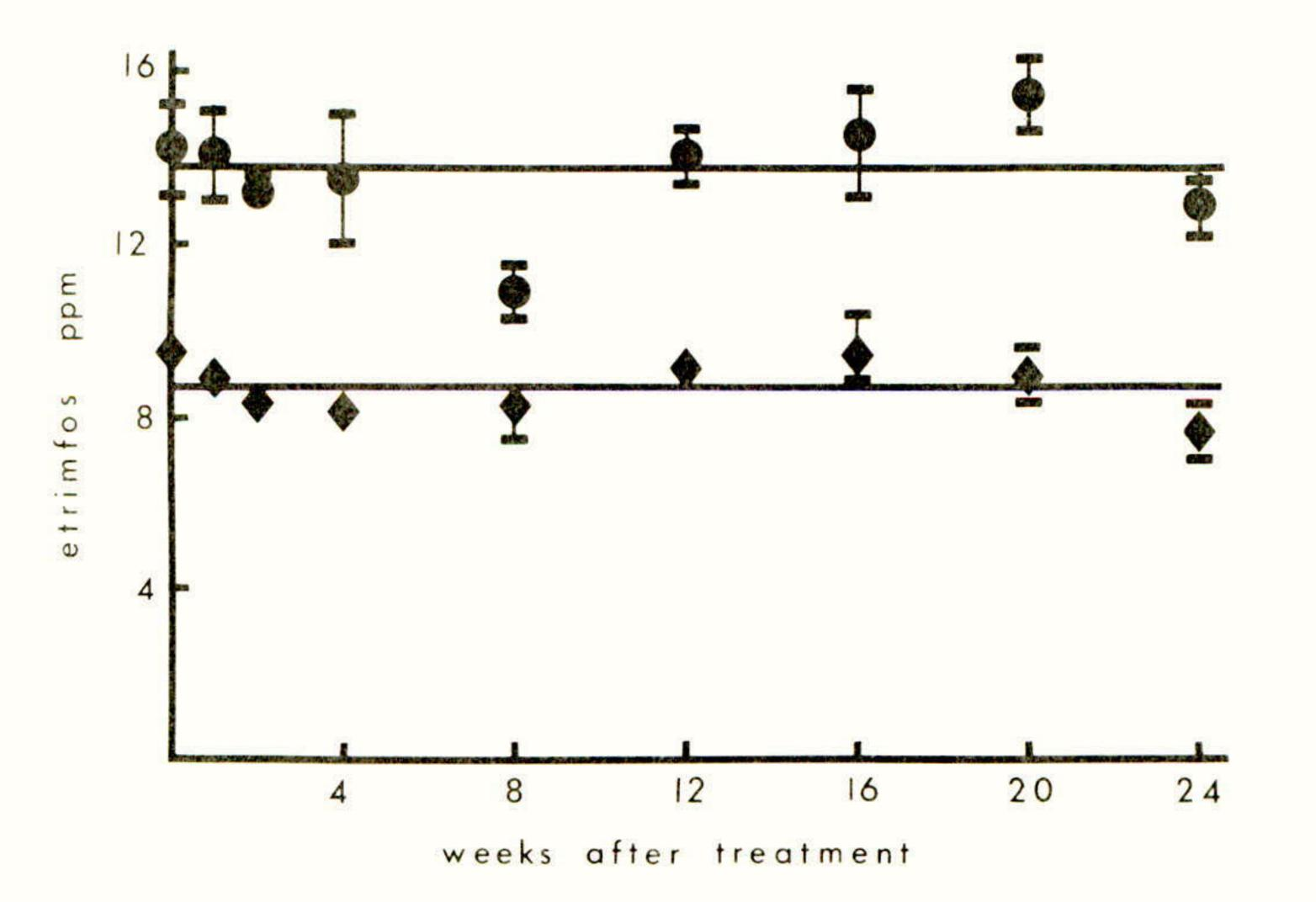
The mean initial level of etrimfos in the seed was 9.5 ppm (9.1-10.0) in bin 2, and 14.2 ppm (11.3-14.6) in bin 3. Similar variation was found, both between sampling points and at individual points, throughout the trial (Fig. 2).

## Figure 2

Etrimfos residues on whole seed (mean of 4 determinations ± S.E.)







After 24 weeks, no significant breakdown of etrimfos had occurred. When received, the free fatty acid level (FFA) was 1.2%, a level acceptable to commercial crushers. Although no FFA analysis was done at 24 weeks, preliminary analyses of samples of seed retained until 15 months after treatment showed that the FFA level was high, having approximately doubled.

Preliminary results indicated that 95-100% of the etrimfos was lost during the refinement of the oil and that the greatest losses occurred by degradation during bleaching and steam distillation. No residues were detected in the spent meal.

#### DISCUSSION

This study demonstrated the effectiveness of etrimfos on an infestation of <u>A. siro and G. destructor</u> spread throughout a bulk of oilseed rape. A previous trial by Good <u>et al.(1977</u>) involved admixture of 8 ppm pirimiphos-methyl dust to only the surface of a bulk. They found that a heavy surface infestation of <u>A. siro</u> was controlled in two to three weeks, at a temperature of about 8<sup>o</sup>C. The control achieved by etrimfos at similar temperatures was comparable. It is probable that in warmer conditions, both compounds would have acted faster, since low temperatures are known to retard the action of acaricides (Wilkin and Haward, 1975). In addition to controlling the established infestation, etrimfos also prevented re-infestation of the seed for up to 24 weeks, despite high numbers of mites in the adjacent control bins. The trial involving pirimiphos-methyl only lasted for about 4 weeks and so it was impossible to assess the full potential of this compound as a protectant.

The persistence of etrimfos in the seed was similar to that of pirimiphosmethyl, another organophosphorus compound (Good et al., 1977). The stability of

these compounds is enhanced at low pH levels, and it is possible that the free fatty acids in the seed contributed to the persistence of etrimfos. The degradation of both pesticides during the refinement of the oil appears to be comparable, with most of the losses occurring during bleaching and steam distillation, and only very low levels being detected in the refined oil.

It is interesting that there was no significant difference between the fungi in the treated or the untreated seed, despite the fact that a very heavy infestation of mites existed in the control bins, and both species present are known to be mycophagous (Hughes, 1976). Another interesting result was the development of the <u>Tarsonemus</u> infestation 8 months after treatment of the seed. These mites also thrive on fungi (Hughes, 1976). Since the fungal flora of the treated and untreated seed was not significantly different, it is not clear why the Tarsonemids did not breed to such an extent in the controls. One possibility is that the <u>Cheyletus</u> population, which developed in these bins, prevented the build-up of <u>T. granarius</u>. It is possible that the fungi degraded some of the oil, and contributed to its FFA level. Lipolytic action was not demonstrated in a strain of <u>A. versicolor</u>, but fungi closely related to <u>P. verrucosum</u> var. cyclopium were shown to be capable of degrading refined rape oil (J.H. Clarke, personal communication).

The potential of etrimfos as a stored-products acaricide has been clearly demonstrated. It has the advantage of a relatively low mammalian toxicity, but has not yet been cleared by the UK Pesticides Safety Precautions Scheme for admixture to oilseeds and cereals.

### Acknowledgements

We are grateful to Sandoz Products Ltd, who kindly supplied the etrimfos emulsion concentrate and analytical standard, and to Mr E.V. Niles for the mycological work.

### References

ANON. (1977) Pest Infestation Control Laboratory Report 1974-76, 134, H.M.S.O., London.

- FLEURAT LESSARD, F.; ANGLADE, P. (1973) Influence de la teneur en eau des grains stockes sur le developpement des populations des acariens, Compte Rendus du Symposium International 'Preservation of Wet Harvested Grains', edited by J.-L. Multon and A. Guilbot, published in <u>Annales de Technologie</u> Agricole numero hors serie, 1973, 391-400 and <u>22</u>, 531-540.
- GOOD, E.A.M.; STABLES, L.M.; WILKIN, D.R. (1977) The control of mites in stored oilseed rape, <u>Proceedings of the 9th British Insecticide and Fungicide</u> Conference, 1, 161-166.
- HOWE, R.W. (1962) A study of the heating of stored grain caused by insects, Annals of Applied Biology, 50 (1), 137-158.
- HUGHES, A.M. (1976) The mites of stored food and houses, <u>Technical Bulletin of</u> the Ministry of Agriculture, Fisheries and Food, No. 9, 2nd edition, 40, 155.
- MILLS, J.T. (1976) Spoilage of rapeseed in elevator and farm storage in Western Canada, <u>Canadian Plant Diseases Survey</u>, <u>56</u>, 95-103.
- MILLS, J.T.; SINHA, R.N.; WALLACE, H.A.H. (1978) Assessment of quality criteria of stored rapeseed - a multivariate study, <u>Journal of Stored Products</u> <u>Research</u>, <u>14</u>, 121-133.
- NILES, E.V. (1972) Some observations on the fungal flora of seeds of Panicum and Phalaris used for birdfeed, Journal of Stored Products Research, 8, 229-232.
- STABLES, L.M. The effectiveness of some new pesticides against stored-product mites, Journal of Stored Products Research. In press.
- WILKIN, D.R. (1975) The control of stored-product mites by contact acaricides, <u>Proceedings of the 8th British Insecticide and Fungicide Conference, 1</u>, 355-364.
- WILKIN, D.R.; HAWARD, A. (1975) The effect of temperature on the action of four pesticides on three species of storage mites, <u>Journal of Stored Products</u> <u>Research</u>, <u>11</u>, 235-238.

