

Volume 64, Issue 1, 2020

**Journal of Scientific Research** 

Institute of Science, Banaras Hindu University, Varanasi, India.



# Taxonomic Significance of Floral Morphology in *Cinnamomum* Schaeffer (Lauraceae) From South India

R.V. Remya Krishnan<sup>\*1</sup>, E.S. Santhoshkumar<sup>2</sup>, P.M. Radhamany<sup>1</sup>, G. Valsaladevi<sup>1</sup>

<sup>1</sup>Department of Botany, University of Kerala, Kariavattom P.O., Kariavattom, Kerala, India. remyakrishnan519@gmail.com <sup>2</sup>Jawaharlal Nehru Tropical Botanic Garden and Research Institute, Karmankode P.O., Palode.

Abstract: Floral morphological characters were studied in 54 accessions belonging to 25 taxa of Cinnamomum Schaeffer, which include 22 wild and 3 cultivated ones. All the taxa showed variation in flower size, colour, opening of flower during anther dehiscence, presence of indumentum, number of anther locules and shape of staminodes. The first Principal Component (PC) accounted for 97.6% of phenotypic variance followed by second for another 0.95%. The unweighted pair- group method with mathematical averaging (UPGMA) clustering method revealed two principal clusters which separated all the accessions between euclidean distances of 0.109 - 0.741. Both cluster analysis and principal coordinate analysis revealed that Cinnamomum travancoricum (CT), collected from Idukki and Cinnamomum heyneanum accessions (CHI CH2) have morphologically distinct inflorescence and flowers. The phenogram and PCoA scatter plot showed the grouping of accessions with species delimitation, which emphasize the importance of floral morphology as a key character in identifying Cinnamomum at species level.

*Index Terms: Cinnamomum*, floral morphology, PCA, UPGMA, PCoA.

Abbreviations: CAg- C. agasthyamalayanum, CCa- C. cassia, CCh-C. chemungianum, CD- C. dubium, CF- C. filipedicellatum, CG- C. goaense, CH- C. heyneanum, CK- C. keralaense, CL- C. litseaefolium, CMa- C. macrocarpum, CM- C. malabatrum, CMt- C. mathewianum, CMtP- C. mathewianum var. ponmudianum, CMo- C. mohananii, CMz- C. moozhiyarense, CN- C. nicolsonianum, CNg- C. nilagiricum, CP- C. perrottetii, CR- C. riparium, CS- C. sulphuratum, CTa- C. tamala, CT- C. travancoricum, CV- C. verum, CWa- C. walaiwarense, CW- C. wightii

### I. INTRODUCTION

The genus *Cinnamomum* Schaeffer belongs to the family Lauraceae. The term '*Cinnamomum*' is derived from the Greek word *Kinnamon* or *kinnamomum* meaning *sweet* wood. It consists of about 350 species distributed in East Asia, South East Asia, Australia, Samoa, Fiji and Tropical America (Mabberley, 2008). To date, *The Plant List* includes 893 scientific plant names

of Cinnamomum species rank for the genus (http://www.theplantlist.org, last accessed 11 April 2019) and 48 of these are attributed to species occurring in India, which are mainly distributed in the Western Ghats, Eastern Ghats and the Himalayas (Baruah and Nath, 2007; Geethakumary et al., 2015; Gangopadhyay, 2008). South India houses about 26 species and they constitute 20 endemics, 4 cultivated species (Cinnamomum verum, C. cassia, C. camphora and C. tamala) and two distributional records, like C. dubium and C. litseaefolium (Geethakumari et al., 2007; Geethakumari et al., 2012).

In Cinnamomum, inflorescences axillary or subterminal; paniculate-cymose with 1-3 order branching, flowers of the ultimate branch arranged in cyme, rarely racemiform; rachis angular; bracts caducous or persistent. Flowers bisexual, trimerous, appressed hairy; receptacle tube shallow, 0.5-3 mm deep; perianth lobes 6 in 2 whorls, equal; fertile stamens 9, in 3 whorls, filaments 1/4-3/4 the length of stamen; anthers 2- or 4locular, if 4-locular the locules of the upper pair smaller than that of the lower pair, anther of the first and second whorls of stamens introrse, those of the third whorl extrorse-latrorse; third whorl stamens with 2 stipitate reniform glands attached on each side of the filaments; the gland stalks free or fused with the filaments; staminodes 3, in the fourth whorl, stipitate, hairy, apex sagittate or hastate; ovary superior, stigma subpeltate, peltate, discoid or trilobed. Cinnamomum is a highly complicated genus due to overlapping phenotypic characters in many species and become a complex of taxonomic uncertainty. The genus is usually recognised by trinerved and fragrant leaves, paniculate inflorescence, flower with nine stamens and fruits seated on a cupule. But there are a lot of taxonomic disputes regarding the identification of plants at species level (Abeysinghe et al., 2009). While studying the taxonomy of Cinnamomum in South India, it has been found that the some of the floral characters have greater taxonomic significance, but they were not at all taken into

account for preparing keys/ classification. These floral characters along with other vegetative characters can be used in distinguishing the *Cinnamomum* species. Therefore, in the present study, floral morphology has been studied to delimit and unravel the species complexities to solve the taxonomic disputes of *Cinnamomum*.

## II. MATERIALS AND METHODS

In the present study, 54 accessions of 25 taxa of Cinnamomum were collected from different localities of Kerala (Table 1). Herbarium specimens were submitted and voucher numbers were obtained from Kerala University Botany Herbarium (KUBH), Kerala, India. Photographs of different specimens were taken with digital camera. Specimens were identified using authentic literature and comparing with the relevant type specimens deposited at various herbaria. For morphological studies, floral parts were subjected to Light Microscopy and Scanning Electron Microscopy. The flowers were observed, measured and recorded using 20 samples for each taxon. Observations on 41 morphological traits were scored including both quantitative and qualitative characters. All data were processed using one way ANOVA and Duncan Multiple Range Test and the significance of qualitative characters were tested using Kruskal Wallis Test using SPSS 16.0. A probability value of 0.05 was used as a bench mark for significant difference between parameters. Multivariate analysis was performed by numeric taxonomic techniques using the procedure of Principal Component Analysis (PCA) (Sneath and Sokal, 1973) using MVSP Version 3.1 (Kovach computing Services, Wales, U K). To bring out the patterns of similarity and dissimilarity, data was subjected to cluster analysis based on UPGMA method to group the 25 taxa using MVSP 3.1. Principal Coordinate Analysis (PCoA) followed by construction of scatter plots based on ordination of accessions was performed using PAST 3.01.

## III. RESULTS

In *Cinnamomum*, inflorescences are axillary or subterminal; paniculate-cymose in all the selected taxa except *C. travancoricum* having racemiform inflorescence. The term subterminal is used here when the inflorescences are axillary but positioned at the twig end at the axils of distal leaves. All the taxa possess branched inflorescence with *C. heyneanum* being an exception by having simple cyme inflorescence. The length and branching of inflorescences and number of flowers/inflorescence were found to differ greatly among the selected taxa. Flowers bisexual, trimerous, pubescent or glabrous; receptacle tube shallow, 0.5–3 mm deep; perianth lobes 6 in 2 whorls, equal or subequal. Flowers also showed variation in size, colour, presence of indumentum on flower, opening of flower during anther dehiscence, etc (Fig. 1).



Figure 1. Flowers of 25 taxa of Cinnamomum. A-C. agasthyamalayanum, B- C. mathewianum var. ponmudianum, C- C. cassia, D- C. chemungianum, E- C. dubium, F- C. filipedicellatum, G-C. goaense, H- C. heyneanum, I- C. keralaense, J- C. litseaefolium, K-C. malabatrum, L- C. mathewianum, M- C. mohananii, N- C. nicolsonianum, O- C. nilagiricum, P- C. macrocarpum, Q- C. perrottetii, R- C. riparium, S- C. sulphuratum, T- C. tamala, U- C. travancoricum, V- C. verum, W- C. walaiwarense, X- C. wightii, Y- C. moozhiyarense

*Cinnamomum travancoricum* is found to have the largest flower and the longest one is that of *C. mathewianum* among the taxa under study. *Cinnamomum mathewianum*, *C. mathewianum* var. *ponmudianum*, *C. filipedicellatum* and *C. chemungianum* were found to have glabrous flowers and pedicels (Figs. 1 & 2) and they do not wide open during the time of anther dehiscence. While the rest of the taxa have pubescent flowers which fully open during anther dehiscence. In *Cinnamomum* there are 9 fertile stamens arranged in 3 whorls of 3 each. The anthers of most species are strictly 4-locular (19 spp.) but there are some species, the first and second whorl anthers are 4-locular while the third whorl anthers are 2-locular (4 spp.)

The number of anther locules have evolutionary significance, since they vary between species. Hence, based on the number of anther locules, all the taxa under study were categorized into three groups (Table 1). The number of anther locules together with other vegetative characters were useful in delimiting species. In 4-locular stamens, the locules of the upper pair were found to be smaller than that of the lower pair. Anther of the first and second whorls of stamens are introrse, those of the third whorl extrorse/latrorse; third whorl stamens with 2 stipitate reniform glands attached on each side of the filaments; the gland stalks free or fused with the filaments. The 3 staminodes in the fourth whorl also showed variation in size and shape (Fig. 3). Ovary superior, stigma subpeltate, peltate, discoid or trilobed.




Figure 2. Pedicels of 25 taxa of Cinnamomum Schaeffer. A-C. agasthyamalayanum, B- C. cassia C- C. chemungianum, D- C. dubium, E- C. filipedicellatum, F- C. goaense, G- C. heyneanum, H- C. keralaense, I- C. litsaeafolium, J- C. macrocarpum, K- C. malabatrum, L- C. mathewianum, M- C. mathewianum var. ponmudianum, N- C. mohananii, O- C. nicolsonianum, P- C. nilagiricum, Q- C. perrottetii, R- C. riparium, S- C. sulphuratum, T- C. travancoricum, U- C. tamala, V- C. verum, W- C. walaiwarense, X- C. wightii, Y- C. moozhiyarense

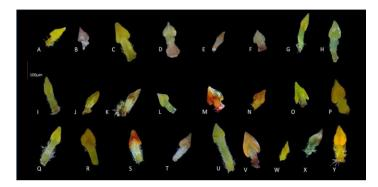


Figure 3. Staminodes of *Cinnamomum* Schaeffer. A-*C. agasthyamalayanum*, B- *C. mathewianum* var. *ponmudianum*, C- *C. cassia*, D- *C. chemungianum*, E- *C. dubium*, F- *C. filipedicellatum*, G-*C. goaense*, H- *C. heyneanum*, I- *C. keralaense*, J- *C. litseaefolium*, K-*C. malabatrum*, L- *C. mathewianum*, M- *C. mohananii*, N- C. *nicolsonianum*, O- *C. nilagiricum*, P- *C. macrocarpum*, Q- *C. perrottetii*, R- *C. riparium*, S- *C. sulphuratum*, T- *C. tamala*, U- *C. travancoricum*, V- *C. verum*, W- *C. walaiwarense*, X- *C. wightii*, Y- *C. moozhiyarense*.

#### A. Analysis of variance

Both quantitative and qualitative data showed significant variation (P <0.05) in the analysis of variance and Kruskal Wallis Test performed among the 25 taxa of *Cinnamomum*.

Table 1. Summary of the number of anther locules in the '25' Taxa ofCinnamomum Schaeffer

Sl. No.	No. of Anther	Taxa
	Locule	

1.	2-locular anther in all	C. mathewianum, C. mathewianum			
	stamens (2)	var. ponmudianum			
2.	4-locular anther in all	C. cassia, C. chemungianum,			
	stamens (19)	C. filipedicellatum, C. goaense,			
		C. heyneanum, C. keralaense,			
		C. malabatrum, C. mohananii,			
		C.nicolsonianum, C. macrocarpum,			
		C. perrottetii, C. riparium,			
		C. sulphuratum, C. tamala,			
		C. travancoricum, C. verum,			
		C. wightii, C. walaiwarense,			
		C. moozhiyarense			
3.	The first and second	C. agasthyamalayanum, C. dubium,			
	whorl anthers 4-	C. litseaefolium, C. nilagiricum,			
	locular, the third				
	whorl anthers 2-				
	locular (4)				

Cinnamomum cassia (CCa) found to have the highest values for Inflorescence Length, Number of Flowers and Number of Branches indicating the presence of largest inflorescence. Whereas C. dubium have the shortest inflorescence and C. heyneanum have the least number of flowers and no branches since having simple cyme inflorescence. Flower length and pedicel length was found to be highest in C. mathewianum (CMt1) attributing to the longest flower and the lowest value was observed in C. malabatrum (CM2). Cinnamomum travancoricum have the highest values for length of outer tepal, inner tepal, outer, middle and inner stamen, anther filaments, staminode, pistil and style and thus clearly indicates having the largest flower among the taxa. Breadth of outer and inner tepals were highest in C. perrottetii (CP2) and C. cassia respectively whereas the lowest value was observed in C. dubium. Length and Breadth of Gland was observed high in C. perrottetii and low in C. filipedicellatum which also have lowest values for length of staminode, pistil and style. Breadth of Ovary was high in C. perrottetii and low in C. malabatrum. Breadth of outer and middle stamens were high in C. macrocarpum and the same for inner stamens is high in C. cassia. While the same variables recorded lowest values in C. dubium, C. malabatrum and C. filipedicellatum respectively.

### B. Principal Component Analysis

In the PCA of inflorescence and floral characters, 99.7% of the phenetic variance was accounted by the first principal component, followed by 0.1% in the second and 0.055% of the variance in the third component (Table 2). Length, breadth and apex angle of tepals, length and breadth of stamens, filaments, glands and staminodes; length of pistil, style and breadth of ovary were found influential in the most variable first principal component. The highly loaded traits in second and third principal components were found to be Inflorescence Length, Peduncle Length, Number of Branches/Inflorescence, Number of Flowers, Flower Colour, Type of Inflorescence, Locules of Stamen, Shape of Staminode, Presence of Indumentum on Flower and Opening of Flower During Anther dehiscence.

Table 2. PCA variable loadings of inflorescence and floral morphological characters

2.         Peduncle Length         0.044         0.236         -0.05           3.         Flower Length         0.018         -0.05         -0.06           4.         Pedicel Length         0.013         -0.072         -0.08           5.         Primary Pedicel Length         0.023         0.216         -0.09           6.         Number of Flowers         0.093         0.614         -0.22           7.         Number of Branches         0.052         0.324         -0.18           8.         Length of Outer Tepal         0.217         -0.078         -0.11           10.         Apex Angle of Outer Tepal         0.227         -0.041         0.115           9.         Breadth of Outer Tepal         0.227         -0.037         0.065           12.         Breadth of Inner Tepal         0.226         -0.071         -0.09           13.         Apex angle of Inner Tepal         0.139         -0.041         -0.13           14.         Length of Outer Whorl stamen         0.216         -0.01         0.065           15.         Breadth of Filament of Outer         0.193         -0.022         -0.07           16.         Length of Filament of Outer         0.193         -0.025	Sl.	Variables	PC 1	PC 2	PC 3
2.         Peduncle Length         0.044         0.236         -0.05           3.         Flower Length         0.018         -0.05         -0.06           4.         Pedicel Length         0.013         -0.072         -0.08           5.         Primary Pedicel Length         0.023         0.216         -0.09           6.         Number of Flowers         0.093         0.614         -0.22           7.         Number of Branches         0.052         0.324         -0.18           8.         Length of Outer Tepal         0.217         -0.078         -0.11           10.         Apex Angle of Outer Tepal         0.227         -0.041         0.115           9.         Breadth of Outer Tepal         0.227         -0.037         0.065           12.         Breadth of Inner Tepal         0.216         -0.071         -0.09           13.         Apex angle of Inner Tepal         0.139         -0.041         -0.13           14.         Length of Outer Whorl stamen         0.216         -0.01         0.065           15.         Breadth of Filament of Outer         0.193         -0.032         -0.07           15.         Breadth of Filament of Outer         0.193         -0.028	No.				
3.         Flower Length         0.018         -0.05         -0.06           4.         Pedicel Length         0.013         -0.072         -0.08           5.         Primary Pedicel Length         0.023         0.216         -0.09           6.         Number of Flowers         0.093         0.614         -0.22           7.         Number of Branches         0.052         0.324         -0.18           8.         Length of Outer Tepal         0.217         -0.041         0.115           9.         Breadth of Outer Tepal         0.217         -0.041         0.115           9.         Breadth of Outer Tepal         0.227         -0.041         0.115           9.         Breadth of Inner Tepal         0.216         -0.0707         -0.065           11.         Length of Inner Tepal         0.216         -0.011         -0.06           13.         Apex angle of Inner Tepal         0.216         -0.01         0.066           15.         Breadth of Outer Whorl stamen         0.216         -0.01         0.023           14.         Length of Filament of Outer         0.191         0.041         0.299           Whorl Stamen         0.175         -0.095         -0.17	1.	Inflorescence Length	0.062	0.31	-0.13
4.       Pedicel Length       0.013       -0.072       -0.08         5.       Primary Pedicel Length       0.023       0.216       -0.09         6.       Number of Flowers       0.093       0.614       -0.22         7.       Number of Branches       0.052       0.324       -0.18         8.       Length of Outer Tepal       0.217       -0.041       0.115         9.       Breadth of Outer Tepal       0.217       -0.078       -0.11         10.       Apex Angle of Outer Tepal       0.227       -0.037       0.065         12.       Breadth of Inner Tepal       0.227       -0.037       0.065         13.       Apex angle of Inner Tepal       0.216       -0.071       -0.09         14.       Length of Outer Whorl stamen       0.216       -0.01       0.06         15.       Breadth of Outer Whorl stamen       0.191       0.041       0.299         Whorl Stamen       0.175       -0.095       -0.17         16.       Length of Filament of Outer       0.191       0.041       0.299         Whorl Stamen       0.175       -0.019       0.059       stamen         17.       Breadth of Middle Whorl       0.191       0.018 <t< th=""><th>2.</th><th>Peduncle Length</th><th>0.044</th><th>0.236</th><th>-0.05</th></t<>	2.	Peduncle Length	0.044	0.236	-0.05
5.         Primary Pedicel Length         0.023         0.216         -0.09           6.         Number of Flowers         0.093         0.614         -0.22           7.         Number of Branches         0.052         0.324         -0.18           8.         Length of Outer Tepal         0.227         -0.041         0.115           9.         Breadth of Outer Tepal         0.217         -0.078         -0.11           10.         Apex Angle of Outer Tepal         0.227         -0.041         0.115           9.         Breadth of Inner Tepal         0.227         -0.037         0.065           12.         Breadth of Inner Tepal         0.227         -0.037         0.065           13.         Apex angle of Inner Tepal         0.139         -0.041         -0.13           14.         Length of Outer Whorl stamen         0.216         -0.01         0.066           15.         Breadth of Filament of Outer         0.193         -0.032         -0.07           Stamen         0.193         -0.041         0.299         -0.07           16.         Length of Filament of Outer         0.175         -0.095         -0.17           Whorl Stamen         0.193         -0.028         -0.06 </th <th>3.</th> <th>Flower Length</th> <th>0.018</th> <th>-0.05</th> <th>-0.06</th>	3.	Flower Length	0.018	-0.05	-0.06
6.         Number of Flowers         0.093         0.614         -0.22           7.         Number of Branches         0.052         0.324         -0.18           8.         Length of Outer Tepal         0.227         -0.041         0.115           9.         Breadth of Outer Tepal         0.217         -0.078         -0.11           10.         Apex Angle of Outer Tepal         0.217         -0.037         0.065           11.         Length of Inner Tepal         0.227         -0.037         0.065           12.         Breadth of Inner Tepal         0.216         -0.071         -0.09           13.         Apex angle of Inner Tepal         0.139         -0.041         -0.13           14.         Length of Outer Whorl stamen         0.216         -0.01         0.066           15.         Breadth of Outer Whorl stamen         0.191         0.041         -0.299           Whorl Stamen         -         -         -         -         -           16.         Length of Filament of Outer         0.175         -0.095         -0.17           Whorl Stamen         -         -         -         -         -           18.         Length of Filament of Middle         0.191	4.	Pedicel Length	0.013	-0.072	-0.08
7.         Number of Branches         0.052         0.324         -0.18           8.         Length of Outer Tepal         0.227         -0.041         0.115           9.         Breadth of Outer Tepal         0.217         -0.078         -0.11           10.         Apex Angle of Outer Tepal         0.138         -0.049         -0.14           11.         Length of Inner Tepal         0.227         -0.037         0.065           12.         Breadth of Inner Tepal         0.216         -0.071         -0.09           13.         Apex angle of Inner Tepal         0.139         -0.041         -0.13           14.         Length of Outer Whorl stamen         0.216         -0.01         0.066           15.         Breadth of Outer Whorl stamen         0.191         0.041         -0.299           Whorl Stamen         -0.175         -0.095         -0.17           Whorl Stamen         -0.175         -0.019         0.059           stamen         -0.191         0.041         0.299           Whorl Stamen         -0.175         -0.019         0.059           18.         Length of Middle Whorl Stamen         0.193         -0.028         -0.06           Stamen         -0.174	5.	Primary Pedicel Length	0.023	0.216	-0.09
8.         Length of Outer Tepal         0.227         -0.041         0.115           9.         Breadth of Outer Tepal         0.217         -0.078         -0.11           10.         Apex Angle of Outer Tepal         0.138         -0.049         -0.14           11.         Length of Inner Tepal         0.227         -0.037         0.065           12.         Breadth of Inner Tepal         0.216         -0.071         -0.09           13.         Apex angle of Inner Tepal         0.216         -0.01         -0.06           14.         Length of Outer Whorl stamen         0.216         -0.01         -0.06           15.         Breadth of Outer Whorl stamen         0.193         -0.032         -0.07           Stamen         -         -         -         -         -           16.         Length of Filament of Outer         0.191         0.041         0.299           Whorl Stamen         -         -         -         -         -           17.         Breadth of Middle Whorl         0.215         -         -         -         -           18.         Length of Middle Whorl         0.193         -         -         -         -           20.	6.	Number of Flowers	0.093	0.614	-0.22
9.         Breadth of Outer Tepal         0.217         -0.078         -0.11           10.         Apex Angle of Outer Tepal         0.138         -0.049         -0.14           11.         Length of Inner Tepal         0.227         -0.037         0.065           12.         Breadth of Inner Tepal         0.216         -0.071         -0.09           13.         Apex angle of Inner Tepal         0.139         -0.041         -0.13           14.         Length of Outer Whorl stamen         0.216         -0.01         0.066           15.         Breadth of Outer Whorl stamen         0.193         -0.032         -0.07           Stamen         -0.11         0.041         0.299         -0.041         0.299           Whorl Stamen         -0.191         0.041         0.299         -0.017           Whorl Stamen         -0.175         -0.095         -0.17           Whorl Stamen         -0.191         0.041         0.299           18.         Length of Middle Whorl         0.215         -0.019         0.059           stamen         -0.028         -0.028         -0.06           Stamen         -0.191         0.018         0.245           Whorl Stamen         -0.174 <th>7.</th> <th>Number of Branches</th> <th>0.052</th> <th>0.324</th> <th>-0.18</th>	7.	Number of Branches	0.052	0.324	-0.18
10.         Apex Angle of Outer Tepal         0.138         -0.049         -0.14           11.         Length of Inner Tepal         0.227         -0.037         0.065           12.         Breadth of Inner Tepal         0.216         -0.071         -0.09           13.         Apex angle of Inner Tepal         0.139         -0.041         -0.13           14.         Length of Outer Whorl stamen         0.216         -0.01         0.066           15.         Breadth of Outer Whorl stamen         0.193         -0.032         -0.07           Stamen         -         0.191         0.041         0.299           Whorl Stamen         -         0.191         0.041         0.299           Whorl Stamen         -         -         0.017         0.095           18.         Length of Filament of Outer         0.175         -0.095         -0.17           Whorl Stamen         -         -         0.019         0.059           stamen         -         -         -         0.019         0.059           stamen         -         -         0.019         0.018         0.245           Whorl Stamen         -         0.191         0.018         0.245      <	8.	Length of Outer Tepal	0.227	-0.041	0.115
11.         Length of Inner Tepal         0.227         -0.037         0.0655           12.         Breadth of Inner Tepal         0.216         -0.071         -0.09           13.         Apex angle of Inner Tepal         0.139         -0.041         -0.13           14.         Length of Outer Whorl stamen         0.216         -0.01         0.06           15.         Breadth of Outer Whorl Stamen         0.193         -0.032         -0.07           Stamen         -0.191         0.041         0.299         -0.07           Whorl Stamen         -0.191         0.041         0.299           Whorl Stamen         -0.015         -0.095         -0.17           Whorl Stamen         -0.175         -0.095         -0.17           Whorl Stamen         -0.191         0.019         0.059           stamen         -0.019         0.059         -0.17           Whorl Stamen         -0.028         -0.06         -0.06           Stamen         -0.019         0.018         0.245           Whorl Stamen         -0.191         0.018         0.245           20.         Length of Filament of Middle         0.174         -0.104         -0.17           Whorl Stamen	9.	Breadth of Outer Tepal	0.217	-0.078	-0.11
12.       Breadth of Inner Tepal       0.216       -0.071       -0.09         13.       Apex angle of Inner Tepal       0.139       -0.041       -0.13         14.       Length of Outer Whorl stamen       0.216       -0.01       0.06         15.       Breadth of Outer Whorl stamen       0.193       -0.032       -0.07         Stamen       0.191       0.041       0.299         Whorl Stamen       0.175       -0.095       -0.17         Whorl Stamen       0.175       -0.095       -0.17         Whorl Stamen       0.215       -0.019       0.059         18.       Length of Middle Whorl       0.193       -0.028       -0.06         stamen       0.191       0.018       0.245       -0.06         Stamen       0.191       0.018       0.245       -0.06         19.       Breadth of Middle Whorl       0.191       0.018       0.245         Vhorl Stamen       0.191       0.018       0.245         20.       Length of Filament of Middle       0.174       -0.104       -0.17         Whorl Stamen       0.22       -0.008       0.029         21.       Breadth of Inner Whorl stamen       0.22       -0.008       0.	10.	Apex Angle of Outer Tepal	0.138	-0.049	-0.14
Interference         Interference<	11.	Length of Inner Tepal	0.227	-0.037	0.065
14.         Length of Outer Whorl stamen         0.216         -0.01         0.06           15.         Breadth of Outer Whorl stamen         0.193         -0.032         -0.07           Stamen         0.041         0.299         -0.041         0.299           16.         Length of Filament of Outer Whorl Stamen         0.191         0.041         0.299           17.         Breadth of Filament of Outer Whorl Stamen         0.175         -0.095         -0.17           18.         Length of Middle Whorl Stamen         0.215         -0.019         0.059           19.         Breadth of Middle Whorl Stamen         0.193         -0.028         -0.06           Stamen         20.         Length of Filament of Middle Whorl Stamen         0.191         0.018         0.245           Whorl Stamen         21.         Breadth of Filament of Middle O.191         0.018         0.245           Whorl Stamen         21.         Breadth of Filament of Middle O.174         -0.104         -0.17           22.         Length of Inner Whorl stamen         0.22         -0.008         0.029           23.         Breadth of Inner Whorl Stamen         0.189         -0.016         -0.07           Stamen         24.         Length of Filament of Inner On Inner<	12.	Breadth of Inner Tepal	0.216	-0.071	-0.09
15.       Breadth of Outer Whorl Stamen       0.193       -0.032       -0.07         16.       Length of Filament of Outer Whorl Stamen       0.191       0.041       0.299         17.       Breadth of Filament of Outer Whorl Stamen       0.175       -0.095       -0.17         18.       Length of Middle Whorl Stamen       0.215       -0.019       0.059         19.       Breadth of Middle Whorl Stamen       0.193       -0.028       -0.06         19.       Breadth of Middle Whorl Stamen       0.191       0.018       0.245         20.       Length of Filament of Middle       0.191       0.018       0.245         Whorl Stamen       21.       Breadth of Filament of Middle       0.174       -0.104       -0.17         21.       Breadth of Filament of Middle       0.174       -0.104       -0.17         Whorl Stamen       22.       Length of Inner Whorl stamen       0.22       -0.008       0.029         23.       Breadth of Inner Whorl Stamen       0.189       -0.016       -0.07         Stamen       24.       Length of Filament of Inner Whorl       0.203       0.013       0.141	13.	Apex angle of Inner Tepal	0.139	-0.041	-0.13
StamenImage: StamenImage: Stamen16.Length of Filament of Outer Whorl Stamen0.1910.0410.29917.Breadth of Filament of Outer Whorl Stamen0.175-0.095-0.1718.Length of Middle Whorl stamen0.215-0.0190.05919.Breadth of Middle Whorl Stamen0.193-0.028-0.0620.Length of Filament of Middle Whorl Stamen0.1910.0180.24521.Breadth of Filament of Middle Whorl Stamen0.174-0.104-0.1722.Length of Inner Whorl stamen0.22-0.0080.02923.Breadth of Inner Whorl stamen0.189-0.016-0.0724.Length of Filament of Inner0.2030.0130.141	14.	Length of Outer Whorl stamen	0.216	-0.01	0.06
16.         Length of Filament of Outer         0.191         0.041         0.299           17.         Breadth of Filament of Outer         0.175         -0.095         -0.17           18.         Length of Middle Whorl         0.215         -0.019         0.059           18.         Length of Middle Whorl         0.193         -0.028         -0.06           19.         Breadth of Middle Whorl         0.193         -0.028         -0.06           Stamen         20.         Length of Filament of Middle         0.191         0.018         0.245           Whorl Stamen         21.         Breadth of Filament of Middle         0.174         -0.104         -0.17           Whorl Stamen         22.         Length of Filament of Middle         0.191         0.018         0.245           21.         Breadth of Filament of Middle         0.174         -0.104         -0.17           Whorl Stamen         22.         Length of Inner Whorl stamen         0.22         -0.008         0.029           23.         Breadth of Inner Whorl Stamen         0.189         -0.016         -0.07           Stamen         24.         Length of Filament of Inner         0.203         0.013         0.141	15.	Breadth of Outer Whorl	0.193	-0.032	-0.07
Whorl Stamen       0.175       -0.095       -0.17         I7.       Breadth of Filament of Outer       0.175       -0.095       -0.17         Whorl Stamen       0.175       -0.095       -0.17         18.       Length of Middle Whorl       0.215       -0.019       0.059         stamen       0       0.193       -0.028       -0.06         Stamen       0       0.191       0.018       0.245         Whorl Stamen       0       0.191       0.018       0.245         Whorl Stamen       0       0.174       -0.104       -0.17         20.       Length of Filament of Middle       0.174       -0.104       -0.17         Whorl Stamen       0       0.174       -0.104       -0.17         21.       Breadth of Filament of Middle       0.174       -0.104       -0.17         Whorl Stamen       0.22       -0.008       0.029         23.       Breadth of Inner Whorl stamen       0.189       -0.016       -0.07         Stamen       24.       Length of Filament of Inner       0.203       0.013       0.141					
17.       Breadth of Filament of Outer Whorl Stamen       0.175       -0.095       -0.17         18.       Length of Middle Whorl Stamen       0.215       -0.019       0.059         18.       Length of Middle Whorl Stamen       0.215       -0.019       0.059         19.       Breadth of Middle Whorl Stamen       0.193       -0.028       -0.06         20.       Length of Filament of Middle Whorl Stamen       0.191       0.018       0.245         21.       Breadth of Filament of Middle Whorl Stamen       0.174       -0.104       -0.17         22.       Length of Inner Whorl stamen       0.22       -0.008       0.029         23.       Breadth of Inner Whorl Stamen       0.189       -0.016       -0.07         24.       Length of Filament of Inner       0.203       0.013       0.141	16.	0	0.191	0.041	0.299
Whorl Stamen       0.215       -0.019       0.059         18.       Length of Middle Whorl       0.215       -0.019       0.059         stamen       0.193       -0.028       -0.06         Stamen       0.193       -0.028       -0.06         Stamen       0.191       0.018       0.245         Whorl Stamen       0.191       0.018       0.245         Whorl Stamen       0.174       -0.104       -0.17         Whorl Stamen       0.22       -0.008       0.029         23.       Breadth of Inner Whorl stamen       0.189       -0.016       -0.07         Stamen       0.189       -0.016       -0.07         24.       Length of Filament of Inner       0.203       0.013       0.141					
18.       Length of Middle Whorl       0.215       -0.019       0.059         19.       Breadth of Middle Whorl       0.193       -0.028       -0.06         Stamen       20.       Length of Filament of Middle       0.191       0.018       0.245         Whorl Stamen       21.       Breadth of Filament of Middle       0.174       -0.104       -0.17         Whorl Stamen       22.       Length of Inner Whorl stamen       0.22       -0.008       0.029         23.       Breadth of Filament of Inner Whorl       0.189       -0.016       -0.07         Stamen       24.       Length of Filament of Inner       0.203       0.013       0.141	17.		0.175	-0.095	-0.17
stamen0.193-0.028-0.0619.Breadth of Middle Whorl Stamen0.193-0.028-0.0620.Length of Filament of Middle Whorl Stamen0.1910.0180.24521.Breadth of Filament of Middle Whorl Stamen0.174-0.104-0.1722.Length of Inner Whorl stamen0.22-0.0080.02923.Breadth of Inner Whorl Stamen0.189-0.016-0.0724.Length of Filament of Inner0.2030.0130.141	10		0.215	0.010	0.050
19.       Breadth of Middle Whorl       0.193       -0.028       -0.06         Stamen       -0.011       0.018       -0.245         20.       Length of Filament of Middle       0.191       0.018       0.245         Whorl Stamen       -0.104       -0.104       -0.17         21.       Breadth of Filament of Middle       0.174       -0.104       -0.17         Whorl Stamen       0.22       -0.008       0.029         23.       Breadth of Inner Whorl stamen       0.189       -0.016       -0.07         Stamen       -       -       0.013       0.141	18.	6	0.215	-0.019	0.059
StamenStamen20.Length of Filament of Middle Whorl Stamen0.1910.0180.24521.Breadth of Filament of Middle Whorl Stamen0.174-0.104-0.1722.Length of Inner Whorl stamen0.22-0.0080.02923.Breadth of Inner Whorl Stamen0.189-0.016-0.0724.Length of Filament of Inner0.2030.0130.141	10		0 103	0.028	0.06
20.Length of Filament of Middle Whorl Stamen0.1910.0180.24521.Breadth of Filament of Middle Whorl Stamen0.174-0.104-0.1722.Length of Inner Whorl stamen0.22-0.0080.02923.Breadth of Inner Whorl Stamen0.189-0.016-0.0724.Length of Filament of Inner0.2030.0130.141	17.		0.195	-0.028	-0.00
Whorl Stamen0.17421.Breadth of Filament of Middle Whorl Stamen0.17422.Length of Inner Whorl stamen0.2223.Breadth of Inner Whorl Stamen0.189-0.016-0.0724.Length of Filament of Inner0.2030.0130.141	20.	~~~~~~	0.191	0.018	0.245
Whorl Stamen         0.22         -0.008         0.029           22.         Length of Inner Whorl stamen         0.22         -0.008         0.029           23.         Breadth of Inner Whorl         0.189         -0.016         -0.07           Stamen         24.         Length of Filament of Inner         0.203         0.013         0.141		0			
22.         Length of Inner Whorl stamen         0.22         -0.008         0.029           23.         Breadth of Inner Whorl         0.189         -0.016         -0.07           Stamen         24.         Length of Filament of Inner         0.203         0.013         0.141	21.	Breadth of Filament of Middle	0.174	-0.104	-0.17
23.         Breadth of Inner Whorl         0.189         -0.016         -0.07           Stamen         -0.203         0.013         0.141		Whorl Stamen			
Stamen         0.013         0.141           24.         Length of Filament of Inner         0.203         0.013         0.141	22.	Length of Inner Whorl stamen	0.22	-0.008	0.029
24.         Length of Filament of Inner         0.203         0.013         0.141	23.	Breadth of Inner Whorl	0.189	-0.016	-0.07
		Stamen			
	24.	Length of Filament of Inner	0.203	0.013	0.141
Whorl Stamen		Whorl Stamen			
25.         Breadth of Filament of Inner         0.178         -0.088         -0.24	25.	Breadth of Filament of Inner	0.178	-0.088	-0.24

	Whorl Stamen			
26.	Length of Gland	0.189	0.049	0.176
27.	Breadth of Gland	0.18	0.001	0.043
28.	Length of Staminode	0.212	0.001	0.045
29.	Breadth of Staminode	0.186	-0.061	-0.11
30.	Length of Pistil	0.228	-0.023	0.012
31.	Length of Style	0.202	0.084	0.231
32.	Breadth of Ovary	0.199	-0.129	-0.19
33.	Flower Colour	0.05	0.242	0.23
34.	Type of Inflorescence	0.042	0.146	-0.22
35.	Locules of Stamen	0.028	0.057	0.219
36.	Length of Peduncle	0.008	0.172	-0.03
37.	Shape of Staminode	0.042	0.036	0.23
38.	Presence of Indumentum on	0.004	0.08	0.024
	Ovary			
39.	Presence of Indumentum on	0.016	0.107	0.247
	Flower			
40.	Length of Inflorescence	0.02	0.286	-0.06
41.	Opening of Flower During	0.004	-0.128	-0.25
	Anther dehiscence			
	Eigenvalues	233.03	0.307	0.129
	Percentage	99.703	0.132	0.055
	Cum. Percentage	99.703	99.835	99.89

# C. Cluster Analysis

UPGMA phenogram based on inflorescence and floral characters separated the accessions into 2 principal clusters beween the Euclidean distance 0.024-2.135 (Fig. 4). The first principal cluster constitutes *C. travancoricum* and *C. heyneanum* while the rest of the taxa constitute the second principal cluster. The most diverged species was found to be *C. travancoricum* at a distance of 1.709. The closely related species were found to be *C. agasthyamalayanum* and *C. nilagiricum* with a Euclidean distance 0.347.

# D. Principal co-ordinate Analysis

PCoA gave true species co-ordination (Fig. 5). In the scatter plot, the distantly placed taxa were found to be *C. travancoricum* and *C. heyneanum*. The closely associated species were *C. agasthyamalayanum* and *C. nilagiricum*. This implies that the results are harmonious with the cluster analysis.

## IV. DISCUSSION

Three groups were distinguished in *Cinnamomum* based on the type of inflorescence- 1) Racemiform 2) Simple cyme 3) Panicle of cyme. The first type of inflorescence is the identifying feature of *C. travancoricum*. The second type of inflorescence is observed in *C. heyneanum*, while the rest of the other taxa found to have the third type of inflorescence, which is the most predominant one within the genus. Even though the panicle of cyme inflorescence is the predominant one, it is further categorized into three groups - short (<5 cm), long (5-10cm) and elongated (>10cm). The short inflorescence is exhibited by C. dubium, chemungianum, С. С. filipedicellatum, С. mathewianum, C. mathewianum var. ponmudianum, С. mohananii and C. perrottetii. The long inflorescence is present in C. agasthyamalayanum, C. nicolsonianum, C. nilagiricum, C. riparium, C. sulphuratum and C. verum The elongated inflorescence is seen in species like, C. cassia, C. goaense, C. keralaense, C. litseaefolium, C. macrocarpum, C. malabatrum, C. moozhiyarense, C. tamala, C. walaiwarense and C. wightii.

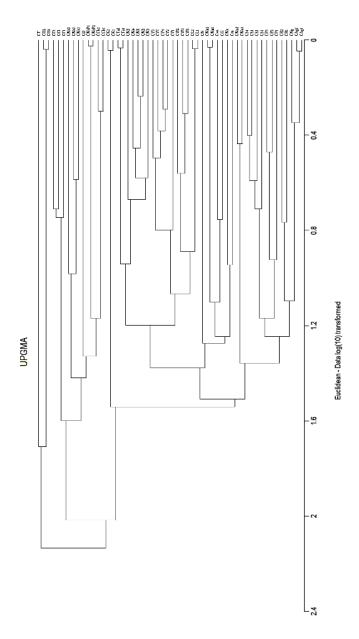


Figure 4. UPGMA phenogram based on qualitative and quantitative floral characters (MVSP 3.1)

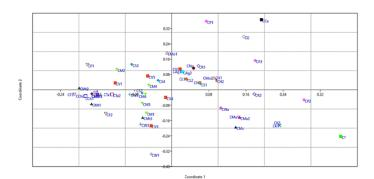


Figure. 5. UPGMA phenogram based on qualitative and quantitative floral characters (PAST 3.01)

In the opinion of Chuang and Heckard (1976), the evolutionary pathway in inflorescences is from elongate more-flowered type to the reduced few number of flowers and ultimately to one. From this evolutionary point of view, the species *C. cassia, C.* goaense, *C. keralaense, C. litseaefolium, C. macrocarpum, C.* malabatrum, *C. moozhiyarense, C. tamala, C. walaiwarense,* and *C. wightii.* might be primitive and *C. agasthyamalayanum, C. nicolsonianum, C. nilagiricum, C. perrottetii, C. riparium, C. sulphuratum* and *C. verum* may be in the transitional stages, while *C. chemungianum, C. dubium, C. filipedicellatum, C. heyneanum, C. mohananii* and *C. travancoricum* may be the evolved ones.

The perianth evolution in angiosperms is a debated subject concerning the origin of flower (Jaramillo and Kramer, 2004). The genus Cinnamomum have undifferentiated perianth with 6 perianth units arranged in 2 whorls of three each. Undifferentiated perianth is one that lacks clear distinction between the outer and inner whorls; these have been traditionally recognized as tepals (Cronquist, 1988; Takhtajan, 1997). From the evolutionary point of view, undifferentiated perianth is considered as the primitive form. The genus Cinnamomum shows a trimerous pattern in merosity in all the taxa. Perianth merosity has been of particular interest with regard to the origin of trimerous flowers (Kubitzki, 1987). The ancestral character state for the large clade including magnoliids is with trimerous perianth. So Cinnamomum shows an ancestral condition with trimerous pattern in flower merosity.

Based on floral morphology, there are two groups-1) flowers do not wide opened during anther dehiscence 2) flowers wide opened during anther dehiscence. The first group of flower type was observed in *C. mathewianum*, *C. mathewianum*, var. *ponmudianum*, *C. filipedicellatum* and *C. chemungianum*, while the rest of the species have widely opened flowers. These species also observed to have a low fruit set which may be due to the unopened nature of flowers which reduces the chances of successful cross-pollination. These

species also have glabrous flowers differing from the other species with pubescent flowers. Regarding perianth colour, there is great diversity exhibited by *Cinnamomum* species. Perianth is dark pink coloured in *C. chemungianum* and *C. mathewianum* var. *ponmudianum*; light pink colour in *C. filipedicellatum*; yellow in*C. goaense, C. riparium, C. tamala* and *C. walaiwarense*, greenish yellow in *C. heyneanum, C. keralaense, C. malabatrum, C. macrocarpum, C. cassia, C. nicolsonianum* and *C. mohananii*; green in *C. travancoricum*; white in *C. dubium*; brown in *C. perrottetii* and *C.wightii*; Brownish yellow in *C. sulphuratum*; pale yellowish green in *C. litseaefolium* and *C. verum*; whitish yellow in *C. agasthyamalayanum* and *C. nilagiricum*; green with maroon top in *C. mathewianum*. The new species also have yellow flowers.

The stamens of Cinnamomum also offer groupings based on the number of anther locules. Out of the 26 taxa studied, the newly reported species, C. mathewianum and the new variety C. mathewianum var. ponmudianum were the only taxa which are reported to have 2-locular stamens in all the three whorls, so far. C. agasthyamalayanum, C. litseaefolium and C. dubium have 4-locular stamens in the first two whorls and 2-locular stamens in the inner whorl. As per the species protalogue, C. nilagiricum have 4-locular stamens in all the three whorls, but after thorough and repeated examination of flowers, it was found that the 2-locular inner whorl stamens are predominant in the species and the authors might have made an erroneous description regarding the character. All the other species have 4-locular stamens in all the three whorls. The anther locules have evolutionary significance also. Drinnan et al. (1990) pointed out that bisporangiate anthers are primitive within the Lauraceae since all close outgroups have bisporangiate anthers and the earliest known fossil lauraceous flowers have bisporangiate anthers as well. But according to Rohwer (1994), it is difficult to interpret a change from the bisporangiate to the tetrasporangiate condition. He doubts about the kind of selective pressure which favor the advent of additional, initially non-functional pollen sacs either distally or proximally from the existing, functional ones and questions that why should the end products, tetrasporangiate anthers in both cases, look so similar? If more pollen sacs were advantageous then hexa- or octosporangiate anthers should also arise in the same way. In this context he suggested that reduction from four pollen sacs to two, on the other hand, appears much more likely and it can be interpreted as both more economical and allowing an even more precise presentation of the pollen. Hence, Rohwer (1994) opinioned that the 2-locular stamens are developed by the degeneration of either the upper two locules or the lower two locules. In this regard, this may be the fact that the species with 2-locular stamens may have originated from

the species with 4-locular stamens through the species with 4+2-locular stamens which may be the intermediate ancestors.

The presence of staminodes is considered as a secondary derived character in basal angiosperm (Leins *et al.* 1988). Species of *Cinnamomum* also exhibit great variation in the size and shape of staminodes also. Ovary is hypogynous or epigynous in nature. Based on the indumentum on ovary, there are two categories in *Cinnamomum*. One group has indumentum present on the ovary surface and the other group didn't have indumentum on ovary. The first group includes *C. malabatrum, C. tamala* and *C. sulphuratum* while, the rest of the other taxa have glabrous ovary. From evolutionary point of view, hypogynous nature of ovary is a primitive character. According to Jaramillo *et al.* (2004), the ancestral state of carpel fusion among magnoliids is syncarpy (85%) rather than apocarpy (15%). Therefore, syncarpous gynoecium in *Cinnamomum* is primitive in nature.

Based on morphometric analysis, the most loaded characters in PCA were, Flower Colour, Type of Inflorescence, Locules of Stamens, Shape of Staminode, Presence of Indumentum on Flower, Length of Inflorescence and Opening of Flower During Anther dehiscence, which can be successfully used for delimiting the species. Applying the same in quantitative characters, Inflorescence Length, Peduncle Length, Number of Flowers and Branches of Inflorescence, Length and Breadth of Outer and Inner tepals, Stamens, Glands, Staminode; Length of Pistil, Style and Breadth of Ovary were the taxonomically significant traits.

The UPGMA clustering provided two principal clusters in which *C. travancoricum* and *C. heyneanum* constitutes the first principal cluster and *C. travancoricum* also constitute the most distantly placed taxa among the others. This may be due to the racemiform inflorescence and largest flower and floral whorls. The second most diverged species was found to be *C. heyneanum* due to the short simple cyme inflorescence. The species with unopened glabrous flowers were clustered together which demonstrates their close relationship based on floral characters. In the dendrogram, the closely associated species were found to be *C. agasthyamalayanum* and *C. nilagiricum* with a very low Euclidean distance (0.35). This attributed the indistinguishable floral features of both the species.

In the phenogram, it is clear that the accessions showed species delimitation and it confirms the floral characters being species specific. These distinguishing morphological features observed in the study are of systematic value because they are consistently different between the species and still consistent within the species studied.

## V. CONCLUSION

Cinnamomum species are readily identified by the trinerved and fragrant leaves, paniculate inflorescences, flower with nine stamens and the fruits seated on a cupule. The overlapping morphological characters make the identification a burdensome task at the species level. In order to identify the key reproductive characters that are valuable in identifying the species and to clarify the phylogenetic relationship among them, a cladistics approach was made in the present study using fifty-four accessions belonging to the 26 South Indian species. All the species have panicle of cyme inflorescence except C. travancoricum and C. heyneanum which have racemiform inflorescence and simple cyme inflorescence respectively. The species viz. C. chemungianum, C. filipedicellatum, C. mathewianum and C. mathewianum var. ponmudianum have glabrous flowers and pedicels and are unopened during anther dehiscence. While, rest of the species have pubescent flowers which are wide open during anther dehiscence. The species also showed variations in the size and shape of staminodes. Cinnamomum mathewianum and C. mathewianum var. ponmudianum are the only taxa with 2-locular anthers in all the three whorls of stamens and are considered as evolved species. UPGMA dendrogram constructed based on all the floral characters resulted in the clustering of C. agasthyamalayanum and C. nilagiricum as the most closely related species. Therefore, evidence provided by the floral morphological characters, if properly interpreted, can help to support and strengthen the newly emerging molecular phylogeny of the genus and facilitate understanding of the evolution of taxa in the family.

#### ACKNOWLEDGMENT

The first author is grateful to the Department of Science and Technology for the award of Inspire fellowship. The second author is thankful to the Director, JNTBGRI for the facilities provided.

### REFERENCES

- Abeysinghe, P. D., Wijesinghe, K. G. G., Tachida, H., Yoshda, T., & Thihagoda, M. (2009). Molecular characterization of Cinnamon (*Cinnamomum verum* Presl) accessions and evaluation of genetic relatedness of Cinnamon species in Sri Lanka based on trnL intron region, intergenic spacers between trnT-trnL, trnL-trnF, trnH-psbA and nuclear ITS. Research Journal of Agriculture and Biological Sciences, 5(6), 1079-1088.
- Baruah, A. and Nath, S.C. (2007). *Cinnamomum champokianum* sp. nov. (Lauraceae) from Assam, northeastern India. Nordic Journal of Botany, 25, 281-285.
- Chuang, T. I., & Heckard, L. R. (1976). Morphology, evolution, and taxonomic significance of the inflorescence in

*Cordylanthus* (Scrophulariaceae). American Journal of Botany, 63(3), 272-282.

- Cronquist, A. (1988). The Evolution and Classification of Flowering Plants. New York: New York Botanical Graden, 551 pp.
- Drinnan, A. N., Crane, P. R., Friis, E. M., & Pedersen, K. R. 1990. Lauraceous flowers from the Potomac Group (mid-Cretaceous) of eastern North America. Botanical Gazette, 151(3), 370-384.
- Gangopadhyay, M. (2008). Nine new taxa and a new combination in Lauraceae from India and Myanmar. Bangladesh Journal of Plant Taxonomy, 15, 89-106.
- Geethakumary M.P., Pandurangan, A.G., and Santhosh Kumar, E.S. (2012). *Cinnamomum litseaefolium* (Lauraceae) – A new distributional record for India. Rheedea, 22(2), 127-130.
- Geethakumary, M. P., Pandurangan, A. G., & Deepu, S. (2015). A new species of *Cinnamomum* (Lauraceae) from Nilgiris, southern Western Ghats, India. Phytotaxa, 224(3), 283-290.
- Geethakumary, M.P., Santhosh Kumar, E.S., Pandurangan A.G. and Shaju, T. (2007). *Cinnamomum dubium* Nees (Lauraceae) – a new record for India. Indian Journal of Forestry, 30(1), 73-74.
- Jaramillo, M. A., & Kramer, E. M. (2004). APETALA 3 and PISTILLATA homologs exhibit novel expression patterns in the unique perianth of *Aristolochia* (Aristolochiaceae). Evolution and Development, 6(6), 449-458.
- Jaramillo, M. A., Manos, P. S., & Zimmer, E. A. (2004). Phylogenetic relationships of the perianthless Piperales: reconstructing the evolution of floral development. International Journal of Plant Sciences, 165(3), 403-416.
- Kubitzki, K. (1987). Origin and significance of trimerous flowers. Taxon, 36(1), 21-28.
- Leins, P., Erbar, C., & Van Heel, W. A. (1988). Note on the floral development of *Thottea* (Aristolochiaceae). Blumea, 33(22), 357-370.
- Mabberley, D. J. (2008). Mabberley's Plant- book: A Portable Dictionary of Plants, Their Classifications, and Uses. – Cambridge University Press, Cambridge, Uk, p. 1021.
- Rohwer, J. G. (1994). A note on the evolution of the stamens in the Laurales, with emphasis on the Lauraceae. *Plant Biology*, 107(2), 103-110.
- Sneath, P. H., & Sokal, R. R. (1973). Numerical Taxonomy. The principles and practice of numerical classification. San Francisco: Freeman, p. 573.
- Takhtadzhian, A. L. (1997). Diversity and Classification of Flowering Plants. New York: Columbia Univaersity Press.

<sup>\*\*\*</sup>