



Potentially Hazardous Fauna & Flora of Calabash Caye

by John R. Finnerty

Sources



Auerbach (1997)



Iverson & Skinner (2006)

Animals that could bite snorkelers Moray Eel





spotted moray

green moray




A GREEN MORAY EEL EMERGES FROM A CREVICE IN A PILLAR CORAL

Video by Paul Riley, Tropical Marine Invertebrates (2014)

https://bumarine.smugmug.com/GREATEST-HITS/Top-BUMP-Videos/i-LfbZjBg

Animals that could bite snorkelers **Barracuda**



Avoid wearing shiny jewelry and carrying wounded or struggling fish in a dive bag or on a spear.

Animals that could bite snorkelers Needlefish



Attracted to light. Avoid holding light near your face.


BI569 | Lecture 15 | Potentially Hazardous Flora & Fauna

Animals that could bite snorkelers

American crocodile

Don't snorkel at night where crocodiles are prevalent.





No reports of crocodile attacks are known in south Florida. They are shy and usually not seen in populated areas.

Animals that could bite snorkelers **Sharks**





The International Shark Attack File has not recorded a single documented shark attack on a diver in Belize from 1820-2013.

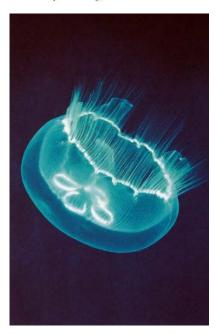




Animals that could sting snorkelers

True Jellyfishes

(Phylum Cnidaria / Class Scyphozoa)



Moon jelly Aurelia aurita

Common around Calabash, and can be locally very abundant, but have short tentacles and amild sting.

"EFFECT ON DIVERS: Mildly toxic; can sting bare sensitive skin and cause slight itchy rash." -Humann & Deloach, Reef Creature Identification

Animals that could sting snorkelers True Jellyfishes

(Phylum Cnidaria / Class Scyphozoa)



Mangrove Upsidedown Jellyfish

Cassiopea xamachana

Common around Calabash. Generally found resting upside down on sandy or muddy bottoms in mangrove bays and lagoons.

"EFFECT ON DIVERS: Mildly toxic; contact with bare skin can produce sting. May cause redness and welt."
-Humann & Deloach, Reef Creature

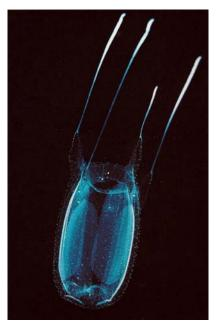
-Humann & Deloach, *Reef Creature* Identification

BI569 | Lecture 15 | Potentially Hazardous Flora & Fauna

Animals that could sting snorkelers

Box Jellyfishes

(Phylum Cnidaria / Class Cubozoa)



Sea wasp

Carybdea alata

"Occasional" in the Caribbean. "Inhabit shallow water at night, often over reefs. Attracted to light at night; often swarm."

"EFFECT ON DIVERS: Highly toxic; contact with bare skin can produce and intense sting, redness and welts. Pour vinegar on affected area. Severe stings may cause muscle cramps and breathing difficulty; treat for shock and seek medical attention."

-Humann & Deloach, Reef Creature Identification

Animals that could sting snorkelers

Sea Anemones

(Phylum Cnidaria / Class Anthozoa)




Pale clumping anemone *Aiptasia* sp.

A common species found often found in clumps attached to mangrove roots, sponges, or in reef crevices

Animals that could sting snorkelers Fire coral

(Phylum Cnidaria / Class Hydrozoa)

Blade fire coral Millepora complanata Abundant around Calabash, usually in shallow reef tops.



"EFFECT ON DIVERS:

Toxic; contact with bare skin will produce an intense, but usually short-lived, sting. May cause minor redness, welts and rash."
-Humann & Deloach, Reef Creature Identification



Animals that could sting snorkelers Fire coral

(Phylum Cnidaria / Class Hydrozoa)

Branching fire coral Millepora alcicornis

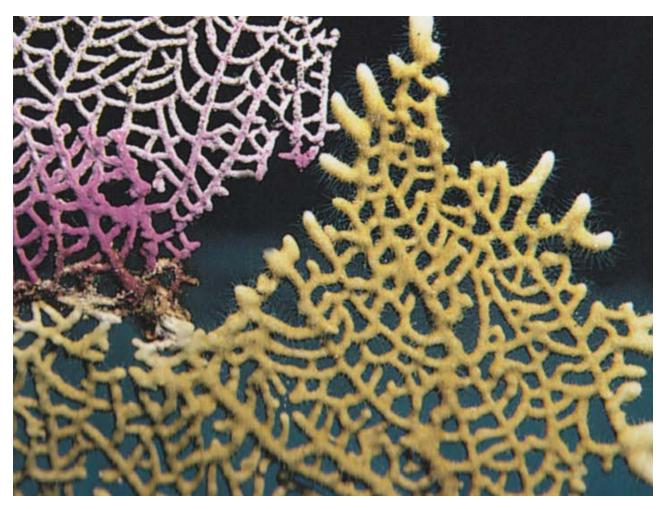
Abundant around Calabash, usually in shallow reef tops.

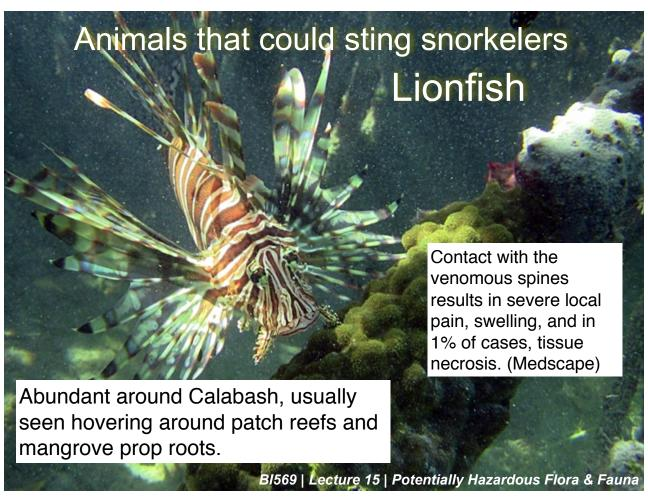


"EFFECT ON DIVERS:

Toxic; contact with bare skin will produce an intense, but usually short-lived, sting. May cause minor redness, welts and rash."
-Humann & Deloach, Reef Creature Identification





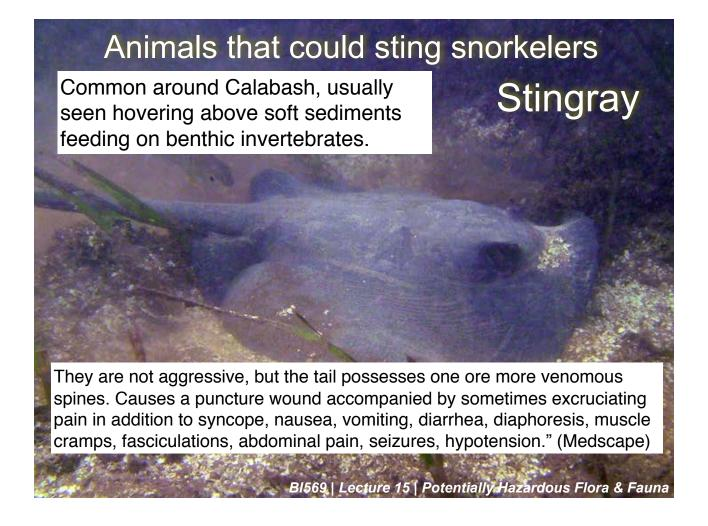


Animals that could sting snorkelers Scorpionfish



Cryptic bottom dwellers seen around Calabash only occasionally, on the reef and in the seagrass, but they are present in the environment even if you don't see them.

Sting from spines on dorsal, pelvic and anal fins causes puncture wounds, severe pain, swelling and sometimes nausea, vomiting, headache & diarrhea.



To minimize the risk of stings:

- Be aware of your surroundings. Look before you reach or step. Don't reach or step where you can't see.
- Avoid stepping on the sediment. It is better to be horizontal and hovering than vertical.
- If you must step in the soft sediment, shuffle your feet.
- Keep covered.
- Maintain a safe distance from fishes and invertebrates that can sting.

Coverage Provides Partial Protection Against Marine Stings



Biting insects No-see-ums

Small (1-2 mm) biting midges that are extremely common at Calabash & can be infuriating.





Biting insects Mosquitos



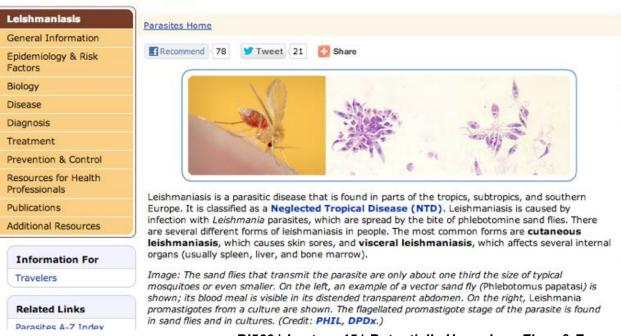
BI569 | Lecture 15 | Potentially Hazardous Flora & Fauna

To minimize the risk of insect bites:

- Wear long pants and long shirts, especially at dawn and dusk. A lightweight hoodie can very helpful for keeping no-see-ums off your head (which is particularly infuriating).
- Use insect repellent containing 30% DEET, 30% oil of lemon eucalyptus, or 20% picaridin, all of which were found effective in a June 2017 test by Consumer Reports.
- Some former students advocated baby oil as a physical barrier to no-see-ums.
- Keep doors and windows closed.
- Use your bug tent.
- Use your fan.
- If an insect bite takes a long time to heal or becomes infected, see your doctor upon returning home.

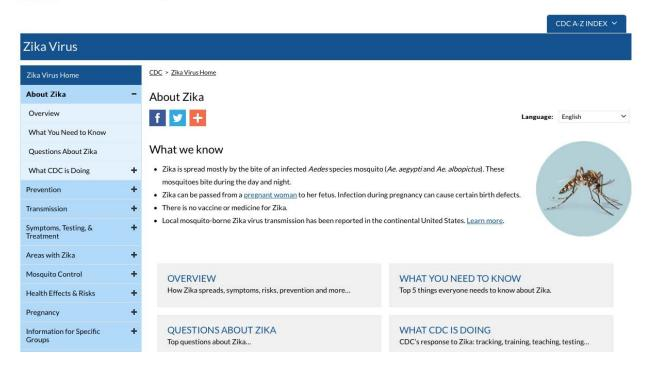


Parasites - Leishmaniasis









Terrestrial Plants Poisonwood (*Metopium toxiferum*)



"Metopium toxiferum (Poisonwood, Florida Poisontree, Hog Gum) is a species of flowering tree in the cashew or sumac family, Anacardiaceae, that is native to the American neotropics. It produces the irritant urushiol much like its close relatives poison sumac and poison oak. It is related to Metopium brownei, the Black Poisonwood.

This tree grows abundantly in the <u>Florida Keys</u> and can also be found in various ecosystems in southern <u>Florida</u>. Its range extends from Florida and <u>The Bahamas</u> south through the <u>Caribbean</u>." (Verbatim from multiple internet sources.)

Advice: Avoid touching any plant that you don't know to be safe to touch.

Terrestrial Plants Coconut (Cocos nucifera)




"Coconuts falling from their trees and striking individuals cause serious injury to the back, neck, shoulders and head. They can potentially be fatal (Barss 1984).

Barss, P. (November 1984). "Injuries due to falling coconuts". *The Journal of Trauma*. **24** (11): 990–991. doi: 10.1097/00005373-198411000-00012. ISSN 0022-5282. PMID 6502774.


Advice: Avoid walking under a coconut tree, and certainly don't linger under a coconut tree. Don't even ponder the notion of climbing a coconut tree.

Importance of cleaning wounds



"Wounds that are acquired in the marine environment are often contaminated with seawater, sand, bacteria from the surface of a marine animal, venoms, slimes, and other organic matter. To minimize the infection risk, all wounds should be cleaned as soon as possible."

Auerbach (1997)



Treating Marine Wounds Control the bleeding

- If the wound is actively bleeding, first control the bleeding.
- Apply pressure directly over the area that is bleeding. You can accomplish this by using a thick folded cloth under the palm or heel of your hand or a stack of gauze squares under and elastic wrap."
- If the bandage soaks through, unwrap it and make certain that it is positioned over the bleeding site. Almost all bleeding stops with direct pressure. After you begin to apply pressure, don't peek underneath (don't release pressure) for at least 10 minutes to give the blood a chance to begin to clot, blood vessels to contract, the bleeding to cease."



Treating Marine Wounds Clean the wound

- ☑ Irrigate the wound with at least a liter of the cleanest disinfected fresh water available. Tap water or bottled drinking water is fine. If sterile saline solution or sterile water is available, it should be used. There is no absolute need to add a disinfectant to the irrigating solution. The addition of povidone-iodine (Betadine) to the irrigation fluid is not harmful to the tissues if it does not exceed a 5 to 10% concentration, and it may help to kill bacteria. Never add solvents."
- Gean water should not be used because it can be laden with marine bacteria.




Treating Marine Wounds

Clean the wound

To effectively irrigate (and clean) a wound, good technique is important, as the force of the fluid applied to the wound must be sufficient to dislodge debris and bacteria while not damaging the sensitive tissues. An IS-gauge plastic intravenous catheter (without the needle) attached to a 12 mL syringe will eject a stream that delivers a pressure of 10 to 20 pounds per square inch, which is desirable.

Detoxify stings

Fire coral, anemone, hydroid, and jellyfish (coelenterate) stings should be detoxified with low-concentration acetic acid (vinegar) before the application of fresh water..."



Treating Marine Wounds Remove foreign material

"Remove all obvious fragments of "foreign" material, such as coral, seaweed, sand, and fish spines."

Scrub the wound

- Scrub the wound vigorously with soap and water. Although scrubbing the interior of a wound is generally not recommended for routine cuts, it is important if the wound has been acquired in a marine setting, since it is so important to remove organic (living) debris. Do not pour isopropyl (rubbing) alcohol, full strength antiseptics, or fullstrength hydrogen peroxide directly into a wound.
- "Rinse the wound thoroughly."