# The potential conservation value of anthropogenically modified habitat for the Endangered moor macaque *Macaca maura* in Sulawesi, Indonesia

ERIN P. RILEY, ALESSANDRO ALBANI, ALISON A. ZAK, LAVINIA GERMANI JESSICA M. ROTHMAN, MONICA CAROSI and PUTU OKA NGAKAN

Abstract Human-induced land-use change has resulted in substantial loss and degradation of habitat for forestdwelling wildlife. The moor macaque Macaca maura, an Endangered primate endemic to Sulawesi, Indonesia, has been observed in a wide array of habitats, including heavily modified areas, but little is known about the quality of these habitats. Here we compared the habitat quality of two areas occupied by moor macaque populations: a previously human-modified karst forest now located within a national park and a heavily modified forest located in an unprotected area. We assessed habitat quality by measuring specific indicators of potential food availability derived from vegetation data and quantified the nutritional environment based on macronutrient analysis of fruit samples collected at the two sites. Although the species richness, diversity and overall stem density of macaque food trees were greater in the protected area forest, total basal area and mean diameter at breast height were greater in the heavily modified forest. Mean metabolizable energy concentrations of fruits eaten by macaques were similar between forests, as were the proportions of protein, lipids and total non-structural carbohydrates. These results provide further support for the notion that heavily modified habitats should not be overlooked for their potential conservation value. To further augment their value, conservation efforts should focus on forest restoration, specifically the

Erin P. Riley† (Corresponding author, o orcid.org/0000-0002-2679-0595, epriley@sdsu.edu) and Alison A. Zak\* Department of Anthropology, San Diego State University, San Diego, CA 92182, USA

ALESSANDRO ALBANI ( orcid.org/0000-0002-4483-2496), LAVINIA GERMANI ( orcid.org/0000-0001-9777-6048) and MONICA CAROSI ( orcid.org/0000-0003-1377-2942) Department of Sciences, Roma Tre University, Rome, Italy

JESSICA M. ROTHMAN Department of Anthropology, Hunter College, City University of New York, New York, USA

PUTU OKA NGAKAN ( orcid.org/0000-0002-1383-2661) Faculty of Forestry, Hasanuddin University, South Sulawesi, Indonesia

†Also at: IUCN Species Survival Commission Primate Specialist Group, Washington, DC, USA

\*Also at: Human-Beaver Coexistence Fund, Oakton, USA

The online version of this article has been updated since original publication. A notice detailing the change has also been published.

Received 10 June 2022. Revision requested 23 September 2022. Accepted 15 December 2022. First published online 19 May 2023.

planting of fast-growing species that are utilized by both wildlife and people.

**Keywords** Forest structure, habitat quality, human-modified landscapes, karst forest, *Macaca maura*, moor macaque, nutrient balance, Sulawesi

The supplementary material for this article is available at doi.org/10.1017/S003060532200151X

## Introduction

Tropical rainforests represent one of the most biologically diverse biomes but also one of the most threatened (Vancutsem et al., 2021). Although people have been interacting with and modifying tropical rainforests for millennia, the intensity and scope of interaction and modification have increased substantially in recent decades (Malhi et al., 2014). Human-induced land-use change because of agricultural expansion, logging, mining and fire, and concomitant global climate change, have resulted in substantial loss and degradation of habitat for forest-dwelling wildlife (e.g. primates; Supriatna et al., 2020).

Habitat is understood as the resources and conditions that enable organisms to survive and reproduce in a given area (Hall et al., 1997). A principal strategy for protecting habitats for wildlife is to safeguard primary forests, generally as some type of designated protected area (e.g. national parks). The conservation value of primary forests is undisputed; they support high levels of biodiversity, play a critical role in storing carbon and provide numerous other ecosystem services (Gibson et al., 2011). However, given the unprecedented rate and extent of human-induced landscape change in the current era, many wildlife species occur outside protected areas in anthropogenic landscapes (Spehar & Rayadin, 2017; Santini et al., 2019). This reality has led to a rethinking of the potential conservation value of anthropogenic landscapes, thereby expanding the range of forests considered to be valuable for wildlife (Chazdon et al., 2009; Meijaard et al., 2010; Yabsley et al., 2021; Nurvianto et al., 2022). It has also bolstered efforts to assess the habitat that anthropogenically modified forests provide and to evaluate how to make them more hospitable

for wildlife moving forward (Sodhi et al., 2010; Galán-Acedo et al., 2019; Tuyisingize et al., 2022).

One approach to assessing habitat quality is to measure variables associated with the species in question, such as quantifying the abundance and population density of a species in a given area or across areas (Lee et al., 2015; but see Irwin, 2016, for caveats with this approach) or by examining the patterns of habitat and range use of species (Gabriel, 2013). Another approach is to measure attributes of the habitat itself (e.g. forest structure and composition) and to estimate potential food availability (Bryson-Morrison et al., 2016; Zhang & Zang, 2018). The nutritional quality of available resources, which includes the balance of nutrients available, is also important to consider because animals consume foods for the nutrients within them and these nutrients could vary both within and between species in a given area, which could have consequences for animal fitness (Hanya & Chapman, 2013; DeGabriel et al., 2014). For example, one study found that the quality of foods in different Bornean orangutan Pongo pygmaeus wurmbii habitats varied and the authors speculated that this nutritional difference affected orangutan density (Vogel et al., 2015). Disturbed forests typically contain less food than intact forests, and because there are fewer food items to choose from, the overall nutritional quality of the foods available could be lower (Raubenheimer et al., 2012). For example, in a study of Peters' Angolan colobus Colobus angolensis palliatus, females consumed less metabolizable energy and fewer macronutrients in disturbed forest than in intact forest (Dunham & Rodriguez-Saona, 2018).

The moor macaque Macaca maura, which is categorized as Endangered on the IUCN Red List (Riley et al., 2020), is endemic to Sulawesi, Indonesia, a globally important conservation area (Supriatna et al., 2020). Moor macaques live in multimale-multifemale social groups and are primarily frugivorous, with figs comprising a large portion of their diet (Albani et al., 2020). This primate has been observed outside protected areas including in heavily modified forests (Zak & Riley, 2017), but little is known about the quality of these habitats for this threatened species. We aimed to address this gap in knowledge. Here, we compare aspects of the habitat quality of two areas known to be occupied by moor macaque populations (Matsumura, 1998; Beltrán-Francés et al., 2022): the Karaenta Forest and the Education Forest. The two forests are affected by human modification to varying degrees and differ in their level of protection. Portions of the Karaenta Forest experienced human modification in the past, but the entire area has been formally protected and subject to minimal human disturbance since 1980. This forest is currently part of a national park. The Education Forest is a heavily modified forest dominated by non-native species and is not formally protected.

We defined habitat quality operationally in terms of forest composition attributes (richness and diversity of tree species used as food sources by the macaques), forest

structure attributes (density, basal area, diameter at breast height and ecological importance of macaque food trees) and the nutritional quality of available foods. Given that anthropogenic disturbance has been shown to reduce the quality of primate habitats (Irwin et al., 2015), we expected habitat quality to be greater in the Karaenta Forest compared to the heavily modified Education Forest. Specifically, we predicted that species richness, density, diversity, basal area and mean diameter at breast height of food trees would be higher in the Karaenta Forest compared to the Education Forest. We also predicted that concentrations of macronutrients (energy, protein, fat) in available fruits would be higher in the Karaenta Forest than in the Education Forest. We focused on fruits because they comprise the majority of the moor macaque's diet (Albani et al., 2020). We also expected the balance of macronutrients in fruits sampled from each forest to vary. Given that both fats and sugars contribute to the non-protein energy in animal diets, we were interested in the relative balances of these nutrients within fruits, particularly because fat contains more calories per weight than sugars (National Research Council, 2003).

# **Study area**

The two study sites are located in South Sulawesi, Indonesia (Fig. 1). The Karaenta Forest was established as a 1,000-ha strict nature reserve in 1980; it was later subsumed within

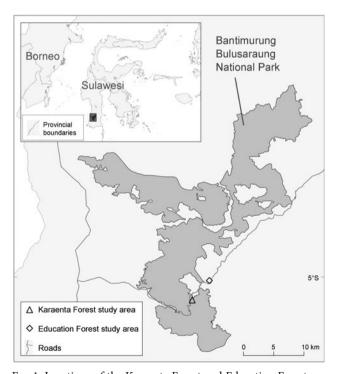


Fig. 1 Locations of the Karaenta Forest and Education Forest study areas in South Sulawesi, Indonesia. The Karaenta Forest is located in Bantimurung Bulusaraung National Park.

the boundaries of Bantimurung Bulusaraung National Park upon the gazetting of the latter. The Karaenta Forest is dominated by primary karst forest interspersed with mature secondary karst forest (> 40 years of age). Portions of the Karaenta Forest were once used by local communities for shifting cultivation. When this area was being gazetted as a strict nature reserve, villagers were forced to abandon their agricultural plots and the area was allowed to experience natural succession. In some parts of the Karaenta Forest, native ebony trees *Diospyros celebica* were planted to accelerate the succession process. Sugar palm *Arenga pinnata* and candlenut *Aleurites moluccana*, which were originally planted by villagers, remain today as part of the secondary forest.

The Education Forest is a state forest (hutan negara), c. 1,300 ha in size, that borders the village of Bengo in the Cenrana district. This land, which was originally forested, experienced a long history of human modification, primarily forest clearing for shifting cultivation by local communities. In the late 1960s and early 1970s, the Indonesian Directorate General of Forestry initiated restoration efforts that involved the planting of non-native tree species such as Sumatran pine Pinus merkusii, which now dominates the land, acacia (mainly Acacia auriculiformis) and Honduran mahogany Swietenia macrophylla. Patches of young (broad leaf) secondary forest (< 50 years of age) also occur in this matrix landscape. In the secondary forest bordering settlements, villagers have planted candlenut, wild mangoes Mangifera lanceolate, jackfruit Artocarpus heterophyllus, ebony and sugar palm. The Education Forest is currently managed by the Faculty of Forestry of Hasanuddin University, Makassar, as a teaching resource and research site, and is hence afforded some protection from further large-scale human disturbance.

### **Methods**

# Forest composition and structure

We assessed forest composition and structure by analysing vegetation data collected from 67 vegetation plots (each measuring  $10 \times 20$  m): 34 at the Karaenta Forest (0.68 ha) and 33 at the Education Forest (0.66 ha), which were established as part of two separate studies conducted at these sites (Zak, 2016; Albani, 2017). We selected plot locations using purposive sampling, ensuring they were located in areas used by resident macaque groups. In each plot we recorded the diameter at breast height (1.3 m above ground level) of all trees for which this diameter was  $\geq 5$  cm. We chose a threshold of 5 cm for diameter at breast height rather than the standard 10 cm because we observed reproductive parts on young trees. If a tree with a main stem of  $\geq 5$  cm diameter at breast height had multiple stems, we measured each additional stem regardless of its diameter at breast height.

We collected, dried and sent plant samples to the herbarium at Hasanuddin University or to Herbarium Bogoriense in Bogor, Java, for species identification. We collected vegetation data during October 2014–January 2015 in the Karaenta Forest and during July–August 2014 in the Education Forest.

# Sampling of macaque foods for nutritional analysis

As part of the broader studies conducted at each site, we opportunistically collected food samples from tree species known to be consumed regularly by moor macaques (Achmad, 2011; Sagnotti, 2013; Albani et al., 2020). At the Karaenta Forest, we collected a total of 30 samples during September 2014–February 2015, comprising a combination of different parts of 16 plant species eaten by the macaques (Albani, 2017). In the Education Forest, we collected 24 samples during October 2014-March 2015, comprising a combination of fruit and leaves from 18 species (Zak, 2016). For this study, we focused on the fruit samples collected (15 samples from 17 species from each site, including ripe and unripe fruit) because fruit constitutes the primary component of the moor macaque's diet (Albani et al., 2020). We dried all samples in an electrically powered drying box and then stored them in labelled paper bags with silica gel packets. As soon as we obtained the required dry weight (generally > 30 g per species), we sent the samples to the Laboratory of Nutrition Testing in Cibinong, Bogor, for nutritional analysis. We analysed the samples for moisture, ash and macronutrients (fibre, protein, lipids) during January-October 2015.

## Data analysis

We calculated tree density (stems/ha) and size class distributions for food tree species in each habitat. We identified food trees based on existing data (Achmad, 2011; Sagnotti, 2013; Albani et al., 2020). We quantified the diversity of macaque food tree species at each of the sites using the Shannon index H, which takes into account species richness and abundance and has a typical range of 1.5-3.5, with larger values denoting greater diversity. We calculated the variance of H' of each site, computed the t-value and compared it to the critical value of Student's t to determine whether the computed diversity indices were significantly different (Brower & Zar, 1983). To further assess the importance of potential food resources in each forest, we quantified importance values of macaque food tree species and families in the Karaenta Forest and the Education Forest (Mori et al., 1983). We calculated species importance values as relative frequency + relative density + relative dominance, where relative frequency is the frequency of the species divided by the total frequency of all species, relative density is the density of the species divided by the total density of all species and relative dominance is the basal area of the

species divided by the total basal area of all species. We calculated family importance values as relative diversity + relative density + relative dominance, where relative diversity is the number of species in a family divided by the total number of species, relative density is the number of stems per family divided by the total number of stems and relative dominance is the basal area of the family divided by the total basal area of all food trees.

Given that basal area is generally a good indicator of primary net production (Sagar & Singh, 2006), and hence is often used as an index of food availability (Bryson-Morrison et al., 2016), we calculated basal area ( $m^2/ha$ ) for each food tree species per site. We used non-parametric tests to analyse our data using *SPSS 27* (IBM Corp., 2020). All tests were two-tailed, with the significance level ( $\alpha$ ) set at 0.05.

We analysed fruits for fibre, crude protein, lipids and ash using standard proximate analysis procedures (AOAC, 1990). Following Rothman et al. (2012), we determined crude protein using the standard formula: N (total nitrogen)  $\times$  6.25 (AOAC, 1990). We conducted a detergent fibre analysis (van Soest, 1994), which renders the neutral detergent fibre. The neutral detergent fibre is often considered a good index of total insoluble fibre and of energy available from fibre (e.g. Conklin-Brittain et al., 2006). We calculated the digestible carbohydrates or the total non-structural carbohydrates as: % total non-structural carbohydrates = 100 - % lipid - %crude protein -% total ash -% neutral detergent fibre. All results are presented on a dry matter basis (Rothman et al., 2012). We also calculated the available or metabolizable energy of the foods using standard physiological fuel values for soluble carbohydrates, crude protein and lipids (4, 4 and 9 kcal/g, respectively) and a fibre digestion coefficient of 0.463 that had been determined previously for captive Japanese macaques Macaca fuscata and rhesus macaques Macaca mulatta (Sakaguchi et al., 1991). We calculated the physiological fuel value of fibre as  $3 \times 0.463 = 1.389$  kcal/g. Assuming maximal neutral detergent fibre fermentation, we calculated energy per food species as ME<sub>h</sub> kcal/g dry matter, where ME<sub>h</sub> is highfermentation metabolizable energy (as per Conklin-Brittain et al., 2006). We visualized the proportions of macronutrients in fruits using right angle mixture triangles constructed in SigmaPlot 14 (Raubenheimer et al., 2015). We compared the nutrients in the fruits between sites using Mann-Whitney U tests in SPSS 27 (IBM Corp., 2020).

# Results

Food species richness and diversity

As predicted, food species richness was greater in the formally protected Karaenta Forest compared to the

Education Forest. Of the 1,085 stems we enumerated in Karaenta, 84.4% were macaque food trees (n = 916), representing 71 species from 36 families. Of the 1,553 stems we enumerated in the Education Forest, 42.5% were macaque food trees (n = 660), representing 51 species from 27 families. Although both sites showed high food tree species diversity (H' > 3), the diversity of trees in the Karaenta Forest (H' = 3.64) was significantly greater than in the Education Forest (H' = 3.07; t = -8.85, df = 1,141, P < 0.05).

Density, basal area and size class distributions

As predicted, the total stem density of macaque food species was greater in the Karaenta Forest compared to the Education Forest (Table 1). However, for 24 of the food tree species shared between the sites (Table 2), there was no significant difference in stem density (Wilcoxon signed rank test, Z = -0.714, P = 0.475). In contrast to our prediction, the total basal area of macaque food trees was lower in the Karaenta Forest than in the Education Forest (Table 1). Of those food species shared between the sites (Table 2), there was no significant difference in basal area (Wilcoxon signed rank test, Z = -0.791, P = 0.429).

In contrast to our predictions, the mean diameter at breast height of macaque food trees was significantly lower in the Karaenta Forest compared to the Education Forest (Mann–Whitney, U = 274,440, P = 0.002; Table 1). At both sites, the distribution of the diameter at breast height classes conformed to an inverted 'J' shape curve (Fig. 2). The majority of the trees sampled represent the smaller diameter at breast height classes: 92% and 84% of the trees were < 25 cm diameter at breast height in the Karaenta Forest and the Education Forest, respectively. There was a paucity of trees in the larger diameter at breast height classes (> 35 cm) at both sites. The largest tree recorded in plots in the Karaenta Forest was *Ficus congesta* 

Table 1 Density, basal area and mean diameter at breast height (Fig. 2) of moor macaque *Macaca maura* food tree species in the vegetation plots sampled in the Karaenta Forest and the Education Forest, South Sulawesi, Indonesia (Fig. 1).

	Karaenta Forest	Education Forest
Total stem density (trees/ha)	1,347	1,000
Total stem density for shared species (trees/ha)	369.12	274.24
Total basal area of food tree species (m²/ha)	23.51	69.07
Total basal area of food tree species shared (m <sup>2</sup> /ha)	6.00	10.54
Mean ± SD diameter at breast height of food trees (cm)	11.3 ± 9.8*	16.3 ± 24.8*

<sup>\*</sup>P < 0.05.

Table 2 Stem density, basal area and species importance values for moor macaque *Macaca maura* food tree species shared between the Karaenta Forest and the Education Forest, South Sulawesi, Indonesia (n = 24).

Scientific name	Family	Species density (stems/ha)		Basal area (m²/ha)		Species importance value	
		Karaenta Forest	Education Forest	Karaenta Forest	Education Forest	Karaenta Forest	Education Forest
Aleurites moluccana	Euphorbiaceae	4.41	18.18	0.51	2.88	2.80	8.56
Aphanamixis polystachya	Meliaceae	1.47	34.85	0.01	0.22	0.45	6.81
Arenga pinnata	Arecaceae	7.35	1.52	0.62	0.12	3.81	0.75
Buchanania arborescens	Anacardiaceae	11.76	3.03	0.15	0.02	2.75	1.19
Canarium ovatum	Burceraceae	61.76	22.73	0.50	0.75	12.09	5.93
Dracontomelon dao	Anacardiaceae	1.47	19.70	0.00	0.14	0.44	5.61
Drypetes longifolia	Euphorbiaceae	4.41	7.58	0.11	0.03	1.41	2.52
Ficus drupacea	Moraceae	1.47	7.58	0.00	2.84	0.44	6.16
Ficus glomerata	Moraceae	1.47	4.55	0.22	0.36	1.37	2.26
Ficus miquelii	Moraceae	11.76	1.52	0.11	0.01	2.62	0.59
Ficus tinctoria	Moraceae	5.88	3.03	0.28	1.26	2.24	2.99
Garcinia dulcis	Clusiaceae	7.35	24.24	0.04	0.23	1.66	4.47
Garcinia tetrandra	Clusiaceae	11.76	46.97	0.06	0.26	2.38	8.51
Lagerstroemia ovalifolia	Lythraceae	4.41	12.12	0.00	0.28	1.30	3.76
Leea aculeata	Leeaceae	4.41	9.09	0.00	0.04	0.66	2.69
Litsea mappacea	Lauraceae	14.71	10.61	0.47	0.17	4.65	2.60
Morinda elliptica	Rubiaceae	30.88	16.67	0.10	0.08	6.19	4.36
Nauclea orientalis	Rubiaceae	41.18	9.09	0.23	0.29	6.57	3.05
Palaquium obovatum	Sapotaceae	17.65	3.03	0.63	0.04	5.56	1.22
Pandanus sp.	Pandanaceae	19.12	7.58	0.07	0.02	2.97	2.07
Pterocarpus indicus	Fabaceae	11.76	3.03	0.09	0.25	2.20	1.52
Pterocymbium tinctorium	Sterculiaceae	13.24	1.52	0.33	0.07	3.97	0.68
Toona sureni	Meliaceae	75.00	3.03	1.45	0.14	15.23	1.36
Xylopia peekelii	Annonaceae	4.41	3.03	0.03	0.03	1.07	0.78
Total		369.09	274.28	6.01	10.53	84.83	80.44

(family Moraceae), with 91.5 cm diameter at breast height. The largest tree recorded in plots in the Education Forest was *Ficus virens* (family Moraceae), with an estimated 300 cm diameter at breast height.

# Ecological importance

At both sites, Moraceae (mulberry/fig family) was the dominant family and had the highest importance value (Supplementary Table 1). In the Karaenta Forest, the top 10 important species were all from different families; no single family was represented more than once (Supplementary Table 2). In the Education Forest, three species from the Moraceae family were amongst the top 10 most important species: *F. virens*, *Ficus* sp. and *Artocarpus elasticus* (Supplementary Table 3). A non-native, introduced species, *P. merkusii*, and a cultivated species, *A. moluccana*, known locally as *kemiri*, were also amongst the top 10 most important species.

### Fruit nutrients

The mean metabolizable energy values of macaque food fruits were similar between the two sites (Karaenta Forest:  $277.4 \pm 59.3$  kcal/100 g; Education Forest:  $275.2 \pm 69.0$  kcal/100 g; Mann–Whitney, U = 153, P = 0.786; Supplementary Table 4). Protein (U = 154, P = 0.743), lipids (U = 119, P = 0.379), total non-structural carbohydrates (U = 178, P = 0.249) and neutral detergent fibre (U = 94, P = 0.082) were also similar in both forests (Supplementary Table 4). Fruits of three species in the Education Forest were high in lipids (*Aphanamixis polystachya*, *Arthrophyllum diversifolium* and *Cinnamomum celebicum*) and hence high in metabolizable energy (Supplementary Table 4).

The balance of fruit macronutrients (total non-structural carbohydrates, protein and lipids) from both study sites revealed high proportions of total non-structural carbohydrates and lipids compared to protein; fruits were also proportionally higher in total non-structural carbohydrates compared to fats (Fig. 3). The estimated energetic

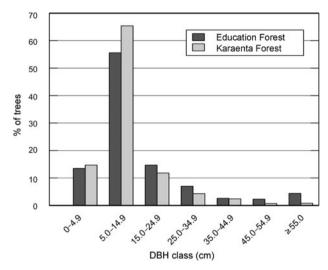


Fig. 2 Distribution of diameter at breast height (DBH) classes of moor macaque *Macaca maura* food tree species at the Karaenta Forest and the Education Forest, South Sulawesi, Indonesia (Table 1).

contribution from fibre in fruit was minor compared to total non-structural carbohydrates and lipids in both locations (Fig. 3), not exceeding 22% of the non-protein energy. Some fruits, particularly in the Education Forest, were high in lipids compared to carbohydrates and protein (Fig. 3). There were no differences in the proportions of macronutrients that contributed to metabolizable energy between the two forests (Figs 3 & 4). There were also no significant differences in the proportions of protein, lipids and total non-structural carbohydrates (Mann–Whitney:

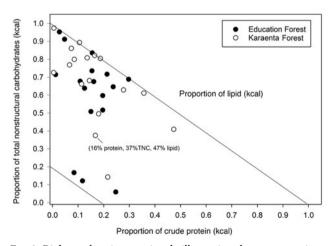


Fig. 3 Right angle mixture triangle illustrating the macronutrient balance of crude protein (x-axis), total non-structural carbohydrates (TNC; y-axis) and lipid (z-axis, implicit axis) in fruits consumed by the moor macaque in the habitats of the Karaenta Forest and the Education Forest, South Sulawesi, Indonesia. The details of one fruit species are labelled to illustrate the graph's three dimensions.

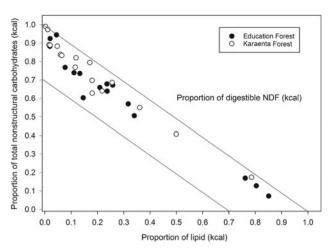


Fig. 4 Right angle mixture triangle illustrating the balance of the macronutrients contributing to non-protein energy, including lipid (x-axis), total non-structural carbohydrates (y-axis) and digestible neutral detergent fibre (NDF; z-axis, implicit axis), in fruits consumed by the moor macaque in the habitats of the Karaenta Forest and the Education Forest, South Sulawesi, Indonesia.

protein: U=141.00, P=0.0904; lipid: U=111.5, P=0.256, total non-structural carbohydrates: U=171.0, P=0.361; Fig. 4) or in the proportional contributions of digestible neutral detergent fibre (U=115.5, P=0.318), total non-structural carbohydrates (U=184.0, P=0.174) and lipid (U=115.0, P=0.309) to the non-protein energy between the two forests (Fig. 4).

# **Discussion**

Assessing the range of habitats that threatened wildlife are able to live and survive in is a critical component of wildlife conservation efforts (Sodhi et al., 2005; Yabsley et al., 2021). In this study, we assessed the habitat quality of two forests, with varying levels of human modification and protection, for the Endangered moor macaque. Our prediction that the less modified and formally protected karst forest would exhibit higher habitat quality was only partially supported. The Karaenta karst forest showed greater species richness, stem density and diversity of macaque food tree species. However, the heavily modified Education Forest had greater total basal area of food tree species and a significantly higher mean diameter at breast height of macaque food trees compared to the Karaenta Forest. In contrast to what we expected, the macronutrient compositions of the fruits sampled at the two sites were similar.

Although food species richness was higher in the protected karst forest (Karaenta Forest), the family Moraceae, which comprises figs and other species known to be important food resources for a wide array of wildlife (Kinnaird et al., 1999; Serio-Silva et al., 2002; Walther et al., 2018) including moor macaques (Albani et al.,

2020), was the most important family represented at both sites. Moreover, Moraceae was the most dominant family in the Education Forest, with three fig species, F. virens, Ficus sp. and A. elasticus, being amongst the top 10 most important species (as measured by species importance values; Supplementary Table 3). Figs are important for wildlife because they tend to produce large crops, their asynchronous fruiting patterns make them a reliable food source when other preferred foods may be scarce, and they are high in calcium and digestible carbohydrates, thereby providing important nutritional benefits (Kinnaird et al., 1999; Riley et al., 2013). Therefore, although the Education Forest has fewer macaque food species and hence less food species diversity, many of the species that do remain are preferred foods for the macaques. Specifically, eight tree species found in the Education Forest are key food species (Albani et al., 2020), and one of them, A. elasticus, was amongst the top 10 most important food tree species in this forest. However, one potential concern at both sites is the high percentage of species represented by only one or two stems: 25% for the Karaenta Forest and 32% for the Education Forest. Should further disturbance and/or fragmentation occur at these sites, successful recruitment and hence the viability of these plant populations could be compromised (Sodhi et al., 2010).

It is also important to consider the contributions that introduced and cultivated species make to habitat quality (Brockerhoff et al., 2008; McLennan, 2013; Takahashi et al., 2023). In this study, both sites contain introduced species that are known to be consumed by macaques: candlenut A. moluccana, which is found at both sites, and Sumatran pine P. merkusii, which we recorded in the Education Forest only. Although P. merkusii plantations are unsuitable habitat for other primates (e.g. Hainan gibbons; Zhang & Zang, 2018), moor macaques consume the seeds of this species (EPR, pers. obs.). Therefore, the abundance of this introduced species, coupled with the fact that it produces seeds year-round (PON, unpubl. data, 2020), could offset the lower species richness in the Education Forest. Moor macaques that live in the Education Forest also feed on agricultural crops (e.g. maize, cacao, watermelon) that are cultivated within or on the periphery of the forest (Zak & Riley, 2017). Access to these cultivated foods could therefore augment the quality of the habitat in the Education Forest; however, over the long term, persistent crop feeding by macaques could exacerbate human-wildlife conflict and could lead to increased rates of retaliation by affected farmers (e.g. McLennan & Hill, 2012).

Our findings that mean diameter at breast height and total basal area were higher in the Education Forest were in contrast to our predictions. Three large remnant fig trees (> 275 cm diameter at breast height) sampled in the Education Forest could have contributed disproportionally to these measurements. However, when we removed these

trees from the analysis, mean diameter at breast height (15  $\pm$ SD 16 cm) and total basal area (38.65 m<sup>2</sup>/ha) were still higher in the Education Forest compared to the Karaenta Forest. Because tree basal area in plantation forests is comparable to primary forests and higher than in secondary forests (Forrester & Bauhus, 2016; Brown et al., 2020), the abundance of planted P. merkusii trees (n = 41, basal area = 7.58 m<sup>2</sup>/ha) in the Education Forest could have contributed to its higher total basal area. Structural aspects of the Karaenta Forest probably also explain our findings. The Karaenta Forest includes both karst plain forest and tower karst forest, which vary in terms of the abundance, diversity and size of macaque food trees (Albani et al., 2020). It is possible that the lower tree diameter at breast height of the tower karst forest habitat reduced the overall mean tree diameter at breast height for the Karaenta Forest. The finding that the basal area of the food tree species shared between the sites did not differ significantly is important in terms of food availability for moor macaques as it suggests that the productivity of the Education Forest is comparable to the less modified protected area forest. Aside from differences in mean diameter at breast height, the distribution of diameter at breast height classes was similar at both sites. The inverted 'J' shape is common in tropical forests and implies that forest regeneration is underway (Siregar et al., 2019).

Because plant nutritional quality is linked to primate abundance (Chapman et al., 2004), an analysis of the nutritional composition of available foods is an important component of habitat quality assessments. A limitation of our study is that we could not collect all of the fruits comprising the macaques' diet in both habitats because of seasonal and sampling constraints; nevertheless, our preliminary dataset shows that the macronutrient composition of the fruits we could sample was similar in both habitats. Fruits are generally higher in total non-structural carbohydrates or lipids and lower in protein than other plant parts (Lambert & Rothman, 2015), and our results align with this pattern. The fruits examined here were similar in nutrient concentrations not only to each other but also to other macaque Macaca spp. habitats where fruit nutrients have been measured (Jaman et al., 2010). Fruit protein concentrations have been suggested to be a factor influencing frugivore biomass (Donati et al., 2017). Some but not all of the fruits analysed in this study (Supplementary Table 4) met the suggested adequate protein concentration of 15% noted previously (National Research Council, 2003). Our data from these two forests support the finding that Asian forests are not necessarily limited in fruit protein like those of Madagascar (Donati et al., 2017), although macaques probably obtain most of their dietary protein from insects and leaves, which are typically much higher in protein. Moreover, other macaques, such as the rhesus macaque, are known to regulate their energy intake (Cui et al., 2018); thus the amounts of lipid, total non-structural carbohydrate and fibre in their diets could be more important in limiting their biomass than protein. Nonetheless, future research should prioritize the collection and nutritional analysis of a broader sample of moor macaque foods, including additional fruit as well as leaves, as the latter can be an important energy and protein source for macaques in other habitats (Hanya et al., 2011). Such work could be coupled with studies of nutrient intake to determine whether moor macaques living in habitats across a gradient of human modification show flexibility in nutrient balancing (Dunham & Rodriguez-Saona, 2018).

# Conclusions and implications for conservation

Although protecting primary old-growth forest remains a critical conservation objective, our results provide further support for the notion that heavily modified habitat should not be overlooked for its potential conservation value for primates and other wildlife. In South Sulawesi, although the Education Forest is mostly a secondary forest that is dominated by non-native species, the fact that a number of important food trees remain and that the fruits sampled provide a similar balance of macronutrients to those available in the protected forest points to the conservation value of this forest. This is assuming no new major disturbance occurs and that the remnant large food trees, such as Ficus trees that are important for many wildlife species (Kinnaird et al., 1999) and that can act as seed sources (Dent & Wright, 2009), remain intact. It could be that heavily modified forests such as these are equally or even more important to conservation, particularly if remnant protected forests are of lower quality. For example, although karst ecosystems in South-east Asia are recognized as biodiversity reservoirs (Clements et al., 2006), their quality of habitat and the conservation value for primates have been questioned (e.g. for white-headed langurs Trachypithecus leucocephalus: Li & Rogers, 2005; Bornean orangutans Pongo pygmaeus morio: Marshall et al., 2007). This is probably because vegetation growth is typically slow in karst forest because of their soilless limestone substrates, steep slopes, unstable soils and low water retention (Fan et al., 2011, p. 2251), and the concomitant variability in forest structure and food species density in karst forests (Albani et al., 2020).

Our results have broad implications for conservation policy and action, as they suggest that safeguarding anthropogenically modified secondary forests that retain ecologically important features such as important food trees could be an effective wildlife conservation strategy. Conservation efforts should also focus on expanding the level of protection of secondary forests and augmenting their value via active forest restoration (Lamb et al., 2005; Sodhi et al., 2010; Chazdon, 2019). Forest restoration is generally understood as a process of restoring ecosystem structure, function and species diversity, with the aim of returning an ecosystem to its original state prior to human disturbance or alteration. A

strict application of these principles would involve the removal of non-native species (Mudappa & Raman, 2007; Chazdon, 2019); however, as we found in this study, nonnative species can serve as important nutritional resources for wildlife (Schlaepfer et al., 2011; Eppley et al., 2015). Forest restoration efforts should therefore rely on data from feeding ecology and nutrient balancing studies for insight, and must carefully balance the costs and benefits of removing non-native species, particularly if resident wildlife rely on those species when native foods are seasonally low (Dunham & Rodriguez-Saona, 2018). Finally, the planting of fast-growing tree species that are important for both wildlife and people (e.g. A. pinnata for Sulawesi macaques, bats and people: Riley, 2007; Ruslan et al., 2021; Harungana madagascariensis for birds, lemurs and people; Konersmann et al., 2022) can assist in restoring remaining forests, addressing human well-being and facilitating the sustainable coexistence of people and wildlife.

Acknowledgements We thank the Kementerian Negara Riset dan Teknologi Republik Indonesia (RISTEK) for permission to conduct research in Indonesia; Balai Taman Nasional Bantimurung Bulusaraung (BTNBABUL) for permission to work in the park; Universitas Hasanuddin (UNHAS) for supporting the research; Pak Haro, Pak Pado, Jack, Hendra and Amiruddin Bin Dahlan for their field research assistance; Nancy Guzman and Devon Yuwiler for assistance with data entry; and Ibu Haji and Mama Aco and her family for providing us with accommodation. This work was supported by a Henry Luce Grant from the American Institute for Indonesian Studies and funding from the University Grants Program of San Diego State University to EPR; a Safari Ravenna Zoo grant for conservation to MC and Roma Tre University doctoral funds granted to AA.

**Author contributions** Concept and research design: all authors; data collection: EPR, AA, AAZ, LG, PON; data analysis: EPR, AA, JMR; writing and revision: all authors.

### **Conflicts of interest** None.

**Ethical standards** All research and writing abided by the *Oryx* guidelines on ethical standards and adhered to all legal requirements for foreigners conducting research in Indonesia. Permits to conduct research in Indonesia were issued by the Ministry of Research, Technology and Higher Education of the Republic of Indonesia (issued to EPR: 170/SIP/FRP/SM/VI/2014; issued to AA: 195/SIP/FRP/SM/VII/2014; 65/SIP/FRP/E5/Dit.KI/III/2016; issued to AAZ: 172/SIP/FRP/SM/VI/2014). Permits to conduct research and to collect samples in a protected area were issued by the Indonesian Ministry of Environment and Forestry (issued to AA: SI.49/BTNBABUL-1/KEHATI/2014; SI.14/ BTNBABUL-1/2016; S.47/KKH-2/2015; SK.396/KSDAE/SET/KSA.2/10/2016).

## References

Achmad, N.S. (2011) Jenis, Kelimpahan dan Distribusi Tumbuhan Pakan Macaca maura Schinz di Hutan Pendidikan Universitas Hasanuddin, Sulawesi Selatan. Program Studi Kehutanan, Fakultas Kehutanan, Hasanuddin University, Makassar, Indonesia. Albani, A. (2017) Ecology and Habitat Use of Karst Forest-Dwelling

ALBANI, A. (2017) Ecology and Habital Use of Karsi Forest-Dwelling Macaca maura (H.R. Schinz, 1825), Endemic Endangered Primate of

- South Sulawesi (Indonesia). PhD thesis. Roma Tre University, Rome, Italy.
- ALBANI, A., CUTINI, M., GERMANI, L., RILEY, E.P., NGAKAN, P.O. & CAROSI, M. (2020) Activity budget, home range, and habitat use of moor macaques (*Macaca maura*) in the karst forest of South Sulawesi, Indonesia. *Primates*, 61, 673–684.
- AOAC (1990) Official Methods of Analysis (ed. K. Helrich).

  Association of Official Analytical Chemists, Arlington, USA.
- Beltrán Francés, V., Spaan, D., Amici, F., Maulany, R.I., Putu Oka, N. & Majolo, B. (2022) Effect of anthropogenic activities on the population of moor macaques (*Macaca maura*) in South Sulawesi, Indonesia. *International Journal of Primatology*, 43, 339–359.
- Brockerhoff, E.G., Jactel, H., Parrotta, J.A., Quine, C.P. & Sayer, J. (2008) Plantation forests and biodiversity: oxymoron or opportunity? *Biodiversity and Conservation*, 17, 925–951.
- Brower, J.E. & Zar, J.H. (1983) Field and Laboratory Methods for General Ecology. William C. Brown Book Company, Dubuque, USA.
- Brown, H.C.A., Berninger, F.A., Larjavaara, M. & Appiah, M. (2020) Above-ground carbon stocks and timber value of old timber plantations, secondary and primary forests in southern Ghana. *Forest Ecology and Management*, 472, 118236.
- Bryson-Morrison, N., Matsuzawa, T. & Humle, T. (2016) Chimpanzees in an anthropogenic landscape: examining food resources across habitat types at Bossou, Guinea, West Africa. *American Journal of Primatology*, 78, 1237–1249.
- CHAPMAN, C.A., CHAPMAN, L.J., NAUGHTON-TREVES, L., LAWES, M.J. & McDowell, L.R. (2004) Predicting folivorous primate abundance: validation of a nutritional model. *American Journal of Primatology*, 62, 55–69.
- Chazdon, R.L. (2019) Towards more effective integration of tropical forest restoration and conservation. *Biotropica*, 51, 463–472.
- Chazdon, R.L., Peres, C.A., Dent, D., Sheil, D., Lugo, A.E., Lamb, D. et al. (2009) The potential for species conservation in tropical secondary forests. *Conservation Biology*, 23, 1406–1417.
- CLEMENTS, R., SODHI, N.S., SCHILTHUIZEN, M. & NG, P.K.L. (2006) Limestone karsts of Southeast Asia: imperiled arks of biodiversity. *BioScience*, 56, 733–742.
- CONKLIN-BRITTAIN, N.L., KNOTT, C.D. & WRANGHAM, R. (2006) Energy intake by wild chimpanzees and orangutans: methodological considerations and a preliminary comparison. In *Feeding Ecology in Apes and Other Primates* (eds G.M. Hohmann, M.M. Robbins & C. Boesch), pp. 445–471. Cambridge University Press, Cambridge, UK.
- Cui, Z.-W., Wang, Z.-L., Shao, Q., Raubenheimer, D. & Lu, J.-Q. (2018) Macronutrient signature of dietary generalism in an ecologically diverse primate in the wild. *Behavioral Ecology*, 29, 804–813.
- Degabriel, J.L., Moore, B.D., Felton, A.M., Ganzhorn, J.U., Stolter, C., Wallis, I.R. et al. (2014) Translating nutritional ecology from the laboratory to the field: milestones in linking plant chemistry to population regulation in mammalian browsers. *Oikos*, 123, 298–308.
- Dent, D.H. & Wright, S.J. (2009) The future of tropical species in secondary forests: a quantitative review. *Biological Conservation*, 142, 2833–2843.
- Donati, G., Santini, L., Eppley, T.M., Arrigo-Nelson, S.J., Balestri, M., Boinski, S. et al. (2017) Low levels of fruit nitrogen as drivers for the evolution of Madagascar's primate communities. *Scientific Reports*, 7, 14406.
- Dunham, N.T. & Rodriguez-Saona, L.E. (2018) Nutrient intake and balancing among female *Colobus angolensis palliatus* inhabiting structurally distinct forest areas: effects of group, season, and reproductive state. *American Journal of Primatology*, 80, e22878.
- EPPLEY, T.M., DONATI, G., RAMANAMANJATO, J.-B.,
  RANDRIATAFIKA, F., ANDRIAMANDIMBIARISOA, L.N.,

- RABEHEVITRA, D. et al. (2015) The use of an invasive species habitat by a small folivorous primate: implications for lemur conservation in Madagascar. *PLOS ONE*, 10, e0140981.
- Fan, P.-F., Fei, H.-L., Scott, M.B., Zhang, W. & Ma, C.-Y. (2011) Habitat and food choice of the Critically Endangered Cao Vit gibbon (*Nomascus nasutus*) in China: implications for conservation. *Biological Conservation*, 144, 2247–2254.
- FORRESTER, D.I. & BAUHUS, J. (2016) A review of processes behind diversity productivity relationships in forests. *Current Forestry Reports*, 2, 45–61.
- Gabriel, D.N. (2013) Habitat use and activity patterns as an indication of fragment quality in a strepsirrhine primate. *International Journal of Primatology*, 34, 388–406.
- GALÁN-ACEDO, C., ARROYO-RODRÍGUEZ, V., ANDRESEN, E., VERDE ARREGOITIA, L., VEGA, E., PERES, C.A. & EWERS, R.M. (2019) The conservation value of human-modified landscapes for the world's primates. *Nature Communications*, 10, 152.
- GIBSON, L., LEE, T.M., KOH, L.P., BROOK, B.W., GARDNER, T.A., BARLOW, J. et al. (2011) Primary forests are irreplaceable for sustaining tropical biodiversity. *Nature*, 478, 378–381.
- Hall, L.S., Krausman, P.R. & Morrison, M.L. (1997) The habitat concept and a plea for standard terminology. *Wildlife Society Bulletin* (1973–2006), 25, 173–182.
- Hanya, G. & Chapman, C.A. (2013) Linking feeding ecology and population abundance: a review of food resource limitation on primates. *Ecological Research*, 28, 183–190.
- Hanya, G., Ménard, N., Qarro, M., Ibn Tattou, M., Fuse, M., Vallet, D. et al. (2011) Dietary adaptations of temperate primates: comparisons of Japanese and Barbary macaques. *Primates*, 52, 187–198.
- IBM CORP. (2020) *IBM Statistics for Mac*, version 27.0. IBM Corp., Armonk, USA.
- IRWIN, M. (2016) Habitat change: loss, fragmentation, and degradation. In An Introduction to Primate Conservation (eds S. Wich & A.J. Marshall), pp. 111–128. Oxford University Press, Oxford, UK.
- IRWIN, M.T., RAHARISON, J.-L., RAUBENHEIMER, D.R., CHAPMAN, C.A. & ROTHMAN, J.M. (2015) The nutritional geometry of resource scarcity: effects of lean seasons and habitat disturbance on nutrient intakes and balancing in wild sifakas. *PLOS ONE*, 10, e0128046.
- Jaman, M.F., Huffman, M.A. & Takemoto, H. (2010) The foraging behavior of Japanese macaques *Macaca fuscata* in a forested enclosure: effects of nutrient composition, energy and its seasonal variation on the consumption of natural plant foods. *Current Zoology*, 56, 198–208.
- Kinnaird, M.F., O'Brien, T.G. & Suryadi, S. (1999) The importance of figs to Sulawesi's imperiled wildlife. *Tropical Biodiversity*, 6, 5–18.
- KONERSMANN, C., NOROMIARILANTO, F., RATOVONAMANA, Y.R., BRINKMANN, K., JENSEN, K., KOBBE, S. et al. (2022) Using utilitarian plants for lemur conservation. *International Journal of Primatology*, 43, 1026–1045.
- Lamb, D., Erskine, P.D. & Parrotta, J.A. (2005) Restoration of degraded tropical forest landscapes. *Science*, 310, 1628–1632.
- Lambert, J.E. & Rothman, J.M. (2015) Fallback foods, optimal diets, and nutritional targets: primate responses to varying food availability and quality. *Annual Review of Anthropology*, 44, 493–512.
- Lee, D.C., Powell, V.J. & Lindsell, J.A. (2015) The conservation value of degraded forests for agile gibbons *Hylobates agilis*. *American Journal of Primatology*, 77, 76–85.
- L1, Z. & ROGERS, M.E. (2005) Are limestone hills a refuge or essential habitat for white-headed langurs in Fusui, China? *International Journal of Primatology*, 26, 437–452.

- Malhi, Y., Gardner, T.A., Goldsmith, G.R., Silman, M.R. & Zelazowski, P. (2014) Tropical forests in the Anthropocene. *Annual Review of Environment and Resources*, 39, 125–159.
- MARSHALL, A.J., SALAS, L.A., STEPHENS, S., NARDIYONO, ENGSTRÖM, L., MEIJAARD, E. & STANLEY, S.A. (2007) Use of limestone karst forests by Bornean orangutans (*Pongo pygmaeus morio*) in the Sangkulirang Peninsula, East Kalimantan, Indonesia. *American Journal of Primatology*, 69, 212–219.
- Matsumura, S. (1998) Relaxed dominance relations among female moor macaques (*Macaca maurus*) in their natural habitat, South Sulawesi, Indonesia. *Folia Primatologica*, 69, 346–356.
- McLennan, M.R. (2013) Diet and feeding ecology of chimpanzees (*Pan troglodytes*) in Bulindi, Uganda: foraging strategies at the forest-farm interface. *International Journal of Primatology*, 34, 585–614.
- McLennan, M.R. & Hill, C.M. (2012) Troublesome neighbours: changing attitudes towards chimpanzees (*Pan troglodytes*) in a human-dominated landscape in Uganda. *Journal for Nature Conservation*, 20, 219–227.
- Meijaard, E., Albar, G., Nardiyono, Rayadin, Y., Ancrenaz, M. & Spehar, S. (2010) Unexpected ecological resilience in Bornean orangutans and implications for pulp and paper plantation management. *PLOS ONE*, 5, e12813.
- MORI, S.A., BOOM, B.M., DE CARVALINO, A.M. & TALMON, S.D.S. (1983) Ecological importance of Myrtaceae in an eastern Brazilian wet forest. *Biotropica*, 15, 68–70.
- MUDAPPA, D. & RAMAN, T.R.S. (2007) Rainforest restoration and wildlife conservation on private lands in the Western Ghats. In *Making Conservation Work* (eds G. Shahabuddin & M. Rangarajan), pp. 210–240. Permanent Black, Ranikhet, India.
- NATIONAL RESEARCH COUNCIL (2003) Nutrient Requirements of Nonhuman Primates. 2nd revised edition. National Academy Press, Washington, DC, USA.
- Nurvianto, S., Adriyanti, D.T., Hamdan, F., Triyanto, J. & Darmonto, A. (2022) Population density survey of white-bearded gibbons (*Hylobates albibarbis*) in high conservation value forest area of palm oil plantation company, Central Kalimantan, Indonesia. *Biodiversitas: Journal of Biological Diversity*, 235, 2245–2254.
- RAUBENHEIMER, D., MACHOVSKY-CAPUSKA, G.E., CHAPMAN, C.A. & ROTHMAN, J.M. (2015) Geometry of nutrition in field studies: an illustration using wild primates. *Oecologia*, 177, 223–234.
- RAUBENHEIMER, D., SIMPSON, S.J. & TAIT, A.H. (2012) Match and mismatch: conservation physiology, nutritional ecology and the timescales of biological adaptation. *Philosophical Transactions of the Royal Society B: Biological Sciences*, 367, 1628–1646.
- RILEY, E.P. (2007) The human–macaque interface: conservation implications of current and future overlap and conflict in Lore Lindu National Park, Sulawesi, Indonesia. *American Anthropologist*, 109, 473–484.
- RILEY, E.P., LEE, R., SANGERMANO, F., CANNON, C. & SHEKELLE, M. (2020) *Macaca maura* (errata version published in 2021). In *The IUCN Red List of Threatened Species* 2020. dx.doi.org/10.2305/IUCN.UK.2020-3.RLTS.T12553A197831931.en.
- RILEY, E.P., TOLBERT, B. & FARIDA, W.R. (2013) Nutritional context explains the attractiveness of cacao to crop raiding Tonkean macaques. *Current Zoology*, 59, 160–169.
- ROTHMAN, J.M., CHAPMAN, C.A. & VAN SOEST, P.J. (2012) Methods in primate nutritional ecology: a user's guide. *International Journal of Primatology*, 33, 542–566.
- Ruslan, R., Maulany, R., Nasri, N. & Ngakan, P. (2021) Potential and regeneration of tree species used as roosting habitat by Sulawesi fruit bats *Acerodon celebensis* in Jenetaesa, Maros Regency. *IOP Conference Series: Earth and Environmental Science*, 807, 022036.

- SAGAR, R. & SINGH, J.S. (2006) Tree density, basal area and species diversity in a disturbed dry tropical forest of northern India: implications for conservation. *Environmental Conservation*, 33, 256–262.
- SAGNOTTI, C. (2013) Diet Preference and Habitat Use in Relation to Reproductive States in Females of a Wild Group of Macaca maura Inhabiting Karaenta Forest in South Sulawesi. MSc thesis. Hasanuddin University, Makassar, Indonesia.
- SAKAGUCHI, E., SUZUKI, K., KOTERA, S. & EHARA, A. (1991) Fibre digestion and digesta retention time in macaque and colobus monkeys. In *Primatology Today* (eds T. Kimura, O. Takanaka & M. Iwamoto), pp. 671–674. Elsevier Science, New York, USA.
- SANTINI, L., GONZÁLEZ-SUÁREZ, M., RUSSO, D., GONZALEZ-VOYER, A., VON HARDENBERG, A. & ANCILLOTTO, L. (2019) One strategy does not fit all: determinants of urban adaptation in mammals. *Ecology Letters*, 22, 365–376.
- Schlaepfer, M.A., Sax, D.F. & Olden, J.D. (2011) The potential conservation value of non-native species. *Conservation Biology*, 25, 428–437.
- SERIO-SILVA, J.C., RICO-GRAY, V., HERNANDEZ-SALAZAR, L.T. & ESPINOSE-GOMEZ, R. (2002) The role of *Ficus* (Moraceae) in the diet and nutrition of a troop of Mexican howler monkeys, *Alouatta palliata mexicana*, released on an island in southern Veracruz, Mexico. *Journal of Tropical Ecology*, 18, 913–928.
- SIREGAR, M., HELMANTO, H. & RAKHMAWAIT, S.U. (2019) Vegetation analysis of tree communities at some forest patches in North Sulawesi, Indonesia. *Biodiversitas: Journal of Biological Diversity*, 20, 643–655.
- SODHI, N.S., KOH, L.P., CLEMENTS, R., WANGER, T.C., HILL, J.K., HAMER, K.C. et al. (2010) Conserving southeast Asian forest biodiversity in human-modified landscapes. *Biological Conservation*, 143, 2375–2384.
- SODHI, N.S., KOH, L.P., PRAWIRADILAGA, D.M., DARJONO, TINULELE, I., PUTRA, D.D. et al. (2005) Land use and conservation value for forest birds in Central Sulawesi (Indonesia). *Biological Conservation*, 122, 547–558.
- Spehar, S.N. & Rayadin, Y. (2017) Habitat use of Bornean orangutans (*Pongo pygmaeus morio*) in an industrial forestry plantation in East Kalimantan, Indonesia. *International Journal of Primatology*, 38, 358–384.
- Supriatna, J., Shekelle, M., Fuad, H.A.H., Winarni, N.L., Dwiyahreni, A.A., Farid, M. et al. (2020) Deforestation on the Indonesian island of Sulawesi and the loss of primate habitat. *Global Ecology and Conservation*, 24, e01205.
- Takahashi, M.Q., Rothman, J.M. & Cords, M. (2023) The role of non-natural foods in the nutritional strategies of monkeys in a human-modified mosaic landscape. *Biotropica*, 55, 106–118.
- Tuyisingize, D., Eckardt, W., Caillaud, D., Ngabikwiye, M. & Kaplin, B.A. (2022) Forest landscape restoration contributes to the conservation of primates in the Gishwati-Mukura Landscape, Rwanda. *International Journal of Primatology*, 43, 867–884.
- Van Soest, P.J. (1994) *Nutritional Ecology of the Ruminant*. Cornell University Press, Ithaca, USA.
- VANCUTSEM, C., ACHARD, F., PEKEL, J.-F., VIEILLEDENT, G., CARBONI, S., SIMONETTI, D. et al. (2021) Long-term (1990–2019) monitoring of forest cover changes in the humid tropics. *Science Advances*, 7, eabe1603.
- Vogel, E.R., Harrison, M.E., Zulfa, A., Bransford, T.D., Alavi, S.E., Husson, S. et al. (2015) Nutritional differences between two orangutan habitats: implications for population density. *PLOS ONE*, 10, e0138612.
- Walther, B.A., Geier, J., Chou, L.-S. & Bain, A. (2018) The figs of winter: seasonal importance of fruiting fig trees (*Ficus*: Moraceae) for urban birds. *Acta Oecologica*, 90, 28–34.

- Yabsley, S.H., Meade, J., Martin, J.M. & Welbergen, J.A. (2021) Human-modified landscapes provide key foraging areas for a threatened flying mammal: the grey-headed flying-fox. *PLOS ONE*, 16, e0259395.
- ZAK, A.A. (2016) Mischievous monkeys: ecological and ethnographic components of crop raiding by moor macaques (Macaca maura) in South Sulawesi. MA thesis. San Diego State University, San Diego, USA.
- ZAK, A.A. & RILEY, E.P. (2017) Comparing the use of camera traps and farmer reports to study crop feeding behavior of moor macaques (*Macaca maura*). *International Journal of Primatology*, 38, 224–242.
- ZHANG, Z. & ZANG, R. (2018) Diversity and distribution of food plants: implications for conservation of the critically endangered Hainan gibbon. *Nature Conservation*, 31, 17.