# Feeime







# Delivering on our promise, so you can deliver on yours

Putting the customer first for us goes beyond simply delivering products for you. We know that you have your own reputation to uphold and that we are a critical link in the chain. We will take the time to get to know you and work with you to offer the best solutions to match your customer demands, budgets and time-scales.



#### **Customer**

Everything we do is focussed around the customer - our customer (you) AND yours. We know that no two jobs are the same and because we're independent it allows us to respond and react quickly as your customer requirements change. No big company bureaucracy, just the freedom to work with customers in a way that works for you.

Our central England base is no accident. We're here to support local communities of electrical contractors with great value product and services. It's also where we call home.



#### **Expectations**

Timing in our industry is critical. That's why we place such a premium on efficiency and designed the way we work to meet your expectations. From opening our doors at 6.30am to our guaranteed delivery times, we are there for you when you need us most.

We also have high expectations for ourselves. We only employ the best and we offer all our staff a stake in our success. So it's in everyone's interest to get things right first time, every time.



#### **Delivered**

We're all about people. People who are committed to delivering quality products and exceptional customer service. Our experienced team is encouraged to listen and advise because they know their stuff.

We have autonomy built into the core of how we work. We focus on getting the right outcomes for you and reward our people for this.

We get things delivered, and deliver things well.



## CONTENTS

5	Cable & Cable Accessories
34	Cable Management
69	Wiring Accessories
122	Data & Networking
128	Switchgear, Distribution & Control
165	Industrial Control
167	Industrial Plugs & Sockets
174	Site Lighting
176	Energy Control
184	Heating & Ventilation
218	Fire & Security
240	Test Instruments
244	Tools & PPE
252	Technical & Index

# FEGINE Together we generate Value

Comprising national electrical buying groups across Europe, Fegime is a network of small to medium sized Electrical Wholesaling companies working together to bring value to their clients.

Working towards common goals with shared challenges, Fegime gives its members the ability to retain core company values whilst purchasing as a conglomerate.

This means that when dealing with a Fegime wholesaler you will enjoy the personal service and attention that characterises a family owned business whilst benefiting from the professionalism, support and competitive pricing typical of a much larger 'national' organisation.

Fegime UK now has 30 Electrical Wholesaling member companies, comprising over 100 branches and with a geographical spread encompassing locations all over the UK such as Glasgow, Liverpool, Nottingham, Portsmouth, Bristol, Cardiff and London.



#### Teamwork

Working together is the corner stone of Fegime thinking; combining purchasing power and sharing knowledge and expertise.



#### Communication

With a multi national network Fegime provides the conduit through which information flows at all levels of the supply chain.



#### Vision

Seeking new market segments and opportunities, Fegime enables its wholesalers to reach new clients and maintain margin.



#### Strategy

An increasingly challenging industry demands strategies which create competitive barriers and promote client retention.



#### Success

Fegime does not aim to be the biggest but the best. A goal which drives members to consistently out perform the market average.



#### Fegime

Fegime is more than just a buying group, building relationships between members, suppliers and clients.

#### Cable







#### General Wiring

#### 6181Y

- Often known as "Meter Tails" mainly used to connect the Installation to the Electricity providers meter.
- BS6004.
- Voltage rating 300/500V.

Part No.	Available Sizes mm		
6181Y	1.0, 1.5, 2.5, 4.0, 6.0, 10.0, 16.0, 25.0 & 35.0		

#### 6242Y

- Mainly found in domestic installations as predominantly used for the wiring of houses or where surface mounted cable is required. Offers little protection from damage if not protected.
- BS6004.

Voltage rating 300/500V.		
Part No.	Available Sizes mm	
6242Y	1.0, 1.5, 2.5, 4.0, 6.0, 10.0 & 16.0	
6241Y	\ 1	
Not commonly used but can be suitable when an additional double sheathed conductor is		

BS6004. Voltage rating 300/500V.

required in addition to 6243Y.

Part No. Available Sizes m	
6241Y	1.0 & 1.5

#### 6243Y

- Similar to 6242Y but used for Two Way Switching where the extra conductor is required.
- Grey sheath.
- BS6004.
- Voltage rating 300/500V.



Part No.	Available Sizes mm
6243Y	1.0 & 1.5

#### 6242B

- See 6242Y for applications but 6242B offers better performance with regards to giving off lower levels of smoke and corrosive gases where a fire may occur.
- BS7211.



Part No.	Available Sizes mm		
6242B	1.0, 1.5, 2.5, 4.0, 6.0, 10.0 & 16.0		

#### 6491B

- See 6491X cables for application but 6491B offers better performance with regards to giving off lower levels of smoke and corrosive gases where a fire may occur.
- BS7211.



Part No.	Available Sizes mm		
6491B	1.5, 2.5, 4.0, 6.0, 10.0, 16.0, 25.0,		
	35.0, 50.0, 70.0 & 95.0		

#### 6491X

- Single Insulated Cables that are normally installed in either plastic or metal conduit or trunking to offer protection for multiple circuits.
- BS6004.



Part No.	Available Sizes mm			
6491X	1.5, 2.5, 4.0, 6.0, 10.0, 16.0, 25.0, 35.0, 50.0, 70.0 & 95.0			

#### Tri-Rated Cables

#### Single Core Stranded Copper Tri-Rated Cable

Available in many colours and used very widely by panel builders where the 105degree PVC insulation gives more protection to ambient heat and the numerous colour choices aid identification.

Part No.	Available Sizes mm		
TRI0.75	0.75		
TRI1.0	1.0		
TRI1.5	1.5		
TRI2.5	2.5		
TRI4.5	4.5		
TRI6.0	6.0		
TRI25	25.0		
TRI35	35.0		
TRI50	50.0		
TRI70	70.0		

#### **SWA Cables**

#### 694 X & 694 B Steel Wire Armoured Cable

SWA, stands for Steel Wired Armour as this is the method used to protect the cable from accidental damage, Commonly used when buried in the ground or for surface mounted where more protection is required above 6242Y for example.

Part No. Standard	Part No. Low Smoke	Available Sizes mm	Cores
6942X	6942B	1.5, 2.5, 4.0, 6.0, 10.0 & 16.0	2
6943X	6943B	1.5, 2.5, 4.0, 6.0, 10.0 & 16.0	3
6944X	6944B	1.5, 2.5, 4.0, 6.0, 10.0 & 16.0	4
6945X	6945B	1.5, 2.5, 4.0, 6.0, 10.0 & 16.0	5

#### Fire Resistant Cables

#### Multicore Fire Resistant Cables

A high specification range of cables used to offer protection from fire. Fire Alarm cables are used for the wiring of actual fire alarm systems as well in some cases Émergency Lighting. The cable undergoes rigorous tests to ensure it does not deteriorate and fail within strict time and condition tests to enable occupants to evacuate the building.

Size mm	Cores	Available Sheath Colour
1.5	2+E	Red, White & Black
2.5	2+E	Red, White & Black
1.5	3+E	Red, White & Black
2.5	3+E	Red, White & Black
1.5	4+E	Red, White & Black
2.5	4+E	Red, White & Black

#### Cable







#### Flexible Wiring Cables

#### 218 Y

#### PVC Flexible Cord

- A 300/300-volt PVC insulated and sheathed flexible cable for light duty applications in domestic and office environments connecting appliances.
- BS EN 50525-2-11 H03VV-F.
- Nominal voltage 300/300V.
- Operating Temp 5°C to 70°C.

Part No.	Available Sizes mm	Cores
2182Y	0.50 & 0.75	2
2183Y	0.50 & 0.75	3
2184Y	0.50 & 0.75	4

#### 2192Y

#### **PVC Flat Cord**

- A 300/300-volt PVC insulated and sheathed flat/oval flexible cable for light duty applications in domestic and commercial environments as a power lead.
- BS EN 50525-2-11 H03VVH2-F.
- Nominal voltage 300/300V.
- Operating Temp 5°C to 70°C.

Part No.	Available Sizes mm	Cores	
2192Y	0.50 & 0.75	2	

#### 318 B LSOH Cord

- A 300/500-volt low smoke zero halogen (LSOH) insulated and sheathed flexible cord, for use in indoor installations of public buildings, where safety in the event of fire is a consideration.
- BS EN 50525-3-11 H05Z1Z1-F
- Nominal voltage 300/500V.
- Operating Temp 5°C to 70°C.

Part No.	Available Sizes mm	Cores
3183B	0.75, 1.00, 1.50 & 2.50	3
3184B	1.00 & 1.50	4

#### 318 Y **PVC Cord**

- A 300/500-volt PVC insulated and sheathed flexible cord for domestic use in kitchens, with portable appliances and commercial environments for connecting office equipment.
- BS EN 50525-2-11 H05VV-F.
- Nominal voltage 300/500V.
- Operating Temp 5°C to 70°C.

Part No.	Available Sizes mm	Cores
3182Y	0.75, 1.00, 1.50 & 2.50	2
3183Y	0.75, 1.00, 1.50 & 2.50	3
3184Y	0.75, 1.00, 1.50 & 2.50	4
3185Y	0.75, 1.00, 1.50 & 2.50	5

#### 3192Y

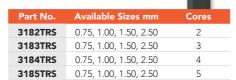
#### Parallel Flat PVC Insulated / PVC Sheathed Flexible Cable

• A Flexible Flat designed cable that is normally found in domestic use connecting such products as reading lights, anglepoise and table lamps.

Part No.	Available Sizes mm	Cores
3192Y	0.50 & 0.75	2

#### 318\_TRS Rubber Cord

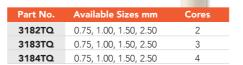
- A 300/500-volt light duty elastomeric power cord for electrical appliances, both domestic and commercial.
- BS EN 50525-2-21 H05RR-F.
- Nominal voltage 300/500V.
- Operating Temp -25°C to 60°C.



#### 318 TQ


#### Heat Resistant Rubber Cord

- A 300/500-volt elastomeric power cord suitable for fixed or portable appliances, requiring elevated operating temperatures.
- BS EN 50525-2-21 H05BN4-F
- Nominal voltage 300/500V.
- Operating Temp -20°C to 90°C.



#### Arctic Grade 318 AG PVC Low Temperature Cord

- A 300/500-volt PVC insulated and sheathed flexible cord, with compound properties enabling flexibility at very low temperatures, used as temporary supply for outdoor applications.
- BS 6004.
- Nominal voltage 300/500V.
- Operating Temp -25°C to 60°C.



#### 309 Y

#### PVC Heat Resistant Cord

- A 300/500-volt PVC insulated and sheathed flexible cord for use in domestic and commercial environments requiring heat properties.
- BS EN 50525-2-11 H05V2V2-F
- Nominal voltage 300/500V.
- Operating Temp 0°C to 90°C



Part No.	Available Sizes mm	Cores
3092Y	0.75, 1.00, 1.50, 2.50	2
3093Y	0.75, 1.00, 1.50, 2.50	3
3094Y	0.75, 1.00, 1.50, 2.50	4
3095Y	0.75, 1.00, 1.50, 2.50	5

#### Cable







#### Multicore Control Cables

#### SY Flexible Cables

• A range of specialist cables offering good resistance in hostile environvents. Multi Strand Steel Wire Braid gives protection to the cable whilst retaining great flexibility. Often used for machinery in areas such as Bakeries and Delicatessents.



#### YY Cables

• A multi core cable that is often used for control circuits.



Part No.	Available Sizes mm	Core
SY1.0 3C	1.00	3
SY1.5 3C	1.50	3
SY2.5 3C	2.50	3
SY4.0 3C	4.00	3
SY6.0 3C	6.00	3
SY1.0 4C	1.00	4
SY1.5 4C	1.50	4
SY2.5 4C	2.50	4
SY4.0 4C	4.00	4
SY6.0 4C	6.00	4

	1100	
Part No.	Available Sizes mm	Core
SY1.0 5C	1.00	5
SY1.5 5C	1.50	5
SY2.5 5C	2.50	5
SY4.0 5C	4.00	5
SY1.5 7C	1.50	7
SY2.5 7C	2.50	7
SY1.5 12C	1.50	12
SY2.5 12C	2.50	12
SY1.5 25C	1.50	25
SY2.5 25C	2.50	25

Part No.	Available Sizes mm	Core
YY0.5 3C	0.50	3
YY0.75 3C	0.75	3
YY1.0 3C	1.00	3
YY1.5 3C	1.50	3
YY2.5 3C	2.50	3
YY0.5 4C	0.50	4
YY0.75 4C	0.75	4
YY1.0 4C	1.00	4
YY1.5 4C	1.50	4
YY2.5 4C	2.50	4

Part No.	Available Sizes mm	Core
YY0.5 7C	0.50	7
YY0.75 7C	0.75	7
YY1.0 7C	1.00	7
YY1.5 7C	1.50	7
YY2.5 7C	2.50	7

Larger sizes & cores available.

#### Miscellaneous Cables

Larger sizes & cores available.

#### RG59 Co-Axial Cable

 Used for the wiring from TV Aerials to TV's and Radios and for extra TV Points within a dwelling.

Part No.	Description
RG59B	Brown 1.0mm Co-Axial Cable
RG59W	White 1.0mm Co-Axial Cable

#### Satellite Co-Axial Cable

• A cable used for the connection of Satellite TV Equipment offering good screening to help with picture quality, a digital satellite version is also available.

Part No.	Description
SAT100W	White Satellite Cable
SAT100BL	Black Satellite Cable
SAT100BR	Brown Satellite Cable
	and the second

#### CT100 Satellite Co-Axial Cable

• A similar coaxial cable but CT100 has the capacity to receive "Digital" TV Signals.

Part No.	Description
CT100	Digital Satellite / Co-Axial Cable

#### Alarm Cable

• A multi core cable used for such equipment as Burglar Alarm systems.

	1
Part No.	Description
ALARM4C	4 Core Alarm Cable
ALARM6C	6 Core Alarm Cable
ALARM8C	8 Core Alarm Cable
ALARM12C	12 Core Alarm Cable

#### Festoon Lighting Cable

• Often used to provide temporary lighting with multiple points available along its length.

Part No.	Description
6192P	Festoon Lighting Cable

#### Telephone Cable

• A cable that is determined by the number of pairs available, used to wire extra telephone points etc.

Part No.	Description
TEL2PR	2 Pair Telephone Cable 4.5mm
TEL3PR	3 Pair Telephone Cable 4.5mm
TEL4PR	4 Pair Telephone Cable 4.8mm
TEL6PR	6 Pair Telephone Cable 6.8mm
TEL10PR	10 Pair Telephone Cable 8.3mm

#### Speaker Wire

• A very small cable used to transmit the output from HiFi equipment to speakers around a dwelling.

Part No.	Description
SPEAKER WI	Speaker Wire

#### Data Cable

• A range of cables capable of transmitting data signals to PC's and Computers a Low Smoke option is available to complement the other wiring where specified or needed.

Part No.	Description			
CAT5E	Cat 5E Network Cable			
CAT6E	Cat 6E Network Cable			
CAT5ELSF	LSF Cat 5E Network Cable			
CAT6ELSF	LSF Cat 6E Network Cable			

#### Bell Wire

A very small cable used for the installation of Door Bells.

Part No.	Description
BELL	PVC Insulated Bell Wire



## Fire Resistant Cable





Prysmian's FP cable and accessory range has been developed and manufactured in the UK to the highest possible product and quality standards. FP is at the forefront of new designs and materials that provide reliable, durable and easy to install cables and accessories for every application.



Standard Fire Resistant Cable



The classic choice offering the most cost-effective balance of features for surface clipped fire alarm and emergency lighting installations. Complies with BS5839-1 and BS5266-1 for 'standard' fire resistance.

Unique damage resistant Insudite $^{\text{TM}}$  insulation prevents damage to cores during termination and avoids expensive rework.

The original, highly durable, dressable and easy to install alternative to MICC, with unmatched combination of rigidity and ease of bending.

FP200 Gold® is designed for safety circuits associated with fire detection, fire alarm and evacuation such as conventional or addressable fire alarm systems, emergency lighting and critical communication and essential circuits used in a wide range of public access buildings and industrial complexes.

Part No.	Size mm²	Cores	Clips	Glands
FP200G2C1	1.0	2	AP7	GL2520
FP200G2C1.5	1.5	2	AP7	GL2520
FP200G2C2.5	2.5	2	AP9	GL2520
FP200G2C4	4.0	2	AP11	GL2520
FP200G3C1	1.0	3	AP7	GL2520
FP200G3C1.5	1.5	3	AP8	GL2520
FP200G3C2.5	2.5	3	AP10	GL2520
FP200G3C4	4.0	3	AP12	GL2520
FP200G4C1	1.0	4	AP8	GL2520
FP200G4C1.5	1.5	4	AP9	GL2520
FP200G4C2.5	2.5	4	AP11	GL2520
FP200G4C4	4.0	4	AP13	254

Available in both Red and White



**Enhanced Fire** Resistant Cable



FP PLUS™ is the latest addition to Prysmian's market leading FP range of fire resistant cables. This cable was introduced specifically to comply with the new enhanced requirements for such cables introduced by BS5839-1 "Fire detection and alarm systems for buildings - Part 1: Code of practice for system design, installation, commissioning and maintenance"

FP PLUS™ is a highly durable and dressable, easy to terminate and install fire resistant cable, using an enhanced variant of the unique Insudite  $^{\text{TM}}$  damage resistant insulation system. It brings to the market for the first time an enhanced fire alarm cable with the unmatched combination of rigidity and ease of bending associated with FP200 Gold® cable.

Part No.	Size mm²	Cores	P Clips	Glands
FP PLUS2C1.5	1.5	2	AP9	GL2520
FP PLUS2C2.5	2.5	2	AP11	GL2520

#### FP2520

Flame retardant nylon gland for FP200 Gold and FP PLUS. IP68 for indoor or outdoor use with one size for most cables



Firefix Clips



Prysmian Firefix is a fire resistant, stainless steel clip developed for FP200 Gold, and FP PLUS. Firefix is quick and easy to install using the Spit Pulsa 800E gas nailing tool and meets the requirements of British Standards for fire alarm, emergency lighting, life safety and firefighting systems. Choose Firefix for fast and safe installation.

- Fire resistant.
- Complies with BS5839 series, BS5266-1 and BS8519.
- Approved for use in London Underground.
- Epoxy coated stainless steel.
- Fix into block, steel, brick, concrete and composite deck.
- Use the Spit Pulsa 800E for 10 seconds installation.
- Single or double clip for one or two cables.

Part No.	Cable Dia (mm)		Installed Dim		(mm)
	Min	Max	H	W	L
Single C	lips				
FPNF01	7.7	8.2	13.6	13.8	15.3
FPNF03	8.2	9.2	13.6	13.8	15.3
Double Clips					
FPNF02	7.7	8.5	15	21.6	25.4
FPNF04	8.5	9.0	15	21.6	25.4

Available in both Red and White.

Includes: clips, ITW nails, gas cartridge & pin guide adaptors. Nail size: 17mm.

FP100® Single Core Fire Resistant Cable



FP100® is an excellent choice for upgrading existing screwed steel conduit based lighting and fire alarm systems. Choose FP100 where added mechanical protection or adaptability of a screwed steel conduit system is required; it provides installation solutions when FP200 Gold, FP PLUS & FP600 are unsuitable.

Part No.	Size mm²
FP1001.5	1.5
FP1002.5	2.5
FP1004	4.0
FP1006	6.0
FP10010	10
FP10016	16
FP10025	25
FP10035	35



Is The Ultimate Fire Resistant Armoured Cable'



The toughest cable to power essential emergency services in Large and Complex or high rise buildings. Easy to install and terminate in comparison to heavy duty mineral cable and needs only standard brass glands.

FP600S meets the requirements of BS 8519 in all Categories, 1,2 and 3. This makes it suitable for evacuation systems that power and control smoke, air and sprinkler systems. In addition it's suitable for power and control to fire-fighting systems in the Largest, most Complex buildings providing assistance to emergency services managing the fire and attending to those unable to escape

2 Core Part No.	3 Core Part No.	4 Core Part No.	Size mm²
FP600S2C04	FP600S3C04	FP600S4C04	4.0
FP600S2C06	FP600S3C06	FP600S4C06	6.0
FP600S2C10	FP600S3C10	FP600S4C10	10.0
FP600S2C16	FP600S3C16	FP600S4C16	16.0
FP600S2C25	FP600S3C25	FP600S4C25	25.0

## Fire Cable





#### NoBurn Platinum - Standard 60

Red Sheath Part No.	White Sheath Part No.	Size	Cores	Reel Size
VFP-210ERH	VFP-210EWH	1.0mm	2 Core & CPC	100m
VFP-215ERH	VFP-215EWH	1.5mm	2 Core & CPC	100m
VFP-315ERH VFP-415ERH	VFP-315EWH VFP-415EWH	1.5mm 1.5mm	3 Core & CPC 4 Core & CPC	100m 100m
VFP-225ERH	VFP-225EWH	2.5mm	2 Core & CPC	100m
VFP-325ERH VFP-425ERH	VFP-325EWH VFP-425EWH	2.5mm 2.5mm	3 Core & CPC 4 Core & CPC	100m 100m
VFP-S240ERH	VFP-S240EWH	4.0mm	2 Core & CPC	100m
Black Sheath VFP-215EBKH		1.5mm	2 Core & CPC	100m

#### NoBurn Plus - Enhanced 120

Red Sheath Part No.	White Sheath Part No.	Size	Cores	Reel Size
VNP-210ERH	VNP-210EWH	1.0mm	2 Core & CPC	100m
VNP-215ERH	VNP-215EWH	1.5mm	2 Core & CPC	100m
VNP-315ERH	VNP-315EWH	1.5mm	3 Core & CPC	100m
VNP-415ERH	VNP-415EWH	1.5mm	4 Core & CPC	100m
VNP-225ERH	VNP-225EWH	2.5mm	2 Core & CPC	100m
VNP-325ERH	VNP-325EWH	2.5mm	3 Core & CPC	100m
VNP-425ERH	VNP-425EWH	2.5mm	4 Core & CPC	100m
VNP-S240ERH	VNP-S240EWH	4.0mm	2 Core & CPC	100m

## Industrial Cable



Special cross-linked

elastomer

Visible and

long-lasting

#### **NEW!** 90°C MAXIMUM TEMPERATURE AT THE CORE

Bare copper

Colour: Black

Lead free

Maximum operating temperatur Fixed and protected installation: Mobile installation: In short-circuit:


TITANEX - 90°C - n(G) or (X) x s - NEXANS C € USE < HAR > H07RN-F - Factory number

- n = Number of cores
- = with green/yellow core
- = without green/yellow core
- = cross section in mm<sup>2</sup>



**Dynamic use:** 6 to 8 x cable outer diameter  $3 \times \text{cable outer diameter (for } \emptyset < 12 \text{ mm)}$ 

or  $4 \times (\text{for } \emptyset > 12 \text{ mm})$ 



Special cross-linked elastomer

- Improved labelling for easy identification of the product
- Key features and specifications highlighted
- Scan QR code to get full technical specifications



rature at the core









Easy to strip



Long-lasting



NEW! Cross section at first sight



Water Resistant



Chemical Resistant



Oil Resistant



Ultraviolet Rays



IEC 60332-1



Eca Euroclass



Lead free





Made in France

#### TITANEX®: MADE TO SURVIVE.

The TITANEX® flexible rubber cable range offers exceptional performances and is designed to release you from all your constraints. Robust yet flexible, TITANEX® is easy to use and withstands the toughest of conditions, such as hard-wearing situations, extreme temperatures and most chemicals.

For more than 50 years the TITANEX® cable range properties have been recognized as the best choice for all mobile and fixed installations in industrial environments such as construction sites, cranes, machines tools, factories, generators etc.

**TITANEX®** is also suitable for public environments and temporary events such as festivals or sports competitions, where the cable is often laid directly on the ground with no protection.



Visit www.nexans-titanex.com/uk to explore the properties of TITANEX® and see the cable go through some really tough tests.





## Industrial Cable



# **INDUSTRIAL FLEXIBLE CABLES**



10x Cable Thickness

#### FLATFORM PVC H07VVH6-F

BS EN 50214 HD 359 S2 IEC 60227 PART 6

Nominal Voltage cross-section 450/750V 1.5mm and abov Test Voltage -35°C to +70°C Operating Temperature Static

-20°C to +60°C Operating Temperature Flexing

**Bending Radius** 

#### **PVC OVERHEAD PENDANT CABLE**

Ranges from 5c to 30c, 1.5mm



Nominal Voltage	300/500V
Test Voltage	2000V
Operating Temperature	-25°C to +60°C
Bending Radius	10x OD

#### **LSOH EQUIPMENT WIRE**

BS EN 50525-3-41

Nominal Voltage	300/500V 0.5-1.0mm 450/750V 1.5mm-240mm
Test Voltage	2000V
Operating Temperature	-25°C to +90°C
Bending Radius	6x OD

#### SY PVC STEEL BRAIDED MULTICORE CABLE

Gen to VDE 0250 BS EN 50525



Nominal Voltage	300/500V
Test Voltage	4000V
Operating Temperature Static	-40°C to +80°C
Operating Temperature Flexing	-5°C to +70°C
Bending Radius	10x OD

#### SINGLE CORE AND MULTICORE H07RNF

BS EN 50525-2-21



Nominal Voltage	450/750V 1kV
Test Voltage	3000V
Operating Temperature Static	-40°C to +85°C
Operating Temperature Flexing	-25°C to +85°C
Bending Radius	OD < 25mm 6x OD > 25mm 8x

#### TRI-RATED EQUIPMENT WIRE

Nominal Voltage	600/1000V
Test Voltage	2000V
Operating Temperature Static	-30°C to +105°C
Bending Radius	6x OD



## Fixings

#### Screws

Brass Recessed Slotted Woodscrews



Part No.	Size Inch
BRSW6075	6 x 0.75
BRSW6100	6 x 1.00
BRSW8075	8 x 0.75
BRSW8100	8 x 1.00
BRSW8125	8 x 1.25
BRSW8150	8 x 1.50

Black Japanned Round Head Woodscrews



Part No.	Size Inch
BJRH6100	6 x 1.00
BJRH6125	6 x 1.25
BJRH6150	6 x 1.50
BJRH8100	8 x 1.00
BJRH8125	8 x 1.25
BJRH8150	8 x 1.50
BJRH8200	8 x 2.00
BJRH10100	10 x 1.00
BJRH10150	10 x 1.50
BJRH10200	10 x 2.00

#### Roofing Nuts & Bolts



Part No.	Description
RNB612	M6 x 12
RNB616	M6 x 16
RNB620	M6 x 20
RNB625	M6 x 25
RNB640	M6 x 40
RNB650	M6 x 50

#### Plastic Wall Plugs

Part No.	Colour	Length mm	Size mm
<b>PWPYEL</b>	Yellow	5.0	4 - 10
PWPRED	Red	5.5	6 - 10
PEPBRN	Brown	7.0	10 - 14

#### 3.5mm Raised Machine Screws



Part No.	Size mm
MS3525	M3.5 x 25mm
MS3535	M3.5 x 35mm
MS3540	M3.5 x 40mm
MS3550	M3.5 x 50mm
MS3575	M3.5 x 75mm

BZP Countersunk Recessed Woodscrews

Part No.	Size inch
BZPCS8100	8 x 1.00
BZPCS8075	8 x 0.75
BZPCS8100	8 x 1.00
BZPCS8125	8 x 1.25
BZPCS8150	8 x 1.50
BZPCS8175	8 x 1.75
BZPCS8200	8 x 2.00
BZPCS8250	8 x 2.50
BZPCS8300	8 x 3.00
BZPCS10100	10 x 1.00
BZPCS10125	10 x 1.25
BZPCS10150	10 x 1.50
BZPCS10175	10 x 1.75
BZPCS10200	10 x 2.00
BZPCS10250	10 x 2.50
BZPCS10300	10 x 3.00
BZPCS12150	12 x 1.50

#### Hammer Screw **Fixings**

Part No.	Size mm
HS530	5 x 30
HS635	6 x 35
HS650	6 x 50
HS860	8 x 60
HS880	8 x 80
HS8100	8 v 100

#### Anchor Fixings

Shield Anchors



Part No.	Size mm
SA650	M6 x 50
SA855	M8 x 55
SA1065	M10 x 65

Shield Anchors with Projection Bolts



Part No.	Size mm
SAPB665	M6 x 65
SAPB685	M6 x 85
SAPB870	M8 x 70
SAPB8105	M8 x 105
SAPB1085	M10 x 85
SAPB10130	M10 x 130

Shield Anchors with Loose Bolts



Part No.	Size mm
SALB650	M6 x 50
SALB690	M6 x 90
SALB860	M8 x 60
SALB890	M8 x 90
SALB1080	M10 x 80
SALB10100	M10 x 100

Sleeve Anchors

Part No.	Size mm
SA865	8 x 65
SA1050	10 x 50
SA1080	10 x 80
SA1260	12 x 60
SA12100	12 x 100

#### Masonry Nails



Part No.	Gauge	Size mm
MN3025	Medium	3.0 x 25
MN3030	Medium	3.0 x 30
MN3040	Medium	3.0 x 40
MN3050	Medium	$3.0 \times 50$
MN3060	Medium	3.0 x 60

Light and Heavy gauge also available.

#### Stud Bolts



Part No.	Description
SB8110	M8 x 110mm
SB10130	M10 x 130mm
SB12160	M12 x 160mm
CD14100	M16 v 100mm

Complete with Nut & Washer.

Part No.	Description
SB8110	M8 x 110mm
SB10130	M10 x 130mm
SB12160	M12 x 160mm

Part No.	Description
SB8110	M8 x 110mm
SB10130	M10 x 130mm
SB12160	M12 x 160mm
SB16190	M16 x 190mm

#### Capping Nails

Complete with Nut & Washer.

Part No.	Description
CAPNAIL	2.5mm Diameter x
	25mm Long

#### Self Drill Plasterboard Fixing



Part No.	Size mm	Finish
PBFPLASTIC	12	Plastic
PBFMETAL	12	Metal

#### Spring Toggle Cavity Fixings



Part No.	Size mm
ST350	M3 x 50
ST550	M5 x 50
ST575	M5 x 75



## **Earthing Products**



Threaded Copper Earth Rods



Part No.	Nominal Diameter	Length (mm)
RB105	Ø 1/2	1200
RB110	Ø 1/2	1500
RB115	Ø 1/2	1800
RB125	Ø 1/2	2400
RB205-FU	Ø 5⁄8	1200
RB210	Ø 5⁄8	1500
RB215	Ø 5⁄8	1800
RB220-FU	Ø 5⁄8	2100
RB225	Ø 5⁄8	2400
RB235	Ø 5⁄8	3000
RB305	Ø 3/4	1200
RB310	Ø 3/4	1500
RB315	Ø 3/4	1800
RB320-FU	Ø 3/4	2100
RB325	Ø 3/4	2400
RB335	Ø 3/4	3000

Lightweight Inspection Pit



Part No.	Description	
PT205	Lightweight Inspection Pit With Grey Polymer Lid	
PT309-FU	Lightweight Inspection Pit With Black (Unbranded) Polymer Lid	
PT110	Lightweight Inspection Pit With Concrete Lid	
PT004	5 Hole Earth Bar	
Accessories for Polymer Lid		
AK005	6 mm Allen Key	
Accessories for Concrete Lid		
JH100	M8 x 100 mm Long Mild Steel 'J' Bolt Lifting Hook	
AS100	M8 x 60 Stainless Steel Allen Caphead Screw (2 Per Lid)	

#### Earth Bars

#### Earth Bars



Part No.	Description	Length (mm)				
Copper Earth Bar						
LK245-6	6 Way	400				
LK245-8	8 Way	500				
LK245-10	10 Way	650				
LK245-12	12 Way	750				
LK245-14	14 Way	850				
LK245-16	16 Way	950				
LK245-18	18 Way	1050				
Tinned Copper Earth Bar						
LK245-6 -T	<b>LK245-6 -T</b> 6 Way 400					
LK245-8 -T	8 Way	500				
LK245-10 -T	10 Way	650				
LK245-12 -T	12 Way	750				
LK245-14 -T	14 Way	850				
LK245-16 -T	16 Way	950				
LK245-18 -T	18 Way	1050				

#### Earth Bar with Single Disconnecting Link



Part No.	Description	Length (mm)		
Copper Earth Bar				
LK243-6	6 Way	475		
LK243-8	8 Way	575		
LK243-10	10 Way	725		
LK243-12	12 Way	825		
LK243-14	14 Way	925		
LK243-16	16 Way	1025		
LK243-18	18 Way	1125		
Tinned Copper Earth Bar				
LK243-6 -T	6 Way	475		
LK243-8 -T	8 Way	575		
LK243-10 -T	10 Way	725		
LK243-12 -T	12 Way	825		
LK243-14 -T	14 Way	925		
LK243-16 -T	16 Way	1025		
LK243-18 -T	18 Way	1125		

#### Earth Bar with Twin Disconnecting Link



Part No.	Description	Length (mm)		
Copper Earth Bar				
LK207-6	6 Way	550		
LK207-8	8 Way	650		
LK207-10	10 Way	800		
LK207-12	12 Way	900		
LK207-14	14 Way	1000		
LK207-16	16 Way	1100		
LK207-18	18 Way	1200		
Tinned Copper Earth Bar				
LK207-6 -T	6 Way	550		
LK207-8 -T	8 Way	650		
LK207-10 -T	10 Way	800		
LK207-12 -T	12 Way	900		
LK207-14 -T	14 Way	1000		
LK207-16 -T	16 Way	1100		
LK207-18 -T	18 Way	1200		

## 2 Part Potting Compounds



#### Techno Gel Gum

#### NEW!! Low Cost Potting Compound

This versatile low cost potting compound is suitable for all applications to make connections fully protected from water and dust. Fully submersible to very high depths, completely non toxic and has no shelf life even after the bottles have been opened.

- Simple 1:1 ratio.
- Non toxic and no shelf life.
- Re-enterable
- Gives protection greater than IP68 according to IEC529.
- Dielectric strength >21Kv/mm.
- Working temperature -60°C to +200°C.
- Overload Temperature for a short period up to 250°C.
- Cross linking time 10 minutes at 25°C.

1			4
1	<b>ABJOH</b>	N GE	G
1	30	13	
1	1	15	1
1	The second	É	1
1	1		d
1	1	10	
П	6	P	-
ļ			





Just Shake Well Before Using

Part No.	Description	Size
Techno Gel Gum 500	c/w Mixing Jug + Spatula	500ml
Techno Gel Gum	c/w Mixing Jug + Spatula	1 litre

#### Magic Power Gel

#### Re-Enterable and Reusable

Two part re-enterable and reusable potting compound. Cross linked product can also be used as a general purpose putty. This means there is also no waste as any excess can be saved and stored for later. It has no shelf life.











Part No.	Description	Size
Magic Power Gel 250	c/w Mixing Jug + Spatula	250ml
Magic Power Gel 500	c/w Mixing Jug + Spatula	500ml
Magic Power Gel 1000	c/w Mixing Jug + Spatula	1 litre





- Non toxic, no shelf life and non oily.
- Re-enterable and reusable even after long periods of operation.
- Cross links at less than 15 minutes depending on temperature.
- Self amalgamating characteristics
- Gives protection greater than IP68 according to IEC 529.
- Dielectric strength >23 Kv/mm.

#### No Waste, Save and Use as a Putty







- Volume resistivity  $> 2.10^{15}\Omega$  cm.
- Working temperature: -60°C to + 200°C.
- Overload temperature for short periods up to +200°C.
- Fungal and UV stabilized.

#### Approvals:

EN50393: CEI 20-33, fire retardant according to IUEC 322-1 CEI 20-33.

#### Magic Gel

Two part re-enterable gel potting compound used to protect electrical components from water and dust. Fully submersible to high depths, completely non-toxic and has no shelf life even after the bottles have been opened.

Part No.	Description	Size
Magic Fluid 90	Magic Gel Sachet	90ml
Magic Fluid 110	Magic Gel Sachet	110ml
Magic Fluid 170	Magic Gel Sachet	170ml
Magic Fluid 210	Magic Gel Sachet	210ml
Magic Fluid 420	Magic Gel Sachet	420ml
Magic Fluid 550	Magic Gel Sachet	550ml
Magic Gel 300	2 x 150ml Bottles	300ml
Magic Gel 1000	2 x 500ml Bottles, Jug + Spatula	1 ltr
Magic Gel 2000	2 x 1 Litre Bottles, Jug + Spatula	2 ltr
Magic Gel 10,000	2 x 5 Litre Bottles, Just + Spatula	10 ltr









- Non toxic, no shelf life and non
- Re-enterable even after long periods of operation.
- Cross links at less than 10 minutes depending on temperature.
- Gives protection greater than IP68 according to IEC 529.
- Dielectric strength >23 Kv/mm.

- Volume resistivity  $>2.10^{15}\Omega$  cm.
- Working temperature: -60°C to + 200°C
- Overload temperature for short periods up to +200°C.
- Fungal and UV stabilized.

#### **Approvals:**

EN50393: CEI 20-33, fire retardant according to IUEC 322-1 CEI 20-33.

## Single Part Compounds



#### Wonder Gel, Wonder Gel Invisible, Monogel and Wonder Fluid

Single component re-enterable gels in a tube. For protection of electrical components from water or dust. These products are already cross linked and do not harden. They are non-toxic, have no shelf life and fit any standard cartridge gun.

- Non toxic, no shelf life.
- Re-enterable and reusable even Volume resistivity  $>2.10^{15}\Omega$  cm. after long periods of operation.
- Self amalgamating characteristics.
- Gives protection greater than IP68 according to IEC 529.
- Dielectric strength >23 Kv/mm.
- Working temperature: -60°C to
- Overload temperature for short periods up to +250°C.
- Fungal and UV stabilized.

Part No.	Description	Size
WONDER GEL	Cartridge of Green/Blue Gel	280ml
WONDER GEL INVISIBLE	Cartridge of Clear Gel	280ml
WONDER FLUID 280	Cartridge of Green/Blue Gel (Slightly More Fluid than Wonder Gel and No External Box Packaging)	280ml
MONOGEL	Cartridge Clear Gel (Budget Tube with no External Box Packaging)	300ml



#### Bravo and Mini Bravo Gel Connectors

Pre-filled gel boxes with integrated connectors and designed to fit inside enclosures to get complete protection from water or dust, even in low IP rated enclosures.

#### Mini Bravo

Extra flat pre-filled gel boxes with connectors designed to fit inside enclosures to get complete protection from water or dust, even in low IP rated enclosures

- Re-enterable and reusable.
- No shelf life and completely non-toxic.
- Fully submersible.
- Can be used underground.

• Installation temperature -40°C to + 50°C.

#### Approvals:

IPX8 - officially tested by IMQ.

Part No.	Max Core Size	Dimensions	Pack Size
BRAVO 1-6	1 x 1-6mm <sup>2</sup>	50 x 29 x 22mm	1
BRAVO 3-6	3 x 1-6mm <sup>2</sup>	53 x 49 x 22mm	1
MINI BRAVO 1	1 x 1-4mm <sup>2</sup>	41 x 28 x 19mm	3
MINI BRAVO 2	2 x 1-4mm <sup>2</sup>	45 x 37 x 24mm	1
MINI BRAVO 3	3 x 1-4mm <sup>2</sup>	53 x 39 x 24mm	1





Bravo 1-6 Bravo 3-6



#### Gel Covers

## LUCAS

#### Raytech Gel Covers


Pre-filled IPX8 gel covers suitable for either strip connectors or new style Wago 221 connectors. Simply snap them shut and you will have complete protection from water. The small cover will accommodate up to 2 pole 10 amp strip connectors or 2 Wago 221-212 lever arm connectors. The larger 3 pole 15 amp strip connectors or 3 Wago 221-213 lever arm connectors. Available now in green or transparent.

- Non toxic, no shelf life and non oily.
- Re-enterable and reusable even after long periods of operation.
- Operating temperature +90°C.
- Can be used underground.

#### **Approvals:**

- CEI EN50393 with connectors complying with EN 61238-1 (with additional testing of pushing water through the cable cores).
- Class 2 in accordance with CEI 64-8.
- IPX8 officially tested by IMQ.


Part No.	Dimensions	Max Cable	Colour	Pack Size
GEL COVER 4	61 x 35 x 28mm	2 core 4mm²	Green	1
MAMMUT GEL COVER 4	61 x 35 x 28mm	2 core 4mm²	Green	8
GEL COVER 6	63 x 41 x 28mm	3 core 6mm²	Green	1
MAMMUT GEL COVER 6	63 x 41 x 28mm	3 core 6mm²	Green	6
ОНМ	61 x 35 x 28mm	2 core 4mm²	Clear	1
OHM-P11	61 x 35 x 28mm	2 core 4mm²	Clear	11
BAR	63 x 41 x 28mm	3 core 6mm²	Clear	1
BAR-P9	63 x 41 x 28mm	3 core 6mm²	Clear	9



#### Gel Box Line

A range of very small pre-filled gel boxes designed to snap around the most commonly used type of connectors. They are suitable for both lever arm and strip connectors.

- Fully submersible.
- Re-enterable and reusable.
- Non-toxic and no shelf life.
- Operating temperature +90°C.



#### **Approvals:**

- CEI EN50393 as applicable.
- IPX8 officially tested by IMQ.







Part No.	Dimensions	Through Connect	Lever Arm	Pack Size
ISAAC4	30 x 27 x 23mm	2 core 2.5mm²	3 Arms	4
ISAAC4-MP	30 x 27 x 23mm	2 core 2.5mm²	3 Arms	50
PASCAL6	36 x 37 x 26mm	3 core 4mm²	5 Arms	2
PASCAL6-MP	36 x 37 x 26mm	3 core 4mm²	5 Arms	25
WATT	30 x 42 x 26mm	n/a	5 Arms	2
WATT-MP	30 x 42 x 26mm	n/a	5 Arms	25
JOULE	33 x 52 x 26mm	n/a	6 Arms	1
JOULE-MP	33 x 52 x 26mm	n/a	6 Arms	20
KELVIN	52 x 53 x 29mm	3 core 6mm²	n/a	1
KELVIN-MP	52 x 53 x 29mm	3 core 6mm²	n/a	20

#### Happy Line

Very small pre-filled gel boxes that allow 3 different ways of entry. Suitable for strip connectors and lever arm connectors.

- Fully submersible.
- Re-enterable and reusable.
- Non-toxic and no shelf life.
- Operating temperature +90°C.
- Can be used underground.

#### Approvals:

- CEI EN50393 as applicable.
- IPX8 officially tested by IMQ.

Part No.	Dimensions	Through Connect	Lever Arm	Colour	Pack Size
HAPPY 0	41 x 28 x 19mm	2 core 2.5mm²	3 Arms	Orange	4
HAPPY 0 BOX 12	41 x 28 x 19mm	2 core 2.5mm²	3 Arms	Clear	12
HAPPY 1	45 x 37 x 24mm	3 core 2.5mm²	5 Arms	Silver	2
HAPPY 1 BOX 10	45 x 37 x 24mm	3 core 2.5mm²	5 Arms	Clear	10
HAPPY 2	53 x 39 x 24mm	3 core 4mm²	6 Arms	Yellow	1
HAPPY 2 BOX 7	53 x 39 x 24mm	3 core 4mm²	6 Arms	Clear	7

## Cable Jointing



#### Ready Box IP68

The new Ready Box IP68 is an enclosure pre-filled with gel in either half that allows simple installation of cables that require protection from

The enclosure comes complete with 4 integrated internally (M20) and externally threaded glands. This makes the enclosure truly unique an ideal even if you are using conduit as conduit glands can be screwed directly into the integrated glands.

It can also be buried and accommodate branch connections for SWA cables up to 6mm<sup>2</sup>.

- Re-enterable and reusable.
- Halogen free and UV resistant.
- Just snap shut.
- Non-toxic and no shelf life.
- Halogen free and UV resistant.

#### **Approvals:**

- IP68 officially test by IMQ.
- Glow wire test a +960°C according to EN 60695-2-11.
- Operating temperature +90°C.
- Gel operating temperature -60°C to + 200°C.

Part No.	Cable Range	Dimensions	Pack Size
READY BOX IP68	4-18mm	120 x 100 x 50mm	1



#### Fred and Barney

#### New Inline Gel Connector IP68

The new inline gel connectors Fred and Barney come complete with integrated strain relief and strip connectors.

Part No.	Description	Dimension	Cable Range	Pack Size
BARNEY	c/w 2 Core 10 Amp	75 x 28 x 19mm	6-10mm	1
BARNEY-MP	c/w 2 Core 10 Amp	75 x 28 x 19mm	6-10mm	10
FRED	c/w 3 Core 10 Amp	80 x 36 x 23mm	8-13mm	1
FRED-MP	c/w 3 Core 10 Amp	80 x 36 x 23mm	8-13mm	10



- Re-enterable and reusable.
- No shelf life and completely non-toxic.
- Fully submersible.
- Can be used underground.
- Operating temperature + 90°C.

#### Approvals:

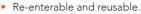
IP68 - officially tested by IMQ.

#### King Joints - Straight

Pre-filled gel IPX8 cable joints for armoured and unarmoured cables complete with unique adjustable slide connector to make installation very quick and easy. For unarmoured cables simply discard the included earth continuity kit

Part No.	Range	Dimensions	Max O/D
KING JOINT L6 ARM	1.5-4mm² 5 Core SWA/1.5-6mm² 5 Core Flex	105 x 55 x 55mm	20.5mm
KING JOINT L10 ARM	2.5-10mm <sup>2</sup> 5 Core SWA/FLEX	180 x 60 x 60mm	24mm
KING JOINT L25 ARM	4-25mm² 5 Core SWA/FLEX	210 x 65 x 65mm	31mm





- No shelf life and completely non-toxic.
- Suitable for permanent submersion in water or underground.
- Di-electric strength >23 Kv/mm.



- CEI EN50393 with connectors complying with EN 61238-1 (with additional testing of pushing water through the cable cores).
- Class 2 in accordance with CEI 64-8
- IPX8 officially tested by IMQ.

#### Super Clik – NEW!

Prefilled gel cable joints suitable for unarmoured cables complete with connectors. Armoured versions also available.

Part No.	Description	Dimensions	Max O/D
SUPER CLIK 0	Up to 3 Core 6mm² Flex or 3 Core 4mm² and 2.5mm° Branch	95 x 43 x 28mm	14mm
SUPER CLIK 1	Up to 5 Core 6mm² Straight or 5 Core 5mm² and 5 Core 2.5mm² Branch	150 x 56 x 30mm	20.5mm
SUPER CLIK 2	Up to 5 Core 16mm² Straight or 5 Core 10mm² and 5 Core 6mm² Branch	220 x 85 x 46mm	30mm
SUPER CLIK 3	Up to 4 Core 25mm² and 4 Core 16mm² for the Branch	220 x 85 x 46mm	30mm



- Re-enterable and reusable.
- Non-toxic and no shelf life.
- Suitable for permanent submersion in water or underground.

#### **Approvals:**

- CEI EN50393 (with additional testing of pushing water through the cable cores).
- IPX8 officially tested by IMQ.

# Schneider Electric

#### Cable Gland Packs



Part No.	Description	Pack Size			
BW Indoor Cal	BW Indoor Cable Gland Pack				
MBW20SK	BW 2 Part Indoor 20mm S	2			
MBW20K	BW 2 Part Indoor 20mm	2			
MBW25K	BW 2 Part Indoor 25mm	2			
MBW32K	BW 2 Part Indoor 32mm	2			
CW Outdoor C	able Gland Pack				
MCW20SK	CW 4 Part Outdoor 20mm S	2			
MCW20K	CW 4 Part Outdoor 20mm	2			
MCW25K	CW 4 Part Outdoor 25mm	2			
MCW32K	CW 4 Part Outdoor 32mm	2			

BW / CW Gland packs supplied with: gland(s), shroud(s), locknut(s) & earth tag(s)

#### Sealants & Adhesives



Part No.	Description
IMT23024	Silicone Sealant White 300ml
IMT23025	Silicone Sealant Clear 300ml
IMT23026	Silicone Sealant Black 300ml
IMT23027	Firerated Sealant White 300ml
IMT23028	Decorators Chalk White 300ml
IMT23031	Gap Filling Adhesive 300ml
IMT23036	Pro One Sealant White 300ml
IMT23037	Pro One Sealant Clear 300ml
IMT23029	Expanding Foam Filler 750ml
IMT23030	Firerated Expanding Foam Filler 750ml
IMT23032	Dispensing Gun
IMT23033	Super Glue 50gsm
IMT23034	One Application Filler 500ml
IMT23035	Multi-purpose Hand Wipes 80

#### Connector Strips



Part No.	Description	Pack Size
3000254	Brass Insert 2.5A	10 Strips
3000270	Brass Insert 5A	10 Strips
3000288	Brass Insert 15A	10 Strips
3000296	Brass Insert 30A	10 Strips
3000938	Brass Insert 60A	5 Strips
3000410	Steel Insert 2.5A	10 Strips
3000420	Steel Insert 5A	10 Strips
3000430	Steel Insert 15A	10 Strips
3000440	Steel Insert 30A	10 Strips

#### Insulation Tape



- Manufactured from flame retardant self extinguishing PVC to BS EN 60454.
- Suitable for electrical insulation, binding, colour coding and general work.

Part No.	Size mm²	Colour	Pack Size
2420110	19mm x 33m	Red	8 rolls
2420111	19mm x 33m	Yellow	8 rolls
2420112	19mm x 33m	Blue	8 rolls
2420113	19mm x 33m	Black	8 rolls
2420114	19mm x 33m	White	8 rolls
2420115	19mm x 33m	Green / Yellow	8 rolls
2420117	19mm x 33m	Green	8 rolls
2420116	19mm x 33m	Brown	8 rolls
2420118	19mm x 33m	Grey	8 rolls

#### Grommets



- · Prevents cable chafing through trunking and electrical boxes.
- Available in standard and quick fit.

Part No. Open	Part No. Closed	Size mm²	Pack Size
3280210	3280215	20	100
3280220	3280225	25	50

#### Cable Clips

- For use in wood, compressed board and mortar.
- Manufactured from polypropylene which combines strength and elasticity.
- Supplied with a zinc plated hardened steel nail.

Grey Flat Clips Twin & Earth 6242Y

Part No.	Size mm²	Cable	Pack Size
70CGKF10	1.0	6242Y	100
70CGKF15	1.5	6242Y	100
70CGKF25	2.5	6242Y	100
70CGKF40	4.0	6242Y	100
70CGKF60	6.0	6242Y	100
70CGKF100	10.0	6242Y	100
70CGKF160	16.0	6242Y	100

Grey Flat Clips Plus Twin & Earth 6242Y



Part No.	Size mm²	Cable	Pack Size
77CGPF1P	1.0 / 1.5	6242Y	100
77CGPF25P	2.5	6242Y	100
77CGPF4P	4.0 / 6.0	6242Y	100
77CGPF10P	10.0	6242Y	100

Grey Flat Clips Three Core & Earth 6243Y



Part No.	Size mm²	Cable	Pack Size
70CG3CE	1.0 / 1.5	6243Y	100

Round Clips



Part No. White	Part No. Black	Size mm²	Pack Size
70CWRC275	-	2.75	100
70CWRC35	70CBRC35	3.5	100
70CWRC4	70CBRC4	4	100
70CWRC5	70CBRC5	5	100
70CWRC6	70CBRC6	6	100
70CWRC7	70CBRC7	7	100
70CWRC8	70CBRC8	8	100
70CWRC9	70CBRC9	9	100
70CWRC10	70CBRC10	10	100
70CWRC11	70CBRC11	11	100
70CWRC12	70CBRC12	12	100
70CWRC14	70CBRC14	14	100
70CWRC16	70CBRC16	16	100

# Schneider Electric

#### Chocbox



The revolutionary connector cover that is safe and simple to use. The solution for protecting and insulating electrical connections Chocbox is a connector cover (2-30 Amp), a junction box (fixed wiring) and a conduit box.

Part No.	Description
СНОСВОХТН	Thorsman Connector Box

#### Trade Tubs

#### Trade Tubs

An excellent range of screws, plugs and fixings in a durable, re-sealable tub.



Part No.	Description	Quantity
1776020	No.1 Brown Plugs + 2" x 10 Screws	400pc of each
1776015	No.2 Red Plugs + 1½" x 8 Screws	500pc of each
1776111	No.11 Cavity Fixings + Screws	200pc of each
1776200	No.12 60mm x 4 Green Decking Screws	500pc

## Trade Tubs - Cable Clips An excellent range of clips in a durable,

re-sealable tub.



Part No.	Description	Quantity	
<b>Tower Clips</b>			
05TUB04	1/1.5mm2 + 2.5mm² Grey KF Cable Clips	400pc of each	
05TUB05	1/1.5mm2 + 2.5mm² Grey Plus Cable Clips	400pc of each	
Thorsman Clips			
1776112	No.9 1/1.5mm <sup>2</sup> + 2.5mm2 Grey T&E Clips	400pc of each	

#### **Fixings**

This page represents just a small selection of our fast moving products. Ask in branch if you cant find what you require here.

#### Plastic Wall Plugs



Part No.	Colour	L mm	Screw Size	Pack Size
1090600	Yellow	5.0	4 - 10	100
1090605	Red	5.5	6 - 10	100
1090610	Brown	7.0	10 - 14	100
1090615	Blue	-	-	100

#### Roofing Nuts and Bolts



Part No.	Size mm	Pack Size
3750050	M6 x 12	200
3750060	M6 x 16	200
3750070	M6 x 20	200
3750080	M6 x 25	200
3750090	M6 x 30	200
3750100	M6 x 40	100
3750110	M6 x 50	100

#### Cavity Fixings



Part No.	Size mm	Finish	Pack Size
1220010	12	Plastic	100
1220104	12	Metal	100

#### Twin Thread Woodscrews



Part No.	Size	Pack Size
3719349	8 x ½	100
3736278	8 x	100
3719363	8 x ¾	100
3719387	8 x 1	100
3719400	8 x 11/4	100
3719417	8 x 1½	100
3719424	8 x 1¾	100
3719431	8 x 2	100
3736353	8 x 21/4	100
3719455	8 x 2½	100
3736377	8 x 3	100
3736391	10 x 3/4	100
3719509	10 x 1	100
3719516	10 x 11/4	100
3719523	10 x 1½	100
3719530	10 x 1¾	100
3719547	10 x 2	100
3719554	10 x 21/4	100
3719561	10 x 2½	100
3719585	10 x 3	100
3736476	10 x 3½	100
3733483	10 x 4	100

## Capping Nails

Part No.	Size mm	Pack Size
3790204	2.5 x 25	100
3790207	$2.5 \times 30$	100
3790208	2.5 x 35	100

#### Raised Head Machine Screws



Part No.	Description	Size mm	Pack Size
3746130		M3.5 x 25	100
3746154		M3.5 x 35	100
3746161		M3.5 x 40	100
3746178	Electroplated Brass	M3.5 x 50	100
3746104		M3.5 x 50	100
3746192		M3.5 x 75	50
3747758	Extension Stud	M3.5 x 35	100

**Brass Machine** Screws



Part No.	Description	Size mm	Pack Size
3747113		M4 x 6	100
3747120		M4 x 8	100
3747137		M4 x 10	100
3747144		M4 x 12	100
3747151		M4 x 16	100
3747168		M4 x 20	100
3747175		M4 x 25	100
3747182		M4 x 30	100
3747199		M4 x 35	100
3747205		M4 x 40	100
3747212		M4 x 50	50
3747717	Brass Full Nut	M4	100
3747755	Brass Washer	M4	100



#### Armoured Cable Glands

Everything you need in one convenient kit, featuring the award winning EarthingNut™.

- No need for separate earth tag and locking nut.
- Fitted right first time every time!
- Supplied with terminations to earth cable.



View the demo



#### Cable Gland Packs

#### TAURAS™

BW Indoor Cable Gland Packs with Award Winning Earthing Nut™



Light duty for use with XLPE/PVC SWA Cables where no seal is required.

Part No.	Description
TPBW20S-PACK-EN	2 x BW Indoor 20mm S type
TPBW20-PACK-EN	2 x BW Indoor 20mm
TPBW25-PACK-EN	2 x BW Indoor 25mm
TPBW32-PACK-EN	2 x BW Indoor 32mm
TPBW40-PACK-EN	1 x BW Indoor 40mm
TPBW50-PACK-EN	1 x BW Indoor 50mm
TPBW63-PACK-EN	1 x BW Indoor 63mm

Gland packs supplied with: gland(s), shroud(s), locknut(s) & EarthingNut $^{\text{\tiny{TM}}}$ (s)

#### E1FW Hazardous Area Gland Kits





The E1FW gland range is designed for both multi-armour captive cone, providing an armour clamp and earth bond for steel wire. Braid and Tape armoured cable, to anchor and earth the armour of armoured cable to provide an inner flameproof / increased safety seal and an outer waterproof (to IP68) seal.

Part No.	Size mm	Pack Qty
E1FW20SPACK	20 S Type	x 2
E1FW20PACK	20	x 2
E1FW25PACK	25	x 2
E1FW32PACK	32	x 2
E1FW40PACK	40	x 1

Gland packs supplied with: gland(s), shroud(s), locknut(s) &earth tag(s). Larger sizes available on request.

#### TAURAS™

CW Outdoor Cable Gland Packs with Award Winning Earthing Nut™

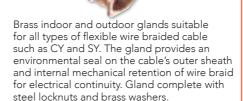


For use with PVC/XLPE cable where it is essential to produce an IP66 seal onto the outer sheath.

Part No.	Description
TPCW20S-PACK-EN	2 x BW Indoor 20mm S type
TPCW20-PACK-EN	2 x BW Indoor 20mm
TPCW25-PACK-EN	2 x BW Indoor 25mm
TPCW32-PACK-EN	2 x BW Indoor 32mm
TPCW40-PACK-EN	1 x BW Indoor 40mm
TPCW50-PACK-EN	1 x BW Indoor 50mm
TPCW63-PACK-EN	1 x BW Indoor 63mm

Gland packs supplied with: gland(s), shroud(s), locknut(s) & EarthingNut™(s)

#### **GXD Gland Kits** For Braided Type Cable



Part No.	Size mm	Pack Qty
GXD20SPACK	20 S Type	x 2
GXD20PACK	20	x 2
GXD25PACK	25	x 2
GXD32PACK	32	x 2
GXD40PACK	40	x 1

Gland packs supplied with: gland(s), shroud(s), locknut(s)

#### STORM Cable Glands



The STORM range from SWA promises nothing less than a revolution in terminating armoured and non-armoured, SY & CY braided cables.

Offering improved ingress protection (IP68) and faster fitting over conventional armoured cable glands, the low-cost STORM glands can be used from -20°C to 80°C.

Part No.	Description	Pack Qty
Standard Ve	rsion	
STORM20S	STORM Cable Gland M20S	2
STORM20	STORM Cable Gland M20	2
STORM25	STORM Cable Gland M25	2
STORM32	STORM Cable Gland M32	2
Taurus Versi	on c/w EarthingNut, Crimp Lugs	& Allen Key
TSTORM20S	STORM Cable Gland M20S	2
TSTORM20	STORM Cable Gland M20	2
TSTORM25	STORM Cable Gland M25	2
TSTORM32	STORM Cable Gland M32	2

#### Earthing Nuts™





EarthingNuts™ will change the way you terminate and earth metal cable glands forever!

- No extra drilling required saving up to 60% on fitting time than conventional methods and does not compromise the enclosure IP rating.
- Improved safety during fitting and in service
- Fitted right first time every time.
- Replaces the traditional "banjo" earth-tag and lock-nut.
- Unique cutting teeth bite into the box wall so that the gland can be tightened with one tool from the outside.
- Teeth provide voltage equalising connection to EMI shielding.
- Enable a direct high integrity connection for protective earthing.

Part No.	Size mm	Pack Qty
BELN20-PK2	20	x 2
BELN20-PK10	20	x 10
BELN25-PK2	25	x 2
BELN25-PK10	25	x 10

Larger sizes available. Supplied with: grub screw(s), connecting bolt (& Allen key with 20mm & 25mm nuts).



#### Cable Cleats



A comprehensive range of single fixing cable cleats to provide a simple, but strong means of securing cables. Suitable for use with cables or pipes up to 50.8mm in overall diameter.

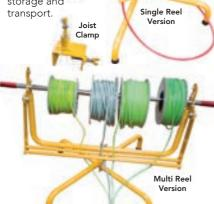
Part No.	Max Cable Dia. mm	Pack Qty
C5-100	12.7	100
C6-100	15.2	100
C7-100	17.8	100
CB-100	20.3	100
C9-100	22.8	100
C10-100	25.4	100
C11-50	27.7	50
C12-50	30.5	50
C14-50	35.5	50
C16-50	40.6	50

Larger sizes available

#### If Pulling Cables is Your Business, you need...



- Quick, easy and hassle free.
- No more returning to the drum to sort tangles.
- 360° rotation or lock with a single bolt.
- Pull cables in any direction to any height.
- Folds away flat for easy storage and transport.





View the demo or go to:

www.youtube.com/watch ?v=dXXFjXWmmBE

#### Firefly Fire Resistant Metal Cable Cleats





Important new regulations in the 18th Edition of BS7671 require all cables to be supported so that they are prevented from premature collapse in the event of fire.

Firefly Fire Safety Clips and Cleats provide an all metal fire resistant range of cable fixings that will hold cables and cleats in place during a fire, thereby, increasing the safety of firefighters and people escaping a burning building.

- Designed to save lives.
- New BS7671 18th Edition Compliant.
- Firefly All Metal Cable Fixings Strong and Impact Resistant.
- Sizes match existing No 5 to No 20 plastic
- Clips & cleats for all sizes in corrosion resistant finishes.
- Adjustable cleat range also available.
- Quick, simple & easy to install.

Part No.	Cable Dian	neter (mm)	Pack
	Min	Max	Qty
	IVIIII	IVIGA	· · · · · ·
FFMC5	10.1	12.7	100
FFMC6	13.6	15.7	100
FFMC7	15.1	17.8	100
FFMC8	17.7	20.3	50
FFMC9	20.2	22.8	50
FFMC10	22.7	25.4	50
FFMC11	25.3	27.7	50
FFMC12	27.6	30.5	50
FFMC14	30.4	35.5	50
FFMC16	35.4	40.6	50
FFMC18	40.5	45.7	50
FFMC20	45.6	50.8	50

#### **INSTALL • PROTECT • COMPLY**



#### Resin Cable Joint Kits

Straight Resin Cable Joint Kits



Supplied with clear mould, resin pack, earth continuity, gloves and sealing tape.

Part No.	Description
SJK1516	Straight Joint with Earth Continuity Kit 7mm - 30mm* Cable Diameter
SJK1	Straight Joint with Earth Continuity Kit 7mm - 30mm Cable Diameter
SJK2	Straight Joint with Earth Continuity Kit 14mm - 37mm Cable Diameter
SJK3	Straight Joint with Earth Continuity Kit 20mm - 37mm Cable Diameter
SJK4	Straight Joint with Earth Continuity Kit 25mm - 42mm Cable Diameter
SJK5	Straight Joint with Earth Continuity Kit 33mm - 55mm Cable Diameter
SJK6	Straight Joint with Earth Continuity Kit 45mm - 74mm Cable Diameter
SJK7	Straight Joint with Earth Continuity Kit 50mm - 95mm Cable Diameter

\* Will accomodate 1.5mm² 4 core up to 16mm² 4 core. See selection guide


#### "Y" Branch Resin Cable Joint



Supplied with clear mould, resin pack, earth continuity, gloves and sealing tape.

BJK1 Y Joint with Earth Continuity Kit	0
- 17mm Cable Diameter	omm
BJK2 Y Joint with Earth Continuity Kit - 22mm Cable Diameter	9mm
BJK3 Y Joint with Earth Continuity 22mm - 39mm Cable Diamet	

Larger sizes available. See selection guide.







Part No.	Size	Finish
ARB12/BL	10m x 12mm	Black
ARB12/GA	10m x 12mm	Galvanised
ARB17/BL	10m x 17mm	Black
ARB17/GA	10m x 17mm	Galvanised

Other colour/finishes available: red, white, copper & stainless steel.



#### Pre-Insulated Terminals

#### Crimp Terminals



- Material: Copper.
- Insulation: Polyvinyl Chloride.
- UL approval E100455.
- CSA approval 093995 600 volts 75°C.
- RoHS compliant.

Many others sizes and products available please call for details.

Part No.	Description	Cable mm²	Stud mm	Colour
53RER	Ring	0.5 - 1.5	5.3	Red
53BER	Ring	1.5 - 2.5	5.3	Blue
65YER	Ring	2.5 - 6.0	6.5	Yellow
43RF	Fork	0.5 - 1.5	4.3	Red
53BF	Fork	1.5 - 2.5	5.3	Blue
53YF	Fork	2.5 - 6.0	5.3	Yellow
12RP	Pin	0.5 - 1.5	12.0	Red
12BP	Pin	1.5 - 2.5	12.0	Blue
14YP	Pin	2.5 - 6.0	13.5	Yellow
63RFP	Female Push On	0.5 - 1.5	6.3	Red
63BFP	Female Push On	1.5 - 2.5	6.3	Blue
63YFP	Female Push On	2.5 - 6.0	6.3	Yellow
63RMP	Male Push On	0.5 - 1.5	6.3	Red
63BMP	Male Push On	1.5 - 2.5	6.3	Blue
63YMP	Male Push On	2.5 - 6.0	6.3	Yellow
18RB	Blade	0.5 - 1.5	18.0	Red
18BB	Blade	1.5 - 2.5	18.0	Blue
18YB	Blade	2.5 - 6.0	18.0	Yellow
15BSL	Splice Connectors	0.5 - 1.5	-	Red
25BSL	Splice Connectors	1.5 - 2.5	-	Blue
6BSL	Splice Connectors	2.5 - 6.0	-	Yellow

#### Heatshrink Packs



SP packs contain the following colours; Black, Blue, Brown, Grey & Green/Yellow.

Part No.	Size	Length
SP6EU	6.4 - 3.2	250mm x 5 Cols x 3 Lgths
SP12EU	12.7 - 6.4	250mm x 5 Cols x 3 Lgths
SP19EU	19.0 - 9.5	250mm x 5 Cols x 2 Lgths
SP25EU	25.0 - 12.7	250mm x 5 Cols x 2 Lgths
SP38EU	38.0 - 19.0	250mm x 5 Cols x 2 Lgths

#### Copper Terminals/Splices

#### Copper Tube Terminals

Un-insulated heavy duty terminals suitable for power cables up to 1000 volts. Electro-tin plated to BS1872, 1984

Part No.	Cable mm²	Stud mm
10-6TQ	10	6
10-8TQ	10	8
16-6TQ	16	6
16-8TQ	16	8
16-10TQ	16	10
25-8TQ	25	8
25-10TQ	25	10
35-8TQ	35	8
35-10TQ	35	10
50-8TQ	50	8
50-10TQ	50	10
70-10TQ	70	10
70-12TQ	70	12

Many other sizes available - please call for details.



#### Copper Splices

Part No.	Cable mm2
10BS	10
16BS	16
25BS	25
35BS	35
50BS	50
70BS	70

Many other sizes available - please call for details.

#### Tapes

#### PVC Insulating Tape



20m Length Part No.	33m Length Part No.	Colour
PVCT1920RED	PVCT1933RED	Red
PVCT1920YEL	PVCT1933YEL	Yellow
PVCT1920GRN	PVCT1933GRN	Green
PVCT1920BLU	PVCT1933BLU	Blue
PVCT1920BLK	PVCT1933BLK	Black
PVCT1920G/Y	PVCT1933G/Y	Green/Yellow
PVCT1920WHI	PVCT1933WHI	White
PVCT1920BRN	PVCT1933BRN	Brown

#### Smarty Pak Insulation Tape

Part No.	Colour	Length
PVCT1920-SP	Assorted	20m

**Underground Cable** Warning Tape



Part No.	Description	mm x Mtrs	
U.M.T-EL	Electrical Cable Below	150 x 365	
U.M.T-STL	Street Lighting Cable Below	150 x 365	
U.M.T-TEL	Telephone Cable Below	150 x 365	

#### Nylon Cable Glands

#### Polyamide Cable Glands IP68

Supplied with washer and locknut. Temperature range: -30°C up to +150°C intermittent. VDE Approved.

Part No.	Thread Size mm	Thread Length mm	Cable Dia. mm
CG/LNM16	16	10	5.0 - 10.0
CG/LNM20S	20	10	6.0 - 12.0
CG/LNM20	20	10	10.0 - 14.0
CG/LNM20LT	20	15	10.0 - 14.0
CG/LNM25	25	10	13.0 - 18.0
CG/LNM32	32	18	18.0 - 25.0

Standard colours: Black, Dark Grey, Light Grey, White, Red and Blue.



#### Commercial Range IP55

Part No.	Thread Size mm		Cable Diameter mm
CG251	M20	-	7.0 - 10.0
CG252	M20	_	8.0 - 13.0

Standard colours: Black, White and Red.





- Suitable for a variety of applications, such as cable binding or harnessing.
- Manufactured from UL approved nylon 6/6.
- General operating temperature: -40°C to 85°C.
- Flammability rating: UL94V-2 (self extinguishing within 30 seconds).
- UV resistant for outdoor use (black ties only).
- Black ties are halogen free.

Part No. Natural         Part No. Black         Size mm           CT100-2.5N         CT100-2.5B         100 x 2.5           CT160-2.5N         CT160-2.5B         160 x 2.5           CT200-2.5N         CT200-2.5B         200 x 2.5           CT140-3.6N         CT140-3.6B         140 x 3.6           CT200-3.6N         CT200-3.6B         200 x 3.6           CT160-4.8N         CT160-4.8B         160 x 4.8           CT200-4.8N         CT200-4.8B         200 x 4.8           CT300-4.8N         CT250-4.8B         250 x 4.8           CT370-4.8N         CT370-4.8B         370 x 4.8           CT370-7.6N         CT370-7.6B         370 x 7.6			
CT160-2.5N         CT160-2.5B         160 x 2.5           CT200-2.5N         CT200-2.5B         200 x 2.5           CT140-3.6N         CT140-3.6B         140 x 3.6           CT200-3.6N         CT200-3.6B         200 x 3.6           CT160-4.8N         CT160-4.8B         160 x 4.8           CT200-4.8N         CT200-4.8B         200 x 4.8           CT250-4.8N         CT250-4.8B         250 x 4.8           CT300-4.8N         CT300-4.8B         300 x 4.8           CT370-4.8N         CT370-4.8B         370 x 4.8		Part No. Black	Size mm
CT200-2.5N         CT200-2.5B         200 x 2.5           CT140-3.6N         CT140-3.6B         140 x 3.6           CT200-3.6N         CT200-3.6B         200 x 3.6           CT160-4.8N         CT160-4.8B         160 x 4.8           CT200-4.8N         CT200-4.8B         200 x 4.8           CT250-4.8N         CT250-4.8B         250 x 4.8           CT300-4.8N         CT300-4.8B         300 x 4.8           CT370-4.8N         CT370-4.8B         370 x 4.8	CT100-2.5N	CT100-2.5B	100 x 2.5
CT140-3.6N         CT140-3.6B         140 × 3.6           CT200-3.6N         CT200-3.6B         200 × 3.6           CT160-4.8N         CT160-4.8B         160 × 4.8           CT200-4.8N         CT200-4.8B         200 × 4.8           CT250-4.8N         CT250-4.8B         250 × 4.8           CT300-4.8N         CT300-4.8B         300 × 4.8           CT370-4.8N         CT370-4.8B         370 × 4.8	CT160-2.5N	CT160-2.5B	160 x 2.5
CT200-3.6N         CT200-3.6B         200 x 3.6           CT160-4.8N         CT160-4.8B         160 x 4.8           CT200-4.8N         CT200-4.8B         200 x 4.8           CT250-4.8N         CT250-4.8B         250 x 4.8           CT300-4.8N         CT300-4.8B         300 x 4.8           CT370-4.8N         CT370-4.8B         370 x 4.8	CT200-2.5N	CT200-2.5B	200 x 2.5
CT160-4.8N         CT160-4.8B         160 x 4.8           CT200-4.8N         CT200-4.8B         200 x 4.8           CT250-4.8N         CT250-4.8B         250 x 4.8           CT300-4.8N         CT300-4.8B         300 x 4.8           CT370-4.8N         CT370-4.8B         370 x 4.8	CT140-3.6N	CT140-3.6B	140 x 3.6
CT200-4.8N         CT200-4.8B         200 x 4.8           CT250-4.8N         CT250-4.8B         250 x 4.8           CT300-4.8N         CT300-4.8B         300 x 4.8           CT370-4.8N         CT370-4.8B         370 x 4.8	CT200-3.6N	CT200-3.6B	200 x 3.6
CT250-4.8N         CT250-4.8B         250 x 4.8           CT300-4.8N         CT300-4.8B         300 x 4.8           CT370-4.8N         CT370-4.8B         370 x 4.8	CT160-4.8N	CT160-4.8B	160 x 4.8
CT300-4.8N         CT300-4.8B         300 x 4.8           CT370-4.8N         CT370-4.8B         370 x 4.8	CT200-4.8N	CT200-4.8B	200 x 4.8
<b>CT370-4.8N CT370-4.8B</b> 370 × 4.8	CT250-4.8N	CT250-4.8B	250 x 4.8
CICIO HOLE CICIO HOLD CACA HO	CT300-4.8N	CT300-4.8B	300 x 4.8
<b>CT370-7.6N CT370-7.6B</b> 370 x 7.6	CT370-4.8N	CT370-4.8B	370 x 4.8
	CT370-7.6N	CT370-7.6B	370 x 7.6

Larger sizes available.

## Stainless Steel Roller-Ball



Stainless steel (AISI 316) with a unique locking ball mechanism that allows the tie to quickly and easily be installed. Ideal for use in environmentally harsh conditions where subjected to various chemicals, acids, salts and high temperatures.

Part No. Plain	Part No. EPOXY Coated	Width mm	Length mm
SSTRB201-4.6	SSTRB201-4.6EC	4.6	201
SSTRB266-4.6	SSTRB266-4.6EC	4.6	266
SSTRB266-7.9	SSTRB266-7.9EC	7.9	266
SSTRB300.4.6	SSTRB300.4.6EC	4.6	300
SSTRB362-4.6	SSTRB362-4.6EC	4.6	362
SSTRB362-7.9	SSTRB362-7.9EC	7.9	362

Larger sizes available. Tool available for tensioning and cutting off tail: SSTCT1

#### **INSTALL - PROTECT - COMPLY**



#### Fire Safety Clip Range -Saving Lives!

These fully meet the requirements of the BS7671:2015 Wiring Regulations to secure all surface cables, preventing fire-fighters and people escaping burning buildings from becoming entangled.

The full range includes a variety of clips to secure cables both inside and outside trunking and conduits.

- Spring loaded design for easy addition and removal.
- Melt point over 1000°C.
- Zinc plated steel.
- More types available.



View the demo or go to: www.youtube.com/watch ?v=V-f8diEFh-8









Kit Version also Available

#### Crimp Tools

#### Crimp Tools for Pre-Insulated Terminals



Hand ratchet tool with cushion handles to crimp pre-insulated terminals 0.5mm<sup>2</sup> - 6.0mm<sup>2</sup>. For precise crimping of both conductor and insulation in one easy action.



Battery operated crimp tool complete with hexagonal profile dies 10 - 300mm². Supplied with interchangeable cable cutting blades for copper and aluminium cable up to 40mm diameter (up to 70mm<sup>2</sup> 4 core PVC SWA/PVC Cable). Supplied with all dies, cutting blade, 2x li-ion 18V batteries and charger, carry case and strap.

#### Large Hand Crimp Tools



#### CT650H

Mechanical crimp tool with revolving hexagonal crimp dies 6mm² - 50mm². With insulated grip handles.

#### CT25150H

Mechanical crimp tool with revolving hexagonal crimp dies 25mm<sup>2</sup> - 150mm<sup>2</sup>. With insulated grip handles.

#### Terminals



#### Pre-Insulated Terminals

All terminals are made from oxygen-free high conductivity copper. Our ring, fork, butt, pin and blade terminals are then electro-tin plated for excellent conductivity and resistance to corrosion. Push-on terminals are made from brass, while the insulated types benefit from an additional internal copper sleeve, ensuring insulation support and a good crimp joint. Maximum working temperature +75°C.

- Red Terminals 0.5-1.5mm
- Blue Terminals 1.5-2.5mm
- Yellow Terminals 4-6mm

#### Pre-insulated Ring Crimp Terminals



Part No. Red 0.5-1.5mm	Part No. Blue 1.5-2.5mm	Part No. Yellow 4-6mm	Stud Size mm	Pack Size
RR32	BR32	-	3.2	100
RR37	BR37	YR37	3.7	100
RR43	BR43	YR43	4.3	100
RR53	BR53	YR53	5.3	100
RR65	BR65	YR65	6.5	100
RR85	BR85	YR85	8.5	100
-	-	YR10	10	100
-	-	YR12	12	100

#### Pre-insulated Fork Crimp Terminals



Part No. Red 0.5-1.5mm	Part No. Blue 1.5-2.5mm	Part No. Yellow 4-6mm	Fork Width mm	Pack Size
RF32	BF32	-	3.2	100
RF37	BF37	YF37	3.7	100
RF43	BF43	YF43	4.3	100
RF53	BF53	YF53	5.3	100
RF65	BF65	YF65	6.5	100
-	-	YF85	8.5	100

#### Part-Insulated Female Push-on Crimp Terminals



Part No. Red 0.5-1.5mm	Part No. Blue 1.5-2.5mm	Part No. Yellow 4-6mm	Tab Width mm	Tab Thickness mm	Pack Size
RFP28	-	-	2.8	0.5	100
RFP28X	-	-	2.8	0.8	100
RFP48	BFP48	-	4.8	0.5	100
RFP48X	BFP48X	-	4.8	0.8	100
RFP63	BFP63	YFP63	6.3	0.8	100
-	-	YFP95	9.5	1.2	100

Fully Insulated Female Push-on Crimp Terminals



Part No. Red 0.5-1.5mm	Part No. Blue 1.5-2.5mm	Part No. Yellow 4-6mm	Tab Width mm	Tab Thickness mm	Pack Size
RFIP28	-	-	2.8	0.5	100
RFIP28X	-	-	2.8	0.8	100
RFIP48	BFIP48	-	4.8	0.5	100
RFP48X	BFIP48X	-	4.8	0.8	100
RFIP63	BFIP63	YFIP63	6.3	0.8	100

Pre-insulated Through Crimp Terminals



Part No. Red 0.5-1.5mm	Part No. Blue 1.5-2.5mm	Part No. Yellow 4-6mm	Through Crimp Length mm	Pack Size	
BSL15	BSL25	BSL6	26	100	

#### Terminals & Ferrules



#### Copper Tube Terminals

#### Ring Terminals



Manufactured from seamless copper tube to BS2871/C4106, bell mouth entry, inspection hole, internal barrel diameter suit cables as defind in BS6360, Comply to BS EN 61238-1-2003 & IEC 61238-2003.

Part No.	Conductor Size mm	Stud Size mm	Length mm	Width mm
T6-6	6	6	24.5	10
T6-8	6	8	27	12
T6-10	6	10	29	15
T10-6	10	6	26	11
T10-8	10	8	29.5	16
T10-10	10	10	39	16
T16-6	16	6	30	11.5
T16-8	16	8	30	14
T16-10	16	10	35.5	18
T25-8	25	8	32.5	13.8
T25-10	25	10	38	16
T25-12	25	12	38	18
T35-8	35	8	35	15.3
T35-10	35	10	40.5	15.3
T35-12	35	12	40.5	18
T50-10	50	10	42.5	17.4
T50-12	50	12	42.5	17.4
T50-14	50	14	42.5	20.3
T70-10	70	10	46	20.9
T70-12	70	12	46	20.9
T70-14	70	14	55	20.9
T95-10	95	10	49.5	24.3
T95-12	95	12	49.5	24.3
T120-12	120	12	55.5	27.3
T150-16	150	16	65	30.2

#### Bootlace Cord End Ferrules



- Insulated bootlaces manufactred from tin plated electrolytic copper designed to reinforce fine wire strands when terminating cables into
- Also suitable for tri rated cables in accordance with DIN46288 Part 4.
- Twin entry bootlace ferrules designed to accommodate two cables in the same sleeve.
- Uninsulated bootlace ferrules made from tin plated electrolytic copper, heat resistant to+125°.
- Designed for use with flexible cables.

#### German Bootlace Ferrule Cord Ends

Part No.	Cable Entry Size	Colour	Pack Size
0.50BLFK	0.50mm	Orange	100
0.75BLFK	0.75mm	White	100
1.0BLFK	1.0mm	Yellow	100
1.5BLFK	1.5mm	Red	100
2.5BLFK	2.5mm	Blue	100
4BLFK	4.0mm	Grey	100
6BLFK	6mm	Black	100
10BLFK	10mm	lvory	100
16BLFK	16mm	Green	100

#### French Bootlace Ferrule Cord Ends

Part No.	Cable Entry Size	Colour	Pack Size
0.50BLFT	0.50mm	White	100
0.75BLFT	0.75mm	Blue	100
1.0BLFT	1.0mm	Red	100
1.5BLFT	1.5mm	Black	100
2.5BLFT	2.5mm	Grey	100
4BLFT	4.0mm	Orange	100
6BLFT	6.0mm	Green	100
10BLFT	10mm	Brown	100
16BLFT	16mm	lvory	100

#### Heatshrink

#### Heatshrink Boxes

- Flexible polyolefin tubing shrink ration 2:1.
- Various colours available.
- Also sold by the metre.

Part No.	Size Internal mm	Recovered Dimmension mm	Box Quantity Mtrs
HSB3.2	3.2	1.6	15
HSB4.8	4.8	2.4	10
HSB6.4	6.4	3.2	10
HSB9.5	9.5	4.8	10
HSB12.7	12.7	6.4	8
HSB19	19.1	9.5	5
HSB25	25.4	12.7	3



#### Ties & Indicators



#### Stainless Steel Cable Ties

#### Bare Stainless Steel Cable Ties



• Bare stainless steel ties ball type lock 304 grade.

Part No.	Length mm	Width mm	Loop Tensile Strength Kg	Colour	Pack Size
TTSS150	150mm	4.6	45	Bare	100
TTSS200	200mm	4.6	45	Bare	100
TTSS300	300mm	4.6	45	Bare	100
TTSS360	360mm	4.6	45	Bare	100

Coated Stainless Steel Ties



• Tough acrylic coated stainless steel EVA ties 316 grade.

Part No.	Length in mm	Width mm	Loop Tensile Strength Kg	Colour	Pack Size
TTSS200EVA	200mm	4.6	45	Black	100
TTSS300EVA	300mm	4.6	45	Black	100
TTSS360EVA	360mm	4.6	45	Black	100

#### Safe Connector Cable Indicators



Helping protect lives, homes and businesses against fires. Simple to install no disconnection required. Hot cable indicators change colour from purple to pink at 55 deg and will stay pink if temperature exceeds 701 deg. Ideal for use as part of periodic inspection of electrical installations.

Part No.	Description	Quantity
HCU-70	Consumer Unit Pack	1

#### Bootlace Ferrule Cord End Crimper



Part No.	Crimping Size Minimum mm	Crimping Size Maximum mm
Hexagon		
BLT1	0.25	6
Square		
BLT2	0.25	10
BLT3	4	16

## Cable Glands



#### **Brass Gland Packs**

#### **BW** Indoor Gland Packs

 2 part BW brass gland to suit SWA cable to BS6121PT1 IP54 LSF packs available.



Part No.	Thread Size mm	Minimum Cable OD mm	Maximum Cable OD mm
BW20SPK	20	11.8	15.8
BW20PK	20	13.8	19.5
BW25PK	25	18	23.8
BW32PK	32	19.8	27
BW40PK	40	26.4	33.5
BW50PK	50	31	37
BW63PK	63	32.4	40.1

#### CXT Wire Braid Cable Glands

• CXT brass gland to suit wire braided cables to BS6121PT11.



Part No.	Thread Size mm	Minimum Cable OD mm	Maximum Cable OD mm
CXT20SPK	20	6.1	11.6
CXT20PK	20	6.5	13.9
CXT25PK	25	11.1	19.9
CXT32PK	32	17	26.15
CXT40PK	40	22	32.1
CXT50SPK	50	29.8	38.1

#### CW Outdoor Gland Packs



• CW brass gland to suit SWA cable to BS6121PT1 IP66 LSF packs available.

Part No.	Thread Size mm	Minimum Cable OD mm	Maximum Cable OD mm
CW20SPK	20	12.5	17
CW20PK	20	14.4	20.5
CW25PK	25	17.8	23.8
CW32PK	32	20.4	27
CW40PK	40	26.5	33
CW50PK	50	31	37
CW63PK	63	32.5	40.8

#### EMC Brass Dome Top Gland



• EMC nickel plated gland suitable for plant and control equipment 1P68.

Part No.	Thread Size mm	Minimum Cable OD mm	Maximum Cable OD mm
M20EMC	20	6	12
M25EMC	25	10	14
M32EMC	32	13	18
M40EMC	40	18	25

#### Nylon Glands

Nylon Skintop Glands

• Nylon IP68 skintop compression glands.



Part No.	Thread size metric	Minimum cable OD mm	Maximum cable OD mm
NGM12	12	3.8	6.5
NGM16	16	4	8
NGM20S	20S	4	10
NGM20	20	6	12
NGM20L	20L	10	14
NGM25	25	13	18
NGM32	32	18	25
NGM40	40	22	32
NGM50	50	30	38
NGM63	63	34	44

## Glands & Terminals

## **UNICRIMP®**

#### Cable Gland Packs



#### **BW Indoor Brass** Gland Kits

• Gland packs supplied with gland(s), shroud(s), locknut(s) & earth tag(s).

Part No.	Description
QBW20S	2x BW Indoor Gland Pack 20mm S Type
QBW20	2x BW Indoor Gland Pack 20mm
QBW25	2x BW Indoor Gland Pack 25mm
QBW32	2x BW Indoor Gland Pack 32mm
QBW40	1x BW Indoor Gland Pack 40mm

#### LSF BW Indoor Brass Gland Kits

Gland packs supplied with gland(s), shroud(s), locknut(s) & earth tag(s).

Part No.	Description
QBW20S-LSF	2x BW Indoor Gland Pack 20mm S Type
QBW20-LSF	2x BW Indoor Gland Pack 20mm
QBW25-LSF	2x BW Indoor Gland Pack 25mm
QBW32-LSF	2x BW Indoor Gland Pack 32mm

#### CW Outdoor Brass Gland Kits

• Gland packs supplied with gland(s), shroud(s), locknut(s) & earth tag(s).

	_
Part No.	Description
QCW20S	2x CW Outdoor Gland Pack 20mm S Type
QCW20	2x CW Outdoor Gland Pack 20mm
QCW25	2x CW Outdoor Gland Pack 25mm
QCW32	2x CW Outdoor Gland Pack 32mm
QCW40	1x CW Outdoor Gland Pack 40mm
QAE1W20S	2x CW Outdoor Gland Pack 20mm S Type
QAE1W20	2x CW Outdoor Gland Pack 20mm
QAE1W25	2x CW Outdoor Gland Pack 25mm
QAE1W32	2x CW Outdoor Gland Pack 32mm

#### LSF CW Outdoor **Brass Gland Kits**

• Gland packs supplied with gland(s), shroud(s), locknut(s) & earth tag(s).

Part No.	Description
QCW20S-LSF	2x CW Outdoor Gland Pack 20mm S Type
QCW20-LSF	2x CW Outdoor Gland Pack 20mm
QCW25-LSF	2x CW Outdoor Gland Pack 25mm
QCW32-LSF	2x CW Outdoor Gland Pack 32mm

#### Pre-Insulated Crimp Terminals



Part No.	Description	Colour	Size
QRBL14	Blade Terminal	Red	14mm
QRBL18	Blade Terminal	Red	18mm
QRF3	Fork Terminal	Red	3mm
QRF5	Fork Terminal	Red	5mm (Narrow)
QRF6	Fork Terminal	Red	6mm (Narrow)
QRFPO28F5	Fully Ins Female Push On	Red	2.8mm + 0.5mm Tab
QRFPO28F8	Fully Ins Female Push On	Red	2.8mm + 0.8mm Tab
QRP12	Pin Terminal	Red	12mm
QRPO28F5	Female Push On	Red	2.8mm + 0.5mm Tab
QRPO28F8	Female Push On	Red	2.8mm + 0.8mm Tab
QRPO28M5	Male Push On	Red	2.8mm + 0.5mm Tab
QRPO28M8	Male Push On	Red	2.8mm + 0.8mm Tab

Part No.	Description	Colour	Size
QRR4	Ring Terminal	Red	4mm Hole
QRR5	Ring Terminal	Red	5mm Hole
QRR6	Ring Terminal	Red	6mm Hole
QRR8	Ring Terminal	Red	8mm Hole
QBR10	Ring Terminal	Blue	10mm Hole
QBR37	Ring Terminal	Blue	3.7mm Hole
QBR4	Ring Terminal	Blue	4mm Hole
QYR12	Ring Terminal	Yellow	12mm Hole
QYR4	Ring Terminal	Yellow	4mm Hole
QYR5	Ring Terminal	Yellow	5mm Hole
QYR6	Ring Terminal	Yellow	6mm Hole
QYR8	Ring Terminal	Yellow	8mm Hole
QYB	Butt Splice	Yellow	
QBB	Butt Splice	Blue	
QRB	Butt Splice	Red	

Many other sizes available - please call for details.

#### IP68 Nylon 'Skintop' Glands



• Standard colours: Grey, Black, Red & White.

Part No.	Size mm	Pack Size
QCGM16	16	10
QCGM20	20	10
QCGM20L	20 (Long)	10
QCGM25	25	10
QCGM32	32	10

#### Copper Tube Terminals



Part No.	Cable mm²	Stud mm
QCT10-5	10	5
QCT10-6	10	6
QCT10-8	10	8
QCT10-10	10	10
QCT10-12	10	12
QCT16-6	16	6
QCT16-8	16	8
QCT16-10	16	10
QCT16-12	16	12
QCT25-5	25	5
QCT25-6	25	6
QCT25-8	25	8
QCT25-10	25	10
QCT25-12	25	12
QCT35-6	35	6

Copper Butt Splices



Part No.	Size mm
QB1-5	1.5
QB2-5	2.5
QB4-6	4.6
QB10	10.0
QB16	16.0
QB25	25.0

## Clips, Cleats & Ties

## **UNICRIMP®**

#### Cable Clips

#### Flat Double Cable Clips

Part No.	Colour	Description	Pack Size
QDC1	Grey		100
QDC2	Grey		100
QJ12B	Black	For Rg59 + 2C & Hycf Dual	100
QJ12W	White	For Rg59 + 2C & Hycf Dual	100



#### Round Cable Clips

Part No.	Colour	Size mm	Pack Size
QRC1	Clear	2 - 3	100
QRC3	White	3 - 5	100
QRC4	Black	5 - 7	100
QRC6	White	5 - 7	100
QRC7	Black	7 - 10	100
QRC8	Brown	7 - 10	100
QRC9	Red	7 - 10	100
QRC10	White	7 - 10	100
QRC11	Black	10 - 14	100
QRC12	White	10 - 14	100
QRC13	Black	14 - 20	50
QRC14	White	14 - 20	50
QRC15	Black	18 - 22	50
QRC16	White	18 - 22	50
QRC17	Black	22 - 26	50
QRC18	White	22 - 26	50

#### Flat Double Cable Clips

Part No.	Colour	Size mm	Twin & Earth Size	Pack Size
QFC1	Clear	2 x 4		100
QFC2	Clear	3 x 5		100
QFC3	Clear	4 x 6		100
QFC4	Grey	5 x 8	1-1.5mm <sup>2</sup>	100
QFC5	Grey	6 x 10	2-2.5mm <sup>2</sup>	100
QFC6	Grey	7 x 14	4-6mm <sup>2</sup>	100
QFC7	Grey	9 x 8	10-16mm <sup>2</sup>	100
QFWC1	White	11 x 22		100
QFWC4	White	5 x 8		100
QFWC5	White	6 x 10		100

#### Cable Cleats



Grommets

Part No.	Description	Size mm	Pack Size
Grommets			
QGROM20OPEN	Open	20	100
QGROM20CLOSED	Closed	20	100
QGROM25OPEN	Open	25	50
QGROM25CLOSED	Closed	25	50
Quick Fit Grommets			
QGROMQ20OPEN	Open	20	100
QGROMQ20CLOSED	Closed	20	100
QGROMQ25OPEN	Open	25	100
QGROMQ25CLOSED	Closed	25	100



Part No.	Max Cable Dia mm	Pack Size
QC4	10.1	100
QC5	12.7	100
QC6	15.2	100
QC7	17.8	100
QC8	20.3	100
QC9	22.8	100

#### **PVC Insulation Tape**

Part No.	Colour	Size
1933B	Black	19mm x 33m
1933BL	Blue	19mm x 33m
1933BR	Brown	19mm x 33m
1933GY	Grey	19mm x 33m
1933GR	Green	19mm x 33m
1933R	Red	19mm x 33m
1933W	White	19mm x 33m
1933Y	Yellow	19mm x 33m
1933YG	Yellow / Green	19mm x 33m



#### Cable Ties



#### Nylon Cable Ties

Natural Part No.	Black Part No.	Size mm
QT140MP	QTB140MP	140 x 2.3
QT180IP	QTB180IP	180 x 3.2
QT300SP	QTBZ300SP	300 x 4.5
QT370SP	QTB370SP	368 x 4.5
QT370LHP	QTB370LHP	368 x 7.2

We also offer cable ties in the following colours: Red, Blue, Yellow & Green

#### Resealable Cable Ties

Natural Part No.	Black Part No.	Size mm
QT200RE	QTB200RE	200 x 4.8
QT300RE	QTB300RE	300 x 4.8
QT370RE	QTB370RE	370 x 4.8



#### Cable Tie Bases

Natural Part No.	Black Part No.	Туре	Size
QTE	QTBE	Eyelet	4.3mm Hole
QTC	QTBC	Cradle	4.9mm Hole
QTB12	QTBB12	2-Way Base	19mm
QTB22	QTBB22	2-Way Base	25mm
QTM5	QTMB5	Mount	5mm Hole
QTM11	QTMB11	Mount	11mm Hole
QTM17	QTMB17	Mount	17mm Hole

#### Stainless Steel Roller-Ball Lock Tie

Part No.	Туре
QSST150S	150 x 4.6
QSST200S	200 x 4.6
QSST300S	300 x 4.6
QSST360S	360 x 4.6
QSST520S	520 x 4.6
QSST300LH	300 x 7.9
QSST360LH	360 x 7.9
QSST520LH	520 x 7.9
QSST840LH	840 × 7.9

## Fixings & Accessories

## **UNICRIMP®**

#### Earth Clamps



Part No.	Description	Pack Size
QEC14	EC 14 Earth Clamp - Dry	20
QEC15	EC 15 Earth Clamp - Wet	20

#### Connector Strips



Part No.	Rating	Pack Size
QTB5	5A	10
QTB15	15A	10
QTB30	30A	10

#### Earth Sleeving



Part No.	Description
QES2	100m x 2mm Earth Sleeving
QES3	100m x 3mm Earth Sleeving
QES4	100m x 4mm Earth Sleeving
QES2BL	Blue PVC Sleeving 100m x 2mm
QES2BR	Brown PVC Sleeving 100m x 2mm
QES3BL	Blue PVC Sleeving 100m x 3mm
QES3BR	Brown PVC Sleeving 100m x 3mm
QES4BL	Blue PVC Sleeving 100m x 4mm
QES4BR	Brown PVC Sleeving 100m x 4mm
QES5	Green/ Yellow PVC Earth Sleeving 100m x 5mm

#### Fixings

Twin Thread Woodscrews Countersunk Posi - BZP



Part No.	Size	Pack Size
QWS8-075	$8 \times ^{3}/_{4}$	200
QWS8-1	8 x 1	200
QWS8-125	8 x 1 <sup>1</sup> / <sub>4</sub>	200
QWS8-15	8 x 1 <sup>1</sup> / <sub>2</sub>	200
QWS8-175	$8 \times 1^{3}/_{4}$	200
QW\$8-20	8 x 2	200

Panhead Machine Screws



Part No.	Size	Pack Size
QMS4X12	4 x 12	100
QMS4X16	4 x 16	100
QMS4X20	4 x 20	100
QMS4X25	4 x 25	100
QMS4X30	4 × 30	100
QMS4X35	4 x 35	100
QMS4X40	4 × 40	100
QMS4X50	4 × 50	100

#### Raised Head Machine Screws



Part No.	Size	Pack Size
QRCSM35X25	M3.5 x 25mm	100
QRCSM35X35	M3.5 x 35mm	100
QRCSM35X40	M3.5 x 40mm	100
QRCSM35X50	M3.5 x 50mm	100
QRCSM35X75	M3.5 x 75mm	100

#### Brass Nuts & Washers



Part No.	Description	Size	Pack Size
QWS8-075	Full Nut	M4	100
QWS8-20	Washer	M4	100

Cavity Fixings



Part No.	Description	Pack Size
QCVFIX	Metal Self Drive	100
	Plasterboard Screw	

#### Nylon Self Drive Fixings



Part No.	Description	Pack Size
CC-04197	Nylon Self Drive	12
	Plug & Screw	

Toggle Fixings



Part No.	Description	Pack Size
CC-04189	Short Toggle Fixing & Screw	12
CC-04191	Medium Toggle Fixing & Screw	12

#### Tradesman Tubs

Part No.	Description
QTT2	Red Plugs and Screws 400 x 1 1/2 - 8 400 x Red Plugs
QTT3	Cavity Fixings and Screws 200 x Cavity Fixings
QTT4	Cable Clip 400 x 1.0mm, 400 x 2.5mm
QTT5	400 x Brown Plastic Wall Plugs & 400 x 10 x 2" Countersunk Screws



## Miscellaneous

## **UNICRIMP®**

#### Connectors



Part No.	Description
QP2242Y	24A 450V 2 Port Push-in Connectors (PK100)
QP32420	24A 450V 3 Port Push-in Connectors (PK100)
QP4242T	24A 450V 4 Port Push-in Connectors (PK75)
QP5242B	24A 450V 5 Port Push-in Connectors (PK50)
QP6242P	24A 450V 6 Port Push-in Connectors (PK50)
QP8242B	24A 450V 8 Port Push-in Connectors (PK40)


#### Plastic Plugs / Plasterboard Plugs



Part No.	Description	Colour	Pack Size
CC-04169	Wall Plugs	Red	100
CC-04173	Wall Plugs	Brown	100
CC-70010	Wall Plugs	Red	500 (Tub)
CC-70011	Wall Plugs	Brown	500 (Tub)
CC-04187	Plasterboard Plugs	-	96
CC-70012	Plasterboard Plugs	-	500 (Tub)




Part No.	Description			
SCONTHMA300W	Unicrimp - Silicone Adhesive Contractors GP - White 300ml			
SCONTHMA300C	Unicrimp - Silicone Adhesives Contractors GP - Clear 300ml			
SCONTDC300W	Unicrimp -Acrylic Decorators Caulk - White (C3) 300ml			
EG310	Unicrimp - Solvent Based Bonding Adhesive - 300ml			
SXFF500	Unicrimp - Hand Held Expanding Foam Can - 500ml			
SXPF310W	Unicrimp -Instant Plaster Filler - Light Weight C3 Tube 310ml			
SXMSGGA290W	Unicrimp - SX Mighty Strength Grip & Grab Adhesive - 290ml			
GUNSG400	Unicrimp - Professional Caulking Gun			
ZPBF1L	Unicrimp - ZWALUW Instant Plaster Filler - White 1 litre Tub			















CONTACT YOUR LOCAL BRANCH FOR MORE DETAILS

**UNICRIMP** 

## Glands, Inserts & Gels









The TKS 32 took 2017 by storm, winning Domestic and Residential Product of the Year at the Electrical Industry Awards as well as Professional Electrician and Installer's Top Product 2017.

The TKS 32 is a membrane with 4 entries offering IP 66 protection and Cable Retention (according to EN 62444) for quick and easy installation. The TKS 32 is suitable for 16 or 25 mm tails and 10 or 16 mm earth.

Ideal for both internal and external applications, the TKS 32 is glow wire tested to 960 °C. The sleek low-profile design allows for a flush fitting helping to save on space, and with no additional locknut required you also save on time and money too.

Part No.	Depth mm	Length mm	Width mm
TKS 32	32	9.5	4 - 12

#### Inserts

- Protection class IP66 / IP68.
- Temperature range -40°C - 100°C.
- Material -Thermoplastic elastomer.



Part No.	Width mm	No. of Cores	Gland
MFD 20/02/060	4 - 6	2	SPRINT 20
MFD 20/03/040	2.5 - 4	3	SPRINT 20
FFD 20/01/510*	5 - 10	1	SPRINT 20
FFD 20/01/713 **	7 - 13	1	SPRINT 20
RDE 20	4 - 8	1	SPRINT 20
GFD 20/01/060	4 - 6	1	SPRINT 20

Suitable for WISKA products ONLY.

\* FFD 20/01/510 : Suitable for 1 - 1.5mm twin and earth \*\* FFD 20/01/713: Suitable for 2.5 twin and earth

сомві

by WISKA

#### A.C.E COMBI Kit

#### Junction Box with Earthing

The WISKA A.C.E. COMBI kit (Armoured Cable Earthing) is the perfect solution for quick and effective termination of SWA cables.

Offering an effortless solution, with no drilling of the enclosure, pre-threaded entries, ready mounted terminal block, and a brass earthing clamp.

It allows a simple, quick and secure connection of the cables without the need of further drilling for the earth tag, allowing you to maintain the full IP rating of the enclosure.



Part No.	Light Grey	Black	White	LxBxH mm	
A C F COMBI Kit	308/5/FC/G	308/5/EC/B	308/5/FC/M	85 v 85 v 51	





- Silicone gel.
- No Expiry Date.
- Re-enterable.
- Voltage 0.6 kV 1 kV.
- Temperature range -60°C 200°C.
- Curing time None.
- Clear
- Protection from Rain, humidity, dust and animal intrusion.

Part No.	Description
ONE GEL	Pre-Mixed Ready For Use

#### Tail Kits





#### Plastic Tail Kits

- Protection class -IP68 (5 bar 30 min).
- Glow wire test 750 °C.
- Temperature range -40°C 100°C.
- Material Screw Polyamide, Gasket EPDM.

Part No.	Gland	Width mm	Insert	Suitable for Tails/Earth	No. of Cores		
Plastic Tails Kit, ESKV Cable Glands with: Multiple Insert, Locknut and Blind Plug							
TKE/P 32	ESKV 32	13 - 21	MFD	2 x 16mm / 1 x 16mm	3		
TKE/P 40	ESKV 40	16 - 28	MFD	2 x 25mm / 1 x 16mm	3		
Plastic Tails Kit, ESKV Cable Glands with: Multiple Insert, Locknut, Blind Plug and Reducer							
TKE/P 40/RD	ESKV 40	16 - 28	MFD	2 x 25mm /1 x 16mm	3		
Plastic Tails Kit, ESK Flat Insert and Lock		ilands w	ith:				
TKE/P 20/FFD/1-1.5	ESKV 20	7.5 - 14	FFD	1 - 1.5 mm Flat Cable	1		
TKE/P 20/FFD/2x1.5	ESKV 20	7.5 - 14	FFD	2 x 1.5 mm Flat Cable	2		
TKE/P 20/FFD/2.5-4	ESKV 20	7.5 - 14	FFD	2.5 - 4 mm Flat Cable	1		
TKE/P 25/FFD/6	ESKV 25	9 - 17	FFD	1 x 6 mm Flat Cable	1		
TKE/P 25/FFD/02/2.5	ESKV 25	9 - 17	FFD	2 x 2.5 mm Flat Cable	2		
TKE/P 32/FFD/10-16	ESKV 32	13 - 21	FFD	10 - 16 mm Flat Cable	1		

#### **Brass Tail Kits**

- Protection class IP68 (5 bar 30 min).
- Temperature range -40°C 100°C.
- Material Screw Brass nickel-plated, Clamping cage Polyamide, Gasket EPDM.

Part No.	Gland	Width mm	Insert	Suitable for Tails/Earth	No. of Cores
TKE/B 32	EMSKV 32	13 - 21	MFD	2 x 16mm / 1 x 16mm	3
TKE/B 40	EMSKV 40	16 - 28	MFD	2 x 16mm / 1 x 16mm	3



- Silicone gel.
- No expiry date.
- Re-enterable.
- Mixing ratio 1:1.
- Voltage 0.6 kV 1 kV.
- Temperature range -20°C 90°C
- Mixing time 12 mins (at 23 °C) Curing time 20 mins (at 23 °C).
- Clear blue colour.
- Protection from Rain, humidity, dust and animal intrusion.



Part No.	Description	Size
MPSG170W	2 Part Mix Sachet	170ml
MPSG240W	2 Part Mix Sachet	240ml
MP0030W	2 Part Mix Bottles	300ml
MPSG420W	2 Part Mix Sachet	420ml
MPSG600W	2 Part Mix Sachet	600ml
MP0100W	2 Part Mix Bottles	1 Ltr

## Junction Boxes & Joints





The SHELLBOX can be directly installed into a WISKA COMBI Junction Box enabling IP68 protection for your connections. Perfect for outside lighting and security solutions.

- Protection class IPX8.
- Temperature range -20°C 90°C
- Colour blue.



- Non-toxic.
- No expiry date.
- Pre-filled/ready to use, re-enterable.

Part No.	Description	LxBxH mm
MJB 1	1 x MJB 1	26 x 33 x 23
MJB 2	1 x MJB 2	32 x 33 x 23
MJB 3	1 x MJB 3	46 x 33 x 23

#### **Junction Boxes**





- Protection class IP66/67.
- Glow wire test 750 °C.
- Material Polypropylene, Gasket

Light Grey				
COMBI 108/5 400V 24A				
10060523	10061998	10060623	3 - 14	76 x 76 x51
COMBI 308/5 400V 32A - 8x	20mm Threaded	Entries		
10060401	10060580	10060611	3 - 12	85 x 85 x 51
COMBI 407/5 690V 32A - 7x	20mm Threaded	Entries/1 x 25m	m Knockout	
10105596	10105602	10105599	3 - 12	95 x 95 x 60
COMBI 607/5 690V 41A - 7x	25mm Threaded	Entries		
10061778	10061779	10060534	3 - 17	110 x 110 x 66
COMBI 1010/5 690V 57A - 10		/125, 2x M20, 3x	M20/M25)	
10060703	10062215	10062211	-	140 x 140 x 82
COMBI 1210/5 690V 57A - 10		readed/Membrai	ne & M25 Kno	ckout)
10101462	10101463	10101464	-	160 x 140 x 81

Part No. Part No. Black Part No. White Cable Width LxBxH mm

#### Junction Box with Gel

Combi IP68 Set complete with MPGel and Stop End



Part No. Light Grey	Part No. Black	Part No. White	Cable Width	LxBxH mm
COMBI IP68 Se 400V 32A - 8 x	et 308/5 20mm Threaded			
EC66634	EC66634B	-	-	160 x 140 x 81

## Insulated Joints **GEL INSULATED JOINTS**







#### Smart SHARK

- Material Polyamide.
- Filling Silicone gel.
- Temperature range -
- Glow wire test Self-extinguishing.
- Voltage 0.6 kV 1 kV.
- Blue.
- Terminal block included.

Part No.	Description	No. of Cores	Amp	LxBxH mm
SHARK 315W	Pre-filled Gel Insulation Joint	3	5	40 x 72 x 23
SHARK 325W	Pre-filled Gel Insulation Joint	3	6	47 x 86 x 27
SHARK 310W	Pre-filled Gel Insulation Joint	3	13	55 x 146 x 35
SHARK 316W	Pre-filled Gel Insulation Joint	3	30	69 x 180 x 40

#### SHARK Classic Series

- Material Polyamide.
- Filling Silicone gel.
- Temperature range -20°C 90°C.
- Glow wire test Self-extinguishing.
- Voltage 0.6 kV 1 kV.
- Terminal block, earth braid and spring coil included.
- Complies with EN50393 for underground joints.

Part No.	Description	No. of Cores	Amp	Width mm	LxBxH mm
SHARK 506W	Pre-filled Gel Insulation Joint	5	80	1.5 - 6	55 x 146 x 35
		3		2.5 - 16	
SHARK 525W	Pre-filled Gel Insulation Joint	4	135	2.5 - 16	69 x 180 x 40
		5		2.5 - 10	



#### SHARK SixEight

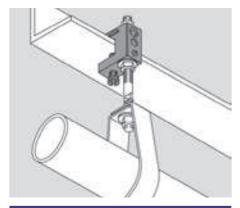
- Protection class IP68 (up to 10 metres).
- Material Polyamide.
- Filling Silicone gel.
- Temperature range -20°C 90°C.
- Glow wire test Self-extinguishing.
- Voltage 0.6 kV 1 kV.
- Blue.
- Terminal block, earth braid and spring coil included.

Part No.	Description	Connector Type	No. of Cores	Amp	Width mm	LxBxH mm
SHARK 6801 BW	Pre-filled Gel Insulation Joint	3 Pole Strip connector	3	32	2.5 - 6	190 x 60 x 48
SHARK 6801 DW	Pre-filled Gel Insulation Joint	5 x Crimp Connectors	5	41	2.5 - 6	190 x 60 x 48
SHARK 6802 AW	Pre-filled Gel Insulation Joint	5 Pole Terminal Block	5	80	2.5 - 10	235 x 68 x 48
SHARK 6803 AW	Pre-filled Gel Insulation Joint	5 Pole Terminal Block	5	135	10 - 25	310 x 85 x 60

## Clips & Clamps

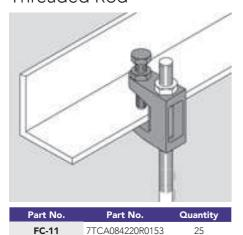
# **E-Klips™**

#### Girder Clamps for Threaded Rod

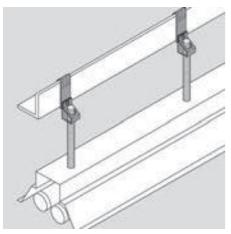


7TCA084030R1720

#### Girder Clamps for Threaded Rod



#### Purlin Clips for Threaded Rod



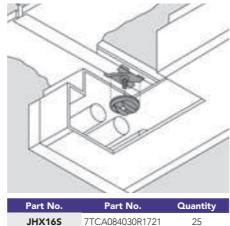
#### Quantity AV155-AM6T 7TCA084030R0750 AV155-AM10T 7TCA084030R0742

#### Girder Clips for Chain or Wire

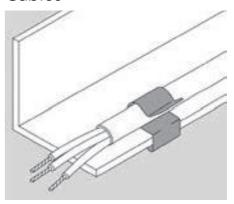


Part No.	Part No.	Quantity
AV155	7TCA084030R1699	25

#### Suspended Ceiling Clips



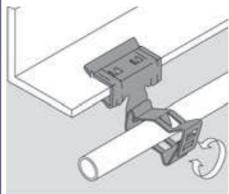
Girder Clips for Single Cables



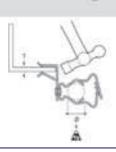
Part No.	Part No.	Quantity
ECS89	7TCA084030R1714	25
ECS1011	7TCA084030R1710	25
ECS1214	7TCA084030R1711	25
ECS1519	7TCA084030R1712	25
ECS2024	7TCA084030R1713	25
ECM89	7TCA084030R1709	25
ECM1011	7TCA084030R1705	25
ECM1214	7TCA084030R1706	25
ECM1519	7TCA084030R1707	25
ECM2024	7TCA084030R1708	25
ECL89	7TCA084030R1704	25
ECL1011	7TCA084030R1700	25
ECL1214	7TCA084030R1701	25
ECL1519	7TCA084030R1702	25
ECL2024	7TCA084030R1703	25

#### Girder Clips for Conduit

#### Type AH-GM



- Load Rating 12kg.
- F8+ Material Finish.
- 25 Pieces.



Part No.	T (mm)	Ø (mm)	PG Type
AH153-GM1219	1.5-3	12-19	7/9/11
AH153-GM1926	1.5-3	19-26	13.5/16
AH153-GM2632	1.5-3	26-32	21
AH153-GM3240	1.5-3	32-40	29
AH153-GM4047	1.5-3	40-47	36
AH153-GM4757	1.5-3	47-57	36/42
AH38-GM1219	3-8	12-19	7/9/11
AH38-GM1926	3-8	19-26	13.5/16
AH38-GM2632	3-8	26-32	21
AH38-GM3240	3-8	32-40	29
AH38-GM4047	3-8	40-47	36
AH38-GM4757	3-8	47-57	36/42
AH814-GM1219	8-14	12-19	7/9/11
AH814-GM1926	8-14	19-26	13.5/16
AH814-GM2632	8-14	26-32	21
AH814-GM3240	8-14	32-40	29
AH814-GM4047	8-14	40-47	36
AH814-GM4757	8-14	47-57	36/42
AH1420-GM1219	14-20	12-19	7/9/11
AH1420-GM1926	14-20	19-26	13.5/16
AH1420-GM2632	14-20	26-32	21
AH1420-GM3240	14-20	32-40	29
AH1420-GM4047	14-20	40-47	36
AH1420-GM4757	14-20	47-57	36/42

## **PVC Conduit**









#### Round PVC Conduit

Standard & Heavy Gauge



Part No. MT	Part No. Univolt	Material	Dia. (mm)	Length (Mtrs)
CR2	-	Standard	20	3
CR3	-	Standard	25	3
CR6	BSSH20	Heavy	20	3
CR7	BSSH25	Heavy	25	3

Through Boxes

Univolt

CB20/2 CB25/2

CB20/2-U

CB25/2-U

Part No.

Univolt

CB20/3

CB25/3

mm

Size

20

mm

20

- 2 Way

Part No. MT

2MRB3

3MRB3

Branch U

Boxes

- 2 Way

Part No.

**2MRB13** 

3MRB13

- 3 Way

Part No.

MT

2MRB5

3MRB5

Tee Boxes

Terminal Boxes

- 1 Way



Part No. MT	Part No. Univolt	Size mm
2MRB2	CB20/1	20
21/1002	CD2E/4	25

Angle Boxes





Part No. MT	Part No. Univolt	Size mm
2MRB4	CB20/A	20
3MRB4	CB25/A	25

Branch Y Boxes



Part No. MT	Part No. Univolt	Size mm
2MRB14	CB20/3-Y	20
3MRB14	CB25/3-Y	25

Intersection Boxes - 4 Way

Part No. MT	Part No. Univolt	Size mm
2MRB6	CB20/4	20
3MRB6	CB25/4	25



Part No. MT	Part No. Univolt	Size mm
MIB2	IB20	20
MIB3	IB25	25

Tees

Part No. MT	Part No. Univolt	Size mm
MIT2	IT20	20
MIT3	IT25	25

Reducers

Inspection



Part No. MT	Part No. Univolt	Size mm
MR1	R20X16	20 - 16
MR2	R25X20	25 - 20
-	R32X25	32 - 25

Thread Adaptors



Part No. MT	Part No. Univolt	Туре	Size mm
MA7	AMT/LR20	Male	20
MAS	AMT/LR25	Male	25
MAB2	AFT/MBS20	Female	
MAB3	AFT/MBS25	Female	

# Inspection Elbows

Part No. MT	Part No. Univolt	Size mm
MIE2	IE20	20
-	IE25	

Compression

Glands

Part No. MT	Part No. Univolt	Size mm
MCG2	SGL20/20	20
MCG3	SGL25/25	25

Straig	ht
Coupl	ers



Sac	الدا	مما
Sac	ıa	165



Part No. MT	Part No. Univolt	Туре	Size mm
MSB2	SBS20	Spacer Bar	20
MSB3	SBS25	Spacer Bar	25
MSS2	CL20	Strap	20
MSS3	CL25	Strap	25

#### Accessories

Part No. MT	Part No. Univolt	Description	Size
MBSL2	BSL20	Light Gauge Bending Spring	20mm
MBSL3	BSL25	Light Gauge Bending Spring	25mm
MBSH2	BS20	Heavy Gauge Bending Spring	20mm
MBSH3	BS25	Heavy Gauge Bending Spring	25mm
MOT10	-	Nylon Draw Tape	10m
MOT20	DT1	Nylon Draw Tape	20m
МОТ30	-	Nylon Draw Tape	30m
MSC2	VKS250/1	Permanent Adhesive	250ml



Part No. MT	Part No. Univolt	Туре
MCL1	CBL16-20	Standard
MCL2	CBL16-25	Overlapping

All PVC Conduit & Accessories are available in White & Black

Rubber

## **PVC** Conduit











Part No. MT	Part No. Univolt	Size (mm)	Length (Mtrs)
ECC21	CHA1	13 X 8	2.0
ECC22	CHA2	25 X 9	2.0
ECC23	CHA3	38 X 9	2.0



Part No. MT	Part No. Univolt	Dia. (mm)	Length (Mtrs)
EC016	-	13	3.0
EC017	UFR16	16	3.0
EC018	UFR20	20	3.0
EC019	UFR25	25	3.0
EC020	-	32	3.0

**Oval Connector** 



Part No. MT	Part No. Univolt	Size mm
MOCC20	-	20
MOCC25	-	25

Clips

Part No. MT	Part No. Univolt	Size mm
MOC1	-	13
MOC2	SCS1	16
MOC3	SCS2	20
MOC4	SCS3	25
MOC5	-	32

Oval to Round Adaptors



**End Caps** 



Part No. MT	Part No. Univolt	Size mm
MOCB20	-	20
MOCB25	-	25

#### Mounting Boxes

#### Conduit Mounting Boxes



Part No. MT	Part No. Univolt	Size	Depth (mm)
Square Corners			
MSSB9WH	SSB20/1	1 Gang	25
MSSB8WH	-	2 Gang	25
MSSB10WH	SHB20/1	1 Gang	32
MSSB11WH	SHB20/2	2 Gang	32
MSSB17WH	-	1 Gang	44
MSSB23WH	-	2 Gang	44
Radius Corners			
MSSB46WH	-	1 Gang	28
MSSB48WH	-	2 Gang	28
MSSB19WH	SB20/1	1 Gang	32
MSSB21WH	SB20/2	2 Gang	32
MSSB40WH	-	1 Gang	44
MSSB41WH	-	2 Gang	44
MSSB81WH	-		Dual 32

#### Mini Trunking Mounting Boxes



Part No. MT	Part No. Univolt	Size	Depth (mm)
Square Corners			
MSSB114WH	-	1 Gang	25
MSSB214WH	-	2 Gang	25
MSSB116WH	SFB1	1 Gang	32
MSSB216WH	SFB2	2 Gang	32
MSSB120WH	-	1 Gang	44
MSSB220WH	-	2 Gang	44
Radius Corners			
MSSB115WH	-	1 Gang	28
MSSB215WH	-	2 Gang	28
MSSB118WH	SFR1	1 Gang	32
MSSB128WH	SFR2	2 Gang	32
MSSB122WH	-	1 Gang	44
MSSB222WH	-	2 Gang	44
MSSB82WH			Dual 32

Mini Trunking Adaptors



Part No. MT	Part No. Univolt	Size mm
TA3/1	SFBA1	16 X 16
TA3/2	SFBA2	25 X 16

Ceiling Rose



Part No. MT	Part No. Univolt	Size mm
TCR2WH	CRA1	16 x 16mm to 25 x 16mm Entries
МСЗ	SM25	25

# Trunking









# PVC Mini Trunking

Trunking Lengths



(Mtrs)

3.0

3.0

3.0

3.0

16x16

25x16

38x16

38x25

38x38

mm

16x16

25x16

38x16

38x25

Part No. M.T	Part No. Univolt	Length (Mtrs)	Size mm	Part No. M.T	Part No. Univolt
Standar	d			Self Adhes	sive
MMT1	MIK16/16	3.0	16x16	MMT1SF	MIKA1
MMT2	MIK16/25	3.0	25x16	MMT2SF	MIKA2
MMT3	MIK16/40	3.0	38x16	MMT3SF	MIKA3
MMT4	MIK25/40	3.0	38x25	MMT4SF	MIKA4
MMT6	MIK40/40	3.0	38x38	MMT6SF	MIKA5

# Couplings



Part No. M.T	Part No. Univolt	Size mm
TC1	SK16/16	16x16
TC2	SK16/25	25x16
TC3	SK16/40	38x16
TC4	SK25/40	38x25
TC6	SK40/40	38x38

Stop Ends



Part No. M.T	Part No. Univolt	Size mm
TEC1	SE/16/16	16x16
TEC2	SE/16/25	25x16
TEC3	SE/16/40	38x16
TEC4	SE/25/40	38x25
TEC6	SE/40/40	38x38

Flat Angles



Part No. M.T	Part No. Univolt	Size mm
TFB1	SFW16/16	16x16
TFB2	SFW16/25	25x16
TFB3	SFW16/40	38x16
TFB4	SFW25/40	38x25
TFB6	SFW40/40	38x38

Internal	Ana	les
IIIICIIIAI	7 1119	100

Part No. Univolt

SIE16/16

SIE16/25

SIE16/40

SIE25/40

SIE40/40

Part No.

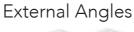
M.T

TIB1

TIB2

TIB3

TIB4





Part No. M.T	Part No. Univolt	Size mm
TEB1	SAE16/16	16x16
TEB2	SAE16/25	25x16
TEB3	SAE16/40	38x16
TEB4	SAE25/40	38x25
TEB6	SAE40/40	38x38

External Couplings

**Equal Tees** 



Part No. M.T	Part No. Univolt	Size mm
TT1-1	ST16/16X16/16	16x16
TT2-2	ST16/25X16/25	25x16
TT3-3	ST16/40X16/40	38x16
TT4-4	ST25/40X25/40	38x25
TT6-6	ST40/40X40/40	38x38

# PVC Maxi / Starline Trunking

Trunking Lengths

	0x50
	JA30
MTR\$75/50 MAK50/75 50	0x75
MTRS100/50 MAK50/100 50	x100
MTRS75 MAK75/75 75	5x75
MTRS100 MAK100/100 100	0x100
MTRS150 MAK150/150 150	0x150

Flat Angles





м.т Univolt mm TCCS50 MIC50 50×50 TCCS75/50 MIC50 50x75 MIC50 TCCS100/50 50x100 TCCS75 MIC75 75x75 **TCCS100 MIC100** 100x100 TCCS150 MIC150 150x150

Part No.

External Angles

Part No.





Part No. M.T	Part No. Univolt	Size mm
TECS50	ME50/50	50x50
TECS75/50	ME50/75	50x75
TECS100/50	ME50/100	50x100
TECS75	ME75/75	75x75
TECS100	ME100/100	100x100
TECS150	ME150/150	150x150

Internal Angles



Part No. M.T	Part No. Univolt	Size mm
TFAS50M	MFW50/50	50×50
TFAS75/50M	MFW50/75	50x75
TFAS100/50F	MFW50/100	50x100
TFAS75M	MFW75/75	75x75
TFAS100F	MFW100/100	100×100
TFAS150F	MFW150/150	150x150

Part No. M.T	Part No. Univolt	Size mm
TIAS50/M	MIE50/50	50x50
TIAS75/50	MIE50/75	50x75
TIAS100/50	MIE50/100	50x100
TIAS75	MIE75/75	75x75
TIAS100	MIE100/100	100×100
TIAS150	MIE150/150	150x150



Part No. M.T	Part No. Univolt	Size mm
TOAS50M	MAE50/50	50×50
TOAS75/50	MAE50/75	50x75
TOAS100/50	MAE50/100	50×100
TOAS75	MAE75/75	75x75
TOAS100	MAE100/100	100x100
TOAS150	MAE150/150	150x150

Flat Tees



Part No. M.T	Part No. Univolt	Size mm
TFTS50	MFT50/50	50x50
TFTS75/50	MFT50/75	50x75
TFTS100/50	MFT50/100	50x100
TFTS75	MFT75/75	75x75
TFTS100	MFT100/100	100x100
TFTS150	MFT150/150	150x150

# Skirting & Dado Trunking



#### Leading

Univolt® trunking systems are an ideal solution for numerous modern commercial applications and provide perfect protection for the latest technology in data and energy transfer.

#### Solid

The special clip-on system of the lid as well as the design of the cross section give the trunkings extraordinary stability. With a complete seperation of the covering parts from the main trunking bodies it becomes very easy to exchange damaged sections.

#### Clear

The plug-in system of trunking accessories is not only functional, but optically appealing, giving the whole installation a clear and smooth shape.







Part No.	Description
SLS50/170	Skirting Trunking
SAE50/170	External Angle
SIE50/170	Internal Angle
SFWU50/170	Flat Angle - Up
SFWD50/170	Flat Angle - Down
SK50/170	Cover Joint
SFTU50/170	Flat Tee - Up
SFTD50/170	Flat Tee - Down
SEL50/170	Stop End - Left
SER50/170	Stop End - Right



Chamfered Dado Trunking
External Angle
Internal Angle
Flat Angle
Cover Joint
Flat Tee
Stop End



Part No.	Description	
SLQ50/170	Square Dado Trunking	
QAE50/170	External Angle	
QIE50/170	Internal Angle	
QFWU50/170	Flat Angle	
QK50/170	Cover Joint	
QFTU50/170	Flat Tee	
QE50/170	Stop End	

# Power Poles & Posts



Power Poles & Posts

# Power Pole & Post

System for power, data and communication installations in modern commercial applications.



UK designed and manufactured, the Univolt range can be fed from under the floor or from the ceiling void using traditional cable, or a busbar trunking system.

The Univolt Power Poles are designed to accept and enhance the appearance of the latest British Standard wiring accessories and are supported by a 2 year warranty.

#### Power Post Kit

- Double sided aluminium (white powder coated finish) trunking.
- Toe cap.
- 2 x trunking lids (front and back).
- 3 x 1 gang mounting boxes (SLB1).
- Base fixing kit (with screws).

Part No.	Description	Dimensions (mm)
PP1	Power Post Kit	99 x 104 x 604

#### Power Pole Kit

- Double sided aluminium (white powder coated finish) trunking.
- Top fixing kit.
- 2 x trunking lids (front and back).
- 6 x 1 gang mounting boxes (SLB1).
- · Base fixing kit (with screws).

Part No.	Description	Dimensions (mm)	
PP2	Power Pole Kit	99 x 104 x 3600	
PP2	Power Pole Kit	99 x 104 x 3600	

#### Switch & Socket Outlet Boxes





Outlet boxes for switches and sockets accredited to BS 4662; white, for clip-on mounting, lugs with brass inserts M 3.5mm, with knock-out cable entries

Part No.	Description	Dimensions (mm)
SLB1	Single Gang	80 x 85 x 28
SLB2	Twin Gang	140 x 85 x 28



Cable Management Systems

# Fire Rated Clips & Fixings







- Certified for 2 hours at 970°C.
- Fully tested as BS5839 part 1 compliant.
- User friendly, easy fold side-tabs.
- Non-corrosive coating.
- Fix direct to surfaces, or popular in PVC trunkings up to 50mm wide.
- Rounded edges for easing handling.











Sate-D <sup>®</sup> Irade	e Packs		8 <sup>th</sup>
	DLTP40	DLTPSP	dition
DLTP30	DLTP50	DLTP20	
	All include 4mm drill bi	it	

Description	Qty
200x U-Clip 30 & 200x D-Fixing	400
100x U-Clip 40 & 100x D-Fixing	200
50x U-Clip 50 & 50x D-Fixing	100
300x Spring Clip & 300x D-Fixing	600
100x Conduit Clip 20 & 100x D-Fixing	200
	100x U-Clip 40 & 100x D-Fixing 50x U-Clip 50 & 50x D-Fixing 300x Spring Clip & 300x D-Fixing

# Safe-D® Conduit Clip 20



design.

Provides a 3mm stand off from surface.

**Fixing** Width Height (Folded) SAFE-DCOND20 50mm 20mm



# Safe-D® D-Fixing





- Produced from hardened steel.
- >1200°C melting point.
- Fire-Tested exceptional pullthrough strength.

Part No.	Length	Width (Head)	Width (Thread)
DFIX	40mm	8.3mm	5.1mm



# Trunking & Cable Protectors













- A smart alternative to traditional trunkings.
- Quickest to install, looks great! Use wherever time and appearance matters.
- Self-adhesive backing.
- Patented hinge & click-lock lid.
- Film covered lengths.
- Paintable.
- Use accessories for perfect finish.
- Alternative colours & surface boxes also available.

















1/2 Round Trunkings Micro+, Mini & Maxi



Part No.	Length	Width	Height	Colour
D32010WSA	3M	20mm	10mm	White
D33015WSA	3M	30mm	15mm	White
D35025WSA	3M	50mm	25mm	White

Part No.	Length	Colour
FLIB2010W	20mm (W) x 10mm (H)	White
FLIB3015W	30mm (W) x 15mm (H)	White
FLIB5025W	50mm (W) x 25mm (H)	White
FLEB2010W	20mm (W) x 10mm (H)	White
FLEB3015W	30mm (W) x 15mm (H)	White
FLEB5025W	50mm (W) x 25mm (H)	White
FLFB2010W	20mm (W) x 10mm (H)	White
FLFB3015W	30mm (W) x 15mm (H)	White
FLFB5025W	50mm (W) x 25mm (H)	White
FLET2010W	20mm (W) x 10mm (H)	White
FLET3015W	30mm (W) x 15mm (H)	White

Part No.	Length	Colour
FLET5025W	50mm (W) x 25mm (H)	White
FLDB3015W	30mm (W) x 15mm (H)	White
CP2010W	20mm (W) x 10mm (H)	White
CP3015W	30mm (W) x 15mm (H)	White
CP5025W	50mm (W) x 25mm (H)	White
EC2010W	20mm (W) x 10mm (H)	White
EC3015W	30mm (W) x 15mm (H)	White
EC5025W	50mm (W) x 25mm (H)	White
CA3015W	30mm (W) x 15mm (H)	White
FA3015W	30mm (W) x 15mm (H)	White
PA3015W	30mm (W) x 15mm (H)	White

# Medium Duty Protectors

- For areas with regular and heavy foot traffic.
- Protect cable insulation.
- Address common cause of trips and falls.
- Ribbed non-slip base, pre-split rear for ease of use.
- Lengths uncoil to lay flat.
- Simply retro-fit over cables.







Part No.	Length	Width	Height	No of Channels	Colour
FC68B	1.8M	68mm	14mm	1	Black
FC68B/9M	9M	68mm	14mm	1	Black
FC83B	1.8M	83mm	14mm	1	Black
FC83B/9M	9M	83mm	14mm	1	Black
FC83H	1.8M	83mm	14mm	1	Black/Yellow
FC83H/9M	9M	83mm	14mm	1	Black/Yellow

### Heavy Duty Protectors


### Rigid Drop-Over Cable Protectors

- Made from high-grade polyurethane, extremely robust.
- Join by interlocking male:female connectors.
- Tapered design & non-slip treads for pedestrian traffic.
- Can accept all vehicular traffic.
- Longevity of use enables exceptional value.





Part No.	Length	Width	Height	No of Channels	Colour
D0-1B765	765mm	133mm	22mm	1	Black
D0-2B765	765mm	220mm	32mm	1	Black





# Trunking Systems





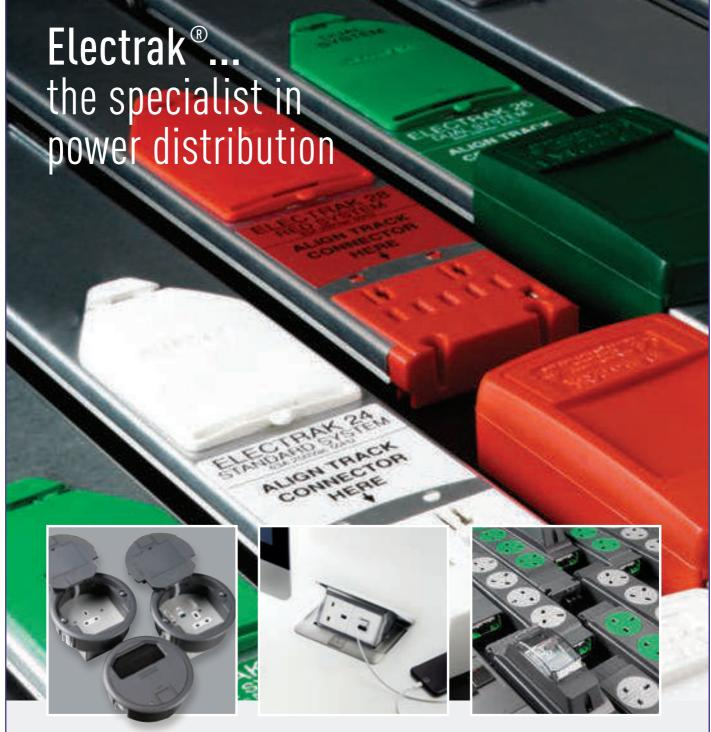
At Legrand we continually look for ways to improve our product ranges. In the case of cable management, every improvement we make has the installer in mind and is based around the three areas that make up our 'Faster by Design' ethos; easier to install, faster to install and requires fewer components.

- Swifts cable ladder
- Swifts cable tray
- Cablofil steel wire cable tray
- Salamandre trunking including IP4X version
- Floor and perimeter systems
- Channel and support systems



# Power Distribution





Electrak, a brand of the Legrand Group in the UK, is a leading name in power distribution and lighting control solutions. Electrak busbar systems, floor boxes, grommets, desk modules and lighting control ranges are installed in high specification offices around the world.

- Powertrack
- · Cavity floor boxes and grommets
- Intersoc-R under-desk power
- In-desk and on-desk power
- Buscom trunking
- Lightrak lighting control



# Skirting & Dado Trunking



# Sterling Profile

Sterling Profile systems 1 to 3 are popular and stylish looking perimeter dado and skirting systems that are easy and cost effective to use.

- Can be fed from larger trunking systems for increased cable distribution.
- Boxes available to comply with Part M (DDA).
- Comprehensive range of flush power and data accessories.
- Improved design to base unit to give greater cable capacity.
- New mouldered fittings for Profile 1 and 2.
- Standard bend radius 25mm (Cat 6).
- Data fittings available for bend radius up to

#### Built-Up Profile

Part No.	Description	Size (mm)	Pack Quantity
EP1MWH	Profile 1 Assembly	167x50	1 x 3m
EP2MWH	Profile 2 Assembly	167x50	1 x 3m
EP3MWH	Profile 3 Assembly	167x50	1 x 3m

# Sterling Profile 1

Part No.	Description	Pack Quantity
ETB1M	Base Unit	4 x 3m
ETL1WH	Main Compartment Cover	8 x 3m
ETAC1WH	Angled Cover	8 x 3m
ECP1MWH	Coupler	2
EECP1MWH	End Cap	2
EIBP1MWH	Internal Bend	2
EXBP1MWH	External Band	2
EFA1MBWH	Flat Angle	1
EFT1MBWH	Flat Tee	1



### Sterling Profile 2

Part No.	Description	Pack Quantity
ETB1M	Base Unit	4 x 3m
ETL1WH	Main Compartment Cover	8 x 3m
ETAC1WH	Angled Cover	8 x 3m
ETSC1WH	Square Cover	8 x 3m
ECP2MWH	Coupler	2
EECP2MRHWH	End Cap	2
EECP2MLHWH	End Cap	2
EIBP2MWH	Internal Bend	2
EXBP2MWH	External Bend	2
EFA2UWH	Flat Angle Up	1
EFA2DWH	Flat Angle Down	1

### Sterling Profile 3

ETB1M         Base Unit         4 x 3m           ETL1WH         Main Compartment Cover         8 x 3m           ETSC1WH         Square Cover         8 x 3m           ECHP3WH         Coupler 1 Piece         2           EECHP3WH         End Cap 1 Piece         2           EIBHP3WH         Internal Bend         2           EXBHP3WH         External Bend         2           EFA3WH         Flat Angle         1           EFT3WH         Flat Tee         1	Part No.	Description	Pack Quantity
Cover           ETSC1WH         Square Cover         8 x 3m           ECHP3WH         Coupler 1 Piece         2           EECHP3WH         End Cap 1 Piece         2           EIBHP3WH         Internal Bend         2           EXBHP3WH         External Bend         2           EFA3WH         Flat Angle         1	ETB1M	Base Unit	4 x 3m
ECHP3WH         Coupler 1 Piece         2           EECHP3WH         End Cap 1 Piece         2           EIBHP3WH         Internal Bend         2           EXBHP3WH         External Bend         2           EFA3WH         Flat Angle         1	ETL1WH		8 x 3m
EECHP3WH         End Cap 1 Piece         2           EIBHP3WH         Internal Bend         2           EXBHP3WH         External Bend         2           EFA3WH         Flat Angle         1	ETSC1WH	Square Cover	8 x 3m
EIBHP3WH         Internal Bend         2           EXBHP3WH         External Bend         2           EFA3WH         Flat Angle         1	ECHP3WH	Coupler 1 Piece	2
EXBHP3WH External Bend 2 EFA3WH Flat Angle 1	EECHP3WH	End Cap 1 Piece	2
<b>EFA3WH</b> Flat Angle 1	EIBHP3WH	Internal Bend	2
1.001.00	EXBHP3WH	External Bend	2
<b>EFT3WH</b> Flat Tee 1	EFA3WH	Flat Angle	1
	EFT3WH	Flat Tee	1

### Odyssey



Odyssey is a three-compartment trunking with a completely curved front profile designed with tamper resistant covers and flush accessories to enhance the finished appearance. Odyssey's curved profile is easy to clean and prohibits surface clutter.

- Available as an antimicrobial 'Bio' option.
- Can be screened against EMI with no reduction in cable capacity.
- Standard bend radius 25mm.
- Coloured accessory boxes available for Part M compliance.

Part No.	Description	Pack Quantity
DD1WH	Odyssey Trunking Assembly 180x57mm	1 x 3m
DD1210WH	Coupler	1
DD1230WH	End Cap	2
DD1310WH	Internal Bend	1
DD1350HW	External Bend	1
DD1330WH	Internal Bend Adjustable	1
DD1370WH	External Bend Adjustable	1
DD1410WH	Flat Angle	1
DD1430WH	Flat Tee	1
DD1580MWH	RCD Housing	1
DD1510WH	1 Gang Accessory Box	20
DD1520WH	2 Gang Accessory Box	10
DD1540WH	1 Gang Adjustable Accessory Box 32-40mm	10
DD1550WH	2 Gang Adjustable Accessory Box 32-40mm	10
DD1590WH	Accessory Box Adapter	1 pair

# Skirting & Dado Trunking



#### Sterling Curve

Sterling Curve is a sleek data compliant medium sized trunking system with three segregated compartments. The adaptable system has 1 or 2 curved data compartments designed to stop clutter, avoid dust traps and to make cleaning easy.

- 3 segregated compartments.
- Suitable for dado and skirting application.
- Boxes available to comply with Part M (DDA).
- Comprehensive range of flush power and data accessories.
- Single piece moulded fittings.
- Flat tees and flat angles have integral bend radius control.
- Profile 1 is available in charcoal as standard.
- Compartment can be screened against EMI with no reduction in cable capacity.

#### Built-Up Profile

Part No.	Description	Size (mm)	Pack Quantity
CEP1MWH	Curve P1 Trunking Assembly	167x50	1 x 3m
CEP2MWH	Curve P2 Trunking Assembly	167x50	1 x 3m



#### Sterling Curve Profile 1

Part No.	Description	Pack Quantity
ETB1M	Base Unit	4 x 3m
ETL1WH	Main Compartment Cover	8 x 3m
CETC1WH	Curve Cover	8 x 3m
CECP1MWH	Coupler	2
CEECP1MWH	End Cap	2
CEIBP1MWH	Internal Bend	2
CEXBP1MWH	External Band	2
<b>CEFA1MBWH</b>	Flat Angle Cover & Base	1
CEFA1MWH	Flat Angle Cover	1
CEFT1MBWH	Flat Tee Cover And Base	1
CEFT1MWH	Flat Tee Cover	1

Part No.	Description	Pack Quanti
ETB1M	Base Unit	4 x 3m
ETL1WH	Main Compartment Cover	8 x 3n
CETC1WH	Curve Cover	8 x 3m

CETC1WH	Curve Cover	8 x 3m
ETSC1WH	Square Cover	8 x 3m
CECP2MWH	Coupler	2
CEEP2MRHWH	End Cap Right Hand	2
CEEP2MLHWH	End Cap Left Hand	2
CEIBP2MWH	Internal Bend	2
CEXBP2MWH	External Band	2
CEFA2UMBWH	Flat Angle Cover & Base	1
CEFA2UMWH	Flat Angle Cover	1
CEFT2MBWH	Flat Tee Cover And Base	1
CEFT2MWH	Flat Tee Cover	1

#### Wire Basket Systems

### Fast-Coupling Wire Basket

A fast-coupling system allowing sections of wire basket to be simply joined together for superfast installation using the integral couplers.

- Two heights available; 65mm and 105mm.
- Integral couplers for quick and easy connection in just two steps.
- The position of the couplers create a guide making a fast and easy assembly process.
- No tools required.
- · Reduced installation time, saving labour costs.
- · Strong and lightweight.
- Unique rippled wire design to enhance product strength and resist flexing
- Maximum cable ventilation and a high level of resistance to cable movement.
- Safety edges to prevent cable damage and personal injury.
- · Optimal solution for installations that do not require big loads.
- Simple manipulations to the wire basket can overcome complicated changes in direction.
- Electro-Zinc finish.
- · Corrosion resistance, can be used in harsh environments
- Fire resistant to E90 DIN 4101 section 12.



Part No.	Description	Pack Quantity
MT2/7389	60 x 65mm	2 x 3m
MT2/7248	100 x 65mm	2 x 3m
MT2/7249	150 x 65mm	2 x 3m
MT2/7250	200 x 65mm	2 x 3m
MT2/7251	300 x 65mm	2 x 3m
MT2/7394	400 x 65mm	2 x 3m
MT2/7395	500 x 65mm	2 x 3m
MT2/7396	600 x 65mm	2 x 3m
MT2/7397	200 x 105mm	2 x 3m
MT2/7398	300 x 105mm	2 x 3m
MT2/7399	400 x 105mm	2 x 3m
MT2/7400	500 x 105mm	2 x 3m
MT2/7401	600 x 105mm	2 x 3m



# Cablelay Matting

Designed for use with Marshall-Tufflex Wire Basket, Cablelay Matting is an easy-to-install flexible and lightweight 6mm mat supplied in rolls that protects from pressure points, kinking ridges, rough and uneven surfaces, sharp edges and protrusions.

- Cablelay Matting has a Class 0 fire standard to meet British Building Regulations.
- Available in a range of widths (60mm 600mm).
- Rolls are joined using Cablelay tape which maintains the fire standard and prevents joint movement.

Part No.	Description	Pack Quantity
WBMO660	60mm	1 x 30m
WBMO6100	100mm	1 x 30m
WBMO6150	150mm	1 x 30m
WBMO6200	200mm	1 x 30m
WBMO6300	300mm	1 x 30m
WBMO6400	400mm	1 x 30m
WBMO6500	500mm	1 x 30m
WBMO660	600mm	1 x 30m


# Underfloor to Desk Systems



#### Powertrack

A range of 63Amp powertrack complete with integral mounting brackets and pre-assembled end caps and couplers for ease of installation.

- Each length of track comes complete with pre-assembled coupler, end cap and floor mounting brackets.
- Maximum 63Amp rating.
- Tap-offs are key and colour coded for Standard and CE (Clean Earth).
- Tap-offs are 32Amp rated or fused at 13Amp.
- Adhesive dust covers protect outlets.
- Compatible with MT32 pre-wired floor boxes.



Part No.	Length	No of Outlets	Pitch	Description	Pack Quantity
UN1112	1.2m	4	300mm	Standard Rated Current 63A	2
UN1118	1.8m	6	300mm	Standard Rated Current 63A	2
UN1114	2.4m	8	300mm	Standard Rated Current 63A	2
UN1116	3.6m	12	300mm	Standard Rated Current 63A	2
UN1212	1.2m	4	300mm	Clean Earth Rated Current 63A	2
UN1218	1.8m	6	300mm	Clean Earth Rated Current 63A	2
UN1214	2.4m	8	300mm	Clean Earth Rated Current 63A	2
UN1216	3.6m	12	300mm	Clean Earth Rated Current 63A	2

#### Pre-Wired Floor Boxes

Available as standard or heavy-duty versions, Marshall-Tufflex raised boxes are supplied with dividers for quick and easy configuration as either a 3 or 4 compartment box. Designed with quality in mind, the standard support plate is 3mm thick and allows for high traffic levels. In the case of very heavy traffic a robust steel sub-frame can be used to support the lid.

#### 3 Compartment Standard Floor Box 355mm x 255mm x 83mm

Part No.	Description	Pack Quantity
UM1010	1 x 2 Gang Standard	1
UM1020	2 x 2 Gang Standard	1
UM1030	3 x 2 Gang Standard	1
UM1110	1 x 2 Gang Clean Earth	1
UM1120	2 x 2 Gang Clean Earth	1
UM1130	3 x 2 Gang Clean Earth	1



# Trunking





#### Prestige 3D

Prestige 3D is a family of three compartment trunking from MK, which satisfies the growing demands of cable management installations. As well as providing greater trunking depth to cater for Cat 6 structured data cabling, Prestige 3D is rich in unique new features offering up to 40%\* faster installation time, greater cabling capacity and improved aesthetics.

- Cat 5e, 6 & 7 compliant
- Tool free cable entry
- Maximises capacity
- Pre-drilled trunking bases
- Hinged lid

- Stylish and robust
- All main carriers manufactured from recycled PVCu which minimises landfill & carbon emissions

#### External Angles



Dado Profile

Skirting Profile

Dado Profile

Skirting Profile

Internal	Ang	les
	J	



Part No.	Description
VP181 WHI	Dado Profile
VP191 WHI	Skirting Profile

### Dado

• 170 x 57mm

#### **Dado Profile**

- 1 x **VP180** Main Carrier
- 1 x VP100 Straight Cover
- 2 x **VP110** Curved Cove

# Skirting

• 170 x 57mm

#### Dado Profile

- 1 x **VP180** Main Carrier
- 1 x VP100 Straight Cover
- 1 x VP110 Curved Cover
- 1 x **VP115** Square Cover

# Flat Tees

VP182 WHI

VP192 WHI



Main	Carrier



Part No.	Description
VP180 WHI	Dado Profile
VP180 WHI	Skirting Profile

#### Flat Angles Up



Part No.	Description
VP182 WHI	Dado Profile
VP192 WHI	Skirting Profile

# Flat Angles Down



Part No.	Description
VP185 WHI	Dado Profile
VP196 WHI	Skirting Profile

**Curved Cover** 

Square Cover

VP187 WHI

VP197 WHI

VP115 WHI

### Cable Retainer



Straight Cover

Part No.	Description
VP100 WHI	Dado Profile
VP100 WHI	Skirting Profile

# **End Caps**



Part No.	Description
VP183 WHI	Dado Profile
VP193 WHI	Skirting Profile

Part No.	Description
VP110 WHI	Dado Profile
VP110 WHI	Skirting Profile

Joint Covers



Part No.	Description
VP184 WHI	Dado Profile
VP194 WHI	Skirting Profile

Part No.	Description
-	-

1 Gang	Mounting
Frame	



Skirting Profile

Part No.	Description
VP131 WHI	Dado Profile
VP131 WHI	Skirting Profile

Part No.	Description
VP105 WHI	Dado Profile
VP105 WHI	Skirting Profile

2 Gang Mounting Frame



Part No.	Description
VP132 WHI	Dado Profile
VP132 WHI	Skirting Profile

# Trunking



### Prestige 3D Compact

Prestige 3D Compact completes the 3D offering with all the 3D benefits of faster installation, Cat 5e, 6 and 7 compliance and improved aesthetics, but in a smaller footprint and ideal for confined locations.

The new concept uses the full trunking depth with a sliding open box (frame) principle to ease power and data connections.

Contact your local branch for more details.



# Prestige 2com

Prestige 2com trunking is designed to meet the needs of current and future data cabling.

Prestige 2com is Cat 5e, 6 and 7 compliant and provides maximum capacity for data cabling.



Contact your local branch for more details.

#### Pinnacle

When it comes to providing direct bench top access to low voltage electrical, communications and data services, MK Pinnacle is the flexible and versatile solution.

Styled to the same high standards as the Logic Plus™ range, it features a high quality finish, a curved design and twin segregated compartments. These features mean MK Pinnacle is the bench top solution for laboritories, schools and workshops.

Contact your local branch for more details.



# uPVC Trunking Systems



#### Marco Elite Range

The Marco Elite range is a striking series of perimeter trunking systems, designed to house high capacity power and data cabling. All trunking systems in the Elite range are CAT5, CAT6 and CAT6A compliant, and are able to house a number of cable configurations.

- CAT6 Compliant as standard.
- Able to comply with DDA & Part M.
- Available with anti-microbial protection.
- Multiple profiles & sizes.
- · Wide range of fittings and accessories.
- Available as pre-assembled units for projects with repeating specifications.







External Angle

Internal Angle



Socket Box 1-Gang





100	-
-	- 1





Part No.	Elite Profile
ME3E	Elite 3
MEC3E	Elite Compact
MT60E	Elite 60

MEC3I Elite Compact MT60I Elite 60

MEC3C Elite Compact MT60C Flite 60

Elite Profile

MTSB1 MTSB1-4 35mm 4 lug MTSB1-25 25mm

Flat Tee



Part No.	Elite Profile
ME3T	Elite 3
MEC3T	Elite Compact
MTAOT	Flite 60

Flat Angle



Part No.	Elite Profile
ME3F	Elite 3
MEC3F	Elite Compact
MT60F	Elite 60

Joint Cover



Part No.	Elite Profile
ME3J	Elite 3
MEC3J	Elite Compact
MT60J	Elite 60

Socket Box 2-Gang



Part No.	Description
MTSB2	35mm
MTSB2-25	25mm
MTSB2-50	50mm

### Mini & Maxi Trunking

Marco's range of Mini and Maxi trunking products are available in multiple sizes, ideal for carrying power and data cabling in domestic and commercial environments. Each range is supported by a wide range of accessories and fittings. Marco's mini trunking is also available with self adhesive backing.

Part No.	Mini Profile
MM1	16 x 16mm Mini Trunking
MMS1	16 x 16mm Self Adhesive
MM2	25 x 16mm Mini Trunking
MMS2	25 x 16mm Self Adhesive
ММЗ	38 x 16mm Mini Trunking
MMS3	38 x 16mm Self Adhesive
MM4	38 x 25mm Mini Trunking
MMS4	38 x 25mm Self Adhesive

Part No.	Maxi Profile
MMT50	50 x 50mm Maxi Trunking
MMT75	75 x 75mm Maxi Trunking
MMT100	100 x 100mm Maxi Trunking

Maxi trunking is supported by a wide range of moulded and fabricated accessories. For more information on the range, contact us today.



# Steel Wire Cable Tray



#### Steel Wire Cable Tray


Marco is the UK's largest manufacturer of steel wire cable tray. Available in three standard depths each tray is lightweight and strong, able to carry a number of high capacity cabling configurations. Marco's trays are available in a number of finishes including Electro Zinc, Hot Dip Galvanised, Pre-Galvanised and Powder Coated. The tray is supported by a wide range of fittings and accessories designed to make installation as quick and easy as possible.

#### Steel Wire Cable Tray



Part No.	Description
MC3050	30 x 50mm x 3m
MC30100	30 x 100mm x 3m
MC30150	30 x 150mm x 3m
MC30200	30 x 200mm x 3m
MC30300	30 x 300mm x 3m
MC30400	30 x 400mm x 3m
MC30450	30 x 450mm x 3m
MC30500	30 x 500mm x 3m

#### Steel Wire Cable Tray



Part No.	Description
MC5550	55 x 50mm x 3m
MC55100	55 x 100mm x 3m
MC55150	55 x 150mm x 3m
MC55200	55 x 200mm x 3m
MC55300	55 x 300mm x 3m
MC55400	55 x 400mm x 3m
MC55450	55 x 450mm x 3m
MC55500	55 x 500mm x 3m

#### Steel Wire Cable Tray



Part No.	Description
MC106100	106 x 100mm x 3m
MC106150	106 x 150mm x 3m
MC106200	106 x 200mm x 3m
MC106300	106 x 300mm x 3m
MC106400	106 x 400mm x 3m
MC106450	106 x 450mm x 3m
MC106500	106 x 500mm x 3m
MC106600	106 x 600mm x 3m







Part No.	Description
MCFUSC	Fast-Fix Universal Strut
	Clip



Part No.	Description
MCQC	Quick Coupler



Part No.	Description
MCFJC	Quik-Clik Coupler

# Cavity Floor Boxes

Marco's range of cavity floor boxes have been designed as a power and data outlet for raised floor applications. Boxes are available in three depths and in 3 or 4 compartment variants. A wide range of accessory



Part No.	Description
MCFB370	3 Compartment 70mm Deep
MCFB3100	3 Compartment 100mm Deep
MCFB3130	3 Compartment 130mm Deep
MCFB470	4 Compartment 70mm Deep
MCFB4100	4 Compartment 100mm Deep
MCFB4130	4 Compartment 130mm Deep



Switched - Dual Earth
Switched - Duai Laith
Switched - Duai Laitii

Part No.	Description
MP3-2X1GF	2 x 1 Gang Accessory Plate



Part No.	Description	
MP3-6D	6 x LJ6C Accessory Plate	

#### Power Poles & Post

Marco's 3.6m power pole, and 650mm power post are both available in a satin anodised aluminium and white powder coated finishes. The systems benefit from a strong aluminium profile, designed to retain rigidity in all environments.





**■RACEWAY. YOUR WAY.**"

# Metal Framing

# **UNISTRUT®**

# Original Unistrut Metal Framing

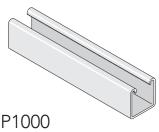
Unistrut channels and fittings offer total flexibility in design and construction of assemblies for framing applications. Unistrut products are available in a range of materials and finishes. These finishes offer differing degrees of corrosion protection for use in a variety of environments. Where required, factory decorative finishes, <i.e., powder coating>, are available to order.

#### Finishes Available

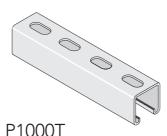
- Pre-Galvanised PG
- Stainless Steel SS
- Hot-Dip Galvanised HDG
- Zinc Plated **ZP**
- Plain Oil PO
- Double Hot-Dip Galvanised DH
- Powder Coated PC

# P1/P3 Metal Framing

#### **Unistrut Channel**



250 - 3000mm Lengths



250 - 3000mm Lengths



250 - 3000mm Lengths



P1001T

250 - 3000mm Lengths

#### Unistrut Modular Construction

Unistrut's framing systems are available as complete prefabricated bespoke modular units which include trapeze hangers, H-frames and 2D and 3D modules. Each Prefabricated unit is supplied complete and ready to install. For more information contact the Unistrut team.

#### Unistrut Cable Trunking

Steel trunking system, rigid and strong. A strong and rigid steel trunking system supplied in 3 metre lengths with a connector, lid and fixings. The innovative locator system allows for secure locking of the lid to the unit.

### RU Cable Trunking



Also available as Lighting Trunking

Part No.	Size (mm)
RU22	50 x 50
RU32	75 x 50
RU33	75 x 75
RU42	100 x 50
RU43	100 x 75
RU44	100 x 100
RU62	150 x 50
RU63	150 x 75
RU64	150 x 100
RU66	150 x 150
RU92	225 x 50
RU93	225 x 75
RU94	225 x 100
RU96	225 x 150
RU99	225 x 225
RU123	300 x 75
RU124	300 x 100
RU126	300 x 150
RU1212	300 x 150

# Rooftop Support Modules

Unistrut's rooftop systems are quick to install solutions for carrying a series of rooftop services, including mechanical & electrical containment and air handling units



- Available as base and extension units.
- Height adjustable from 300 to 405mm.
- Designed to support all types of rooftop services.
- Comes in kit form for easy shipping and storage.
- Easy to follow assembly instructions.



#### Available as HD Beams

HD Beams allow load to be distributed evenly by being placed accurately, such as over existing obstacles. Each unit has adjustable height and comes complete with beam clamps.

■RACEWAY, YOUR WAY."

# Cable Tray & Ladder

# **UNISTRUT®**

#### Unistrut Cable Tray

The complete range of Unistrut cable Tray for use in Light, Medium and Heavy duty applications. Available in a variety of sizes the Unistrut system provides the ultimate in flexibility, quality and speed in cable management. Ideal for all you cable applications from low power control & signalling to mains power supply cabling. With a complete range of fixings and accessories including bends and risers.

#### Light Duty Cable Tray



Medium Duty Cable Tray
TUML



Part No.	Size
TULL050/10PG	50mm x 3m
TULL075/10PG	75mm x 3m
TULL100/10PG	100mm x 3m
TULL150/10PG	150mm x 3m
TULL225/10PG	225mm x 3m
TULL300/15PG	300mm x 3m
TULL450/15PG	450mm x 3m
TULL600/20PG	600mm x 3m
TULL750/20PG	750mm x 3m
TULL900/20PG	900mm x 3m

Part No.	Size
TUMLT050/10PG	50mm x 3m
TUMLT075/10PG	75mm x 3m
TUMLT100/10PG	100mm x 3m
TUMLT150/10PG	150mm x 3m
TUMLT225/10PG	225mm x 3m
TUMLT300/15PG	300mm x 3m
TUMLT450/15PG	450mm x 3m
TUMLT600/20PG	600mm x 3m
TUMLT750/20PG	750mm x 3m
TUMLT900/20PG	900mm x 3m

Part No.	Size
TUHLT050/10PG	50mm x 3m
TUHLT075/10PG	75mm x 3m
TUHLT100/10PG	100mm x 3m
TUHLT150/10PG	150mm x 3m
TUHLT225/10PG	225mm x 3m
TUHLT300/15PG	300mm x 3m
TUHLT450/15PG	450mm x 3m
TUHLT600/20PG	600mm x 3m
TUHLT750/20PG	750mm x 3m
TUHLT900/20PG	900mm x 3m

#### Unistrut Cable Ladder

Unistruts Cable ladder systems are renowned around the world for quality and engineering excellence. Wherever severe corrosion conditions are present, or a long maintenance free life is required, Unistruts welded steel cable ladder systems is the obvious choice. Unistrut manufactures a complete range of cable ladder systems for a wide range of load and span combinations to suit the requirements of almost any installation.







Part No.	Size (W)
U10L3100H	100
U10L3150H	150
U10L3200H	200
U10L3300H	300
U10L3400H	400
U10L3450H	450
U10L3500H	500
U10L3600H	600
U10L3700H	700
U10L3750H	750
U10L3800H	800
U10L3900H	900
U10L31000H	1000

Part No.	Size (W)
U12L3100H	100
U12L3150H	150
U12L3200H	200
U12L3300H	300
U12L3400H	400
U12L3450H	450
U12L3500H	500
U12L3600H	600
U12L3700H	700
U12L3750H	750
U12L3800H	800
U12L3900H	900
U12L31000H	1000
U12L31200H	1200

Part No.	Size (W)
U15L3100H	100
U15L3150H	150
U15L3200H	200
U15L3300H	300
U15L3400H	400
U15L3450H	450
U15L3500H	500
U15L3600H	600
U15L3700H	700
U15L3750H	750
U15L3800H	800
U15L3900H	900
U15L31000H	1000

**ERACEWAY. YOUR WAY.** 

# Wire Basket & Accessories

# pemsa

### Wire Basket Tray

Welded rod metal tray, with safety edge, for the carrying of electrical and telecommunications wiring.

Patented safety edge. Avoids damage to cables and injury to the installer. It is lightweight providing maximum ventilation and cleanliness for the cables. Provides high strength and flexibility.

# Rejiband 35 Bycro Wire Basket Tray

Also available in Silver Electrozinc, Hot Dipped Galvanised and Stainless Steel 304 and 316L finishes.



Part No.	Width (mm)	Depth (mm)	Length (mtrs)	Ø Rod (mm)
60221100	100	35	3	4.0
60221150	150	35	3	4.5
60221200	200	35	3	4.5
60221300	300	35	3	4.5
60221400	400	35	3	4.5

# Rejiband 60 Bycro Wire Basket Tray

Also available in Silver Electrozinc, Hot Dipped Galvanised and Stainless Steel 304 and 316L finishes.



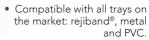
Part No.	Width (mm)	Depth (mm)	Length (mtrs)	Ø Rod (mm)
60222060	60	60	3	4.0
60222100	100	60	3	4.0
60222150	150	60	3	4.5
60222200	200	60	3	4.5
60222300	300	60	3	5.0
60222400	400	60	3	5.0
60222450	450	60	3	5.0
60222500	500	60	3	5.0
60222600	600	60	3	5.0

#### Available finishes:

BYCRO Electrolytic Bichromate BS-EN 12329 E.B. Electrolytic Bichromate BS-EN 12329 P.G. Pre-Galvanised BS-EN 10327 H.D.G. Hot Dipped Galvanised BS-EN-ISO 1461 S.S. Passivated Stainless Steel AISI 304 or AISI 316 E.G. Electrogalvanised BS-EN 12329, available on request

#### Omega Bracket

Part No.	A mm
62021104	100
62021154	150
62021204	200
62021304	300
62021404	400



· New strengthened profile, 20% increase in mechanical performance.

### Light Duty Wall Support



Suitable for 35 & 60 flange 100mm & 150mm wide.

Part No.	Finish
62026021	BYCRO
62036021	H.D.G.

# Light Duty Ceiling Support



Suitable for rejiband® 35 and 60 flange. 60, 100 and 150 wide.

Part No.	Finish
62026020	BYCRO
62036020	H.D.G.

#### Fast Click Joint



- 80% savings in installation time.
- No bolts or special tools required.
- Electrical continuity guaranteed.

Part No.	Finish
64020035	BYCRO
64030035	H.D.G.

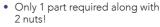
#### Fast Click Base Joint



- Quick fitting
- No bolts or special tools required.
- Electrical continuity guaranteed.
- Must be used in conjunction with Fast Click Joint.

Part No.	Finish
64020036	BYCRO
64030036	H.D.G.

# Click Central Suspension



Suitable for quick installation.

Part No.	Finish
67020143	BYCRO
67020043	H.D.G.

H.D.G. & S.S. 316 finishes available.

### Side Support 60

 For fixing rejiband® 60x60 to the wall or suspending on a rod.

Part No.	Finish	
62021060	E.B.	
62031060	H.D.G.	
62061060	S.S. 316	

### Reinforced Joint Clamp

- Captive bolt.
- Simplifies assembly.
- 20% improvement in mechanical performance.

Part No.	Finish
64020061	E.B.
64030061	H.D.G.
64060061	S.S. 316

#### Click Connector



- No bolts.
- No special tools just bend tabs.
- Electrical continuity guaranteed.

Part No.	Finish
64020030	E.B.
64030030	H.D.G.

# Skirting & Trunking

# Schneider Electric

### Skirting & Dado Trunking

#### Ultimate 60

Ultimate 60 is a 3 compartment trunking system with a stylish profile. Ultimate 60 has been designed for use in power and high density CAT5e, CAT6, shielded and 10Gig structured cabling solutions. With adjustable bends and a multiconfigurable tee, Ultimate 60 has a sleek and contemporary style.

#### Trunking Assembly



Part No.	Size mm
CA3W	150mm x 60mm x 3m





Part No.	Description
CAI3W	Internal Angle





Part No.	Description
CAS3W	End Cans

### Flat Tee



Part No.	Size mm
CAT3W	Flat Tee



Part No.	Description
SS60	Screening Divider
SSX60	Ext. Angle Screening Divider
SSI60	Int. Angle Screening Divider

### External Angle



Part No.	Description	
CAX3W	External Angle	

Joint Cover



Part No.	Description
CAJ3W	Joint Cover

Flat Angle



Part No.	Description
CAF3W	Flat Angle

#### Prima to Delta Converter



Part No.	Description
CAC3W	Prima to Delta
	Converter

Earth Tags



Part No.	Description
SET1	Earth Tags

#### Cableline 40


With 3 functional profiles available Cableline 40 trunking offers a quality compact perimeter solution. A reduced projection of 40mm provides a less invasive cable management solution for installations which do not demand large cable capacity.

- Slim 40mm profile depth ensures minimum obstruction into working environments.
- · EScrew on corner fittings for added security.
- Pre-drilled base.
- Made from White uPVC.

#### Trunking Assembly







Cableline 40 Cableline 40 - CL3W - CS3W

• 145 x 40mm

• 145 x 40mm

Cableline 40

- CP3W
- 145 x 40mm

External Angle

Part No. CLX3

CSX3

СРХ3



Angl	$\in$

Internal

	7
Part No.	Cableline 40 Profile
CLI3	CL3W
CSI3	CS3W
CPI3	CP3W

Flat Angle



CL3W

CS3W

CP3W

CPI3		CP3W	
Flat Tee			
	-	-   -	

Part No.	Cableline 40 Profile
CLF3	CL3W
CSF3C	CS3W
CSF3R	CS3W
CPF3	CP3W

Joint Cover



Part No.	Cableline 40 Profile
CLJ3	CL3W
CSJ3	CS3W
CPJ3	CP3W
CPF3	CP3W

Part No.	Cableline 40 Profile
CLT3	CL3W
CST3	CS3W
СРТ3	CP3W

**End Caps** 



Part No.	Cableline 40 Profile	
CLS3	CL3W	
CSS3L	CS3W LH	
CSS3R	CS3W RH	
CPS3	CP3W	

# Power Distribution



#### Power Poles & Posts

Power Poles and Posts providing electrical and communications services to island workstations in offices.

Power Poles and Posts are a highly cost effective answer to the problem of providing electrical and communications services to island workstations in offices, showrooms and other open-plan spaces.

Available in PVC or aluminium profiles, our power poles and posts comprise two compartments which can be sub-divided, along with accessories including clip in boxes for mounting at any height.

All Power Pole and Posts are supplied as complete ready-to-fit packages with everything necessary for a neat installation.

- Ease of installation reduces installation time and can be a cost effective solution.
- Easily relocated to facilitate changes in demand or relocations.
- Choice of designs to match installation requirements.
- Sylish profiles and materials allowing installation requirements to be matched.
- Clip in accessoriy mounting boxes can be installed at any height and can be retro-fitted.

#### **Power Poles**









Part No.	Finish	Length
PP18W	Aluminium Spine frame with PVC Body and Lid	3.6m
PP28W	Aluminium Section with PVC Body and Lid	3.6m
PP38W	Aluminium profile with PVC Lid	3.6m

#### **Power Posts**





PS1865W PS2865W

Part No.	Height	Finish
PS1865W	0.65m	Aluminium Spine Frame with PVC Body and Lid
PS2865W	0.65m	Aluminium Section with PVC Body and Lid

#### Floor Boxes

PP18W

Supplying power and data via a raised floor solution offers many advantages for the modern office.

PP28W

#### Three-Compartment Floor Outlet Boxes for 87mm Mounting Plates

The three-compartment plastic trimmed floor box has a maximum outlet capacity of 3 x 2 gang accessories. The 70mm deep box comes with a steel cover over the empty space next to the 3rd compartment, whereas the 100mm and 130mm deep versions have a plastic cover. The space underneath the cover gives extra cable space / enhanced bending radius to the 3rd compartment.

Part No.	Finish	Depth (mm)	Width (mm)	Length (mm)
INS53070	Grey	170	222	348
INS53100	Grey	100	222	348
INS53130	Grey	130	222	348

Also available in brushed stainless steel.

#### Mounting Plates for 3-Compartment Floor Boxes

Part No.	Reference	Description
INS55301	Q301	Twin 13A SS0 BS1363 (Complete) (Dual Earth as Standard)
INS55312	Q312	3 x Single 13A S0 BS1363 (Complete)
INS55314	Q314	To Accept Moulded Twin Gang Accessory
INS55321	Q321	To Accept 2 Standard 86mm x 86mm UK Wall Plates (Data Only for CAT5e and CAT6)
INS55322	Q322	To Accept 6 x LJ6C / RJ45 (for CAT5e and CAT6)
INS55325	Q326	Blank Plate
INS55326	Q325	To Accept 8 x LJ6C / RJ45 (for CAT5e and CAT6)







# Steel Trunking



OBO Bettermann Group

### Standard Trunking

A whole range of cable trunking and accessories that generally complies with BS EN 50085-2-1:2006

Manufactured from hot dipped galvanised sheet steel/coil to BS EN 10346:2015 (i.e. pre-galvanised).

Trunking is supplied in 3mtr lengths as standard. Alternative sizes, multi compartment and Powder Coated Finishes are also available upon

Trench Cable Trunking range can easily be made compliant to IP4X by using our standard "off the shelf" IP4X Lid Fix Bar & IP4X Outer "U" Piece simply add one per joint to ensure the installation is compliant.

90° Top Cover

Bend



Part No.	Width mm	Depth mm
ST22	50	50
ST33	75	75
ST42	100	50
ST44	100	100
ST66	150	150

90° Internal Cover

Bend

Top Cover Tee



Part No.	Width mm To Suit	Depth mm To Suit
SA22TTC	50	50
SA33TTC	75	75
SA42TTC	100	50
SA44TTC	100	100
SA66TTC	150	150

45° Top Cover Bend



Part No.	Width mm To Suit	Depth mm To Suit
SA2245T	50	50
SA3345T	75	75
SA4245T	100	50
SA4445T	100	100
SA6645T	150	150

90° External Cover

Bend



Stop End



	4		
Part No.	Width mm To Suit	Depth mm To Suit	
SA22SE	50	50	
SA33SE	75	75	
SA42SE	100	50	
SA44SE	100	100	

Part No. Width mm Depth mm To Suit To Suit 50 **SA2290T** 50 **SA3390T** 75 75 **SA4290T** 100 50 **SA4490T** 100 100 SA6690T

Part No.	Width mm To Suit	Depth mm To Suit
SA2290I	50	50
SA3390I	75	75
SA4290I	100	50
SA4490I	100	100
SA6690I	150	150

NO.	To Suit	To Suit	Гс
2901	50	50	SA
3901	75	75	SA
2901	100	50	SA
490I	100	100	SA
690I	150	150	SA

To Suit To Suit 12290E 50 **A3390E** 75 75 4290E 100 50 4490E 100 100 46690E 150







150

IP4X the Simple Solution - Even for Retrofit

IP4X Lid Fix Bar



IP4X Outer l Piece

Width mm Depth mm

# Steel Lighting Trunking

# Lighting Trunking

A whole range of lighting trunking and accessories that generally complies with BS EN 50085-2-1:2006. Manufactured from hot dipped galvanised sheet steel/coil to BS EN 10346:2015

(i.e. pre-galvanised).



Part No.	Width mm	Depth mm	Length Mtr
LT1-OG-3M	50	50	3
LT1-OG-3.66M	50	50	3.66
LT1-OG-5M	50	50	5
LT1-OG-6M	50	50	6


90° Flat Bend



Part No.	Width mm to Suit	Depth mm to Suit
LA90T	50	50

Flat Tee

SA66SE



Part No.		Depth mm to Suit
LAFT	50	50

#### Long Coupler



Part No.	Width mm to Suit	Depth mm to Suit
LALC	50	50
LALC	50	50

### Lighting Trunking Cover



Part No.	Length Mtr	Finish
LTGC	2	Galvanised
LTPC	2	White Plastic

#### Lighting Fitting Suspension Unit



Part No.	Width mm to Suit
LAFS	50

Stirrup Hanger



Part No.	Width mm to Suit	Fixing Hole mm
LATH/10	50	10
LATH/20	50	20

# Cable Tray



OBO Bettermann Group

#### Steel Cable Tray

### Light Duty Cable Tray Lengths

Manufactured from hot dipped galvanised steel sheet/coil to BS EN 10346:2015 (i.e. pre-galvanised) and generally conforms to BS EN 61537-2007. Also available in Hot Dipped Galvanised and Powder Coated Finish. All lengths supplied in 3 Metres. Wider Sizes and a wider range of accessories are also available. Please refer to www.trenchltd.com for



more details				
Part No.	Width mm	Depth mm		
LDT050TR	50	12		
LDT075TR	75	12		
LDT100TR	100	12		
LDT150TR	150	12		
LDT225TR	225	12		
LDT300TR	300	19		
LDT450TR	450	19		
LDT600TR	600	19		

# Medium Duty Cable Tray Lengths

Manufactured from hot dipped galvanised steel sheet/coil to BS EN 10346:2015 (i.e. pre-galvanised) and generally conforms to BS EN 61537-2007. Also available in Hot Dipped Galvanised and Powder Coated Finish. All lengths supplied in 3 Metres. Wider Sizes and a wider range of accessories are also available. Please refer to www.trenchltd.com for more details

100

150

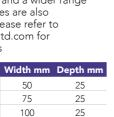
Part No. MDT050TR MDT075TR

MDT100TR

MDT150TR

MDT225TR



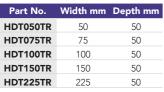


25

Part No.	Width mm	Depth mm
MDT300TR	300	25
MDT450TR	450	25
MDT600TR	600	25
MDT750TR	750	25
MDT900TR	900	25

### Heavy Duty Cable Tray Lengths

Manufactured from hot dipped galvanised steel sheet/coil to BS EN 10346:2015 (i.e. pre-galvanised) and generally conforms to BS EN 61537-2007. Also available in Hot Dipped Galvanised and Powder Coated Finish. All lengths supplied in 3 Metres. Wider Sizes and a wider range of accessories are also available. Please refer to www.trenchltd.com.for more details





Part No.	Width mm	Depth mm
HDT300TR	300	50
HDT450TR	450	50
HDT600TR	600	50
HDT750TR	750	50
HDT900TR	900	50

#### Flat 90° Bends



#### Medium Duty

	,		
Part No.	Width mm To Suit	Depth mm To Suit	
MDT050FB	50	25	
MDT075FB	75	25	
MDT100FB	100	25	
MDT150FB	150	25	
MDT225FB	225	25	
MDT300FB	300	25	
MDT450FB	450	25	
MDT600FB	600	25	

#### Heavy Duty

)	)	
Part No.	Width mm To Suit	Depth mm To Suit
HDT050FB	50	50
HDT075FB	75	50
HDT100FB	100	50
HDT150FB	150	50
HDT225FB	225	50
HDT300FB	300	50
HDT450FB	450	50
HDT600FB	600	50

#### Flat Tee



#### Medium Duty

Part No.	Width mm To Suit	Depth mm To Suit
MDT050FT	50	25
MDT075FT	75	25
MDT100FT	100	25
MDT150FT	150	25
MDT225FT	225	25
MDT300FT	300	25
MDT450FT	450	25
MDT600FT	600	25

#### Heavy Duty

Part No.	Width mm To Suit	Depth mm To Suit
HDT050FT	50	50
HDT075FT	75	50
HDT100FT	100	50
HDT150FT	150	50
HDT225FT	225	50
HDT300FT	300	50
HDT450FT	450	50
HDT600FT	600	50

#### Wrap Over Coupler Overhead



Part No.	Description	Depth mm to Suit
MDTSC	Medium Duty	25
HDTSC	Heavy Duty	50


# Hook Hanger



Part No.	Width mm To Suit
T050HH	50
T075HH	75
T100HH	100
T150HH	150
T225HH	225
T300HH	300

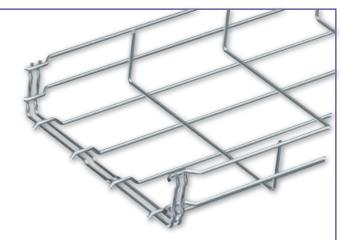
# OBO Magic Basket Tray





#### **Basket Tray**

- Labour Saving Benefits as each length has an Integral Connector simply offer one length to the other and "click" together.
- Electrogalvanized Finish.
- Also available in Stainless Steel, Hot Dipped Galvanised and Powder Coated.
- Tested to E30 & E90 in case of fire.



#### 35mm Deep Basket Tray

· Basket tray fitted with integral connector 35mm deép.

Part No.	Width	Wire Diameter	Length
	mm	mm	mm
6000060	50	3.9	3000
6000062	100	3.9	3000
6000063	150	3.9	3000
6000064	200	3.9	3000
6000066	300	4.8	3000

### 55mm Deep Basket Tray

• Basket tray fitted with integral connector 55mm deép.

Part No.	Width mm	Wire Diameter mm	Length mm
6001441	50	3.9	3000
6001442	100	3.9	3000
6001444	150	3.9	3000
6001446	200	3.9	3000
6001448	300	4.8	3000
6001450	400	4.8	3000
6001451	450	4.8	3000
6001452	500	4.8	3000
6001454	600	4.8	3000

#### 105mm Deep Basket Tray

• Basket tray fitted with integral connector 105mm deep.

Part No.	Width mm	Wire Diameter mm	Length mm
6002402	100	3.9	3000
6002404	150	3.9	3000
6002406	200	4.8	3000
6002408	300	4.8	3000
6002410	400	4.8	3000
6002413	450	4.8	3000
6002415	500	4.8	3000
6002417	600	4.8	3000

#### Accessories

#### Joint Connector



• Including FRS M6 x 20 bolt with nut-andwasher assembly.

Part No.	Description
6016596	Joint Connector

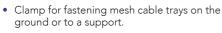
# Basket to Channel Clip



• Stainless steel, grade 301.

Part No.	Description
6016665	For Screwless Connection onto Channel

#### Clamping Piece



Part No.	Description	Hole Diameter
6015263	Clamping Piece	7mm
6015276	Clamping Piece	11mm

#### Corner Connector



Corner Connector.

Part No.	Description
6016715	Corner Connector for Onsite
	Fabrication of Accessories

### Central Suspension Hanger



Clamp for fastening mesh cable trays on the ground or channel.

Part No.	Description	Hole Diameter
6015220	Suspension Hanger	7mm
6015239	Suspension Hanger	9mm
6015247	Suspension Hanger	11mm

# OBO Bettermann Fire Proof Cable & Pipe Holder









- Metal Cable and Pipe Holder for Wall and Ceiling Mounting. Fast Fix Lock can be opened without tools.
- Tested to E30 and E90 in case of fire to meet the latest wiring regulations.
- Also available in Stainless Steel.

Part No.	Туре	Internal Dimensions	Pack Pcs	
GRIP "M"	15			
2207028	2031 M 15 FS	33x60mm	50	
GRIP "M"	30			
2207036	2031 M 30 FS	47x85mm	25	
GRIP "M" 70				
2207060	2031 M 70 FS	90x112mm	10	
Key: FS Stri	p Galvanised			

# Steel Trunking



# Lighting Trunking

Full range of accessories available.

Standard Trunking



A complete range of trunking and fittings manufactured to standards as described in BS EN 50085-1:2005 and manufactured throughout in best quality hot dipped galvanised sheet steel BS EN 10346:2009 giving maximum protection from corrosion.

Part No.	Size mm	Length m
TK22	50 x 50	3
TK33	75 x 75	3
TK42	100 x 50	3
TK44	100 x 100	3
TK66	150 x 150	3

#### 90° Outside Lid Bend Top Lid Tee



Part No.	W mm	H mm	X mm
GOB22	50	50	86
GOB33	75	75	115
GOB42	100	50	137
GOB44	100	100	137
GOB66	150	150	190



Part No.	W mm	H mm	X mm
GTT22	50	50	86
GTT33	75	75	115
GTT42	100	50	137
GTT44	100	100	137
GTT66	150	150	190

90° Top Lid Bend



Part No.	W mm	H mm	X mm
GTB22	50	50	86
GTB33	75	75	115
GTB42	100	50	137
GTB44	100	100	137
GTB66	150	150	190

#### 90° Inside Lid Bend Intersection Box



Part No.	W mm	H mm	X mm
GIB22	50	50	86
GIB33	75	75	115
GIB42	100	50	137
GIB44	100	100	137
GIB66	150	150	190



Part No.	W mm	H mm	X mm
ITB22	50	50	86
ITB33	75	75	115
ITB42	100	50	137
ITB44	100	100	137
ITB66	150	150	190

Blank End



Part No.	Dimensions mm	
BE22	50 x 50	
BE33	75 x 75	
BE42	100 x 50	
BE44	100 x 100	
BE66	150 x 150	

# Steel Lighting Trunking


Full range of accessories available.



Unitrunk Lighting Trunking is manufactured from galvanised sheet steel to BS EN 10346:2009, giving maximum protection from corrosion and excellent earth continuity.

Part No.	Size mm	Length m
LT223	50 x 50	3
LT223.5	50 x 50	3.5
LT224.5	50 x 50	4.5
LT226	50 x 50	6

### Fitting Suspension



With brass brush and steel lock nuts.

Part No.	X mm	Y mm
FSL22	62	55



Part No.	Size mm	Length m
GCL2	50 x 50	2

#### Long Coupling



Part No.	Dimensions mm	
LCL22	50 x 50	

LIZZS	30 X 30	3	
LT223.5	50 x 50	3.5	
LT224.5	50 x 50	4.5	
LT226	50 x 50	6	
Hanger ×			

Bracket

Other sizes available on reauest.



Part No.	W mm	H mm	X mm
HBL22	55	85	10

### White Plastic Snap-In Lid



Part No.	W mm	Length m
WPL22	50	3

#### Blank End



Part No.	Dimensions mm
BE22	50 x 50


# Cable Tray & Ladders





All light duty tray lengths up to and including KLLD225T come complete with swaged end for ease of coupling and to eliminate the need for couplers). KLLD300T and above require the use of couplers. A range of gauges are available on request. Pre-galvanised to BS EN 10346:2009.

Part No.	Size mm	Length m
KLLD50T	50	3
KLLD75T	75	3
KLLD100T	100	3
KLLD150T	150	3
KLLD225T	225	3
KLLD300T	300	3
KLLD450T	450	3
KLLD600T	600	3
LD750T	750	3
LD900T	900	3



# Medium Duty Cable Tray UNIKLIP

Pre-galvanised mild steel to BS EN 10346:2009 or galvanised in accordance with BS EN ISO1461 and conforms to BS 61537:2007.

Part No.	Size mm	Length m
KLMR50T	50	3
KLMR75T	75	3
KLMR100T	100	3
KLMR150T	150	3
KLMR225T	225	3
KLMR300T	300	3
KLMR450T	450	3
KLMR600T	600	3
MR750T	750	3
MR900T	900	3



# Heavy Duty Cable Tray

Pre-galvanised mild steel to BS EN 10346:2009 or galvanised in accordance with BS EN ISO1461 and conforms to BS 61537:2007

Part No.	Size mm	Length m
KLHR50T	50	3
KLHR75T	75	3
KLHR100T	100	3
KLHR150T	150	3
KLHR225T	225	3
KLHR300T	300	3
KLHR450T	450	3
KLHR600T	600	3
HRT750	750	3
HRT900	900	3



Full range of accessories available.

# Wire Basket Tray EasyConnect Wire Basket Tray

A strong yet flexible solution is needed to meet the demands of the power, data and systems cabling being installed in modern buildings The patented EasyConnect Cable Basket system provides that solution. Adhering to the RIS (Rapid Installation Systems) philosophy, the integral coupler simply pushes together to form a secure joint, no additional couplers or special tools are required. Manufactured to comply with BS EN 61537, EasyConnect meets all the load test and earth continuity requirements of the standard.

#### Electro Zinc Plated - 30mm Side Height

Part No.	Width mm	Wire Ø mm	Length m
EC30.060EZ	60	3.9	3
EC30.100EZ	100	3.9	3
EC30.150EZ	150	3.9	3
EC30.200EZ	200	3.9	3
EC30.300EZ	300	4.3	3

### Electro Zinc Plated - 60mm Side Height

Part No.	Width mm	Wire Ø mm	Length m
EC60.060EZ	60	3.9	3
EC60.100EZ	100	3.9	3
EC60.150EZ	150	3.9	3
EC60.200EZ	200	3.9	3
EC60.300EZ	300	4.3	3
EC60.400EZ	400	4.8	3
EC60.450EZ	450	4.8	3
EC60.500EZ	500	4.8	3
EC60.600EZ	600	4.8	3

Products are also available in Hot Dipped Galvanised and Stainless Steel.

#### Cable Ladder



The Speedway Cable Ladder System represents a major advance in cable ladder design, providing faster and easier installation, a unique coupler locking system and a comprehensive range of accessories.

Part No.	Side Wall Height mm	Length m
SW4	110	3
SW5	125	3
SW6	150	3

A full range of fittings to suit each ladder system is available and includes integral couplers.

# Steel Conduit & Fixings



#### Steel Conduit Tube



- Authorised for use by London Underground.
- Hot Dip Galvanised internally & externally.
- Complies to Class 4 corrosion resistance.

Part No.	Size	Length	Compliant to
GC20	20mm	3.75mtr	BS EN 61386-1
GC20/3	20mm	3mtr	BS EN 61386-1
GC25	25mm	3.75mtr	BS EN 61386-1
GC25/3	25mm	3mtr	BS EN 61386-1
GC32	32mm	3.75mtr	BS EN 61386-1
GC4	1.5"	3.75mtr	BS 31*
GC5	2"	3.75mtr	BS 31*

\* BS 31 no longer in effect - Metpro product conforms to general requirements now part of BS EN 61386-1

### Easyfit Channel Nut

- Offers up to 30% installation time saving.
- Easy and fast assembly with one hand.
- One size fits all strut depths.
- RoHS compliant.



Part No.	Size
CN6	M6
CN8	M8
CN10	M10
CN12	M12

# Chapter 52® Fire Resistant Range

- Fully compliant to BS 7671.
- Ensure cables are retained in the event of a fire.
- UK tested to BS 8434-2 for 100% confidence.
- designed for use with PVC conduit or trunking.

**Cable Clips** (PVC Trunking)



lo.	For Trunking Size

Part No.	For Trunking Size
FRC25	25 x 16mm
FRC40	32 - 40mm base
FRC50	42 - 50mm base

White Spacer Bar Saddles (PVC Conduit)



Part No.	For Conduit Size
SBS20WH	20mm
SBS25WH	25mm

# Steel Conduit Fittings

• Authorised for use by London Underground

**Terminal Boxes** Galvanised (1 Way)



**Through Boxes** Galvanised (2 Way)

> Part No. MB2G

> > MB9G

Part No. MB4G

MB11G Branch U Boxes



20mm

Part No.	Size
MB1G	20mm
MB8G	25mm

**Angle Boxes** Galvanised (2 Way)



Те	e Boxes
Ga	alvanised
(3	Way)



20mm

Part No.	Size
MB3G	20mm
MB10G	25mm

Intersection	
Boxes	
Galvanised	
(4 Way)	



2	Galvanised (2 Way)
0	

Part No.	Size
MB5G	20mm
MB12G	25mm





lo.	Size
d	
ır	6

Part No.	Size
SBS20G	20mm
SBS25G	25mm
SBS32G	32mm
SBS38G	1.5"

Part No.	Size
MB6G	20mm
MB13G	25mm

**Distance** Saddles Galvanised



Part No.	Size
DS1G	20mm
DS2G	25mm
DS3G	32mm
DS4G	1.5"
DS5G	2"

• Black Enamel finish available on most steel conduit accessories please enquire for full details

Inspection Bend Galvanised

Solid

**Couplers** 



Inspection Elbow Galvanised



Part No.	Size
IB1G	20mm
IB2G	25mm
IB3G	32mm

IE1G
IE2G
IE3G

IE3G
Male Brass
Bushes:
Short
Short

Part No.

20mm

25mm 32mm

Part No.	Size
SC1G	20mm
SC2G	25mm
SC3G	32mm
SC4G	1.5"
SC5G	2"

Part No.	Size
MBBS1	20mm
MBBS2	25mm
MBBS3	32mm
MBBS4	1.5"
MBBS5	2"

# Round Steel Conduit

#### Round Steel Conduit



Size mm	Length Meters	Length Meters	Material
20	3.0	3.75 & 3.0	Galvanised
25	3.0	3.75 & 3.0	Galvanised

2 Way Angle



Size mm	Material
20	Galvanised
25	Galvanised

Through H Box

4 Way Twin

2 Way Branch U Box



Size mm	Material
20	Galvanised
25	Galvanised

Inspection Bend

3 Way Tee Box



Size mm	Material
20	Galvanised
25	Galvanised

Inspection Tee

1 Way Terminal Вох



Size mm	Material
20	Galvanised
25	Galvanised

3 Way Branch Y Box



Size mm	Material
20	Galvanised
25	Galvanised

Distance Saddle

2 Way Terminal Вох



Size mm	Material
20	Galvanised
25	C I . I

4 Way Intersection Box



Size mm	Material
20	Galvanised
25	Galvanised

Spacer Bar Saddle



Size mm	Material
20	Galvanised
25	Galvanised



Size mm	Material
20	Galvanised
25	Galvanised

Dome Plates

Galvanised

Galvanised



Size mm	Material
20	Alloy
25	Alloy

Hook Plate

25



Galvanised

Galvanised

Size mm	Material
-	Alloy

Screwed Male Hooks



Galvanised

Galvanised

Size mm	Material
20	Alloy
25	Alloy

Bonding **Nipples** 



Size mm	Material
20	Alloy
25	Allov

Jack Chain

Size mm	Material
10	Galvanised
(10 mtr box)	

Crampets



Size mm	Material
20	Galvanised
25	Galvanised

TRS Weathertight Glands



Size mm	Material
20	Brass
25	Brass

**Brass Slotted** Plugs



Size mm	Material
20	Brass
25	Brass

Box Lids & Gaskets



Description	Material
Lid	Galvanised
Gasket	Rubber

Tap & Die Set



20/25 Stock Tap & Die Set

# Round Steel Conduit

Galvanising Spray



Galvanising Spray

Cutting Compound



Description	
Temaxol Cutting Compour	М

Yellow 77 Lubricant



Description	
Yellow 77 Lubricant	

Reducers



Size mm	Material
25 - 20	Galvanised
32 - 20	Galvanised
32 - 25	Galvanised

Screwed **Nipples** 



Size mm	Material
25 - 20	Steel
32 - 20	Steel
00 05	0. 1

Female Bushes

Straight Couplers



Size mm	Material
20	Galvanised
25	Galvanised
32	Galvanised
1½"	Galvanised
2"	Galvanised

## Locking Rings



Size mm	Material
20	Steel
25	Steel
32	Steel
1½"	Steel
2"	Steel

#### Hexagonal Locknuts



Size mm	Material
20	Galvanised
25	Galvanised
32	Galvanised
11/2"	Galvanised
2"	Galvanised

Male Bushes



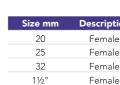
25

32

1½"



Long / Short



Female

Steel Adaptabl	e Boxes

	· · · ·
Part No.	Size (mm)
SAB3315	75 x 75 x 37
SAB332	75 x 75 x 50
SAB333	75 x 75 x 75
SAB4415	100 x 100 x 37
SAB442	100 x 100 x 50
SAB443	100 x 100 x 75
SAB444	100 x 100 x 100
SAB632	150 x 75 x 50
SAB633	150 x 75 x 75
SAB642	150 x 100 x 50
SAB643	150 x 100 x 75
SAB644	150 x 100 x 100
SAB662	150 x 150 x 50
SAB663	150 x 150 x 75
SAB664	150 x 150 x 100
SAB932	225 x 75 x 50
SAB962	225 x 150 x 50
SAB964	225 x 150 x 100
SAB993	225 x 225 x 75
SAB994	225 x 225 x 100
SAB1263	300 x 150 x 75
SAB1294	300 x 225 x 100
SAB12123	300 x 300 x 75
SAB12124	300 x 300 x 100
SAB12126	300 x 300 x 150

- Boxes conform to IEC 60670-1 where applicable.
- Choice of finishes, either black epoxy polyester, pre-coated galvanised steel or hot-dipped galvanised.
- · Boxes are available with either knockouts or plain sides.
- Lids are flanged with drawn corners.





# Flexible Conduit



### Non-Metallic Conduit

Type PA - Standard Weight



- Material: Polyamide (Nylon) 6.
- Colour: Black, Grey.

Part No.	Nominal Conduit Size	NW Conduit Size	Conduit Pitch	Outside Diameter	Inside Diameter	Min. Bend Radius	Reel Length Black	Reel Length Grey
PAFS10	10mm	7.5	Fine	10mm	6.5mm	15mm	50m	50m
PAFS13	13mm	10	Fine	13mm	9.6mm	25mm	50m	50m
PAFS16	16mm	13	Fine	15.8mm	11.8mm	35mm	10/25/50m	50m
PAFS21	21mm	17	Fine	21.2mm	16.5mm	45mm	10/25/50m	50m
PAFS28	28mm	23	Fine	28.5mm	22.6mm	50mm	10/25/50m	50m
PACS28	28mm	23	Coarse	28.5mm	21.7mm	50mm	10/25/50m	50m
PAFS34	34mm	29	Fine	34.5mm	28.8mm	60mm	10/25/50m	50m
PACS34	34mm	29	Coarse	34.5mm	27.7mm	60mm	10/25/50m	50m
PACS42	42mm	36	Coarse	42.5mm	35.2mm	65mm	10/25m	25m
PACS54	54mm	48	Coarse	54.5mm	46.5mm	75mm	10/25m	25m
PACS80	80mm	70	Coarse	79.3mm	67.0mm	160mm	10m	10m
PACS106	106mm	95	Coarse	106.0mm	91.5mm	210mm	10m	10m

To order quote Part No., colour & reel length, e.g. PAFS13/BL/50M

#### Type PA - Heavy Weight



- Material: Polyamide (Nylon) 6
- · Colour: Black, Grey

Part No.	Nominal Conduit Size	54NW Conduit Size	Conduit Pitch	Outside Diameter	Inside Diameter	Min. Bend Radius	Reel Length Black	Reel Length Grey
PAFH13	13mm	10	Fine	13mm	9mm	35mm	50m	50m
PAFH16	16mm	13	Fine	15.8mm	11.3mm	45mm	50m	50m
PACH21	21mm	17	Coarse	21.2mm	14.5mm	60mm	50m	50m
PACH28	28mm	23	Coarse	28.5mm	21.3mm	70mm	50m	50m
PACH34	34mm	29	Coarse	34.5mm	26.8mm	75mm	50m	50m
PACH42	42mm	36	Coarse	42.5mm	34.6mm	90mm	50m	50m
PACH54	54mm	48	Coarse	54.5mm	46.0mm	95mm	50m	50m

To order quote Part No., colour & reel length, e.g. PAFH13/BL/50M

# Type A - Adaptalok



- Straight fitting fixed external male thread.
- For insertion into knockouts using a locknut.
- Locknut supplied with metric thread only.
- Materials: Polyamide (Nylon) 66.
- Colours: Black (BL), Grey (GR).

# Type A - Adaptalok ATS™



- Straight fitting fixed external male thread.
- For insertion into knockouts using a locknut.
- Locknut supplied with metric thread.
- Materials: Polyamide (Nylon) 66 / TPE
- Colours: Black (BL), Grey (GR) )/ Yellow (Y)Elastomer.

Part No.	Nominal Conduit Size	Metric Thread
AL10/M12/A*	10mm	M16
AL13/M16/A*	13mm	M16
AL13/M20/A*	13mm	M20
AL16/M16/A	15mm	M16
AL16/M20/A	16mm	M20
AL21/M20/A	21mm	M20
AL21/M25/A	21mm	M25
AL21/M25/A AL28/M25/A	28mm	M25
AL28/M32/A	28mm	M32
AL28/M32/A AL34/M32/A	34mm	M32
AL34/M32/A AL34/M40/A		M40
AL34/M40/A AL42/M40/A	34mm 42mm	M40
AL42/M50/A	42mm	M50
AL54/M50/A	54mm	M50
AL54/M63/A	54mm	M63

<sup>\*</sup>These parts are not covered by the RU certification

Part No.	Nominal Conduit Size	Metric Thread
AT13/M16/A	13mm	M16
AT16/M16/A	16mm	M16
AT16/M20/A	16mm	M20
AT21/M20/A	21mm	M20
AT21/M25/A	21mm	M25
AT28/M25/A	28mm	M25
AT28/M32/A	28mm	M32
AT34/M32/A	34mm	M32
AT34/M40/A	34mm	M40
AT42/M40/A	42mm	M40
AT42/M50/A	42mm	M50
AT48/M50/A	48mm	M50
AT54/M50/A	54mm	M50
AT54/M63/A	54mm	M63

To order quote Part No., body colour & Elastomer colour, e.g. AT21/M20/A/BLY

# Flexible Conduit



#### Metallic Conduit

# Type S - Adaptasteel



- Inherent low fire hazard steel conduit.
- Material: Galvanised steel general purpose.

Part No.	Nominal Conduit Size	Outside Diameter	Inside Diameter	Min. Bend Radius	Reel Length
<b>S10</b>	10mm	9.1mm	7.0	25	25/50m
<b>S12</b>	12mm	13.0mm	10.3	30	10/25/50m
<b>S16</b>	16mm	16.0mm	13.0	35	10/25/50m
<b>S20</b>	20mm	20.5mm	16.9	45	10/25/50m
<b>S25</b>	25mm	25.0mm	21.4	55	10/25/50m
532	32mm	32.0mm	28.1	60	10/25m
S40	40mm	42.5mm	37.7	80	10/25m
S50	50mm	53.0mm	48.8	90	10/25m
S63	63mm	62.5mm	57.5	115	10m
<b>S75</b>	75mm	77.0mm	70.0	150	10m

To order quote Part No. & reel length, e.g. S12/25M

### Type SP - Adaptasteel



- Liquid resistant general purpose covered steel flexible conduit.
- Material: PVC covered galvanised steel.
- Colour: Black, Grey and Orange.

Part No.	Nominal Conduit Size	Outside Diameter	Inside Diameter	Min. Bend Radius	Reel Length
SP10	10mm	10.0mm	6.8mm	25mm	25/50m
SP12	12mm	14.0mm	10.3mm	30mm	25/50m
SP16	16mm	17.0mm	13.0mm	35mm	10/25/50m
SP20	20mm	21.5mm	16.9mm	45mm	10/25/50m
SP25	25mm	26.0mm	21.4mm	55mm	10/25/50m
SP32	32mm	34.0mm	28.1mm	60mm	10/25m
SP40	40mm	44.5mm	37.7mm	80mm	10/25m
SP50	50mm	55.0mm	48.4mm	90mm	10/25m
SP63	63mm	64.5mm	57.5mm	115mm	10m
SP75	75mm	79.0mm	70.0mm	150mm	10m

To order quote Part No. colour & reel length, e.g. SP12/BL/25M

#### Contractor Packs

#### LFH Convenience Packs • Nylon conduit with Adaptalok

- one-piece, fast fit, push and twist fittings.
- IP66.

Part No.	Description	Fittings/ Locknuts
CP-AF20A	10m Black Type PA LFH Nylon 6, 20mm Ø	10/10
CP-AF25A	10m Black Type PA LFH Nylon 6, 25mm Ø	10/10



# **Budget Convenience Packs**

- Type PP Polypropylene conduit with Adaptalok onepiece, fast fit, push and twist fittings.
- Grey.
- IP54.

Part No.	Description	Fittings/ Locknuts
CP-AF20BS-PP	10m Grey Type PP Polypropylene, 20mm Ø	10/10
CP-AF25BS-PP	10m Grey Type PP Polypropylene, 25mm Ø	10/10
CP-AF20A-APP	Pack of 10 Grey Fittings (Straight), 20mm Ø	10/0
CP-AF25A-APP	Pack of 10 Grey Fittings (Straight), 25mm Ø	10/0



### Liquid Resistant Convenience Pack

- Type SP Adaptasteel PVC covered steel conduit with fixed and swivel fittings.
- PVC covered galvanised steel.
- Black.
- IP54.

Part No.	Description
CP-AF20SP-BS	10m Black Type SP PVC Covered Steel, 20mm Ø 5x Fixed Male Fittings, 5x Swivel Male Fittings, 10x Locknuts



# Fittings & Accessories



### Type A - Adaptasteel SP

- Straight fitting fixed external male thread.
- For insertion into knockouts using a locknut.
- Order locknuts separately.
- Materials: Nickel Plated Brass.





Part No.	Nominal Conduit Size	Metric Thread
SP10/M12/A	10mm	M12
SP12/M16/A	12mm	M16
SP16/M16/A	16mm	M16
SP16/M20/A	16mm	M20
SP20/M20/A	20mm	M20
SP25/M25/A	25mm	M25
SP32/M32/A	32mm	M32
SP40/M40/A	40mm	M40
SP50/M50/A	50mm	M50
SP63/M63/A	63mm	M63
SP75/M75/A	75mm	M75

### Type B - Adaptasteel

- Straight fitting swivel external male thread.
- For insertion into threaded entries & knockouts using a locknut.
- Order locknuts separately.
- Materials: Nickel Plated Brass.





Part No.	Nominal Conduit Size	Metric Thread
S10/M12/B	10mm	M12
S12/M16/B	12mm	M16
S16/M16/B	16mm	M16
S16/M20/B	16mm	M20
S20/M20/B	20mm	M20
S25/M25/B	25mm	M25
S32/M32/B	32mm	M32
S40/M40/B	40mm	M40
S50/M50/B	50mm	M50

### Type A - Adaptasteel S

- Straight fitting fixed external male thread.
- For insertion into knockouts using a locknut.
- Order locknuts separately.
- Materials: Nickel Plated Brass.





Part No.	Nominal Conduit Size	Metric Thread
S10/M12/A	10mm	M12
S12/M16/A	12mm	M16
S16/M16/A	16mm	M16
\$16/M20/A	16mm	M20
S20/M20/A	20mm	M20
S25/M25/A	25mm	M25
S32/M32/A	32mm	M32
S40/M40/A	40mm	M40
S50/M50/A	50mm	M50
S63/M63/A	63mm	M63
\$75/M75/A	75mm	M75

### Type B - Adaptasteel

- Straight fitting swivel external male thread.
- For insertion into threaded entries & knockouts using a locknut.
- Order locknuts separately.
- Materials: Nickel Plated



Part No.	Nominal Conduit Size	US Conduit Size	Metric Thread
SPL16/M16/B	16mm	3/8"	M16
SPL16/M20/B	16mm	3/8"	M20
SPL20/M20/B	20mm	1/2"	M20
SPL25/M25/B	25mm	3/4"	M25
SPL32/M32/B	32mm	1"	M32

#### Accessories

### Type P

- P-clip conduit support.
- Materials: Plated steel or stainless steel construction with PVC insert.

Plated Steel Part No.	Stainless Steel Part No.	Nominal Conduit Size
PCLIP/10	-	10
PCLIP/12	-	12
PCLIP/16	PCLIP/16SS	16
PCLIP/20	PCLIP/20SS	20
PCLIP/25	PCLIP/25SS	25
PCLIP/32	PCLIP/32SS	32
PCLIP/40	-	40
PCLIP/50	-	50
PCLIP/63	-	63
PCLIP/75	-	75







### Type LNB/LNS

- Metallic locknuts.
- Materials: Nickel Plated Brass, galvanised steel.

Nickel Plated Brass Part No.	Galvanised Steel Part No.	Metric Thread
LNB/M12X1	-	M12 x 1.0
LNB/M12	-	M12 x 1.5
LNB/M16	LNS/M16	M16
LNB/M20	LNS/M20	M20
LNB/M25	LNS/M25	M25
LNB/M32	LNS/M32	M32
LNB/M40	-	M40
LNB/M50	-	M50
LNB/M63	-	M63
LNB/M75	-	M75

# Flexible Conduit





#### Contractor Packs

#### Polypropylene - FPP - IP66 Conduit

- 10 metres of polypropylene FPP20 or FPP25.
- Temperature range -20°C to +90°C.
- Self extinguishing
- To specify grey change B to a G eg: FPP-CP20G.



- 10 Flexilok (PP) fittings and locknuts FLK20-M20-PP or FLK25-M25-PP.
- IP66
- One part, fast fit.

Part No.	Description	Thread
FPP-CP20B	Contractor Pack	M20
FPP-CP25B	Contractor Pack	M25

#### Nylon - FPAS - IP66

- 10 metres of standard weight nylon PA6 FPAS21 or FPAS25.
- · Low fire hazard.
- Halogen free.



#### **Fittings**

- Temperature range -40°C to +120°C
- 10 FPA fittings & locknuts FPA21-M20B or FPA25-M25B.
- One part, fast fit offering high tensile strength.

Part No.	Description	Thread
FPAS-CP21B	Contractor Pack	M20
FPAS-CP25B	Contractor Pack	M25

### Non-Metallic Flexible Conduit

#### FPAS - Nylon

Construction: Standard weight, flame retardant nylon (PA6) corrugated flexible conduit. Colour black.

Typical Applications: All types of machinery, public buildings.



Part No.	Size	Reel Length
FPAS20	20mm	50m
FPAS21	21mm	25, 50m
FPAS25	25mm	25, 50m
FPAS28	28mm	25, 50m

#### FCL - Conduit Clip with Integral Lid

Nylon PA66 conduit clip with integral lid for increased security. Incorporates internal ribs to prevent conduit from pulling through.



Part No.	Size
FCL20	20mm
FCL21	21mm
FCL25	25mm
ECI 20	20

#### FPC - Spiral Reinforced PVC

Construction: Smooth bore, helically formed PVC, flexible conduit with spiral upvc rein-forcement & flexible PVC jacket. Colour black.

Typical Applications: Routing of cables within machines



Part No.	Size	Reel Length
FPC20B	20mm	30m
FPC25B	25mm	30m
FPC32B	32mm	10, 30m

#### FLK - IP66

#### Straight External Thread

One piece, slim, fast fit, external threaded fitting suitable for knockouts or threaded entries. (Supplied with locknuts).



Part No.	Size	Metric Thread
FLK20-M20B	20mm	M20
FLK21-M20B	21mm	M20
FLK25-M25B	25mm	M25
FLK28-M25B	28mm	M25

#### FLK90 - IP66

#### 90° Elbow External Thread

One piece, slim, fast fit, external threaded 90° elbow fitting suitable for knockouts. (Supplied with locknuts).



Part No.	Size	Metric Thread
FLK20-M20-90B	20mm	M20
FLK21-M20-90B	21mm	M20
FLK25-M25-90B	25mm	M25
FLK28-M25-90B	28mm	M25

#### MPC - IP66 Straight Nylon Compression Fitting External Thread

2 part compression fitting with internal spigot and all round external teeth to grip conduit. Available in black or grey (RAL 7001).



Part No.	Size	Metric Thread
MPC-20-M20	20mm	M20
MPC-25-M25	25mm	M25
MPC-32-M32	32mm	M32

#### FPA - IP66

#### Straight External Thread

One piece, fast fit, external threaded fitting. Suitable for knockouts or threaded entries. Offers high tensile strength.



Part No.	Size	Metric Thread
FPA20-M20	20mm	M20
FPA21-M20	21mm	M20
FPA25-M25	25mm	M25
FPA28-M25	28mm	M25

#### FPA90 - IP66

#### 90° Elbow External Thread

One piece, fast fit, external threaded 90° elbow fitting. Suitable for knockouts. Offers high tensile strength.



Part No.	Size	Metric Thread
FPA20-M20-90	20mm	M20
FPA21-M20-90	21mm	M20
FPA25-M25-90	25mm	M25
FPA28-M25-90	28mm	M25

### MPC90 - IP66

#### Elbow Nylon Compression Fitting External Thread

2 part compression, 90° elbow fitting with internal spigot and all round external teeth to grip conduit. Available in black or grey (RAL 7001).



Part No.	Size	Metric Thread
MPC-20-M20	20mm	M20
MPC-25-M25	25mm	M25
MPC-32-M32	32mm	M32

#### FPAU - 1P66, 1P67, 1P68, 1P69 Straight External Thread

One piece fast fit, external threaded fitting with integrated conduit seal. Suitable for knockouts or threaded



Part No.	Size	Metric Thread
FPAU21-M20	21mm	M20
FPAU28-M25	28mm	M25

#### FPAU90 -

IP66, IP67, IP68, IP69 90° Elbow External Thread

One piece fast fit, external threaded 90° elbow fitting with integrated conduit seal. Suitable for knockouts.



Part No.	Size	Metric Thread
FPAU21-M20-90	21mm	M20
FPAU28-M25-90	28mm	M25





# Flexible Conduit





#### Metallic Flexible Conduit

#### FSU - IP54 - Coated Steel

Construction: Galvanised steel, helically wound, flexible conduit with pvc coating. Colour black.

Typical Applications: General factory wiring and connections to machines.



Part No.	Size	Reel Length
FSU20B	20mm	10, 25, 50m
FSU25B	25mm	10, 25, 50m
ECI132B	32mm	10. 25m

Other sizes available.

#### M - IP54 - Fixed External Thread Nickel Plated Brass

Two part fitting comprising shell and body with external thread. This fitting can be inserted into a knockout and secured with a locknut.



Part No.	Size	Metric Thread
FSU20-M20-M	20mm	M20
FSU25-M25-M	25mm	M25
FSU32-M32-M	32mm	M32

#### S - IP54 - Swivel External Thread Nickel Plated Brass

Two part fitting comprising shell and body. The external thread swivels about the main body. Can be used with threaded entries, or knockout secured with a locknut.



Part No.	Size	Metric Thread
FSU20-M20-S	20mm	M20
FSU25-M25-S	25mm	M25
FSU32-M32-S	32mm	M32

#### FU - IP40 - Bare Steel

Construction: Galvanised steel, helically wound, flexible conduit. Colour zinc, self colour.

Typical Applications: Underfloor wiring in office blocks.





Part No.	Size	Reel Length
FU20	20mm	10, 25, 50m
FU25	25mm	10, 25, 50m
FU32	32mm	10, 25m

Other sizes available

#### M - IP40 - Fixed External Thread Nickel Plated Brass

Two part fitting comprising shell and body with external thread. This fitting can be inserted into a knockout and secured with a locknut.



Part No.	Size	Metric Thread
FU20-M20-M	20mm	M20
FU25-M25-M	25mm	M25
FU32-M32-M	32mm	M32

#### S - IP40 - Swivel External Thread Nickel Plated Brass

Two part fitting comprising shell and body. The external thread swivels about the main body. Can be used with threaded entries, or knockout secured with a locknut.



Part No.	Size	Metric Thread
FU20-M20-S	20mm	M20
FU25-M25-S	25mm	M25
FU32-M32-S	32mm	M32

# High IP Rating IP66 + IP67 + IP68 (5 bar) + IP69

#### LTP Liquid Tight -Coated Steel

Construction: Galvanised steel, helically wound, flexible conduit with smooth oil resistant and high temperature pvc cover. Colour black.

Typical Applications: Machine tools or outdoor installations where liquid tight is a requirement.



Part No.	Size	Reel Length
LTP20B	20mm	10, 25, 50m
LTP25B	25mm	10, 25, 50m
LTP32B	32mm	10, 25m

#### C - External Thread Nickel Plated Brass

Multipart compression fitting including nylon seal. Can be used for knockout or threaded entries as fitting rotates until tightened.



Part No.	Size	Metric Thread
LTP20-M20-C	20mm	M20
LTP25-M25-C	25mm	M25
LTP32-M32-C	32mm	M32

#### C45 - External Thread Nickel Plated Brass

45° multipart compression fitting including nylon seal. Can be used for knockout.



Part No.	Size	Metric Thread
LTP20-M20-C45	20mm	M20
LTP25-M25-C45	25mm	M25
LTP32-M32-C45	32mm	M32

#### C90 - External Thread Nickel Plated Brass

90° multipart compression fitting including nylon seal. Can be used for knockout.



Part No.	Size	Metric Thread
LTP20-M20-C90	20mm	M20
LTP25-M25-C90	25mm	M25
LTP32-M32-C90	32mm	M32





#### 13A Socket Outlets





Round Edge	Square Edge	Description
821	921	1 Gang Single Pole Switched
822	922	2 Gang Single Pole Switched
822DP	922DP	2 Gang Double Pole Switched
823	923	1 Gang Unswitched
824	924	2 Gang Unswitched
825	925	1 Gang Switched with Power Indicator
826	926	2 Gang Switched with Power Indicator

Flex Outlet Plate



Round Edge	Square Edge	Description
858		25A Outlet Plate Bottom Entry
	954	20A Outlet Plate

### 10AX Plateswitches





Round Edge	Square Edge	Description
811	911	10A 1 Gang 1 Way
812	912	1 Gang 2 Way
813	913	10A 1 Gang Intermediate
814	914	10A 1 Gang 1 Way Bell Push
842	942	2 Gang 2 Way
843	943	3 Gang 2 Way
844	944	4 Gang 2 Way
846	946	6 Gang 2 Way
847		1 Gang 2 Way Architrave Switch
848		2 Gang 2 Way Architrave Switch
849		1 Gang 2 Way Retractive Architrave Switch Labelled "Press"

#### 45A Cooker Control Units



Round Edge	Square Edge	Description
870	970	45A 13A Switched Socket with Power Indicator
871	971	45A DP 13A Switched Socket

### 13 Amp Connection Units





Round Edge	Square Edge	Description
850	950	Switched
852	951	Switched with Power Indicator
	953	3A Unswitched
854	952	13A Unswitched
856		Unswitched with Power Indicator
851		Switched with Flex Outlet Deep
853		Switched With Indicator Flex Outlet Deep
855		Flex Outlet Unswitched Deep
857		1Flex Outlet Unswitched with Indicator Deep

### Data, Telephone & TV Outlets





Round Edge	Square Edge	Description
860	960	1 Gang Co-Ax
861	961	2 Gang Co-Ax
862	962	1 Gang Isolated Co-Ax
863	963	2 Gang Isolated Co-Ax
864	964	1 Gang F-Type Satellite
865	965	2 Gang F-Type Satellite & Co-Ax
866	966	2 Gang Diplex Co-Ax FM/TV
867		3 Gang TV/FM/Sat Triplex Screened
868		Triplex With BT Outlet And Co Ax Return Screened
869		Quadflex 2x Sat with BT Outlet & Co-Ax Returned Screened
Telephor	e Outlets	
8BTM/1	9BTM/1	1 Gang Master Screw Type
8BTM/2	9BTM/2	2 Gang Master Screw Type
8BTS/1	9BTS/1	1 Gang Slave Screw Type
8BTS/2	9BTS/2	2 Gang Slave Screw Type
8BTMI/1	9BTMI/1	1 Gang Master IDC Type
8BTMI/2	9BTMI/2	2 Gang Master IDC Type
8BTSI/1	9BTSI/1	1 Gang Slave IDC Type
8BTSI/2	9BTSI/2	2 Gang Slave IDC Type
Data Ou	tlets	
8RJ11/1	9RJ11/1	RJ11 1 Gang Screw Type
8RJ11/2	9RJ11/2	RJ11 2 Gang Screw Type
8RJ45/1	9RJ45/1	RJ45 1 Gang IDC Type
8RJ45/2	9RJ45/2	RJ45 2 Gang IDC Type

**N.B** Full range available, contact your local branch for more details

#### **DP** Switches





Round Edge	Square Edge	Description
830	930	20A DP Flex Outlet
831	931	20A DP Flex Outlet with Power Indicator
832		20A DP Flex Outlet Deep
832WH	932	20A DP Labeled *Water Heater*
833		20A DP Flex Outlet with Indicator Deep
833WH	933	20A DP with Indicator Labeled *Water Heater*
	934	32A DP with Neon Indicator
872	972	45A DP with Indicator Double Plate
873	973	45A DP Double Plate
874	974	45A DP with Indicator Single Plate
875	975	45A DP Single Plate

#### Metalclad Accessories





Part No.	Description
13 Amp So	cket Outlets
MC521	13A 1 Gang Double Pole Switched Socket
MC522	2 Gang Switched Socket
MC523	13A 1 Gang Unswitched Socket
MC524	13A 2 Gang Unswitched Socket
10 Amp Swi	
MC512	10A 1 Gang 2 Way
MC542	10A 2 Gang 2 Way
MC543	10A 2 Gang 2 Way
MC544	10A 4 Gang 2 Way
MC513	10A Plate Switch Intermediate
MC514	10A Plate Switch Bell Push
MC515	10A Plate Switch Fan Isolator
	sed Connection Unit
MC550F	Fused Connection Unit Switch with
MC550F	Flex Hole And Blank
MC551F	Fused Connection Unit Switch with Indicator Flex Hole And Blank
MC552F	Fused Connection Unit Unswitched with Flex Outlet And Blank
DP Switche	s
MC531	20A DP Switch with Power Indicator
MC558	20A Flex Outlet
MC572	45A DP Switch with Indicator Double Plate
MC574	45A DP Switch with Indicator Single Plate
MC575	45A DP Switch (Single Switch)
	. 5





# **USB Sockets**

### Flatplate Screwless



Part No.	Description
FBN21U2B	Black Nickel 13A 1 Gang Switched Socket + USB - Black
FBN22U3B	Black Nickel 13A 2 Gang Switched Socket + USB - Black
FBN24U44B	Black Nickel 13A 2 Gang Unswitched Socket + USB (4 Port 4.2A) - Black
FBS21U2G	Br Steel 13A 1 Gang Switched Socket + USB - Grey
FBS21U2W	Br Steel 13A 1 Gang Switched Socket + USB - White
FBS22U3G	Br Steel 13A 2 Gang Switched Socket + USB - Grey
FBS22U3W	Br Steel 13A 2 Gang Switched Socket + USB - White
FBS24U44G	Br Steel 13A 2 Gang Unswitched Socket + USB (4 Port 4.2A) - Grey
FPC21U2G	Pol Chrome 13A 1 Gang Switched Socket + USB - Grey
FPC21U2W	Pol Chrome 13A 1 Gang Switched Socket + USB - White
FPC22U3G	Pol Chrome 13A 2 Gang Switched Socket + USB - Grey
FPC22U3W	Pol Chrome 13A 2 Gang Switched Socket + USB - White
FPC24U44W	Pol Chrome 13A 2 Gang Unswitched Socket + USB (4 Port 4.2A) - White

# White - Square Profile



Part No.	Description
921U2	13A 2 Gang Switched Socket + USB
922U3	13A 2 Gang Switched Socket + USB (2 Port 3.1A)
922U33	13A 2 Gang Switched Socket + USB (3 Port 3.1A)
924U44	2 Gang Unswitched Socket + USB (4 Port 4.2A)

# Flatplate Screwed



Part No.	Description
SBN22U3B	Black Nickel 13A 2 Gang Switched Socket + 2.1A USB (2 Port 3.1A), Black
SBS22U3G	Brushed Steel 13A 2 Gang Switched Socket + 2.1A USB, Grey
SPC22U3W	Pol Chrome 13A 2 Gang Switched Socket + 2.1A USB, White

### White -Slim Profile



Part No.	Description
821U2	13A 1 Gang Switched Socket + USB
822U3	13A 2 Gang Switched Socket + USB
822U33	13A 2 Gang Switched Socket + USB (3 Port 3.1A)
824U44	13A 2 Gang Unswitched Socket + Usb (4 Port 4.2A)

### Nexus Metal



Part No.	Description			
NBI21UB	Br Iridium 13A Switched Socket 1 Gang, + USB - Black			
NBI22U3B	Br Iridium 13A Switched Socket 2 Gang, + USB - Black			
NBN21UB	Black Nickel 13A 1 Gang Switched Socket + USB - Black			
NBN22U3B	Black Nickel 13A 2 Gang Switched Socket + USB - Black			
NBN24U44B	Black Nickel 13A 2 Gang Unswitched Socket + USB (4 Port 4.2A) - Black			
NBS21UB	Brushed Steel 13A 1 Gang Switched Socket + USB - Black			
NBS21UG	Brushed Steel 13A 1 Gang Switched Socket + USB - Grey			
NBS21UW	Brushed Steel 13A 1 Gang Switched Socket + USB - White			
NBS22U3B	Brushed Steel 13A 2 Gang Switched Socket + USB - Black			
NBS22U3G	Brushed Steel Double Switched 13A Power Socket With USB Charging - 2x USB Sockets			
NBS22U3W	Brushed Steel 13A 2 Gang Switched Socket + USB - White			
NBS24U44B	Brushed Steel 13A 2 Gang Unswitched Socket + USB (4 Port 4.2A) - Black			
NBS24U44G	Brushed Steel 13A 2 Gang Unswitched Socket + USB (4 Port 4.2A) - Grey			
NBS24U44W	Brushed Steel 13A 2 Gang Unswitched Socket + USB (4 Port 4.2A) - White			
NCR21UW	Cream 13A Switched Socket 1 Gang, + USB - White			
NCR22U3W	Cream 13A Switched Socket 2 Gang, + USB - White			
NMB21UB	Matt Blk 13A Switched Socket 1 Gang, + USB - Black			
NMB22U3B	Matt Blk 13A Switched Socket 2 Gang, + USB - Black			
NPC21UW	Polished Chrome 13A 1 Gang Switched Socket + USB - White			
NPC22U3W	Polished Chrome 13A 2 Gang Switched Socket + USB - White			
NPC24U44W	Polished Chrome 13A 2 Gang Unswitched Socket + USB (4 Port 4.2A) - White			
NPR21UW	Pearl Nickel13A Switched Socket 1 Gang, + USB - White			
NPR22U3W	Pearl Nickel13A Switched Socket 2 Gang, + USB - White			
NPW21UW	Pol White 13A Switched Socket 1 Gang, + USB - White			
NPW22U3W	Pol White 13A Switched Socket 2 Gang, + USB - White			

### WiFi Socket



Part No.	Description
922WR	13A 2 Gang Switched Socket + Wifi Repeater
922UWR	13A 2 Gang Switched Socket + Wifi Repeater USB Charger

# Screwed Flatplate









Part No.	Description			
Brushed Stee				
13A Socket				
SBS21G	13A DP 1 Gang Switched Socket			
SBS22G	13A DP 2 Gang Switched Socket			
10AX Plates	witches			
SBS12	1 Gang 2 Way			
SBS42	2 Gang, 2 Way			
SBS43	3 Gang, 2 Way			
SBS13	Intermediate			
SBS15	3 Pole Fan Isolator			
DP Switches				
SBS31	20A DP Switch With Power Indicator			
SBS70G	45A Cooker Connection Unit Switched Socket Power			
SBS72	45A DP Switch With Indicator Double Plate			
SBS74	45A DP Switch With Indicator Single Plate			
13A Fused C	Connection Units			
SBS52	13A Fused Connection Unit, With Power Indicator			
SBS54	13A Unswitched Fused Connection Unit			
Telephone, D	ata/TV Outlets			
SBSBTM1	1 Gang Telephone Socket Master Screw Type			
SBSBTS1	1 Gang Telephone Socket Slave Screw Type			
SBS60	1 Gang Co-Axial Socket Grey Insert			
	1 Gang Co-Axial Socket Grey Insert as kit of Euro Module components			
	as kit of Euro Module components			
* Supplied a	as kit of Euro Module components ches			
* Supplied a Dimmer Swit	as kit of Euro Module components			
* Supplied a Dimmer Swit SBS81P	as kit of Euro Module components ches 400W 1 Gang 2 Way Push Dimmer 400W 2 Gang 2 Way Push Dimmer			
* Supplied a Dimmer Swit SBS81P SBS82P	as kit of Euro Module components ches 400W 1 Gang 2 Way Push Dimmer 400W 2 Gang 2 Way Push Dimmer			
* Supplied a Dimmer Swit SBS81P SBS82P Shaver Socke	as kit of Euro Module components ches 400W 1 Gang 2 Way Push Dimmer 400W 2 Gang 2 Way Push Dimmer et			
* Supplied a Dimmer Swit SBS81P SBS82P Shaver Socke SBS20G	as kit of Euro Module components ches 400W 1 Gang 2 Way Push Dimmer 400W 2 Gang 2 Way Push Dimmer et			
* Supplied a Dimmer Swit SBS81P SBS82P Shaver Socke SBS20G Blank Plates	as kit of Euro Module components ches 400W 1 Gang 2 Way Push Dimmer 400W 2 Gang 2 Way Push Dimmer et 115/230V Dual Voltage			





# Nexus Metal Raised Plate

#### 13A Socket Outlets

Brushed Steel	Polished Chrome	Black Nickel	Description
FBS21G	FPC21W*	FBN21B	13A 1 Gang DP Switched Socket
FBS22G	FPC22W*	FBN22B	13A 2 Gang DP Switched Socket
FBS28G	FPC28W*	FBN28B	2A Unswitched Socket Round Pin
FBS29G	FPC29W*	FBN29B	5A Unswitched Socket Round Pin







\*Also available with a grey insert

#### 10AX Plate Switches

Brushed Steel	Polished Chrome	Black Nickel	Description
FBS12	FPC12	FBN12	1 Gang 2 Way
FBS42	FPC42	FBN42	2 Gang 2 Way
FBS43	FPC43	FBN43	3 Gang 2 Way
FBS44	FPC44	FBN44	4 Gang 2 Way
FBS13	FPC13	FBN13	Plate Switch Intermediate
FBS15	FPC15	FBN15	3 Pole Fan Isolator







#### **DP** Switches

Brushed Steel	Polished Chrome	Black Nickel	Description
FBS31	FPC31	FBN31	20A Dp Switch With Power Indicator
FBS70G	FPC70W	FBN70B	45A Cooker Unit Switched Socket with Power Indicator
FBS72	FPC72	FBN72	45A DP Switch With Indicator Double Plate
FBS74	FPC74	FBN74	45A DP Switch With Indicator Single Plate







#### 13A Fused Connection Units

<b>Brushed Steel</b>	Polished Chrome	Black Nickel	Description
FBS50	FPC50	FBN50	13A Switched Unit
FBS52	FPC52	FBN52	13A Switched Unit Power Indicator
FBS53	FPC53	FBN53	13A Swtiched Unit Indicator and Flex Outlet
FBS54	FPC54	FBN54	13A Unswitched Unit
FBS55	FPC55	FBN55	13A Unswitched Unit and Flex Outlet







### Telephone, Data/TV Outlets

Brushed Steel	Polished Chrome	Black Nickel	Description
FBSBTM1	FPCBTM1	FBNBTM1	1 Gang Telephone Socket Master Screw Type
FBSBTS1	FPCBTS1	FBNBTS1	1 Gang Telephone Socket Slave Screw Type
FBSRJ111	FPCRJ111	FBNRJ111	RJ11 Telephone Socket 1 Gang
FBSRJ451	FPCRJ451	FBNRJ451	1 Gang RJ45 Data Outlet Socket IDC Type
FBSRJ452	FPCRJ452	FBNRJ452	RJ45 Data Outlet Socket 2 Gang, With IDC Window
FBS60	FPC60	FBN60	1 Gang Co-Axial Socket **
FBS61	FPC61	FBN61	Co-Axial Socket 2 Gang **
FBS62*	FPC62*	FBN62*	Isolated Co-Axial Socket, 1 Gang **
FBS63*	FPC63*	FBN63*	Isolated Co-Axial Socket, 2 Gang **
FBS64*	FPC64*	FBN64*	Satellite Socket, 1 Gang **
FBS65	FPC65	FBN65	1 Gang Satellite And Co-Axial Socket **
FBS66	FPC66	FBN66	Diplex Tv/Fm 2 Gang **
* Supplied as kit of Euro Module components			





















Brushed Steel	Polished Chrome	Black Nickel	Description
FBS81P	FPC81P	FBN81P	400W 1 Gang 2 Way Push Dimmer
FBS82P	FPC82P	FBN82P	400W 1 Gang 2 Way Push Dimmer
FBS83P	FPC83P	FBN83P	400W 3 Gang 2 Way Push Dimmer
FBS84P	FPC84P	FBN84P	400W 4 Gang 2 Way Push Dimmer

\*\* Polished Chrome = white, Brushed Steel = grey, Black Nickel = black, Polished Brass = black







#### **Shaver Sockets**

Brushed Steel	Polished Chrome	Black Nickel	Description
FBS20G	FPC20W	FBN20B	115/230V Dual Voltage

For Blank Plates please see overleaf







### Nexus Metal Raised Plate

#### 13A Socket Outlets

<b>Brushed Steel</b>	Polished Chrome	Black Nickel	Description
NBS21G	NPC21W	NBN21B	13A 1 Gang DP Switched Socket
NBS22G	NPC22W	NBN22B	13A 2 Gang DP Switched Socket
NBS28G	NPC28W	NBN28B	Single Round Pin Unswitched 2A Socket
NBS29G	NPC29W	NBN29B	Single Round Pin Unswitched 5A Socket







#### 10AX Plate Switches

Brushed Steel	Polished Chrome	Black Nickel	Description
NBS12	NPC12	NBN12	1 Gang 2 Way
NBS42	NPC42	NBN42	Double Pole
NBS43	NPC43	NBN43	3 Gang 2 Way
NBS44	NPC44	NBN44	4 Gang 2 Way
NBS13	NPC13	NBN13	Intermediate
NBS15	NPC15	NBN15	Intermediate 3 Pole Fan Isolator







#### **DP** Switches

Brushed Steel	Polished Chrome	Black Nickel	Description
NBS31	NPC31	NBN31	20A DP Switch With Power Indicator
NBS70G	NPC70W	NBN70B	45A Cooker Connection Unit Switched Socket Power
NBS72	NPC72	NBN72	45A DP Switch With Indicator Double Plate
NBS74	NPC74	NBN74	45A DP Switch With Indicator Single Plate





# 13A Fused Connection Units

Brushed Steel	Polished Chrome	Black Nickel	Description
NBS50	NPC50	NBN50	13A Unit Switched
NBS52	NPC52	NBN52	13A Unit, With Power Indicator
NBS53	NPC53	NBN53	13A Unit Switched Power Flex Outlet
NBS54	NPC54	NBN54	13A Unswitched Unit
NBS55	NPC55	NBN55	13A Unswitched Unit Flex Outlet









### Telephone, Data/TV Outlets

Brushed Steel	Polished Chrome	Black Nickel	Description
NBSBTM1	NPCBTM1	NBNBTM1	1 Gang Telephone Socket Master Screw Type
NBSBTS1	NPCBTS1	NBNBTS1	1 Gang Telephone Socket Slave Screw Type
NBSRJ111	NPCRJ111	NBNRJ111	RJ11 Telephone Socket 1 Gang
NBSRJ451	NPCRJ451	NBNRJ451	1 Gang RJ45 Data Outlet Socket IDC Type
NBSRJ452*	NPCRJ452*	NBNRJ452*	RJ45 Data Outlet Socket 2 Gang, with IDC Window
NBS60	NPC60	NBN60	1 Gang Co-Axial Socket **
NBS61*	NPC61*	NBN61*	Co-Axial Socket 2 Gang **
NBS62*	NPC62*	NBN62*	Isolated Co-Axial Socket, 1 Gang **
NBS63*	NPC63*	NBN63*	Isolated Co-Axial Socket, 2 Gang **
NBS64*	NPC64*	NBN64*	Satellite Socket, 1 Gang **
NBS65*	NPC65*	NBN65*	1 Gang Satellite And Co-Axial Socket **
NBS66*	NPC66*	NBN66*	Diplex Tv/Fm 2 Gang **
* Supplied as kit of Euro Module components			

\*\* Polished Chrome = white, Brushed Steel = grey, Black Nickel = black, Polished Brass = black

**Black Nickel** 

NBN81P

NBN82P

NBN83P

NBN84P





















Dimmer Switches Brushed Steel Polished Chrome

NPC81P

NPC82P

NBS81P

NBS82P

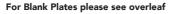
Brushed Steel	Polished Chrome	Black Nickel	Description
NBS20G	NPC20W	NBN20B	115/230V Dual Voltage

Description

400W 1 Gang 2 Way Push Dimmer

400W 2 Gang 2 Way Push Dimmer

400W 3 Gang 2 Way Push Dimmer 400W Quadruple Dimmer Switch, 2-Way Push On/Off









# Ceiling Accessories





# Decorative Blank Plates

# Screwless Flatplate

<b>Brushed Steel</b>	<b>Polished Chrome</b>	Black Nickel	Description
FBS94	FPC94	FBN94	1 Gang Blank Plate
FBS95	FPC95	FBN95	2 Gang Blank Plate





# Screwed Flatplate

Brushed Steel	Polished Chrome	Black Nickel	Description
NBS94	NPC94	NBN94	1 Gang Blank Plate
NBS95	NPC95	NBN95	2 Gang Blank Plate







Ceiling Roses



Part No.	Description	
561	3.5" 87mm Diameter Base	
661	3" 80mm Diameter Base	

Ceiling Switches

Part No 801 802



# Pendant Sets (T2 Rated)



Part No.	Description
566	6" - 3.5" 87mm Diameter Base
569	9" - 3.5" 87mm Diameter Base
666	6" - 3" 80mm Diameter Base
669	9" - 3" 80mm Diameter Base
6612	12" - 3" 80mm Diameter Base
720H6	Lamp Holder & 6 Flex Short Skirt

Part M Ceiling Switches & Pull Cords



Part No.	Description
Switches	
PM802GR	Part M 6A Ceiling Switch 2 Way White - With Red Handle + 2m Cord (2 x Bangles)
PM802RD	Part M 6A Ceiling Switch 2 Way White - With Grey Handle + 2m Cord (1 x Bangle)
PM803GR	Part M 45A Double Pole Ceiling Switch With Indicator White
PM803RD	Part M 45A Double Pole Ceiling Switch With Indicator White
PM804GR	Part M 10A Triple Pole Fan Isolator Ceiling Pull Switch White
PM804RD	Part M 10A Triple Pole Fan Isolator Ceiling Pull Switch White
Pull Cords	
PMRDPC2M	Part M Red Handle + 2m Cord (2 x Bangles)
PMGRPC2M	Part M Grey Handle + 2m Cord (1 x Bangle)

# Batten Holders (T2 Rated)



Part No.	Description
763	Enclosed 2 Terminal Earth In Base Pvc Tails + Ho Skirt
767	Enclosed Angpower 2 Terminal Earth In Base Pvc Tails + Ho Skirt
752	3 Terminal + Short Skirt
753	3 Terminal + Ho Skirt
747	Angpower 3 Terminal + Ho Skirt
748	Angpower 3 Terminal + Short Skirt
201E	Deep Backplate With Earth Terminal

# Decorative Ceiling Roses & Switches



Part No.	Description
802BRG	6A Ceiling Switch, 2 Way Brass
802CH	6A Ceiling Switch 2 Way White Chrome
802ST	6A Ceiling Switch 2 Way Stainless Steel
661BRG	Ceiling Switch Cover Brass
661CH	Chrome Ceiling Rose 3" 80mm Diameter Base
661ST	Stainless Steel Ceiling Rose 3" 80mm Diameter Base

# Ceiling Accessories





# Junction Boxes

Selective Entry



Knockout Entry



Part No.	Description
491	20A 4 Way Junction Box Brown
491W	20A 4 Way Junction Box White

# Lighting



Part No.	Description
403	3A Lighting Connector Box
405	5A Lighting Connector Box
410	10A Lighting Connector Box

Heavy Duty



Part No.	Description
4100SP	100A Single Pole Junction Box Black
4100DP	100A Double Pole Junction Box Black
460	60A Junction Box

# External



Part No.	Description	
WPBJBS	Small Junction Box - H: 85mm x W: 75mm x D: 53mm	
WPBJBR	Junction Box - H: 85mm x W: 150mm x D: 53mm	

# Nexus Storm

# 20A 20AX Switches





Part No.	Description
WP12S	1 Gang 2 Way Single Pole Slim Switch
WP14S	1 Gang 1 Way Slim Switch Retractive Labelpower *Press*
WP12	1 Gang 2 Way Switch
WP42	2 Gang 2 Way Switch
WP14	1 Gang 2 Way Switch Retractive Labelpower *Press*
WP30	1 Gang Dp Switch

# **Outdoor Power Sockets**



Part No.	Description	
WP22KIT/3	Outdoor Kit Rcd Plug 3M Flex 13A 2 Gang Switched Socket	
NBS94	1 Gang Blank Plate	
NBS95	2 Gang Blank Plate	

13A Socket Outlets



Part No.	Description
WP21	1 Gang Double Pole Switched Socket
WP21ES	1 Gang Socket With External Switch
WP22	2 Gang Double Pole Switched Socket
WP23	1 Gang Double Pole Unswitched Socket
WP23L	1 Gang Double Pole Unswitched Socket Large Housing
WP24	2 Gang Double Pole Unswitched Socket
WP22RCD	2 Gang Latching Rcd Switched Socket
WP23TM24	1 Gang Double Pole Unswitched Socket And Mechanical 24Hr Timer

13A Fused Connection Units



Part No.	Description
WP53	Switched Fused Connection Unit With Indicator
WP22RCD	13A 2 Gang Latching Rcd Switched

# Decorative IP66 Storm

20A 20AX Switches



Part No.	Description
WPL12	IP66 10A 20Ax 1 Gang 2 Way Single Pole Switch
WPL42	IP66 10A 20Ax 2 Gang 2 Way Single Pole Switch

# 13A Socket Outlets & Connection Units



Part No.	Description
13 Amp Soc	ket Outlets
WPL21	IP66 13A 1 Gang Switched Socket
WPL22	IP66 13A 2 Gang Switched Socket
13 Amp Fuse	ed Connection Units
WPL22RCD	IP66 13A 2 Gang Switched Socket With Latching Rcd

# **Extension Leads**



# Heavy Duty Plugs & Sockets

Heavy Duty Plugs



Part No.	Description
HDPT13B	13A Black
HDPT13O	13A Orange
HDPT13W	13A White
HDPT15B	15A Round Pin Plug Black

Heavy Duty Rubber Trailing Sockets 13A



Part No.	Description
ELS13B	1G 13A Black
ELS13O	1G 13A Orange
ELS13W	1G 13A White
ELS132B	2 Socket 13A Black
ELS132O	2 Socket 13A Orange
ELS132W	2 Socket 13A White
ELS134B	4 Skt 13A Fused + Ind Black
ELS1340	4 Skt 13A Fused + Ind Orange
ELS134W	4 Skt 13A Fused + Ind White
ELS15B	1G 15A Rnd Pin Black
ELS5B	5A 1 Gang Heavy Duty Round Pin with Indicator Black

# Heavy Duty In-Line Connectors 10A

Part No.	Description
NC102B	2x 2 Pin Rev II Connector Blk
NC102O	2x 2 Pin Rev II Connector Orange
NC103B	2x 3 Pin Nrev II Connector Blk
NC103W	2x 3 Pin Nrev II Connector White

He In-l Co На

eavy Duty	
Line	
nnectors	
lves 10A	

Part No.	Description
NC102PO	Plug Side 2 Pin In Line Rubber Connector Orange
NC102SO	Socket Side Side 2 Pin In Line Rubber Connector Orange
NC102PB	Plug Side 2 Pin Rev II Connector Black
NC102SB	2 Pin 10A Socket Connector Black
NC103PW	3 Pin 10A Plug White
NC103SW	Socket Side 3 Pin Nrev II Connector White
NC103PB	Plug Side 3 Pin Nrev II Connector Black
NC103SB	Socket Side 3 Pin Nrev II Connector Black

# Extension Leads 13A



Part No.	Description
BOG5	1 Gang Plug 5m
BOG10	10m White
BTG5	2 Socket 5m Extension Lead White
BTN5	2 Socket 5m Extension Lead With Neon
BTN10	2 Socket 10m Extension Lead With Neon
BFG1N	4 Socket 1m Extension Lead
BFG2N	4 Gang 1m Extension Lead White
BFG3N	4 Socket 3m Extension Lead
BFG5N	4 Socket 5m Extension Lead
BFG8N	8 Gang 1m Extension Lead
BSG1N	6 Socket 1m Extension Lead White
BSG2N	6 Gang 2m Extension Lead White
BSG3N	6 Gang 3m Extension Lead White
BSN2	6 Gang Extension Lead + Neon 2m 13A White
BEN2	8 Skt 13A 2 Metre Extension Lead With Neon

# Individually Switched Extension Leads 13A



Part No.	Description
SWG32C	3 Gang 2m Ind Sw Compact Extension Lead White
SWC42	4 Socket 2m Ind Sw Extension Lead White
SWC62	6 Socket 2m Ind Switched Extension Lead

# Extension Sockets 13A



Part No.	Description
Unswitched	
SS	1G Trailing Socket White
TN	2 Skt Trailing Socket + Ind White
UG	4 Gang Trailing Socket with Power Indicator Labelpower
SXG	6 Gang Trailing Socket with Indicator
Individually Switched	
SWG4	4 Socket Rewireable Ind Switched Socket with Neon
SWG6	6 Socket Rewireable Ind Switched Extension Lead with Neon

# Cable Reels

# Pro XT

Part No.	Description
Cassette Reels	
CMU10134SL	4 Socket 10m 13A Cassette Reel
HMU15134SL	4 Socket 15m 13A Cassette Reel
Open Reels	
OMU25134SL	4 Socket 25m 13A Medium Open Reel
OLU50134SL	4 Socket 50m 13A Large Open Reel
OTLU40134SL	4 Socket 40m 13A Large Metal Open Reel
OTMU30162LV	2 Socket 30m 16A 110V Medium Metal Open Reel
OMU2513FL3IP	1G Wp 25+3m 13A Rev Medium Open Reel
OATRU3013FL3IP	1G Wp 30+3m 13A Rev Anti-Twist Reel
OATFU30134SL	4 Socket 30m 13A Fixed Socket Anti-Twist Reel
OMU25132USL	2 Socket 25m 13A Medium Open Reel + USB
Accessories	
CHT	Cable Tidy
OWHB	Open Reel Wall Bracket





# White Moulded

# **erabtree**

# 13A Socket Outlets





Part No.	Description
7255	1 Gang Unswitched
7257	2 Gang Unswitched
4304	1 Gang SP Switched
4304/D	1 Gang DP Switched
4304/3D	1 Gang DP Switched with Neon
4306	2 Gang SP Switched with 2 Earth Terminals
4306/D	2 Gang DP Switched
4306/3D	2 Gang DP Switched with Neons

All products supplied with Metal Surface Mounting Box.

# 10AX Plate Switches





Part No.	Description
4070	1 Gang 1 Way SP
4170	1 Gang 2 Way SP
4171	1 Gang 1 Way DP
4172	2 Gang 2 Way SP
4173	3 Gang 2 Way SP
4174	4 Gang 2 Way SP
4175	1 Gang Intermediate
4176	6 Gang 2 Way SP
4096/B	1 Gang 1 Way SP Push Switch marked with Bell Symbol
4096/P	1 Gang 1 Way SP Push Switch marked PRESS
4097/B	1 Gang 1 Way SP Architrave Push Switch with Bell Symbol
4097/P	1 Gang 1 Way SP Architrave Push Switch Marked PRESS
4177	1 Gang 2 Way SP Architrave Switch
4178	2 Gang 2 Way SP Architrave Switch
4179	1 Gang 1 Way DP Architrave Switch
4180	1 Gang Intermediate Architrave Switch

# 13A Connection Units





Part No.	Description
4828	Unswitched
4828/3	Unswitched with Neon
4827	DP Switched
4827/3	Switched with Neon

# **DP** Switches





Part No.	Description
4015	DP Switch 20A
4015/3	DP Switch with Neon 20A
4015/31	With Neon Marked Water Heater 20A
4013/3	DP Switch with Neon 32A
4016	DP Switch 45A
4016/3	DP Switch with Neon 45A

# 45A Cooker Control Units



Part No.	Description
4521/1	Slimline DP with 13A Switchsocket Marked Cooker
4521/31	Slimline DP with 13A Switchsocket & Neons Marked Cooker
4520/1	DP with 13A Switchsocket Marked Cooker
4520/31	DP with 13A Switchsocket & Neons Marked Cooker
4506	Cooker Connection Unit with Terminal & Clamp
4507	Cooker Connection Unit with Cable Clamp

# 6AX Triple Pole **Isolator Switches**





Part No.	Description
4017	Marked with Isolator Symbol
4017/1	Marked with Isolator & Fan Symbol

# Flex Outlet Frontplate





Part No.	Description
4075	Frontplate with Cable Clamp 20A

# Data, Telephone & TV Outlets





Part No.	Description
7283	1 Gang BT Master Phone
7284	1 Gang BT Secondary Phone
7286	1 Gang RJ11 Phone Socket
7265	Single Non-Isolated TV/Co-Axial Socket
7266	Twin Non-Isolated TV/Co-Axial Sockets
7267	Single Isolated TV/Co-Axial Socket
7268	Twin Isolated TV/Co-Axial Sockets

# Shaver Outlet



Part No.	Description
2400	Dual Voltage Outlet 115V/240V

# Surface Mounting Boxes





Part No.	Description
9043	20mm 1 Gang with Earth Terminal
9047	29mm 1 Gang
9048	29mm 2 Gang
9048/1	29mm 2 Gang with Earth Terminal
9049	32mm 1 Gang
9050	32mm 2 Gang
9040	34mm 2 Gang with Cable Clamp
9041	44mm 1 Gang
9052	45mm 2 Gang with Cable Clamp
9054	49mm 2 Gang with Cable Clamp
9053	49mm 2 Gang
9406	20mm 1 to 2 Gang Conversion Patress
4005	20mm 1 Gang Architrave
4006	20mm 2 Gang Architrave

# Blank Plates





Part No.	Description
4001	1 Gang Blank Plate
4002	2 Gang Blank Plate

# Metalclad

### 13A Socket Outlets





Part No.	Description
9685/BG	1 Gang Unswitched Socket
9687/BG	2 Gang Unswitched Socket
4214/BG	1 Gang SP Switchsocket
4216/BG	2 Gang SP Switchsocket
4214/3BG	1 Gang SP Switchsocket with Neon
4216/3BG	2 Gang SP Switchsocket with Neons
Committee of contails Man	tal Confess Manustinus Dani

Supplied with Metal Surface Mounting Box

# 10AX Plate Switches





Part No.	Description
4581/BG	1 Gang 2 Way
4582/BG	2 Gang 2 Way
4583/BG	3 Gang 2 Way

Supplied with Metal Surface Mounting Box.

### **DP** Switches





Part No.	Description
4020/3BG	DP Switch with Neon 20A
4021/3BG	DP Switch with Neon & Flex Outlet 20A
4512/BG	DP Switch 50A
4512/3BG	DP Switch with Neon 50A
4506	Cooker Connection Unit with Terminal & Clamp
4507	Cooker Connection Unit with Cable Clamp

Supplied with Metal Surface Mounting Box.

### Blank Plates





Part No.	Description
3809BG	1 Gang Blank Plate
3899BG	2 Gang Blank Plate

# 13A Connection Units

rabtree





Part No.	Description
4841/BG	Unswitched
4841/3BG	Unswitched with Neon
4846/BG	Unswitched with Flex Outlet
4842/BG	DP Switched
4842/3BG	Switched with Neon
4847/BG	Switched with Flex Outlet
4847/3BG	Switched with Neon & Flex Outlet

Supplied with Metal Surface Mounting Box.

# 6A Triple Pole Control Switch



Part No.	Description	
4587/BG	Fan Isolator Switch	

Supplied with Metal Surface Mounting Box.

# **Grid Switch**

# Rockergrid 10AX Switch Modules



Part No.	Description
4430	1 Way SP Switch
4530	2 Way SP Switch
4489	2 Way SP Push Switch
4490	2 Way SP Push Switch with Bell Symbol
4553	2 Way & Off SP Push Switch

Made to order in Black- **BK** e.g: 4430/**BK** 

# Rockergrid 20AX Switch Modules



Part No.	Description
4450	1 Way SP Switch
4460*	1 Way DP Switch*
4469	1 Way DP Switch Marked 'ON'
4535	Intermediate Switch
4550	2 Way SP Switch
4552	2 Way & Off SP Switch
* Printed Modules	available. Made to order in Black <b>BK</b> e.g: 4550/ <b>BK</b>

# Rockergrid 20A Key Switch Modules



Part No.	Description
4451	1 Way SP Key Switch
4461	1 Way DP Key Switch
4461/ELT	1 Way DP Key Switch Marked 'Emergency Lighting Test'
4551	2 Way SP Key Switch
4551/ELT	2 Way SP Key Switch Marked 'Emergency Lighting Test'
6940	Spare Key

Made to order in Black **BK** e.g: 4451/**BK** 

# Rockergrid Grids



Part No.	Description
6901	1 Gang Grid
6902	2 Gang Grid
6903	3 Gang Grid
6904	4 Gang Grid
6906	6 Gang Grid

# Rockergrid Plates





Part No. White Moulded	Part No. Metalclad	Description
5571	6581/BG	1 Gang Plate
5572	6582/BG	2 Gang Plate
5573	6583/BG	3 Gang Plate
5574	6584/BG	4 Gang Plate
5576	6586/BG	6 Gang Plate
	6588/BG	8 Gang Plate
	6589/BG	9 Gang Plate
	6580/BG	12 Gang Plate
	6580/18BG	18 Gang Plate
	6580/24BG	24 Gang Plate

### **Rocker finishes available:**

Highly Polished Chrome (HPC) and Polished Brass (PB).

# Vimark Curve & Evo

Vimark **Evo** 

A sophisticated and stylish range of polished chrome and brushed stainless steel accessories, providing a smart and timeless finish whatever the application.



# Vimark **Curve**

A modern and contemporary range of white moulded accessories, combining style and simplicity to blend seamlessly into the decor of any domestic or commercial building.

# Socket Outlets

- Top facing terminal screws.
- Bold terminal markings.
- Recessed earth bar.
- Captive and backed out terminals.
- 2 earth terminals on 2 gang sockets
- In compliance with BS 1363: Part 2.
- 25-year guarantee.

	CO	
-	- 11	
	Į	

Vimark Curve	Vimark Evo	Description
VC1206		13A 1G Unswitched Socket
VC1208		13A 2G Unswitched Socket
VC1207S		13A 1G SP Switched Socket
VC1209S		13A 2G SP Switched Socket
VC1207R		13A 1G SP Recessed Switched Socket
VC1209R		13A 2G SP Recessed Switched Socket
VC1207SDP	VE1207	13A 1G DP Switched Socket
VC1209SDP	VE1209	13A 2G DP Switched Socket
VC1207DPP		13A 1G DP Switched Socket with Neon
VC1209DPP		13A 2G DP Switched Socket with Neon

# Round Pin Socket Outlet

Vimark Curve	Vimark Evo	Description
VC1331	VF1331	5A 1G Round Pin Unswitched Socket

# **USB** Charging Socket Outlets

- USB ports deliver upto 3.4A (2.4A + 1A) simultaneous charging current.
- Fits Deta 35mm metal & dry lining
- Vimark Curve supplied with optional 10mm spacer to fit 25mm boxes.
- In compliance with BS 1363: Part 2.
- 2-year guarantee.





Vimark Curve	Vimark Evo	Description
VC1298	VE1298	13A 2G DP Switched Socket with 2 USB Ports
VC1299	VE1299	13A 2G DP Switched Socket with 3 USB Ports

- All plates are X-rated and can be used for switching inductive or fluorescent loads without re-rating.
- Bold terminal markings.

Plate Switches

- Terminals have large lead-ins.
- In compliance with BS 1363: Part 2.
- 25-year guarantee.

Vimark Curve	Vimark Evo	Description
VC1202		10A 1G 1W Plate Switch
VC1203	VE1203	10A 1G 2W Plate Switch
VC1204	VE1204	10A 2G 2W Plate Switch
VC1205	VE1205	10A 3G 2W Plate Switch
VC1244	VE1244	10A 4G 2W Plate Switch
VC1245		10A 6G 2W Plate Switch
VC1246	VE1246	10A 1G Intermediate Switch
VC1247	VE1247	10A 3 Pole Fan Isolator Switch
VC1249		10A 1G Switch marked 'PRESS'
VC1249B		10A 1G Switch marked 'BELL'

### **Dimmer Switches**

Vimark Curve	Vimark Evo	Description
VC1261	VE1261	1G 2W 100W Universal LED Dimmer
VC1262	VE1261	2G 2W 100W Universal LED Dimmer

### Connection Units

Vimark Curve	Vimark Evo	Description
VC1360	VE1360	13A Unswitched Spur
VC1361	VE1361	13A Unswitched Spur with Neon
VC1364		13A Unswitched Spur with Bottom F/O
VC1370	VE1370	13A Switched Spur
VC1371	VE1371	13A Switched Spur with Neon
	VE1373	13A Switched Spur with Neon & F/O
VC1374		13A Switched Spur with Bottom F/O
VC1375		13A Switched Spur with Neon & Bottom F/O

# Vimark Curve & Evo

### 20A DP Switches

- Bold terminal markings.
- Discreet neon versions.
- Neon leads enclosed.
- 2 earth terminals.
- In compliance with BS EN 60669-1.
- 25-year guarantee.



Vimark Curve	Vimark Evo	Description
VC1390	VE1390	20A DP Switch
VC1390WH		20A DP Switch marked 'WATER HEATER'
VC1391	VE1391	20A DP Switch with Neon
VC1392		20A DP Switch with F/O
VC1392WH		20A DP Switch with F/O Marked 'WATER HEATER'
VC1393		20A DP Switch with Neon & F/O
VC1218P		20A DP Switch with Neon Marked 'SINK' & 'BATH'

# 50A DP Switches

Vimark Curve	Vimark Evo	Description
VC1300	VE1300	50A DP Switch
VC1300P	VE1300P	50A DP Switch with Neon
VC1301	VE1301	50A DP Tall Switch
VC1301P	VE1301P	20A DP Tall Switch with Neon

# Cooker Control Units

- Grey font engraving.
- 2 earth terminals.
- Vimark Curve available with or without neons.
- Terminals have large lead-ins.
- In compliance with BS 4177.
- 25-year guarantee.



Vimark Curve	Vimark Evo	Description
VC1302	VE1302P	45A Cooker Control Unit with Red Rocker
VC1302P		45A Cooker Control Unit with Red Rocker & Neon
VC1217		45A Cooker Cable Outlet

# Shaver Socket

Vimark Curve	Vimark Evo	Description
VC1305	VE1305	Dual Voltage Shaver Socket and Neon

### TV / Co-Axial

Vimark Curve	Vimark Evo	Description
VC1264	VE1264	Single Co-Axial Outlet - Isolated
VC1265	VE1265	TV/FM DAB Diplexor Outlet
VC1266		TV/FM Type Outlet
VC1340	VE1340	TV/FM DAB Satelite Triplexer

# Telephone Outlets

- Clear terminal markings.
- IDC terminals on UK version.
- Screw terminals on RJ11.
- Oftel approved to NS/G/23/L/100005.
- 2-year guarantee.



Vimark Curve	Vimark Evo	Description
VC1352	VE1352	Master Telephone Outlet
VC1353	VE1353	Secondary Telephone Outlet
VC1354		RJ11 Telephone Outlet

# Blank Plates

Vimark Curve	Vimark Evo	Description
VC1200	VE1200	1G Blank Plate
VC1201	VE1201	2G Blank Plate
VC1215		25A 1G Flex Outlet Plate
VC1216		25A 1G Flex Connector Plate

### Data Plates

Vimark Curve	Vimark Evo	Description
VC1421	VE1421	1 Module Data Plate
VC1422	VE1422	2 Module Data Plate
VC1424	VE1424	4 Module Data Plate

# Gridswitch Frontplates

Vimark Curve	Vimark Evo	Description
G2701	G2801	1G Grid Plate
G2702	G2802	2G GRid Plate
G2703	G2803	3G Grid Plate
G2704	G2804	4G Grid Plate
G2705	G2805	6G Grid Plate
G2706	G2806	8G Grid Plate

Vimark Evo is available in Chrome and Stainless Steel with white or black inserts. When ordering, please indicate preference by adding suffix SS (Stainless Steel) or CH (Chrome), followed by W (White) or B (Black) at the end of the catalogue number. E.g. VE1928SSW (Stainless Steel with White inserts)

# Vimark Curve Pattress Boxes

- Surface mounted.
- Urea moulded pattress boxes.
- Rounded corners to match Vimark Curve.
- In compliance with BS 5733.
- 25-year guarantee.



Cat. Code	Description
VC1220E	1G 16mm Deep with Earth Terminal
VC1221	1G 25mm Deep
VC1223	2G 25mm Deep
VC1222	1G 33mm Deep
VC1224	2G 33mm Deep
VC1228	1G 45mm Deep
VC1229	2G 45mm Deep

# Vimark Metalclad



# Vimark Metalclad

This range is ideal for use in all commercial and light industrial applications. Vimark Metalclad has been designed to withstand everyday knocks and scrapes. The durable and tough finish is further enhanced by a superb protective coating to stand up to arduous duty in virtually any environment.

Part No.	Description
Socket Outlets	
Back Boxes with K	<b>Cnockouts</b>
M1206	13A 1 Gang Unswitched Socket
M1208	13A 2 Gang Unswitched Socket
M1207DP	13A 1 Gang DP Switched Socket
M1209DP	13A 2 Gang DP Switched Socket
Back Boxes withou	ut Knockouts
M1307DP	13A 1 Gang Switched Socket
M1309DP	13A 2 Gang Switched Socket
<b>USB Charging Soc</b>	ket Outlets
M1299	13A 2G DP Switched Socket with 3 USB Ports
Plate Switches	
Back Boxes with K	<b>Cnockouts</b>
M1203	10A 1 Gang 2-Way
M1204	10A 2 Gang 2-Way
M1205	10A 3 Gang 2-Way
Back Boxes withou	ut Knockouts
M1303	10A 1 Gang 2-Way
M1304	10A 2 Gang 2-Way
M1305	10A 3 Gang 2-Way
<b>Connection Units</b>	
Back Boxes with K	Cnockouts
M1210	13A Unswitched Spur
M1210FL	13A Unswitched Spur with Flex Outlet
M1217	13A Unswitched Spur with Neon
M1211	13A Switched Spur
M1211FL	13A Switched Spur with Flex Outlet
M1212	13A Switched Spur with Neon
M1212FL	13A Switched Spur with Neon & Flex Outlet
Back Boxes withou	
M1310	13A Unswitched Spur
M1317	13A Unswitched Spur with Neon
M1311	13A Switched Spur
20A DP Switches	'
Back Boxes with K	(nockouts
M1213	20A Switch
M1214	20A Switch with Neon
M1214FL	20A Switch with Neon & Flex Outlet
Back Boxes withou	ut Knockouts
M1314	20A Switched with Neon
50A DP Switches	
Back Boxes with K	Cnockouts
M1300P	50A Switch with Neon
Blank Plates	
M1200	1 Gang Blank Plate
M1201	2 Gang Blank Plate
Back Boxes	2 cang blank rate
Back Boxes with K	Inockouts
M1228	1 Gang Back Box with 6 x 20mm Knockouts
M1229	2 Gang Back Box with 9 x 20mm Knockouts
Back Boxes withou	•
M1228N	
M1228N	1 Gang Back Box
IVI IZZYIN	2 Gang Back Box



M1207DP



M1209DP



M1299





M1204

M1205














# Ultra Accessories





# Ultra Flatplate

Providing a sophisticated and contemporary solution for a modern home or office, introducing a finishing touch that is stylish and elegant. The ultra slim profile comes in a choice of Chrome or Satin Chrome with White or Black inserts and matching metal rockers.









Part No.	Description			
Socket O	utlets			
8131	13A 1G DP Switched Socket			
8132	13A 2G DP Switched Socket			
USB Char	USB Charging Socket Outlets			
8173	13A 2G Switched Socket with 2 USB Ports			
8174	13A 2G Switched Socket with 3 USB Ports			
Round Pir	Socket Outlets			
8138	5A 1G Unswitched Socket			
Plate Swit	tches			
8101	10A 1G 2W Switch			
8102	10A 2G 2W Switch			
8103	10A 3G 2W Switch			
8104	10A 4G 2W Switch			
8506	10A 1G Intermediate Switch			
Dimmer S	witches			
8125	1G 2W 100W LED Dimmer			
8126	2G 2W 100W LED Dimmer			

Part No.	Description		
Connection	on Units		
8142	13A DP Switched		
8143	13A DP Switched with Neon		
50A DP S	witches		
8152	50A DP Tall Switch with Neon		
Shaver So	ocket		
8171	Dual Voltage Shaver Socket with Neon		
Telephone Outlets			
8181	Master Telephone Outlet		
8183	Secondary Telephone Outlet		
TV / Co-Axial Outlets			
8191	Single Co-Axial Outlet - Isolated		
8192	TV/FM DAB Diplexer Outlet		
8194	TV/FM DAB Satelite Triplexer Outlet		
Data Plat	es		
8187	2 Module Data Plate		
8189	4 Module Data Plate		

# Ultra Screwless

The ultimate metal plate range of wiring accessories, combining modern minimalistic styling with a screwless appearance. Ultra Screwless offers a comprehensive range of accessories in a choice of Chrome, Satin Chrome or White finishes, with either black or white inserts.









Part No.	Description
Socket O	utlets
8531	13A 1G DP Switched Socket
8532	13A 2G DP Switched Socket
USB Char	ging Socket Outlets
8573	13A 2G Switched Socket with 2 USB Ports
8574	13A 2G Switched Socket with 3 USB Ports
Round Pir	Socket Outlets
8538	5A 1G Unswitched Socket
Plate Swit	tches
8501	10A 1G 2W Switch
8502	10A 2G 2W Switch
8503	10A 3G 2W Switch
8504	10A 4G 2W Switch
8506	10A 1G Intermediate Switch
8507	10A 3 Pole Fan Isolator
Dimmer S	witches
8525	1G 2W 100W LED Dimmer
8526	2 Gang 2W 100W LED Dimmer
Connection	on Units
8542	13A DP Switched Spur
8543	13A DP Switched Spur with Neon

Part No.	Description		
20A DP S	20A DP Switches		
8556	20A DP Switch with Neon		
50A DP S	witches		
8552	50A DP Tall Switch with Neon		
Cooker Co	ontrol Units		
8554	45A Cooker Control Unit with Neon		
Shaver So	cket		
8571	Dual Voltage Shaver Socket with Neon		
Telephone	Outlets		
8581	Master Telephone Outlet		
8583	Secondary Telephone Outlet		
TV / Co-A	xial Outlets		
8591	Single Co-Axial Outlet - Isolated		
8592	TV/FM DAB Diplexer Outlet		
8594	TV/FM DAB Satelite Triplexer Outlet		
Data Plate	es		
8587	2 Module Data Plate		
8589	4 Module Data Plate		
Blank Plat	es		
8561	1 Gang Blank Plate		
8562	2 Gang Blank Plate		

catalogue number. E.g. 8531SCW (Satin Chrome with White inserts)

# White Wiring Accessories



# Sollysta White Moulded

# The Sollysta White Moulded Wiring Accessories

Designed to have style with substance, the Sollysta white moulded wiring accessories have elegant functionality and are beautifully safe. These products have been designed to make installation easier for the electrical contractor in addition to having aesthetics for the home owner.

### 13A Socket Outlets





Part No.	Description	
WMS81	1 Gang Unswitched Socket	
WMS82	2 Gang Unswitched Socket + Dual Earth	
WMSS81	1 Gang Switched Socket	
WMSS82	2 Gang Switched Socket	
WMSS8220	2 Gag DP Switched Socket	
WMSS82USB	2 Gang Double Pole Switched Socket Complete with Twin USB	
WMSS82USB	2 Gang Double Pole Switched Socket Complete With Twin USB Ports and Spacer	
	·	

# 10AX Plate Switches





Part No.	Description	
WMPS11	1 Gang 1 Way	
WMPS12	1 Gang 2 Way	
WMPS22	2 Gang 2 Way	
WMPS32	3 Gang 2 Way	
WMPS42	4 Gang 2 Way	
WMPS16	1 Gang Intermediate Switch	
WMPS12R	1 Gang Push Button	
WMPS12RB	Push Switch with Bell Symbol	
Wide Rockers		
WMPS12W	1 Gang 2 Way	
WMPS22W	2 Gang 2 Way	
WMPS16W	1 Gang Intermediate Switch	

### 13A Connection Units





Part No.	Description	
WMSU83	Unswitched	
WMSU83FO	With Flex Outlet	
WMSSU83	Switched DP	
WMSSU83FO	Unswitched with Flex Outlet	
WMSSU83N	Switched with LED indicator	
WMSSU83FON	Switched with LED indicator with Flex Outlet	

### **DP** Switches





Part No.	Description	
WMDP84	DP Switch 20A	
WMDP84FO	With Flex Outlet 20A	
WMDP84N	With LED indicator	
WMDP84FON	With LED Indicator + Flex Outlet	
WMDP50N	DP Switch + Neon 50A	
WMDP50VN	With LED indicator 50A	

# Triple Pole Fan Isolators



Part No.	Description	
WMPS3PI	TP Fan Isolator Switch	
WMPS3PIF	TP Fan Isolator Switch with	
	Fan Symbol	

# Cooker Control Switches



Part No.	Description	
WMCC50	2 Gang DP + 13A Switched Socket	
WMCC50N	2 Gang DP + 13A Switched Socket + Neons	
WMP50FO	Cooker Cable Outlet with Terminals	

# **Shaver Outlets**



Part No.	Description	
WMSO100	Dual Volt Shaver Outlet	

# Flex Outlet Frontplate



Part No.	Description	
WMP2FO	Flex Outlet Plate 20A	

# Data, Telephone & TV Outlets





Part No.	Description
WMBTM	BT Master Telephone Outlet
WMBTS	BT Secondary Telephone Outlet
WMTVM	Single Co-ax TV Socket Outlet Male
WMTVF	Single Co-ax TV Socket Outlet Female
WMSAT	Single F Type Satellite Outlet Screened
WMDX	Double TV & FM/DAB Co-ax Outlet
WMTX	Triplex TV/FM/SAT Outlet
WMQX	Quadplexer TV, FM/DAB, Satellite 1 & Satellite 2 Outlet
WMRJ45	RJ45 Socket
WMRJ11	RJ11 Socket

### Dimmer Switches





Part No.	Description	
WMDS1	1 Gang Dimmer 400W	
WMDS2	2 Gang Dimmer 250W	
WMDS3	3 Gang Dimmer 250W	
WMDS4	4 Gang Dimmer 250W	

# Blank Plates



Part No.	Description	
WMP1	Single Blank Plate	
WMP2	Twin Blank Plate	

# White Wiring Accessories



Klick Lighting



Klik is a secure lighting and control connection system that provides simultaneous mechanical and electrical connection in one plug.

Luminaires can be connected in seconds in absolute safety, without circuit isolation. All live contacts are inaccessible and the earth connection is made before any other.

Part No.	Description	Dimensions mm	
Plug-In Ceil	ing Roses 6A		
PCR2000	3 Pin Ceiling Rose	75 Dia x 44mm	
A1	Cover	75 Dia x 44mm	
Plugs 6A			
P22	3 Pin Plug	57 x 25 x 25mm	
Socket Outlets 6A			
<b>S21</b>	Ultra Flush Socket	86 x 36 x 1.5mm	
<b>S26</b>	Architrave Socket	86x33x6mm	
S27	Round Socket	74 Dia x 7mm	
528	Ultra Flush Round Socket	86 Dia x 1.5mm	

Klick AX - 4 Pin



Klik 6A pre-wired plug in ceiling roses are used to coennect luminaires to a fixed wiring installation. Auxiliary contact available, a typical use is for emergency lighting.

Klik 4 pin plugs are used to connect into the klik 4 pin sockets giving a pluggable connection to

Part No.	Description	Dimensions mm	
Plug-In Ceil	ling Roses 6A		
CR64AX	CR64AX 4-Pin - White		
CR64AX/R	CR64AX/R 4-Pin - Red		
A1	Cover - White	75 Dia x 44mm	
A1/R	Cover - Red	75 Dia x 44mm	
Plugs 6A			
P64AX	4 Pin Plug - White	57 x 55 x 44mm	
P64AXR	4 Pin Plug - Red	57 x 55 x 44mm	
Socket Out	lets 6A		
S64AX	Round Socket	74 Dia x 7mm	
<b>S26</b>	1 Gang Square Socket	86 x 86 x 9mm	

Pre-Wired Systems



Klik 3 or 4 pin 6A pre-wired plugs are used to connect luminaires to a klik rose or marshalling box.

Lighting Part No.	AX Part No.	Length
-	-In Ceiling Roses h 0.75mm² PVC fl	
PCR2000/1.0	CR64AX/1.0	1 Metre
PCR2000/2.0	CR64AX/2.0	2 Metre
PCR2000/3.0	CR64AX/3.0	3 Metre
PCR2000/4.0	CR64AX/4.0	4 Metre
<b>Pre-Wired Plug</b> Ceiling Rose wit	s <b>6A</b> h 0.75mm² PVC fl	exible cord.
P22/1.0	P64AX/1.0	1 Metre
P22/2.0	P64AX/2.0	2 Metre
P22/3.0	P64AX/3.0	3 Metre
P22/4.0	P64AX/4.0	4 Metre
For Red AA Plue	gs add ' <b>R'</b> to code	e.g. <b>P64AXR/1.0</b>

# Lighting, Connection & Controls

Klik marshalling boxes are used in conjunction with Klik 3 and 4 pin plugs to connect luminaires within an area. The Klik marshalling box can be separated into two independently switched circuits. These circuits can be controlled via wall switch or occupancy sensor.

Part No.	Description	H x W x D mm		
KLDS4	4 Outlets	73 x 222 x 238mm		
KLDS6	6 Outlets	73 x 222 x 288mm		
KLDS8	8 Outlets	73 x 222 x 338mm		
KLDS10	10 Outlets	73 x 222 x 388mm		
KLDS12	12 Outlets	73 x 222 x 438mm		



# Occupancy Sensors

Hager occupancy sensors come complete with integral photocell and the facility for wall switch override.

- Can be progammed for presence or absense.
- Range 7m diameter for large movements, 5m diameter for small movements.
- Factory presets, lux=400, time=20 min, presence detection.
- EEK001 programming tool is easy to use with 2 memory settings to enable repeatability.

Standard Part No.	Pre-Wired Part No.	Description
EEK510B	EEK513W	Standard Occupancy Sensor
EEK520B	EEK523W	Digital Occupancy Sensor
EEK005		Surface Mount Kit
EEK001		Programming Tool
EEK002		Remote Control





# Hartland

A popular collection with stylish slim front plates to complement today's interiors. Available in nine elegant finishes with complementary switch insert finishes and visible fixings.

- Nine elegant finishes with complementary switch insert finishes.
- Standard box-fix electrical accessories.
- Grid & EuroFix options also available.





# Socket Outlets

Description	Bright Stainless	Satin Stainless	Satin Chrome	Polished Brass	Satin Brass
1 Gang 13A DP Switched	73 SS1 BC - #	74 SS1 SS - #	76 SS1 SC - #	71 SS1 PB - #	72 SS1 SB - #
2 Gang 13A DP Switched	73 SS2 BC - #	74 SS2 SS - #	76 SS2 SC - #	71 SS2 PB - #	72 SS2 SB - #
1 Gang 2A Unswitched	73 US2 #	74 US2 #	76 US2 #	71 US2 #	72 US2 #
1 Gang 5A Unswitched	73 US5 #	74 US5 #	76 US5 #	71 US5 #	72 US5 #
1 Gang 13A Unswitched	73 US13 #	74 US13 #	76 US13 #	71 US13 #	72 US13 #
2 Gang 13A Unswitched	73 US99 #	74 US99 #	76 US99 #	71 US99 #	72 US99 #
2 Gang 13A SP Switched + USBx2	73 SS2USB BC - #	74 SS2USB SS - #	76 SS2USB SC - #	71 SS2USB PB - #	72 SS2USB SB - #
Shaver Socket (Dual Voltage)	73 SHS #	74 SHS #	76 SHS #	71 SHS #	72 SHS #





# Switches & Toggles

Description	Bright Stainless	Satin Stainless	Satin Chrome	Polished Brass	Satin Brass
1 Gang 2 Way 10AX Rocker	73 R21 BC - #	74 R21 SS - #	76 R21 SC - #	71 R21 PB - #	72 R21 SB - #
2 Gang 2 Way 10AX Rocker	73 R22 BC - #	74 R22 SS - #	76 R22 SC - #	71 R22 PB - #	72 R22 SB - #
3 Gang 2 Way 10AX Rocker	73 R23 BC - #	74 R23 SS - #	76 R23 SC - #	71 R23 PB - #	72 R23 SB - #
4 Gang 2 Way 10AX Rocker	73 R24 BC - #	74 R24 SS - #	76 R24 SC - #	71 R24 PB - #	72 R24 SB - #
6 Gang 2 Way 10AX Rocker	73 R26 BC - #	74 R26 SS - #	76 R26 SC - #	71 R26 PB - #	72 R26 SB - #
1 Gang 2 Way 20AX Toggle	73 T21	74 T21	76 T21	71 T21	72 T21
2 Gang 2 Way 20AX Toggle	73 T22	74 T22	76 T22	71 T22	72 T22
3 Gang 2 Way 20AX Toggle	73 T23	74 T23	76 T23	71 T23	72 T23
4 Gang 2 Way 20AX Toggle	73 T24	74 T24	76 T24	71 T24	72 T24
1 Gang Triple Pole 10A Rocker	73 TP ## - #	74 TP ## - #	76 TP ## - #	71 TP ## - #	72 TP ## - #











# Double Pole Switches

Description	Bright Stainless	Satin Stainless	Satin Chrome	Polished Brass	Satin Brass
1 Gang 20A DP Rocker	73 DP BC - #	74 DP SS - #	76 DP SC - #	71 DP PB - #	72 DP SB - #
1 Gang 20A DP Rocker + Neon	73 DPN BC - #	74 DPN SS - #	76 DPN SC - #	71 DPN PB - #	72 DPN SB - #
1 Gang 20A DP Rocker + Neon + Cable Out	73 DPNC BC - #	74 DPNC SS - #	76 DPNC SC - #	71 DPNC PB - #	72 DPNC SB - #
1 Gang 45A DP Red Rocker	73 45 #	74 45 #	76 45 #	71 45 #	72 45 #
1 Gang 45A DP Red Rocker + Neon	73 45N #	74 45N #	76 45N #	71 45N #	72 45N #
1 Gang Vertical 45A DP Red Rocker + Neon	73 45V #	74 45V #	76 45V #	71 45V #	72 45V #
1 Gang 45A DP Red Rocker + Neon + 13A Switched Socket	73 45SS1 BC - #	74 45SS1 SS - #	76 45SS1 SC - #	71 45SS1 PB - #	72 45SS1 SB - #

# 13A Fused Connection Units

Description	Bright Stainless	Satin Stainless	Satin Chrome	Polished Brass	Satin Brass
1 Gang 13A Fused Spur DP	73 SP BC - #	74 SP SS - #	76 SP SC - #	71 SP PB - #	72 SP SB - #
1 Gang 13A Fused Spur DP + Neon	73 SPN BC - #	74 SPN SS - #	76 SPN SC - #	71 SPN PB - #	72 SPN SB - #
1 Gang 13A Fused Spur DP + Neon + Cable Out	73 SPNC BC - #	74 SPNC SS - #	76 SPNC SC - #	71 SPNC PB - #	72 SPNC SB - #
1 Gang 13A Fuse Only	73 FO BC - #	74 FO SS - #	76 FO SC - #	71 FO PB - #	72 FO SB - #
1 Gang 13A Fuse + Cable Outlet	73 FOC BC - #	74 FOC SS - #	76 FOC SC - #	71 FOC PB - #	72 FOC SB - #





# Telephone, Data & TV Outlets

Description	Bright Stainless	Satin Stainless	Satin Chrome	Polished Brass	Satin Brass
1 Gang Telephone Master	73 TCM #	74 TCM #	76 TCM #	71 TCM #	72 TCM #
1 Gang Telephone Slave	73 TCS #	74 TCS #	76 TCS #	71 TCS #	72 TCS #
1 Gang RJ12 Outlet - Unshielded	73 J12 #	74 J12 #	76 J12 #	71 J12 #	72 J12 #
2 Gang RJ12 Outlet - Unshielded	73 2J12 #	74 2J12 #	76 2J12 #	71 2J12 #	72 2J12 #
1 Gang RJ45 CAT 5E Outlet - Unshielded	73 J45 #	74 J45 #	76 J45 #	71 J45 #	72 J45 #
2 Gang RJ45 CAT 5E Outlet - Unshielded	73 2J45 #	74 2J45 #	76 2J45 #	71 2J45 #	72 2J45 #
1 Gang Non Isolated TV 1 /In/1 Out	73 TV #	74 TV #	76 TV #	71 TV #	72 TV #
2 Gang Non Isolated TV 2 In/2 Out	73 TV2 #	74 TV2 #	76 TV2 #	71 TV2 #	72 TV2 #
2 Gang Isolated TVFM 1 In/2 Out	73 TVFM #	74 TVFM #	76 TVFM #	71 TVFM #	72 TVFM #
1 Gang Isolated TV 1 In/1 Out	73 TVI #	74 TVI #	76 TVI #	71 TVI #	72 TVI #
1 Gang TV + 1 Gang Satellite	73 TVSAT #	74 TVSAT #	76 TVSAT #	71 TVSAT #	72 TVSAT #
1 Gang Non Isolated Satellite	73 SATN #	74 SATN #	76 SATN #	71 SATN #	72 SATN #
1 Gang Isolated Satellite	73 SATI #	74 SATI #	76 SATI #	71 SATI #	72 SATI #











# Dimmer Switches

Description	<b>Bright Stainless</b>	Satin Stainless	Satin Chrome	Polished Brass	Satin Brass
1 Gang 2 Way 400W	73 1X40	74 1X40	76 1X40	71 1X40	72 1X40
2 Gang 2 Way 400W	73 2X40	74 2X40	76 2X40	71 2X40	72 2X40
3 Gang 2 Way 400W	73 3X40	74 3X40	76 3X40	71 3X40	72 3X40
4 Gang 2 Way 300W	73 4X40	74 4X40	76 4X40	71 4X40	72 4X40
1 Gang 2 Way 600W	73 1X60	74 1X60	76 1X60	71 1X60	72 1X60
1 Gang 2 Way 1000W	73 1X1K	74 1X1K	76 1X1K	71 1X1K	72 1X1K
1 Gang 100W LED 2 Way	73 1XLEDITB100	74 1XLEDITB100	76 1XLEDITB100	71 1XLEDITB100	72 1XLEDITB100
2 Gang 100W LED 2 Way	73 2XLEDITB100	74 2XLEDITB100	76 2XLEDITB100	71 2XLEDITB100	72 2XLEDITB100
3 Gang 100W LED 2 Way	73 3XLEDITB100	74 3XLEDITB100	76 3XLEDITB100	71 3XLEDITB100	72 3XLEDITB100
4 Gang 100W LED 2 Way	73 4XLEDITB100	74 4XLEDITB100	76 4XLEDITB100	71 4XLEDITB100	<b>72 4XLEDITB100</b>



# Blank Plates

Description	<b>Bright Stainless</b>	Satin Stainless	Satin Chrome	Polished Brass	Satin Brass
Single Plate	73 BPS	74 BPS	76 BPS	71 BPS	72 BPS
Double Plate	73 BPD	74 BPD	76 BPD	71 BPD	72 BPD



# EuroFix Apertured Plates

Description	Bright Stainless	Satin Stainless	Satin Chrome	Polished Brass	Satin Brass
1 Module EuroFix	73 EURO1	74 EURO1	76 EURO1	71 EURO1	72 EURO1
2 Module EuroFix	73 EURO2	74 EURO2	76 EURO2	71 EURO2	72 EURO2
3 Module EuroFix	73 EURO3	74 EURO3	76 EURO3	71 EURO3	<b>72 EURO3</b>
4 Module EuroFix	73 EURO4	74 EURO4	76 EURO4	71 EURO4	72 EURO4





### Sheer

Sheer's minimalist flat plate switches and sockets meld seamlessly into today's interiors. Mixing box fix with grid, allows it to be very flexible for different areas of a project and costs can be minimised without losing continuity of design.

- Minimalist, modern flat plate.
- Nine fantastic finishes.
- Standard box-fix electrical accessories.
- Grid & EuroFix options also available.





# Socket Outlets

	B 1 1 2 2 1 1		0.11.01		
Description	Bright Stainless	Satin Stainless	Satin Chrome	Polished Brass	Satin Brass
1 Gang 13A DP Switched	83 SS1 BC - #	84 SS1 SS - #	86 SS1 SC - #	81 SS1 PB - #	82 SS1 SB - #
2 Gang 13A DP Switched	83 SS2 BC - #	84 SS2 SS - #	86 SS2 SC - #	81 SS2 PB - #	82 SS2 SB - #
1 Gang 2A Unswitched	83 US2 #	84 US2 #	86 US2 #	81 US2 #	82 US2 #
1 Gang 5A Unswitched	83 US5 #	84 US5 #	86 US5 #	81 US5 #	82 US5 #
1 Gang 13A Unswitched	83 US13 #	84 US13 #	86 US13 #	81 US13 #	82 US13 #
2 Gang 13A Unswitched	83 US99 #	84 US99 #	86 US99 #	81 US99 #	82 US99 #
2 Gang 13A SP Switched + USBx2	83 SS2USB BC - #	84 SS2USB SS - #	86 SS2USB SC - #	81 SS2USB PB - #	82 SS2USB SB - #
Shaver Socket (Dual Voltage)	83 SHS #	84 SHS #	86 SHS #	81 SHS #	82 SHS #





# Switches & Toggles

Description	Bright Stainless	Satin Stainless	Satin Chrome	Polished Brass	Satin Brass
1 Gang 2 Way 10AX Rocker	83 R21 BC - #	84 R21 SS - #	86 R21 SC - #	81 R21 PB - #	82 R21 SB - #
2 Gang 2 Way 10AX Rocker	83 R22 BC - #	84 R22 SS - #	86 R22 SC - #	81 R22 PB - #	82 R22 SB - #
3 Gang 2 Way 10AX Rocker	83 R23 BC - #	84 R23 SS - #	86 R23 SC - #	81 R23 PB - #	82 R23 SB - #
4 Gang 2 Way 10AX Rocker	83 R24 BC - #	84 R24 SS - #	86 R24 SC - #	81 R24 PB - #	82 R24 SB - #
6 Gang 2 Way 10AX Rocker	83 R26 BC - #	84 R26 SS - #	86 R26 SC - #	81 R26 PB - #	82 R26 SB - #
1 Gang 2 Way 20AX Toggle	83 T21	84 T21	86 T21	81 T21	82 T21
2 Gang 2 Way 20AX Toggle	83 T22	84 T22	86 T22	81 T22	82 T22
3 Gang 2 Way 20AX Toggle	83 T23	84 T23	86 T23	81 T23	82 T23
4 Gang 2 Way 20AX Toggle	83 T24	84 T24	86 T24	81 T24	82 T24
1 Gang Triple Pole 10A Rocker	83 TP ## - #	84 TP ## - #	86 TP ## - #	81 TP ## - #	82 TP ## - #











### Double Pole Switches

Description	Bright Stainless	Satin Stainless	Satin Chrome	Polished Brass	Satin Brass
1 Gang 20A DP Rocker	83 DP BC - #	84 DP SS - #	86 DP SC - #	81 DP PB - #	82 DP SB - #
1 Gang 20A DP Rocker + Neon	83 DPN BC - #	84 DPN SS - #	86 DPN SC - #	81 DPN PB - #	82 DPN SB - #
1 Gang 20A DP Rocker + Neon + Cable Out	83 DPNC BC - #	84 DPNC SS - #	86 DPNC SC - #	81 DPNC PB - #	82 DPNC SB - #
1 Gang 45A DP Red Rocker	83 45 #	84 45 #	86 45 #	81 45 #	82 45 #
1 Gang 45A DP Red Rocker + Neon	83 45N #	84 45N #	86 45N #	81 45N #	82 45N #
1 Gang Vertical 45A DP Red Rocker + Neon	83 45V #	84 45V #	86 45V #	81 45V #	82 45V #
1 Gang 45A DP Red Rocker + Neon + 13A Switched Socket	83 45SS1 BC - #	84 45SS1 SS - #	86 45SS1 SC - #	81 45SS1 PB - #	82 45SS1 SB - #

# 13A Fused Connection Units

Description	Bright Stainless	Satin Stainless	Satin Chrome	Polished Brass	Satin Brass
1 Gang 13A Fused Spur DP	83 SP BC - #	84 SP SS - #	86 SP SC - #	81 SP PB - #	82 SP SB - #
1 Gang 13A Fused Spur DP + Neon	83 SPN BC - #	84 SPN SS - #	86 SPN SC - #	81 SPN PB - #	82 SPN SB - #
1 Gang 13A Fused Spur DP + Neon + Cable Out	83 SPNC BC - #	84 SPNC SS - #	86 SPNC SC - #	81 SPNC PB - #	82 SPNC SB - #
1 Gang 13A Fuse Only	83 FO BC - #	84 FO SS - #	86 FO SC - #	81 FO PB - #	82 FO SB - #
1 Gang 13A Fuse + Cable Outlet	83 FOC BC - #	84 FOC SS - #	86 FOC SC - #	81 FOC PB - #	82 FOC SB - #





# Telephone, Data & TV Outlets

Description	Bright Stainless	Satin Stainless	Satin Chrome	Polished Brass	Satin Brass
1 Gang Telephone Master	83 TCM #	84 TCM #	86 TCM #	81 TCM #	82 TCM #
1 Gang Telephone Slave	83 TCS #	84 TCS #	86 TCS #	81 TCS #	82 TCS #
1 Gang RJ12 Outlet - Unshielded	83 J12 #	84 J12 #	86 J12 #	81 J12 #	82 J12 #
2 Gang RJ12 Outlet - Unshielded	83 2J12 #	84 2J12 #	86 2J12 #	81 2J12 #	82 2J12 #
1 Gang RJ45 CAT 5E Outlet - Unshielded	83 J45 #	84 J45 #	86 J45 #	81 J45 #	82 J45 #
2 Gang RJ45 CAT 5E Outlet - Unshielded	83 2J45 #	84 2J45 #	86 2J45 #	81 2J45 #	82 2J45 #
1 Gang Non Isolated TV 1 In/1 out	83 TV #	84 TV #	86 TV #	81 TV #	82 TV #
2 Gang Non Isolated TV 2 In/2 out	83 TV2 #	84 TV2 #	86 TV2 #	81 TV2 #	82 TV2 #
2 Gang Isolated TVFM 1 In/2 Out	83 TVFM #	84 TVFM #	86 TVFM #	81 TVFM #	82 TVFM #
1 Gang Isolated TV 1 In/1 Out	83 TVI #	84 TVI #	86 TVI #	81 TVI #	82 TVI #
1 Gang TV + 1 Gang Satellite	83 TVSAT #	84 TVSAT #	86 TVSAT #	81 TVSAT #	82 TVSAT #
1 Gang Non Isolated Satellite	83 SATN #	84 SATN #	86 SATN #	81 SATN #	82 SATN #
1 Gang Isolated Satellite	83 SATI #	84 SATI #	86 SATI #	81 SATI #	82 SATI #











# Dimmer Switches

Description	<b>Bright Stainless</b>	Satin Stainless	Satin Chrome	Polished Brass	Satin Brass
1 Gang 2 Way 400W	83 1X40	84 1X40	86 1X40	81 1X40	82 1X40
2 Gang 2 Way 400W	83 2X40	84 2X40	86 2X40	81 2X40	82 2X40
3 Gang 2 Way 400W	83 3X40	84 3X40	86 3X40	81 3X40	82 3X40
4 Gang 2 Way 300W	83 4X40	84 4X40	86 4X40	81 4X40	82 4X40
1 Gang 2 Way 600W	83 1X60	84 1X60	86 1X60	81 1X60	82 1X60
1 Gang 2 Way 1000W	83 1X1K	84 1X1K	86 1X1K	81 1X1K	82 1X1K
1 Gang 100W LED 2 Way	83 1XLEDITB100	84 1XLEDITB100	86 1XLEDITB100	81 1XLEDITB100	82 1XLEDITB100
2 Gang 100W LED 2 Way	83 2XLEDITB100	84 2XLEDITB100	86 2XLEDITB100	81 2XLEDITB100	82 2XLEDITB100
3 Gang 100W LED 2 Way	83 3XLEDITB100	84 3XLEDITB100	86 3XLEDITB100	81 3XLEDITB100	82 3XLEDITB100
4 Gang 100W LED 2 Way	83 4XLEDITB100	84 4XLEDITB100	86 4XLEDITB100	81 4XLEDITB100	82 4XLEDITB100



# EuroFix Apertured Plates

 		•			
Description	Bright Stainless	Satin Stainless	Satin Chrome	Polished Brass	Satin Brass
1 Module EuroFix	83 EURO1	84 EURO1	86 EURO1	81 EURO1	82 EURO1
2 Module EuroFix	83 EURO2	84 EURO2	86 EURO2	81 EURO2	82 EURO2
3 Module EuroFix	83 EURO3	84 EURO3	86 EURO3	81 EURO3	82 EURO3
4 Module EuroFix	83 EURO4	84 EURO4	86 EURO4	81 EURO4	82 EURO4

**84 BPS** 

**84 BPD** 

Satin Chrome

86 BPS

86 BPD

Polished Brass

81 BPS

**81 BPD** 

Satin Brass

82 BPS

82 BPD



Blank Plates Description

Single Plate

Double Plate

Bright Stainless Satin Stainless

**83 BPS** 

83 BPD

# Hamilton

### Hartland CFX

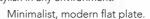
Slim and elegant with soft rounded edges, the Hartland CFX® range helps provide the finishing touch to any project. The faceplates are firmly held in place to the back frame with a patented 4 point clipping system, concealing the fixings for a seamless finish.



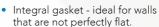
- Superb finishes others available on request.
- Choice of complementary switch insert finishes.
- Concealed fixing (CFX).
- Grid & EuroFix options also available.

# Sheer CFX

Sheer CFX® are simple and elegant flat-plate switches and sockets. The range features Hamilton's patented CFX 4-point face plate clipping system allowing concealed fixing for a clean and contemporary finish that looks stylish in any environment.



- Six standard finishes others available on request.
- Concealed fixing (CFX).



 Grid & EuroFix options also available.

# Hartland CFX® Colours

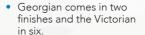
Hartland CFX® Colours range will enhance any surroundings and its patented concealed fixing system affords seamless styling and sophistication. The sleek finish is attractive and tactile, whilst the practical robust Polycarbonate provides a lower priced alternative to the metal designs



- A member of the Hartland 'family'.
- Concealed fixing (CFX).
- Further flexibility for the cost-conscious designer.
- Grid & EuroFix options also available

### Cheriton

Capturing all the charm and elegance of the Georgian and Victorian period. The plates are traditional cast brass with a choice of finishes. The range consists of two designs, Georgian rope-edge and Victorian plain.





 Standard box-fix electrical accessories.

# Perception CFX®

The Perception CFX® range of concealed fixing electrical wiring accessories with snap-on clear front plates, is cleverly designed to insert your own wall paper or alternatively the supplied template can be painted, thereby blending discreetly into the interior decor.



- Clear plate blends into decor.
- Concealed fixing (CFX) throughout the range.
- Accommodates your own choice of wall covering.
- Grid & EuroFix options also available.

# Linea-Scala CFX®

Sleek and stylish with a delicate steppededge frame adds a classic touch to this plate with hidden fixings. A separate back frame and our patented 4 point face plate clipping system allow the option of matching or contrasting elements.



- Six standard finishes others available on request.
- Two-part plate for 'mix and match'.



- Concealed fixing (CFX).
- Grid & EuroFix options also available.

# Linea-Duo CFX®

Simple and elegant with a minimalist straight frame design. A separate back frame and our patented 4 point face plate clipping system allow the option of matching or contrasting elements.



- Minimal depth and a modern look.
- Concealed fixing (CFX).
- Six standard finishes others available on request.
- Two-part plate for 'mix and
- Grid & EuroFix options also available

# Linea-Rondo CFX®

Modern and elegant two-part plate with curved edge frame and hidden fixings. A separate back frame and our patented 4 point face plate clipping system allow the option of matching or contrasting elements.



- Minimal depth & a modern look.
- Six standard finishes others available on request.
- Concealed fixing (CFX)
- Two-part plate for 'mix and match'
- Grid & EuroFix options also available.

# Linea-Georgian CFX®


Stylish and attractive with a Georgian rope frame design adds interest to these two-part plates. Three standard stunning front plate finishes and two frame and insert finishes give an extensive choice of combinations.



- Minimal depth and a classic
- Two-part plate for 'mix and match'
- Concealed fixing (CFX)
- Grid & EuroFix options also

# Linea-Perlina CFX®

Elegant and classic with a beaded frame design adds a touch of class. Three standard stunning front plate finishes and two frame and insert finishes give a limitless choice of combinations.



Two-part plate for 'mix and match'.



- Concealed fixing (CFX).
- Grid & EuroFix options also



# **Decorative Wiring**





Whatever the application, residential or commercial, Synergy offers a great blend of style, choice and functionality, together with countless features designed to make the installer's life easier... form and function in perfect harmony.



# Moulded Switches & Sockets



# Curved Edge Range

The Curved Edge Range of switches and sockets from Knightsbridge have a gently contoured 7mm plate with soft rounded edges. Supplied with matching screw cap covers and manufactured to the latest British Standards





### Socket Outlets





Part No.	Description
CU7000U	13A 1G Unswitched
CU9000U	13A 2G Unswitched
CU9000	13A 2G DP Switched
CU9000S	13A 2G SP Switched
CU7000	13A 1G DP Switched
CU7000S	13A 1G SP Switched
CU9903	13A 1G with USB Charger (2.1A)
CU9904	13A 2G with Dual USB Charger (3.1A)
CU5U	5A 1G Unswitched Round Pin

**DP** Switches





Part No.	Description
CU8341	20A
CU8341N	20A with Neon
CU8331	45A
CU8331N	45A with Neon
CU8332	45A (2G Plate)
CU8332N	45A with Neon (2G Plate)

Flex Outlet Plate



Part No.	Description
CU8342	20A (Centre or Base Cable Exit/Entry)

**Description** 

Telephone Master Socket

Telephone Extension Socket

1G Modular Faceplate

2G Modular Faceplate

4G Modular Faceplate

Screened TV Coax Module

Screened SAT TV Module

Screened Quadplexer TV/SAT1/SAT2/FM DAB

Screened Triplexer TV/SAT/FM DAB

RJ11 Module

CAT5e Module

CAT6 Module

Telephone Extension Module

Telephone Master Module

Data, Telephone & TV

# 10AX Plate **Switches**





Part No.	Description
CU1000	1G 1-Way
CU2000	1G 2-Way
CU3000	2G 2-Way
CU4000	3G 2-Way
CU4101	4G 2-Way (1G Plate)
CU4100	4G 2-Way
CU4200	6G 2-Way
CU1200	Intermediate

# Triple Pole Fan



Part No.	Description
CU1100	Fan Isolator

# Isolator Switch





Part No.	Description
CU8333	45A Switch & 13A Socket Combo
CU8333N	45A Switch & 13A Socket Combo with Neons
CU8342	Cooker Connection Unit

### **Dimmers**

Part No.

CU7300

CU7400

CU1G

CU2G

CU4G

**NETTVSWH** 

**NETSATSWH** 

**NETQDWH** 

NETTRIWH

**NETRJ11WH** 

**NETCAT5WH** 

**NETCAT6WH** 

**NETBTSWH** 

NETBTMWH





Part No.	Description
CU2161	1G 40-400W (3-150W LED)
CU2162	2G 40-400W (3-150W LED)
CU2163	3G 40-400W (3-150W LED)
CU2164	4G 40-400W (3-150W LED)
CU1DIM	1G Plate with Cap
CU2DIM	2G Plate with Caps
VFR200M	10-200W (5-150W) Trailing Edge

# 13A Connection Units





Part No.	Description
CU6000	Unswitched
CU6000-3A	Unswitched (3A Fuse)
CU6000N	Unswitched with Neon
CU6300	Switched
CU6300N	Switched with Neon
CU6300F	Switched with Flex Outlet from Base
CU4200	10AX 6G 2-Way Switch
CU1200	10AX Intermediate Switch


# Shaver Socket



Part No.	Description
CU8900N	115/230V Shaver Socket with Neon

# Metal Sockets with USB







# White Moulded



# 13A Sockets





Part No.	Description
K2744WHI	2 Gang Integrated USB Sockets
K780WHI	1 Gang Unswitched Socket
K781WHI	2 Gang Unswitched Socket
K2757WHI	1 Gang DP Switch Socket
K2747WHI	2 Gang DP Switch Socket
K2737WHI	3 Gang DP Switch Socket
K2657WHI	1 Gang DP Switch Socket with Neon
K2647WHI	2 Gang DP Switch Socket with Neon
K2757D1WHI	1 Gang DP Switch Socket with Red Rocker
K2747D1WHI	2 Gang DP Switch Socket with Red Rocker
K2757D1RED	1 Gang DP Switch Socket - Red
K2747D1RED	2 Gang DP Switch Socket - Red
K2657D1RED	1 Gang DP Switch Socket - Red with Neon
K2746WHI	2 Gang DP Switch Socket with Outboard Rockers
K2746CEWHI	2 Gang DP Switch Socket with Outboard Rockers & Clean Earth
K2746D1WHI	2 Gang DP Switch Socket with Red Outboard Rockers

# 10A Plateswitches





Part No.	Description
K4870WHI	1 Gang 1 Way
K4871WHI	1 Gang 2 Way
K4872WHI	2 Gang 2 Way
K4873WHI	3 Gang 2 Way
K4874WHI	4 Gang 2 Way
K4879WHI	6 Gang 2 Way
K4875WHI	1 Gang Intermediate
K4876WHI	1 Gang 1 Way DP
K4878BWHI	1 Gang 2 Way Push Switch with Bell Symbol
K4878PWHI	1 Gang 2 Way Push Switch Marked Press
K4781WHI	1 Gang 2 Way with Wide Rocker
K4782WHI	2 Gang 2 Way with Wide Rockers
K4783WHI	3 Gang 2 Way with Wide Rockers
K4785WHI	1 Gang Intermediate with Wide Rocker
K4841WHI	1 Gang 2 Way Architrave Switch
K4842WHI	2 Gang 2 Way Architrave Switch

# **USB Sockets**





Part No.	Description
K5837WHI	USB Charging Module
K182WHI	1 Gang Euro Frontplate

# Round Pin Sockets





Part No.	Description
K770WHI	1 Gang Shuttered Unswitched 2A
K771WHI	1 Gang Shuttered Unswitched 5A
K2891WHI	1 Gang DP Shuttered Switchsocket 5A
K772WHI	1 Gang Shuttered Unswitched15A
K2893WHI	1 Gang DP Shuttered Switchsocket 15A
K2493WHI	1 Gang DP Shuttered Switchsocket with Neon 15A

# **DP** Switches





Part No.	Description
K5403WHI	DP Switch 20A
K5423WHI	with Neon 20A
K5423D1WHI	Neon & Red Rocker 20A
K5423WHWHI	Neon Marked Water Heater 20A
K5105WHI	Neon 32A
K5205WHI	On Large Plate 50A
K5215WHI	Neon On Large Plate 50A
K5215CKWHI	Neon Marked Cooker Large Plate 50A
K5215SHWHI	Neon Marked Shower Large Plate 50A
K5012WHI	Metal with Neon On Large Plate 50A
K5230WHI	Metal with Neon On Large Plate 50A

# 13A Connection Units





Part No.	Description
K337WHI	Unswitched
K337KOWHI	Unswitched with Tamperproof Screw
K377WHI	Unswitched with Neon
K1040WHI	Switched DP
K1040KOWHI	Switched DP with Tamperproof Screw
K1060WHI	Switched DP with Neon
K1060D1WHI	Switched DP with Neon & Red Rocker
K1030WHI	Switched DP with Front Flex Outlet
K1070WHI	Switched DP with Neon & Front Flex Outlet
K1070D1WHI	Switched DP with Neon & Front Flex Outlet & Red Rocker
K330WHI	Switched DP with Base Flex Outlet
K370WHI	Switched DP with Neon & Base Flex Outlet
K370D1WHI	Switched DP with Neon & Base Flex Outlet & Red Rocker
K2000	Padlock

# 20A Dual Switchs



Part No.	Description
K5208WHI	Controlling Dual Immersion Heaters
K5207WHI	With Neon for Controlling Dual Immersion Heaters

# Triple Pole Isolators



Part No.	Description
K4859WHI	TP Fan Isolator Switch
K4857WHI	TP Fan Isolator Switch with Lock & Key
K4858	Switchlock
K2000	Padlock

# 45A Cooker Controls



Part No.	Description		
K5040WHI	2 Gang DP Surface with 13A Switchsocket		
K5041WHI	2 Gang DP Surface with 13A Switchsocket & Neons		
K5060WHI	2 Gang DP Flush with 13A Switchsocket		
K5061WHI	2 Gang DP Surface with 13A Switchsocket & Neons		
K5011WHI	2 Gang Metal DP with 13A Switchsocket On Large Plate & Neons		
K5001WHI	2 Gang Metal DP with 13A Switchsocket & Neons On Large Plate		
K5045WHI	Cooker Connection Unit		

# Flex Outlets



Part No.	Description
K1090WHI	Flex Outlet Frontplate Unfused 20A

# White Moulded



# **Shaver Sockets**



Part No.	Description	
K700WHI	Shaver Socket Outlet Fused 220V-250V	
K701WHI	Dual Voltage Shaver Socket Outlet 115V/230V	

# Data, Telephone, TV & Audio







Part No.	Description		
K422WHI	1 Gang Telephone Master		
K427WHI	1 Gang Telephone Secondary		
K4817WHI	1 Gang RJ11 Phone Socket		
K3550WHI	Single Non-Isolated TV / Co-Axial		
K3552WHI	Twin TV / FM Diplexer		
K3521WHI	Single Isolated TV / Co-Axial Socket		
K3522WHI	Twin Isolated TV / Co-Axial Sockets		
K3525WHI	Single F Type Satellite Socket		
K3525D1WHI	Twin F Type Satellite Sockets		
K5801WHI	Euro 1 Module BNC 50 Ohm		
K5845WHI	Euro 1 Module RJ45 Cat5e (UTP)		
K5805WHI	Euro 1 Module Audio Binding Po Set (Twin Loudspeaker)		
K5806WHI	Euro 1 Module RCS to 110 Termination Set		
K5807WHI	Female HDMI Outlet		
K181WHI	Euro 1 Module Frontplate (1 Gang)		
K182WHI	Euro 2 Module Frontplate (1 Gang)		
K2740WHI	4 Gang 13A DP Combination Plate with TV/FM/DAB/SATx2 Quad, TV & Telephone		
K2741WHI	2 Gang 13A DP Combination Plate with 4x Euro Aperture		

# Low Voltage Dimmers





Part No.	Description
K1521WHILV	1 Gang 1 Way 300W / 240VA
K1522WHILV	2 Gang 2 Way 300W / 240VA
K1501WHILV	1 Gang 2 Way 500W / 400VA

# Push/Rotary Dimmers





Part No.	Description
Push Dimmers	
K1534WHI	1 Gang 2 Way 250W
K701WHI	1 Gang 2 Way 450W
<b>Rotary Dimmers</b>	
K1531WHI	1 Gang 1 Way 250W
K1532WHI	2 Gang 1 Way 250W
K1533WHI	2 Gang 2 Way 250W
K1511WHI	1 Gang 1 Way 450W

# Intelligent LED Dimmers



Part No.	Description
K1523WHILV	1 Gang 2 Way on Single Plate 40-300W/240VA/4-70W
K1524WHILV	1 Gang 2 Way on Double Plate 40-300W/240VA/4-70W

# Filtered Sockets



Part No.	Description		
K1816WHI	2 Gang DP Spike Switchsocket		
K1816KOWHI	2 Gang DP Spike with Tamperproof Screws		
K1826WHI	2 Gang DP Spike & RFI Switchsocket		
K1826KOWHI	2 Gang DP Spike & RFI with Tamperproof Screws		
K1800WHI	Replacement Filter Cassette		

# 13A Non-Standard Sockets



Part No.	Description		
K1257WHI	1 Gang DP Switch Socket		
K1246WHI	2 Gang DP Switch Socket		
K1257D1WHI	1 Gang DP Switch Socket with Red Rocker		
K1246D1WHI	2 Gang DP Switch Socket with Red Rockers		
K1246D1RED	2 Gang DP Switch Socket - Red		

# Blank Plates



Part No.	Description
K3827WHI	1 Gang Blank Plate
K3828WHI	2 Gang Blank Plate
K3825WHI	1 Gang Architrave Blank Plate
K5033WHI	Large Metal Blank Plate

# Surface Mounting Boxes



Part No.	Depth	Description
K2160WHI	16mm	1 Gang Logic Plus
K2161WHI	16mm	2 Gang Logic Plus
K2140WHI	30mm	1 Gang Logic Plus
K2142WHI	30mm	2 Gang Logic Plus
K2153WHI	30mm	3 Gang Logic Plus
K2151WHI	16mm	1 Gang Architrave Logic Plus
K2152WH	16mm	2 Gang Architrave Logic Plus
K2025WHI	35mm	Dual 1 Gang Logic Plus
K2031WHI	40mm	1 Gang Logic Plus
K2172WHI	40mm	2 Gang Logic Plus
2140WHI	32mm	1 Gang
2031WHI	44mm	1 Gang

# **PVC** Surface Mounting Boxes



Part No.	Depth	Description
2120WHI	19mm	1 Gang Square Corners
2180WHI	32mm	1 Gang for Oval Conduit Square Corners
2181WHI	32mm	1 Gang for Round Conduit Square Corners
2182WHI	32mm	2 Gang for Oval Conduit Square Corners
2183WHI	32mm	2 Gang for Round Conduit Square Corners
K2181WHI	32mm	1 Gang Logic Plus Round Corners
K2183WHI	32mm	2 Gang Logic Plus Round Corners
K2185WHI	32mm	3 Gang Logic Plus Round Corners

# Dimensions & Metalclad



# MK Dimensions

Specifically designed to be modular, the clip-on frontplate and functional module are individual component products - so you can order the parts separately to fit in with your build schedule.

MK Dimensions features the latest product innovations, including integrated USB sockets, LED dimmers and multimedia plates.

It has a stylish screwless design and flexible range of nine high quality finishes including metals and synthetics.













# Metalclad Plus™

# Plateswitches





Part No.	Description
K3591ALM	1 Gang 2 Way
K3592ALM	2 Gang 2 Way
K3593ALM	3 Gang 2 Way
K3781ALM	1 Gang 2 Way with Wide Rocker
K3782ALM	2 Gang 2 Way with Wide Rockers
K3091WHI	1 Gang 2 Way - White
K3092WHI	2 Gang 2 Way - White

# Lockable Switch & Sockets



Part No.	Description
K2435ALM	1 Gang 13A DP Key Operated Socket
K5252ALM	20A DP Key Operated Switch

# 13A Socket Outlets



Part No.	Description
K848ALM	1 Gang Unswitched Socket
K850ALM	2 Gang Unswitched Socket
K2977ALM	1 Gang DP Switchsocket
K2977D66ALM	1 Gang DP Switchsocket with Red Rocker
K2946ALM	2 Gang DP Switchsocket
K2946D6ALM	2 Gang DP Switchsocket with Red Rockers
K2477ALM	1 Gang DP Switchsocket with Neon
K2477D6ALM	1 Gang DP Switchsocket with Neon & Red Rocker
K2446ALM	2 Gang DP Switchsocket with Neons
K2446D6ALM	2 Gang DP Switchsocket with Neons & Red Rockers
K2945ALM	2 Gang DP Switchsocket with Outboard Rockers
K2945D6ALM	2 Gang DP Switchsocket with Red Outboard Rockers
K3077WHI	1 Gang DP Switchsocket - White
K3046WHI	2 Gang DP Switchsocket - White
K3045WHI	2 Gang DP Switchsocket with Outboard Rockers - White

All products have dual earth terminals and are supplied with metal surface mounting box.

# **DP** Switches





Part No.	Description
K5212ALM	DP Switch 20A
K5232ALM	with Neon 20A
K5242ALM	with Neon & Flex Outlet 20A
K5240ALM	with Neon 32A
K5230ALM	with Neon on Large Plate 45A

### 13A Connection Units





Part No.	Description
K954ALM	Unswitched
K954KOALM	Unswitched with Tamperproof Screw
K983ALM	Unswitched with Neon
K989ALM	Unswitched with Flex Outlet
K986ALM	Unswitched with Neon & Flex Outlet
K942ALM	DP Switched
K962ALM	DP Switched with Neon
K932ALM	DP Switched with Flex Outlet
K972ALM	DP Switched with Neon & Flex Outlet

All products supplied with metal surface mounting box.

# Weatherproof & Wireless



# Masterseal Plus<sup>TM</sup>

Masterseal Plus™ has been specifically developed for use in both outdoor and indoor environments, and where wiring devices and accessories would be at risk from penetration by dust or water. With a rating of IP66, Masterseal Plus™ offers total protection against

dust, and is protected against high pressure jets of water from any direction. Masterseal Plus™ sockets can seal around virtually any standard 13A plug - including moulded on plugs allowing safe connection for any appliance.

# IP66 13A Socket Outlets



Add suffix: **GRY** for Grey, **WHI** for White **BLK** for Black

Part No.	Description
K56480	1 Gang Unswitched Socket
K56481	2 Gang Unswitched Socket
K56486	1 Gang DP Switched Socket
K56482	2 Gang DP Switched Socket
K56488	2 Gang DP Switched Socket with Clear Cover
K56485	1 Gang Sp Unswitched Socket with Digital Timer

### **IP66 Switches**



Part No.	Description
K56400	10A 1 Gang 1 Way SP
K56401	10A 1 Gang 2 Way SP
K56402	10A 2 Gang 1 Way SP
K56406	10A 1 Gang 1 Way DP
K56407	10A 1 Gang 1 Way SP Push Switch with Bell Symbol
K56408	10A 1 Gang 2 Way SP Push Switch marked PRESS
K56409	20A 1 Gang 1 Way SP Push Switch marked PRESS

Add suffix:

**GRY** for Grey,

**WHI** for White

**BLK** for Black

### IP66 13A Connection Units



Add suffix: **GRY** for Grey, WHI for White **BLK** for Black

Part No.	Description
K56410	1 Gang DP Switched Connection
	Unit

# IP66 13A RCD Protected Socket Outlets



Add suffix: **GRY** for Grey, WHI for White **BLK** for Black

Part No.	Description
K56301	1 Gang DP RCD Socket 30mA Active
K56231	2 Gang SP RCD Socket 30mA Active
K56233	2 Gang SP RCD Socket 30mA Passive

# IP66 Lockable Switches



Add suffix: **GRY** for Grey, WHI for White BLK for Black

Part No.	Description
K56487	1 Gang DP Key Operated Socket 13A
K56425	1 Gang DP Key Operated Socket 20A

# Echo<sup>™</sup>

Echo™ is an innovative range of entirely wireless, batteryless and self-powered switches, only available from MK Electric.

Wireless - No wires offers the benefits of almost instant switch installation and total location flexibility, resulting in reduced costs and disruption as well as improved speed and ease of installation - invaluable for areas needing to re-arrange space periodically, eg commercial offices or those where the channelling of walls isn't permittable or feasible such as historic buildings or glass partition walls.

Batteryless - No batteries means low maintenance and low running costs. No need to buy, fit, replace or dispose of batteries, eliminating nuisance and waste for a more sustainable option.

Self Powered -The new echo range works by harvesting tiny amounts of ambient energy which power a switch (Transmitter) to send an RF signal to the Switch Receiver which is connected to the lighting circuit - operating lighting at ranges of up to 30 metres within typical buildings.

# Logic Plus

Part No.	Description
K48786WHI	1 Gang Switch Transmitter
K4789WHI	2 Gang Switch Transmitter
K4710P	Surface Mounted Pattress

# Metalclad Plus™

Part No.	Description
K3786ALM	1 Gang Switch Transmitter
K3787ALM	2 Gang Switch Transmitter

### Masterseal Plus™

Description
1 Gang Switch Transmitter
2 Gang Switch Transmitter
Enclosure for Small Load Receiver

### Switch Receivers

Part No.	Description
K5418R	Small Load Switch Receiver
K5413R	10A Switch Receiver

### Accessories

Part No.	Description
K5417R	Remote Control
K541R	Field Strength Indicator
K5414R	Repeater

# Gridswitch



# **GRID PLUS**

Modular switching and monitoring systems in attractive finishes.

# 10A Switch Modules



Part No.	Description	
K4881	1 Way SP Switch	
K4981	1 Way DP Switch	
K4882	2 Way SP Switch	
K4885	2 Way SP Push Switch	
K4885RED	2 Way SP Push Switch with Red Rocker	
K4885B	2 Way SP Push Switch with Bell Symbol	
K4885P	2 Way SP Push Switch Marked PRESS	
K4900	1 Way Retractive Switch	

Available in Black or White.

### Indicator Modules



Part No.	Description
K4889RED	Red Indicator Unit 200 - 250V Neon
K4889AMB	Amber Indicator Unit 200 - 250V Neon
K4889GRN	Green Indicator Unit 200 - 250V Neon
K4836RED	Red Indicator Unit 21 - 36V Filament
K4836AMB	Amber Indicator Unit 21 - 36V Filament
K4836GRN	Green Indicator Unit 21 - 36V Filament
Available in Blac	k or White.

20A Key Switch Modules



Part No.	Description
K4894	Intermediate Key Switch
K4898	2 Way SP Key Switch
K4898EL	2 Way SP Key Switch marked EMG LTG TEST
K4917	1 Way DP Key Switch
K4917EL	1 Way DP Key Switch marked EMG LTG TEST
K4918	2 Way SP Key Switch Biased One Way

Available in Black or White.

# 20A Switch Modules



Part No.	Description	
K4891	1 Way SP Switch	
K4891W	1 Way SP Switch with Window	
K4896	1 Way DP Switch*	
K4896RED	1 Way DP Switch with Red Rocker	
K4896N	1 Way DP Switch with Neon*	
K4896W	1 Way DP Switch with Window	
K4910	1 Way DP Push to Make Switch	
K4910RED	1 Way DP Push to Make Switch with Red Rocker	
K4915	1 Way DP Push to Break Switch	
K4915RED	1 Way DP Push to Break Switch with Red Rocker	
K4892	2 Way SP Switch	
K4892RED	2 Way SP Switch with Red Rocker	
K4892L	2 Way SP Switch with Integral Neon	
K4892W	2 Way SP Switch with Window	
K4899	2 Way & Off SP Switch	
K4899RED	2 Way & Off SP Switch with Red Rocker	
K4893	Intermediate Switch	
K4893RED	Intermediate Switch with Red Rocker	
A:I-I-I- I- DI	de au Mhita - *En avaya d Ma dulas Ayailah la	

Available in Black or White. \*Engraved Modules Available.

# Dimmer Switch Modules



Part No.	Description	
K4501LV	1 Module 40W/VA - 220W/180VA Max	
K4500LV	2 Module 60W/VA - 400W/320VA Max	
LED Dimmer Switch Module		
K4511LV	1 Module 2 Way 40-220W/180VA/4-70W	

Available in Black or White.

# Accessory Modules





Part No.	Description
K4520	Single Non Isolated TV Co-Axial Module
K4521	Single Isolated TV Co-Axial Module
K4000	Buzzer Unit 200 - 250V
K4001	Buzzer Unit 21 - 36V
K4880	Blank Insert
K4886	Cord Outlet 16A
K4890	Fuse Unit 13A
K4890KO	Fuse Unit with Tamperproof Screw 13A

# Grids



Part No.	Description
K3701	1 Gang
K3702	2 Gang
K3703	3 Gang
K3704	4 Gang
K3706	6 Gang

K3703/K3704/K3706 used in multiples for 6, 8, 9, 12, 18 & 24 Gang.

# **Cover Plates**





Part No.	Description
White Moulded	I
K3631WHI	1 Gang
K3632WHI	2 Gang
K3633WHI	3 Gang
K3634WHI	4 Gang
K3636WHI	6 Gang
K3638WHI	8 Gang
K3639WHI	9 Gang
Metal Clad	
K3491ALM	1 Gang
K3492ALM	2 Gang
K3493ALM	3 Gang
K3494ALM	4 Gang
K3496ALM	6 Gang
K3498ALM	8 Gang
K3499ALM	9 Gang
K3502ALM	12 Gang
K3508ALM	18 Gang
K3514ALM	24 Gang

# Mounting Boxes with Knockouts



Part No.	Description
Logic Plus	
K891ALM	1/2 Gang
K892ALM	3/4 Gang
K893ALM	6/8 Gang
K895ALM	12 Gang
Metal Clad Plus	
K8891ALM	1/2 Gang
K8892ALM	3/4 Gang
K8893ALM	6/8 Gang
K8895ALM	12 Gang

# Metalclad

# Schneider Electric

# Metalclad

10AX

**Plateswitches** 

### **Exclusive Metalclad**

The Exclusive Metalclad range has been built to perform. The strong industrial design supported by a robust technical specification makes this range the perfect choice for a variety of commercial and public buildings. Popular trends in the domestic market for modern loft style interiors also provide the perfect backdrop for this range.

Part No.	Description
GMC1315	1 Gang Unswitched Socket
GMC1325	2 Gang Unswitched Socket
GMC131SS	1 Gang DP Switched Socket
GMC132SS	2 Gang DP Switched Socket



OP Switches



Part No.	Description			
GMC612	1 Gang 2 Way			
GMC622	2 Gang 2 Way			
GMC632	3 Gang 2 Way			
GMCINT	1 Gang Intermediate			

All products supplied with metal surface box.

Description			
DP Switch 20A			
With Neon 20A			
DP Switch 50A			
With Neon 50A			
With Neon on Large Plate 50A			

All products supplied with metal surface box.

# 10AX Fused Connection Units



P Switches	6	100
	0	0
		- 3

Part No.	Description			
GMC13SP	Unswitched			
GMC13SPN	Unswitched with Neon			
GMC13SPF	Unswitched with Flex Outlet			
GMC13SPNF	Unswitched with Neon & Flex Outlet			
GMC13SSP	Switched DP			
GMC13SSPN	Switched DP with Neon 13A			
GMC13SSPF	Switched DP with Flex Outlet			
GMC13SSPNF	Switched DP with Neon & Flex Outlet			

All products supplied with metal surface mounting box.

Part No.	Description	
GMCB1	1 Gang Blank Plate	
GMCB2	2 Gang Blank Plate	

# Ultimate Screwless Flat Plate



Indulge in ultimate luxury with seamless lines and no visible screws. Combining fashion and functionality, the Ultimate Screwless flat plate range provides the perfect solution for customers looking for a cutting edge modern design with the latest installation features and benefits.

### Ultimate Low Profile



Ultimate low profile offers a contemporary and refreshing twist on traditional designs with its softly curved edge and quality metal finishes. With its forgiving 5mm plate depth to accommodate uneven wall surfaces, it is also an ideal solution for remodel and renovation projects.

# Ultimate Flat Plate



Add that special touch to any interior - Ultimate flat plate combines superior engineering with 1.5mm ultra slim, ultra chic flat plate design. The comprehensive array of finishes ensures that you will always find the perfect compliment to your design.

# Weatherproof

# Exclusive Weatherproof Range

The Exclusive weatherproof accessories are tough, durable options for outdoor or more arduous environments. Socket outlets are IP55 rated for even greater weather resistance.

The smooth curved design also delivers on aesthetic appeal whilst providing a high performance application.



# Ultimate Grid



The comprehensive ULTIMATE grid system has been specially designed to bring beauty and style to commercial and residential spaces.

With a vast array of modules to choose from, including data and communications, ULTIMATE grid can provide the ideal solution for highly technical specifications

# White Moulded



# Socket Outlets





Exclusive Part No.	Lisse Part No.	Ultimate Part No.	Description
GSKT1G	GGBL3050	GU3050	1 Gang Unswitched Socket
GSKT2G	GGBL3060	GU3060	2 Gang Unswitched Socket
GSKTSW1G	GGBL3010	GU3010	1 Gang SP Switched Socket
-	GGBL3010D	GU3010D	1 Gang DP Switched Socket
GSKTSW2G	GGBL3020	GU30220	2 Gang SP Switched Socket
GSKTSWDP2G	GGBL3020D	GU3020D	2 Gang DP Switched Socket
-	GGBL3010 & GGBLSIND	GU3011	1 Gang SP Switched Socket with Neon
-	GGBL3020 & GGBLSIND	GU3021	2 Gang SP Switched Socket with Neon
-	GGBL30202USBS	-	2 Gang SP Switched Socket with 2 x USB
GSKTSW3G	-	-	3 Gang SP Switched Socket

# **DP** Switches





Exclusive Part No.	Lisse Part No.	Ultimate Part No.	Description
GSWDP20A	GGBL2010	GU2010	DP Switch 20A
GSWDPN20A	GGBL2011	GU2011	DP Switch with Neon 20A
GSWDP20AFO	GGBL2010 & GGBLSPC1FO	GU2013	DP Switch with Flex Outlet 20A
GSWDPN- 20AFO	GGBL2011 & GGBLSPC1FO	GU2014	DP Switch with Neon & Flex Outlet 20A
GSWDPN- 20AFOWH	GGBL2014WH	GU2014WH	DP Switch with Neon & Flex Outlet Marked Water Heater 20A
GCKR50A	GGBL4011	GU4010	DP Switch 50A
GCKRN50A	GGBL4011	GU4011	DP Switch with Neon 50A
GCKR50A2G	GGBL4021	GU4020	DP Switch on Large Plate 50A
GCKRN50A2G	GGBL4021	GU4021	DP Switch on Large Plate with Neon 50A

# Plate Switches





Exclusive Part No.	Lisse Part No.	Ultimate Part No.	Description
GSW1G1W	GGBL1011	GU1011	1 Gang 1 Way
GSW1G2W	GGBL1012	GU1012	1 Gang 2 Way
GSWINT	GGBL1014	GU1014	1 Gang Intermediate
GSW2G2W	GGBL1022	GU1022	2 Gang 2 Way
GSW3G2W	GGBL1032	GU1032	3 Gang 2 Way
GSW4G2W	GGBL1042	GU1042	4 Gang 2 Way
-		GU1062	6 Gang 2 Way
GSWA1G2W	GGBL1012A	GU1012A	1 Gang 2 Way Architrave
GSWA2G2W	GGBL1022A	GU1022A	2 Gang 2 Way Architrave

# 13A Fused Connection Units





Exclusive Part No.	Lisse Part No.	Ultimate Part No.	Description
GSPUR3A	-	GU50003	Unswitched 3A
GSPUR	GGBL5000	GU50003	Unswitched
GNSPUR	GGBL5000 & GGBLSIND	GU5001	Unswitched with Neon
-	-	GU50033	Unswitched with Flex Outlet 3A
-	GGBL5000 & GGBLSPC1FO	GU50033	Unswitched with Flex Outlet
GNSPUR	GGBL5000 & GGLSIND & GGBLSPC1FO	GU5004	Unswitched with Neon & Flex Outlet
GSWSPUR	GGBL5010	GU5010	Switched DP
GSWNSPUR	GGBL5011	GU5011	Switched DP with Neon
-	GGBL5010 & GGBLSPC1FO	GU5013	Switched DP with Flex Outlet
GSWNSPUR	GGBL5011 & GGBLSPC1FO	GU5014	Switched DP with Neon & Flex Outlet

# Flex Outlet Front Plates



Exclusive Part No.	Lisse Part No.	Ultimate Part No.	Description
GSFOPLATE (20A)	GGBL2033	GU2033	Side Entry 25A
GFOPLATE		GU2003	Front Entry 20A

# White Moulded



# TP Fan Isolator Switches





Exclusive Part No.	Lisse Part No.	Ultimate Part No.	Description
GSWTPS	GGBL1013	GU1013	TP Fan Isolator Switch
GSWISO2	-	-	3 Pole Lockable Isolator
-	GGBL1013L	-	Isolator and 10AX 1 Gang 2 Way Switch
-	GGBL1013R	-	1 Gang 2 Way Switch and 10A Isolator

# **Shaver Socket**



Exclusive Part No.	Lisse Part No.	Ultimate Part No.	Description
GSHVSKT	GGBL7090S	GU7090	Dual Voltage Shaver Socket

# 45A Cooker Control Units



Exclusive Part No.	Lisse Part No.	Ultimate Part No.	Description
G45ACCU	GGBL4001	GU4000	2 gang DP with 13A Switched Socket
G45ACCUN	GGBL4001	GU4001	2 gang DP with 13A Switched Socket and Neon
G45CX	GGBL4050	GU4050	Cooker Connection Unit

# Data, Telephone & TV Outlets





Exclusive Part No.	Lisse Part No.	Ultimate Part No.	Description
GTELMAS	GGBL7061	GU7061	1 Gang BT Phone Master
GTELSEC	GGBL7062	GU7062	1 Gang BT Phone Secondary
GTELRJ11	GGBL7051	GU7051	1 Gang RJ11
GTELRJ45	GGBL7071C5	GU7071	1 Gang RJ45 CAT5e
-	GGBL7071C6 GGBL7010	-	1 Gang RJ45 CAT6
GSKTCOAX		GU7010	Single TV / Co-axial Sockets
GSKTCOAX2G	GGBL7020	GU7020	Twin TV / Co-axial Sockets
-	GGBL7030	GU7030	Single F Type Satellite Socket
-	-	GU7040	Twin F Type Satellite / Co-Axial Sockets

# Blank Plates





Lisse Part No.	Part No.	Description
GGBL8010	GU8010	1 Gang Blank Plate
GGBL8020	GU8020	2 Gang Blank Plate
	Part No. GGBL8010	Part No. Part No. GGBL8010 GU8010

# Surface Mounting Boxes





Exclusive Part No.	Lisse Part No.	Ultimate Part No.	Description
GPAT1G16	GGBL9116	GU9116	1 Gang 16mm
GPAT1G25	GGBL9125	GU9125	1 Gang 25mm
GPAT2G25	GGBL9225	GU95225	2 Gang 25mm
GPAT3G25	-	-	3 Gang 25mm
-	-	GU9135	1 Gang 35mm
-	-	GU9235	2 Gang 35mm
GPAT1G47	GGBL9147 (40mm)	GU9147	1 Gang 47mm
GPAT2G47	GGBL9247 (40mm)	GU9247	2 Gang 47mm
GPATDG25	-	GU9D25	2 Gang Dual 25mm
GPAT1G16A	GGBL9116A	GPAT1G16A	1 Gang Architrave
GPAT2G16A	GGBL9216A	GPAT2G16A	2 Gang Architrave

# Decorative



# **Socket Outlets**

Lisse Deco Part No.	Ultimate Low Profile Part No.	Ultimate Flat Plate Part No.	Ultimate Screwless Flat Plate Part No.	Description
-	-	GU3250***	GU3450***	1 gang Unswitched Socket
GGBL3060***S		GU3260***	GU3460***	2 gang Unswitched Socket
GGBL3010***	GU3510***	GU3210***	GU3410***	1 gang SP Switched Socket
GGBL3010D***	-	GU3210D***	GU3410D***	1 gang DP Switched Socket
GGBL3020***	GU3520***	GU3220***	GU3420***	2 gang SP Switched Socket
GGBL3020D***	GU3530***	GU3220D***	GU3420D***	2 gang DP Switched Socket
GGBL3011D***	-		GU3411D***	1 gang DP Switched Socket with Neon
GGBL3021D***	-	-	GU3421D***	2 gang DP Switched Socket with Neon
GGBL30102USBA***S	-	-	-	1 gang SP Switched Socket outlet with 2 x USB
GGBL30202USBA***S	-	-	GGBGU34202USB***	2 gang SP Switched Socket outlet with 2 x USB



# Plate Switches

Lisse Deco Part No.	Ultimate Low Profile Part No.	Ultimate Flat Plate Part No.	Ultimate Screwless Flat Plate Part No.	Description
GGBL1012***	GU1512***	GU1212***	GU1412***	1 gang 2 way
GGBL1014***	GU1514***	GU1214***	GU1414***	1 gang Intermediate
GGBL1022***	GU1522***	GU1222***	GU1422***	2 gang 2 way
GGBL1032***	GU1532***	GU1232***	GU1432***	3 gang 2 way
GGBL1042***	GU1542***	GU1242***	GU1442***	4 gang 2 way
-	-	GU1262***	GU1462***	6 gang 2 way
GU1012R***S	-	GU1212R***	GU1412R***	1 gang 2 way Retractive



# **DP** Switches

Lisse Deco Part No.	Ultimate Low Profile Part No.	Ultimate Flat Plate Part No.	Ultimate Screwless Flat Plate Part No.	Description
GGBL2010***S	-	GU2210***	GU2410***	DP Switch 20A
GGBL2011***S	GU2511***	GU2211***	GU2411***	DP Switch with Neon 20A
-	GU2513***	GU2213***	GU2413***	DP Switch with Flex Outlet 20A
-		GU2214***	GU2414***	DP Switch with Neon & Flex Outlet 20A
GGBL2014WH***	•	GU2214WH***	GU2414WH***	DP Switch with Neon & Flex Outlet marked Water Heater 20A
GGBL4011***	-	-	-	DP Switch with Neon 50A
GGBL4021***	GU4521***	GU4221***	GU4421***	DP Switch on Large Plate with Neon 50A



# 13A Fused Connection Units

Lisse Deco Part No.	Ultimate Low Profile Part No.	Ultimate Flat Plate Part No.	Ultimate Screwless Flat Plate Part No.	Description
GGBL5000***	GU5500***	GU5200***	GU5400***	Unswitched
GGBL5003***	-	GU5203***	GU5403***	Unswitched with Flex Outlet
GGBL5010***	GU5510***	GU5210***	GU5410***	Switched DP
GGBL5011***	GU5511***	GU5211***	GU5411***	Switched DP with Neon
-	-	GU5213***	GU5413***	Switched DP with Flex Outlet
GGBL5013***	GU5514***	GU5214***	GU5414***	Switched DP with Neon & Flex Outlet



# TP Fan Isolator Switch

Lisse Deco Part No.	Ultimate Low Profile Part No.	Ultimate Flat Plate Part No.	Ultimate Screwless Flat Plate Part No.	Description
GGBL1013***	GU1513***	GU1213***	GU1413***	TP Fan Isolator Switch



# Decorative



### Shaver Socket

Lisse Deco Part No.	Ultimate Low Profile Part No.	Ultimate Flat Plate Part No.	Ultimate Screwless Flat Plate Part No.	Description
GGBL7090***S	GU7590***	GU7290***	GU7490***	Dual Voltage Shaver Socket

### 45A Cooker Control Units

Lisse Deco Part No.	Ultimate Low Profile Part No.	Ultimate Flat Plate Part No.	Ultimate Screwless Flat Plate Part No.	Description
GGBL4001***	GU4501***	GU4201***	GU4401***	2 Gang DP with 13A Switched Socket and Neon

# Data, Telephone & TV Outlets

Lisse Deco Part No.	Ultimate Low Profile Part No.	Ultimate Flat Plate Part No.	Ultimate Screwless Flat Plate Part No.	Description
GGBL7061***	GU7561***	GU7261***	GU7461***	1 Gang BT Phone Master
GGBL7062***	GU7562***	GU7262***	GU7462***	1 Gang BT Phone Secondary
GGBL7051***S (RJ12)	-	GU7251***	GU7451***	1 Gang RJ11
GGBL7071C5***S	-	GU7271***	GU7471***	1 Gang RJ45 CAT5e
GGBL7071C6***S	-	-		1 Gang RJ45 CAT6
GGBL7010***S	GU7510***	GU7210***	GU7410***	Single TV / Co-axial Sockets
GGBL7020***S	-	GU7220***	GU7420***	Twin TV / Co-axial Sockets
GGBL7030***S		GU7230***	GU7430***	Single F Type Satellite Socket

# Blank Plates

Lisse Deco Part No.	Ultimate Low Profile Part No.	Ultimate Flat Plate Part No.	Ultimate Screwless Flat Plate Part No.	Description
GGBL8010**	GU8510**	GU8210**	GU8410**	1 Gang Blank Plate
GGBL8020**	GU8520**	GU8220**	GU8420**	2 Gang Blank Plate

# Dimmer Switches - Mains & Low Voltage

Lisse Deco Part No.	Ultimate Low Profile Part No.	Ultimate Flat Plate Part No.	Ultimate Screwless Flat Plate Part No.	Description
GGBL6011C**S	-	-	-	1 Gang 1 Way
GGBL6012C**S	GU6512C**	GU6212C**	GU6412C**	1 Gang 2 Way
GGBL6022C**S	GU6522C**	GU6222C**	GU6422C**	2 Gang 2 Way
GGBL6032C**S	GU6532C**	GU6232C**	GU6432C**	3 Gang 2 Way
GGBL6042C**S	-	GU6242C**	GU6442C**	4 Gang 2 Way

### **LED Dimmers**

Lisse Deco Part No.	Ultimate Low Profile Part No.	Ultimate Flat Plate Part No.	Ultimate Screwless Flat Plate Part No.	Description
GGBL6012L**S	-	GU6212L**	GU6412L**	1 Gang 2 Way
GGBL6022L**S	-	GU6222L**	GU6422L**	2 Gang 2 Way
-	-	GU6232L**	GU6432L**	3 Gang 2 Way
-	-	GU6242L**	GU6442L**	4 Gang 2 Way

# **Finishes**

### **Lisse Deco**

### Replace \*\*\* with Required Finish:

BMB - Mocha Bronze, Black Insert. WSS - Stainless Steel, White Insert. BSS - Stainless Steel, Black Insert. WPC - Polished Chrome, White Insert. BPC - Polished Chrome, Black Insert. **BSB** - Satin Brass, Black Insert.

### Replace \*\* with Required Finish:

MB - Mocha Bronze. SS - Stainless Steel PC - Polished Chrome. SB - Satin Brass.

### **Low Profile**

### Replace \*\*\* with Required Finish:

BBC - Brushed Chrome, Black Insert. WBC - Brushed Chrome, White Insert. BPC - Polished Chrome, Black Insert. WPC - Polished Chrome, White Insert.

### Replace \*\* with required finish:

BC - Brushed Chrome. PC - Polished Chrome.













### Flat Plate/ Screwless Flat Plate

Replace \*\*\* with Required Finish: BSS - Stainless Steel, Black Insert. WSS - Stainless Steel, White Insert. BPC - Polished Chrome, Black Insert. WPC - Polished Chrome, White Insert. **WPW** - Painted White, White Insert. WPN - Pearl Nickel, White Insert. BBN - Black Nickel, Black Insert. BPB - Polished Brass, Black Insert.

Replace \*\* with required finish: SS - Stainless Steel. PC - Polished Chrome. PW - Painted White.  $\boldsymbol{PN}$  - Pearl Nickel.  $\boldsymbol{BN}$  - Black Nickel.  $\boldsymbol{PB}$  - Polished Brass.







# A Comprehensive Range of Premium Decorative Metal Wiring Accessories

When ordering products, please specify the required finish by following the simple code structure as demonstrated here.

Plate style

Product finish (††)

Product no. Insert colour (\*\*)

BN 536 BK

Part No.	Description
13A 'Ingot' Switche	ed Socket Outlets
DP††535**	1 Gang 13A DP 'Ingot' Switched Socket Outlet
DP††536**	2 Gang 13A DP 'Ingot' Switched Socket Outlet
13A 'Ingot' Fused (	Connection Units With Optional Flex Outlet
DP††550**	FCU 'Ingot' with Flex Outlet
DP††551**	FCU 'Ingot' Switched with Flex Outlet
DP††552**	FCU 'Ingot' Switched with Flex Outlet & Neon
DP††553**	FCU 'Ingot' With Flex Outlet with Neon
• • • • • • • • • • • • • • • • • • • •	Connection Units (Without Flex Outlet)
DP++750**	FCU 'Ingot'
DP††751**	FCU 'Ingot' Switched
DP††752**	FCU 'Ingot' Switched with Neon
DP††753**	FCU 'Ingot' with Neon
	Switches (Modular)
DP††411**	10AX 1 Gang 2 Way 'Ingot' Switch
DP++412**	10AX 2 Gang 2 Way 'Ingot' Switch
DP††413**	10AX 3 Gang 2 Way 'Ingot' Switch
DP††414**	10AX 4 Gang 2 Way 'Ingot' Switch
DP††416**	10AX 6 Gang 2 Way 'Ingot' Switch
DP++425**	10AX 1 Gang Intermediate 'Ingot' Switch
10AX Toggle Swite	
DP††421**	10AX 1 Gang 2 Way Toggle Switch
DP††422**	10AX 2 Gang 2 Way Toggle Switch
DP††423**	10AX 3 Gang 2 Way Toggle Switch
DP++424**	10AX 4 Gang 2 Way Toggle Switch
• • • • • • • • • • • • • • • • • • • •	es & Cooker Control Units
DP++500**	'Ingot' 1 Gang 45A DP Switch
DP++501**	'Ingot' 1 Gang 45A DP Switch With Neon
DP††502**	'Ingot' 2 Gang 45A DP Switch
DP††503**	'Ingot' 2 Gang 45A DP Switch With Neon
DP++504**	'Ingot' 45A Cooker Control Unit + 13A DP Switched
DI 11304	Socket
DP++505**	'Ingot' 45A Cooker Control Unit + 13A DP Switched
	Socket & Neons
20A DP 'Ingot' Sw	itch with Optional Flex Outlet (11mm Dia.)
DP††522**	20A DP 'Ingot' Switch with Flex Outlet
DP††523**	20A DP 'Ingot' Switch with Flex Outlet & Neon
20A DP 'Ingot' Sw	itch (without Flex Outlet)
DP††722**	20A DP 'Ingot' Switch
DP††723**	20A DP 'Ingot' Switch with Neon
<b>Dual Voltage Shave</b>	
DP††100**	115V/230V Dual Voltage Shaver Socket Outlet
Fan Isolation 'Ingo	
DP††520**	10A 3 Pole Fan Isolation 'Ingot' Switch
• • • • • • • • • • • • • • • • • • • •	ocket Outlets with USB
DP++571**	13A Ingot 1 Gang Switched Socket with 2.1A USB Outle
DP††570**	13A Ingot 2 Gang Switched Socket with 2.1A USB Outle










































All Deco Plus® products are available with black or white inserts, excluding antique brass and black nickel finishes which are supplied with black insert and gasket only.



# MODE

# A Stylish, Contemporary & Flexible Range of Smooth Profile Wiring Accessories

Part No.	Description
Switched	Socket Outlets with USB
CMA771	13A 1 Gang Switched Socket with 2.1A USB Outlet
CMA770	13A 2 Gang Switched Socket with 2.1A USB Outlet (Twin Earth)
13A UK S	ocket Outlets
CMA030	13A 1 Gang Socket Outlet
CMA032	13A 2 Gang Socket Outlet (Twin Earth)
CMA035	13A 1 Gang DP Switched Socket Outlet
CMA036	13A 2 Gang DP Switched Socket Outlet (Twin Earth)
CMA037	13A 2 Gang DP Switched Socket Outlet (Clean Earth)
CMA630	13A 1 Gang Socket Outlet (Twin Earth)
CMA635	13A 1 Gang DP Switched Socket Outlet (Twin Earth)
10AX Plat	e Switches (Modular)
CMA010	10AX 1 Gang 1 Way Plate Switch
CMA011	10AX 1 Gang 2 Way Plate Switch
CMA012	10AX 2 Gang 2 Way Plate Switch
CMA013	10AX 3 Gang 2 Way Plate Switch
CMA019	10AX 4 Gang 2 Way Plate Switch
CMA105	10AX 6 Gang 2 Way Plate Switch
10AX Plat	e Switches (Modular)
CMA025	10AX Intermediate Switch
CMA026	10AX 1 Gang 2 Way Keyswitch
CMA027	10AX 1 Gang 1 Way Retractive Switch 'Bell'
CMA110	10AX 1 Gang DP 'Emergency Test' Keyswitch
10AX Arch	nitrave Switches (Modular)
CMA171	10AX 1 Gang 2 Way Architrave Switch
CMA172	10AX 2 Gang 2 Way Architrave Switch







# MINIGRID



Switch modules interchangeable with MiniGrid® Modules





These architrave plates can be surface mounted using
pattress boxes CMA175 and CMA176 or flush mounted
using galvanised steel K.O. boxes WA671 and WA672.


Part No.	Description				
Fused Con	Fused Connection Units Without Flex Outlet				
CMA649	3A FCU				
CMA650	13A FCU				
CMA651	13A FCU DP Switched				
CMA652	13A FCU DP Switched & Neon				
CMA653	13A FCU With Neon				
Fused Connection Units With Optional Flex Outlet (Through Bottom)					
CMA049	3A FCU				
CMA050	13A FCU				
CMA051	13A FCU DP Switched				
CMA052	13A FCU DP Switched & Neon				
CMA053	13A FCU With Neon				
Fan Isolati	on Switch				
CMA020	10A 3 Pole Fan Isolation Switch				
CMA021	10A 1 Gang 3 Pole Switch				







Part No.	Description
20A Conti Through B	rol Switches With Flex Outlet Bottom
CMA022	20A Double Pole Switch
CMA023	20A Double Pole Switch With Neon
CMA044	20A Double Pole Switch 'Water Heater'
CMA046	20A Double Pole Switch With Neon 'Water Heater'
20A Conti	rol Switches Without Flex Outlet
CMA622	20A Double Pole Switch
CMA623	20A Double Pole Switch With Neon
CMA040	20A Double Pole Switch 'Water Heater'
CMA042	20A Double Pole Switch With Neon 'Water Heater'
45A Plate (Orange R	Switches & Cooker Control Units cokers)
CMA200	45A 1 Gang Single Cooker Outlet
CMA201	45A 1 Gang Single Cooker Switch With Neon
CMA202	45A 2 Gang Single Cooker Switch
CMA203	45A 2 Gang Single Cooker Switch With Neon
CMA204	45A Cooker Switch With 13A Switched Socket Outlet
CMA205	45A Cooker Switch With 13A Switched Socket Outlet And Neons
45A Plate (White Ro	Switches & Cooker Control Units ckers)
CMA500	45A 1 Gang Single Cooker Switch









45A 2 Gang Single Cooker Switch

45A 2 Gang Single Cooker Switch With Neon 45A Cooker Switch With 13A

Click® dual voltage shaver outlets incorporate a double wound isolating transformer rated 20Va at 230V or 115V and meets BS  $\stackrel{\circ}{\text{EN}}$  61558-2-5: 1998 making it safe for use in bathrooms. Shaver outlet is not continuously rated and therefore not suitable for use as a permanent charging outlet.





CMA501

CMA502

CMA503

CMA504

CMA505

The products illustrated in this section of the The products illustrated in this section of the catalogue are finished plates and unfurnished mounting plates. For comprehensive information on the full range of modules available please refer to our Click® Minigrid

# **Part M Range**

The Click® Mode range includes a range of anthracite grey finished accessories to comply with current Building Regulations Part M. The Click® Part M brochure offers suitable solutions to the elements raised in Part M1 (4.25 to 4.29) with anthracite grey accessories contrasting against the high reflective décor used in the majority of todays' buildings along with a range of pull-cord switches with alternative cords and bangles. All white moulded and Mode® Part M wiring accessories are manufactured using Urea Formaldehyde, which has similar inherent properties to antimicrobial additives that inhibit the growth of infectious diseases. All products independently tested achieved a 99.99% kill off rate across all four types of the strains of bacteria - MRSA, E-Coli, Salmonella and Klebsiella Pneumoniae.







# Decorative Metal Wiring Accessories in Assorted Plate Finishes

When ordering products, please specify the required finish by following the simple code structure as demonstrated here.

Product Insert
Plate style finish (††) Product no. colour (\*\*)

# **VP BN 536 BK**

Part No.	Description
13A 'Ingot' Switch	ed Socket Outlets
VP††535**	1 Gang 13A DP 'Ingot' Switched Socket Outlet
VP††536**	2 Gang 13A DP 'Ingot' Switched Socket Outlet
• • •	Connection Units With Optional Flex Outlet
VP++550**	FCU 'Ingot' with Flex Outlet
VP++551**	FCU 'Ingot' Switched with Flex Outlet
VP††552**	FCU 'Ingot' Switched with Flex Outlet & Neon
VP++553**	FCU 'Ingot' With Flex Outlet with Neon
• • • • • • • • • • • • • • • • • • • •	Connection Units (Without Flex Outlet)
VP++750**	FCU 'Ingot'
VP++751**	FCU 'Ingot' Switched
VP††752**	FCU 'Ingot' Switched with Neon
VP++753**	FCU 'Ingot' with Neon
	Switches (Modular)
VP++411**	10AX 1 Gang 2 Way 'Ingot' Switch
VP++412**	10AX 2 Gang 2 Way 'Ingot' Switch
VP++413**	10AX 3 Gang 2 Way 'Ingot' Switch
VP††414**	10AX 4 Gang 2 Way 'Ingot' Switch
VP††416**	10AX 6 Gang 2 Way 'Ingot' Switch
VP++425**	10AX 1 Gang Intermediate 'Ingot' Switch
10AX Toggle Switch	
VP++421**	10AX 1 Gang 2 Way Toggle Switch
VP††422**	10AX 2 Gang 2 Way Toggle Switch
VP††423**	10AX 3 Gang 2 Way Toggle Switch
VP++424**	10AX 4 Gang 2 Way Toggle Switch
• • • • • • • • • • • • • • • • • • • •	es & Cooker Control Units
VP++500**	'Ingot' 1 Gang 45A DP Switch
VP††501**	'Ingot' 1 Gang 45A DP Switch With Neon
VP††502**	'Ingot' 2 Gang 45A DP Switch
VP††503**	'Ingot' 2 Gang 45A DP Switch With Neon
VP††504**	'Ingot' 45A Cooker Control Unit + 13A DP Switched
VF [   304	Socket
VP††505**	'Ingot' 45A Cooker Control Unit + 13A DP Switched Socket & Neons
20A DP 'Ingot' Swi	itch with Optional Flex Outlet (11mm Dia.)
VP++522**	20A DP 'Ingot' Switch with Flex Outlet
VP††523**	20A DP 'Ingot' Switch with Flex Outlet & Neon
	itch (without Flex Outlet)
VP++722**	20A DP 'Ingot' Switch
VP††723**	20A DP 'Ingot' Switch with Neon
Dual Voltage Shave	
VP††100**	115V/230V Dual Voltage Shaver Socket Outlet
•••	-
Fan Isolation 'Ingo' VP††520**	10A 3 Pole Fan Isolation 'Ingot' Switch
	ocket Outlets with USB
VP††571**	
VP††571^^	13A Ingot 1 Gang Switched Socket with 2.1A USB Outle
VI [[370	13A Ingot 2 Gang Switched Socket with 2.1A USB Outle (Twin Earth)



































All Deco® products are available with black or white inserts, excluding antique brass and black nickel finishes which are supplied with black insert and gasket only.

# <u>define</u>®

# Decorative Flat Plate Electrical Accessories in Various Plate Finishes

When ordering products, please specify the required finish by following the simple code structure as demonstrated here.

FP BN 536 BK

Part No.	Description
13A 'Ingot' Switched	·
FP††535**	13A 1 Gang DP Switched Socket
FP††536**	13A 2 Gang DP Switched Socket
• • • • • • • • • • • • • • • • • • • •	onnection Units with Flex Outlet
FP††550**	13A FCU With Flex Outlet
FP††551**	13A FCU DP Switched With Flex Outlet
FP††552**	13A FCU DP Switched With Flex Outlet & Neon
FP††553**	13A FCU With Flex Outlet And Neon
• • • • • • • • • • • • • • • • • • • •	onnection Units without Flex Outlet
FP††750**	13A FCU
FP++751**	13A FCU DP Switched
•••	
FP++752**	13A FCU DP Switched & Neon
FP††753**	13A FCU With Neon
'Ingot' 10AX Plate S	
FP++411**	'Ingot' 10AX 1 Gang 2 Way Switch
FP††412**	'Ingot' 10AX 2 Gang 2 Way Switch
FP++413**	'Ingot' 10AX 3 Gang 2 Way Switch
FP††414**	'Ingot' 10AX 4 Gang 2 Way Switch
FP††416**	'Ingot' 10AX 6 Gang 2 Way Switch
FP††425**	'Ingot' 10AX 1 Gang Intermediate Switch
Toggle Switches	
FP††421**	10AX 1 Gang 2 Way Toggle Switch
FP††422**	10AX 2 Gang 2 Way Toggle Switch
FP††423**	10AX 3 Gang 2 Way Toggle Switch
FP††424**	10AX 4 Gang 2 Way Toggle Switch
45A 'Ingot' Switches	s & Cooker Control Units
FP++500**	'Ingot' 1 Gang 45A DP Switch
FP++501**	'Ingot' 1 Gang 45A DP Switch With Neon
FP++502**	'Ingot' 2 Gang 45A DP Switch
FP++503**	'Ingot' 2 Gang 45A DP Switch With Neon
FP††504**	'Ingot' 45A Cooker Control Unit + 13A DP Switched Socket
FP++505**	'Ingot' 45A Cooker Control Unit + 13A DP
	Switched Socket & Neons
20A DP 'Ingot' Swite	ch with Optional Flex Outlet (11mm Dia.)
FP††522**	20A DP 'Ingot' Switch with Flex Outlet
FP††523**	20A DP 'Ingot' Switch with Flex Outlet & Neon
20A DP 'Ingot' Swite	ch (without Flex Outlet)
FP++722**	20A DP 'Ingot' Switch
FP++723**	20A DP 'Ingot' Switch with Neon
<b>Dual Voltage Shaver</b>	Socket Outlet
FP††100**	115V/230V Dual Voltage Shaver Socket Outlet
Fan Isolation 'Ingot'	
FP††520**	10A 3 Pole Fan Isolation Switch
• • • • • • • • • • • • • • • • • • • •	ket Outlets with USB
FP††571**	13A Ingot 1 Gang Switched Socket with 2.1A USB Outlet
FP††570**	13A Ingot 1 Gang Switched Socket with 2.1A USB Outlet
	(Twin Earth)
Round Pin Socket O	
FP††038	5A Round Pin Socket Outlet
FP++039	2A Round Pin Socket Outlet
11   1007	ZA Nouria i iri Jocket Outlet































All Define® products are available with black or white inserts, excluding black nickel finishes which are supplied with black insert and gasket only.



# **definity** The Screwless Range

When ordering either an insert or cover plate please specify a unique product code as shown.

For example if you wish to order a 2 gang 13A switched socket in stainless steel with Ingot switch and black insert, the unique product code for the insert will be SIN536BKSS and for the cover plate will be SCP436SS.

Product colour (\*\*)

SIN 536 BK SS

 $\underset{|\text{Insert prefix}}{\mathsf{SCP}} \quad \underset{|\text{Product no.}}{\mathsf{436}} \quad \underset{|\text{Product finish (††)}}{\mathsf{SS}}$ 

the cover plate w	ill be SCP436SS.	finish (††)			
Insert	Cover	Description			
Part No.	Part No.				
13A Socket O	utlets				
SIN535**††	SCP435††	1 Gang 13A DP 'Ingot' Switched Socket Outlet			
SIN536**††	SCP436††	2 Gang 13A DP 'Ingot' Switched Socket Outlet			
13A Fused Co	nnection Units	7			
SIN550**††	SCP150††	13A Fused 'Ingot' Connection Unit With Flex Outlet			
SIN551**††	SCP151††	13A Fused 'Ingot' Switched Connection Unit With			
		Flex Outlet			
SIN552**††	SCP152††	13A Fused 'Ingot' Switched Connection Unit With Flex Outlet & Neon			
SIN553**††	SCP153††	13A Fused 'Ingot' Connection Unit With Flex Outlet & Neon			
SIN750**††	SCP250††	13A Fused 'Ingot' Connection Unit			
SIN751**††	SCP251††	13A Fused 'Ingot' Switched Connection Unit			
SIN752**††	SCP252††	13A Fused 'Ingot' Switched Connection Unit & Neon			
SIN753**††	SCP253††	13A Fused 'Ingot' Connection Unit With Neon			
10AX Plate Sv					
SIN411**††	SCP401††	1 Gang 2 Way 'Ingot' 10AX Switch			
SIN411**††	SCP402††	2 Gang 2 Way 'Ingot' 10AX Switch			
SIN412	SCP403††	3 Gang 2 Way 'Ingot' 10AX Switch			
SIN413	SCP404††	4 Gang 2 Way 'Ingot' 10AX Switch			
SIN414	SCP406††	6 Gang 2 Way 'Ingot' 10AX Switch			
SIN416**††	SCP40011				
		1 Gang Intermediate 'Ingot' 10AX Switch  & Socket Outlets			
SIN200**	SCP200††	1 Gang 45A DP Switch			
SIN201**	SCP201††	1 Gang 45A DP Switch With Neon			
SIN202**	SCP202††	2 Gang 45A DP Switch			
SIN203**	SCP203††	2 Gang 45A DP Switch With Neon			
SIN204**	SCP204††	45A DP Switch + 13A Switched Socket			
SIN205**	SCP205††	45A DP Switch + 13A Switched Socket & Neons (2)			
		cer Control Units			
SIN500**††	SIN505**††	Ingot 1 Gang 45A DP Switch			
SIN501**††	SCP201††	Ingot 1 Gang 45A DP Switch With Neon			
SIN502**††	SCP202††	Ingot 2 Gang 45A DP Switch			
SIN503**††	SCP203††	Ingot 2 Gang 45A DP Switch With Neon			
SIN504**††	SCP204††	Ingot 45A DP Switch + 13A Switched Socket			
SIN505**††	SCP205††	Ingot 45A DP Switch + 13A Switched Socket & Neons (2)			
20A 'Ingot' DF					
SIN522**††	SCP352††	20A 1 Gang DP 'Ingot' Switch With Flex Outlet			
SIN523**††	SCP353††	20A 1 Gang DP 'Ingot' Switch With Flex Outlet And Neon			
SIN722**††	SCP452††	20A 1 Gang DP 'Ingot' Switch			
SIN723**††	SCP453††	20A 1 Gang DP 'Ingot' Switch + Neon			
Shaver Socket	Outlet				
SIN100**	SCP100††	Dual Voltage Shaver Socket Outlet 115/230V			
Triple Pole Far	n Isolator Swit	ch			
SIN520**††	SCP402††	10A 1 Gang 'Ingot' 3 Pole Fan Isolation Switch			
Switched Sock					
SIN570**††	SCP470††	13A Ingot 2 Gang Switched Socket with 2.1A USB Outlet (Twin Earth)			
SIN571**††	SCP471††	13A Ingot 1 Gang Switched Socket with 2.1A USB Outlet			
		2 335 04460			



# Wiring Systems





The All in One Junction Box and Connection System

# CT1300

# 250V 20A 3 Pin Flow Switch Adaptor

We recognise that your time is money, our plug-in switch adapter easily adds a switched live into a Click® Flow circuit. With easy access large terminals and fast connection.

- 250V~ 20A Plug-In Connector.
- Large terminals with easy access.
- Terminal screws supplied raised.

Easily adds a switched live into a Click® Flow circuit.

Quick release lockable covers.

· A quick and easy solution.

· Easy lock and release mechanism.

· Versatile, easy-connection system.



# CT300C

### 250V 20A 4 Pin (1 In 3 Out) Flow Hub Junction Box

Providing installers with a quick and easy solution when adding lighting or appliances to an existing circuit, the Hub can also be connected directly to another Hub.

• One Hub can be connected directly to another or via the link cables.

• A quick and easy solution when adding lighting or appliances to an existing Flow<sup>TM</sup> circuit (can be linked up to 20A).



# CT203C

250V 20A 4 Pin Flow Connector - Fast-Fit Cord Grip.



### CT202C

250V 20A 4 Pin Flow Connector -Screw-Down Cord Grip.



# CT101C

250V 20A 3 Pin Flow Connector.



# CT103C



### CT1400

250V 20A Ceiling Rose

• 4 pin Plug-in Connector with Auxiliary terminals.

(Not suitable for use with CT103 / CT203)



### Quick release lockable covers.

CT101C

6A 4 pin pre-wired link cables. • Fast fit cable clamps.

CT802C 2 Metre



CT803C 3 Metre

CT805C 5 Metre



# Male Connectors

CT103M CT203M See our Wiring Accessories catalogue for more information on the Flow range

# CT1401

Ceiling Rose Cover



# Connectivity & Control

Upgrade your electrical installation with our new Click Smart receivers pre-fitted with Flow<sup>™</sup> connectors!











# Solutions for all Manner of Media Cabling Problems

### Modules

Part No.	Description				
MM010**	13A UK Socket Outlet				
MM020**	16A European Schuko Socket Outlet				
MM030**	15A 125V US Socket Outlet				
MM033**	15A Round Pin Socket Outlet				
MM038**	5A Round Pin Socket Outlet				
MM515	2A USB Charging Outlet				
MM405**	Single Satellite (Shielded)				
MM406**	Double Satellite				
MM410**	Single Female IEC (TV) (Shielded)				
MM415**	Single Male IEC (FM) (Shielded)				
MM450**	Blank				
MM460**	Telephone Master				
MM465**	Telephone Secondary				
MM470**	RJ11 Outlet				
MM480**	RJ45 Cat-5E Outlet				
MM485** RJ45 Cat-6 Outlet					

Part No.	Description				
MM490**	RCA x 2 Outlet				
MM495**	Loudspeaker Outlet x 2				
MM501**	HDMI 1.4 Outlet + Fly Lead				
MM501**	Brush Module				
MM420**	Diplexed TV and Radio				
MM425**	Diplexed TV and Satellite				
MM427**	Diplexed TV and Satellite (Un-Printed)				
MM430**	Triplexed TV, Radio and Satellite				
MM440**	Quad TV, Radio, Sat 1 and Sat 2				
MM002**	10AX 2 Way NM Switch Module				
MM025**	10AX Intermediate NM Switch Module				
MM047**	13A FCU Module - Black				
MM022**	20A DP NM Switch Module				
MM023**	20A DP NM Switch Module + Neon				
MM305**	VGA Module with Fly-Lead				
MM300**	USB Throughput with Fly-Lead				
MM496**	3.5mm Audio Jack Module with Fly-lead				
MM491**	Triple RCA Module with Screw Terminals				

# New Media<sup>™</sup> Plates

All of the modules featured are of the standard Euro Grid configuration based on 1 aperture modules of 25 x 50mm. Mounting plates are available as wall or floor plates and can accommodate 1 - 16 modules according to requirements.



MP508

The New Media<sup>™</sup> Modules offer a flexible build solution to a host of individual media transfer requirements. The clip fit grid modules are simple to install in their blank mounting plates.

(\*\*) Modules are available in black (BK) or white (WH) finish.











For more Information please refer to the New Media™ product brochure

# A CUIP 66° IP66 Weatherproof Sockets and Switches

Part No.	Description			
OA411AG	1 Gang 2-way Weatherproof Switch Fitted with a 2-way Minigrid Module			
OA401AG	1 Gang Weatherproof Switch Enclosure Modules Supplied Separately			
OA412AG	2 Gang 2-way Weatherproof Switch Fitted with 2 x 2-way Minigrid modules			
OA402AG	2 Gang Weatherproof Switch Enclosure Modules Supplied Separately			

Part No.	Description
OA035AG	1 Gang Weatherproof Socket Fitted with a 1 Gang Mode DP Switched Socket
OA501AG	1 Gang Weatherproof Unfurnished Enclosure
OA036AG	2 Gang Weatherproof Socket Fitted with a 2 Gang Mode DP Switched Socket
OA502AG	2 Gang Weatherproof Unfurnished Enclosure



# **MINIGRID**

# Interchangeable Plates and Modules

# Minigrid® Plates

These unfurnished Minigrid® Plates allow for easy and quick configuration with required modules.





Minigrid® Modules











2 X GR100WH





WA512

The Minigrid® modules are all easily and quickly	Part No.	Description	Part No.	Description
exchanged or mounted onto unfurnished plates	MD003**	2 Way Keyswitch Module	MD029**	DP Keyswitch Module 'Em Test'
by means of a simple single screw fixing.	MD004**	2 Way Retractive Switch Module	MD032**	DP Switch Module
(**) Colour Finishes Available:	MD005**	1 Way Retractive Switch Module "Bell"	MD046**	DP Keyswitch Module
	MD008**	Blank Module	MD047**	FCU Module
	MD009**	2 Way "Paddle" Switch Module	MD070**	3 Position Switch Module
Black Antique Polished Polished	MD017**	Flex Outlet Module	MD075**	3 Position Retractive Switch Module
Nickel Brass Brass Chrome (BN) (AB) (BR) (CH)	MD018**	DP Switch Module	MD150**	Dimmer Module Mounting Kit
	MD020**	3 Pole Fan Isolation Switch Module	MD220**	3 Pole Fan Isolation Switch Module
	MD022**	DP Switch Module		(Lockable)
	MD023**	DP Switch Module with Neon	MD280**	Red Indicator Module
Satin Pearl Stainless Satin Brushed Polar White Chrome Nickel Steel Brass Steel for MODE	MD028**	Intermediate Switch Module	MD281**	Amber Indicator Module
(SC) (PN) (SS) (SB) (BS) Accessories			MD282**	Green Indicator Module

# Grid Modules





## NO YOKE!

For 1 - 4 Gang Frontplates









# ONE MODULE FITS ALL

Eleven Module Finishes





**MODULE ETCHING** AVAILABLE



# **UNIVERSAL YOKES**

For use with 6 - 24 Gang GridPro® Frontplates\*

\* Excluding the screwless Definity™ GridPro® Frontplates, which have their own dedicated inserts.











# Domestic Wiring



#### Installation Boxes

#### Flush Metal Boxes



Don't Mar	Description .
Part No.	Description
1 Gang	
SB623	16mm Depth with 4 Knockouts
SB655	25mm Depth with
	12 x 20mm Knockouts
SB615	35mm Depth with
	12 x 20mm Knockouts
SB618	47mm Depth with
	1 x 25mm Knockouts
2 Gang	
SB633	16mm Depth with 14 Knockouts
SB665	25mm Depth with
	16 x 20mm Knockouts
SB625	35mm Depth with
	16 x 20mm Knockouts
SB628	47mm Depth with
	4 x 20/25mm Knockouts
Other	
9257	1 Gang Architrave 28mm Depth with
	2 x 16mm knockouts
9258/GV	2 Gang Architrave 28mm Depth with
	4 x 16mm Knockouts
SB676	Dual Single Gang Box, 25mm Depth
	with 16 x 20mm Knockouts
SB636	Dual Single Gang Box, 35mm Depth
	with 16 x 20mm Knockouts
SB646	3 Gang Box, 35mm Depth with
	18 x 20mm Knockouts

### Dry Liner Boxes



Part No.	Description
1 Gang	
SB619	35mm Depth with Adjustable Lugs
SB632	47mm Depth with Adjustable Lugs
2 Gang	
SB629	35mm Depth with Adjustable Lugs
SB631	47mm Depth with Adjustable Lugs
Other	
SB637	Dual Single Gang Box, 35mm Depth
SB639	Circular Box with
	2 x 20mm Knockouts

## Residential Downlighters

### IP20 LED Fire Rated **Downlighters**

(Including Lamp)



Part No.	Description
D1002WHNR-W	LED 5W Downlight Fire Rated Fixed IP20 (W) White
D1002PCNR-W	LED 5W Downlight Fire Rated Fixed IP20 (W) Polished Chrome
D1002BCNR-W	LED 5W Downlight Fire Rated Fixed IP20 (W) Brushed Chrome
D1002WHNR-C	LED 5W Downlight Fire Rated Fixed IP20 (C) White
D1002PCNR-C	LED 5W Downlight Fire Rated Fixed IP20 (C) Polished Chrome
D1002BCNR-C	LED 5W Downlight Fire Rated Fixed IP20 (C) Brushed Chrome

### IP65 LED Fire Rated Downlighters

(Including Lamp)





Part No.	Description
D1065WHNR-W	LED 5W Downlight Fire Rated Fixed IP65 (W) White
D1065PCNR-W	LED 5W Downlight Fire Rated Fixed IP65 (W) Polished Chrome
D1065BCNR-W	LED 5W Downlight Fire Rated Fixed IP65 (W) Brushed Chrome
D1065WHNR-C	LED 5W Downlight Fire Rated Fixed IP65 (C) White
D1065PCNR-C	LED 5W Downlight Fire Rated Fixed IP65 (C) Polished Chrome
D1065BCNR-C	LED 5W Downlight Fire Rated Fixed IP65 (C) Brushed Chrome

# Safety Alarms

#### Optical Smoke Heat



Part No.	Description
D230OSA	230V Mains Powered with 9V Alkaline Battery Backup



Part No.	Description
D230HA	230V Mains Powered with 9V Alkaline Battery Backup

#### Carbon Monoxide



Part No.	Description
D230COA	230V Mains
	Powered with 9V
	Alkaline Battery
	Backup

# Junction & Mounting Boxes

#### **Junction Boxes**

#### 20A Miniature Junction Box

20Amp small Junction Box with 4 Terminals (Round) often used for connecting small lighting circuits.



Part No.	Description	Size
JBM204	20 Amp 4 Way	57mm (21/4")

#### Heavy Duty Connector Block

A High current rated connector block typically used for joining the meter "tails" together at the Consumer Unit.



#### 20A Large Junction Box

20 Amp Large Junction Box with 4 Terminal (Round) Slightly Larger 20 Amp Junction Box offering more space for more cables and ease of use.

Part No.	Description	Size
JB204	20 Amp 4 Way	80mm (3¼")
JB206	20 Amp 6 Way	89mm (3½")

Maintenance Free Terminals



Part No.	Description
TERM323	32A 3 Terminal for Power
TERM204	20A 4 Terminal for Lighting

#### 30A Large Junction Box

30 Amp Junction Box. (Round) Often used for extending Ring Circuits etc. in Domestic Installations.



Part No.	Description	Size
JB304	30 Amp 4 Way	89mm (3½")

#### Downlighter Junction Box



Part No.	Description
DLJB16	16A Downlighter Junction Box

#### Flush Steel Mounting Boxes

#### Plaster Depth Boxes



16mm deep boxes typically used for light switches where few cables are present.

Part No.	Description
PDB116	1 Gang Adjustable Lugs + Smooth Cable Entry Hole
PDB216	2 Gang Adjustable Lugs + Knockouts for Grommet Entry

### 25mm Deep Metal Boxes



A flush mounting box offering more space when used with light switches over the plaster depth box.

Part No.	Description
MB125	1 Gang Adjustable Lugs + 12 x 20mm Knockouts
MB225	2 Gang Adjustable Lugs + 16 x 20mm Knockouts
MB225DUAL	Dual Box, Fixed Lugs, for Two 1 Gang Size Accessories + 16 x 20mm Knockouts

#### 35mm Deep Metal Boxes



Typically used for sockets and spurs.

Part No.	Description
MB135	1 Gang Adjustable Lugs + Smooth Cable Entry Hole
MB235	2 Gang Adjustable Lugs + Knockouts for Grommet Entry

### 47mm Deep Metal Boxes



A flush mounting box with a 47mm depth which would normally be used with Shaver Outlets and Cooker Panel or where the cables are larger and a bit more space is needed.

Part No.	Description
MB147	1 Gang Fixed Lugs + 10 x 20mm and 1 x 25mm Knockouts
MB247	2 Gang Fixed Lugs + 8 x 20mm + 4 x 20/25mm Knockouts

### **Dry Lining Boxes**

35mm Boxes designed to fit easily into stud partitions, Deeper versions are available which are 47mm deep where extra space is needed.





### Standard Depth 35mm

#### 1 Gang 35mm Dry Lining Box:

Dimensions: 86 x 86 x 36mm Cut Outs: 73 x 73mm

#### 2 Gang 35mm Dry Lining Box:

Dimensions: 146 x 86 x 36mm Cut Outs: 133 x 73mm

Part No.	Description
SB619	1 Gang
SB629	2 Gang
SB637	Dual Box, for Two 1 Gang Accessories

#### Extra Deep 47mm

#### 1 Gang 47mm Dry Lining Box:

Dimensions: 86 x 86 x 48mm Cut Outs: 73 x 73mm

#### 2 Gang 47mm Dry Lining Box:

Dimensions: 146 x 86 x 48mm Cut Outs: 133 x 73mm

Part No.	Description
DLB147	1 Gang Fixed Lugs + 10 x 20mm and 1 x 25mm Knockouts
DLB247	2 Gang Fixed Lugs + 8 x 20mm + 4 x 20/25mm Knockouts

# Weatherproof Boxes



#### **Junction Boxes**







IP44 Plain Press-On-Lid -Walls with Quick Entry Cable Glands

Part No.	Dimensions Dia Ø x D (mm)	Entries
GW44001	65 x35	4x23mm Dia Ø
GW44002	80 x35	4x23mm Dia Ø
GW44003	L:80 x H:80 x D:40	6x23mm Dia Ø



IP55 Plain Screwed Lid -Walls with Quick Entry Cable Glands

Part No.	Dimensions LxHxD (mm)	Entries
GW44004	100 x 100 x 50	6x29mm Dia Ø
GW44005	120 x 80 x 50	6x29mm Dia Ø
GW44006	150 x 110 x 70	10x29mm Dia Ø
GW44007	190 x 140 x 70	10x37mm Dia Ø
GW44008	240 x 190 x 90	12x37mm Dia Ø
GW44009	300 x 220 x 120	12x48mm Dia Ø

### Technopolymer Surface Mounting Watertight **Junction Boxes**

A complete system of watertight surface mounting junction boxes made from ground breaking materials to provide innovative solutions.



IP56 Plain Deep Lid - Smooth Walls

Part No.	Dimensions LxHxD (mm)
GW44214	100 × 100 × 120
GW44215	120 x 80 x 120
GW44216	150 × 110 × 140
GW44217	190 x 140 x 140
GW44218	240 × 190 × 160
GW44219	300 x 220 x 180
GW44220	380 x 300 x 180
GW44221	L:460 x H:380 x D:180



IP56 Transparent Lid - Plain Walls

Part No.	Dimensions
	LxHxD (mm)
GW44426	150 x 110 x 70
GW44427	190 x 140 x 70
GW44428	240 × 190 × 90
GW44430	380 x 300 x 120

- Versions for normal junction, special use and industrial use.
- 3 degrees of protection: IP44, IP55, IP56.
- 2 versions available in 11 sizes, featuring smooth walls or quick entry cable glands.
- 6 cover types available, clip/screw, quarter turn screw, blank/transparent, plain/deep.
- 2 back mounting box depths, standard or high capacity to fit conduits up to ø50mm.
- Grey RAL 7035.



IP56 Plain Screwed Lid - Smooth Walls

Part No.	Dimensions LxHxD (mm)
GW44204	100 × 100 × 50
GW44205	120 x 80 x 50
GW44206	150 x 110 x 70
GW44207	190 x 140 x 70
GW44208	240 x 190 x 90
GW44209	300 x 220 x 120
GW44210	380 x 300 x 120
GW44211	460 x 380 x 120



Galvanised Steel Back Mounting Plate with **Self Tapping Fixing Screws** 

Part No.	Dimensions LxH Box Size (mm)	
GW44615	190 x 140	
GW44616	240 x 190	
GW44617	300 x 220	
GW44618	380 x 300	

### Watertight Enclosures

27 Combi Range of IP55 Watertight **Enclosures complete with System Devices** 

Grey RAL 7035.

Part No.	Description	Dimensions
		LxHxD (mm)
Enclosure	with 10A + 16A Switche	es
GW27831	SP 1 Way Switch 10A	66 x 82 x 65
GW27832	DP 1 Way Switch 16A	66 x 82 x 65
GW27833	SP 2 Way Switch 10A	66 x 82 x 65
GW27834	2x SP 2 Way Switch 10A	66 x 82 x 65
Enclosure with 13A Socket Outlet		
GW27843	13A Socket Outlet	66 x 82 x 65







# IP66 Weatherproof





#### Weatherproof Single & Twin Socket



- Weatherproof to IP66 with plug inserted and lid closed.
- Can be used for long term projects in all weather conditions.
- 20mm Knock outs.

Part No.	Description
PSKT1G	Weatherproof Switched Single Socket
PSKT2G	Weatherproof Switched Twin Socket

#### Weatherproof Twin RCD Socket - Active



- Weatherproof to IP66 with plug inserted and lid closed.
- Can be used for long term projects in all weather conditions.
- Uses PowerBreaker RCD technology.
- High intensity LED power-onindicator.
- Double pole RCD action.
- Twin earth Terminals.
- 20mm Knock outs.

Part No.	Description
PSKTRCDA2G	Weatherproof Twin RCD Socket - Active

### Weatherproof Twin RCD Socket - Passive



- Weatherproof to IP66 with plug inserted and lid closed.
- Can be used for long term projects in all weather
- Uses PowerBreaker RCD technology.
- High intensity LED power-onindicator.
- Double pole RCD action.
- Twin earth Terminals.
- 20mm Knock outs.

Part No.	Description
PSKTRCDP2G	Weatherproof Twin RCD Socket - Passive

#### Weatherproof RCD Fused Spur

- Weatherproof to IP66.
- Can be used for long term projects in all weather conditions.
- Uses PowerBreaker technology.
- Double pole RCD action.
- High intensity LED power-on-indicator.
- Twin earth terminals.
- 20mm Knock outs.



Part No.	Description
PSPRCD1G	Weatherproof RCD Fused Spur

#### 7 Day Fused Timer Spur Switch

- Weatherproof to IP66.
- Can be used for long term projects in all weather conditions.
- · Energy saving.
- Ideal for control of: Outdoor Lighting, Ponds, Sprinkler systems.
- 28 On and Off settings.
- Large backlit LCD display.
- Easy set Day / 5 Day / 7 Day blocks.
- 'Boost' & 'Advance' controls.
- Easy to program.
- 700 hrs battery life.

Part No.	Description
PSPT1G	7 Day Fused Timer Spur Switch

### Weatherproof 1 & 2 Gang Switch

- Can be used for long term projects in all weather conditions.
- IP66 Switched: 1 gang = 2 pole, 2 gang = 2 Pole.
- Two way operation.
- Screwless cable terminations.



Part No.	Description
PSW1G2W	Weatherproof 1 Gang Switch
PSW2G2W	Weatherproof 2 Gang Switch

### Weatherproof Single & Twin Enclosure

- Weatherproof to IP66.
- Can be used for long term projects in all weather
- Ideal for use with standard wiring accessories.
- Easy Mounting.



Part No.	Description
PENC1G	Weatherproof Single Enclosure
PENC2G	Weatherproof Twin Enclosure

# **RCD** Protection





#### Passive - Mechanically Latched

#### Unswitched 30mA Passive





- Mechanically latched (does not need resetting after a power loss).
- High intensity LED power on indicator.
- Twin earth terminals.

Part No.	Description
H22WPSAPN-C	RCD Twin Socket - White
H22MPAPN-C	RCD Twin Socket - Metal

#### Switched Panel Mounting 30mA





Part No.	Description
K21SPA	Panel Mounting RCD Single Switched Socket
K22SPA	Panel Mounting RCD Twin

#### Switched 30mA/ 10mA Passive





- Mechanically latched (does not need resetting after a power loss).
- High intensity LED power on indicator.
- Individually switched socket outputs.
- Twin sockets fitted with twin earth terminals.

Part No.	Description
K21WPAPN-C	30mA RCD Single Socket - White
K22WPAPN-C	30mA RCD Twin Socket - White
K21MPAPN-C	30mA RCD Single Socket - Metal
K22MPAPN-C	30mA RCD Twin Socket - Metal
K21WPAPN10-C	10mA RCD Single Socket - White
K22WPAPN10-C	10mA RCD Twin Socket - White
K21MPAPN10-C	10mA RCD Single Socket - Metal
K22MPAPN10-C	10mA RCD Twin Socket - Metal

#### RCD Fused Spurs -30mA/10mA



- Mechanically latched (does not need resetting after a power loss).
- High intensity LED power on indicator, clear visual indicator of power on.
- Mechanical flag trip indicator.
- Integral cord outlet and cable clamp.
- Fuse holder can be locked out for safety.
- Twin earth terminals.

Part No.	Description
H92WPAPN-C	30mA RCD Fused Spur - White
H92MPAPN-C	30mA RCD Fused Spur - Metal
H92WPAPN10-C	10mA RCD Fused Spur - White
H92MPAPN10-C	10mA RCD Fused Spur - Metal

## Active - Electronically Latched

#### Switched 30mA/ 10mA Active





- Electrically latching needs to be reset after power failure.
- High intensity LED power on indicator.
- Individually switched socket outputs.
- Twin sockets fitted with twin earth terminals.

Part No.	Description
K21WPAAN-C	30mA RCD Single Socket - White
K22WPAAN-C	30mA RCD Twin Socket - White
K21MPAAN-C	30mA RCD Single Socket - Metal
K22MPAAN-C	30mA RCD Twin Socket - Metal
K21WPAAN10-C	10mA RCD Single Socket - White
K22WPAAN10-C	10mA RCD Twin Socket - White
K21MPAAN10-C	10mA RCD Single Socket - Metal
K22MPAAN10-C	10mA RCD Twin Socket - Metal

#### RCD Fused Spurs -30mA/10mA





- Electrically latching Needs to be reset after power failure.
- · High intensity LED power on indicator, clear visual indicator of power on.
- Mechanical flag trip indicator.
- Integral cord outlet and cable clamp.
- Fuse holder can be locked out for safety.
- Twin earth terminals.

Part No.	Description
H92WPAAN-C	30mA RCD Fused Spur - White
H92MPAAN-C	30mA RCD Fused Spur - Metal
H92WPAAN10-C	10mA RCD Fused Spur - White
H92MPAAN10-C	10mA RCD Fused Spur - Metal

#### RCD In-Line - 30mA



- Suitable for BS/European power supply
- Robust construction.
- Mechanical flag to indicate contact position.
- Double pole breaking.
- Separate test and reset buttons.

Part No.	Description
J62-T	In-Line RCD Heavy Duty - 230V
J62-Y	In-Line RCD Heavy Duty - 110V

# **RCD Protection**







Part No.	Description
RCD05WAV	Valiance Twin White Socket RCD Circuit Breaker – Active



Part No.	Description
RCD06WPV	Valiance Twin White
	Socket RCD Circuit
	Breaker - Passive



RCD Protection



Part No.	Description
TFA01W	Tripfast Single White Socket – Active

<b>Passive</b>	
GREY	
BUTTON	
ption	

Part No.	Description
TFP02WL	Passive Version



BUTTON	
Part No.	Description
TFA03M	Tripfast Single Metal

Socket – Ac	tive
	<b>Passive</b>
	GREY
	RUTTON

	RALLA
Part No.	Description
TFP04ML	Passive Version



#### Active Blue **BUTTON**



DUIIUN	
Part No.	Description
RCD08MPV	Valiance Twin Metal Socket RCD Circuit

Breaker - Passive



#### Active Blue **BUTTON**

Part No.	Description
TFA05W	Tripfast Double White Socket – Active

Passive GREY BUTTON

Part No.	Description
TFP06WL	Passive Version



#### Active BLUE **BUTTON**

Part No.	Description
TFA07M	Tripfast Double Metal Socket – Active

Passive GREY BUTTON

Part No.	Description	
TFP086ML	Passive Version	



Part No.	Description
RCD10WPV	Valiance White RCD Fused Connection
	Unit – Passive





Description TFP10WL Tripfast White Fused Connection Unit -Passive

# Outdoor Power



A theben Group Company

#### Outdoor Power







WXT101N

Weathersafe Extreme Single Gang Switched Socket



WXT201N

Weathersafe Extreme Twin Gang Switched Socket



WXT103N

Weathersafe Extreme Single Gang Fused Spur



WXT104N

Weathersafe Extreme Single Gang RCD Fused Spur



Part No. WXT204N

Weathersafe Extreme Twin Gang Switched RCD Socket (Passive)



Part No. WXT205N Weathersafe Extreme Twin Gang Switched RCD Socket (Active)



Multi-Connector Box

WP401 4 Gang Outdoor



WPM02

2 Gang Outdoor Multi-Connector Box

#### **Outdoor Power**



Part No.	Description
TGV101N	Weathersafe Vision
	Single Gang
	Switched Socket



Part No.	Description
TGV201N	Weathersafe Vision
	Twin Gang
	Switched Socket





Part No.	Description
TGV103N	Weathersafe Vision
	Single Gang
	Fused Spur



Part No.

TGV104N





Part No. TGV204N


Description Weathersafe Vision Twin Gang Switched RCD Socket (Passive)



Part No. Description TGV205N Weathersafe Vision Twin Gang Switched RCD Socket (Active)



Part No. **TPS401** Powerseal Outdoor IP55 Power Enclosure with 4 Gang 13A Socket Strip



# **EV** Charging





# **EV** Charging

# **ZOLE**

#### WallPod:EV

This low-cost, entry level charging unit has been designed to offer full Mode 3 fast charging to every Electric Vehicle (EV/PHEV) on the market today.

This charging unit has been specifically designed for domestic and commercial locations including offices, factories, restaurants, hotels, sports venues, etc.

- The UK's favourite charging point - with over 50,000 in operation throughout the country.
- Mode 3 fast charging
- Built-in overload & fault current protection
- IEC62196 Type 2 socketed versions available.
- J1772 Type 1 and IEC62196 Type 2 tethered cable versions available.



#### SecuriCharge:EV

A heavy duty, hard wearing, vandal resistant wall mounted EV charging unit, specifically designed and manufactured for public facing and exposed locations.

- Discreet, wall mounted unit.
- Hard wearing, vandal resistant design.
- Sockets safely locked away when not in use.
- Mode 3 fast charging.
- Built-in overload & fault current protection.
- Available in 1way or 2way IEC62196 Type 2 socket versions.
- SuperFast 3 phase versions also available.



Part No.	Description
EVWP1080	3.6kW (16amp) Type 1 Tethered Cable
EVWP1140	7.2kW (32amp) Type 1 Tethered Cable
EVWP2080	3.6kW (16amp) Type 2 Tethered Cable
EVWP2140	7.2kW (32amp) Type 2 Tethered Cable
EVWP2010	3.6kW (16amp) Type 2 Socket
EVWP2020	7.2kW (32amp) Type 2 Socket

Part No.	Description
EVSC0010	1 x 3.6kW (16amp) Type 2 Socket
EVSC0020	1 x 7.2kW (32amp) Type 2 Socket
EVSC0040	1 x 22kW, 3 phase (32amp) Type 2 Socket
EVSC0050	2 x 3.6kW (16amp) Type 2 Sockets
EVSC0060	2 x 7.2kW (32amp) Type 2 Sockets
EVSC0210	2 x 22kW, 3 Phase (32amp) Type 2 Sockets (XL Enlosure)

#### BasicCharge:EV

This pedestal is the brother to Rolec's world leading Classic utility pedestal, which now boasts well over 150,000 units sold worldwide

This mass produced, tried and tested pedestal is, we believe, the most affordable and adaptable EV charging pedestal in the world.

- · Affordable, tried and tested pedestal.
- LED amenity lighting.
- Mode 3 fast charging
- Built-in overload & fault current protection.
- Available in 1way or 2way IEC62196 Type 2 socket versions.
- SuperFast 3 phase versions also available.
- Hot dipped galvanised steel ground mounting base also available.



#### Quantum: EV

This pedestal offers a unique blend of quality and value, and has been specifically designed to add style and flair to the EV charging industry. Ideal locations for this versatile pedestal include: offices, factories, private car parks, schools, depots and many more.

- Unique LED louvered amenity lighting to safely guide EV drivers to their charging point during hours of darkness.
- Mode 3 fast charging.
- Built-in overload & fault current protection
- Available in 1way or 2way IEC62196 Type 2 socket versions.
- SuperFast 3 phase versions also
- Hot dipped galvanised steel ground mounting base also available.



Part No.	Description
EVCL2005	1 x 3.6kW (16amp) Type 2 Socket
EVCL2006	1 x 7.2kW (32amp) Type 2 Socket
EVCL2008	1 x 22kW, 3 phase (32amp) Type 2 Socket
EVCL2015	2 x 3.6kW (16amp) Type 2 Sockets
EVCL2016	2 x 7.2kW (32amp) Type 2 Sockets
EVCL2018	2 x 22kW, 3 phase (32amp) Type 2 Sockets
GMCP0010	BasicCharge:EV Ground Mounting Base

Part No.	Description
EVQR0110	1 x 3.6kW (16amp) Type 2 Socket
EVQR0111	1 x 7.2kW (32amp) Type 2 Socket
EVQR0113	1 x 22kW, 3 Phase (32amp) Type 2 Socket
EVQR0120	2 x 3.6kW (16amp) Type 2 Sockets
EVQR0121	2 x 7.2kW (32amp) Type 2 Sockets
EVQR0123	2 x 22kW, 3 Phase (32amp) Type 2 Sockets
GMQR0010	Quantum:EV Ground Mounting Base

# **EV** Charging

# **30LE**

#### EV Charge.Online

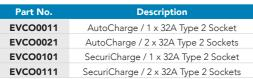
### Revolutionising EV Charging with 'The People's Network'

Rolec's EV Charge. Online system has been designed and developed to enable each and every EV driver to simply pull up to a charge point, and using their mobile phone, tablet or in-car connectivity, log-in to the charge point and pay-as-you-go (PAYG) for its use.

A pay to use charging system with no driver subscription fees or hidden charges\*.

• EV charging points that can pay for themselves in less than 12 months!

- Operated by smartphone or tablet.
- Accessible to all EV drivers.
- Available across the entire range of Rolec EV charging points.
- No Driver Annual Membership Fees.
- No Driver Monthly Subscription Fees.
- No Driver Connection Fees.
- No Host Licence Fees.



\* Data management fees apply.



#### AutoCharge:EV

This heavy duty, hard wearing EV charging pedestal has been specifically designed and manufactured for both commercial and public facing environments.

- Versatile, future-proof pedestal.
- Robust and hard wearing.
- Mode 3 fast charging
- Built-in overload & fault current protection.
- Available in 1way or 2way IEC62196 Type 2 socket versions.
- SuperFast 3 phase versions also available.
- · Hot dipped galvanised steel ground mounting base also available.



### EV Charge Point Signage

Highlight your EV charging facility with an aluminium screen printed EV charging station sign.



Part No.	Description
EVPS0010	Aluminium EV A4 Landscape Parking Sign
EVPS0020	Aluminium EV A5 Landscape Parking Sign

### **EV Charge Point Barriers**

- Galvanised steel powder coated charging pedestal barriers.
- Root or surface mounted.



Part No.	Description
EVCB0020	Root Mount Protection Barrier (48mm)
EVCB0040	Surface Bolted Protection Barrier (48mm)

### EV Charging Cables

• Plug to plug mode 3 EV charging cables to suit every EV and PHEV on the market.



Part No.	Description
EVPP0160	J1772 Type 1 to IEC62196 Type 2 32A (5m)
EVPP0100	IEC62196 Type 2 to IEC62196 Type 2 32A (5m)

Part No.	Description
EVPG0010	1 x 3.6kW (16amp) Type 2 Socket
EVPG0011	1 x 7.2kW (32amp) Type 2 Socket
EVPG0013	1 x 22kW, 3 Phase (32amp) Type 2 Socket
EVPG0020	2 x 3.6kW (16amp) Type 2 Sockets
EVPG0021	2 x 7.2kW (32amp) Type 2 Sockets
EVPG0023	2 x 22kW, 3 Phase (32amp) Type 2 Sockets
GMPG0010	AutoCharge:EV Ground Mounting Base



# **Power Solutions**

# **70LEC**



#### Industrial Combination Units

A range of cost effective, hard wearing IP44 and IP65 GRP industrial combination units, including all internal wiring and built-in cable terminals. All units come pre-wired with either combined or individual fault current and/or overload protection.

- Hundreds of bespoke combinations available.
- Fire retardant.
- Hard wearing, water resistant enclosures.

Part No.	Description
PSBJ0010	1 x RE115F Enclosure, 1 x 16A 400V IP44 Socket, 1 x 16A 230V IP44 Socket, 1 x 63A 4 Pole RCD, 1 x 16A 4 Pole MCB & 1 x 16A 1 Pole MCB
PSBJ0080	1 x RE117F Enclosure, 1 x 32A 400V IP44 Socket, 2 x 32A 230V IP44 Socket, 1 x 63A 4 Pole RCD, 1 x 32A 4 Pole MCB, 2 x 32A 1 Pole MCB
PSBJ0090	1 x RE119F Enclosure, 1 x 32A 400V IP44 Socket, 1 x 16A 400V IP44 Socket, 2 x 16A 230V IP44 Sockets, 1 x 63A 4 Pole RCD, 1 x 32A 4 Pole MCB, 1 x 16A 4 Pole MCB, 2 x 16A 1 Pole MCB

#### CubiServ

CubiServ has been designed to provide unlimited electrical supplies and hook-up combinations in a hard-wearing moveable cube format.

Each can provide varying socket inlet and outlet combinations, including protective switchgear and safety reset flaps.

- Hundreds of bespoke combinations available.
- Available in 4 sizes.
- Hard wearing, water resistant shell.
- User friendly.



Part No.	Description
PSCS0010	CubiServ Type 1, 1 x 32A 400V IP44 Plug Inlet, 6 x 16A 230V IP44 Socket, 3m 4mm 5 Core Lead & 1x 16A 1 Pole MCB
PSCS0090	CubiServ Type 2, 1 x 63A 230V IP67 Inlet, 3 x 32A 230V IP44 Socket, 7 x 16A 230V IP44 Socket, 1 x 63A 2 Pole RCD, 3 x 32A 1 Pole MCB & 7 x 16A 1 Pole MCB
PSCS0120	CubiServ Type 2, 1 x 63A 400V IP67 Inlet, 3 x 32A 230V IP44 Socket, 9 x 16A 230V IP44 Socket, 3 x 32A 1 Pole MCB & 9 x 16A 1 Pole MCB

#### StreetServ

A heavy duty, hard wearing street post that offers lockaway electrical connections.

This round top column has a gloss finish.

- Discreet appears as an ordinary street post.
- · Ideal for market places, town centres, car parks, etc.
- Available in multiple connection combinations.
- Built-in overload & fault current protection.



Part No.	Description
PSAA0160	StreetServ Round Top, 1 x 16A IP44 230V Socket, 1 x 63A RCD & 1 x 16A MCB
PSAA0190	StreetServ Round Top, 2 x 16A IP44 230V Sockets, 1 x 63A RCD & 2 x 16A MCB
PSAA0220	StreetServ Round Top, 3 x 16A IP44 230V Sockets, 1 x 63A RCD & 3 x 16A MCB
GMSS0010	Galvanised Steel Ground Mounting Base

# Caravan Hook-Ups

# **SOLEC**

#### Static Caravan Connection Units

Hard-wearing, cost effective hookup units - specifically designed to provide either a 16amp or 32amp electrical supply via a BS4343 IP44 electrical socket to the static caravan.

Each unit comes complete with an RCBO providing both overload and 30mA fault current protection, accessible via a waterproof customer re-set flap, as well as a set of 3 x 35mm incoming cable connection terminals.

- Weatherproof enclosure.
- Metered and unmetered versions available.
- Includes all internal wiring and built-in cable terminals.
- Mounting posts also available.



#### Touring Caravan Hook-Up Units

A selection of hard wearing, cost effective hook-up units specifically designed for use on touring, caravan and camping sites.

These units are available in 1way, 2way, 3way or 4way formats providing electrical supplies via BS4343 IP44 sockets.

- Weatherproof enclosure.
- Built-in overload & fault current protection.
- Metered versions also available.
- Includes all internal wiring and built-in cable terminals.
- Mounting posts also available.



Part No.	Description	
LSAA0010	SU1F/RE113F, 1 x 16A 230V Socket / RCBO	
LSAB0010	SU2F/RE113F, 1 x 16A 230V Socket / RCBO / kWh Mini Meter	
LSAA0030	SU1F/RE113F, 1 x 32A 230V Socket / RCBO	
LSAB0030	SU2F/RE113F, 1 x 32A 230V Socket / RCBO / kWh Mini Meter	
LSAF0060	To Add 1500mm Mounting Post To Suit RE113F Enclosure	

Part No.	Description
LSAH0030	TRE1/RE113F, 1 x 16A 230V Socket / 1 x RCBO
LSAH0040	TRE2/RE113F, 2 x 16A 230V Sockets / 2 x RCBOs
LSAH0050	TRE3/RE113F, 3 x 16A 230V Sockets / 3 x RCBOs
LSAH0060	TRE4/RE113F, 4 x 16A 230V Sockets / 4 x RCBOs
LSAF0060	To Add 1500mm Mounting Post To Suit RE113F Enclosure
LSAF0080	To Add 1500mm Mounting Post To Suit RE115F Enclosure

#### Classic Hook-Up Bollard

This Touring Hook-Up Bollard is the world's most popular utility bollard with now well over 150,000 sold globally. It is specifically designed for use on touring caravan and camping sites.

Each bollard comes complete with an RCBO per socket, providing both overload and 30mA fault current protection, accessible via a waterproof customer re-set flap, as well as a set of 3 x 35mm incoming cable connection terminals.

- IP65 certified bollard shell.
- Optional LED amenity lighting.
- 1000mm high (plus lighting head).
- Built-in overload & fault current protection.
- Various metering options and



optional equi	pment also available.
Part No.	Description
LSAI0010	1 x 16A 230V IP44 Socket & 1 x 16A 30mA RCBO
LSAI0020	2 x 16A 230V IP44 Sockets & 2 x 16A 30mA RCBOs
LSAI0030	3 x 16A 230V IP44 Sockets & 3 x 16A 30mA RCBOs
LSAI0040	4 x 16A 230V IP44 Sockets & 4 x 16A 30mA RCBOs
LSAK0030	To Add LED Lighting
LSAK0140	To Add A Mini-Meter
LSAK0040	To Add A Water Tap
GMCP0010	Galvanised Steel Ground Mounting Base

#### Quantum Hook-Up Bollard

This exciting new and stylish range of anodised aluminium hook-up bollards adds a modern approach to our caravan park touring hook-up range whilst maintaining the same versatility and diversity that our original Classic range offers.

The Quantum is a robust and attractive utility bollard offering electrical hook-ups, LED lighting, optional water tap, and various colour and branding options.

- IPX6 certified bollard shell.
- Optional LED amenity lighting.
- 1000mm high (plus lighting head).
- Built-in overload & fault current protection.
- Various metering options and optional equipment also available.

	18:2
П	166
П	
П	
П	П
П	

Part No.	Description	
MAQR0210	1 x 16A 230V IP44 Socket & 1 x 16A 30mA RCBO	
MAQR0220	2 x 16A 230V IP44 Sockets & 2 x 16A 30mA RCBOs	
MAQR0230	3 x 16A 230V IP44 Sockets & 3 x 16A 30mA RCBOs	
MAQR0240	4 x 16A 230V IP44 Sockets & 4 x 16A 30mA RCBOs	
MAQR1000	To Add LED Lighting	
MAFA0190	To Add A Mini-Meter	
MAFA0290	To Add A Water Tap	
GMQR0010	Galvanised Steel Ground Mounting Base	

# Data Cables





Future Cabling Systems Category 5e, 6 & 6A Data Cables are manufactured to exceed industry standards and meet with the IEC 60332 – 1 industry specifications. FCS Data Cables have a EURO CLASS rating of ECA and are manufactured using full copper.

#### UTP PVC Cable - Cat 5e & Cat 6

- Category 5e/6 Compliant.
- Full Copper.
- UTP Solid Cable.
- PVC Jacket.
- Meter Marked.
- 25 Year Warranty.



#### FTP Screened Cable - Cat 5e, Cat 6 & Cat 6a

- Category 5e/6 Compliant.
- Full Copper.
- FTP Screened Solid Cable.
- LSZH Jacket.
- Meter Marked.
- 25 Year Warranty.



Part No.	Description	Jacket	Colour	Length
FCSC5EPVC-GY	Cat 5e Solid UTP Cable	PVC	Grey	305m
FCSC6PVC-GY	Cat 6 Solid UTP Cable	PVC	Grey	305m

Part No.	Description	Jacket	Colour	Length
FCSC5EFTP-G	Cat 5e Solid UTP Cable	LSZH	Grey	305m
FCSC6FTP-G	Cat 6 Solid FTP Cable	LSZH	Grey	305m
FCSC6AU/FTP	Cat 6A Solid U/FTP Cable	LSZH	Blue	305m

#### UTP LSZH Cable - Cat 5e & Cat 6

- Category 5e/6 Compliant.
- Full Copper.
- UTP Solid Cable.
- LSZH Jacket.
- Meter Marked.
- 25 Year Warranty.



#### UTP External & Duct Grade Cable

- Cat 5e & Cat 6
- Category 5e/6 Compliant.
- Full Copper.
- UTP Solid Cable.
- PE External Jacket.
- LDPE Duct Grade Jacket.
- Meter Marked.
- 25 Year Warranty.



Part No.	Description	Jacket	Colour	Length
Cat 5e				
FCSC5E LSZ-PU	Cat 5e Solid UTP Cable	LSZH	Purple	305m
FCSC5E LSZ-OG	Cat 5e Solid UTP Cable	LSZH	Orange	305m
FCSC5E LSZ-RD	Cat 5e Solid UTP Cable	LSZH	Red	305m
FCSC5E LSZ-WH	Cat 5e Solid UTP Cable	LSZH	White	305m
FCSC5E LSZ-YL	Cat 5e Solid UTP Cable	LSZH	Yellow	305m
FCSC5E LSZ-GN	Cat 5e Solid UTP Cable	LSZH	Green	305m
FCSC5E LSZ-BL	Cat 5e Solid UTP Cable	LSZH	Blue	305m
Cat 6				
FCSC6 LSZ-PU	Cat 6 Solid UTP Cable	LSZH	Purple	305m
FCSC6 LSZ-OG	Cat 6 Solid UTP Cable	LSZH	Orange	305m
FCSC6 LSZ-RD	Cat 6 Solid UTP Cable	LSZH	Red	305m
FCSC6 LSZ-YL	Cat 6 Solid UTP Cable	LSZH	Yellow	305m
FCSC6 LSZ-GN	Cat 6 Solid UTP Cable	LSZH	Green	305m
FCSC6 LSZ-BL	Cat 6 Solid UTP Cable	LSZH	Blue	305m

Part No.	Description	Jacket	Colour	Length
FCSC5EX305	Cat 5e Solid UTP External Cable	PE	Black	305m
FCSC5E-DG	Cat 5e Solid UTP Duct Grade Cable	LDPE	Black	305m
FCSC6X305	Cat 6 Solid UTP External Cable	PE	Black	305m
FCSC6-DG	Cat 6 Solid UTP Duct Grade Cable	LDPE	Black	305m

# Data Connectivity

#### UTP Low Profile Euro Outlet - Cat 5e & Cat 6

- 25 Year Warranty.
- Slide in Label Window.
- Krone IDC.
- 25 x 50.



Part No.	Description	Colour
FK085E	Cat 5e UTP Low Profile Euro Outlet	White
FK08C6	Cat 6 UTP Low Profile Euro Outlet	White

#### UTP Patch Panel - Cat 5e & Cat 6

- 24 Ports on 1U.
- 25 Year Warranty.
- Removable Rear Management.
- Exceeds ISO/IEC Standards.
- Krone IDC.
- Free cage nuts.



Part No.	Description	Colour
1/24FC5EPP	1U 24 Way Cat 5e UTP Patch Panel	Black
2/48FC5EPP	2U 48 Way Cat 5e UTP Patch Panel	Black
1/24FC6PP	1U 24 Way Cat 6 UTP Patch Panel	Black
2/48FC6PP	2U 48 Way Cat 6 UTP Patch Panel	Black

#### **Bevelled Face Plates**

- Screws Included
- Individually Bagged



Part No.	Description	Colour
FKP02B	Single Gang Face Plate Bevelled	White
FKP04B	Double Gang Face Plate Bevelled	White

#### Flat Face Plates

- Screws Included.
- Individually Bagged



Part No.	Description	Colour
FKP01F	Single Gang Face Plate Flat (1 Outlet)	White
FKP02F	Single Gang Face Plate Flat	White
FKP04F	Double Gang Face Plate Flat	White

#### UTP LJ6C Outlet - Cat 5e & Cat 6

- 25 Year Warranty.
- Slide in Label Window.
- Krone IDC.
- 22 x 37.



Part No.	Description	Colour
FK085E6C	Cat 5e UTP LJ6C Outlet	White
FK08C6-6C	Cat 6 UTP LJ6C Outlet	White

#### UTP Moulded Boot Patch Leads

- Cat 5e & Cat 6
- 25 Year Warranty.
- Colour Options.
- Moulded Boots.
- Longer Lengths Available.

Available in the following colours, red, blue, yellow, green, orange, pink, black, purple, white, grey.



Part No.	Description	Colour
PL5E0.5M	Cat 5e UTP Patch Lead 0.5m	Optional
PL5E1M	Cat 5e UTP Patch Lead 1m	Optional
PL5E1.5M	Cat 5e UTP Patch Lead 1.5m	Optional
PL5E2M	Cat 5e UTP Patch Lead 2m	Optional
PL5E3M	Cat 5e UTP Patch Lead 3m	Optional
PL5E5M	Cat 5e UTP Patch Lead 5m	Optional
PL5E10M	Cat 5e UTP Patch Lead 10m	Optional
PLC60.5M	Cat 6 UTP Patch Lead 0.5m	Optional
PLC61M	Cat 6 UTP Patch Lead 1m	Optional
PLC61.5M	Cat 6 UTP Patch Lead 1.5m	Optional
PLC62M	Cat 6 UTP Patch Lead 2m	Optional
PLC63M	Cat 6 UTP Patch Lead 3m	Optional
PLC65M	Cat 6 UTP Patch Lead 5m	Optional
PLC610M	Cat 6 UTP Patch Lead 10m	Optional

#### Blanks

Individually Bagged.



Part No.	Description	Colour
FKQ	1/4 Blank	White
FKH	1/2 Blank	White
FKF	Full Blank	White
FK6CB	LJ6C Blank	White

# Cabling Accessories



#### RJ45 Plugs & Boots

- Packs 100.
- Boots Available in: Blue, Black, Brown, Green, Orange, pink, purple, red, white, yellow.



Part No.	Description
RJ45C5E	Cat 5e RJ45 UTP Plugs Pack of 100
RJ45C6	Cat 6 RJ45 UTP Plugs Pack of 100
RJBGY	RJ45 Boots Pack of 100





Part No.	Description
C5EIDC	Cat 5e IDC Punch Down
C6IDC	Cat 6 IDC Punch Down

RJ45 Through Couplers



Part No.	Description	
RJ45/RJ45	Cat 5e R.145 TO R.145 in Line Coupler	

4	
	W CO
A COLE	

RJ11 & RJ45 Crimp Tool



#### 2A Krone Tool



Part No.	Description
KT001	Krone Punch Down Tool

### 2 Position Gel Filled 8a Crimps

• Packs of 500.



Part No.	Description	
GEL2	2 Position Gel Filled 8a Crimps pack of 500	

### Universal Cable Stripper





Part No.	Description
UCST	Universal Cable Stripper

# HighBand Modules

- 8 Way Module for two pair cables.
- 16 Way Module for two pair cables



Part No.	Description
KNHB8	Highband 8
KNHB16	Highband 16

### Network Tester & Cable Tracer

- Cat 5e, Cat 6, Cat 6a.
- Continuity Tester.
- c/w 6 x Remote Plugs.
- Powered by your Smart Phone.





Part No.	Description
PAGT1	PATCH APP & GO Network Tester & Cable Tracer
PAGP/12	Smart Remote Plugs (Numbered 7-12)
PAGP/18	Smart Remote Plugs (Numbered 13-18)
PAGP/24	Smart Remote Plugs (Numbered 19-24)

# Fibre Optic Cabling



## Tight Buffered Fibre

- Internal/External.
- LSZH.
- Black Sheath.
- Cut to Length.





Part No.	Description
OM1 Multime	ode
64TB/B	4 Core OM1 62.5/125 Tight Buffered Black
68TB/B	8 Core OM1 62.5/125 Tight Buffered Black
612TB /B	12 Core OM1 62.5/125 Tight Buffered Black
616TB /B	16 Core OM1 62.5/125 Tight Buffered Black
624TB/B	24 Core OM1 62.5/125 Tight Buffered Black
OM2 Multim	ode
24TB/B	4 Core OM2 50/125 Tight Buffered Black
28TB/B	8 Core OM2 50/125 Tight Buffered Black
212TB/B	12 Core OM2 50/125 Tight Buffered Black
216TB/B	16 Core OM2 50/125 Tight Buffered Black
224TB/B	24 Core OM2 50/125 Tight Buffered Black
OM3 Multim	ode
34TB/B	4 Core OM3 50/125 Tight Buffered Black
38TB/B	8 Core OM3 50/125 Tight Buffered Black
312TB/B	12 Core OM3 50/125 Tight Buffered Black
316TB/B	16 Core OM3 50/125 Tight Buffered Black
324TB/B	24 Core OM3 50/125 Tight Buffered Black
OM4 Multim	ode
44TB/B	4 Core OM4 50/125 Tight Buffered Black
48TB/B	8 Core OM4 50/125 Tight Buffered Black
412TB/B	12 Core OM4 50/125 Tight Buffered Black
416TB/B	16 Core OM4 50/125 Tight Buffered Black
424TB/B	24 Core OM4 50/125 Tight Buffered Black
OS1/2 Single	mode
94TB/B	4 Core 9/125 OS1/2 Tight Buffered Black
98TB/B	8 Core 9/125 OS1/2 Tight Buffered Black
912TB/B	12 Core 9/125 OS1/2 Tight Buffered Black
916TB/B	16 Core 9/125 OS1/2 Tight Buffered Black
924TB/B	24 Core 9/125 OS1/2 Tight Buffered Black

#### Loose Tube Fibre

- Internal/External.
- LSZH.
- Black Sheath.
- Cut to Length.



Part No.	Description
OM1 Multimode	
64LT/B	4 Core OM1 62.5/125 Loose Tube Black
68LT/B	8 Core OM1 62.5/125 Loose Tube Black
612LT/B	12 Core OM1 62.5/125 Loose Tube Black
616LT/B	16 Core OM1 62.5/125 Loose Tube Black
624LT/B	24 Core OM1 62.5/125 Loose Tube Black
OM2 Multimode	
24LT/B	4 Core OM2 50/125 Loose Tube Black
28LT/B	8 Core OM2 50/125 Loose Tube Black
212LT/B	12 Core OM2 50/125 Loose Tube Black
216LT/B	16 Core OM2 50/125 Loose Tube Black
224LT/B	24 Core OM2 50/125 Loose Tube Black
OM3 Multimode	
34LT/B	4 Core OM3 50/125 Loose Tube Black
38LT/B	8 Core OM3 50/125 Loose Tube Black
312LT/B	12 Core OM3 50/125 Loose Tube Black
316LT/B	16 Core OM3 50/125 Loose Tube Black
324LT/B	24 Core OM3 50/125 Loose Tube Black
OM4 Multimode	
44LT/B	4 Core OM4 50/125 Loose Tube Black
48LT/B	8 Core OM4 50/125 Loose Tube Black
412LT/B	12 Core OM4 50/125 Loose Tube Black
416LT/B	16 Core OM4 50/125 Loose Tube Black
424LT/B	24 Core OM4 50/125 Loose Tube Black
OS1/2 Singlemod	de
94LT/B	4 Core 9/125 OS1/2 Loose Tube Black
98LT/B	8 Core 9/125 OS1/2 Loose Tube Black
912LT/B	12 Core 9/125 OS1/2 Loose Tube Black
916LT/B	16 Core 9/125 OS1/2 Loose Tube Black
924LT/B	24 Core 9/125 OS1/2 Loose Tube Black

## Steel Tape Armoured Fibre Cable

- Internal/External.
- LSZH.
- Black Sheath.
- Cut to Length.



Part No.	Description
OM1 Multimode	
6CST4LT/B	4 Core OM1 62.5/125 Loose Tube CSTA Black
6CST8LT/B	8 Core OM1 62.5/125 Loose Tube CSTA Black
6CST12LT/B	12 Core OM1 62.5/125 Loose Tube CSTA Black
6CST16LT/B	16 Core OM1 62.5/125 Loose Tube CSTA Black
6CST24LT/B	24 Core OM1 62.5/125 Loose Tube CSTA Black
OM2 Multimode	
2CST4LT/B	4 Core OM2 50/125 Loose Tube CSTA Black
2CST8LT/B	8 Core OM2 50/125 Loose Tube CSTA Black
2CST12LT/B	12 Core OM2 50/125 Loose Tube CSTA Black
2CST16LT/B	16 Core OM2 50/125 Loose Tube CSTA Black
2CST24LT/B	24 Core OM2 50/125 Loose Tube CSTA Black



Part No.	Description
OM3 Multimode	
3CST4LT/B	4 Core OM3 50/125 Loose Tube CSTA Black
3CST8LT/B	8 Core OM3 50/125 Loose Tube CSTA Black
3CST12LT/B	12 Core OM3 50/125 Loose Tube CSTA Black
3CST16LT/B	16 Core OM3 50/125 Loose Tube CSTA Black
3CST24LT/B	24 Core OM3 50/125 Loose Tube CSTA Black
OM4 Multimode	
4CST4LT/B	4 Core OM4 50/125 Loose Tube CSTA Black
4CST8LT/B	8 Core OM4 50/125 Loose Tube CSTA Black
4CST12LT/B	12 Core OM4 50/125 Loose Tube CSTA Black
4CST16LT/B	16 Core OM4 50/125 Loose Tube CSTA Black
4CST24LT/B	24 Core OM4 50/125 Loose Tube CSTA Black
OS1/2 Singlemod	e
9CST4LT/B	4 Core OS1/2 9/125 Loose Tube CSTA Black
9CST8LT/B	8 Core OS1/2 9/125 Loose Tube CSTA Black
9CST12LT/B	12 Core OS1/2 9/125 Loose Tube CSTA Black
9CST16LT/B	16 Core OS1/2 9/125 Loose Tube CSTA Black
9CST24LT/B	24 Core OS1/2 9/125 Loose Tube CSTA Black

# Wall & Floor Cabinets





Qube Network Enclosures specialise in  $19^{\prime\prime}$  Network and Server Enclosures. Offering solutions for applications ranging from small home offices to data centres.

#### Wall Boxes



- 6U-18U High.
- 450, 550, 600mm Depths.
- Lockable & Removable Sides.
- Cage Nuts & Fixing Kits.
- Adjustable Mounting Posts.
- Fully Vented.

Part No.	Description
450mm	
QU6450	6U 450mm Deep
QU9450	9U 450mm Deep
QU12450	12U 450mm Deep
QU15450	15U 450mm Deep
QU18450	18U 450mm Deep
550mm	
QU6550	6U 550mm Deep
QU9550	9U 550mm Deep
QU12550	12U 550mm Deep
QU15550	15U 550mm Deep
QU18550	18U 550mm Deep
600mm	
QU6600	6U 600mm Deep
QU9600	9U 600mm Deep
QU12600	12U 600mm Deep
QU15600	15U 600mm Deep
QU18600	18U 600mm Deep

### Server Spec

- 27U, 37U, 42U & 47U in heights.
- · Lockable mesh front & rear doors.

#### Server Cabinets

Part No.	Description	Weight Kg	Height mm
600 Wide			
QU2761	27U 600 X 1000 Server Cabinet	77	1389
QU4261	42U 600 X 1000 Server Cabinet	97	2056
QU4761	47U 600 X 1000 Server Cabinet	106	2278
800 Wide			
QU2781	27U 800 X 1000 Server Cabinet	97	1389
QU3781	37U 800 X 1000 Server Cabinet	108	1834
QU4281	42U 800 X 1000 Server Cabinet	117	2056
QU4781	47U 800 X 1000 Server Cabinet	137	2278

#### Data Cabinets

- 18U, 22U, 27U, 37U, 42U & 47U in heights.
- 600 x 600mm, 600 x 800mm, 800mm x 600mm & 800 x 800mm foot prints.
- Lockable front glass (tempered safety glass) door with air vents.
- Lockable solid steel rear door.
- Doors can be hinged on left or right.
- Lockable & removable side panels.
- All-round ventilation for increased airflow.
- Multiple cable entry on the top & base of the cabinet (with removable glands).
- Transport castors & jacking feet fitted.
- Cage nuts supplied (bag of 50).
- All-round earth bonding
- Up to 800kg static load capacity.
- Powder coated finish -RAL9004 (Black).



Part No.	Description	Weight Kg	Height mm
600 Wide			
QU1866	18U 600 x 600 Data Cabinet	58	988
QU2266	22U 600 x 600 Data Cabinet	62	1166
QU2268	22U 600 x 800 Data Cabinet	67	1166
QU2766	27U 600 x 600 Data Cabinet	66	1389
QU2768	27U 600 X 800 Data Cabinet	73	1389
QU3766	37U 600 X 600 Data Cabinet	76	1834
QU3768	37U 600 X 800 Data Cabinet	85	1834
QU4266	42U 600 X 600 Data Cabinet	92	2056
QU4268	42U 600 X 800 Data Cabinet	91	2056
QU4766	47U 600 X 600 Data Cabinet	88	2278
QU4768	47U 600 X 800 Data Cabinet	102	2278
800 Wide			
QU2786	27U 800 X 600 Data Cabinet	81	1389
QU2788	27U 800 X 800 Data Cabinet	86	1389
QU3786	37U 800 X 600 Data Cabinet	99	1834
QU3788	37U 800 X 800 Data Cabinet	103	1834
QU4286	42U 800 X 600 Data Cabinet	108	2056
QU4288	42U 800 X 800 Data Cabinet	110	2056
QU4786	47U 800 X 600 Data Cabinet	120	2278
QU4788	47U 800 X 800 Data Cabinet	123	2278

# Cabinet Accessories



#### **Plinths**

- Data & Server Plinths.
- 100mm high.



Part No.	Description
QUP66	Plinth 600mm x 600mm
QUP68	Plinth 600mm x 800mm
QUP86	Plinth 800mm x 600mm
QUP88	Plinth 800mm x 800mm
QUP61	Plinth 600mm x 1000mm
QUP81	Plinth 800mm x 1000mm

#### Fan Units



Part No.	Description
QURMF1	Single Wall Box Fan
QURMF2	2 Way Roof Mount Fan Unit (for 600mm Deep Only)
QURMF4	4 Way Roof Mount Fan Unit (for 800mm & 1000mm Deep Only)

#### Cable Management

- 4 Ringed Front Cable Management.
- Brushed Cable Management.



Part No.	Description
QUCM4	1U 19" Cable Management Panel with rings
QUCBB	1U 19" Cable Management Brush Panel
QUCBR	1U 19" Cable Management Brush Panel with rings

#### Blank Panels

• 1U-4U Blank Panels.



Part No.	Description
QU1UBP	1U 19" Blank Panel
QU2UBP	2U 19" Blank Panel
QU3UBP	3U 19" Blank Panel
QU4UBP	4U 19" Blank Panel

#### Heavy Duty Castors



Description
Set of 4 Heavy duty castors with brakes

#### Shelves

- Front Mount Option.
- Vented Fixed Option.
- Heavy Duty Vented Option.
- Telescopic Option.
- Adjustable Front & Rear Mounting.



1U 19" Keyboard Shelf for 800mm

1U 19" Keyboard Shelf for 1000mm

Support Rail for 600mm (for Sliding & Keyboard Shelf)

Support Rail for 800mm (for Sliding & Keyboard Shelf)

Support Rail for 1000mm (for Sliding & Keyboard Shelf)

### Cable Tray

150mm Wide.

QUKS8

QUKS1

QUSR6

QUSR8

QUSR1



Part No.	Description
QUCT18	18U Cable Tray
QUCT22	22U Cable Tray
QUCT27	27U Cable Tray
QUCT37	37U Cable Tray
QUCT42	42U Cable Tray
QUCT47	47U Cable Tray

#### Switched PDU's



Part No.	Description
H13A/4/13A	4 Way Unit Horizontal
H13A/5/13A	5 Way Unit Horizontal
H13A/6/13A	6 Way Unit Horizontal

#### Misc


Part No.	Description
QUBAY	Baying Kit - 4 brackets
QUEBK	Earth Bounding Kit
QUCNK	M6 Nuts & Screws (x50)

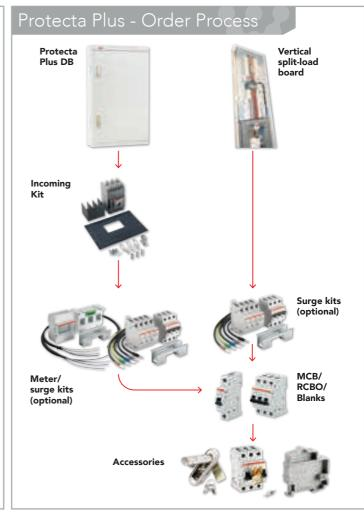
# Protecta Plus



# Protecta Plus - General Features

A series of rational solutions developed to achieve a complete range of capabilities and functions with a single type of distribution board to meet different installation requirements, whilst simplifying the work of





#### Vertical Split Load Boards -42 Variations are Available

#### Pack contents:

Vertical split load boards

- 2/3 MID, Modbus (RS485) & Pulse Meters.
- Associated CTs.
- Incoming terminals.
- Internal cables.

Please note, no additional assembly is required.

Units will be delivered with meters pre-configured to internal C.T sizing.



installation

Part No.	No of Outgoing	Incomer Rating (A)	No. of Poles
EPP-VSL84	8+4 TPN	-125	3 P
EPP-VSL88	8+4 TPN	-160	4 P
EPP-VSL128	12+8 TPN	-250	
EPP-VSL1212	12+12 TPN		
EPP-VSL168	16+8 TPN		
EPP-VSL844	8+4+4 TPN		
EPP-VSL1284	12+8+4 TPN		

### MCB Distribution Board - Type A



#### Pack contents:

- Supplied factory fitted with 100A switch disconnector.
- RAL7035 textured finish.

Part No.	Description
HSMS4C	Protecta Plus DB 4way 100A
HSMS7C	Protecta Plus DB 7way 100A
HSMS11C	Protecta Plus DB 11way 100A
HSMS16C	Protecta Plus DB 16way 100A
HSMS20C	Protecta Plus DB 20way 100A

# Protecta Plus



#### MCB Distribution Board - Type B

#### Pack contents: Standard **Distribution Board**

- 250A distribution bar.
- RAL7035 textured finish.
- Door closing latch.



Part No.	Description
EPP-W304	Protecta Plus DB 4 Way 250A
EPP-W308	Protecta Plus DB 8 Way 250A
EPP-W312	Protecta Plus DB 12 Way 250A
EPP-W316	Protecta Plus DB 16 Way 250A
EPP-W320	Protecta Plus DB 20 Way 250A
EPP-W324	Protecta Plus DB 24 Way 250A

#### Incoming Connection Kit

#### Pack contents: Incoming Kit

- Copper connection kit and fittings
- Incoming device.
- Cover plate.
- Instruction leaflet.



Part No.	Description	
EPP-1253P	125A 3P Switch Incoming Connection Kit	
EPP-1254P	125A 4P Switch Incoming Connection Kit	
EPP-1004R	100A 4P Rcd Incoming Connection Kit 30mA Type AC - Left Side Neutral	
EPP-1603P	160A 3P Switch Incoming Connection Kit	
EPP-1604P	160A 4P Switch Incoming Connection Kit	
EPP-2503P	250A 3P Switch Incoming Connection Kit	
EPP-2504P	250A 4P Switch Incoming Connection Kit	

#### Extension Boxes

#### Pack contents: Top **Extension Boxes**

- Fixings.
- DIN rail / mounting plate.
- RAL7035 textured finish.



Part No.	Description	No of Modules	Dimensions H x W x D
EPP-R1016	Hinged Door with 1 DIN Rail	16	200 x 450 x 130
EPP-R2032	Hinged Door with 2 DIN Rail	32	400 x 450 x 130
EPP-EB20	Plain Extension Box 200mm	-	200 x 450 x 130
EPP-EB40	Plain Extension Box 400mm	-	400 x 450 x 130

#### Surge Protection

#### Pack contents: **Surge Protection**

- 1 x Surge unit.
- 1 x MCB 3P.
- 1 x Wiring Loom & DIN support.
- Instruction leaflet.

Please note as these kits allow for 4 to 24 way boards cutting and crimping of cables is required.



Part No.	Description
EPP-SOULE	Type 2 Surge Protection - Including 63A 3P MCB
EPP-FURSE	Type 2/3 Surge Protection - Including 63A 3P MCB

#### Incoming Metering

#### Pack contents: **Incoming Metering**

- 1 x Meter.
- 1 x C.T Block.
- 1 x Wiring Loom & DIN support.
- Instruction leaflet.

Please note as these kits allow for 4 to 24 way boards cutting and crimping of cables is required.



Part No.	Description
EPP-METMOD125A	125A MID Approved c/w Pulse Output
EPP-METMOD125B	125A MID Approved c/w Pulse Output & Modbus (RS485)
EPP-METMOD125C	125A MID Approved c/w Pulse Output, Modbus (RS485) Imp/Exp
EPP-METMOD160A	160A MID Approved c/w Pulse Output
EPP-METMOD160B	160A MID Approved c/w Pulse Output & Modbus (RS485)
EPP-METMOD160C	160A MID Approved c/w Pulse Output, Modbus (RS485) Imp/Exp
EPP-METMOD250A	250A MID Approved c/w Pulse Output
EPP-METMOD250B	250A MID Approved c/w Pulse Output & Modbus (RS485)
EPP-METMOD250C	250A MID Approved c/w Pulse Output, Modbus (RS485) Imp/Exp

#### RCBO DSE201 M - Type AC Full Range available - ask for details

MCB - S 200 M Series Full Range available - ask for details

#### Accessories









#### Consumer Units









CFFRSW814

CFSW06

CFDP18616

Part No.	Description
CFUSW07	8 Mod With 100A Switch
CFUSW10	12 Mod With 100A Switch
CFUSW14	16 Mod With 100A Switch
CFUSW17	19 Mod With 100A Switch
CFUSW20	22 Mod With 100A Switch
CFURSW807	8 Mod With 80A RCD
CFURSW810	12 Mod With 80A RCD
CFURSW814	16 Mod With 80A RCD
CFURSW817	19 Mod With 80A RCD
CFURSW820	22 Mod With 80A RCD
CFUD6606	12 Mod Dual RCD, 100A Switch and 2 x 63A RCD
CFD6610	16 Mod Dual RCD, 100A Switch and 2 x 63A RCD
CFD6613	19 Mod Dual RCD, 100A Switch and 2 x 63A RCD

Part No.	Description
CFD6616	22 Mod Dual RCD, 100A Switch and 2 x 63A RCD
CFUDP16606	6 Way With 100A Switch, 1x 80A & 1x 63A 30mA RCD, 6x MCB
CFUDP16610	10 Way With 100A Switch, 1x 80A & 1x 63A 30mA RCD, 10x MCB
CFUDP16616	16 Way With 100A Switch, 1 x 80A & 1 x 63A 30mA RCD, 12x MCB
CFUSWP610	12 Module, 10 Way RCBO Consumer Unit, 6 RCBOs Fitted
CFUSWP810	12 Module, 10 Way RCBO Consumer Unit, 8 RCBOs Fitted
CFUSWP110	12 Module, 10 Way RCBO Consumer Unit, 10 RCBOs Fitted
CFUDP16613	13 Way With 100A Switch, 1x 80A & 1x 63A 30mA RCD, 10x MCB
CFFRSW814	Fully Recessed Consumer Unit 80A RCD Incomer, Unpopulated 16 Mod, 14 Way
CFFRSW820	Fully Recessed Consumer Unit 80A RCD Incomer, Unpopulated, 22 Mod, 20 Way

# Devices & Accessories

Type B	Type B	Description	
Part No.	Part No.		
CUSW100		Main Switch 100A DP	
CUMB6	CUMC6	MCB 6A	
CUMB10	CUMC10	MCB 10A	
CUMB16	CUMC16	MCB 16A	
CUMB20	CUMC20	MCB 20A	
CUMB32	CUMC32	MCB 32A	
CUMB40	CUMC40	MCB 40A	
CUMB50	CUMC50	MCB 50A	
CUCRB6	CUCRC6	Compact RCBO, 6A	
CUCRB10	CUCRC10	Compact RCBO, 10A	
CUCRB16	CUCRC16	Compact RCBO, 16A	
CUCRB20	CUCRC20	Compact RCBO, 20A	
CUCRB32	CUCRC32	Compact RCBO, 32A	
CUCRB40	CUCRC40	Compact RCBO, 40A	
CFA32		16 Module Recess Kit	






#### Defender Consumer Boards



#### Populated High Integrity Split Load Dual RCD Consumer Units

- A comprehensive range of single phase consumer Type tested to BS EN 61439-3 and 18th Edition Wiring Regulations.
- A modern sleek design suitable for all installations.
- Comprehensive range comprising 10 different enclosures sizes.
- Up to 22 module board as standard; combine boards to increase number of outgoing ways.
- Maximum cable space and extensive number of cable entry points allowing easy installation.
- Comprehensive user instructions and high quality sub circuit identification labels.
- Degree of protection IP4X.

- Optional surge protection available.
- Flexible board configuration to enable
- optimal combination of RCD, MCB and RCBO use.
- Pre-populated configurations available.
- Secure hinge design.
- Locking kits available.





DD101MS-PO2

### Shower & Time Delay Enclosures

Part No.	Description	Size W x H x D (mm)
DTDDR001MS	100A Time Delay RCD Incomer TT/CU	114 x 260 x 130
DSPE1MS	40A RCD Shower Enclosure - No O/G Ways	114 x 260 x 130
DSPE2MS	63A RCD Shower Enclosure - 1 O/G 50A MCB	150 x 260 x 130





# Distribution



#### TP & N Distribution Boards c/w 125A -4 Pole Isolator

- Defender B Board Type DDB.
- Tested to BS EN 61439-3.
- 4 to 16 Triple pole ways.
- Removable pan assembly Enclosure.
- RAL 9016 textured finish.
- Removable top & bottom gland plates.
- 4 pole 125A isolator.
- 125A busbar.
- IP 4X Tin plated copper busbar.
- Door locking feature.





Part No.	Description
DDB125FI404	4 Way c/w 125A 4P Isolator Type B Board 532 x 415 x 120mm
DDB125FI406	6 Way c/w 125A 4P Isolator Type B Board 586 x 415 x 120mm
DDB125FI408	8 Way c/w 125A 4P Isolator Type B Board 640 x 415 x 120mm
DDB125FI412	12 Way c/w 125A 4P Isolator Type B Board 748 x 415 x 120mm
DDB125FI416	16 Way c/w 125A 4P Isolator Type B Board 856 x 415 x 120mm

#### **Enclosed Disconnect Switches**



- Made In the UK.
- IP65 Rated BS EN 60947-3.

Part No.	Description
DS016K	16A Met Triple Pole & Neutral Switch
DS020K	20A Met Triple Pole & Neutral Switch
DS025K	25A Met Triple Pole & Neutral Switch
DS032K	32A Met Triple Pole & Neutral Switch
DS040K	40A Met Triple Pole & Neutral Switch
DS063K	63A Met Triple Pole & Neutral Switch
DS080K	80A Met Triple Pole & Neutral Switch
DS100K	100A Met Triple Pole & Neutral Switch
DS125K	125A Met Triple Pole & Neutral Switch
DS160K	160A Met Triple Pole & Neutral Switch
DS200K	200A Met Triple Pole & Neutral Switch
DS250K	250A Met Triple Pole & Neutral Switch
DS315K	315A Met Triple Pole & Neutral Switch
DS400K	400A Met Triple Pole & Neutral Switch
DS630K	630A Met Triple Pole & Neutral Switch

#### **Enclosed Disconnect Fused Switches**



- Made In the UK.
- IP65 Rated BS EN 60947-3.

Part No.	Description
DFS016K	16A Met Triple Pole & Neutral Fused Switch
DFS020K	20A Met Triple Pole & Neutral Fused Switch
DFS025K	25A Met Triple Pole & Neutral Fused Switch
DFS032K	32A Met Triple Pole & Neutral Fused Switch
DFS063K	63A Met Triple Pole & Neutral Fused Switch
DFS080K	80A Met Triple Pole & Neutral Fused Switch
DFS100K	100A Met Triple Pole & Neutral Fused Switch
DFS125K	125A Met Triple Pole & Neutral Fused Switch
DFS160K	160A Met Triple Pole & Neutral Fused Switch
DFS200K	200A Met Triple Pole & Neutral Fused Switch
DFS250K	250A Met Triple Pole & Neutral Fused Switch
DFS315K	315A Met Triple Pole & Neutral Fused Switch
DFS400K	400A Met Triple Pole & Neutral Fused Switch
DFS630K	630A Met Triple Pole & Neutral Fused Switch



#### Starbreaker Dual RCCB Split-Load Consumer Units

Part No. All Metal	Configuration	RCCB Ratings	Isolator Rating	Enclosure Width
508/2834634B	4 + 4 Ways	1 x 80A 30mA 1 x 63A 30mA	100A	15 Modules
513/2837636B	7 + 6 Ways	1 x 80A 30mA 1 x 63A 30mA	100A	20 Modules
509/2635634B	5 + 4 Ways	2 x 63A 30mA	100A	15 Modules
513/2637636B	7 + 6 Ways	2 x 63A 30mA	100A	20 Modules

#### Starbreaker Dual RCCB High Integrity Consumer Units

Part No. All Metal	Configuration	RCCB Ratings	Isolator Rating	Enclosure Width
509/218484B	1 + 4 + 4 Ways	2 x 80A 30mA	100A	15 Modules
513/238585B	3 + 5 + 5 Ways	2 x 80A 30mA	100A	20 Modules
508/226363B	2 + 3 + 3 Ways	2 x 63A 30mA	100A	15 Modules
513/226665B	2 + 6 + 5 Ways	2 x 63A 30mA	100A	20 Modules
513/236565B	3 + 5 + 5 Ways	2 x 63A 30mA	100A	20 Modules
513/246564B	4 + 5 + 4 Ways	2 x 63A 30mA	100A	20 Modules
RCBOs can be included for final circuit positions not protected by resident RCCBs				





### Starbreaker Main Switch Consumer Units

Part No. All Metal	Configuration	Isolator Rating	Enclosure Width
502/26B	2 Ways	63A	4 Modules
504/2B	4 Ways	100A	6 Modules
507/2B	7 Ways	100A	9 Modules
510/2B	10 Ways	100A	12 Modules
513/2B	13 Ways	100A	15 Modules
518/2B	18 Ways	100A	20 Modules

#### Starbreaker Split Load Consumer Units

Part No. All Metal	Configuration	RCCB Rating	Isolator Rating	Enclosure Width Modules
507/2463B	4 + 3 Ways	63A 30mA	100A	12
510/2463B	4 + 6 Ways	63A 30mA	100A	15
510/2563B	5 + 5 Ways	63A 30mA	100A	15
510/2663B	6 + 4 Ways	63A 30mA	100A	15
510/2763B	7 + 3 Ways	63A 30mA	100A	15
515/2763B	7 + 8 Ways	63A 30mA	100A	20
515/2863B	8 + 7 Ways	63A 30mA	100A	20
515/2963B	9 + 6 Ways	63A 30mA	100A	20
RCBOs can be included for final circuit positions not protected by resident RCCBs.				



Part No. Type B	Part No. Type C	Rating
61/B06	61/C06	6A 6kA
61/B10	61/C10	10A 6kA
61/B16	61/C16	16A 6kA
61/B20	61/C20	20A 6kA
61/B32	61/C32	32A 6kA
61/B40	61/C40	40A 6kA
61/B50	61/C50	50A 6kA

### Miniature RCBOs (SP&swN, 30mA)

Part No. Type B	Part No. Type C	Rating
61/BM0630	61/CM0630	6A 6kA 30mA
61/BM1030	61/CM1030	10A 6kA 30mA
61/BM1630	61/CM1630	16A 6kA 30mA
61/BM2030	61/CM2030	20A 6kA 30mA
61/BM2530	-	25A 6kA 30mA
61/BM3230	61/CM3230	32A 6kA 30mA
61/BM4030	61/CM4030	40A 6kA 30mA

#### Miniature AFDD/RCBOs

Part No. Type B	Part No. Type C	Rating
61/BM06AFD	61/CM06AFD	6A 6kA 30mA
61/BM10AFD	61/CM10AFD	10A 6kA 30mA
61/BM16AFD	61/CM16AFD	16A 6kA 30mA
61/BM20AFD	61/CM20AFD	20A 6kA 30mA
61/BM25AFD	-	25A 6kA 30mA
61/BM32AFD	61/CM32AFD	32A 6kA 30mA
61/BM40AFD	61/CM40AFD	40A 6kA 30mA

# Distribution



#### Distribution Boards



### Loadstar 125A 'Meter Ready' Type B Distribution Board

Integral Metering option.

Part No.	Modules	Dimensions HxWxD (mm)
18LS04MR	4 Ways	490 x 430 x 155
18LS06MR	6 Ways	570 x 430 x 155
18LS08MR	8 Ways	650 x 430 x 155
18LS12MR	12 Ways	815 x 430 x 155
18LS16MR	16 Ways	895 x 430 x 155
18LS20MR	20 Ways	1000 x 430 x 155
18LS24MR	24 Ways	1140 x 430 x 155



#### Loadstar 125A Incoming Options

Order device and kit (where required) separately.

Part No. Device	Part No. Kit	Switch Disconnector, Modular (50mm²)
40SW3		TP 40A
63SW3	No Kit	TP 63A
100SW3	Required	TP100A
125SW3		TP125A
40SW4	18LK125	FP 40A
63SW4	18LK125	FP 63A
100SW4	18LK125	FP 100A
125SW4	18LK125	FP 125A
100SW2	18LKTPSP	DP 100A
		(TP to SP Conversion)
125SW2	18LKTPSP	DP 125A
		(TP to SP Conversion)

#### Accessories



### 125A Integral Meter Kit

Integral meter kit suitable for mounting within 125A type B Meter Ready (MR) Distribution Boards\* includes a digital energy meter, three current transformers, fuses, wiring looms and mounting base plate.

Part No.	Description
LS125MPKIT	Integral Meter Kit - 125A
LS125MIDMPKIT	Integral Meter Kit (MID) - 125A

\*Integral meter kits are designed for use in conjunction with modular three pole incoming options only. For other incoming options select the 'add-on' assembly .

### 125A Single Meter Packs

245mm high 'add on' assemblies suitable for mounting directly beneath any surface 125A Type B Distribution Board. Includes a digital energy meter, three current transformers and all associated fuses and wiring. Enclosures have a slotted front plate and hinged door with catch offering a lockable option.

Part No.	Description
18ML125	'Add-On' Meter Pack - 125A



#### Single Pole MCBs - 10kA BS EN 60898.

Part No. Type B	Part No. Type C	Part No. Type D	Rating
6HS06B	6HS06C	6HS06D	6A
6HS10B	6HS10C	6HS10D	10A
6HS16B	6HS16C	6HS16D	16A
6HS20B	6HS20C	6HS20D	20A
6HS25B	6HS25C	6HS25D	25A
6HS32B	6HS32C	6HS32D	32A
6HS40B	6HS40C	6HS40D	40A
6HS50B	6HS50C	6HS50D	50A
6HS63B	6HS63C	6HS63D	63A

#### Triple Pole MCBs - 10kA BS EN 60898.

Part No. Type B	Part No. Type C	Part No. Type D	Rating
6НТ06В	6HT06C	6HT06D	6A
6HT10B	6HT10C	6HT10D	10A
6HT16B	6HT16C	6HT16D	16A
6HT20B	6HT20C	6HT20D	20A
6HT25B	6HT25C	6HT25D	25A
6HT32B	6HT32C	6HT32D	32A
6HT40B	6HT40C	6HT40D	40A
6HT50B	6HT50C	6HT50D	50A
6HT63B	6HT63C	6HT63D	63A
	1	\ \ \ \ \ \ \ \ \ \ \ \ \ \ \ \ \ \ \	



#### RCBOs - Single Module - 10kA

18mm wide, suitable for use within Loadstar Distribution Boards 30mA sensitivity, 'B' or 'C' characteristic, unswitched Neutral. IEC/EN 61009.

Part No. Type B	Part No. Type C	Rating
6HSR06/30B	6HSR06/30C	6A
6HSR10/30B	6HSR10/30C	10A
6HSR16/30B	6HSR16/30C	16A
6HSR20/30B	6HSR20/30C	20A
6HSR32/30B	6HSR32/30C	32A
6HSR40/30B	6HSR40/30C	40A
6HSR50/30B	6HSR50/30C	50A



# Distribution Boards

# Powering Business Worldwide

#### 250ATPN, Type B High Load Distribution Board

- These boards include 2 TPN outgoing ways for 27mm MCB (upto 125A).
- Adequate integral cabling space means that no extension box is required.
- IP4X.
- Fitted with door lock as standard.

Part No.	Description	Rating (A)	Total no. of 18mm TP Outgoing Ways (63A Max)	Total no. of 27mm TP Outgoing Ways (125A Max)	Total no. of Outgoing Ways
EBM22H	2 Way TPN	20	0	2	2
EBM62H	6 Way TPN	25	4	2	6
EBM82H	8 Way TPN	25	6	2	8
EBM122H	12 Way TPN	25	10	2	12
EBM182H	18 Way TPN	25	16	2	18
EBM242H	24 Way TPN	25	22	2	24

- Includes factory fitted 200A switch disconnector and two channel meter.
- Adequate integral cabling space means that no extension box is required.
- Fitted with door lock as standard.
- Single phasing kit included to be used if required.

Part No.	Description	Rating (A)	Total no. of Outgoing Ways	Installed Meter Characteristics
EBMSL642MPMB	Split Metered TPN	200	6+4	Modbus + Pulsed Output, kWh
EBMSL862MPMB	Split Metered TPN	200	8+6	Modbus + Pulsed Output, kWh
EBMSL1082MPMB	Split Metered TPN	200	10+8	Modbus + Pulsed Output, kWh
EBMSL14102MPMB	Split Metered TPN	200	14+10	Modbus + Pulsed Output, kWh



#### RCBOs

#### Outgoing Devices, RCBOs Single Pole

• Eaton's range of residual current circuit breakers with integral overload protection (RCBOs), are manufactured to IEC/EN 61009 and meet the latest European and international standards.



### Trip Type C - 30mA Sensitivity

Part No.	Description	Rating (A)	Trip Type	Sensitivity (mA)
EMCH106R30C	RCBO 6A 10kA type C SP	6	С	30
EMCH110R30C	RCBO 10A 10kA type C SP	10	С	30
EMCH116R30C	RCBO 16A 10kA type C SP	16	С	30
EMCH120R30C	RCBO 20A 10kA type C SP	20	С	30
EMCH125R30C	RCBO 25A 10kA type C SP	25	С	30
EMCH132R30C	RCBO 32A 10kA type C SP	32	С	30
EMCH140R30C	RCBO 40A 10kA type C SP	40	С	30
EMCH145R30C	RCBO 45A 10kA type C SP	45	С	30

### Trip Type B - 30mA Sensitivity

Part No.	Description	Rating (A)	Trip Type	Sensitivity (mA)
EMBH106R30C	RCBO 6A 10kA type B SP	6	В	30
EMBH110R30C	RCBO 10A 10kA type B SP	10	В	30
EMBH116R30C	RCBO 16A 10kA type B SP	16	В	30
EMBH120R30C	RCBO 20A 10kA type B SP	20	В	30
EMBH132R30C	RCBO 32A 10kA type B SP	32	В	30
EMBH140R30C	RCBO 40A 10kA type B SP	40	В	30
EMBH145R30C	RCBO 45A 10kA type B SP	45	В	30

# RCBOs

# Powering Business Worldwide

### Outgoing Devices, 10kA 3P +N RCBOs

- Conditionally surge currentproof 250A.
- Sensitivity type A, providing protection against AC and pulsating DC earth fault currents.
- Trip types B, C, and D.
- Trip sensitivity 30mA, 100mA or 300mA.



Part No.	Description	Rating (A)	Sensitivity (mA)	Type Designation
aracteristic B		3		31 3
169636	3P+N RCBO 10A 10kA trip B	10	30	mRBM4-10/3/B/003-A-UK-PT
169637	3P+N RCBO 13A 10kA trip B	13	30	mRBM4-13/3/B/003-A-UK-PT
169638	3P+N RCBO 16A 10kA trip B	16	30	mRBM4-16/3/B/003-A-UK-PT
169639	3P+N RCBO 20A 10kA trip B	20	30	mRBM4-20/3/B/003-A-UK-PT
169670	3P+N RCBO 10A 10kA trip B	10	100	mRBM4-10/3/B/01-A-UK-PT
169671	3P+N RCBO 13A 10kA trip B	13	100	mRBM4-13/3/B/01-A-UK-PT
169584	3P+N RCBO 16A 10kA trip B	16	100	mRBM4-16/3/B/01-A-UK-PT
169585	3P+N RCBO 20A 10kA trip B	20	100	mRBM4-20/3/B/01-A-UK-PT
169598	3P+N RCBO 10A 10kA trip B	10	300	mRBM4-10/3/B/03-A-UK-PT
169599	3P+N RCBO 13A 10kA trip B	13	300	mRBM4-13/3/B/03-A-UK-PT
169600	3P+N RCBO 16A 10kA trip B	16	300	mRBM4-16/3/B/03-A-UK-PT
169601	3P+N RCBO 20A 10kA trip B	20	300	mRBM4-20/3/B/03-A-UK-PT
aracteristic C	31 114 NOBO 20A 10KA (III) B	20	300	111KBIVI4-20/3/B/03-A-0K-1 1
169640	3P+N RCBO 6A 10kA trip C	6	30	mRBM4-6/3/C/003-A-UK-PT
169641	3P+N RCBO 10A 10kA trip C	10	30	mRBM4-10/3/C/003-A-UK-PT
169642	3P+N RCBO 13A 10kA trip C	13	30	mRBM4-13/3/C/003-A-UK-PT
169643	3P+N RCBO 16A 10kA trip C	16	30	mRBM4-16/3/C/003-A-UK-PT
169644	3P+N RCBO20A 10kA trip C	20	30	mRBM4-20/3/C/003-A-UK-PT
169645	3P+N RCBO 25A 10kA trip C	25	30	mRBM4-25/3/C/003-A-UK-PT
169646	3P+N RCBO 32A 10kA trip C	32	30	mRBM4-32/3/C/003-A-UK-PT
169586	3P+N RCBO 6A 10kA trip C	6	100	mRBM4-6/3/C/01-A-UK-PT
169587	3P+N RCBO 10A 10kA trip C	10	100	mRBM4-10/3/C/01-A-UK-PT
169588	3P+N RCBO 13A 10kA trip C	13	100	mRBM4-13/3/C/01-A-UK-PT
169589	3P+N RCBO 16A 10kA trip C	16	100	mRBM4-16/3/C/01-A-UK-PT
169590	3P+N RCBO 20A 10kA trip C	20	100	mRBM4-20/3/C/01-A-UK-PT
169591	3P+N RCBO 25A 10kA trip C	25	100	mRBM4-25/3/C/01-A-UK-PT
169592	3P+N RCBO 32A 10kA trip C	32	100	mRBM4-32/3/C/01-A-UK-PT
169602	3P+N RCBO 6A 10kA trip C	6	300	mRBM4-6/3/C/03-A-UK-PT
169603	3P+N RCBO 10A 10kA trip C	10	300	mRBM4-10/3/C/03-A-UK-PT
169604	3P+N RCBO 13A 10kA trip C	13	300	mRBM4-13/3/C/03-A-UK-PT
169605	3P+N RCBO 16A 10kA trip C	16	300	mRBM4-16/3/C/03-A-UK-PT
169606	3P+N RCBO 20A 10kA trip C	20	300	mRBM4-20/3/C/03-A-UK-PT
169607	3P+N RCBO 25A 10kA trip C	25	300	mRBM4-25/3/C/03-A-UK-PT
169608	3P+N RCBO 32A 10kA trip C	32	300	mRBM4-32/3/C/03-A-UK-PT
aracteristic D	31 THI KEBO 32A TOKA LIIP C	32	300	111KBW14-32/3/C/03-A-01C-1
169647	3P+N RCBO 6A 10kA trip D	6	30	mRBM4-6/3/D/003-A-UK-PT
169648	3P+N RCBO 10A 10kA trip D	10	30	mRBM4-10/3/D/003-A-UK-PT
169649	3P+N RCBO 13A 10kA trip D	13	30	mRBM4-13/3/D/003-A-UK-PT
169650	3P+N RCBO 16A 10kA trip D	16	30	mRBM4-16/3/D/003-A-UK-PT
169651	3P+N RCBO 20A 10kA trip D	20	30	mRBM4-20/3/D/003-A-UK-PT
169652	3P+N RCBO 25A 10kA trip D	25	30	mRBM4-25/3/D/003-A-UK-PT
169593	3P+N RCBO 6A 10kA trip D	6	100	mRBM4-6/3/D/01-A-UK-PT
169594	3P+N RCBO 10A 10kA trip D	10	100	mRBM4-10/3/D/01-A-UK-PT
169618	3P+N RCBO 13A 10kA trip D	13	100	mRBM4-13/3/D/01-A-UK-PT
169619	3P+N RCBO 16A 10kA trip D	16	100	mRBM4-16/3/D/01-A-UK-PT
169620	3P+N RCBO 20A 10kA trip D	20	100	mRBM4-20/3/D/01-A-UK-PT
169621	3P+N RCBO 25A 10kA trip D	25	100	mRBM4-25/3/D/01-A-UK-PT
169621			300	mRBM4-6/3/D/01-A-UK-PT
169610	3P+N RCBO 6A 10kA trip D	6 10	300	mRBM4-10/3/D/03-A-UK-PT
	3P+N RCBO 10A 10kA trip D	10		
169611	3P+N RCBO 13A 10kA trip D		300	mRBM4-13/3/D/03-A-UK-PT
169612 169613	3P+N RCBO 16A 10kA trip D	16	300	mRBM4-16/3/D/03-A-UK-PT
	3P+N RCBO 20A 10kA trip D	20	300	mRBM4-20/3/D/03-A-UK-PT

# Panelboards & Meterpacks



#### Memshield 3

#### MCCB Panelboards and Associated Devices

#### Meter

Meter is available with pulsed and modbus outputs. Simply installed with 2 locking screws.



#### **Incoming Meter Enclosure**

250mm high enclosure with hinged front door. Simply bolted to the top or the bottom of the panelboard.



#### Supply tap-off

Provision to fit tap-off to either the left and/or right hand side of the pan assembly.

Only 1 per panelboard is required but provision to fit two is an option.



#### Incoming metering connection kit

This includes all copper connectors, CT, shielding and CT to meter cable. Can be top or bottom fed. This does not include the incoming device, which has to be ordered separately.



#### Cable extension box (when necessary)

250mm high enclosure, fitted incoming end. When incoming meter enclosure is fitted at the feed end of the 400A/630A/800A boards there is no need for

### Meterpack Assemblies - TPN, Type B Distribution Boards

Part No.	Description	Rating (A)	Installed Meter, Characteristics
EBMMPCT250	Meterpack	250	Pulsed Output, kWh
EBMMPCT250M	Meterpack	250	Modbus + Pulsed Output, kWh
EBMMPCT250MID	Meterpack	250	MID certified Meter
EBMMPSL250	Double Meterpack	250	Pulsed Output, kWh
EBMMPSL250M	Double Meterpack	250	Modbus + Pulsed Output, kWh
EBMMPSL250MID	Double Meterpack	250	MID Certified Meter
EBMMPSL125	Double Meterpack	125	Pulsed Output, kWh
EBMMPSL125M	Double Meterpack	125	Modbus + Pulsed Output, kWh
EBMMPSL125MID	Double Meterpack	125	MID Certified Meter
EBMMPDC120	Meterpack	120	MID Certified Meter



Eaton's Memshield 3 meter packs provide simple integration with matched aesthetics. Split metering for separate small power and lighting has been added to the range to meet the needs of the  $\ensuremath{\text{L}2}$ Regulations introduced in England and Wales in 2006. The meters provide a pulsed output for kWh and display other useful parameters, including line voltage and current. Modbus versions are also available and provide remote access to additional electrical parameters.

# Switch Disconnectors



#### Glasgow Fuse-Switch-Disconnectors & Switch-Disconnectors



All units are supplied with fuselinks or switchlinks fitted. Glasgow fuse switch disconnectors and switch disconnectors meet the constructional requirements for isolation of and are type tested to BS EN 60947-3. Five frame sizes are available to provide a range from 63A to 800A, with utilisation category AC22A and AC23A Ue 415V ratings. All units have retractable operating handles which drive overcentre mechanisms incorporating powerful operating springs. Flag "on-off" indication is provided and terminal cover shields prevent contact with live metal. Surface-mounting enclosures comprise heavy gauge steel body plates incorporating cast iron frame members and are rustprotected, with a light grey paint finish (RAL7004). Front access doors, which are detachable, are fitted with dust-excluding gaskets and are interlocked to prevent opening when the switch is 'on'.

Part No.	Nominal Unit	Nominal Rating, le AC21 (A)	Copper Switch Links Fitted		Ratings Ue 415V HP
63GNL	63	125	63MLK	22	30
103GNL	100	125	100MLK	22	30
•	160 (Use 200A Switch-Disconnector)	-	-	-	-
203GNL	200	315	200MLK	90	125
•	315 (Use 400A Switch-Disconnector)	-	-	-	-
403GNL	400	630	400MLK	110	150
-	500 (Use 630A Switch-Disconnector)	-	-	-	-
603GNL	630	1000	400MLK	225	300
803GNL	800	1000	800MLK	300	400

#### Glasgow Fuse-Switch-Disconnector

- Units are fitted with HRC Fuselinks of maximum rating but will accept fuselinks of a lower rating.
- SPSN and TPSN indicate switched neutral
- Neutral makes first and breaks last.



Part No.	Poles	Nominal Unit Rating, Ie (A)	Eaton 415V Fuse(s) Fitted	Suitable Fuselinks	Copper Switch Links Fitted	Motor I AC23A U kW	
61GNC	SPSN	63	63SB4	SB3 & SB4	63MLK	22	30
63GNC	TPN						
64GC	TPSN						
101GNC	SPSN	100	100SD5	SB3, SB4,	100MLK	22	30
103GNC	TPN			SO & SD5			
104GC	TPSN						
151GNC	SPSN	160	160SF6	SF3 & SF6	200MLK	90	125
153GNC	TPN						
154GC	TPSN						
201GNC	SPSN	200	200SF6	SF3 & SF6	200MLK	90	125
203GNC	TPN						
204GC	TPSN						
303GNC	TPN	315	315SF7	SF3 & SF7	400MLK	110	150
304GC	TPSN						
403GNC	TPN	400	400SF8	SF3 & SF8	400MLK	110	150
404GC	TPSN						
503GNC	TPN	500	500SH9	SH8 & SH9	630MLK	225	300
603GNC	TPN	630	630SH9	-	630MLK	225	300
604GC	TPSN						
803GNC	TPN	800	800SH10	SH8 &	800MLK	300	400
804GC	TPSN			SH10			

 $<sup>^{\</sup>star}$  If DP fuse-switch-disconnectors are required, use SPSN and replace the supplied switch link with a compatible fuselink. Stud size: 63/100A = tunnel terminal, 160/200A = M10, 300/400 = M14, 500/800A = see page 148, "copper terminal plate"

#### Exel 2 Switch-Disconnectors & Switch-Disconnector Fuses

Part No.	Poles	Utilisation Ca 415V to BS AC22A (A)		250V DC Rating to BS5419 DC23 (A)	Blank Endplate
-	SPSN	20	11	201)	EP 842
15AXD2	DP				
15AXTN2	TPN				
-	SPSN	32	22	32	-
30AXD2	DP				
30AXTN2	TPN				
-	SPSN	63	-	63	EP 539
60AXD2	DP				
60AXTN2	TPN	39			
-	SPSN	100	-	100	-
100AXD2	DP				
100AXTN2	TPN		52		
125AXTN2	TPN	125	52	-	-

SPSN indicates switched neutral. 1) 20A units are DC22



Exel 2 switch disconnectors and switch-disconnector fuses meet the constructional requirements for isolation of and are type tested to BS EN 60947-3. Switches are of the quick make and break type, suitable for use on AC or DC. Units have removable moving contact assemblies to facilitate wiring.

Exel 2 surface-mounting enclosures are fabricated from rust-protected sheet steel with a light grey paint finish. Removable blank top and bottom end plates (except for 20 and 32A top end plates which incorporate knockouts) and gasket doors give IP41 protection. Chromium-plated front operated handles, with "ON (I) OFF (O)" indication, and internal fixing enabling units to be mounted closely side by side. Interiors comprise porcelain bases fitted with non-ferrous conducting components.



#### Main Switch Boards High Integrity AM3 Boards When Fitted with RCBOs

- Earth & neutral busbars included
- IP40 Rating
- Fitted with 100A Main Switch.



Part No.	Description
MECU8M	MC Consumer Unit SW 6 Free Ways
MECU10M	MC Consumer Unit SW 8 Free Ways
MECU14M	MC Consumer Unit SW 12 Free Ways
ELCU16M	E-LINE Consumer Unit SW 14 Free Ways
ELCU20M	E-LINE Consumer Unit SW 18 Free Ways

### AM3 Dual RCD High Integrity Split Load Boards

- Drop down padlockable lid with magnetic latch.
- IP40 Rating.
- All RCD's 30mA / knockouts for trunking.
- Rear open frame enclosure for easy wiring.



Part No.	Description
ELCU16SP17/	Loaded E-line CU 100A SW 2 x 80A RCDs
80FL02	& 10 MCBs (6 - 40A)
ELCU20SP17/	Loaded E-Line CU 100A SW 2x80A RCDs
80FL01	& 12 MCBs (6-40A) 2 Blanks

#### TPN 3 Phase Boards

- Fitted with 125A 4 Pole isolator.
- Up to 18 Way 3PH (54 Single Ways).
- IP40 Enclosure.
- Provision for direct connected neutral input using the cage terminal directly connected to the neutral bar.
- Blank labels for easy identification.



	•
Part No.	Description
TPN04	4 Way 3PH (12 Way Single Way)
TPN06	6 Way 3PH (18 Way Single Way)
TPN08	8 Way 3PH (24 Way Single Way)
TPN10	10 Way 3PH (30 Way Single Way)
TPN12	12 Way 3PH (36 Way Single Way)
TPN14	14 Way 3PH (42 Way Single Way)
TPN16	16 Way 3PH (48 Way Single Way)
TPN18	18 Way 3PH (54 Way Single Way)

#### Mainswitch / Isolator

 Terminal capacity: Cable up to 35mm².



Part No.	Description
ISO63-2	63A 2 Pole mainswitch / isolator
ISO100-2	100A 2 pole mainswitch / isolator
ISO100-4	100A 4 pole mainswitch / isolator



#### RCBO's

- Compact design for more wiring space in consumer units.
- Type AC.



Part No.	Description
EUB1RC.*/1B	Compact RCBO B - Curve 6kA 1 Pole *Available in 6, 10, 16, 20, 32, 40
EUB1RC.*/1C	Compact RCBO C - Curve 6kA 1 Pole *Available in 6, 10, 16, 20, 32, 40
Replace * with the required ampage	

#### MCB's

- 6kA and 10kA.
- EN 60898.



Part No.	Description	
EUB1*B	MCB B - Curve 6kA 1 Pole *Available in 6, 10, 16, 20, 25, 32, 40, 50, 63	
EUB1*C	MCB C - Curve 6kA 1 Pole *Available in 6, 10, 16, 20, 25, 32, 40, 50, 63	
EUC1P*B	MCB B - Curve 10kA 1 Pole *Available in 1, 2, 4, 6, 10, 16, 20, 25, 32, 40, 50, 63	
EUC1P*C	MCB C - Curve 10kA 1 Pole *Available in 1, 2, 4, 6, 10, 16, 20, 25, 32, 40, 50, 63	
Replace * with the required ampage		

#### MCB's

- 230V AC Coil.
- EN 60898 & EN 61008



Part No.	Description
EUC1-20-2P	2 N/O 20A
EUC1-20-2NC	2 N/C 20A
EUC1-25-2P	2 N/O 25A
EUC1-25-2NCP	2 N/C 25A
EUC1-20-NONCP	1 N/O + 1 N/C 20A



### Surge Protection **Devices Surge** Trap Pluggable Type 1 & 2

- Combined type 1 & 2 devices suitable for TT, TN- S & TN-C-S
- Din rail mountable, plug in
- Visual and remote end of life indicators.
- Reversible chassis to allow cable entry from above or below.
- Mechanically coded cartridges to avoid cartridge replacement. errors.



Part No.	Description
Modular Type 1	& 2 for TT/TN
83120115	SPD 2 Module Type 1/2 Single Phase TT/TN + Alarm Contact
83120139	SPD 4 Module Type 1/2 Single Phase TT/TN + Alarm Contact
83120002	Replacement Cartridge - L
83120005	Replacement Cartridge - N (TT) For 2 Pole Device
83120006	Replacement Cartridge - N (TT) For 4 Pole Device
Modular Type 1	& 2 for TN
83120121	SPD 2 Module Type 1/2 Single Phase TN + Alarm Contact
83120145	SPD 4 Module Type 1/2 Three Phase TN + Alarm Contact
83120002	Replacement Cartridge - L & N

### Surge Trap Pluggable Type 2

- Type 2 devices suitable for TT, TN-S&TN-C-S.
- Din rail mountable, plug in format.
- Visual and remote end of life indicators.
- Reversible chassis to allow cable entry from above or below
- Mechanically coded cartridges to avoid cartridge replacement errors.



Part No.	Description
Modular Type 2	for TT/TN
83020117	SPD 2 Module Type 2 Single Phase TT/TN + Alarm Contact
83020147	SPD 4 Module Type 2 Single Phase TT/TN + Alarm Contact
83020002	Replacement Cartridge - L
83020000	Replacement Cartridge - N (TT)
Modular Type 2	for TN
83020123	SPD 2 Module Type 2 Single Phase TN + Alarm Contact
83020153	SPD 4 Module Type 2 Three Phase TN + Alarm Contact
83020002	Replacement Cartridge - L & N



#### Surge Trap Pluggable Type 2 & 3

- Combined type 2 & 3 devices suitable for TT, TN- S & TN-
- Din rail mountable, plug in format
- Visual and remote end of life indicators.
- Reversible chassis to allow cable entry from above or below.
- Mechanically coded cartridges to avoid cartridge replacement errors.



Part No.	Description
Modular Type 2	& 3 for TT/TN
83230511	SPD 1 Module Type 2/3 Single Phase TT/TN + Alarm Contact
83230129	SPD 4 Module Type 2/3 Three Phase TT/TN + Alarm Contact
83230002	Replacement Cartridge - L
83230000	Replacement Cartridge - N

Compact Combined Type 1 & 2 for TT/TN

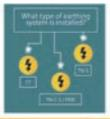
Earthing Systems

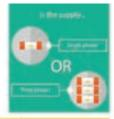
- For lightning protection systems with lightning protection levels.
- 3 or 4 up to 12.5kA or for an overhead supply line.
- Protects agaisnt surges and from direct lightning strikes.
- For domestic, commercial & light industrial applications typically up to 125A.



Part No.	Description
941110	2 Module Tyoe 1/2 Single Phase TT/TN
941310	4 Module Type 1/2 Three Phase TT/TN
	Wider range available













#### Three Phase Switch Fuses





The Switch Fuse range from Hager complements both Panel Board and TP&N Distribution Board ranges. They provide both individual protection and also control of circuits.

The device is operated through a door mounted rotary handle which is interlocked mechanically to prevent access to live conductors when the switch is in the on position.

Part No.	Description
Fuse Combi	nation Switches
IU44-16D	4 Module Metal Unit 1 x 100A Isolator 1 x 63A Fuse, with Amendment 3 Door
IU44-18D	4 Module Metal Unit 1 x 100A Isolator 1 x 80A Fuse, with Amendment 3 Door
IU44-11D	4 Module Metal Unit 1 x 100A Isolator 1 x 100A Fuse, with Amendment 3 Door

TPN Part No.	TPSN Part No.	Rating
Switch Disconne	tor	
JAC316	JAB402B	20A
JAE320	JAB403B	32A
JAE325	JAB406B	63A
JAG331	JAB410B	100A
JAG340	JAC412B	125A
JAH363		
JAH380		

#### **RCBOs**



Type B Part No.	Type C Part No.	Rating
ACB106	ACC106	6A 10KA 10mA
ACB116	ACC116	16A 10KA 10mA
ACB125	ACC125	25A 10KA 10mA
ACB132	ACC132	32A 10KA 10mA
ADB106	ADC106	6A 10KA 30mA
ADB110	ADC110	10A 10KA 30mA
ADB116	ADC116	16A 10KA 30mA
ADB120	ADC120	20A 10KA 30mA
ADB125	ADC125	25A 10KA 30mA
ADB132	ADC132	32A 10KA 30mA
ADB140	ADC140	40A 10KA 30mA
ADB145	ADC145	45A 10KA 30mA
ADB150	ADC150	50A 10KA 30mA
-	AEC116	16A 10KA 100mA
-	AEC132	32A 10KA 100mA

#### Miniature Circuit Breakers

SP	DP	TP	FP	Rating	
Part No.	Part No.	Part No.	Part No.		
Type B Minia	ture Circuit Bro	eakers			
NBN106A	NBN206A	NBN306A	NBN406A	6A 10KA	
NBN110A	NBN210A	NBN310A	NBN410A	10A 10KA	
NBN116A	NBN216A	NBN316A	NBN416A	16A 10KA	HOLL BELLEVIOLE
NBN120A	NBN220A	NBN320A	NBN420A	20A 10KA	
NBN125A	NBN225A	NBN325A	NBN425A	25A 10KA	The second second
NBN132A	NBN232A	NBN332A	NBN432A	32A 10KA	1 1 1 1 1 1 1 1 1 1 1 1 1 1 1 1 1 1 1
NBN140A	NBN240A	NBN340A	NBN440A	40A 10KA	
NBN150A	NBN250A	NBN350A	NBN450A	50A 10KA	
NBN163A	NBN263A	NBN363A	NBN463A	63A 10KA	The same of the same of
Type C Minia	ture Circuit Bro	eakers			
NCN106A	NCN206A	NCN306A	NCN406A	6A 10KA	The state of the s
NCN110A	NCN210A	NCN310A	NCN410A	10A 10KA	
NCN116A	NCN216A	NCN316A	NCN416A	16A 10KA	The second
NCN120A	NCN220A	NCN320A	NCN420A	20A 10KA	And the Part of the last of th
NCN125A	NCN225A	NCN325A	NCN425A	25A 10KA	
NCN132A	NCN232A	NCN332A	NCN432A	32A 10KA	THE
NCN140A	NCN240A	NCN340A	NCN440A	40A 10KA	
NCN150A	NCN250A	NCN350A	NCN450A	50A 10KA	A Beauty
NCN163A	NCN263A	NCN363A	NCN463A	63A 10KA	3-3-
Type D Minia	ture Circuit Br	eakers			
NDN106A	NDN206A	NDN306A	NDN406A	6A 10KA	NA CAN
NDN110A	NDN210A	NDN310A	NDN410A	10A 10KA	
NDN116A	NDN216A	NDN316A	NDN416A	16A 10KA	A STATE OF THE PARTY OF THE PAR
NDN120A	NDN220A	NDN320A	NDN420A	20A 10KA	1 1 1 1 1 1
NDN125A	NDN225A	NDN325A	NDN425A	25A 10KA	
NDN132A	NDN232A	NDN332A	NDN432A	32A 10KA	1000
NDN140A	NDN240A	NDN340A	NDN440A	40A 10KA	3
NDN150A	NDN250A	NDN350A	NDN450A	50A 10KA	S. Charles
NDN163A	NDN263A	NDN363A	NDN463A	63A 10KA	9-9-

### Distribution Boards



#### Invicta 3 250A Incomer Kits

Incoming device supplied separately to Distribution Board.

Part No.	Description	Rating
JK22503M	TP MCCB Incomer Kit	250A
JK22504M	FP MCCB Incomer Kit	250A
JK22503S	TP Switch Disconnector Incomer Kit	250A
JK22504S	TP Switch Disconnector Incomer Kit	250A
JK22504D	FP Direct Connection Kit	250A
JK21604C	FP Contactor Incomer Kit c/w Switch Disconnector	160A
JK21253M	TP MCCB Incomer Kit	125A
JK21254M	FP MCCB Incomer Kit	125A



### Invicta 3 Type B Distribution Boards 250A Incoming 63A Outgoing

Glazed Door Part No.	Plain Door Part No.	Modules
JK208BG	JK208B	8 Triple Pole Ways
JK212BG	JK212B	12 Triple Pole Ways
JK216BG	JK216B	16 Triple Pole Ways
JK218BG	JK218B	18 Triple Pole Ways
JK224BG	JK224B	24 Triple Pole Ways



#### Design 30



Enhanced to be aesthetically pleasing whilst including extra features to

Part No.	Description
Switch Disconn	ector
VM110	10 Way 100A Switch Disconnector Incomer
VM114	14 Way 100A Switch Disconnector Incomer
VM120	20 Way 100A Switch Disconnector Incomer
VM11010	10+10 Way 100A Switch Disconnector Incomer
VM11414	14+14 Way 100A Switch Disconnector Incomer

#### Design 50



A flush fitting, easy to install Amendment 3 compliant consumer unit.

Part No.	Description		
Switch Disconnector			
VSR110	10 Way 100A Switch Disconnector Incomer		
VSR114	14 Way 100A Switch Disconnector Incomer		
VSR120	20 Way 100A Switch Disconnector Incomer		

### Design 10



Our entry level consumer unit, ideal for residential projects.

Part No.	Description		
Switch Disconnector			
VML110	10 Way 100A Switch Disconnector Incomer		
VML114	14 Way 100A Switch Disconnector Incomer		
VML120	20 Way 100A Switch Disconnector Incomer		

#### Split Load

Part No.	Description
VM755H	10 Way Split Load 5+5 100A Switch 2x63A 30mA RCCB
VM710C	10 Way Split Load Configurable 100A Switch 2x63A 30mA RCCB
VM716C	16 Way Split Load Configurable 100A Switch 2x63A 30mA RCCB
VM855H	10 Way Split Load 5+5 100A Switch 2x80A 30mA RCCB
VM810C	10 Way Split Load Configurable 100A Switch 2x80A 30mA RCCB
VM816C	16 Way Split Load Configurable 100A Switch 2x80A 30mA RCCB

#### High Integrity

Part No.	Description
VM710CU	10 Way High Integrity Split Load Configurable 100A Switch 2x63A 30mA RCCB
VM716CU	16 Way High Integrity Split Load Configurable 100A Switch 2x63A 30mA RCCB
VM810CU	10 Way High Integrity Split Load Configurable 100A Switch 2x80A 30mA RCCB
VM816CU	16 Way High Integrity Split Load Configurable 100A Switch 2x80A 30mA RCCB
VM71214CU	12+14 Way High Integrity Configurable 100A Switch 2x63A Dual Row

#### Garage Boards



Supplied with a full metal DIN rail, 63A or 100A switch disconnector incomer and full complement of earth and neutral terminals

Part No.	Description
Switch Disconnector	
VML24H	10 Way 100A Switch Disconnector Incomer

#### **Protection Devices**



A wide range of MCBs, Auxiliaries and accessories. RCCB add on blocks and Single Pole.

Part No.	Description			
MTN106 - MTN163	6A - 63A 6kA 30mA Type B Miniature Circuit Breaker			
ADN106 - ADN140	6A - 40A 6kA 30mA Type B Single Pole RCBO			
ADA306G - ADA332G	6A - 32A 6kA 30mA Type B Single Pole Reduced Height RCBO			



# Metal Consumer Units



#### Populated RCBO

Part No.	MS Rating	Total Ways	Main Switch	RCBOs (B Type)
QFS-PR08	100A	8	1	2 x 6A, 1 x 16A, 3 x 32A
QFS-PR10	100A	10	1	3 x 6A, 1 x 16A, 3 x 32A, 1 x 40A
QFS-PR14	100A	14	1	4 x 6A, 1 x 16A, 4 x 32A, 1 x 40A

### Populated MCB

Part No.	MS Rating			RCCBs (30mA)	MCBs (B Type)
QFS-PM06	100A	6	1	2 x 63A	2 x 6A, 1 x 16A, 1 x 32A
QFS-PM10	100A	10	1	2 x 63A	2 x 6A, 1 x 16A, 3 x 32A
QFS-PM14	100A	15	1	2 x 80A	3 x 6A, 1 x 16A, 3 x 32A, 1 x 40A







#### Main Switch

Part No.	MS Rating	Total Ways
QFS-MX04M	100A	2
QFS-MX08M	100A	6
QFS-MX10M	100A	8
QFS-MX12M	100A	10
QFS-MX16M	100A	14
QFS-MX20M	100A	19

#### 100A DP Fused Switch

Part No.	Description	Dimensions (mm)
FS6380100	100A Fused Switch (Metal / AC21) inc. 63A, 80A & 100A Fuses (22x58 IEC 60269-2) gG	250 x 135 x 87

#### Garage Boards

Part No.				RCCBs (30mA)	MCBs (B Type)
QFS-MCGARAGE-63	-	2	-	1 x 63A	1 x 6A, 1 x 16A
QFS-MCGARAGE-MS	100A	2	1	-	1 x 6A, 1 x 16A



### Switch Disconnectors Range

Part No.	Description
MSF	Main Switch Fused including 80A ME Type Fuse

### TP&N Distribution Boards -Type B



Part No.	Description	Outgoing Ways
E-TPN04LW	4 Way, 125A, Type B, without Incomer	4 x TP / 12 x SP
E-TPN08LW	8 Way, 125A, Type B, without Incomer	8 x TP / 24 x SP
E-TPN12LW	12 Way, 125A, Type B, without Incomer	12 x TP / 36 x SP
E-TPN16LW	16 Way, 125A, Type B, without Incomer	16 x TP / 48 x SP

The board is supplied complete with mounting brackets to suit 100/125A main switch and 10kA circuit protection devices. For other devices, mounting accessory kits will be required.

			Rated Conditional Short Circuit Current ICC:	Standards
200A	230V/400V 50Hz	IP2XC	16kA RMS	BS EN 61439-3
			(backed up by a 125A fuse)	









#### Main Switch

Part No.	Pole	Rated Current
EMS-1003P	3	100A
EMS-1004P	4	100A
EMS-1253P	3	125A
EMS-1254P	4	125A

#### MCBs - 10kA

Current	10kA -	В Туре	10	10kA - C Type			10kA - D Type		
Rated	1 Pole	3 Pole	1 Pole	2 Pole	3 Pole	1 Pole	2 Pole	3 Pole	
6A	E10-1B06	E10-3B06	E10-1C06	E10-2C06	E10-3C06	E10-1D06	E10-2D06	E10-3D06	
10A	E10-1B10	E10-3B10	E10-1C10	E10-2C10	E10-3C10	E10-1D10	E10-2D10	E10-3D10	
16A	E10-1B16	E10-3B16	E10-1C16	E10-2C16	E10-3C16	E10-1D16	E10-2D16	E10-3D16	
20A	E10-1B20	E10-3B20	E10-1C20	E10-2C20	E10-3C20	E10-1D20	E10-2D20	E10-3D20	
25A	E10-1B25	E10-3B25	E10-1C25	E10-2C25	E10-3C25	E10-1D25	E10-2D25	E10-3D25	
32A	E10-1B32	E10-3B32	E10-1C32	E10-2C32	E10-3C32	E10-1D32	E10-2D32	E10-3D32	
40A	E10-1B40	E10-3B40	E10-1C40	E10-2C40	E10-3C40	-	-	-	
50A	E10-1B50	E10-3B50	E10-1C50	E10-2C50	E10-3C50	-			
63A	E10-1B63	E10-3B63	E10-1C63	E10-2C63	E10-3C63	-			

#### RCBOs - 1 Pole + Unswitched Neutral

Pole	10 kA - B Type 30mA	10 kA - C Type 30mA
6A	RCBO10-06/30/1M/B	RCBO10-06/30/1M/C
10A	RCBO10-10/30/1M/B	RCBO10-10/30/1M/C
13A	RCBO10-13/30/1M/B	RCBO10-13/30/1M/C
16A	RCBO10-16/30/1M/B	RCBO10-16/30/1M/C
20A	RCBO10-20/30/1M/B	RCBO10-20/30/1M/C
25A	RCBO10-25/30/1M/B	RCBO10-25/30/1M/C
32A	RCBO10-32/30/1M/B	RCBO10-32/30/1M/C
40A	RCBO10-40/30/1M/B	RCBO10-40/30/1M/C

### Surge Protection - 1 Pole

Part No.	Description
SRG1VCU	1 Module, Type 2 for Consumer Unit Single Phase (TT/TN-S/TN-C)



#### Consumer Units

### Twin RCD Split Load Consumer Units -Unpopulated

Part No.	Configuration	RCD Rating	Isolator Rating
K5666SMET	16 Module	2 x 63A 30mA	100A
K5688SMET	16 Module	2 x 80A 30mA	100A
K5686SMET	16 Module	1 x 63A 30mA + 1 x 80A 30mA	100A
K5683SMET	21 Module	2 x 63A 30mA	100A
K5687SMET	21 Module	2 x 80A 30mA	100A
K5681SMET	21 Module	1 x 63A 30mA + 1 x 80A 30mA	100A





#### Switch Isolator Consumer Units

Part No.	Configuration	Isolator Rating
K5704MET	4 Module	100A
K5708SMET	8 Module	100A
K5712SMET	12 Module	100A
K5716SMET	16 Module	100A
K5721SMET	21 Module	100A

### Fully Populated Arrangements

Supplied with 10 x MCB'S (3 x 6A, 2 x 16A, 4 x 32A & 1 x 40A).

K7666sMFT	16 Module	2v 63Δ 30mΔ
Part No.	Configuration	Isolator Rating



#### Pre-Populated RCD Garage Consumer Unit

• Supplied with 1 x 6A, 1 x 16A MCBs.

Part No.	Configuration	Isolator Rating
K6550SMET	4 Module	63A 30mA



### Pre-Populated RCD Shower Consumer Unit

- Supplied with 1 x 50A MCB.
- Accepts a further 1 one module product.

Part No.	Configuration	Isolator Rating	
K6551SMET	4 Module	63A 30mA	





#### **MCBs**

Type B Part No.	Type C Part No.	Rating
5903S	-	3A 6kA
5906S	8706S	6A 6kA
5910S	8710S	10A 6kA
5916S	8716S	16A 6kA
59205	8720S	20A 6kA
59325	87325	32A 6kA
5940S	8740S	40A 6kA
5945S	-	45A 6kA
5950S	8750S	50A 6kA

#### **RCBOs**

Type A/AC Single Pole RCBOs with Solid Neutral.

Part No.	Rating
7932s	6A 6kA 30mA
7933s	10A 6kA 30mA
7934s	16A 6kA 30mA
7935s	20A 6kA 30mA
7936s	32A 6kA 30mA
7937s	40A 6kA 30mA
7938s	45A 6kA 30mA

#### **RCDs**

Double pole RCDs.

Part No.	Modules	Rating	Voltage
6016s	2	16A 10mA	110V
6416s	2	16A 30mA	110V
6032s	2	32A 30mA	110V
6080s	2	80A 30mA	110V
6316s	2	16A 10mA	230V
5716s	2	16A 30mA	230V
6730s	2	32A 30mA	230V
5740s	2	40A 30mA	230V
5760s	2	63A 30mA	230V
6160s	2	63A 100mA	230V
5860s	2	63A 300mA	230V
5780s	2	80A 30mA	230V
6180s	2	80A 100mA	230V
5880s	2	80A 300mA	230V
7700s	2	100A 30mA	230V
6600s	2	100A 100mA	230V
7800s	2	100A 300mA	230V

Time delayed & pulsating DC fault current sensitive versions available, please call for details.

### Resi9



#### Resi9+ Consumer Units

#### Metal Surface/Recessed Mounting Enclosures

- Multiple cable entry points.
- Rear knock out slots.
- Secure fixed plug on assembly.
- Fully encapsulated bus bar assembly.
- Earth terminal block and neutral blocks fitted as standard.
- Earthed cover.

#### Resi9+ Split RCD Consumer Units Incl. Incoming Devices



Part No.	Configuration	Useable Ways
R9HMSR6R6	Resi9+ 6+6 100A Sw 63A RCCBx2	12
R9HMS2R5R5	Resi9+ 2+5+5 100A Sw 63A RCCBx2	12
R9HMDS2R5R5	Resi9+ 2+5+5 100A	12

Part No.	Configuration	Useable Ways	
R9HMDR2R5R5S	Resi9+ 2+5+5 100A TD 100A RCCBx2	12	

#### Flush Mount Fronts Compatible with Resi9+

Part No.	Configuration	
EZ9EFLKIT12	Flush Mount for 12 Way Consumer Units	
EZ9EFLKIT16	6 Flush Mount for 16 Way Consumer Units	

#### Accessories



Part No.	Configuration		
EZ9ELKBAR	R9+ Universal Locking Bar		
<b>EZ9LKCLIP</b>	R9+ Door Lock Clip		
EZ9ESP	EZ9+ Label Kit (Pack of 10)		

- Enclosure colour: White RAL 9003.
- Reversible door.
- Removable pan assembly.
- Neutral bar shields.
- Lock accessory.
- Compatible with command and control products: allowing additional devices on a common platform.

#### Resi9+ Metal Consumer Units



Part No.	Configuration	Useable Ways
R9HM2	Resi9+ 2 Way CU	2
R9HM4	Resi9+ 4 Way CU	4
R9HM6	Resi9+ 6 Way CU	6
R9HM8	Resi9+ 8 Way CU	8
R9HM12	Resi9+ 12 Way CU	12
R9HM16	Resi9+ 16 Way CU	16

#### Time Delay Consumer Unit Split Load onsumer Units



Part No.	Configuration	Useable Ways
R9HMS4R6	Resi9+ 4+6 Way Split Load	10
R9HMS5R5	Resi9+ 5+5 Way Split Load	10
R9HMS6R4	Resi9+ 6+4 Way Split Load	10
R9HMS7R7	Resi9+ 7+7 Way Split Load	14
R9HM12	Resi9+ 12 Way CU	12
R9HM16	Resi9+ 16 Way CU	16

#### Devices

#### Type B MCB's -1 Pole 6000A



Description		
Resi9 type B MCB 3A		
Resi9 type B MCB 6A		
Resi9 type B MCB 10A		
Resi9 type B MCB 16A		
Resi9 type B MCB 20A		
Resi9 type B MCB 25A		
Resi9 type B MCB 32A		
Resi9 type B MCB 40A		
Resi9 type B MCB 50A		
Resi9 type B MCB 63A		

RCBO's -1PPNs 30mA 6000A



Description			
Resi9 RCBO 6A			
Resi9 RCBO 10A			
Resi9 RCBO 16A			
Resi9 RCBO 20A			
Resi9 RCBO 32A			
Resi9 RCBO 40A			
Resi9 RCBO 50A			

#### Incomers



Part No.	Description
R9S87291	Resi9 switch 2P 100A
R9R81263	Resi9 RCCB 2P 63A 30mA AC-type
R9R81291	Resi9 RCCB 2P 100A 30mA AC-type
R9D87850	Resi9 RCBO 50A

### Easy9



#### Easy9 Circuit Protection Provides Long-Lasting Protection

Easy9 brings the quality, peace of mind, and reliability of a high-end device at a mid-range price. Thanks to consistent design and high manufacturing standards, Easy9 is a durable range from the market leader - Schneider Electric.

#### Twin RCD Consumer Units

#### Twin RCD Split Load Consumer Units

Complete with Isolator Switch & RCDs fitted.

Part No.	No of Ways	RCD Rating	Isolator Rating
EZ9ER4R4MCU	4 + 4	2 x 63A 30mA	100A
EZ9ER6R6MCU	6+6	2 x 63A 30mA	100A
EZ9ER6R6DMCU	6 + 6	2 x 80A 30mA	100A
EZ9ER8R8DMCU	8 + 8	2 x 80A 30mA	100A

#### Insulated Twin RCD High Integrity Split Load Consumer Units

Complete with Isolator Switch & RCDs fitted.

Part No.	No of Ways	RCD Rating	Isolator Rating
EZ9ES2R5R5DMCU	2 + 5 + 5	2 x 80A 30mA	100A
EZ9ES2R7R7DMCU	2 + 7 + 7	2 x 80A 30mA	100A





#### Populated Consumer Unit

100A Isolator Rating.

Part No.	No of Ways	MCB's	RCD Rating
EZ9ER4R4MRE	4 + 4	6	2 x 63A 30mA
EZ9ER6R6MRE	6+6	8	2 x 63A 30mA
EZ9ES2R5R5DMRE	2 + 5 + 5	8	2 x 80A 30mA

#### Metal Consumer Units

• Requires incomer.

Part No.	No of Ways (Useable Ways)
EZ9E2MCU	2 Modules
EZ9E4MCU	4 Modules
EZ9E6MCU	6 Modules
EZ9E8MCU	8 Modules
EZ9E12MCU	12 Modules
EZ9E16MCU	16 Modules

#### Metal Garage/Shower Consumer Units



Pre-assembled ready to install consumer unit packages.

Part No.	Modules	MCB Rating	Isolator Rating
Shower Unit			
EZ9ESHOWER63	2	1 x 50A	63A 30mA
Garage Unit			
EZ9EGARAGE63	2	1 x 6A + 1 x 16A	63A 30mA

#### Incoming **Devices**



Part No.	Description	Rating
EZ9S16263	DP Switch Isolator	63A
EZ9S16291	DP Switch Isolator	100A
EZ9R33263	DP Type-AC RCD	63A 30mA
EZ9R33280	DP Type-AC RCD	80A 30mA

#### **MCBs**



Part No. Type B	Part No. Type C	Rating
EZ9F16103	-	3A 6kA
EZ9F16106	EZ9F66106	6A 6kA
EZ9F16110	EZ9F66110	10A 6kA
EZ9F16116	EZ9F66116	16A 6kA
EZ9F16120	EZ9F66120	20A 6kA
EZ9F16132	EZ9F66132	32A 6kA
EZ9F16140	EZ9F66140	40A 6kA
EZ9F16150	EZ9F66150	50A 6kA

#### **RCBOs**



Part No.	Rating
EZ9D16806	6A 6kA 30mA
EZ9D16810	10A 6kA 30mA
EZ9D16816	16A 6kA 30mA
EZ9D16820	20A 6kA 30mA
EZ9D16832	32A 6kA 30mA
EZ9D16840	40A 6kA 30mA
EZ9D16850	50A 6kA 30mA

### Acti9



#### Single Phase Distribution Boards

Acti 9 Isobar has a complete range of single phase distribution boards for commercial and industrial applications.

#### **Features and Benefits**

- Standard distribution boards up to 24 ways.
- Fully encapsulated busbar system.
- Standard, meter ready, split metered and multi service options.
- Full range of device accessories and auxiliaries.
- Range of incomers: switch disconnectors, residual current devices, terminal blocks.
- Split metering options .

Technical Characteristics:	
Rating Up to 125A	
IP Rating	IP3X
Short Circuit Rating	16kA

#### Type A 125A Split Load Distribution Boards

Part No.	Unprotected Ways	RCCB Protected Ways
SEA9AN96SL	9	6
SEA9AN510SL	5	10
SEA9AN56SL	5	6



#### Type A 125A Distribution Boards

Fully type tested conditional short circuit rating of 16kA to BS EN 61439-3

Part No.	Description	No of SP Ways
SEA9AN2	SPN TPN Type A	2
SEA9AN6	SPN TPN Type A	6
SEA9AN10	SPN TPN Type A	10
SEA9AN14	SPN TPN Type A	14
SEA9AN18	SPN TPN Type A	18
SEA9AN27	SPN TPN Type A	27

Incomers not included. Distribution boards are suitable for flush mounting applications using the appropriate kit

### 125A Incoming Devices

Incoming device supplied separately to distribution board.

Part No.	Description	Rating
SEA91252	DP Switch Disconnector	125A
SEA9R41263	DP RCD	63A 30mA
SEA9R12263	DP RCD	63A 100mA
SEA9R44263	DP RCD	63A 300mA
SEA9R11280	DP RCD	80A 30mA
SEA9R12280	DP RCD	80A 300mA
SEA9R14280	DP RCD	80A 100mA
SEA9R15280	DP Time Delayed RCD	80A 300mA
SEA9R11291	DP RCD	100A 30mA
SEA9R12291	DP RCD	100A 100mA
SEA9R14291	DP RCD	100A 300mA
SEA9R15291	DP Time Delayed RCD	100A 300mA
SEA9TB1252	DP Terminal Block	125A

#### Three Phase Distribution Boards

Acti 9 Isobar has a complete range of three phase distribution boards for commercial and industrial applications.

#### **Features and Benefits**

- Standard distribution boards up to 24 ways.
- Fully shrouded neutral bars.
- Fully shrouded connections when main switch is fitted.
- Conversion of any outgoing way into neutral.
- Non removable interlock to prevent operation unless an outgoing device is fitted
- Full range of accessories and auxiliaries.
- Range of incomers: switch disconnectors, residual current devices, terminal blocks, mccb.
- Optional metering, dual supply, surge protection, and contactor on incoming.



#### Type B 125A Distribution Boards

Designed, manufactured & tested to BS EN61439-3. Voltage rating 400/415V AC. Distributed neutral allowing 2 or 4 pole switching at any outgoing way (using Part No. SEA9NKIT). Ingress protection IP31 to BS EN60529.

Part No.	Description	No of TP Ways
SEA9BN4	SPN Type B	4
SEA9BN6	SPN Type B	6
SEA9BN8	SPN Type B	8
SEA9BN12	SPN Type B	12
SEA9BN16	SPN Type B	16
SEA9BN18	SPN Type B	18
SEA9BN24	SPN Type B	24

Incomers not included. Distribution boards are suitable for flush mounting applications using the appropriate kit. Split type boards also available.

#### 125A Incoming Devices

Incoming device supplied separately to distribution board.



Part No.	Description	Rating
SEA91253N	TPN Switch Disconnector	125A
SEA91254	FP Switch Disconnector	125A
SEA9NI1603	TP Switch Disconnector	160A
SEA9NI1604	FP Switch Disconnector	160A
SEA9NI2003	TP Switch Disconnector	200A
SEA9NI2004	FP Switch Disconnector	200A
<b>SEA9NI2254</b>	FP Switch Disconnector	225A
SEA9NI2503	TP Switch Disconnector	250A
SEA9NI2504	FP Switch Disconnector	250A
SEA9R41463	FP RCD	63A 30mA
SEA9R12463	FP RCD	63A 100mA
SEA9R44463	FP RCD	63A 399mA
SEA9R15463	FP Time Delayed RCD	63A 300mA
SEA9R11480	FP RCD	80A 30mA
SEA9R14491	FP RCD	100A 300mA
SEA9R15491	FP Time Delayed RCD	100A 300mA
SEA9TB1254	FP Terminal Block Without Ext. Box	125A
SEA9NTB2504	FP Terminal Block Without Ext. Box	250A
SEA9NCB1004	FP MCCB	100A 25kA
SEA9NCB1604	FP MCCB	160A 25kA
SEA9NCB2004	FP MCCB	200A 25kA
SEA9NCB2504	FP MCCB	250A 25kA

### Acti9



### 3 Phase Metering



#### Acti 9 Metering Extension Enclosure

Modular Metering extension enclosure suitable for top/bottom installation on Acti9 Type B distribution boards.

A complete ready to install metering kit supplied with CT's, MCB and IEM3255 multifunction energy meter.

Part No.	Description
SEA9BNKWH	Metering Extension Enclosure



#### A Series IP30 Enclosures

Steel enclosures with robust epoxy coating. Degree of protection: IP3X. Consisting of a din rail enclosure including knockouts in the top, bottom, sides and rear of enclosure.

Part No.	Modules	H x W x D mm
SEA9DE16	8 Modules	273 x 300 x 117
SEA9DE24	12 Modules	345 x 300 x 117
SEA9DE32	16 Modules	417 x 300 x 117
SEA9DE40	20 Modules	489 x 300 x 117
SEA9DE64	32 Modules (2 rows)	417 x 530 x 117

Full range of accessories also available.

#### B Series IP30 Enclosures

An IP30 range of enclosures are designed to accommodate DIN rail mounted products including control and metering devices.

They may be mounted individually or attached to the side of an MGB board of equivalent height using the side joining kit MGBNSJK. For mounting above and below a standard B board use ref MGBNTJKN.

Slotted Cover	Plain Cover	Modules (Rows)	H x W x D mm
SEA9BN4SXS	SEA9BN4SXP	34 (2)	484 x 470 x 140
SEA9BN8SXS	SEA9BN8SXP	34 (2)	538 x 470 x 140
SEA9BN12SXS	SEA9BN12SXP	51 (3)	700 x 470 x 140
SEA9BN16SXS	SEA9BN16SXP	68 (4)	862 x 470 x 140
SEA9BN24SXS	SEA9BN24SXP	85 (5)	1024 x 470 x 140
Full range of accessories also available.			

#### **MCBs**



#### iC60H Type B Miniature Circuit Breakers

10Ka, 15000 Breaking Capacity

SP	DP	TP	Rating
A9F53101	A9F53201	A9F53301	1A 10kA
A9F53102	A9F53202	A9F53302	2A 10kA
A9F53104	A9F53204	A9F53304	4A 10kA
A9F53106	A9F53206	A9F53306	6A 10kA
A9F53110	A9F53210	A9F53310	10A 10kA
A9F53116	A9F53216	A9F53316	16A 10kA
A9F53120	A9F53220	A9F53320	20A 10kA
A9F53125	A9F53225	A9F53325	25A 10kA
A9F53132	A9F53232	A9F53332	32A 10kA
A9F53140	A9F53240	A9F53340	40A 10kA
A9F53150	A9F53250	A9F53350	50A 10kA
A9F53163	A9F53263	A9F53363	63A 10kA
Four Pole versions also available.			

#### iC60H Type C Miniature Circuit Breakers

10Ka, 15000 Breaking Capacity

SP	DP	TP	Rating
A9F54101	A9F54201	A9F54301	1A 10kA
A9F54102	A9F54202	A9F54302	2A 10kA
A9F54104	A9F54204	A9F54304	4A 10kA
A9F54106	A9F54206	A9F54306	6A 10kA
A9F54110	A9F54210	A9F54310	10A 10kA
A9F54116	A9F54216	A9F54316	16A 10kA
A9F54120	A9F54220	A9F54320	20A 10kA
A9F54125	A9F54225	A9F54325	25A 10kA
A9F54132	A9F54232	A9F54332	32A 10kA
A9F54140	A9F54240	A9F54340	40A 10kA
A9F54150	A9F54250	A9F54350	50A 10kA
A9F54163	A9F54263	A9F54363	63A 10kA
Four Polo v	arcione alco	available	

Four Pole versions also available.

#### iC60H Type D Miniature Circuit Breakers

10Ka, 15000 Breaking Capacity

SP	DP	TP	Rating
A9F55101	A9F55201	A9F55301	1A 10kA
A9F55102	A9F55202	A9F55302	2A 10kA
A9F55104	A9F55204	A9F55304	4A 10kA
A9F55106	A9F55206	A9F55306	6A 10kA
A9F55110	A9F55210	A9F55310	10A 10kA
A9F55116	A9F55216	A9F55316	16A 10kA
A9F55120	A9F55220	A9F55320	20A 10kA
A9F55125	A9F55225	A9F55325	25A 10kA
A9F55132	A9F55232	A9F55332	32A 10kA
A9F55140	A9F55240	A9F55340	40A 10kA
A9F55150	A9F55250	A9F55350	50A 10kA
A9F55163	A9F55263	A9F55363	63A 10kA

#### **RCDs**



Acti 9 RCCB's (residual current circuit breakers) provide earth leakage protection from 30mA to 300mA sensitivity

Double Pole	Four Pole	Rating
A9R41225	A9R41425	25A 30mA
A9R41240	A9R41440	40A 30mA
A9R41263	A9R41463	63A 30mA
A9R41280		80A 30mA
-	A9R11491	100A 30mA
A9R12240	A9R12440	40A 100mA
A9R12263	A9R12463	63A 100mA
A9R12280	A9R12480	80A 100mA
A9R12291	A9R12491	100A 100mA
-	A9R44425	25A 300mA
A9R44240	A9R44440	40A 300mA
A9R44263	A9R44463	63A 300mA
A9R44280	A9R14480	80A 300mA
A9R44291	A9R14491	100A 300mA

#### iC60H C Curve RCBOs



Providing complete protection against overload, short circuit and leakage faults in Acti9 distribution systems.

Sensitivity 30mA	Sensitivity 100mA	Rating
A9D11806	A9D12806	6A 10kA
A9D11810	A9D12810	10A 10kA
A9D11816	A9D12816	16A 10kA
A9D11820	A9D12820	20A 10kA
A9D11825	A9D12825	25A 10kA
A9D11832	A9D12832	32A 10kA
A9D11840	A9D12840	25A 10kA
A9D11845	A9D12845	45A 10kA

### Distribution Boards

# Schneider Electric

#### Distribution Boards

- Manufactured and tested to BS EN 60439-3 Maximum busbar rating 125A.
- External IP3X protection to BS EN 60529.
- IP2XB finger safe with door and cover removed to BS EN 60529, provided by permanent, non removable, factory fitted
- Fully shielded neutral bars.
- Earth and Neutral bar capacity 25mm<sup>2</sup>.
- All incoming connections are the same length i.e. 4 pole configuration.
- Range of integral incomers for all applications including lugs, switches and RCDs.

#### LoadCentre iKQ Single Phase Type A 125A Distribution Boards

Incomers not included



Part No.	Modules	Dimensions H x W x D (mm)
SE125A6	6 Modules	270 x266 x 127
SE125A8	8 Modules	270 x321 x127
SE125A12	12 Modules	270 x376 x127
SE125A16	16 Modules	270 x456 x127
SE125A24	24 Modules	500 x376 x127

#### Loadcentre iKQ 125A Incoming Devices

Incoming device supplied separately to distribution board.

Part No.	Description	Rating
SE125L2	DP Terminal Block	125A
SE125SW2	DP Switch Disconnector	125A
SED63032	DP RCD	63A 30mA
SED63102	DP RCD	63A 30mA
SED63302	DP RCD	63A 30mA
SED100032	DP RCD	100A 30mA
SED100102	DP RCD	100A 30mA

#### LoadCentre iKQ Type B Metering Kit

Kit comprising of an extension box to be fitted to the LoadCentre KQ distribution

Kit supplied fully fitted and wired. Components included in the kit are A9MEM3255 Multi-function meter provides V.A, Power factor kW/h, kYA/h & three current transformers.

Part No.	Description
SE250MET	Multi-function Metering Kit

- Outgoing MCBs available up to 63A B, C or D curves 18mm wide RCBOs available, minimising use of outgoing ways.
- Plug-on outgoers for speed of installation and reliable connection.
- All B boards accept DIN control products (timers, contactors) in any unused outgoing way without adaptation Control wiring cable way integrated to moulding.



#### LoadCentre iKQ Three Phase Type B 250A Distribution Boards

Incomers not included.

Part No.	Modules	Dimensions H x W x D (mm)
SE12B250	4 Modules	754 x470 x139
SE18B250	6 Modules	754 x470 x139
SE24B250	8 Modules	808 x470 x139
SE36B250	12 Modules	970 x470 x139
SE48B250	16 Modules	1078 x470 x139
SE54B250	18 Modules	1078 x470 x139
SE72B250	24 Modules	1240 x470 x139

#### Loadcentre iKQ 250A Incoming Devices

Incoming device supplied separately to distribution board.

Part No.	Description	Rating
SE250L4P	FP Terminal Block	250A
SE160SW3L	TPN Switch Disconnector	160A
SE200SW3L	TPN Switch Disconnector	200A
SE250SW3L	TPN Switch Disconnector	250A
SE160SW4	FP Switch Disconnector	160A
SE200SW4	FP Switch Disconnector	200A
SE250SW4	FP Switch Disconnector	250A
SE100MCCB3L	TPN MCCB	100A
SE160MCCB3L	TPN MCCB	160A
SE200MCCB3L	TPN MCCB	200A
SE250MCCB3L	TPN MCCB	250A
SE160RCD	FP RCD 160	A 30mA

#### Miniature Circuit Breakers



- Manufactured and tested to BS EN
- 10kA breaking capacity.
- Let through energy classification of 3 (lowest let through energy giving best cable protection classification).
- Positive contact indication (guaranteed on/off indication).
- Trip free mechanism operates even when the toggle is locked on.
- Lockable in the ON or OFF position.
- Speed of connection of Plug-On devices guaranteed connection Plug-On devices.
- For use in LoadCentre KQ A and B boards.

#### Loadcentre iKQ Type B Miniature Circuit Breakers

Part No.	Rating
SE10B103	3A 10kA
SE10B106	6A 10kA
SE10B110	10A 10kA
SE10B116	16A 10kA
SE10B120	20A 10kA
SE10B125	25A 10kA
SE10B132	32A 10kA
SE10B140	40A 10kA
SE10B150	50A 10kA
SE10B163	63A 10kA

#### Loadcentre iKQ Type C Miniature Circuit Breakers

Part No. SP	Part No. DP	Part No. TP	Rating
SE10C106	SE10C206	SE10C306	6A 10kA
SE10C110	SE10C210	SE10C310	10A 10kA
SE10C116	SE10C216	SE10C316	16A 10kA
SE10C120	SE10C220	SE10C320	20A 10kA
SE10C125	SE10C225	SE10C325	25A 10kA
SE10C132	SE10C232	SE10C332	32A 10kA
SE10C140	SE10C240	SE10C340	40A 10kA
SE10C150	SE10C250	SE10C350	50A 10kA
SE10C163	SE10C263	SE10C363	63A 10kA

#### Loadcentre iKQ Type D Miniature Circuit Breakers

Part No. SP	Part No. DP	Part No. TP	Rating
SE10D106	SE10D206	SE10D306	6A 10kA
SE10D110	SE10D210	SE10D310	10A 10kA
SE10D116	SE10D216	SE10D316	16A 10kA
SE10D120	SE10D220	SE10D320	20A 10kA
SE10D125	SE10D225	SE10D325	25A 10kA
SE10D132	SE10D232	SE10D332	32A 10kA
SE10D140	SE10D240	SE10D340	40A 10kA
SE10D150	SE10D250	SE10D350	50A 10kA
SE10D163	SE10D263	SE10D363	63A 10kA

### Distribution Boards

# Schneider Electric

#### Switch Fuses

Heavy duty fuse products for use in commercial and industrial environments, providing isolation and traditional fuse protection for electrical loads.

#### Twinbreak

Heavy duty fuse products for use in commercial and industrial environments, providing isolation and traditional fuse protection for electrical loads.



- Rated for 240/415V 50/60Hz.
- Ratings 20A, 32A, 63A, 100A, SP&SwN, TP&N.
- Utilisation category AC20A, AC21A, AC22A, AC23B at rated current.
- Degree of protection IP41.
- Handle position provides positive contact indication.
- Door handle prevents door being opened when switch is ON or padlocked.
- Handle padlockable in ON and OFF positions.
- · Fuse links supplied as standard.

### Quadbreak

Heavy duty fuse products for use in commercial and industrial environments, providing isolation and traditional fuse protection for electrical loads.



- Rated for 240/415V 50/60Hz.
- Ratings 100A, 160A, 200A, 250A, 315A, 400A, 500A, 630A TP&N.
- Utilisation category AC20A, AC21A, AC22A, AC23B at rated current, AC23A for ratings up to 160A.
- Handle position provides positive contact indication.
- Door handle prevents door being opened when switch is ON or padlocked.
- Handle padlockable in ON and OFF positions.
- Device may be fed to either top or bottom terminals.
- Fuse links or copper links supplied as standard

#### Twinbreak Switch Disconnectors

Part No. SPSN	Part No. TPN	Rating
SD202SW	SD203SW	20A
SD322SW	SD323SW	32A
SD632SW	SD633SW	63A
SD1002SW	SD1003SW	100A
	SD1253SW	125A
	SD1603SW	160A

#### Quadbreak Switch Disconnectors

Code SPSN	Code TPN	Recommended Cable Entry Box	Rating
SQB0632L	SQB0633L	SQBX100	63A
SQB1002L	SQB1003L	SQBX100	100A
SQB1602L	SQB1603L	SQBX160	160A
SQB2502L	SQB2503L	SQBX250	250A
	SQB4003L	SQBX500	400A
	SQB5003L	SQBX500	500A
	SQB6303L	SQBX630	630A
	SQB8003L	SQBX630	800A

#### Twinbreak Switch Fuses

Part No. SPSN	Part No. TPN	Rating
SD202SFK	SD203SFK	20A
SD322SFK	SD323SFK	32A
SD632SFK	SD633SFK	63A
SD1002SFK	SD1003SFK	100A

#### Quadhreak Switch Fuses

Quadoleak Switch Luses			
Code SPSN	Code TPN	Recommended Cable Entry Box	Rating
<b>SQB0632K</b>	SQB0633K	SQBX100	63A
<b>SQB1002K</b>	SQB1003K	SQBX100	100A
<b>SQB1602K</b>	SQB1603K	SQBX160	160A
<b>SQB2002K</b>	SQB2003K	SQBX250	200A
<b>SQB2502K</b>	SQB2503K	SQBX250	250A
	SQB3153K	SQBX500	315A
	SQB4003K	SQBX500	400A
	<b>SQB5003K</b>	SQBX500	500A
	SQB6303K	SQBX630	630A

#### iKQ RCBO's

- Manufactured and tested to BS EN 61009 10kA breaking capacity.
- Let through energy classification of 3 (lowest let through energy best cable protection classification).
- Positive contact indication. (quaranteed on/off indication) Trip free MCB mechanism.
- Automatic trip on loss of neutral.
- Automatic protection against reverse polarity Type C tripping characteristics (5ln to 10ln) 6 - 45A; 10, 30 & 100mA sensitivities.
- AC class sensitivity.
- For use in LoadCentre A and B boards.
- One single pole way occupied in a distribution board Cable capacity 16mm<sup>2</sup>.
- Speed of connection of plug on devices.
- Assured system integrity, no other devices fit KQ boards.

Code Sensivity 10mA	Code Sensivity 30mA	Code Sensivity 100mA	Rating
SEE106C01	SEE106C03	SEE106C10	6A 10kA
SEE110C01	SEE110C03	SEE110C10	10A 10kA
SEE116C01	SEE116C03	SEE116C10	16A 10kA
SEE120C01	SEE120C03	SEE120C10	20A 10kA
SEE125C01	SEE125C03	SEE125C10	25A 10kA
SEE132C01	SEE132C03	SEE132C10	32A 10kA
SEE140C01	SEE140C03	SEE140C10	40A 10kA
SEE145C01	SEE145C03	SEE145C10	45A 10kA

#### iKO Residual **Current Devices** (RCDs)

All residual current circuit breakers are suitable for use as main incomers in LoadCentre KQ distribution boards.



- Comply with BS EN 61008. Specification for residual current operated circuit breakers.
- Rated voltage 240/415V AC 50/60 Hz.
- Test button enables RCCB to be tested periodically.
- 30mA device suitable for use as additional protection on final sub circuits. e.g. equipment outside equipotential zone or items requiring 2/4 pole protection. i.e. switched neutral applications.

Part No. DP	Part No. FP	Rating
SED25032	SED25034	25A 30mA
	SED25104	25A 100mA
SED25302	SED25304	25A 300mA
SED40032	SED40034	40A 30mA
SED40102	SED40104	40A 100mA
SED40302	SED40304	40A 300mA
SED63032	SED63034	63A 30mA
SED63102	SED63104	63A 100mA
SED63302	SED63304	63A 300mA
SED80032	SED80034	80A 30mA
SED100032		100A 30mA
SED1001102		100A 100mA
	SED100304S	100A 300mA TD

### Panel Boards

#### Panel Boards

#### Powerpact 4 Panel Boards

The range of wall and floor mounted Powerpact 4 panelboards is designed, manufactured and tested to BS EN 61439-1. The structures are rigid sheet steel finished in a cream colour epoxy powder (RAL 9001).

All the boards contain a unique connection system which ensures that all busbar/breaker connections are tightened to the correct torque. The system comprises atightening bolt head which shears off when the correct torque is reached. Facilities are provided to enable the breaker to be repositioned at a later time if so required.

The breaker range comprises single pole, single pole with switched neutral, double pole, triple pole and three pole with switched neutral and four pole. Incoming device ratings up to 1600A and outgoing ratings up to 630A.

The extremely flexible board design allows 1, 2, 3 and 4 pole breakers to be positioned in any order on the busbar stack thus allowing maximum use of the available space and also allowing breakers feeding associated loads to be positioned together.

Technical Characteristics		
Ratings Up to 1600A		
IP Rating IP3X		
Short Circuit Rating 50kA		

#### Powerpact 4 Panel Boards



Wall mounted Powerpact 4 panel boards are ideally suited to installations where space is restricted or where only a small number of outgoing circuits are required.

The main incomer is side mounted at the bottom right and will accommodate up to 13TP outgoing ways.

Part No.	SP Outgoing Ways	TP Outgoing Ways
MG2C5	15	5
MG2C5	21	7
MG2C5	27	9
MG2C5	39	13

Incoming Devices up to 250A



	Part No.	Description	Rating
	MGP2503X	3P MCCB	250A 36kA
	MGP2504X	4P MCCB	250A 36kA
N	IGP2503NAX	3P Switch Disconnector	250A
N	IGP2504NAX	4P Switch Disconnector	250A

#### Powerpact 4 400A/630A Panel Boards



Wall mounted Panel Boards with top or bottom entry for greater flexibility. Lockable steel doors are supplied as standard.

Part No.	SP Outgoing Ways	TP Outgoing Ways
MG6C6	18	6
MG6C12	36	12
MG6C18	54	18

#### Powerpact 4 400A/630A Incoming Devices (Supplied separately to panelboard)



Part No.	Description	Rating			
<b>Bottom Entry</b>	Bottom Entry				
MGP4003X	3P MCCB	400 50kA			
MGP4004X	4P MCCB	400 50kA			
MGP4003NAX	3P Switch Disconnector	400A			
MGP4004NAX	4P Switch Disconnector	400A			
MGP6303X	3P MCCB	630A 50kA			
MGP6304X	4P MCCB	630A 50kA			
MGP6303NAX	3P Switch Disconnector	630A			
MGP6304NAX	4P Switch Disconnector	630A			
Top Entry					
MGP2503T	3P MCCB	250A 36kA			
MGP2504T	4P MCCB	250A 36kA			
MGP2503NAT	3P Switch Disconnector	250A			
MGP2504NAT	4P Switch Disconnector	250A			
MGP4003T	3P MCCB	400 50kA			
MGP4004T	4P MCCB	400 50kA			
MGP4003NAT	3P Switch Disconnector	400A			
MGP4004NAT	4P Switch Disconnector	400A			
MGP6303T	3P MCCB	630A 50kA			
MGP6304T	4P MCCB	630A 50kA			
MGP6303NAT	3P Switch Disconnector	630A			
MGP6304NAT	4P Switch Disconnector	630A			

For cables greater than 240mm the use of a top/ bottom extension box is recommended



# Schneider Electric

#### Powerpact 4 Top/Bottom Extensions

Top/bottom extension enclosures suitable for 250A, 400/630A and 800A Powerpact 4 panel boards providing extra space for cabling or meterina.

Part No.	Description	
MG6CEX	Top/Bottom Extension Enclosure	
MG6CEXM	Top/Bottom Meter Ready Enclosure	

#### Powerpact 4 SMART Panel Boards



Wall mounted panel boards based on the 400/630A offer but include a dedicated area for our Enerlin'X products to fit giving you a Smart and Connected panel board.

Part No.	Description	
MG6CEX	Top/Bottom Extension Enclosure	
MG6CEXM	Top/Bottom Meter Ready Enclosure	

#### Powerpact 4 **MCCB** Outgoing Devices



SP	DP	3P	4P	Rating
MGP0161 <sup>1</sup>	MGP0162	MGP0163X	MGP0164X	16A 25kA
MGP0251 <sup>1</sup>	MGP0252	MGP0253X	MGP0254X	25A 25kA
MGP0301 <sup>1</sup>	MGP0302 <sup>2</sup>	MGP0303X	MGP0304X	32A 25kA
MGP0401 <sup>1</sup>	MGP0402 <sup>2</sup>	MGP0403X	MGP0404X	40A 25kA
MGP0631 <sup>1</sup>	MGP0632 <sup>2</sup>	MGP0633X	MGP0634X	63A 25kA
MGP0801 <sup>1</sup>	MGP0802 <sup>2</sup>	MGP0803X	MGP0804X	80A 25kA
MGP1001 <sup>1</sup>	MGP1002 <sup>2</sup>	MGP1003X	MGP1004X	100A 25kA
MGP1251 <sup>1</sup>	MGP1252 <sup>2</sup>	MGP1253X	MGP1254X	125A 36kA
MGP1601 <sup>1</sup>	MGP1602 <sup>2</sup>	MGP1603X	MGP1604X	160A 36kA
		MGP2003X	MGP2004X	200A 36kA
		MGP2503X	MGP2504X	250A 36kA
		MGP4003X	MGP4004X	400A 45kA
		MGP6303X	MGP6304X	630A 45kA
Add suffix L1 L2 L3 when selecting single note MCCBs				

Add suffix L1, L2, L3 when selecting single pole MCCBs. <sup>2</sup> Add suffix L1N, L2N, L3N, L12, L23, L31 when ordering double pole MCCBs.

Full Range of accessories also available.

#### Frame Only MCCBs\*

1 Tullic	Traine Only McCb3			
Frame	Part No.	Part No. 4P	Rating	
Only	3P			
PP4 100A	MGP1003XFO	MGP1004XFO	50kA	
PP4 160A	MGP1603XFO	MGP1604XFO	50kA	
PP4 250A	MGP2503XFO	MGP2504XFO	50kA	
PP4 400A	MGP4003XFO	MGP4004XFO	50kA	
PP4 630A	MGP6303XFO	MGP6304XFO	50kA	
+ + 1 1 1 1	1 1 1	4.1		

### Circuit Protection



#### Twin RCD Flexible Split Load Consumer Units

Part No Metal	Configuration	RCD Ratings	Isolator Rating
NMISS10SLM	10 Ways	2 x 80A 30mA	100A
NMISS15SLM	15 Ways	2 x 80A 30mA	100A

#### Twin RCD Flexible High Integrity Split Load Consumer Units

Part No Metal	Configuration	RCD Ratings	Isolator Rating
NMRS10SSLMHI	3 x 2 to 5 Ways	2 x 80A 30mA	100A
NMRS15SSLMHI	3 x 2 to 9 Ways	2 x 80A 30mA	100A

#### Twin RCD Split Load Consumer Units

Part No Metal	Configuration	RCD Ratings	Isolator Rating
NMISS5506L	5 + 5 Ways	2 x 80A 30mA	100A
NMISS8706L	8 + 7 Ways	2 x 80A 30mA	100A

#### Twin RCD High Integrity Split Load Consumer Units

Part No Metal	Configuration	RCD Ratings	Isolator Rating
NMRS76206L	7 + 6 + 2 Ways	2 x 80A 30mA	100A
NMRS66306L	6 + 6 + 3 Ways	2 x 80A 30mA	100A
NMRS46506L	4 + 6 + 5 Ways	2 x 80A 30mA	100A
NMRS55506L	5 + 5 + 5 Ways	2 x 80A 30mA	100A
NMRS45606L	4 + 5 + 6 Ways	2 x 80A 30mA	100A



#### Single Pole MCBs

Part No. Type B	Part No. Type C	Rating
	NHXLC03	3A 6kA
NHXLB06	NHXLC06	6A 6kA
NHXLB10	NHXLC10	10A 6kA
NHXLB16	NHXLC16	16A 6kA
NHXLB20	NHXLC20	20A 6kA
NHXLB25	NHXLC25	25A 6kA
NHXLB32	NHXLC32	32A 6kA
NHXLB40	NHXLC40	40A 6kA
NHXLB50	NHXLC50	50A 6kA

#### NM Range Switch Isolator Consumer Units



Part No. Metal	Modules	Isolator Rating
NM206/40	2 Ways	40A
NM206/63	2 Ways	63A
NM506L	5 Ways	100A
NM806L	8 Ways	100A
NM1106L	11 Ways	100A
NM1406L	14 Ways	100A
NM1906L	19 Ways	100A

NH IP55 Insulated Consumer Units



Part No.	Modules	Incoming Rating
NH204IP	2 Ways	63A
NH404IP	4 Ways	63A
NHRS204IP	2 Ways	63A 30mA
NHRS404IP	4 Wavs	63A 30mA

#### Miniature RCBOs Sw N

	Part No. Type B	Part No. Type C	Rating
	1 Module Wide		
	NHXS1B06	NHXS1C06	6A 6kA 30mA
	NHXS1B10	NHXS1C10	10A 6kA 30mA
	NHXS1B16	NHXS1C16	16A 6kA 30mA
١	NHXS1B20	NHXS1C20	20A 6kA 30mA
	NHXS1B25	-	25A 6kA 30mA
	NHXS1B32	NHXS1C32	32A 6kA 30mA
	NHXS1B40	NHXS1C40	40A 6kA 30mA
	2 Module Wide		
	WRCBL45B2	WRCBL45C2	45A 6kA 30mA
	WRCBL50B2	WRCBL50C2	50A 6kA 30mA

#### Miniature AFDD/RCBOs



Part No. Type B	Part No. Type C	Rating
NHXSB06AFD	NHXSC06AFD	6A 6kA 30mA
NHXSB10AFD	NHXSC10AFD	10A 6kA 30mA
NHXSB16AFD	NHXSC16AFD	16A 6kA 30mA
NHXSB20AFD	NHXSC20AFD	20A 6kA 30mA
NHXSB25AFD	-	25A 6kA 30mA
NHXSB32AFD	NHXSC32AFD	32A 6kA 30mA
NHXSB40AFD	NHXSC40AFD	40A 6kA 30mA

#### NM Range Flexible Split Load Consumer Units



Part No. Metal	Modules	RCD Rating	Isolator Rating
NMRS6SLM	7 Ways	63A 30mA	100A
NMRS9SLM	10 Ways	63A 30mA	100A
NMRS12SLM	10 Ways	63A 30mA	100A
NMRS17SLM	10 Ways	63A 30mA	100A

NM Range Garage Consumer Units



Part No. Metal	Modules	MCB Rating	Isolator Rating
NMRS206/ 40GWU	2	1 x 16A, 1 x 6A	40A 30mA
NMRS206/ 63GWU	2	1 x 16A, 1 x 6A	63A 30mA

### Distribution



#### Lifeline Type AC RCDs



Part No. DP	Part No. FP	Rating
WRS32/2	WRS32/4	32A 30mA
WRS40/2	WRS40/4	40A 30mA
WRM40/2	WRM40/4	40A 100mA
WRS63/2	WRS63/4	63A 30mA
WRM63/2	WRM63/4	63A 100mA
WRL63/2	WRL63/4	63A 300mA
WRSB0/2	-	80A 30mA
WRMB0/2	-	80A 100mA
WRS100/2	WRS100/4	100A 30mA
WRM100/2	WRM100/4	100A 100mA
WRL100/2	WRL100/4	100A 300mA

#### RCBOs - Single Module



Part No. Type B	Part No. Type C	Rating
PSBS6-B/1	PSBS6/1	6A 10kA 30mA
PSBS10-B/1	PSBS10/1	10A 10kA 30mA
PSBS16-B/1	PSBS16/1	16A 10kA 30mA
PSBS20-B/1	PSBS20/1	20A 10kA 30mA
PSBS32-B/1	PSBS32/1	32A 10kA 30mA
PSBS40-B/1	PSBS40/1	40A 10kA 30mA
PSBS50-B/1	PSBS50/1	50A 10kA 30mA

Miniature Circuit Breakers

### Standard Range

#### Switch Fuse



Metal Part No.	Insulated Part No.	Rating
DSF60M	DSF60	60A
DSF80M	DSF80	80A
DSF100M	DSF100	100A
DSF100M	DSF100	100A

#### Plug-In MCB Assemblies



Part No.	Description	Rating
В6	White	6A
B10	Grey	10A
B16	Blue	16A
B20	Yellow	20A
B32	Red	32A
B40	Orange	40A

Complete with Contact Shield.

#### Switch Disconnectors

A range of isolators designed for applications where local isolation is required.



Part No.	Description	
921E	TPN Switch Disconnector Surface	
	Mounting in Metal Enclosure	
	415V, 50Hz AC	

#### Distribution Boards



#### NH Series Three Phase Type B Boards

Suitable for use with switch disconnector, RCD or direct connection incomer arrangement.

Part No. 125 Amp	Part No. 250 Amp	Modules
NHTN4MR	NHTN2540	4 Ways
NHTN6MR	NHTN2560	6 Ways
NHTN8MR	NHTN2580	8 Ways
NHTN12MR	NHTN25120	12 Ways
NHTN16MR	NHTN25160	16 Ways
NHTN20MR	NHTN25200	20 Ways
NHTN24MR	NHTN25240	24 Ways

\*Incomer to be ordered separately.

#### Integral Meter Kits

Include Meter, CTs, Fuses & Wiring Loom.

i di tivo.	Description
For 125A Distribution Boards	
NHCM125INMP	125A Standard Integral Meter Kit*
NHMID125INMP	125A MID Integral Meter Kit*
For 250A Distribution Boards	
NHCM250INMP	250A Standard Integral Meter Kit
NHMID250INMP	250A MID Integral Meter Kit
****	of TD:

Use in conjunction with TP incoming options only.

### Type C MCBs



#### Type B MCBs

<i>7</i> I		
Part No. SP	Part No. TP	Rating
PSB06-B	PSB306-B	6A 10kA
PSB10-B	PSB310-B	10A 10kA
PSB16-B	PSB316-B	16A 10kA
PSB20-B	PSB320-B	20A 10kA
PSB25-B	PSB325-B	25A 10kA
PSB32-B	PSB332-B	32A 10kA
PSB40-B	PSB340-B	40A 10kA
PSB50-B	PSB350-B	50A 10kA
PSB63-B	PSB363-B	63A 10kA

Part No. SP	Part No. TP	Rating
PSB06-C	PSB306-C	6A 10kA
PSB10-C	PSB310-C	10A 10kA
PSB16-C	PSB316-C	16A 10kA
PSB20-C	PSB320-C	20A 10kA
PSB25-C	PSB325-C	25A 10kA
PSB32-C	PSB332-C	32A 10kA
PSB40-C	PSB340-C	40A 10kA
PSB50-C	PSB350-C	50A 10kA
PSB63-C	PSB363-C	63A 10kA

#### Type D MCBs

Part No. SP	Part No. TP	Rating
PSB06-D	PSB306-D	6A 10kA
PSB10-D	PSB310-D	10A 10kA
PSB16-D	PSB316-D	16A 10kA
PSB20-D	PSB320-D	20A 10kA
PSB25-D	PSB325-D	25A 10kA
PSB32-D	PSB332-D	32A 10kA
PSB40-D	PSB340-D	40A 10kA
PSB50-D	PSB350-D	50A 10kA
PSB63-D	PSB363-D	63A 10kA

#### NH Series Three Phase Type B Incoming Devices

Part No.	Rating	Description	
WS603	63A	TP Switch Disconnector	
WS103	100A	TP Switch Disconnector	
WS123	125A	TP Switch Disconnector	
WS604	63A	FP Switch Disconnector	
WS104	100A	FP Switch Disconnector	
WS124	125A	FP Switch Disconnector	
WS3P125	125A	TP Switch Disconnector	
WS4P125	125A	FP Switch Disconnector	
WRS63/4	63A 30mA	FP RCD	
WRS100/4	100A 30mA	FP RCD	
WRM63/4	63A 100mA	FP RCD	
WRM100/4	100A 100mA	FP RCD	
WRL63/4	63A 100mA	FP RCD	
WRL100/4	100A 300mA	FP RCD	
WRMT100/4	100A 100mA	FP Time Delay RCD	
NH4PINKIT	125A	FP Incomer Connection Kit	
NH200TPSW	200A	TP Switch Disconnector	
NH250TPSW	250A	TP Switch Disconnector	
NHTPDC	125A	Direct Connection	
NH250DC	200A	Direct Connection	
NHSPAK	125A	Single Phase Adaptor Kit	

### Circuit Breakers



#### High Quality, High Reliability Miniature Circuit Breakers

IMOs modular low-voltage MCBs are manufactured in accordance with with IEC 60898-1 and IEC 60947-2 and offer comprehensive protection and isolation for your applications. The IMO MCB range is available as part of our Value Added Assembly Service. Contact IMO for more information.

#### 4.5kA MCB C Curve



#### CE

Part No.	Description	
B4C1N02A	4.5kA MCB, 1 Pole + N, 2 Amp	
B4C1N04A	4.5kA MCB, 1 Pole + N, 4 Amp	
B4C1N06A	4.5kA MCB, 1 Pole + N, 6 Amp	
B4C1N10A	4.5kA MCB, 1 Pole + N, 10 Amp	
B4C1N16A	4.5kA MCB, 1 Pole + N, 16 Amp	
B4C1N20A	4.5kA MCB, 1 Pole + N, 20 Amp	
B4C1N25A	4.5kA MCB, 1 Pole + N, 25 Amp	
B4C1N32A	4.5kA MCB, 1 Pole + N, 32 Amp	

#### 10kA MCB C Curve





#### CEA KEWA

Part No.	Description
B10C1001A*	10kA MCB, 1 Pole, 1 Amp
B10C1002A	10kA MCB, 1 Pole, 2 Amp
B10C1004A	10kA MCB, 1 Pole, 4 Amp
B10C1006A	10kA MCB, 1 Pole, 6 Amp
B10C1010A	10kA MCB, 1 Pole, 10 Amp
B10C1016A	10kA MCB, 1 Pole, 16 Amp
B10C1020A	10kA MCB, 1 Pole, 20 Amp
B10C1025A	10kA MCB, 1 Pole, 25 Amp
B10C1032A	10kA MCB, 1 Pole, 32 Amp
B10C1040A	10kA MCB, 1 Pole, 40 Amp
B10C1050A	10kA MCB, 1 Pole, 50 Amp
B10C1063A	10kA MCB, 1 Pole, 63 Amp

**NOTE:** 10kA C Curve MCBs are also available in 2 and 3 Pole variations. To order either 2 or 3 Pole MCBs change the part number to B10C20... or B10C30... accordingly.

#### 10kA RCCB AC 30mA



#### CE

Part No.	Description	
B10R4025-30	10kA RCCB 3 Pole + N, 25 Amp	
B10R4032-30	10kA RCCB 3 Pole + N, 32 Amp	
B10R4040-30	10kA RCCB 3 Pole + N, 40 Amp	
B10R4063-30	10kA RCCB 3 Pole + N, 63 Amp	

NOTE: 10kA RCCBs are also available in 1 Pole + Neutral variation. To order change the part number to B10R40... or B10R20... accordingly

All IMO RCCBs are manufactured in accordance with IEC 61008-1

#### 6kA MCB **B** Curve



Part No.	Description
BR6B1001A	6kA MCB, 1 Pole, 1 Amp
BR6B1002A	6kA MCB, 1 Pole, 2 Amp
BR6B1004A	6kA MCB, 1 Pole, 4 Amp
BR6B1006A	6kA MCB, 1 Pole, 6 Amp
BR6B1010A	6kA MCB, 1 Pole, 10 Amp
BR6B1016A	6kA MCB, 1 Pole, 16 Amp
BR6B1020A	6kA MCB, 1 Pole, 20 Amp
BR6B1025A	6kA MCB, 1 Pole, 25 Amp
BR6B1032A	6kA MCB, 1 Pole, 32 Amp
BR6B1040A	6kA MCB, 1 Pole, 40 Amp
BR6B1050A	6kA MCB, 1 Pole, 50 Amp
BR6B1063A	6kA MCB, 1 Pole, 63 Amp

#### 10kA 3P+N **MCB** C Curve





Part No.	Description	
B10C3N10A-L	10kA MCB 3 Pole + N, 10 Amp	
B10C3N16A-L	10kA MCB 3 Pole + N, 16 Amp	
B10C3N20A-L	10kA MCB 3 Pole + N, 20 Amp	
B10C3N25A-L	10kA MCB 3 Pole + N, 25 Amp	
B10C3N32A-L	10kA MCB 3 Pole + N, 32 Amp	
B10C3N40A-L	10kA MCB 3 Pole + N, 40 Amp	

#### 6kA RCBO AC 30mA B Curve



#### CE

Part No.	Description	
B6BR1N06-30	6kA RCBO 1 Pole + N, 6 Amp	
B6BR1N10-30	6kA RCBO 1 Pole + N 10 Amp	
B6BR1N16-30	6kA RCBO 1 Pole + N 16 Amp	
B6BR1N20-30	6kA RCBO 1 Pole + N 20 Amp	
B6BR1N25-30	6kA RCBO 1 Pole + N 25 Amp	
B6BR1N32-30	6kA RCBO 1 Pole + N 32 Amp	
B6BR1N40-30	6kA RCBO 1 Pole + N 40 Amp	

NOTE: 6kA RCBOs are also available in C or D Curve variations. To order change the part number to **B6CR1N...** or **B6DR1N...** accordingly.

All IMO RCBOs are manufactured in accordance with IEC 61009.

100/300/500mA residual current available upon request, type A or AC.

#### 6kA MCB C Curve

CE S





Part No.	Description	
BR6C1001A	6kA MCB, 1 Pole, 1 Amp	
BR6C1002A	6kA MCB, 1 Pole, 2 Amp	
BR6C1004A	6kA MCB, 1 Pole, 4 Amp	
BR6C1006A	6kA MCB, 1 Pole, 6 Amp	
BR6C1010A	6kA MCB, 1 Pole, 10 Amp	
BR6C1016A	6kA MCB, 1 Pole, 16 Amp	
BR6C1020A	6kA MCB, 1 Pole, 20 Amp	
BR6C1025A	6kA MCB, 1 Pole, 25 Amp	

BR6C1063A 6kA MCB, 1 Pole, 63 Amp NOTE: 6kA C Curve MCBs are also available in 2 and 3 Pole variations. To order either 2 or 3 Pole MCBs change the part number to **BR6C20...** or **BR6C30...** accordingly.

#### 10kA MCB D Curve

BR6C1032A BR6C1040A

BR6C1050A



6kA MCB, 1 Pole, 32 Amp

6kA MCB, 1 Pole, 40 Amp

6kA MCB, 1 Pole, 50 Amp

_	_	
CE	<b>₽</b>	KEMA
_		

Part No.	Description
B10D1002A	10kA MCB, 1 Pole, 2 Amp
B10D1004A	10kA MCB, 1 Pole, 4 Amp
B10D1006A	10kA MCB, 1 Pole, 6 Amp
B10D1010A	10kA MCB, 1 Pole, 10 Amp
B10D1016A	10kA MCB, 1 Pole, 16 Amp
B10D1020A	10kA MCB, 1 Pole, 20 Amp
B10D1025A	10kA MCB, 1 Pole, 25 Amp
B10D1032A	10kA MCB, 1 Pole, 32 Amp
B10D1040A	10kA MCB, 1 Pole, 40 Amp
B10D1050A	10kA MCB, 1 Pole, 50 Amp
B10D1063A	10kA MCB, 1 Pole, 63 Amp

NOTE: 10kA D Curve MCBs are also available in 2 and 3 Pole variations. To order either 2 or 3 Pole MCBs change the part number to **B10D20...** or **B10D30...** accordingly.

#### Isolating **Switches**



Part No.	Description
BIS1063A	Isolating Switch 1 Pole, 63 Amp
BIS2063A	Isolating Switch 2 Pole, 63 Amp
BIS2125A	Isolating Switch 2 Pole, 125 Amp
BIS3063A	Isolating Switch 3 Pole, 63 Amp
BIS4063A	Isolating Switch 4 Pole, 63 Amp
BIS4125A	Isolating Switch 4 Pole, 125 Amp
BIS2100C	Isolating Switch 2 Pole, 100 Amp

All IMO Isolating Switches are manufactured in accordance with IEC 60947-3

<sup>\*</sup> B10C1001A is not available in 2 or 3 Pole

### Motor Control Gear



#### Often Copied, Never Equalled... Since 1972

IMO products are renowned for their high quality, enhanced performance, and industry leading safety features as well as offering some of the best warranties in the industry and comprehensive technical support.

IP65 Pushbuttons Ø22.5mm



Modular Heating
& Lighting
Contactors



IP66 Enclosed
Isolators



Part No.	Description
IS01C	20A 3 Pole inc. 4x M20 Glands
IS02C	20A 4 Pole inc. 4x M20 Glands
IS03C	25A 3 Pole inc. 4x M20 Glands
IS04C	25A 4 Pole inc. 4x M20 Glands
IS11C	32A 3 Pole inc. 4x M20 Glands
IS12C	32A 4 Pole inc. 4x M20 Glands
IS05C	40A 3 Pole inc. 4x M25 Glands
IS06C	40A 4 Pole inc. 4x M25 Glands

IP66 Large **Body Isolators** 



Part No.	Description
IS02CL	20A 4 Pole inc. 4x M20 Glands
IS12CL	32A 4 Pole inc. 4x M20 Glands
IS06CL	40A 4 Pole inc. 4x M25 Glands

IP65 Enclosed Direct On-line Starters



Part No.	Description
SR01D	4kW DOL Starter 240VAC Coil
SR02D	4kW DOL Starter 415VAC Coil
SR03D	7.5kW DOL Starter 240VAC Coil
SR04D	7.5kW DOL Starter 415VAC Coil

**DIN Rail** Mountable Multi-Function Timer



Part No.	Description
TM34C	1 Pole CO 10A Relay Output 24-250VAC/DC

DIN Rail



Part No.	Description
DR01C	1m Galvanised Slotted DIN Rail

Part No.	Description
PB01C	Black Pushbutton
PB02C	Green Pushbutton
PB03C	Red Pushbutton
PB04C	2 Position Rotary Knob 120°
PB05C	3 Position Rotary Knob 60°
PB06C	Panel Accessory Kit Panel Collar with 1 NO + 1 NC Contact Block
PB07C	E-Stop Button Pull to Release 40mm
PB08C	E-Stop Button Key Release 40mm
PB09C	Red Mushroom Stop Button (non-latching) 40mm
PB10C	2 Position Key Switch 60°
PB11C	3 Position Key Switch 60°
PB13C	E-Stop Button Twist to Release 40mm "O" Marking
PB14C	Complete E-Stop Station Pull to Release 1NO + 1NC
PB15C	Complete E-Stop Station Twist to Release 1NO + 1NC
PB17C	Complete Palm/Foot E-Stop Station Twist to Release 2NC
PB19C	E-stop Shroud
PB20C	Emergency Stop Disc Label

#### **IP65** Indicators Ø22.5mm



Part No.	Description
PL04C	Red Pilot Light 230VAC
PL05C	Green Pilot Light 230VAC
PL06C	Red Pilot Light 24VAC/DC
PI 07C	Green Pilot Light 24VAC/DC

#### IP65 Pushbutton **Enclosures**



Part No.	Description
EN01C	Single Button Enclosure
EN02C	Single Button Enclosure Yellow Cover
EN03C	Double Button Enclosure
EN04C	Triple Button Enclosure

#### Pushbutton Contact Blocks



Part No.	Description
CT01C	Contact Block 1NO + 1NC
CT02C	Contact Block 2NO
СТОЗС	Contact Block 2NC

Description
Contactor 20A 2 Pole 240VAC
Contactor 25A 2 Pole 240VAC
Contactor 25A 4 Pole 240VAC
Contactor 40A 2 Pole 240VAC
Contactor 63A 2 Pole 240VAC
Contactor 40A 4 Pole 240VAC
Contactor 63A 4 Pole 240VAC

Changeover Output Relays



Part No.	Description
RL01C	2 Pole 10A 8 Pin 240VAC Relay
RL02C	3 Pole 10A 11 Pin 240VAC Relay
RL05C	2 Pole 10A 8 Pin 24VAC Relay
RL06C	2 Pole 10A 8 Pin 24VDC Relay
RL07C	3 Pole 10A 11 Pin 24VAC Relay
RL08C	3 Pole 10A 11 Pin 24VDC Relay
RL09C	2 Pole 10A 8 Pin 12VDC Relay
RL11C	4 Pole 5A 14 Pin 240VAC Relay
RL12C	4 Pole 5 A 14 Pin 24VDC Relay

Sockets for Relays



Part No.	Description
BA01C	8 Pin Base for DPCO Relay
BA02C	11 Pin Base for 3PCO Relay
BA03C	14 Pin Base for 4PCO Relay

#### Overloads for Contactors or Starters



Part No.	DOL Rating	Star/Delta Rating
OL03D	1.2A-1.8A	-
OL04D	1.8A-2.7A	-
OL05D	2.7A-4.0A	-
OL06D	4.0A-6.0A	7.0A-10.5A
OL07D	6.0A-9.0A	10.5A-15.5A
OL08D	8.0A-11.0A	14.0A-19.0A
OL09D	10.0A-14.0A	18.0A-24.0A
OL10D	13.0A-18.0A	23.0A-31.0A

### Motor Control Gear



#### DIN Rail **Terminals**



**IP66 Enclosures** with DIN Rail



IP65/55 Terminal Boxes



Part No.	Description
TB01C	10x 2.5mm Terminals + 10x Markers
TB02C	10x 4mm Terminals + 10x Markers
TB03C	5x 10mm Terminals + 10x Markers
TB04C	3x 16mm Terminals + 3x End Plates + 10x Markers
TB05C	2x 35mm Terminals + 10x Markers
TB06C	DIN Terminal Accessory Kit - 2x End Plates (2.5-10mm), 2x End Brackets, 2x Partition, 2x 4mm Earth Terminals, 1x 4mm Neutral Terminals & 10x Markers
TB07C	3x Fuse Holders + 3x End Plates
TB08C	5x 4mm Blue Neutral Terminals
ТВ09С	5x 4mm Green/Yellow Earth Terminals
TB10C	3x 16mm Green/Yellow Earth Terminals

Part No.	Description
EN11C	Opaque 75x125x75mm
EN12C	Opaque 125x125x75mm
EN13C	Opaque 125x125x100mm
EN14C	Opaque 125x175x75mm
EN15C	Opaque 125x175x100mm
EN16C	Opaque 125x175x125mm
EN17C	Opaque 175x175x100mm
EN18C	Opaque 175x175x125mm
EN19C	Opaque 175x175x150mm
EN20C	Opaque 175x250x100mm
EN21C	Opaque 175x250x150mm
EN23C	Clear Lid 125x125x75mm
EN24C	Clear Lid 125x175x100mm
EN25C	Clear Lid 125x175x100mm

Part No.	Description
TB20C	Enclosure c/w 5x4mm DIN Terminals + 1x4mm Earth Terminals & End Stop 30A
твзос	88x88x53mm Enclosure c/w 5x2.5mm Terminals 20A
TB31C	98x98x61mm Enclosure c/w 5x4mm Terminals 25A
TB32C	119x139x70mm Enclosure c/w 5x6mm Terminals 32A

#### Motor Control Gear

#### IP65 Enclosed Isolators

• Operating Voltage: 230-440V





IP68 Cab	ole Gl	ands
	51 I I I	VI . 0 D

• Complete with Lock Nut & Rubber Washer





Part No.	Current I <sub>e</sub> (AC21)	Dimensions (h x w x d)	Poles
IS4P20	20 Amps	125 x 100 x 85mm	4
IS4P20L	20 Amps	175 x 115 x 100mm	4
IS4P32	32 Amps	125 x 100 x 85mm	4
IS4P32L	32 Amps	175 x 115 x 100mm	4
IS4P40	40 Amps	175 x 115 x 100mm	4
IS4P63	63 Amps	175 x 115 x 100mm	4
IS4P80	80 Amps	240 x 160 x 120mm	4
IS4P100	100 Amps	240 x 160 x 120mm	4
IS4P125	125 Amps	240 x 160 x 120mm	4
IS4P150	150 Amps	240 x 160 x 120mm	4

Part No.	Cable Range
SCG/M12-*	3 - 6.5mm
SCG/M16-*	5 - 10mm
SCG/M20-*	6 - 12mm
SCG/M20L-*	10 - 14mm
SCG/M25-*	9 - 16mm
SCG/M25L-*	13 - 18mm
SCG/M32-*	18 - 25mm
SCG/M40-*	22 - 32mm
SCG/M50L-*	30 - 38mm
SCG/M63-*	34 - 44mm

Available Colours					
WHITE BLACK GREY RED					
W	В	G	R		

To order Stag IP68 Cable Glands, please replace the "\*" shown in the Part No. with the colour letter as indicated above.

Eg. SCG/M20L-R

#### IP65 Changeover Switches

• Operating Voltage: 230-440V



Part No.	Current I <sub>e</sub> (AC21)	Dimensions (h x w x d)	Poles
SCO4P20	20 Amps	175 x 115 x 100mm	4
SCO4P32	32 Amps	175 x 115 x 100mm	4
SCO4P40	40 Amps	175 x 115 x 100mm	4
SCO4P63	63 Amps	240 x 160 x 120mm	4
SCO4P80	80 Amps	240 x 160 x 120mm	4
SCO4P100	100 Amps	240 x 160 x 120mm	4

#### IP44 / IP56 **Enclosures**



Part No.	Description	Dimensions	IP Rating
SE02	Round (clip-on lid)	Ø80 x 40mm	IP44
SE03	Square (clip-on lid)	80 x 80 x 50mm	IP44
SE04	Square	100 x 100 x 50mm	IP56
SE05	Rectangular	120 x 80 x 50mm	IP56
SE06	Rectangular	150 x 110 x 70mm	IP56
SE07	Rectangular	190 x 140 x 70mm	IP56
SE08	Rectangular	240 x 190 x 90mm	IP56
SE09	Hinged Lid	300 x 220 x 120mm	IP56
SE10	Hinged Lid	380 x 300 x 120mm	IP56

### Terminals & Accessories



#### **DIN Rail Terminals**

IMOs terminals are made of carefully selected standard materials. Insulating materials, clamping metals and conducting metals are subjected to strict quality control as required by stringent international standards, and carry the most important independent approvals.

With the exception of the Earth terminals, all DIN terminals are supplied in Beige as standard. Other colours available:

#### Feed-Through **Terminals**

High Current **Terminals** 

ERB95

**ERB150** 

**ERB240** 

Push Fit **Terminals** 

PFD2.5

PFD2.5V

PFD2.5LD-

24VDC

PFD2.5LD-

220VAC

PFD2.5D

PFD2.5DR

Double Deck



Feed-	Through
Earth	Terminals



#### High-Insulation Terminals



Part No.	Description
ER2.5	2.5mm <sup>2</sup> 750V 24 Amp (100pcs/pack)
ER4	4mm <sup>2</sup> 750V 32 Amp (100pcs/pack)
ER6	6mm² 630V 41 Amp (100pcs/pack)
ER10	10mm <sup>2</sup> 630V 57 Amp (100pcs/pack)
ER16	16mm² 750V 76 Amp (50pcs/pack)
ER16P	16mm² 750V 76 Amp (50pcs/pack)
ER25P	25mm² 750V 101 Amp (50pcs/pack)
ER35P	35mm <sup>2</sup> 750V 125 Amp (50pcs/pack)
NOTE: When ordering please enecify the colour required	

IOTE: When ordering, please specify the colour required i.e. ER2.5BLUE

ERPE2.5P 2.5mm<sup>2</sup> (50pcs/pack) ERPE2.5/4 4mm<sup>2</sup> (50pcs/pack) **ERPE6/10** 6mm² (25pcs/pack) ERPE16P 16mm<sup>2</sup> (25pcs/pack) ERPE35P 35mm<sup>2</sup> (1pc/pack)

### Push Fit **Terminals**





Push Fit Earth **Terminals** 



Part No.	Description	Part No.	
PF1.5	1.5mm <sup>2</sup> 800V 17.5 Amp (100pcs/pack)	PFPE1.5P	
PF2.5	2.5mm <sup>2</sup> 800V 24 Amp (100pcs/pack)	PFPE2.5P	
PF4	4mm <sup>2</sup> 800V 32 Amp (100pcs/pack)	PFPE4P	
PF6	6mm <sup>2</sup> 800V 41 Amp (100pcs/pack)	PFPE6P	
PF10	10mm <sup>2</sup> 800V 57 Amp (50pcs/pack)	PFPE10P	

95mm<sup>2</sup> 1000V 232 Amp (4pcs/pack) 150mm<sup>2</sup> 1000V 309 Amp (4pcs/pack) 240mm<sup>2</sup> 1000V 415 Amp (4pcs/pack)



1.5mm<sup>2</sup> (100pcs/pack) 2.5mm<sup>2</sup> (50pcs/pack) 4mm<sup>2</sup> (50pcs/pack) 6mm<sup>2</sup> (60pcs/pack) 10mm<sup>2</sup> (25pcs/pack)

#### Push Fit **FuseTerminals**

PFF4

PFF4LD520

-24VDC PFF4LD520

-220VAC

PFF4LD525

-24VDC

PFF4LD525

-220VAC

PFF3

PFF3LD

-24VDC PFF3LD



4mm<sup>2</sup> 500V 10 Amp (15pcs/pack)

4mm<sup>2</sup> 24VDC 10 Amp (15pcs/pack)

4mm<sup>2</sup> 220V 10 Amp (15pcs/pack)

4mm<sup>2</sup> 24VDC 10 Amp (15pcs/pack)

4mm<sup>2</sup> 220V 10 Amp (15pcs/pack)

4mm<sup>2</sup> 500V 10 Amp (15pcs/pack)

4mm<sup>2</sup> 24VDC 10 Amp (15pcs/pack)

4mm<sup>2</sup> 220V 10 Amp (15pcs/pack)

End Brackets	
4	1

Part No	Docer

Part No.	Description
ES1	Screw Type for MR35 Rail
ES3	Screw Type for MR32 & MR35 Rail
ES4	Screwless Type for MR35 Rail
ES6	Screw Type for MR35 Rail

NOTE: Sold in Pack of 100 Pieces (ES6 Sold in Pack of 50 Pieces)

#### End **Plates**



2.5mm<sup>2</sup> 500V 24 Amp (40pcs/pack)

2.5mm<sup>2</sup> 500V 24 Amp (40pcs/pack)

2.5mm2 24VDC 24 Amp (40pcs/pack)

2.5mm<sup>2</sup> 220V 24 Amp (40pcs/pack)

2.5mm<sup>2</sup> 500V 24 Amp (40pcs/pack)

2.5mm<sup>2</sup> 500V 24 Amp (40pcs/pack)

Part No.	Description
EP2.5-10	Polyamide 66 For Use With ER2.5 - ER10
EP16	Polyamide 66 For Use With ER16
EP25P	Polyamide 66 For Use With ER25P
EP50	Polyamide 66 For Use With ER50 - ER240

NOTE: Sold in Pack of 100 Pieces (EP50 Sold in Pack of 10 Pieces)

#### Accessories



IMO manufacture an entire range of DIN Rail terminal accessories. Available upon request

#### Cross Connections



Part No.	Description	
CC2.5/10*	For use with ER2.5	
CC4/10*	For use with ER4	
CC6/10*	For use with ER6	
CC10/10*	For use with ER10	
CC16/10*	For use with ER16, ER16P & ER25	
CC35/10*	For use with ER35	

\* Available in 2, 3, 4 & 10 configurations. Replace /10 at the end of the part number with the number required.

NOTE: Cross connections can be broken down into virtually any configuration

### Enclosures, Boards & Switches



### Modular Enclosures

#### 40CD Range

Surface mounting distribution boards and enclosures.





#### IP65 Modular Enclosures Pre-Disposed for Terminal Block

Smoked transparent door, smooth walled enclosure.

Part No.	Modules	Dimensions LxHxD (mm)	Installable Terminal Blocks	Dispersible Power (W)
GW40101	4	143 x 210 x 100	-	13
GW40102	8	215 x 210 x 100	1 x GW40401	16
GW40103	12	298 x 260 x 140	1 x GW40402	26
GW40106	18	410 x 285 x 140	1 x GW40404	38

#### IP55 Modular Enclosures Pre-Disposed for Terminal Block

Smoked transparent door, walls with perforation centres.

Part No.	Modules	Dimensions LxHxD (mm)	Installable Terminal Blocks	Dispersible Power (W)
GW40001	4	105 x 170 x 98	-	12
GW40003	8	180 x 180 x 98	1 x GW40401	13
GW40005	12	250 x 250 x 135	1 x GW40402	25
GW40007	24 (2x12)	250 x 375 x 135	2 x GW40401	27
GW40009	36 (2x18)	376 x 400 x 135	2 x GW40402	41

#### 46 Range Watertight Surface Mounting Distribution & Automation Boards

- The 46QP Range is the ideal solution for the creation of automation and energy distribution boards.
- Including monobloc, halogen-free fibreglass loaded polyester enclosure.

#### IP66 Watertight Distribution Boards in Polyester

Blank door fitted with lock.

Part No.	Modules	Dimensions LxHxD (mm)	Locks	Blank Plates
GW46001F	-	250 x 300 x 160	1	GW46401
GW46002F	36 (3x12)	310 x 425 x 160	2	GW46402
GW46003F	54 (3x18)	405 x 500 x 200	2	GW46403
GW46004F	72 (4×18)	405 x 650 x 200	2	GW46404
GW46005F	96 (4x24)	515 x 650 x 250	2	GW46405
GW46006F	140 (5x28)	585 x 800 x 300	2	GW46406
GW46007F	180 (5x36)	800 x 1060 x 350	2	GW46407

Part No.	Description
GW46445	Safety Lock with Handle
GW46446	Set of 4 Galvanised Steel Fixing Brackets



- 2 to 72 modules.
- Wide performance range available from IP40 to IP65.
- Extractable frame options.
- All materials are halogen-free.
- RAL 7035.





#### IP40 Modular Enclosures with Door Pre-Disposed for Terminal Block

Walls with perforation centre.

Part No.	Modules	Dimensions LxHxD (mm)	Installable Terminal Blocks	Dispersible Power (W)
GW40022	2	45 x 130 x 85	-	7
GW40023	4	90 x 130 x 85	-	9
GW40024	6	140 x 155 x 85	-	14
GW40026	8	180 x 180 x 95	1 x GW40401	18
GW40028	12+1	250 x 215 x 95	1 x GW40402	27
GW40030	24+2 (2x12)	250 x 340 x 95	2 x GW40401	40
GW40032	36+3 (3x12)	250 x 465 x 95	2 x GW40402	54

#### Isolated Neutral & Earth Terminal Blocks

Part No.	Terminal Block N mm²	Terminal Block T mm²	Fixing
GW40401	(1x25) + (7x10)	(1x25) + (7x10)	with screws
GW40402	(3x25) + (10x10)	(3x25) + (10x10)	with screws

#### Rotary Isolator **Switches**

#### 70RT HP Rotary Isolator Switches from 16A to 160A

Rotary isolator switches suitable for surface mounting. Up to IP69. With 2P, 3P, 3P+N



Emergency Part No.	Rating	Dimensions LxHxD (mm)
2 Pole Rotary Ise	olator Switches	
GW70431P	16A	125 x 150 x 92.3
GW70486P	25A	125 x 150 x 92.3
GW70434P	32A	125 x 150 x 92.3
GW70441P	40A	125 x 150 x 92.3
3 Pole Rotary Ise	olator Switches	
GW70432P	16A	125 x 150 x 92.3
GW70487P	25A	125 x 150 x 92.3
GW70435P	32A	125 x 150 x 92.3
GW70442P	40A	125 x 150 x 92.3
GW70437P	63A	156 x 200 x 118.8
4 Pole Rotary Ise	olator Switches	
GW70433P	16A	125 x 150 x 92.3
GW70488P	25A	125 x 150 x 92.3
GW70436P	32A	125 x 150 x 92.3
GW70443P	40A	125 x 150 x 92.3
GW70438P	63A	156 x 200 x 118.8

### Industrial Control



#### Direct On Line **Motor Starters**

 Overload Relays must be ordered separately and must not exceed the contactor rating.



Part No.	Description
LE1-D123F7	12A 5.5kW 110V AC Coil
LE1-D253F7	25A 11kW 110V AC Coil
LE1-D123U7	12A 5.5kW 240V AC Coil
LE1-D253U7	25A 11kW 240V AC Coil
LE1-D123N7	12A 5.5kW 415V AC Coil
LE1-D253N7	25A 11kW 415V AC Coil

#### Contactors

AC Coil Voltages available: B7 (24V) F7 (110V) P7 (230V) N7 (415V).



Part No.	Description
TC1-D0910**	4KW 9A AC3 (25A AC1) 3 Pole 1NO Aux
TC1-D0901**	4KW 9A AC3 (25A AC1) 3 Pole 1NC Aux
TC1-D1210**	5.5KW 12A AC3 (25A AC1) 3 Pole 1NO Aux
TC1-D1201**	5.5KW 12A AC3 (25A AC1) 3 Pole 1NC Aux
TC1-D1810**	9KW 18A AC3 (32A AC1) 3 Pole 1NO Aux
TC1-D1801**	9KW 18A AC3 (32A AC1) 3 Pole 1NC Aux
TC1-D2510**	11KW 25A AC3 (40A AC1) 3 Pole 1NO Aux
TC1-D2501**	11KW 25A AC3 (40A AC1) 3 Pole 1NC Aux
TC1-D3210**	15KW 32A AC3 (50A AC1) 3 Pole 1NO Aux
TC1-D3201**	15KW 32A AC3 (50A AC1) 3 Pole 1NC Aux
TC1-D4011**	22KW 40A AC3 (60A AC1) 3 Pole 1NO+1N/C Aux
TC1-D5011**	25KW 50A AC3 (80A AC1) 3 Pole 1NO+1N/C Aux
TC1-D6511**	37KW 65A AC3 (80A AC1) 3 Pole 1NO+1N/C Aux
TC1-D8011**	45KW 80A AC3 (125A AC1) 3 Pole 1NO+1N/C Aux
TC1-D9511**	45KW 95A AC3 (125A AC1) 3 Pole 1NO+1N/C Aux

Replace \*\* with required voltage e.g. B7 for 24V

#### Overload Relays

 From TR2-D09301 (0.10-0.16A) up to TR2-D95365 (80.0-93.0A).



Part No.	Description
TR2-D09306	1.00-1.65A
TR2-D09307	1.60-2.50A
TR2-D09308	2.50-4.00A
TR2-D09310	4.00-6.00A
TR2-D09312	5.50-8.00A
TR2-D09316	7.00-10.0A
TR2-D12316	9.00-13.0A
TR2-D18321	12.0-18.0A
TR2-D25322	17.0-25.0A
	Other sizes available

#### Contactor Enclosures

- Powder coated steel enclosure.
- Lid: RAL 7035 / Base: 7012.



Part No.	Description	H x W x D mm
MC18CD	Contactor Enclosure for 9-18A	186 x 120 x 126
MC38CD	Contactor Enclosure for 25-38A	216 x 144 x 130
MC65CD	Contactor Enclosure for 40-65A	264 x 190 x 159

#### Metal Empty **Control Stations**

- IP65 rated when installed.
- Cable entry top and bottom.



Part No.	Description
RC-1M	1 Hole
RC-1MY	1 Hole (Yellow Lid)
RC-2M	2 Hole
RC-3M	4 Hole
RC-4M	4 Hole

#### Plastic Empty Control Stations

• IP65 rated when installed

Part No.	Description	
RC1P	1 Hole	
RC1PY	1 Hole (Yellow Lid)	
RC2P	2 Hole	
RC3P	3 Hole	
RAS-BCBNC	N/C Collar Mounting (for use with plastic control stations)	
RAS-BCBNO	N/O Collar Mounting (for use with plastic control stations)	

#### Metal Emergency Stop Buttons

- IP65 Rated when installed.
- 40mm Mushroom Head.



Part No.	Description
RCAS-ES14	Key Release
RCAS-ES142	Key Release + 1N/C
RCAS-ES54	Twist Release
RCAS-ES542	Twist Release + 1N/C
RCAS-ES541	Twist Release + 1N/O
RCAS-EST4	Push/Pull

#### Metal Flush Push Buttons

- IP65 when installed.
- Colours Available: 1 (White) 2 (Black) 3 (Green) 4 (Red) 5 (Yellow) 6 (Blue).

A 40 A
Description
oured Flush Push Button
en Button White I Symbol
hite Button Black Arrow

Part No.	Description
RCAS-PBF*	Coloured Flush Push Button
RCAS-PBF3-I	Green Button White I Symbol
RB2-BA3347	White Button Black Arrow
RB2-BA3357	Black Button White Arrow
Replace * with required colour	

#### Contact Blocks

Part No.	Description
RAS-CBNC	N/C Collar Mounting
RAS-CBNO	N/O Collar Mounting

#### Plastic Flush Push Buttons

- IP65 when installed.
- Colours Available: 1 (White) 2 (Black) 3 (Green) 4 (Red) 5 (Yellow) 6 (Blue).

Part No.	Description
RP2BA*	Coloured Flush Push Button
RP2-BL4	Projecting P/B Head Red
	Replace * with required colour



### Switch Disconnects

#### 4 Pole Switch -Disconnectors



- 20mm cable entries up to 40A / 25mm on 63 to 125A.
- Robust polycarbonate enclosure.
- Padlockable in OFF position.
- Enclosure glow wire flammability rating 960°C.
- CB, CE, SEMKO Approved.
- All switch ratings at AC-21.

Part No.	Description
LB204P	20A 4 Pole (Insulated Enclosure)
LB254P	25A 4 Pole (Insulated Enclosure)
LB324P	32A 4 Pole (Insulated Enclosure)
LB404P	40A 4 Pole (Insulated Enclosure)
LB634P	63A 4 Pole (Insulated Enclosure)
LB804P	80A 4 Pole (Insulated Enclosure)
LB1004P	100A 4 Pole (Insulated Enclosure)
LB1254P	125A 4 Pole (Insulated Enclosure)
LB254PBB	25A 4 Pole (with more wiring space)
LB324PBB	32A 4 Pole (with more wiring space)

40A 4 Pole (with more wiring space)

#### 4 Pole Stainless Steel Switch -Disconnectors

LB404PBB

- Fully earth bonded.
- Ideal for pharmaceutical & food prep areas.



Part No.	Description
LB324PSS	32A (AC21) 4 Pole
LB634PSS	63A (AC21) 4 Pole

#### 4 Pole Steel Switch

#### - Disconnectors

- Suitable for 50mm<sup>2</sup> SWA Cable.
- Padlockable in the OFF position for added security.
- Bottom gland plate only.

Switch ratings at AC-22.	
Part No.	Description
LB1004PME	100A 4 Pole (Steel)
I R1254PMF	125A 4 Pole (Steel)



#### Lockout Tagout

 A physical method with a visible warning sign attached to prevent equipment from being activated until work is safely completed.



Part No.	Description
LT-KIT001	Basic Lockout Tagout Kit
LT-KIT002	Professional Lockout Tagout Kit
LT-KIT003	Advanced Lockout Tagout Kit

#### 4 Pole DC Switch

#### - Disconnectors

- 4 x M20 cable entries.
- Padlockable in the OFF position for added security.
- Robust polycarbonate enclosure.
- H: 170 x W: 102 x D 80mm.
- Switch rated at 1000V.

Description
16A DC 4 Pole
25A DC 4 Pole
32A DC 4 Pole

#### IP65 Metal Door Interlocked Switch Fuses

- Handle padlockable in OFF position.
- IP20 input & output terminal shrouds.
- Fuses fully isolated (top & bottom) for safe replacement.
- All AC ratings at 400V.



Part No.	Description
LBF1253PNLME	125A (AC - 23) Enclosed 3P + Neutral Link
LBF1603PNLME	160A (AC - 23) Enclosed 3P + Neutral Link
LBF2003PNLME	200A (AC - 23) Enclosed 3P + Neutral Link
LBF3153PNLME	315A (AC - 23) Enclosed 3P + Neutral Link

#### Amendment 3 Metal Clad Single Phase **Fused Switch**

- IP54 fused switch rated at 100A 230V.
- Fuse NOT included.
- Incoming terminal capacity 2.5 to 25mm<sup>2</sup>.
- 4 x M20, 2 x 25mm cable entries.



Part No.	Description
SPSF100M	Metal Clad 5 Module Fused Switch (230V 100A) + Spare Way
ME*	ME House Service Cut Out Fuse
	Replace * with required amperage:
	5, 10, 15, 20, 30, 40, 45, 50, 60, 80 or 100

#### Door Interlocked **Fused Switches**

- 3 pole + early make / late break neutral switch.
- Handle padlockable in OFF position
- IP20 protection on incoming terminals.
- Top and Bottom Gland Plates.
- All switch ratings AC-22.



Part No.	Description
FS323PSNME	32A 3P Switched Neutral Metal Enclosure IP65
FS633PSNME	63A 3P Switched Neutral Metal Enclosure IP65
FS803PSNME	80A 3P Switched Neutral Metal Enclosure IP65
FS1003PSNME	100A 3P Switched Neutral Metal Enclosure IP65

### Industrial Control

# components

#### 22mm LED Pilot Lamps

- Multi segment.
- Long life: 30,000 hours.
- Low temperature.
- Complete with locking nut.
- Current rating 20mA.



Part No.	Description
RAD221B	White 24V AC/DC
RAD223B	Green 24V AC/DC
RAD224B	Red 24V AC/DC
RAD225B	Amber 24V AC/DC
RAD226B	Blue 24V AC/DC
RAD221F	White 110V AC/DC
RAD223F	Green 110V AC/DC
RAD224F	Red 110V AC/DC
RAD225F	Amber 110V AC/DC
RAD226F	Blue 110V AC/DC
RAD221P	White 230V AC
RAD223P	Green 230V AC
RAD224P	Red 230V AC
RAD225P	Amber 230V AC
RAD226P	Blue 230V AC

#### Relays

- 10A AC-1 Rated 2PCO.
- LED Indicator.
- Flag indicator.
- Lockable test button.



Part No.	Description
Octal 8 Pin	
R8R12D2PDT	2PCO 10A 12V DC
R8R24D2PDT	2PCO 10A 24V DC
R8R12A2PDT	2PCO 10A 12V AC
R8R24A2PDT	2PCO 10A 24V AC
R8R110A2PDT	2PCO 10A 110V AC
R8R230A2PDT	2PCO 10A 230V AC
RB8R	Relay Base 8 Pin Octal
Miniature 8 Pin	
R8S12DPDT	2PCO 10A 12V DC
R8S24DPDT	2PCO 10A 24V DC
R8S24APDT	2PCO 10A 24V AC
R8S110APDT	2PCO 10A 110V AC
R8S230APDT	2PCO 10A 230V AC
RB8S	Relay Base 8 Pin Miniature

This is a very small selection of the vast range available through Europa. Europa's in-house production department provides the expertise and flexibility to deliver specific and tailored solutions including Fully Loaded Consumer Units, the Safe Switch range and much more.

Please ask for a copy of the Europa Catalogue

#### Time Clocks

- 16A AC1.
- Din Rail Mounted.



Part No.	Description
ET1624HD	Digital: 7 Day (1 Min Segments) Surface or Panel Mounted
ET1624HEA	Analogue: 24Hr (15 Min Segments) 1 Module
ET167D2C	Digital: 7 Day 1 Channel Daily 16 On / Off
ETSTCA	Analogue: Staircase Timer (230V) Time Range 0.5 to 20 Mins

#### Stud Terminals

- Cover provides IP20 protection.
- Ideal for where a resilient mechanical connection is required.
- 2 cable lugs can be mounted on each side of the stud terminal.



Part No.	Description
STC50BLUE	50mm² M8 (150A)
STC50GREY	50mm² M8 (150A)
STC95BLUE	95mm² M8 (232A)
STC95GREY	95mm² M8 (232A)
STC150BLUE	150mm² M12 (309A)
STC150GREY	150mm <sup>2</sup> M12 (309A)
STC240BLUE	240mm <sup>2</sup> M12 (415A)
STC240GREY	240mm <sup>2</sup> M12 (415A)
	Enclosed Versions Available.

#### Din Rail Terminals

- \*with integrated end plate.
- Top Hat and G-Rail compatible.



Part No.	Description
CTS2.5UN	2.5mm Grey
CTS4UN	4mm Grey
CTS6U	6mm Grey
CTS10U	10mm Grey
CTS16U*	16mm Grey
CTS25U	25mm Grey
CSFL4U	4mm fuse term Grey (Takes 5 x 20mm fuses up to to 6.3A)

Wider range of colours, sizes & accessories available

#### Earth Terminals

- CGT4U top hat compatible only.
- \*with integrated end plate.
- Top Hat and G-Rail Compatible.



Part No.	Description
CGT4U*	4mm Earth Terminal
CGT6U	6mm Earth Terminal
CGT10U	10mm Earth Terminal
CGT16U	16mm Earth Terminal
CGT35U	35mm Earth Terminal

### Enclosures

### ıropa components

#### Combination Boxes

- ABS enclosure with PC hinged lid
- Din rail included



Part No.	Description	H x W x D mm
CBS2413	6 Module - IP54	240 x 130 x 105
CBS3023	11 Module - IP54	300 x 230 x 115
CBS3626	12 Module - IP65	360 x 260 x 130
CBF3333	13 Module - IP65	330 x 330 x 150

#### Insulated Adaptable Boxes

- IP67 Rated
- Quick turn screws & hinged lid
- Also available with a clear polycarbonate door

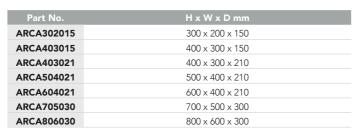


Part No.	H x W x D mm
PB520158	200 x 155 x 80
PB5201514	200 x 155 x 140
PB526219	260 x 210 x 95
PB5262116	260 x 210 x 160
PB5322413	320 x 240 x 135
PB5322418	320 x 240 x 180
PB5403013	400 x 300 x 135

#### ARCA IEC Cabinet

- IP66
- Glass Fibre Reinforced Polycarbonate
- IK10 +35°C / IK09 -25°C
- Glow wire flammability rating 960°C
- Halogen Free / UV Resistant to UL 508
- Colour: RAL 7035
- Galvanised Steel Mounting Plate Included





#### Full range of ARCA IEC cabinet accessories available including

- Spare Galvanised Steel Mounting Plate
- Galvanised Steel Inner Door
- Key Lock
- Locking Inserts
- Pole Mounting Kit
- Wall Mounting Lug Set

#### Stainless Steel Enclosure

- Earth studs included
- Galvanised backplate included
- IP65 Rated when fully sealed.
- Grade 304



Part No.	H x W x D mm
SSTB302015	300 × 200 × 150
SSTB303015	300 x 300 x 150
SSTB403020	400 × 300 × 200
SSTB404020	400 × 400 × 200
SSTB504020	500 x 400 x 200
SSTB604020	600 x 400 x 200
SSTB606020	600 x 600 x 200
SSTB806020	800 x 600 x 200
SSTB806030	800 × 600 × 300
SSTB808030	800 × 800 × 300

#### Steel Enclosures

- Epoxy coated steel RAL 7035
- Fixing brackets available
- Earth studs included
- Galvanised backplate included
- IP65 Rated when fully sealed.



Part No.	H x W x D mm
STB302515A	300 x 250 x 150
STB403020A	400 x 300 x 200
STB404030A	400 × 400 × 300
STB504025A	500 x 400 x 250
STB505025A	500 x 500 x 250
STB604030A	600 x 400 x 300
STB605025A	600 x 500 x 250
STB804030A	800 x 400 x 300
STB1006030A	1000 x 600 x 300
STB1208030A	1200 × 800 × 300
	More sizes available

#### Insulated ABS Plastic Enclosure

- Strong ABS enclosure
- Back plate and fixing brackets included
- Clear polycarbonate door versions available.



Part No.	H x W x D mm
PBE2821013	280 x 210 x 130
PBE332513	330 x 250 x 130
PBE4030016	400 x 250 x 165
PBE403019	400 × 300 × 195
PBE503519	500 x 350 x 196
PBE504017	500 x 400 x 175
PBE604020	600 x 400 x 200
PBE605022	600 x 500 x 220
PBE705024	700 × 500 × 245
PBE806026	800 x 600 x 260

### Enclosures



#### IP54 Insulated Junction Boxes

- Thermoplastic Boxes.
- Halogen Free.
- Non Flammable.



Part No.	H x W x D mm
PB5757540	75 x 75 x 50
PB5858545	85 x 85 x 45
PB510010050	100 x 100 x 50

#### IP55 Insulated Junction Boxes

- Thermoplastic Boxes
- Halogen Free.
- Non Flammable.



Part No.	Description
PD570D	70 Diameter x H:40mm
PD590D	90 Diameter x H:45mm
PD575754EM	H:75 x W:75 x D:45mm (with Elastic Membrane)
PB5909055EM	H:90 x W:90 x D:55mm (with Elastic Membrane)

#### IP67 Insulated **Junction Boxes**

- Thermoplastic Boxes.
- Halogen Free.
- Non Flammable.



Part No.	H x W x D mm
PB6757540	75 x 75 x 50
PB6858545	85 x 85 x 45
PB690D	90 Diameter x 60
PB610010050	100 x 100 x 50
PB611011070	110 x 110 x 70
PB6110110110	110 x 110 x 110
PB6110D	110 x 110 x 100 with pre fitted Din Rail

#### E-Box Terminal Strip Enclosure

- 30A max current.
- Suitable for all sizes of Europa 12 way terminal blocks.
- Cable clamp suitable from 1.5mm<sup>2</sup> to 4mm<sup>2</sup> including 2 x 2.5mm cable.
- Fixing lugs for secure fixing.
- Unique top securing lid for easy inspection of terminals.



Part No.	Description
ECT010	Polyethylene (PE) 30A
ECT010PP	Polypropylene (PP) 30A Flame Retardant

Join in the conversation and keep up to date with the latest developments at Europa Components

#### Metal Clad Garage Units

- Earth & neutral terminals included.
- IP54 Rating.
- Dimensions H: 240 x W: 130 D: 85mm.
- All MCB's are single pole B curve 6kA (where fitted).



Part No.	Description
GRG16M	63A RCCB + 6A & 16A MCB + Spare Way
GRG32M	63A RCCB + 6A & 32A MCB + Spare Way
GRGISOM	100A Main Switch + Spare Way

#### Metal Clad **Shower Units**

- Earth & neutral terminals included.
- IP40 Rating.
- Dimensions H: 240 x W: 130 D: 85mm
- All MCB's are single pole B curve 6kA (where fitted).



Part No.	Description
SU32M	63A RCCB + 32A MCB
SU40M	63A RCCB + 40A MCB
SU50M	63A RCCB + 50A MCB

#### Metal Clad Modular **Enclosures**

- Earth & neutral terminals included.
- IP40 Rating.





Part No.	Description	Dimensions H x W x D mm
MEC2M	2 Module (With Metal Lid)	146 x80 x62 (90mm Including Lid)
MEC4M	4 Module (With Metal Lid)	238 x125 x78 (102mm Including Lid)
MEC6M	6 Module (With Metal Lid)	248 x161 x78 (102mm Including Lid)

#### Distribution **Enclosures**

- ABS Enclosure.
- IP65 Rating.
- Earth and neutral terminals included.



Part No.	Description	H x W x D mm
ECW4	4 module	210 x 125 x 83
ECW5	5 module	210 x 145 x 100
ECW6	6 module	210 x 160 x 100
ECW8	8 module	210 x 215 x 100
ECW12	12 module	215 x 270 x 100
ECW18	18 module	230 × 380 × 100
ECW24	24 module	340 × 285 × 100

# Cartridge Fuse-Links



#### Dimensionally Comparative Types of Low Voltage B.S. HRC Cartridge Fuse-Links

		•						
Lawson	Gec-Ee	Hawker/Brush	Dorman	Mem	Fluvent	Reyrolle Ind	Emp	Old
Part No.	Part No.	Bussmann	Bussmann	Part No.	Part No.	Accs	Part No.	Part No.
		Part No.	Part No.			Part No.		
PL		PTC	DSF				-	-
LA	D5	C55	DSDF5	LC.		LA	-	Y-A
				LC				
LC	D15	C1515/C1520	DSD15		-	LC	-	Y-B
LD	D30	C3030	DSD30	LC	-	LD	-	Y-C
LK	D4545	C4545	DSD45	LCS	-	LK	-	Y-K
MD	-	-	-	-	-	MD	-	-
ME	RH	KR71	RHD	R	CSK	LE	LR	Y-D
		KR85	RHD			GPE-20E	ER	
MF	RHL	LR71	RHLD	RL	CSG	-	-	Y-L
		LR85	RHLC					
SS	SS	DO4	SSD	SS	-	RSS	MS	-
LST	LST	D19L	STD	LS		RLST	MSG	
NIT	NIT	F21	NITD	SA2	FOBX	RIT	MNG	Y-PAX Y-QAX
NC	NC	F0/	NCD	CNIO	F00/	DC	MANI	
NS	NS	F06	NSD	SN2	F986	RS	MN	Y-PF
								Y-QF
GTIA	TIA	HO7	AAO	SB2	FOMX	RIA	MANN	Y-RA
TIA				SB3				
MES	ES	ESD	ESD/ESC	SP	-	-	-	-
TIS	TIS	KO7	BAO	SB4	FOSX	RIS	MARW	Y-SA
	OS		OSD	SO				
ТВ	ТВ	KO8	AC	SE3	F754/M	RB	MARC	Y-SB
			ВС	SE4	F754/S			
TBC	TBC	КО9	AD	SF3	F755/M	RBC	MARL	Y-SBL
			BD	SF4	F755/S			
TCP	ТСР	L14	CEO	SD5	FO1X	RCP	ENAA	Y-TA
ICF	ICF	L14	CEO	303	F763/MX	RCF	ENAA	ITIA
					F763/NX			
TC	7.0	100	CD	CEE		D.C.	F 4 4	VTD
TC	TC	LO9	CD	SF5	FB1	RC	EAA	Y-TB
TFP	TFP	M14	DEO	SD6	F763/2X	RFP	ENA	Y-VAD
TF	TF	MO9	DD	SF6	FB2	RF	EA	Y-VB
84TF	84TF	M13	-	SW6	-	-	EAS	Y-VAS
TKF	TKF	NO9	ED	SF7	FB3	RKF	EB	Y-WB
84TK	84TK	N15	-	SW7	-	-	EJBS	Y-WAS
TMF	TMF	PO9	ED	SF8	FB4	RMF	EBC	Y-XBD
				SG7				Y-WBL
TKM	TKM	N11	EFS		F772/3	RKM	EBL	
TM	TM	P11	EF	SH8	F773/4	RM	EBCL	Y-XB
TMT	TMT	P12	-	•	F781/4	-	EBCX	Y-XBL
85TM	85TM	P20	ES	SX8	-	-	EBCH	Y-XA
TTM	TTM	R11	FF	SH9	FB6	RTM	EC	Y-YB
TT	TT	R12	FG	SY9	F781/6	-	ECW	Y-YBL
								Y-ZB
86TT	86TT	R20	FS	SX9			ECH	Y-YA
3311	3311	S20			_			
TLM	TLM	S11	GF	SH10	FB6	RLM	EDN	Y-ZBD
I LIVI	I LIVI	311	GF.	31110	F851/8	KLIVI	EDIA	1-200
T!!!	T111	CH						
TLU	TLU	GH	-	-	-	-	-	
TLT	TLT	S12	GG	SY10	F781/8	-	ED	Y-ZB
JH	JH	MJ26	JHD	-	-	-	-	-
JHU	96TY	MJ29	JHDS	JW6	DL1-2	-	1/EJA	-
				JWS6	DL1-3		1S/EJA	
JP	JP	MJ27	JPD	-	-	-	-	-
JPU	95TY	MJ27	JPDS	JX6	DL2-2		2/EJA	
5. 5	95TJ	MJ30	JOPCS	JX7	DL2-3		2/EJB	
	171TN	PJ30	J1PCS	JX8	DL2-4		2S/EJA	
			J2PCS	JXS6	DL2-6		2S/EJB	
				JXS7				
				JXS8				
JS	JS	MJ28	JSD					
-		PJ28						
		SJ28						
JSU	385TJ	MJ31	JSDS	JY7	DL3-2	_	3/EJB	
330	386TN	PJ31	JOSCS	JY8	DL3-2 DL3-3	•	3/EJBC	·
	387TW	SJ31	JUSCS	JY10	DL3-3 DL3-4		3/EJC	
	30/144	3331	J2SCS	JYS7	DL3-4 DL3-6		3S/EJB	
			J3SCS	JYS8	DL3-8		3S/EJBC	
			30303	JYS10	525-0		3S/EJC	
JF	ELII A	MISE	_	-			-	
JF	FHLA	MJ25	•	•	•		•	•

## Contactors & Overloads



#### Overload Relays





#### TeSys Model D

• Class 10A differential Bi-metallic thermal overload relay.

Part No.	For Use with Contactor LC1	Settings Range Amps
LRD05	D09 D38	0.63 1.0
LRD06	D09 D38	1.0 1.7
LRD07	D09 D38	1.6 2.5
LRD08	D09 D38	2.5 4.0
LRD10	D09 D38	4.0 6.3
LRD12	D09 D38	5.5 8.0
LRD14	D09 D38	7.0 10.0
LRD16	D12 D38	9.0 13.0
LRD21	D18 D38	12.0 18.0
LRD22	D25 D38	16.0 24.0
LRD32	D12 D38	23.0 32.0
LRD35	D32 + D38	30.0 38.0
LRD340	D40A D65A	30.0 40.0
LRD350	D40A D65A	37.0 50.0
LRD365	D50A D65A	48.0 65.0
LRD3322	D80 + D95	17.0 25.0
LRD3353	D80 + D95	23.0 32.0
LRD3355	D80 + D95	30.0 40.0
LRD3357	D80 + D95	37.0 50.0
LRD3359	D80 + D95	48.0 65.0
LRD3361	D80 + D95	55.0 70.0
LRD3363	D80 + D95	63.0 80.0
LRD3365	D80 + D95	80.0 104.0

#### TeSys Model K

• Class 10A differential Bi-metallic thermal overload relay.

Part No.	Settings Range Amps
LR2K0303	0.23 0.36
LR2K0304	0.36 0.54
LR2K03058	0.54 0.8
LR2K0306	0.8 1.2
LR2K0307	1.2 1.8
LR2K0308	1.8 2.6
LR2K0310	2.6 65.0
LR2K0312	3.7 70.0
LR2K0314	5.5 80.0
LR2K0316	8.0 104.0

#### LRD Accessories

• Seperate Mounting Base for overload relays.

Part No.	Contacts
LAD7B106	LRD01 LRD35
LAD73064	LRD33**

#### Contactors





#### TeSys Model K Contactors

3 Pole 6-12A/AC3 (Control coils included) See table below for AC coil or DC coil suffix.

Part No.	3Ph/400V	AC-3	Auxiliary		
	(kW)	(A)	NO	NC	
LC1K0601**	2.2	6	-	1	
LC1K0610**	2.2	6	1	-	
LC1K0901**	4	9	-	1	
LC1K0910**	4	9	1	-	
LC1K1201**	5.5	12	-	1	
LC1K1210**	5.5	12	1	-	

#### TeSys Model D Contactors

3 Pole 9-150A/AC3 (Control coils included) See table below for AC coil or DC coil suffix.

Part No.	3Ph/400V	AC-3	Auxi	liary
	(kW)	(A)	NO	NC
LC1D09**	4	9	1	1
LC1D12**	5.5	12	1	1
LC1D18**	7.5	18	1	1
LC1D25**	11	25	1	1
LC1D32**	15	32	1	1
LC1D38**	18.5	38	1	1
LC1D40A	18.5	40	1	1
LC1D50A	22	50	1	1
LC1D65A	30	65	1	1
LC1D80**	37	80	1	1
LC1D95**	45	95	1	1
LC1D115**	55	115	1	1
LC1D150**	75	150	1	1

#### K-Range Auxillary Blocks



Part No.	Contacts		
LA1KN11	1 NO + 1 NC		
LA1KN20	2 NO		
LA1KN22	2 NO + 2 NC		

### D-Range Auxillary Blocks



Part No.	Contacts
LADN01	1 NC
LADN10	1 NO
LADN22	2 NO + 2 NC
LADN40	4 NO
LADN04	4 NC

Coil Voltages - Add the suffix below to the contactor reference to specify control voltage required.

Coil Ref (Last 2 Digits)	12	24	42	48	110	230	380	400
AC Supply	J7	В7	C7	E7	F7	P7	Q7	V7
DC Supply	JD	BD	FD					

### Industrial Control



#### TeSys GV2 Motor Circuit Breakers

#### GV2ME Thermal Magnetic Circuit Breakers

#### **GV2P Thermal Magnetic** Circuit Breakers

Part No.	400/415V (kW)	Current Settings
GV2ME01		0.1 - 0.16
GV2ME02	0.06	0.16 - 0.25
GV2ME03	0.09	0.25 - 0.4
GV2ME04	0.12	0.4 - 0.63
GV2ME05	0.25	0.63 - 1.0
GV2ME06	0.55	1.0 - 1.6
GV2ME07	0.75	1.6 - 2.5
GV2ME08	1.1	2.5 - 4.0
GV2ME10	2.2	4.0 - 6.3
GV2ME14	3.0	6.0 - 10.0
GV2ME14	4.0	6.0 - 10.0
GV2ME16	5.5	9.0 - 14.0
GV2ME20	7.5	13.0 - 18.0
GV2ME21	9.0	17.0 - 23.0
GV2ME22	11.0	20.0 - 25.0
GV2ME32	15.0	24.0 - 32.0

Part No.	400/415V (kW)	Current Settings
GV2P01		0.1 - 0.16
GV2P02	0.06	0.16 - 0.25
GV2P03	0.09	0.25 - 0.4
GV2P04	0.12	0.4 - 0.63
GV2P05	0.25	0.63 - 1.0
GV2P06	0.55	1.0 - 1.6
GV2P07	0.75	1.6 - 2.5
GV2P08	1.1	2.5 - 4.0
GV2P10	2.2	4.0 - 6.3
GV2P14	3.0	6.0 - 10.0
GV2P20	7.5	13.0 - 18.0
GV2P21	9.0	17.0 - 23.0
GV2P22	11.0	20.0 - 25.0
GV2P32	15.0	24.0 - 32.0
GV3P40	18.5	30.0 - 40.0
GV3P50	22.0	37.0 - 50.0
GV3P65	30.0	48.0 - 65.0



GV2 Auxilliary Blocks

Part No.	Types of Contacts	Position	Maximum No. Possible
GVAE1	1 NO or 1 NC (rev)	Front	1
GVAE11	1 NO & 1 NC	Front	1
GVAN11	1 NO & 1 NC	Side (LH)	2
GVAN20	1 NO & 1 NC	Side (LH)	2

#### TeSys Model D DOL Starters

• IP65 DOL Polycarbonate Non-Reversing Starters.



Part No.	3Ph/400V AC-3 Standard Vol				tages
	(kW)	(A)	110V	230V	400V
LE1D09**	4	9	F7	P7	V7
LE1D12**	5.5	12	F7	P7	V7
LE1D18**	7.5	18	F7	P7	V7
LE1D25**	11	25	F7	P7	V7
LE1D35**	15	35	F7	P7	V7

Thermal Overload LRD\*\* must be ordered separately.



#### IP65 Emergency Stop Stations

• Grey base with yellow lid.

Part No.	Description	Contact
XALK178	1 Red Mushroom Head Pushbutton 40mm dia Latching Twist to Release	1 NC
XALK188	1 Red Mushroom Head Pushbutton 40mm dia Latching Turn Key to Release	1 NC

#### Pilot Devices - Harmony Style 4 (Metal)





#### Complete Pushbuttons & Switches with Chromium Plated Metal Bezel

Part No.	Description	NO	NC
XB4BA21	(ZB4BZ101 + ZB4BA2) Black Pushbutton Head	1	-
XB4BA31	(ZB4BZ101 + ZB4BA3) Green Pushbutton Head	1	-
XB4BA42	(ZB4BZ102 + ZB4BA4) Red Pushbutton Head	-	1
XB4BA51	(ZB4BZ101 + ZB4BA5) Orange Pushbutton Head	1	-
XB4BA61	(ZB4BZ101 + ZB4BA6) Blue Pushbutton Head	1	-
XB4BD21	(ZB4BZ101 + ZB4BD2) 2 Position Stay Put Selector Switch	1	-
XB4BD25	(ZB4BZ105 + ZB4BD2) 2 Position Stay Put Selector Switch	1	1
XB4BD33	(ZB4BZ103 + ZB4BD3) 3 Position Stay Put Selector Switch	2	-
XB4BG21	(ZB4BZ101 + ZB4BG4) 2 Position Stay Put Key Switch	1	-
XB4BP31	(ZB4BZ101 + ZB4BP3) Green Pushbutton with Silicone Boot	1	-
XB4BP42	(ZB4BZ102 + ZB4BP4) Red Pushbutton with Silicone Boot	-	1
XB4BS9442	(ZB4BZ102 + ZB4BS944) Key Release 40mm E Stop	-	1
XB4BS8442	(ZB4BZ102 + ZB4BS844) Twist Release 40mm E Stop	-	1





IVICTAL	DCZC1
Part No.	Description
XB4BVM1	(ZB4BVM1 + ZB4BV013) White 230V AC LED Pilot Light
XB4BVM3	(ZB4BVM3 + ZB4BV033) Green 230V AC LED Pilot Light
XB4BVM4	(ZB4BVM4 + ZB4BV043) Red 230V AC LED Pilot Light
XB4BVM5	(ZB4BVM5 + ZB4BV053) Orange 230V AC LED Pilot Light
XB4BVM6	(ZB4BVM6 + ZB4BV063) Blue 230V AC LED Pilot Light
XB4BVB1	(ZB4BVB1 + ZB4BV013) White 24V AC/DC LED Pilot Light
XB4BVB3	(ZB4BVB3 + ZB4BV033) Green 24V AC/DC LED Pilot Light
XB4BVB4	(ZB4BVB4 + ZB4BV043) Red 24V AC/DC LED Pilot Light
XB4BVB5	(ZB4BVB5 + ZB4BV053) Orange 24V AC/DC LED Pilot Light
XB4BV61	(ZB4BV6 + ZB4BV01) White Direct Supply AC BA9 Pilot Light
XB4BV63	(ZB4BV6 + ZB4BV03) Green Direct Supply AC BA9 Pilot Light
XB4BV64	(ZB4BV6 + ZB4BV04) Red Direct Supply AC BA9 Pilot Light
XB4BV65	(ZB4BV6 + ZB4BV05) Orange Direct Supply AC BA9 Pilot Light



#### Plugs & Sockets



















Rated Current (A)	Rated Voltage (V)	Pin Config	IP44 App Inlet Part No.	IP44 In-line Plugs Part No.	IP44 In-line Sockets Part No.	IP44 Surface Sockets Part No.	IP44 Panel Sockets Part No.	IP67 In-line Plugs Part No.	IP67 In-line Sockets Part No.	IP67 Surface Sockets Part No.	IP67 Panel Sockets Part No.
16A	110	2P + E	-	IP163F	IS163F	ISS163F	IPS163F	IPW163F	ISW163F	ISSW163F	IPSW163F
16A	230	2P + E	IAP163P	IP163P	IS163P	ISS163P	IPS163P	IPW163P	ISW163P	ISSW163P	IPSW163P
16A	415	3P + E	-	IP164N	IS164N	ISS164N	-	IPW164N	ISW164N	ISSW164N	IPSW164N
16A	415	3P + N + E	IAP165N (400V)	IP165N	IS165N	ISS165N	-	IPW165N	ISW165N	ISSW165N	IPSW165N
32A	110	2P + E	-	IP323F	IS323F	ISS323F	-	IPW323F	ISW323F	ISSW323F	IPSW323F
32A	230	2P + E	IAP323P	IP323P	IS323P	ISS323P	-	IPW323P	ISW323P	ISSW323P	IPSW323P
32A	415	3P + E	-	IP324N	IS324N	ISS324N	-	IPW324N	ISW324N	ISSW324N	IPSW324N
32A	415	3P + N + E	IAP325N (400V)	IP325N	IS325N	ISS325N	-	IPW325N	ISW325N	ISSW325N	IPSW325N
63A	230	2P + E	-	-	-		-	IPW633P	ISW633P	ISSW633P	IPSW633P
63A	415	3P + E	-	-	-	-	-	IPW634N	ISW634N	ISSW634N	IPSW634N
63A	415	3P + N + E		-	-		-	IPW635N	ISW635N	ISSW635N	IPSW635N
125A	230	2P + E	-	-	-	-	-	IPW1253P	ISW1253P	ISSW1253P	IPSW1253
125A	415	3P + N + E	-		-			IPW1255N	ISW1255N	ISSW1255N	IPSW1255













Rated Current (A)	Rated Voltage (V)	Pin Config	Earth Pin Position	IP44 Switched Interlocked Sockets Part No.	IP65 RCCB Protected Switched Interlocked Sockets Part No.	IP67 Switched Interlocked Sockets (With Key) Part No.	IP67 Weatherproof Switched Interlocked Sockets Part No.
16A	230	2P + E	6h	SIS163PK	SISRW163P	SISW163PF	ISW163P
16A	415	3P + E	6h		-	SISW164VF (400V)	-
16A	415	3P + N + E	6h	SIS165VK	SISRW165V (400V)	SISW165VF (400V)	ISW165N
16A	230	2P + E	6h		SISRW323P	SISW323PF	ISW323P
32A	415	3P + E	6h		-	SISW324VF (400V)	-
32A	415	3P + N + E	6h	SIS325VK	SISRW325V (400V)	SISW325VF (400V)	ISW325N

#### Configurable Switched Interlocked Sockets

Europa now offer flexible solutions on a range of enclosures with switched interlocked sockets & RCD's.

#### **Empty Industrial** Socket Enclosure

- IP65
- 4 Cable inlets: M25 / M32 top, bottom and side entry
- Compact size with spirit level



Part No.	Description
74.175	Single Socket Back Box w/ Din Rail & Window
74.176	Double Socket Back Box w/ Din Rail & Window
SISKEY	Spare Keys

#### **Empty Industrial** Socket Enclosure

- IP67
- Compact Size
- Manufactured from selfextinguishing & shock resistant thermoplastic (IK08)



Part No.	Voltage	Ampage	No. of Poles
73.240	230V	16A	2P+E
73.260	230V	32A	2P+E
73.245	400V	16A	3P+N+E
73.265	400V	32A	3P+N+E

#### **Step One:** Choose your enclosure: single or double **Step Two:** Choose your interlocked sockets

Step Three: Choose your RCD device

#### RCCB2+ 4 Pole 10kA

Type AC





Part No.	Description
EUR125.30/2	2 Pole 25A 30mA Trip
EUR140.30/2	2 Pole 40A 30mA Trip
EUR125.30/4	4 Pole 25A 30mA Trip
EUR140.30/4	4 Pole 40A 30mA Trip

RCBO C - Curve 2 Pole 6kA

• Type A



Description
16A 30mA Trip 2 Pole
40A 30mA Trip 2 Pole





#### Plugs

Screw Terminal	<b>Quick Wiring</b>	Amps	Volts	Poles
Part No.	Part No.			
IP44				
GW60001H	GW60001FH	16	110	2P+E
GW60012H	GW60012FH	32	110	2P+E
GW60004H	GW60004FH	16	230	2P+E
GW60015H	GW60015FH	32	230	2P+E
GW60008H	GW60008FH	16	400	3P+E
GW60009H	GW60009FH	16	400	3P+N+E
GW60019H	GW60019FH	32	400	3P+E
GW60020H	GW60020FH	32	400	3P+N+E
IP66/67/68/69	•			
GW60023H	GW60023FH	16	110	2P+E
GW60034H	GW60034FH	32	110	2P+E
GW60024H	GW60024FH	16	230	2P+E
GW60037H	GW60037FH	32	230	2P+E
GW61048H		63	230	2P+E
GW60030H	GW60030FH	16	400	3P+E
GW60031H	GW60031FH	16	400	3P+N+E
GW60041H	GW60041FH	32	400	3P+E
GW60042H	GW60042FH	32	400	3P+N+E
GW61052H	-	63	400	3P+E
GW61053H	-	63	400	3P+N+E
GW60060H	-	125	400	3P+E
GW60061H	-	125	400	3P+N+E





#### 90° Angled Surface Mounting Sockets - IP44

IP44 Part No.	IP67 Part No.	Amps	Volts	Poles
GW62474	GW62496	16	110	2P+E
GW62485	GW62508	32	110	2P+E
GW62477	GW62499	16	230	2P+E
GW62488	GW62511	32	230	2P+E
GW62481	GW62504	16	400	3P+E
GW62482	GW62505	16	400	3P+N+E
GW62492	GW62515	32	400	3P+E
GW62493	GW62516	32	400	3P+N+E



Pre-Wired Combination Units





#### Now available:

Quick Q-DIN - Custom, assembled distribution boards on fast delivery!

Part No.	Sockets	Volts	Amps	Poles	Protection
Unswitched R	CD Protec	ted Sock	ets - IP65		
UK01436	1	230	16	2P+E	25A RCD 2P 30mA
UK01437	1	400	16	3P+E	25A RCD 4P 30mA
UK01438	1	400	16	3P+N+E	25A RCD 4P 30mA
UK01439	1	230	32	2P+E	40A RCD 2P 30mA
UK01440	1	400	32	3P+E	40A RCD 4P 30mA
UK01441	1	400	32	3P+N+E	40A RCD 4P 30mA
Switched Inte	rlocked RC	D or RC	BO Protec	ted Sockets	- IP66
UK01442	1	110	16	2P+E	16A RCBO 2P 30mA
UK01443	1	230	16	2P+E	25A RCD 2P 30mA
UK01444	1	400	16	3P+E	25A RCD 4P 30mA
UK01445	1	400	16	3P+N+E	25A RCD 4P 30mA
UK01446	1	110	32	2P+E	32A RCBO 2P 30mA
UK01447	1	230	32	2P+E	40A RCD 2P 30mA
UK01448	1	400	32	3P+E	40A RCD 4P 30mA
UK01449	1	400	32	3P+N+F	40A RCD 4P 30mA

Connectors

Part No.

Screw Terminal Quick Wiring

Part No.

IP44				
GW62001H	GW62001FH	16	110	2P+E
GW62012H	GW62012FH	32	110	2P+E
GW62004H	GW62004FH	16	230	2P+E
GW62015H	GW62015FH	32	230	2P+E
GW62008H	GW62008FH	16	400	3P+E
GW62009H	GW62009FH	16	400	3P+N+E
GW62019H	GW62019FH	32	400	3P+E
GW62020H	GW62020FH	32	400	3P+N+E
IP66/67/68/69	9			
GW62023H	GW62023FH	16	110	2P+E
GW62034H	GW62034FH	32	110	2P+E
GW62026H	GW62026FH	16	230	2P+E
GW62037H	GW62037FH	32	230	2P+E
GW63048H	-	63	230	2P+E
GW62030H	GW62030FH	16	400	3P+E
GW62031H	GW62031FH	16	400	3P+N+E
GW62041H	GW62041FH	32	400	3P+E
GW62042H	GW62042FH	32	400	3P+N+E
GW63052H	-	63	400	3P+E
GW63053H	-	63	400	3P+N+E
GW62060H	-	125	400	3P+E
GW62061H		125	400	3P+N+F



#### IB Range Switch Interlocked Sockets

System of industrial socket-outlets with interlock switch, for energy distribution in commercial and industrial places.

Part No.	Amps	Volts	Poles
Horizontal In Switched Soc			
GW66001	16	110	2P+E
GW66012	32	110	2P+E
GW66004	16	230	3P+E
GW66015	32	230	3P+N+E
GW66008	16	400	2P+E
GW66009	16	400	2P+E
GW66019	32	400	3P+E
GW66020	32	400	3P+N+E
Horizontal In Switched Soc			
GW66204N	16	230	2P+E
GW66215N	32	230	2P+E
GW66208N	16	400	3P+E
GW66209N	16	400	3P+N+E
GW66219N	32	400	3P+E
GW66220N	32	400	3P+N+F





### 10° Angled Panel Mounting Sockets - IP44

_				_
Screw Terminal Part No.	Quick Wiring Part No.	Amps	Volts	Poles
GW62201H	GW62201FH	16	110	2P+E
GW62213H	GW62213FH	32	110	2P+E
GW62205H	GW62205FH	16	230	2P+E
GW62216H	GW62216FH	32	230	2P+E
GW62209H	GW62209FH	16	400	3P+E
GW62210H	GW62210FH	16	400	3P+N+E
GW62220H	GW62220FH	32	400	3P+E
GW62221H	GW62221FH	32	400	3P+N+E







#### IP44 Multimax Plugs

Part No. 2P+E	Part No. 3P+E	Part No. 3P+N+E	Amps	Volts
PM16/1000FPB	700134	700144	16	110
PM16/1100FPB	700139	700149	16	230
700129	PM16/1500FPB	PM16/1800FPB	16	415
PM32/1000FPB	700234	700244	32	110
PM32/1100FPB	700239	700249	32	230
700229	PM32/1500FPB	PM32/1800FPB	32	415

#### C IP67 Multimax Plugs

Part No. 2P+E	Part No. 3P+E	Part No. 3P+N+E	Amps	Volts
710124	-	-	16	110
710126	-		16	230
	710136	710146	16	415
710224	-		32	110
710226	-		32	230
	710236	710246	32	415
710326	-		63	230
-	710336	710346	63	415
PM125/601*	-		125	230*
-	249538	249538	125	415

<sup>\*</sup> External Cable Clamp Entry

#### IP44 topTER Surface Mounted Sockets

Part No. 2P+E	Part No. 3P+E	Part No. 3P+N+E	Amps	Volts
508124	-	-	16	110
508126	-	-	16	230
-	508136	508136	16	415
508224	-	-	32	110
508226	-	-	32	230
-	508236	508236	32	415

#### Custom Build

- We can design & manufacture custom power distribution systems.
- Designs tailored to meet clients technical specifications.
- Over 60 years experience.
- Compliant to relevant standards.
- Selection of construction materials & finishes available.
- Suitable for portable/temporary or fixed installations.



#### IP44 Multimax Connectors

Part No. 2P+E	Part No. 3P+E	Part No. 3P+N+E	Amps	Volts
PM16/2000FPB	720134	720144	16	110
PM16/2100FPB	720139	720149	16	230
720129	PM16/2500FPB	PM16/2800FPB	16	415
PM32/2000FPB	720234	720244	32	110
PM32/2100FPB	720239	720249	32	230
720229	PM32/2500FPB	PM32/2800FPB	32	415

#### IP67 Multimax Connectors

Part No. 2P+E	Part No. 3P+E	Part No. 3P+N+E	Amps	Volts
730124	-	-	16	110
730126		-	16	230
-	730136	730146	16	415
730224		-	32	110
730226		-	32	230
-	730236	730246	32	415
730326		-	63	230
-	730336	730346	63	415
PM125/801*		-	125	230*
-	349538	359538	125	415

<sup>\*</sup> External Cable Clamp Entry

#### IP67 topTER Surface Mounted Sockets

Part No. 2P+E	Part No. 3P+E	Part No. 3P+N+E	Amps	Volts
509124	-	-	16	110
509126	-	-	16	230
-	509136	509146	16	415
509224	-	-	32	110
509226	-	-	32	230
-	509236	509246	32	415
509326	-	-	63	230
-	509336	509346	63	415

#### IP44 topTER Switched Interlocked Sockets

Part No. 2P+E	Part No. 3P+E	Part No. 3P+N+E	Amps	Volts
PM16/3300NFPB	-	-	16	110
PM16/3301NFPB	-	-	16	230
	PM16/3305NFPB	PM16/3308NFPB	16	415
PM32/3300NFPB	-	-	32	110
PM32/3301NFPB	-	-	32	230
-	PM32/3305NFPB	PM32/3308NFPB	32	415

### **MENNEKES** MY POWER CONNECTION

#### Sockets - IP44

110V	230V Part No.	400V Part No.	Amps	Poles
Part No.				
	ed Socket, Sci			•
1719	1720	1721	16	3
-	1723	1724	16	4
-	1730	3331	16	5
Wall Mount	ed Socket			
100	101	102	16	3
103	104	105	16	4
109	110	111	16	5
1420	1421	1422	32	3
1423	1424	1425	32	4
1555	1556	1557	32	5
Panel Moun	ted Socket (St	raight)	_	
1365	1366	1367	16	3
1388	1389	1390	16	4
1384	1386	1385	16	5
1394	1395	1396	32	3
1397	1398	1399	32	4
3449	3454	3451	32	5
Wall Mount	ed Socket			
7010A	7002A		16	3
5457A	5099A	5100A	16	4
5459A	5102A	5103A	16	5
5743A	5696A		32	3
5460A	5104A	5105A	32	4
5462A	5107A	5108A	32	5
Pluas -	IP44			









#### Plugs - IP44

110V Part No.	230V Part No.	400V Part No.	Amps	Poles			
-	Plug AM-TOP® Single part body, screw terminals.						
247	248	249	16	3			
250	251	252	16	4			
256	257	3	16	5			
259	260	261	32	3			
262	263	264	32	4			
268	269	4	32	5			
-	Plug PowerTOP® Xtra With rubberised grip area, for the toughest conditions.						
13101	13102		63	3			
-	13105	13106	63	4			
-	13111	13112	63	5			



### Plugs - IP67

110V Part No.	230V Part No.	400V Part No.	Amps	Poles		
Plug AM-TOP® Single part body, screw terminals.						
277	278	279	16	3		
280	281	282	16	4		
286	287	288	16	5		
289	290	291	32	3		
292	293	294	32	4		
298	299	300	32	5		
Plug Power! With rubberis	<b>FOP® Xtra</b> sed grip area, t	for the toughe	st condit	ions.		
13201	13202	13203	63	3		
13204	13205	13206	63	4		
13210	13211	13212	63	5		
13215	13216	-	125	3		
13217	13218	13219	125	4		
13223	13224	13225	125	5		





#### Sockets - IP67

110V	230V	400V	Amps	Poles
Part No.	Part No.	Part No.		
Wall Mount	ed Socket, Scr	ewless Conn	ection Te	chnique
9104	9105	9106	16	3
9120	9121	9122	16	4
9140	9141	9142	16	5
9150	9151	9152	32	3
9170	9171	9172	32	4
9180	9181	9182	32	5
Wall Mount	ed Socket		_	
9300	9301	9302	16	3
9320	9321	9322	16	4
9340	9341	9342	16	5
9350	9351	9352	32	3
9370	9371	9372	32	4
9380	9381	9382	32	5
Panel Moun	ted Socket (St	raight)		
217	218	219	16	3
220	221	222	16	4
226	227	228	16	5
229	230	231	32	3
232	233	234	32	4
238	239	240	32	5
Wall Mount	ed Socket		_	
7011A	7012A		16	3
-	5599A	5600A	16	4
-	5602A	5603A	16	5
5924A	5793A		32	3
-	5604A	5605A	32	4
-	5607A	5608A	32	5









#### Connectors - IP44

110V Part No.	230V Part No.	400V Part No.	Amps	Poles		
Connector AM-TOP® Single part body, screw terminals.						
509	510	511	16	3		
512	513	514	16	4		
518	519	5	16	5		
521	522	523	32	3		
524	525	526	32	4		
530	531	6	32	5		
Connector PowerTOP® Xtra With rubberised grip area, for the toughest conditions.						
14101	14102	-	63	3		
-	14105	14106	63	4		
2.0	14111	14112	63	5		



### Connectors - IP67

110V Part No.	230V Part No.	400V Part No.	Amps	Poles
Connector A				
539	540	541	16	3
542	543	544	16	4
548	549	550	16	5
551	552	553	32	3
554	555	556	32	4
560	561	562	32	5
	PowerTOP® Xt sed grip area,		st condit	ions.
14201	14202	14203	63	3
14204	14205	14206	63	4
14210	14210 14211		63	5
14215	14216	-	125	3
14217	14218	14219	125	4
44222		4422E	125	-





### Sockets & Combination Units



#### Wall Mounted Inlet - IP44

110V Part No.	230V Part No.	400V Part No.	Amps	Poles
Wall Mount	ed Inlet			
331	332	333	16	3
334	335	336	16	4
340	341	342	16	5
343	344	345	32	3
346	347	348	32	4
352	353	354	32	5



#### Panel Mounted Inlet - IP44

110V Part No.	230V Part No.	400V Part No.	Amps	Poles						
Panel Moun	Panel Mounted Inlet									
810	812		16	3						
-	837	813	16	4						
-	-	815	16	5						
816	817	-	32	3						
-	838	819	32	4						
_	-	821	32	5						



#### Wall Mounted Sockets

110V Part No.	230V Part No.	400V Part No.	Amps	Poles								
A Wall Mounted Socket IP44 Protected by 1 RCD 30mA.												
7123	7125		16	3								
-		7126	16	4								
-	-	7312	16	5								
7124	7469	-	32	3								
-		7127	32	4								
-		7313	32	5								
	<b>Nounted Sock</b> ted by 1 RCD											
-	7148	-	16	3								
-	-	7149	16	4								
-	-	7150	16	5								
-	-	7127	32	4								
-	-	7313	32	5								
C Switch	<b>Nounted Sock</b> ed with mecha ted by 1 RCD	anical DUO-int	terlock,									
7393	7245	-	16	3								
-		7246	16	4								
-		7247	16	5								
7434	7470		32	3								
-		7248	32	4								
-	-	7249	32	5								



#### Combination Units

Part No.	Part No.	400V Part No.	Amps	Poles							
Switche	AMAXX® Combination Unit IP67 Switched with mechanical DUO interlocked, protected by 1 RCD 30mA. MCB on request.										
921380	922452	-	16	3							
-	-	922517	16	4							
-	-	922453	16	5							
922519	921442	-	32	3							
-	-	922518	32	4							
-	-	922218	32	5							
- B	(X® Combinati ted by 1 RCD (		n request	t.							
920700	920649		16	3							
-	-	920791	16	4							
-	-	920278	16	5							
-	921160		32	3							
-	-	923296	32	4							
-	-	921953	32	5							
AMAXX® Combination Unit IP67 Protected by 1 RCD 30mA. MCB on request.											
-	920666		63	3							
-		920668	63	4							
-		920670	63	5							





#### Plugs

OPTIMA Series





#### Connectors

OPTIMA Series





Current	Poles	Volt	h	IP44/IP54	IP66/IP67/IP69
	2P+E	100-130	4	213.1630	218.1630
16A	ZF+E	200-250	6	213.1633	218.1633
IOA	3P+E	380-415	6	213.1636	218.1636
	3P+N+E	346-415	6	213.1637	218.1637
	2P+E	100-130	4	213.3230	218.3230
32A	ZP+E	200-250	6	213.3233	218.3233
32A	3P+E	380-415	6	213.3236	218.3236
	3P+N+E	346-415	6	213.3237	218.3237
	2P+F	100-130	4	213.6330	218.6330
63A	ZP+E	200-250	6	213.6333	218.6333
03A	3P+E	380-415	6	213.6336	218.6336
	3P+N+E	346-415	6	213.6337	218.6337
	2P+F	100-130	4	-	218.12530
125A	Zr+E	200-250	6	-	218.12533
123A	3P+E	380-415	6	-	218.12536
	3P+N+E	346-415	6	-	218.12537

Current	Poles	Volt	h	IP44/IP54	IP66/IP67/IP69
	2P+E	100-130	4	313.1640	318.1640
16A	ZP+E	200-250	6	313.1643	318.1643
IOA	3P+E	380-415	6	313.1646	318.1646
	3P+N+E	346-415	6	313.1647	318.1647
	20.5	100-130	4	313.3240	318.3240
32A	2P+E	200-250	6	313.3243	318.3243
32A	3P+E	380-415	6	313.3246	318.3246
	3P+N+E	346-415	6	313.3247	318.3247
	2P+F	100-130	4	313.6340	318.6340
63A	ZP+E	200-250	6	313.6343	318.6343
03A	3P+E	380-415	6	313.6346	318.6346
	3P+N+E	346-415	6	313.6347	318.6347
	2P+E	100-130	4	-	318.12540
125A	∠r+E	200-250	6	-	318.12543
123A	3P+E	380-415	6	-	318.12546
	3P+N+E	346-415	6		318.12547

#### Appliance Inlets

OPTIMA Series





#### Surface Mounting Sockets

OPTIMA Series





Current	Poles	Volt	h	IP44/IP54	IP44/IP54
	2P+F	100-130	4	240.1690	243.1690
16A	ZP+E	200-250	6	240.1693	243.1693
IOA	3P+E	380-415	6	240.1696	243.1696
	3P+N+E	346-415	6	240.1697	243.1697
	2D . E	100-130	4	240.3290	243.3290
204	2P+E	200-250	6	240.3293	243.3293
32A	3P+E	380-415	6	240.3296	243.3296
	3P+N+E	346-415	6	240.3297	243.3297

Current	Poles	Volt	h	IP44/IP54	IP44/IP54
	20.5	100-130	4	513.1650	518.1650T
16A	2P+E	200-250	6	513.1653	518.1653T
IOA	3P+E	380-415	6	513.1656	518.1656T
	3P+N+E	346-415	6	513.1657	518.1657T
	2P+E	100-130	4	513.3250	518.3250T
224	∠r+E	200-250	6	513.3253	518.3253T
32A	3P+E	380-415	6	513.3256	518.3256T
	3P+N+E	346-415	6	513.3257	518.3257T

**OPTIMA-TOP Series:** Open threaded cable entry/reversible base. Cable gland provided.

#### Weatherproof Switches and Sockets

PROTECTA Series





Current	Poles	Description	IP66	IP66	IP66	IP66	IP66
10AX	SP	1G Two Way Switch With Neon	137.5211				
10AX	SP	2G Two Way Switch With Neon		137.5221			
13A		Spur Unit With Fuse And DP Switch			137.5410		
13A	2P+E	Single Unswitched Socket				137.6001	
13A	2P+E	Single DP Switchsocket				137.6022	
13A	2P+E	Double DP Switchsocket					137.6042
13A	2P+E	Double DP Switchsocket + RCD					137.6043
SP= Single Pole		DP= Double Pole					



Mechanical Interlocked Sockets

OMNIA Series









ADVANCE2 Series



							RCD Pro	tection (*)
Current Poles	Volt	h	IP44	IP66/IP67	IP44	IP66/IP67	IP44	IP66/IP67
2P+E	100-130	4	500.1670	505.1670	560.1670	561.1670	567.1670-R	568.1670-RW
	200-250	6	500.1683	505.1683	560.1683	561.1683	567.1683-R	568.1683-RW
<b>16A</b> 3P+E	380-415	6	500.1686	505.1686	560.1686	561.1686	567.1686-R	568.1686-RW
3P+N+E	346-415	6	500.1687	505.1687	560.1687	561.1687	567.1687-R	568.1687-RW
2P+E	100-130	4	500.3270	505.3270	560.3270	561.3270	567.3270-R	568.3270-RW
	200-250	6	500.3283	505.3283	560.3283	561.3283	567.3283-R	568.3283-RW
<b>32A</b> 3P+E	380-415	6	500.3286	505.3286	560.3286	561.3286	567.3286-R	568.3286-RW
3P+N+E	346-415	6	500.3287	505.3287	560.3287	561.3287	567.3287-R	568.3287-RW
20.1	100-130	4	-	-	-	-	-	568.6370-RW
	200-250	6	-	505.6383	-	-		568.6383-RW
3P+E	380-415	6	-	505.6386	-	-	-	568.6386-RW
3P+N+E	346-415	6	-	505.6387	-	-		568.6387-RW
	200-250 380-415	6 6	-	505.6386				

(\*) Protected by 1 RCD 30mA

#### Distribution **Assemblies**











1 Socket

2 Sockets

				RCD Protection (*)								
Current	Poles	Volt	h	IP44	IP66	IP66	IP44	IP66				
	2P+E	110	4	632.1610-R	632.1610-RW		671.1620-R	671.1620-RW				
144	ZI TL	230	6	632.1613-R	632.1613-RW		671.1623-R	671.1623-RW				
16A	3P+E	400	6	632.1616-R	632.1616-RW		671.1626-R	671.1626-RW				
	3P+N+E	400	6	632.1631-R	632.1617-RW		671.1627-R	671.1627-RW				
	2P+E	110	4				671.3220-R	671.3220-RW				
204		230	6				671.3223-R	671.3223-RW				
32A	3P+E	400	6				671.3226-R	671.3226-RW				
	3P+N+E	400	6				671.3227-R	671.3227-RW				
	00.5	110	4			671.6310-RW						
	2P+E	230	6			671.6313-RW						
63A	3P+E	400	6			671.6316-RW						
	3P+N+E	400	6			671.6317-RW						
(*) Protecti	ed by 1 RCD	30mΔ										

(\*) Protected by 1 RCD 30mA

#### Switch Disconnectors

ISOLATORS Series



Current	Poles	IP65
20.4	3P	590.EM2013
20A	3P+N	590.EM2015
	3P	590.EM4013
40A	3P+N	590.EM4015
<b></b>	3P	590.EM6303
63A	3P+N	590.EM6305

#### Bespoke Combination Units

Custom built and bespoke electrical distribution units designed and manufactured by SCAME-UK.

With over 20 years experience in the design of purpose built distribution units, SCAME-UK is able to offer a complete solution, manufactured in thermoplastic, rubber, HDPE and steel fabrication, whose quality is now further granted by ISO 9001 certification.



### Site Lighting

#### LED Non-Corrosive **Fittings**



- Dual Voltage 110V-240V.
- Supplied with integrated LED Tray.
- Daylight (5500k).
- High quality polycarbonate base and diffuser.
- Includes mounting brackets and polycarbonate clips.
- 100lm/W.
- IP65
- **Emergency fittings** 3 hour run time.

Part No.	Wattage	Description	
TRLED8010	20W	2ft Standard	
TRLED8011	20W	2ft Emergency	
TRLED8020	30W	5ft Standard	
TRLED8021	30W	5ft Emergency	
TRLED8015	40W	4ft Standard	
TRLED8016	40W	4ft Emergency	
TRLED8240	40W	5ft Standard	
TRLED8241	40W	5ft Emergency	

#### LED Plasterer Lights



- Site yellow polycarbonate body.
- Opal diffuser for an even spread of light.
- Metal frame.
- Supplied with fitted 16A 110V plug.
- Integrated driver.
- 2 x 16A 110V sockets on frame.
- Supplied with 5m of cable.
- 6300K Colour Temp. IP65.

Part No.	Wattage	Lumens	Description
P1000	20W	2000lm	2ft A-Frame
P1010	20W	2000lm	2ft Plasterers Light
P1020	30W	2500lm	5ft Plasterers Light

#### King Cobra 110V Tasklight



- Super bright LED.
- Durable aluminium die-cast housing & tempered glass diffuser.
- Rotate and swivel function.
- Single or twin head functions.
- 100° beam angle
- 75lm/W.
- 20,000 hours rated

Part No.	Wattage	Description	Plug	Lumens
S3100	10W	Single + Tripod	16A	1500lm
S3110	2x20W	Twin + Tripod	16A	2x1500lm
S3120	2x20W	Twin Upgrade Kit	16A	2x1500lm

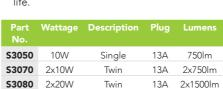
#### King Cobra Rechargeable **Tasklight**

- Super bright LED -Daylight (5500K).
- Durable aluminium die-cast housing & tempered glass diffuser.
- Rotate and swivel function.
- Single or twin head functions.
- Supplied with mains charger.
- 100° beam angle.
- 75lm/W.

	00 hours d life.			
Part No.	Wattage	Description	Work Time	Lumens
S3200	8W	Single + Tripod	3hr	600lm
S3210	2x8W	Twin + Tripod	3hr	2x600lm
S3220	2x8W	Twin Upgrade Kit	3hr	2x600lm

#### Cobra 110V Tasklight

- Super bright LED Daylight (5500K).
- Durable aluminium die-cast housing.
- Tempered glass diffuser.
- Rotate and swivel function.
- Single or twin head options.
- 100° beam angle
- 75lm/W.
- 20,000 hours rated life.



# Cobra Rechargeable

**Brackenheat** 

Super bright LED -Daylight (5500K).

Tasklight

- Durable aluminium die-cast housing & tempered glass diffuser.
- Rotate and swivel function.
- Single or twin head functions.
- Supplied with mains charger.
- 100° beam angle.
- 75lm/W.
- 20,000 hours rated life.



Part No.	Wattage	Description	Work Time	Lumens
S3150	8W	Single	3hr	600lm
S3170	2x8W	Twin	3hr	2x600lm
S3160	18W	Single	3hr	1200lm
S3180	2x18W	Twin	3hr	2x1200lm

#### Festoon Kits



- Complete 25m festoon kit includes 10 guards and lamps.
- Arctic grade 2.5mm cable.
- BC or ES lampholders.
- Lampholders spaced every 2m.
- 5m lead includes 16A plug.
- 110V

Part No.	Wattage	Lamp Base	Cable Length	Lamp Type
SEFLLEDBC	8W	ВС	25m	LED GLS
SEFLLEDES	8W	ES	25m	LED GLS
SEFLKITBC	60W	ВС	25m	GLS
SEFLKITES	60W	ES	25m	GLS

#### **Festoon** Cables



Lampholders

2-3m.

spacing between

- Festoon Cable in 100m length.
- Arctic grade 2.5mm
  - BC or ES lampholders. 110V

	Part No.	Wattage			No. of Lampholders
	SEFL13E	60W Max	ES	100m	33
	SEFL13B	60W Max	ВС	100m	33

## Lighting & Transformers

#### LED Task Lights



- Super Bright LED -Daylight.
- Die cast aluminium body with polycarbonate diffuser.
- Protective rubber trim.
- Foldaway ABS stand with carry handle.
- On/off switch on

Part No.	Wattage	Lumens	Finish
S2010	36W	2400lm	Yellow
S2030	20W	1400lm	Green

#### LED Brick Bulkheads



- Dual voltage 110V - 230V.
- Aluminium base.
- Polycarbonate diffuser.
- Red or opal diffuser
- Integrated LED Chip Tray.
- 20mm conduit entry point.
- Suitable for mounting on BESA box.

Part No.	Wattage	Finish
B2010	W8	Opal Diffuser
B2020	8W	Red Diffuser

#### Site Extension Leads



#### **Cable Reels**

- Heavy duty tubular steel frame with carry handle.
- Two 16A outlet sockets.
- 25m cable length.
- 1.5mm cable thickness.

#### **Extension Leads**

- Extension leads utilise arctic cable. Fitted with plug
- and coupler.
- 14m cable length.
- Available with 1.5mm & 2.5mm cable thickness.
- IP44.

Part No.	Description	Voltage	Cable Size	Plug Rating
SE1010	10m Cassette	100-130V	1.25mm	16A
SE1020	15m Handbag	100-130V	1.25mm	16A
SE1030	25m Open Reel	100-130V	1.25mm	16A
SE1040	50m Open Reel	100-130V	1.25mm	16A
SE2010	25m O/Reel / 2 USB	220-240V	1.25mm	13A
SE2020	25m O/Reel / 2 USB	100-130V	1.25mm	16A
SE3010	14m Yellow	100-130V	1.5mm	16A
SE3020	14m Blue	220-240V	1.5mm	13A
SE3030	14m Yellow	100-130V	2.5mm	16A
SE3040	14m Blue	220-240V	2.5mm	13A
SE3050	25m Yellow H Frame	100-130V	1.5mm	16A
SE3060	25m Blue H Frame	220-240V	1.5mm	13A
SE3070	25m Yellow H Frame	100-130V	2.5mm	16A
SE3080	25m Blue H Frame	220-240V	2.5mm	13A
SE3090	14m Yellow H Frame	100-130V	2.5mm	32A
SE3100	14m Blue H Frame	220-240V	2.5mm	32A
SE3110	25m Yellow H Frame	100-130V	2.5mm	32A
SE3120	25m Blue H Frame	220-240V	2.5mm	32A

#### Portable Site Transformers

**Brackenheat** 



- Robust GRP case with carry handle.
- Step down from 230V to 110V CTE supply.
- Resettable thermal cut out.
- Supplied complete with 2m cable and 13A plug.
- IP44.

Part No.	Continuous Rating	Weight	Socket Outlets
1000/2/b	0.6kVA	12.5kg	2x16A
1500/2/b	0.9kVA	13kg	2x16A
3300/2/b	2.2kVA	17kg	2x16A
5000/3/b	2.8kVA	29kg	2x16A, 1x32A

#### Site Supply Transformers



- Heavy duty steel enclosure.
- Three phase 415V and single phase 230V input options.
- Step down to 110V CTÉ supply.
- IP44.
- Hard wired input.

•	16A and 32A socket
	outlets.

- MCB protected inout and output.
- 25mm conduit entries on both sides.

Part No.	Continuous Rating	Weight	Socket Outlets
10000/1PH	10kVA	61kg	4x16A, 2x32A
10000/3PH	10kVA	78ka	4x16A, 2x32A

## Heating Controls



## Programa**ftat**+

#### Heating Controls

- Connect from anywhere Wi-Fi and 3/4G.
- Fully APP controlled.
- For use in commercial and domestic applications.
- 7 Day programmable timing.
- Easy set-up.
- Multi user availability.
- Manual override.







Part No.	Description
TRTWIFI	Wi-Fi Programmable Digital Room Thermostat

Part No.	Description
TRTD7N	Economy 7 Digital Timeswitch
	with Boost Control

TRTM7N Economy 7 Analogue Timeswitch with Boost Control



Part No.	Description
TRT030N	Electronic Room
	Thermostat



Part No. TRT030DN Digital Electronic Room Thermostat



TRT031N Electronic Frost Thermostat with Tamper Proof Cover



Part No. Tamper Proof Room TRT032N Thermostat



Part No.	Description
TRT033N	Digital Room
	Thermostat



Part No.	Description
TRT034N	7 Day Digital
	Programmer – 1
	Channel



Part No.	Description
TRT035N	7 Day Programmable
	Room Thermostat with
	Frost Protection



Part No.	Description
TRT036N	7 Day Digital Heating
	Programmer –
	2 Channel



Part No. Description TRT038N 7 Day Digital Heating Programmer – 3 Channel



Part No.	Description
rrt039N	7 Day Digital Heating Programmer –
	4 Channel



Part No.	Description
TRT037N	Wireless 7 Day
	Programmable
	Room Thermostat



Part No.	Description
TRT047N	Wireless Digital Room
	Thermostat
	with Night Set Back



Part No.	Description
TRT044	Cylinder/Pipe
	Thermostat



Wiring Centre Box

4	THE STATE OF THE S
	10
Part No.	Description
TRT05	Electronic Plua-in



Hour Time Control



TRT049N

### Sensors & Switches



#### Ceiling Flush-Mounted PIR Occupancy Switches



- · Ideal for false or plasterboard ceilings.
- Adjustable time lag settings & photocell.
- Switches up to: 2A (500W) of LED lamps & fittings 6A (1500W) of resistive or fluorescent load.
- Comes with 2m cable for easy installation.

Part No.	Description
CEFL PIR	PIR Switch with Presence Detection
CEFL PIR	PIR Switch -
SEALED	Splashproof Version
<b>CEFL PIR 10A</b>	PIR Switch - Up To 10 Amp Load

#### Ceiling Surface-Mounted PIR Occupancy Switch (Round)



- Ideal for solid ceilings.
- Can be mounted directly on solid ceilings or on a range of different mounting boxes.
- Adjustable time lag settings & photocell.
- Switches up to: 2A (500W) of LED lamps & fittings 6A (1500W) of resistive or fluorescent load.

Part No.	Description
CESR PIR	Ceiling Surface Mount PIR Switch

#### Ceiling Sockets for DANLERS Plug-in Controls



- CESO: Round socket suitable for mounting on a ceiling mounted BESA box.
- CESO SQ: Square socket suitable for mounting on ceiling pattress box.

Part No.	Description
CESO	Round Ceiling Socket
CESO SQ	Square Ceiling Socket

#### Ceiling Flush-Mounted PIR Absence Detection Switch



- · Ideal for false or plasterboard ceilings.
- Adjustable time lag settings & photocell.
- Switches up to: 2A (500W) of LED lamps & fittings 6A (1500W) of resistive or fluorescent load.
- Comes with 2m cable for easy installation.

Part No.	Description
CEFLA PIR	Ceiling Flush Mount PIR Switch
	- Absence Detection Requires  Momentary (Retractive)
	Wall Switch - Not Supplied

#### Ceiling Plug-in PIR Occupancy Switch



- Ideal for solid ceilings.
- Plugs into ceiling socket CESO SQ or CESO (see below).
- Adjustable time lag settings & photocell.
- Switches up to: 2A (500W) of LED lamps & fittings 6A (1500W) of resistive or fluorescent load.

Part No.	Description
CELO	Ceiling Plug-in PIR Switch

#### Wall Mounted PIR Occupancy Switches



- Adjustable time lag settings & photocell.
- Switches up to: 2A (500W) of LED lamps & fittings 6A (1500W) of resistive or fluorescent load.
- WACE PIR: 3-wire (neutral required) Ideal for wall or ceiling mounting.
- WAPIR: 2-wire (no neutral required) Ideal for wall mounting. Manual override off button.

Part No.	Description
WACE PIR	Wall or Ceiling Mount PIR Switch, 3-Wire
WAPIR	Wall Mount PIR Switch, 2-Wire

#### Ceiling Surface-Mounted PIR Occupancy Switches (Square)



- · Ideal for solid ceilings.
- Can be mounted on a square pattress box.
- Adjustable time lag settings & photocell.
- Switches up to: 2A (500W) of LED lamps & fittings 6A (1500W) of resistive or fluorescent load.

Part No.	Description
CESF PIR	Ceiling Surface Mount PIR Switch
CESF PIR	Ceiling Surface Mount PIR Switch -
IP66	IP66 Rated Version (Not Illustrated)

#### Ceiling Plug-in Directional PIR Occupancy Switches



- Directional detection can be rotated and lowered to a 45° angle.
- Plug into ceiling socket CESO (see below).
- Adjustable time lag settings & photocell.
- Switches up to: 2A (500W) of LED lamps & fittings 6A (1500W) of resistive or fluorescent load.

Part No.	Description
CEDR 6P	Standard Directional PIR Switch - up to 10m Detection Range
CEDR 6PLR	Long Range Directional PIR Switch - up to 25m Detection Range

#### Microwave Presence **Detection Switches**



- With weatherproof enclosure IP67 rated.
- Adjustable time lag and sensitivity settings.
- DAMW6A IP67 switches up to: 2A (500W) of LED lamps & fittings 6A (1500W) of resistive or fluorescent load.
- DAMW2A IP67 switches up to 2A (500W).

Part No.	Description
DAMW6A IP67	Microwave Switch - 6A Version
DAMW2A IP67	Microwave Switch - 2A Version

### Sensors & Switches

### DANLERS Controls for Lighting & HVAC

#### Compact Person Detector Switch



- Ideal for all night security switches lights on when somebody is detected and off when nobody has been detected for a chosen period.
- · Ideal for outdoor mounting.
- Photocell may be adjusted so lights do not turn on during daylight.
- Compact IP66 rated polycarbonate moulding.
- Switches up to: 2A (500W) of LED lamps & fittings 6A (1500W) of resistive or fluorescent load.

Part No.	Description
COPD	Compact Person Detector Switch

#### Grid Time Lag Switches





- Suitable for MK Grid Plus.
- 2-wire no neutral required.
- Adjustable time lag (1-120 minutes).
- Switches up to: 2A (500W) of LED lamps & fittings 6A (1500W) of resistive or fluorescent load.
- GRTL MK ILM has illuminated push button for easy location in the dark.
- Other options for Crabtree grid and Eurodata plates available.
- Minimum load: 40W resistive.

Part No.	Description	
GRTL MK	Grid Time Lag Switch, 2-Wire	
GRTL MK ILM	Grid Time Lag Switch with Illuminated Push Button, 2-Wire	

#### Push LED Dimmer Switch Module - Leading Edge



- · Suitable for retrofitting onto existing plates.
- Adjustable spindle control to specify minimum dim level - helps minimise lamp instability.
- Compatible with many LED lamps and fittings.
- Push On, Push Off, with rotary dimming control.
- Can be used in 1 or 2 way switching circuits.

Part No.	Description	
DPD LED	LED Dimmer Switch Module	

#### **Twilight** Switch



- · Ideal for all night security switches lights on at dusk and off at dawn.
- Ideal for outdoor mounting.
- Photocell may be adjusted so lights do not turn on during daylight.
- Compact IP66 rated polycarbonate moulding.
- Switches up to: 2A (500W) of LED lamps & fittings 6A (1500W) of resistive or fluorescent load.

Part No.	Description
TWSW	Twilight Switch

#### Exterior Time Lag Switch



- Designed to switch heating or other loads, ON, and then to switch them OFF automatically after the set time lag has elapsed.
- Illuminated touch area for easy location in the dark.
- IP66 rated polycarbonate moulding.
- Switches up to 16A (4000W) of quartz heaters, or 12A (3000W) fluorescent load.
- Adjustable time lag (2 20 minutes).

Part No.	Description		
<b>EXTLSW 16A</b>	Exterior Time Lag Switch - 16 Amp		

#### Quiet Grid Dimmer Switch Modules - Trailing Edge







- Suitable for most mains dimmable LED lamps and fittings and mains halogen lamps.
- Loading: 40-400W Resistive, mains halogen or dimmable electronic transformer loads.
- Loading: 10-200W LED lamps and fittings (varies according LED driver manufacture).
- · Lights can be switched and dimmed from several locations using matching slaves.

Part No.	Description		
DQDGD MK	Quiet Grid Dimmer Module -		
400W	Suitable for MK Grid Plus		
DQDGD CB	Quiet Grid Dimmer Module -		
400W	Suitable for Crabtree Grid		
DQDGD EU	Quiet Grid Dimmer Module -		

#### Plated Time Lag Switches



- Ideal for replacing an existing wall switch.
- 2-wire no neutral required.
- Adjustable time lag (1-10 minutes).
- Switches up to: 2A (500W) of LED lamps & fittings 6A (1500W) of resistive or fluorescent load.
- TLSW 10ILM has illuminated push button for easy location in the dark.
- Minimum load: 40W resistive.

Part No.	Description	
TLSW 10	Time Lag Switch, 2-Wire	
TLSW 10 ILM	Time Lag Switch with Illuminated	
	Push Button, 2-Wire	

#### Plated Push LED Dimmer Switch - Leading Edge



- Adjustable spindle control to specify minimum dim level - helps minimise lamp instability.
- Compatible with many LED lamps and fittings.
- Push On, Push Off, with rotary dimming
- Can be used in 1 or 2 way switching circuits.

Part No.	Description		
DP1D LED	1 Gang LED Dimmer Switch		

#### Load Resistor



- Suitable for eliminating lamp instability and flicker when dimming non-resistive loads such as mains dimmable LED lamps and fittings.
- Can be passed through a 63mm diameter cut

Part No.	Description
RESLOADE	Load Resistor

### Timers & PIRs



#### **Touch Timers**



With the reliability of a fully electronic unit, with no mechanical moving parts, it has all the features of the Elkay pushbutton timer unit with the additional benefit of tactile, feather light touch activation.

Variable timing selection, a backlit blue neon indicator ring and automatic reset are all part of this feature-packed device. It is also suitable for multi-way applications thanks to 2 wire, 3 wire and slave switch options.

Part No.	Description	Rating	Timing Range
2235A-1	3 Wire Touch Timer	16A	2min - 2hr
360A-1	2 Wire Touch Timer	16A	2min - 2hr
360A-3	Slave Unit	16A	-

#### Ceiling Mounted PIR



This PIR timer unit has been designed for ceiling mounting and includes spring fixing arms for quick and easy installation. This compact unit, once installed, sits flush mounted in the ceiling.

The ceiling mount PIR is activated by the detection of moving body heat and has the added feature of a red indicator LED to signify when the timing has been re-triggered and the unit is in its final minute of operation

An internal light sensor will keep the lighting switched off when sufficient ambient light is available.

Part No.	Description	Rating	Timing Range
374B-1	Ceiling Mounted PIR	10A	2 min - 1hr

#### PIR Timers



The PIR timer is a fully automatic device which controls various power loads through the detection of body heat.

Activated by the detection of infra-red heat, the lighting or power source will then stay on for a preset period of time. If infra-red heat is no longer detected, the time period will elapse and the load will be switched off.

An internal light sensor will keep the lighting switched off when sufficient ambient light is available, further increasing the energy saving potential of the pirtimer. The unit also has an override switch on the faceplate.

Part No.	Description	Rating	Timing Range
370A-1	3 Wire PIR Timer	16A	2 min - 1hr
376A-1	2 Wire PIR Timer	16A	2 min - 1hr
376A-3	Slave Unit	16A	-

#### **Pneumatic Timers**



The Columbus® timer is an easy to fit and cost effective way of automatically turning lighting off after a set period of time. Pushing the button activates the time delay, which can be set at installation anywhere between 5 seconds to 5 minutes.

The unit has normally open or change over contacts as standardand can be fitted to existing single gang switches, making it a perfect low cost energy saviong solution in areas such as stairways and storerooms.

Part No.	Description	Rating	Timing Range
400A	Columbus Timer	3-6A	5 sec - 5 min
400A-3	Columbus Timer (Extra Contacts)	3-6A	5 sec - 5 min

### Timers & PIRs



#### Columbus Electronic Timer



Columbus® Electronic Timer is an easy to fit and cost effective way of automatically turning lighting off after a set period of time. Pushing the button switches the switch and activates the time delay, which can be set at installation anywhere between 20 seconds and 25 minutes.

The unit can be fitted to existing single gang switches, making it a perfect low cost energy saving solution in areas such as stairways, corridors and storerooms. Very popular with people who have difficulty in operating switches due to the ease of switch operation..

Part No.	Description	Rating	Timing Range
400E	Columbus Electronic Timer	2A	20 sec - 25 min

#### Microwave Timer



The 380A-1 Microwave Timer is a high performance presence detector with built in Lux level and sensitivity adjustment. The unit sends out a high frequency sound wave over a range of up to 30 metres and is switched ON by changes to the sound wave caused by movement within the detection zone. With no changes to the sound wave, the unit will switch OFF after the adjustable time period has elapsed.

The sensor has Lux level adjustment, measures the ambient light levels and prevents the lighting being switched ON when there is sufficient light in the room. It also has a sensitivity range adjustment pot.

Part No.	Description	Rating	Timing Range
380A-1	3 Wire Microwave Timer	16A	2 min - 2hr

#### Pushbutton Timers



The Energyoutdoor Pushbutton timer provides an electronic time delay switch for lighting and other power uses in outdoor environments.

Ideal for use in driveways, gardens and patio areas. This easy to fit and highly cost effective unit offers energy saving functionality by timing lighting and power sources off to avoid unnecessary power usage

Featuring a backlit blue neon indicator ring to aid location in the dark.

The unit is supplied with a surface mounted back box with five knockouts, mounting screws and screw cover seals.

Part No.	Description	Rating	Timing Range
550A-1	3 Wire Pushbutton Timer	16A	2 min - 2 hr
550A-5	Slave Unit	16A	-

### Timers



#### Fused Spur Switch with 'Boost'



- Easy to program.
- Front entry cable.
- Will fit 25-47mm backboxes.
- Slim design has 12.5mm frame to allow fitting into 25mm back box.

Part No.	Description
T206-C	Fused Spur Unit with countdown Timer

#### **Fused Timer** Spur Switch - 7 Day



- Easy to program.
- Front entry cable.
- Bright LED 'On' indicator.
- Slim design has 12.5mm frame to allow fitting into 25mm back box.

Part No.	Description
T205-C	Fused Spur 7 Day

#### **Socket Box Timers** Mechanical Timers



- · Ideal for most heating applications.
- Timer 'On' status indicator.
- Fits a 35mm dual appliance socket box should you require to mount next to a fused spur or socket outlet.
- T108A-C is suitable for discharge lighting applications.
- All products are clammed for ease of display.
- 1 Year Warranty.

Part No.	Description
T100A-C	24hr Mechanical Timer
T101A-C	7 Day Mechanical Timer
T105A-C	7 Day Electronic Timer with 150hr battery backup
T108A-C	7 Day Electronic Timer

#### **Immersion & Dual Tariff Timers**

Mechanical **Timers** 



- Timer 'On' status indicator.
- All products are clammed for ease of display.
- 1 Year Warranty.

Part No.	Description
T102A-C	24hr Mechanical Timer
T104A-C	7 Day Mechanical Timer

#### Electronic **Timers**



- Timer 'On' status indicator.
- All products are clammed for ease of display.
- 1 Year Warranty.

Part No.	Description
T106A-C	7 Day/24hr Electronic Timer with 150hr battery backup

#### **Dual Tariff Boost Timer**



- Timer 'On' status indicator.
- All products are clammed for ease of display.
- 1 Year Warranty.

Part No.	Description
T109-C	16A Dual Tariff Boost Timer, 15-120 minute boost facility,
	Anti-tamper timer cover

#### **Plug-In Timers** Electronic Plug-In



- Manual override.
- All products are clammed for ease of display.
- 1 Year Warranty.

Part No.	Description
T17B-C	7 Day Electronic Plug-In
	Timer/Adaptor

#### Mechanical Plug-In

- Manual override.
- All products are clammed for ease of display.
- 1 Year Warranty.



Part No.	Description
T73A-C	24hr Mechanical Plug-In
	Timer/Adaptor

#### **Timer Socket**

#### Mechanical Timers



- On/off/timed selector.
- Power consumption 0.9W.
- Operation temperature -50C to +400C.
- 1 Year Warranty.

Part No.	Description
TS70A-C	24hr Mechanically
	13A Timer Socket

#### **Din Rail Mounting Timer**

#### Digital Compact

- For use in control panels.
- Volt free contact.
- 6 ON + 6 OFF programmes.
- Din rail mounted.
- 100 hour battery back up.
- 1 Year Warranty.

Part No.

T80-C



#### Wall Switch Timer - 7 Day Wall Switch Security Timer

- Replaces the existing light switch - either 1 way or 2 way circuit.
- Daily/Weekly/ Weekday/Weekend programmes available.
- Will still operate as a manual switch.
- 1 Year Warranty.





### Sangamo RPTS

### SANGAMO

#### Round Pattern Time Switch

Sangamo have manufactured the renowned RPTS from their Port Glasgow factory since 1951, having sold over 11 million switches and counting. These 20A switches are famous for their high capacity, quality and reliability and are backed by a five-year guarantee.

#### Q550 Standard

- 20A rated 24 hour SPST time switch.
- 100 hour battery reserve.
- Fixed time switching with 2 or 3 on/off periods per day.
- Day omit dial.
- Temporary Override (manual button).



Part No.	Description
Q554.2	3-pin with 2 on/off operations, Day Omit skips ON operation
Q554.3	3-pin with 3 on/off operations, Day Omit skips ON operation
Q555.2	4-pin with 2 on/off operations, Day Omit skips ON operation
Q555.3	4-pin with 3 on/off operations, Day Omit skips ON operation
Variants	
Q557.2	As Q555.2 but Day Omit skips OFF operation
Q557.3	As Q555.3 but Day Omit skips OFF operation
Q559.2	As Q555.2 with Early OFF on a select day
Q563.2	As Q555.2 but 10/20A SPDT Changeover
Q563.3	As Q555.3 but 10/20A SPDT Changeover
Q586.2	As Q555.2 with Early ON on a select day

#### Q550 Astro

- Automatically adjusts its self to sunset and sunrise times without need for a sensor.
- 20A rated 24 hour SPST time switch.
- 100 hour battery reserve.
- Up to 3,600W of LED lighting.
- Find your correct Zone below





#### S250 Standard

- 20A rated 24 hour SPST time switch.
- Fixed time switching with 2 or 3 on/off periods per day.
- Day omit dial.
- Temporary Override (manual button).



Part No.	Description
\$254.2	3-pin with 2 on/off operations, Day Omit skips ON operation
\$254.3	3-pin with 3 on/off operations, Day Omit skips ON operation
\$255.2	4-pin with 2 on/off operations, Day Omit skips ON operation
\$255.3	4-pin with 3 on/off operations, Day Omit skips ON operation

#### E850 Digital

- 20A rated 7 day SPST time switch.
- The same RPTS quality in a digital unit, allowing for more complex switching patterns.
- Clear and easy to program LCD display.
- Temporary Override (manual button).



Part No.	Description
E854	3-pin with up to 48 on/off operations
E855	4-pin with up to 48 on/off operations

Part No.	Description
3-Pin with Sunset/Sunrise	Operations, Day Omit Skips ON Operation
Q550.13.11	Zone 1
Q550.13.12	Zone 2
Q550.13.13	Zone 3
Q550.13.14	Zone 4
3-Pin with Sunset/Sunrise	Operations & Optional Early Off
Q551.13.11	Zone 1
Q551.13.12	Zone 2
Q551.13.13	Zone 3
Q551.13.14	Zone 4
3-Pin with Sunset/Sunrise	& Fixed On/Off Operation
Q551.14.11	Zone 1
Q551.14.12	Zone 2
Q551.14.13	Zone 3
Q551.14.14	Zone 4
4-Pin with Sunset/Sunrise	Operations & Optional Early Off
Q553.13.11	Zone 1
Q553.13.12	Zone 2
Q553.13.13	Zone 3
Q553.13.14	Zone 4
4-Pin with Sunset/Sunrise	& Fixed On/Off Operations
Q553.14.11	Zone 1
Q553.14.12	Zone 2
Q553.14.13	Zone 3
Q553.14.14	Zone 4

### **Timers**



#### Trade Time Controllers

- Connect from anywhere Wi-Fi and 3/4G.
- Fully APP controlled.
- 7 Day programmable timer.
- Commercial and domestic use.
- Surface mount.
- Tamper proof cover.
- Easy set-up.
- Multi user availability.
- Manual override.
- 16A rated.
- Automatic summer/winter changeover.

Part No.	Description
NTTWIFI	Wi-Fi Programmable Surface Mounted 16 amp 7 day Timeswitch





Part No.	Description
NTT01	24 Hour 16(6)A
	Compact Immersion
	Heater Timeswitch



Part No. NTT02 24 Hour 16(8)A Compact General Purpose Timeswitch with Voltage Free Contacts



Part No.	Description
NTT03	24 Hour/7 Day 16(4)
	A Compact Electronic
	Immersion Heater
	Timeswitch



Part No.	Description
NTT04	24 Hour/7 Day 16(4)
	A Compact Electronic
	General Purpose
	Timeswitch with
	Voltage Free Contacts



NTT05 24 Hour 16(8)A Slimline General Purpose Timeswitch



NTT06

24 Hour 16(4)A Slimline Electronic General Purpose Timeswitch

LEDS



Part No.	Description
NTT07	7 Day 16(4)A Slimline
	Electronic
	General Purpose
	Timeswitch



Part No.	Description
NTT08	7 Day 16(4)A Slimline
	Electronic
	Immersion Heater
	Timeswitch



Part No.	Description
TS900B	24 Hour Immersion
	Heater
	Timeswitch (3kW)



Part No.	Description	
TR 635 top2	24 Hour/7 Day/	
	Random/Pulse	
	16A Electronic	
	Timeswitch	

#### Fused Spur Wi-Fi Controller



LEDS 100W

- Wi-Fi enabled/controlled electronic fused spur timer.
- Complete remote control of your appliance.

Part No.	Description
FSTWIFI	Wi-Fi Controlled
	Fused Spur



Part No.	Description
FBT4	Electronic Boost Timer & Fused Spur 1/4 Hour, 1/2
	Hour & 2 Hours

Part No.	Description
FBT5	Electronic Boost Timer & Fused Spur 1 Hour, 2
	Hour, 3 Hour & 4 Hour
	Version



	-
Part No.	Description
TGBT4	Boostmaster Electronic Boost Timer (3kW), 1/4 Hour, 1/2 Hour, 1 Hour & 2 Hours
Part No.	Description

Part No.	Description
TGBT5	1 Hour, 2 Hour, 3 Hour & 4
	Hour Version



Part No.	Description					
FST24	24 Hour Fused Spur					
	Timeswitch					
	13(6)A – 4 Programmes					

Part No.	Description
FST77	7 Day Fused Spur
	Timeswitch
	13(6)A – 4 Programmes





#### QuietAir

- Whisper quiet, ultra-low energy axial fans for toilets, bathrooms and kitchens.
- The quietest fans that perform on both speeds QT100 fans.
- Automatic "room refresh" option (with T version).
- IP45 rated (possible installation in zone 1).

Part No.	Description	Flow Rate (l/sec)	Sound Pressure (dB(A))	Power Consumption (W)	Suitable Ducts (mm)	Dimensions (mm)
9041259	QuietAir 100B - Basic	21 / 25	25 / 30	5/9	100	147 x 147 x 131
9041260	QuietAir 100T - Timer	21 / 25	25 / 30	5/9	100	147 x 147 x 13°
9041261	QuietAir 100HT - Humidity Timer	21 / 25	25 / 30	5/9	100	147 x 147 x 13
9041262	QuietAir 100MST - Motion Sensor Timer	21 / 25	25 / 30	5/9	100	147 x 147 x 13°
9041497	QuietAir 120B - Basic	42 / 47	32 / 36	10 / 13	125	176 x 176 x 15
9041498	QuietAir 120T - Timer	42 / 47	32 / 36	10 / 13	125	176 x 176 x 15
9041499	QuietAir 120HT - Humidity Timer	42 / 47	32 / 36	10 / 13	125	176 x 176 x 15
9041500	QuietAir 120MST - Motion Sensor Timer	42 / 47	32 / 36	10 / 13	125	176 x 176 x 15
90000454	QuietAir 150B - Basic	61 / 72	35 / 39	6 / 10	150	210 x 210 x 19
90000455	QuietAir 150T - Timer	61 / 72	35 / 39	6 / 10	150	210 x 210 x 19
90000456	QuietAir 150HT - Humidity Timer	61 / 72	35 / 39	6 / 10	150	210 x 210 x 19
90000458	QuietAir 150VS - Variable Speed	13 - 72	35 / 39	6 / 10	150	210 x 210 x 19

#### B Loovent eco

- Centrifugal fan for toilets, kitchens and bathrooms.
- Smallest 30 l/sec fan in its class.
- Ideal replacement for old Loovents.
- Can be recessed and surface mount in both portrait and landscape.
- Powerful low energy, 2-speed fan.
- Available as intermittent and dMEV fan (both in 230V and 12V SELV version).
- IPX5 rated (possible installation in zone 1).

Part No.	Description	Flow Rate (l/sec)	Sound Pressure (dB(A))	Power Consumption (W)	Suitable Ducts (mm)	Dimensions (mm)
72684305	Loovent Eco 230V Timer	17 / 31	29 / 47	3.6 / 12	100	167 x 187 x 138
72684306	Loovent Eco 230V Humidity Timer	17 / 31	29 / 47	3.6 / 12	100	167 x 187 x 138
72684307	Loovent Eco 230V Motion Sensor Timer	17 / 31	29 / 47	3.6 / 12	100	167 x 187 x 138
72684309	Loovent eco 12V SELV Timer	17 / 31	29 / 47	3.6 / 12	100	167 x 187 x 138
72684310	Loovent Eco 12V SELV Humidity Timer	17 / 31	29 / 47	3.6 / 12	100	167 x 187 x 138
72684308	Loovent Eco 230V dMEV Timer	7/15 / 9/15 / 16/31	25/46 / 25/46 / 28/46	2.8/8.9 / 3/8.9 / 2.8/12	100	167 x 187 x 138
72684311	Loovent Eco 230V dMEV Humidity Timer	7/15 / 9/15 / 16/31	25/46 / 25/46 / 28/46	2.8/8.9 / 3/8.9 / 2.8/12	100	167 x 187 x 138
72684312	Loovent Eco 12V SELV dMEV Timer	7/15 / 9/15 / 16/31	25/46 / 25/46 / 28/46	2.8/8.9 / 3/8.9 / 2.8/12	100	167 x 187 x 138
72684313	Loovent Eco 12V SELV dMEV Humidity Timer	7/15 / 9/15 / 16/31	25/46 / 25/46 / 28/46	2.8/8.9 / 3/8.9 / 2.8/12	100	167 x 187 x 138









- Stylish ventilation for toilets, bathrooms and kitchens.
- Tailor the fan to the installation requirements with the unique modular control system.
- Interchangeable covers to match fan to décor.
- Unique iris shutter prevents backdraughts.
- Red Dot Design Award winning design.

Part No.	Description	Flow Rate (l/sec)	Sound Pressure (dB(A))	Power Consumption (W)	Suitable Ducts (mm)	Dimensions (mm)
72683501	iCON 15 - 240V	19	30.3	8.8	100	197 x 197 x 40
72591601	iCON 30 - 240V	32	33.6	18	100	225 x 225 x 141
72591701	iCON 60 - 240V	75	42	63.1	150	280 x 280 x 165
72683701	iCON 15S eco - 12V	22	30.3	5.6	100	197 x 197 x 40
72683801	iCON 30S eco - 12V	34	33.6	7.7	100	225 x 225 x 141

#### Modules

Part No.	Description	Voltage (V)
72573602	Pull Cord	240
72612601	Timer	240
72687103	Humidity Timer with Pull Cord	240
72687104	Motion Sensor Timer	240
72687102	Motion Sensor Humidity Timer	240
72675702	Delayed Timer with Pull Cord	240
72675703	2 Speed Humidity Pull Cord	240

Description	Voltage (V)
Pull Cord	12
Pull Cord with Timer	12
Humidity Timer with Pull Cord	12
Motion Sensor Timer	12
Motion Sensor Humidity Timer	12
Delayed Timer with Pull Cord	12
	Pull Cord with Timer Humidity Timer with Pull Cord Motion Sensor Timer Motion Sensor Humidity Timer

#### Covers

Colour	Part No. for iCON 15 / 15S Eco	Part No. for iCON 30 / 30S Eco	Part No. for iCON 60
Silver	52634504	52634507	52634510
Sandstone	52634505	52634508	52634511
Anthracite	52634503	52634506	52634509
Chrome	52634502	N/A	N/A



Sandstone

Maxivent eco

• Axial fan - ideal for kitchens.

• Can be installed on walls and ceilings.

Part No.	Description	Flow Rate (I/sec)	Sound Pressure (dB(A))	Power Consumption (W)	Suitable Ducts (mm)	Dimensions (mm)
72678201	Maxivent eco 150P - Pull Cord	72	57	28	150	225 x 225 x 105
72678301	Maxivent eco 150T – Timer	72	57	28	150	225 x 225 x 105
72678401	Maxivent eco 150HP - Humidity Pull Cord	72	46 / 57	28	150	225 x 225 x 105









• Entry level axial fan for toilets and bathrooms.

• Just 26 dB(A) and IPX4 rated.

Part No.	Description	Flow Rate (l/sec)	Sound Pressure (dB(A))	Power Consumption (W)	Suitable Ducts (mm)	Dimensions (mm)
90000687	Aria 100B – Basic	18.5	26	6.3	100	150 x 150 x 102
90000688	Aria 100T – Timer	18.5	26	6.3	100	150 x 150 x 102
90000689	Aria 100HT – Humidity Timer	18.5	26	6.3	100	150 x 150 x 102
90000690	Aria 100MST – Motion Sensor Timer	18.5	26	6.3	100	150 x 150 x 102

#### iCONstant

- The quietest dMEV fan available suitable for all rooms.
- Guaranteed constant volume feature (smart flow sensor).
- The only IPX5 dMEV fan for wall and ceiling installs.
- LED self-diagnostics and "fine tune" commissioning option of flow rate.

Part No.	Description	Flow Rate (I/sec)	Sound Pressure (dB(A))	Power Consumption (W)	Suitable Ducts (mm)	Dimensions (mm)
72687117	iCONstant - Timer	6/8 / 8/13 / 13/20	10/15 / 15/28 / 28/38	1.1/1.2 / 1.2/1.7 / 1.7/2.9	100	197 x 197 x 120
72687118	iCONstant - Humidity Timer	6/8 / 8/13 / 13/20	10/15 / 15/28 / 28/38	1.1/1.2 / 1.2/1.7 / 1.7/2.9	100	197 x 197 x 120

#### Training

#### Are you a Competent Ventilation Systems Installer?

Residential ventilation, from a toilet extract fan to a mechanical ventilation with heat recovery system, is 'notifiable work' under the latest Building Regulations and every new installation or refurbishment requiring a new electrical circuit should be inspected, commissioned, tested and signed off by a suitably qualified person.

Airflow operate the NICEIC approved Domestic Ventilation Systems installer training course which enables participants to demonstrate a high level of competency mapped against relevant National Occupational Standards and the latest Building Regulations affecting residential ventilation.

This two-day course comprises both practical "hands-on" system training and a written assessment following an introduction to relevant Building Regulations and supporting documents.

- Comprehensive two-day ventilation installer training to the latest Building Regulations.
- Benefits from a Nationally Recognised Qualification.
- Add credibility and opportunity to your business.
- Understand the use of the correct test equipment.
- Successful candidates eligible to join the Competent Persons Ventilation Installer Scheme.



For more information visit https://www.airflow.com/niceic-ventilation-installer-training-scheme or contact us on 01494 525252



#### In-Line Fans



- Aventa In-Line
- Powerful, in-line mixed flow fans.
- Ideal for bathrooms and kitchen installations.
- Can access motor and impeller without dismantling ductwork.

Part No.	Description	Flow Rate (l/sec)	Sound Pressure (dB(A))	Power Consumption (W)	Suitable Duct Diameter (mm)	Dimensions (mm)
9041085	Aventa 100B - Basic	40 / 52	27 / 36	21 / 33	100	190 x 246 x 126
9041086	Aventa 100T - Timer	40 / 52	27 / 36	21 / 33	100	190 x 246 x 126
9041087	Aventa 125B - Basic	66 / 88	28 / 37	23 / 37	125	190 x 246 x 126
9041088	Aventa 125T - Timer	66 / 88	28 / 37	23 / 37	125	190 x 246 x 126
9041089	Aventa 150B - Basic	112 / 144	33 / 44	30 / 60	150	250 x 295 x 185
9041090	Aventa 150T - Timer	112 / 144	33 / 44	30 / 60	150	250 x 295 x 185

- B Aventa Turbo
- Powerful single speed in-line centrifugal fan.
- Ideal for light commercial premises.

Part No.	Description	Flow Rate (l/sec)	Sound Pressure (dB(A))	Power Consumption (W)	Suitable Duct Diameter (mm)	Dimensions (mm)
9041360	Aventa Turbo 100B – Basic	69	46	80	100	250 x 270 x 230
9041361	Aventa Turbo 125B – Basic	98	46	79	125	250 x 270 x 230
9041362	Aventa Turbo 150B – Basic	127	46	80	150	300 x 310 x 286
9041363	Aventa Turbo 200B – Basic	216	48	107	200	340 x 354 x 276
9041364	Aventa Turbo 250B – Basic	300	50	173	250	340 x 354 x 265
9041365	Aventa Turbo 315B – Basic	372	50	200	315	400 x 414 x 276

- Aventa Silent
- In-line mixed flow fan for commercial applications.
- Sound insulated casing ensures quiet operation.

Part No.	Description	Flow Rate (l/sec)	Sound Pressure (dB(A))	Power Consumption (W)	Suitable Duct Diameter (mm)	Dimensions (mm)
90000358	Aventa Silent 100B – Basic	47 / 67	24 / 29	24 / 26	100	237 x 505 x 243
90000359	Aventa Silent 125B – Basic	64 / 94	23 / 28	25 / 30	125	237 x 474 x 243
90000360	Aventa Silent 150B – Basic	112 / 154	26 / 33	45 / 52	150	260 x 580 x 274
90000361	Aventa Silent 200B – Basic	225 / 283	31 / 36	78 / 110	200	295 x 550 x 386

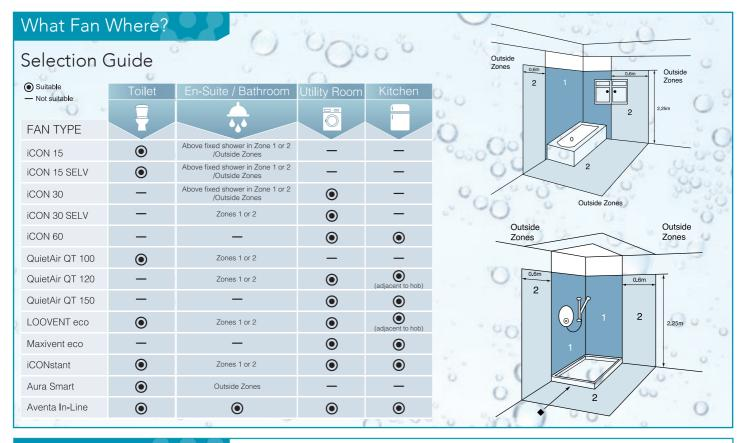
#### Aventa In-Line Shower Kits

- Timer fan with 6m flexible duct, ties, extract valve and grilles.
- Available with LED lamp.



Part No.	Description	Contents of Kit
9041406	Aventa 125 Kit	Aventa 125T, 6m Flexible Ducting, Ties, Extract Valve and External Grille
9041407	Aventa 100 Kit	Aventa 100T, 6m Flexible Ducting, Ties, Extract Valve and External Grille
9041408	Aventa 100 Kit	Aventa 100T, 6m Flexible Ducting, Ties, LED Lamp, Chrome and White Grilles and External Grille





#### Hand Dryers



- A ecoDRY
- Low energy hand dryers.
- Very quick drying time.

Part No.	Description	Air flow (l/sec)	Sound Pressure (dB(A))	Power Consumption (W)	Drying Time (sec)	Dimensions (mm)
90000242	ecoDRY 550 – White ABS	35	68	550	10-15	285 x 221 x 157
90000243	ecoDRY 550 – Satin Chrome	35	68	550	10-15	285 x 221 x 157
90000518	ecoDRY 1100 – White ABS	52	75	1100	10-15	285 x 221 x 157
90000519	ecoDRY 1100 – Satin Chrome	52	75	1100	10-15	285 x 221 x 157

- ecoDRY mini
- Smallest hand dryer in its class. • Automatic sensor operated.

Part No.	Description	Air flow (l/sec)	Sound Pressure (dB(A))	Power Consumption (W)	Drying Time (sec)	Dimensions (mm)
90000520	ecoDRY mini – White ABS	31	70	900	20	238 x 156 x 99.5
90000521	ecoDRY mini – Satin Chrome	31	70	900	20	238 x 156 x 99.5



#### Accessories

#### Switches and Controllers











90000539

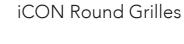
90000540

90000543

90000547

Part No.	Description	Suitable for
90000539	On/Off Switch with Red Neon Power on Indicator and Fuse	iCON, QuietAir, Maxivent, Aventa In-Line, Aventa Turbo, Aventa Silent
90000540	On/Off Switch with Fan Running Symbol	Aventa In-Line, Aventa Turbo, Aventa Silent
90000541	Low/High/Off Switch with Low and High Speed Running Symbols	iCON, QuietAir, Maxivent
90000543	On/Off Switch with Fan Running Symbol and Green Neon Fan Activated Indicator	iCON, QuietAir, Maxivent, Aventa In-Line, Aventa Turbo, Aventa Silent
90000547	On/Off Switch with Fan Running Symbol and Lockable Isolator	iCON, QuietAir, Maxivent

#### Rigid Ducting Kits







Part No.	Description
72643601	3m x 100mm Flexible Ducting with Square Grille – Terracotta
72643602	3m x 100mm Flexible Ducting with Square Grille – White
72643603	3m x 150mm Flexible Ducting with Square Grille – Terracotta
72643604	3m x 150mm Flexible Ducting with Square Grille – White



Part No.	Description
72643201	100mm x 350mm Rigid Ducting with Terracotta Round Grille
72643202	100mm x 350mm Rigid Ducting with White Round Grille
72643203	150mm x 350mm Rigid Ducting with Terracotta Round Grille
72643204	150mm x 350mm Rigid Ducting with White Round Grille
9021451	100mm x 330mm Rigid Ducting with Cowl and Rubber Seal

	0
Part No.	Description
72596201	100mm Diameter Terracotta Round Grille
72596202	100mm Diameter White Round Grille
72593101	150mm Diameter Terracotta

Round Grille

150mm Diameter White Round Grille

### Training

#### Air Academy & Technology Centre

Airflow Developments is proud to announce that our state-of-the-art Air Academy technology, training facility and gallery is now open in High Wycombe.

Air Academy is more than just a showroom, it is a working air technology centre and also an elite training facility that is able to offer CIBSE and RIBA approved CPD seminars and the NICEIC Ventilation Installer Training Scheme.

Visiting the Air Academy is FREE, to arrange contact Airflow on:

+44 (0)1494 525252 or e-mail info@airflow.com



72593102

### Ventilation



Deta's range of Ventilation fans are attractively styled to blend with modern environments whatever the application, from kitchens and bathrooms to utility rooms, there is a Deta low energy, low noise Extraction Fan to meet all domestic intermittent ventilation requirements. The range includes the options of user adjustable timers and humidistats and is completed by a range of accessories including grilles and ducting.

Deta Ventilation Fans have been designed to meet the latest requirements of the Building Regulations for new and existing dwellings.



This includes meeting the requirements of Part F (Means of Ventilation) covering Minimum Airflow Requirements, Noise Levels and Controls.



All Deta fans are designed to be quiet and efficient and meet the noise level requirements as set out in Building Regulations Part F.



Furthermore, Building Regulations approved Document Part L1 now includes requirements for minimum energy efficiencies for electric fans.







4630 / 4631



All Deta Fans are low energy and are designed to operate within the guidelines set of 0.5Watts per litre per second for intermittent extract ventilation systems.



Deta's Fans are designed for fast and easy installation and are simple to maintain in use. All Deta Fans are suitable for wall or ceiling mounting.





4640



		4824

Part No.	Description		
4" Axial Fans			
4600	4" Extractor Fan		
4601	4" Extractor Fan with Timer		
4603	4" Extractor Fan with Timer & Humidistat		
6" Axial Fans			
4660	6" Extractor Fan		
4661	6" Extractor Fan with Timer		
Flat Fascia Axial Fans			
4630	4" Flat Fascia Extractor Fans		
4631	4" Flat Fascia Extractor Fans with Timer		
Low Voltage Axial	Fans		
4616	4" 12V Low Voltage Extractor Fan with Timer		
4617	4" 12V Low Voltage Extractor Fan with Timer & Humidistat		
Shower Fans			
4640	Shower Fan Kit with Timer		
4641	Shower Fan Kit with Timer & Light (incl. White & Chrome bezels)		

Part No.	Description		
Flexible Ducting			
4820	4" PVC Ducting - 3 metres		
4880	6" PVC Ducting - 3 metres		
Wall Fixing Kits			
4824	4" Wall Fixing Kit		
4884	6" Wall Fixing Kit		
External Grille			
4821W	4" Gravity Grille - White		
4821B	4" Gravity Grille - Brown		
4822W	4" Fixed Grille - White		
4822B	4" Fixed Grille - Brown		
4881W	6" Gravity Grille - White		
4881B	6" Gravity Grille - Brown		
4882W	6" Fixed Grille - White		
4882B	6" Fixed Grille - Brown		

	4" Axial Fans	6" Axial Fans	Flat Fascia Axial Fans	Low Voltage Axial Fans	4" Shower Fan Kits
Extraction Rate	25l/s (90m³/hr)	71l/s (255m³/hr)	26l/s (92m³/hr)	24l/s (85m³/hr)	30l/s (107m³/hr)
Specific Fan Power	0.32W/l/s	0.40W/l/s	0.49W/l/s	0.34W/l/s	0.47W/I/s
Sound Pressure Level (at 3m)	29dB	35dB	34dB	28dB	33dB
Power Consumption	8W	28W	13W	8W	14W
Supply Voltage (at 50Hz)	240Vac	240Vac	240Vac	240Vac to tran. 12Vdc to fan	240Vac
Insulation Class					
IP Rating	IP24	IP24	IP24	IP24	IPX4
Maximum Running Temperature	40°	40°	40°	40°	40°
Thermal Protection	Thermal Fuse	Thermal Fuse	Thermal Fuse	Thermal Fuse	Thermal Fuse

### Axial Extract Fans



#### Silent Design 100

#### Ultra Quiet, Stylish WC & Bathroom Fans

Range of 100mm domestic axial extract fans for wall or ceiling installations, designed to solve ventilation problems in WC's and bathrooms. Fitted with motors



mounted on silent elastic blocks, the fans deliver incredibly silent running and exceptional performance with stylish features.

- Sealed for life ball bearings.
- Silent elastic blocks.
- IP45 rated\*.
- Backdraught shutter and airflow guide vanes as standard.
- Standard Thermal Overload Protection (S.T.O.P).
- Available in variety of colours.
- · Five year warranty.
- Elegant design.
- Quiet running.
- High performance.
- Pullcord option.
- Significant energy savings.
- · Complies with local building regulations.

Part No.	Description	Max Airflow l/s (m³/h)	IP Rating
SILDES100S	Ultra Quiet Stylish WC & Bathroom Fan (Standard)	22 (85)	IP45
SILDES100P	Ultra Quiet Stylish WC & Bathroom Fan (Pullcord)	22 (85)	IP45
SILDES100T	Ultra Quiet Stylish WC & Bathroom Fan (Adjustable Timer)	22 (85)	IP45
SILDES100HT	Ultra Quiet Stylish WC & Bathroom Fan (Adjustable Timer, Humidity Sensor)	22 (85)	IP45
SILDES100SS	Ultra Quiet Stylish WC & Bathroom Fan (Standard, Silver)	22 (85)	IP45
SILDES100PS	Ultra Quiet Stylish WC & Bathroom Fan (Pullcord, Silver)	22 (85)	IP45
SILDES100TS	Ultra Quiet Stylish WC & Bathroom Fan (Adjustable Time, Silver)	22 (85)	IP45
SILDES100HTS	Ultra Quiet Stylish WC & Bathroom Fan (Adjustable Timer, Humidity Sensor, Silver)	22 (85)	IP45
SILDES100WK	Ultra Quiet and Stylish White WC & Bathroom Fan made with Swarovski® Crystals	22 (85)	IP45
SILDES100IK	Ultra quiet and Stylish Ivory WC & Bathroom Fan made with Swarovski® Crystals	22 (85)	IP45
SILDES100CK	Ultra quiet and Stylish Champagne WC & Bathroom Fan made with Swarovski® Crystals	22 (85)	IP45
SILDES100GK	Ultra quiet and Stylish Grey WC & Bathroom Fan made with Swarovski® Crystals	22 (85)	IP45
SILDES100SK	Ultra quiet and Stylish Silver WC & Bathroom Fan made with Swarovski® Crystals	22 (85)	IP45

The above models are standard stock items. We also offer a range of coloured facias that can be ordered with variable lead times. To order the colours, simply add the corresponding letter (see right) to the end of one of codes 1-4 (without letter the fan will be white).

#### SILENT Technology just got even more appealing

Incorporating patented silent technology, the SILENT 100 Design fan brings style and elegance to any modern bathroom. With whisper-quiet noise levels of only 26.5 dB(A) and an incredibly low power consumption of only 8 Watts, the SILENT 100 Design is the perfect solution for today's energy-efficient demands. Highly versatile, the fan is suitable for wall and ceiling installations and is available with timer and humidity sensor options. The fans are supplied with four coloured interchangeable front panel trims.

#### Swarovski® SILENT 100 Design

Made with beautiful Swarovski® crystals, the new SILENT 100 Design Swarovski® is the must-have for any style-conscious designer or specifier. Available in Ivory, Champagne, Silver and Grey.

#### Available in a Variety of Colours:





### **DMEV** Fans



#### Eco dMEV LC

#### Intermittent or Continuous Running dMEV

The ECO dMEV LC has been designed and developed to offer the market a centrifugal extract fan with optimum versatility to operate continuously or intermittently.



Ideal for all domestic applications, WCs, bathrooms, utility rooms and kitchens. It is a 100mm continuously running or intermittent extract fan, which can be fitted in wall, ceiling or panel installations.

- Continuous running or intermittent operation (not suitable for kitchens on intermittent).
- Ideal for WCs, bathrooms, kitchens and utility rooms.
- Incredibly quiet running below 20 dB(A).
- · Timer, humidity sensor, pullcord and PIR models.
- Fitted with low watt DC motors for minimum power consumption.
- 4 interchangeable front panel trims.
- Stylish design.
- · Complies with Local Building Regulations.
- Exceptional performance SAP Appendix Q eligible.
- · Highly versatile, can be installed into walls and ceilings.

Part No.	Description	Max Airflow (m³/h)	IP Rating	
ECODMEVSLC*	Standard Model	60	IPX4 (IP57 for SELV)	
ECODMEVTLC*	Adjustable Run-on Timer Model	60	IPX4 (IP57 for SELV)	
ECODMEVHTLC*	Adjustable Timer and Humidity Sensor Model	60	IPX4 (IP57 for SELV)	
ECODMEVHTPLC*	Adjustable Timer, Humidity Sensor and Pullcord Model	60	IPX4 (IP57 for SELV)	
ECODMEVDTLC*	PIR Sensor and Adjustable Timer	60	IPX4 (IP57 for SELV)	
Options & Ancillaries				
1RDEFWAKW100	Standard Wall Kit	-	-	
1RDGRILL100	Fixed Louvre Grill	-	-	

\*For SELV models, simply add '17V' to the end of the codes above

#### 4 Innovative Models

#### **ECO dMEV T LC**

In continuous operation the fan operates the same as the standard model with the addition of an adjustable run-on timer, which allows the fan to run on boost mode between 1 to 30 minutes.

In intermittent operation the timer allows the fan to continue to operate for the selected period after the switch has been turned off.

#### **ECO dMEV HT LC**

In continuous operation the boost mode is activated either by the adjustable integral humidity sensor or by an external switch both with timer

In intermittent operation the humidity sensor starts the fan automatically when the humidity level in the room is higher than the set level, with the facility to override the humidity sensor using an external switch.

#### ECO dMEV HTP LC

Same operation as the HT model but using the pullcord instead of an external switch.

#### ECO dMEV DT LC

In continuous operation the boost mode is activated by the PIR detector and continues to operate after the selected period set by the timer. In intermittent operation the fan starts automatically when a movement is detected by the PIR detector and continues to operate after the selected period set on the timer.

#### Stylish Design

Designed with style in mind, the fan adds a touch of elegance to the modern bathroom or kitchen without compromising on performance or quality. The fan is supplied with smart interchangeable front panel trims in four colours.



#### Powerful, Yet Quiet

Meticulous research and development has gone into the design of the ECO dMEV LC to be able to incorporate a high powered centrifugal fan into the smallest of spaces, delivering incredible quiet noise levels of below 20 dB(A).

#### Low Voltage Bathroom Fan

For extra safety, the ECO dMEV LC is also available in a low voltage 17V version. In addition to the standard ECO dMEV 17V, which can be boosted by an external switch, the same four models are available as the 230V version: the timer option, humidity sensor with timer, pullcord with timer and humidity sensor or PIR with timer.



### In-Line Duct Fans



#### Silent MV

#### Ultra Quiet In-Line Duct Fans



Ultra quiet and low profile helicocentrifugal in-line fans suitable for a wide range of domestic and commercial applications. Fitted with sound absorbent insulation and manufactured with an adjustable two speed 230V 50Hz motor\*.

Easy to install and maintain, the SILENT MV fans guarantee exceptional performance with significant noise reduction.

\*Except for the SILENT MV 160/100, which is fitted with a patented silent axial motor.

- Sound absorbent insulation.
- 360° rotating connection box.
- Sealed for life ball bearings.
- Fitted with a 2/3 speed motors.
- Five year guarantee.
- IP44 rated.
- Incredibly silent running.
- High performance.
- Significant energy savings.
- · Complies with building regulations.
- Flexible location.
- · Easy maintenance.

Part No.	Description	Max Airflow l/s (m³/h)	IP Rating
SILMV160/100S	Ultra Quiet In-line Fan	50 (180)	IP44
SILMV160/100T*	Ultra Quiet In-line Fan with Adjustable Timer	50 (180)	IP44
SILMV250/100	Ultra Quiet In-line Fan	69 (250)	IP44
SILMV250/100T*	Ultra Quiet In-line Fan with Adjustable Timer	69 (250)	IP44
SILMV350/125	Ultra Quiet In-line Fan	96 (330)	IP44
SILMV350/125T*	Ultra Quiet In-line Fan with Adjustable Timer	96 (330)	IP44
SILMV500/150	Ultra Quiet In-line Fan	153 (550)	IP44
SILMV500/150T*	Ultra Quiet In-line Fan with Adjustable Timer	153 (550)	IP44
SILMV800/200	Ultra Quiet In-line Fan	253 (910)	IP44
SILMV800/200T*	Ultra Quiet In-line Fan with Adjustable Timer	253 (910)	IP44
SILMV1000/200	Ultra Quiet In-line Fan	289 (1040)	IP44
SILMV1000/200T*	Ultra Quiet In-line Fan with Adjustable Timer	289 (1040)	IP44
SILMV1300/250	Ultra Quiet In-line Fan	353 (1320)	IP44

\*For SELV models, simply add '17V' to the end of the codes above

#### Once Installed, You'll Never Know it Exists

#### **Innovative Engineering**

The SILENT MV has been designed with state of the art technology to achieve results to satisfy the most demanding specifier. The low profile and compact design of the helicocentrifugal fans enable them to be installed where space is restricted, such as false ceilings.

#### **Unique Design**

The unique perforated design of the casing directs sound waves into the high density sound absorbent material to prevent air leakage and minimise noise.

#### **Rotating Connection Box**

The connection box can be rotated 360° to enable the power cable to be easily connected.



#### How does it work?

Sound waves produced inside the SILENT MV are directed through the perforated inner cover and absorbed by the layer of sound absorbent material

#### Ease of Maintenance

The central body of the SILENT MV can be easily dismantled from the connections to enable rapid maintenance, without the need to interfere with the ducting.



**Fixing Clamps** 













Replace the Body & Tighten Clamps





#### About us

Greenwood was founded in 1879 and today is a market leader in the design, manufacture and specification of SMART ventilation systems for new build and refurbishment residential markets

Owned by the Zehnder Group, today we operate from our Carbon Neutral head office and are putting performance (Guaranteed Installed Performance) at the heart of everything we do. We have invested in our products, services and people to deliver the best ventilation experience for the specifier, the installer, the homeowner or really anyone who interacts with it during a build or refurbishment project.

#### Unity CV2

- One fan, any room, all applications - CV2GIP can be applied to all wet rooms and removed the need for large ducting networks and high background venitliation requirements
- Using as little as 1.1 Watts, Unity's energy performance is ideal for directly reducing carbon emission in SAP
- CV2GIP's short 68mm spigot design makes it perfect for application in shallow ceilina voids
- The unique 100% variable airflow feature offers peace of mind to Installer that Building Regulation compliance can easily be achieved
- Continuous running fan





The Touch-Pad

	Airflow Performance (I/s)		Airflow Performance (I/s) Sound pressur		Sound pressure	e Energy Consumption (W	
Part No.	Bathroom (Default)	Kitchen (Default)	level @ 3m dB(A)	Min	Max		
Low Speed	5	8	10.1				
High Speed	8	13	23.5	1.1	5.4		
Maximum Speed	23	23	-				
Part No.			Control operation				

Part No.	Control operation
CV2GIP	Continuously running dMEV fan with automatic Greenwood HumidiSMART sensing and Greenwood TimerSMART overrun options (set up at installation)
CV2SVGIP	Continuously running SELV fan with automatic Greenwood HumidiSMART sensing and Greenwood TimerSMART overrun options (set up at installation)



#### AXS100

- 100mm axial flow fan which is widely specified in refurbishment projects, including social housing Decent Homes and responsive maintenance
- Flexible installation options including wall and ceiling with up to 3m of 100mm ducting
- Built in guide vanes improve installed airflow performance to ensure compliance with regulations
- Select 100 range has been designed to include anti-backdraught shutters to help reduce heat loss when the fan is not in operation

Part No.	Control operation	Airflow Performance in Free Air (I/s) to BS 848
AXS100	Single speed. Basic operation from light switch	20
AXS100PC	Single speed. Operation via pull cord	20
AXS100T	Single speed. Overrun timer & pull cord override option	20
AXS100TR	Single speed. Overrun timer with remote operation option 20	
AXS100HT	Single speed. Humidistat/timer and pull cord	20
AXS100SVIT	Single speed. SELV with overrun timer and pull cord	20
<b>AXS100SVIHT</b>	Single speed. SELV with humidistat/timer and pull cord	20



#### Centair CMEV.4e / HT

- One of the most energy efficient MEV systems available in the UK with SFP as low as 0.16 W/l/s for SAP reward
- A Greenwood GIP product to assist in the delivery of Guaranteed Installed Performance
- · Designed with low energy and efficient EC motors for low running costs
- Discreet installation concealed in a cupboard or loft space
- 5 Extraction points
- Quick & easy to install



Part No.	Control operation	Performan	ce to BS 848 Pt1	in Free (l/s)
		Max	Boost	Trickle
Centair CMEV.4e	Wired in 3 position remote switch (GS1) to control trickle, medium and boost speeds. Double pole light switches or GS2 to control trickle and one boost speed.	129	80	51
Centair CMEV.4eHT	Wired in 3 position remote switch (GS1) to control trickle, medium and boost speeds. Double pole light switches or GS2 to control trickle and one boost speed. Automatic SMART sensing; Greenwood HumidiSMART™ – humidity boost, Greenwood TimerSMART™ – overrun timer	129	80	51

#### XF100 Series 100mm Wall/Ceiling Fans



Designed for wall, ceiling or window mounting, this comprehensive range offers a wide selection of models for use in bathrooms and toilets. Quiet and efficient, the 100mm (4") series has an impressive extract rate of 85m<sup>3</sup>/hr, 23 litres per second. The units are all manufactured using high gloss ABS thermoplastics for strength and durability, aesthetics and easy cleaning.

Part No.	Description
XF100S	Standard Fan
XF100P	With Pullcord
XF100T	With Timer
XF100TP	With Timer & Pullcord
XF100H	With Humidistat & Timer
XF100HP	With Humidistat, Timer & Pullcord
XF100PIR	With Pir & Timer

#### Quiet Fan IPX5 Range



Whisper quiet, ultra-low energy axial fans for toilets, bathrooms. The Quiet Fan is the latest in domestic ventilation to incorporate a high extraction rate whilst producing an incredibly quiet running volume with the additional flexibility of being IPX5 Compliant. The fan can be installed into Zone 1 without the need for a low voltage transformer. The QF has an extract rate of 75m<sup>3</sup>/hr, 21 litres per second.

Part No.	Description
QF100SX5	Standard Fan
QF100PX5	With Pullcord
QF100TX5	With Timer
QF100HX5	With Humidistat & Timer

#### CSF Silent Fan Conceal Range



The CSF offers a low sound level of only 16dB(A). Designed for wall and panel mounting, this attractive fan is ideal for bathrooms and toilets.

Provides an impressive extraction rate of 75m3/hr,21 litres per second on high speed. Complete with integral backdraught shutters

Part No.	Description
CSF100S	Standard Fan
CSF100T	With Timer
CSF100HT	With Humidistat & Timer

#### Quiet Fans



The Manrose Quiet Fan is the latest in domestic ventilation to incorporate a high extraction rate whilst producing an incredibly quiet running volume. Designed for wall and ceiling mounting, this comprehensive range is ideal for bathrooms and toilets.

The unit also comes complete with a performance enhancing turning vane system located in the spigot to improve performance by maintaining a high output.

Part No.	Description	
QF100S	Standard Fan	
QF100T	With Timer	
QF100P	With Pullcord	
OF100H	With Humidistat & Timer	

### **MANROSE**

#### 12 Volt Low Voltage Bathroom/Shower Extractor Fans



Suitable for mounting within the splash area of a shower or bath (where current regulations prevent the use of conventional fans), the 12 Volt fan is a standard model manufactured with a 12V - 50Hz shaded pole motor. The transformer and switching mechanism is mounted remotely either in the roof space or high on the ceiling next to the pullcord switch.

Part No.	Description	Mounting	Size
XF100LV	Standard	Wall/Ceiling	100mm
XF100ALV	Automatic	Wall/Ceiling	100mm
XF150BSLV	Standard	Wall/Ceiling	150mm
XF150ALV	Automatic	Wall/Ceiling	150mm

Automatic versions have internal shutters. Requires transformer - ordered separately.

#### Flat Fans



100mm and 150mm panel axial fans for bathrooms, cloakrooms and kitchens. Slim profile only 15mm. Suitable for wall or panel mounting using the appropriate fixing kit Provides required performance of 54m<sup>3</sup>/h (15l/s)- bathrooms and 216m<sup>3</sup>/h (60l/s) - kitchens to comply with the Building Regulations (Document F).

Part No.	Description	
100mm Bathroo	m Fans	
FLAT100S	Standard Fan	
FLAT100T	With Timer	
150mm Kitchen	Fans	
FLAT150S	Standard Fan	

#### Continuum Centrifugal Fan



The Continuum Centrifugal fan is designed to provide silent, continuous ventilation to any . W.C., bathroom, utility room or kitchen. It includes a long life, low energy motor and is designed for automatic, trouble free operation.

- Trickle 8 litres per second
- Higher Boost 25 litres per second
- Lower Boost 13 litres per second

Part No.	Description	
CRCHTP	Humidistat, Timer, Pullcord (Mains Voltage)	
CRCHTPLV	Humidistat, Timer, Pullcord (Low Voltage)	

#### 12V Showerlite In-Line Axial Extractor Fan Packs 100mm



The Manrose Showerlite is a distinctive Showerlite which is incorporated into a circular diffuser, suitable for showers and bathrooms.

The Showerlite can be used within the splash area of the shower or bath and is powered by a SELV remote safety isolating transformer.

Part No.	Description	Colour
SLKSC	In-Line Standard Fan Kit	White/Chrome
LEDSLKSC	LED Standard In-Line*	White/Chrome
SLKTC	Timer In-Line*	White/Chrome
LEDSLKTC	LED Timer In-Line*	White/Chrome

<sup>\*</sup>Blister packed

#### CF200 Centrifugal Extractor Fan 100mm



The CF200 centrifugal fan uses the latest technology to provide extremely powerful, yet very quiet and vibration free ventilation. Used in bathrooms, toilets, cloakrooms and utility rooms.

Designed to move air over long distances, these units will give maximum performance even against pressures caused by long lengths of ducting and resistance by grilles. Extraction rate of 110m<sup>3</sup>/hr 31 litres per second.

Part No.	Description	
CF200S	Standard Fan	
CF200P	With Pullcord	
CF200T	With Timer	
CF200TP	With Timer & Pullcord	
CF200H	With Humidistat & Timer	
CF200HP	With Humidistat, Timer & Pullcord	
CF200PIR	With Pir & Timer	

#### Window Fans



Designed to work effectively in kitchens, the 150mm (6") axial flow kitchen fans are quiet, efficient and can be wall, ceiling or window mounted.

Incorporating the latest technology, the 150 series has been designed for simple installation and has a powerful extraction rate.

The range is ideally suited to use in domestic and commercial applications including kitchens, utility rooms, restaurants, hotels, offices and shops. The WF150 range is suitable for window mounting.

Part No. Manual	Part No. Automatic	Size	Rating
WF150P	WF150A	150mm/6"	230m²/hr
WF230MP	WF230A	230mm/9"	668m²/hr
WF300MP	WF300A	300mm/12"	1100m <sup>2</sup> /hr

## **MANROSE**

#### SF Series In-Line Fan Kits



Designed for the safe ventilation of bathrooms, toilets and shower rooms.

The units are all manufactured using high impact ABS thermoplastics for strength and durability, aesthetics and easy cleaning.

Power is provided by a single phase induction motor with pre-oiled bearings for a long, maintenance-free life.

Part No.	Description	Size
SF100S	In-Line Standard Fan Kit	100mm
SF100T	In-Line Fan Kit with Timer	100mm
SF150S	In-Line Standard Fan Kit	150mm
SF150T	In-Line Fan Kit with Timer	150mm
SF150AT	In-Line Fan Kit with Timer & Auto In-Line Shutters	150mm

#### Mixed Flow Range



These powerful in-duct mounted mixed flow fans have been designed to produce higher working pressures for applications that require high air flows, with low relative noise.

MixFlo fans can be mounted in a variety of applications and are suitable for use with either rigid or flexible ducting.

High quality ball bearing, long life motors, continuously rated and warranted for a minimum of 30,000 hours or 3 years.

High air flows are achieved through flexible duct.

Part No.	Description	Size
MF100S	Standard Fan	100mm/4"
MF100T	With Timer	100mm/4"
MF125S	Standard Fan	125mm/5"
MF125T	With Timer	125mm/5"
MF150S	Standard Fan	150mm/6"
MF150T	With Timer	150mm/6"
MF200S	Standard Fan	200mm/8"
MF200T	With Timer	200mm/8"

### Lo-Carbon/Domestic

## Vent-Axia

#### Lo-Carbon Svara



Put the homeowner in control with the fully controllable Svara. A sleek modern design, quiet running, easy to clean and low power consumption.

- 1 model for all applications.
- Silent hours scheduling and purge mode
- Suitable for ceiling, panel and wall mounting.
- Only 17 dBA.

Part No.	Description	
409802	Standard Fan	

#### VASF100 Silent Axial Fans



The quietest bathroom fan on the market at only 14 dBA. The VASF100 provides stylish and silent ventilation without compromising on performance.

- Silent and stylish ventilation.
- · Low running costs.
- High efficiency motor.
- IP44 rated.
- · Suitable for wall, ceiling, window and panel mounting.

Part No.	Description	
446658	Standard Fan	
446659	with Timer	

#### Solo Plus Centrifugal Fans



The Solo Plus range from Vent-Axia has been specifically designed for through the wall and ducted applications, suitable for internal bathrooms, toilets and other small rooms.

- Filterless as standard with innovative impeller design.
- IPX4 rated.
- Low sound levels.
- Suitable for ceiling, panel and wall mounting.

Part No.	Description
427477	Standard Fan with Pullcord
427478	with Timer
427479	with Humidistat + Timer

#### Silhouette 100/SELV Axial Fans



With a slim profile of only 17mm, Silhouette 100 blends in the wall surface to provide an unobtrusive installation.

- Stylish, ultra low profile grille.
- Suitable for ceiling, panel and window mounting.
- IPX4 and IPX7 (SELV) rated.

Part No.	Description
454055	Standard Fan (100)
454056	with Timer (100)
454057	with Humidistat (100)
439974	Standard Fan (SELV)
439975	with Timer (SELV)
454059	Standard Fan (150)
454060	with Timer (150)
454061	with Humidistat (150)

#### VA100/140/150 Axial Fans



The VA100 range is designed for domestic bathrooms and toilets, whilst the VA140/150 range is designed for kitchen applications.

- Suitable for ceiling, panel and wall mounting.
- IPX4 rated (VA100).
- IP44 rated (VA140/150).

Part No.	Description	
251110	Standard Fan with Pullcord (VA100)	
251210	with Timer (VA100)	
251310	with Pullcord + Shutter (VA100)	
251410	with Timer + Electric Shutter (VA100)	
251710	with Humidistat + Electric Shutter (VA100)	
140120	Standard Fan (VA140/150)	
140220	with Timer (VA140/150)	

#### Lo-Carbon Centra



The attractive and discreet styling of the Vent-Axia Centra will compliment the decor of any new home while virtually silent operation ensures optimum ventilation is achieved without intrusive noise

- · Lo-Carbon motor offering 90% energy savings & long life.
- Suitable for wall, ceiling, panel and window mountina.

Part No.	Description
442954	Standard Fan with Timer
447127	with Timer + Pullcord
442955	wwith Timer + Humidistat
443045	with Pullcord + Humidistat

### Lo-Carbon/Commercial

### Vent-Axia

#### Lo-Carbon Revive/SELV



The Lo-Carbon Revive is a filter-less unitary fan designed to meet the specific needs of social housing. Provides powerful, quiet, efficient ventilation and comfort for residents.

- Extracts up to 60l/s.
- Informs you of days run, boost hours run, energy used.
- Suitable for kitchens and bathrooms.
- Easy to read LED display.

Part No.	Description
473848	Standard Fan
473849	Standard Fan SELV

#### Lo-Carbon Tempra



The Vent-Axia Lo-Carbon Tempra is designed to fit in a 100mm diameter hole and is suitable for refurbished properties in kitchens, bathrooms, toilets or utility rooms.

- Up to 78% heat recovery.
- Near silent, discreet, energy efficient ventilation.

Part No.	Description
443312	Standard Fan with Pullcord
443310	with Timer

#### Lo-Carbon Response



The Lo-Carbon Response is a continuous running, constant volume dMEV unit with switched live and innovative digital display. Quiet running and with high pressure development, the Response is best in class.

- 64% energy saving compared to other centrifugal fans.
- IPX4 rated.

Part No.	Description	
404535	Standard Fan	
404876	with Timer + Pullcord	
404877	with Timer, Pullcord + Humidistat	

#### Lo-Carbon Sentinel Kinetic ACM 100-200



The Lo-Carbon Sentinel Kinetic models can be mounted vertically in a roof space, hallway cupboard, kitchen or within a kitchen cupboard. Ducting can be attached to the unit horizontally, vertically or both.

- Up to 90% heat recovery.
- Plug & play controls; Humidistat, Wireless Remote

Part No.	Description		
438342	Kinetic V (Non-summer Bypass)		
438222	Kinetic B (Summer Bypass)		
438319	Kinetic BH (Summer Bypass & Humidity Sensor)		
446756	Kinetic CWH L - White		
446757	Kinetic CSH L - Brushed Aluminium		
446758	Kinetic CWH R - White		
446759	Kinetic CSH R - Brushed Aluminium		

Cooker Hood - Summer Bypass only versions are also available.



A complete range of energy efficient Mixed Flow In-line fans that are now quieter, offer two and a half times the pressure of conventional axial fans and are dimensionally more compact, making them ideal for many ducted applications.

- IP44 rated.
- Operates in both vertical and horizontal positions

Part No.	Description
17104010	Standard Fan (100mm)
17104020	with Timer (100mm)
17106010	Standard Fan (150mm)
17106020	with Timer (150mm)
17108010	Standard Fan (200mm)
17108020	with Timer (200mm)

#### Traditional T-Series



The Traditional T-Series range offers to improve performance, lower running costs and maintain the T-Series' rugged reliability. A patented speed control pack is simply plugged in 1 of 3 positions to provide low, medium or boost speed matching the fan performance to the requirements of the installation.

 Patented electronic shutter system ensures quiet, trouble free operation.

Part No.	Description
TX6WW	6" Window model
TX7WW	7" Window model
TX9WW	9" Window model
TX12WW	12" Window model
TX6RF	6" Roof model
TX7RF	7" Roof model
TX9RF	9" Roof model
TX12RF	12" Roof model

Wall and panel model versions are also available

### Domestic & Commercial



#### AIR QUALITY INNOVATION

#### Domestic Ventilation

#### Simply Silent Contour Axial Fans



Other bathroom fans claim to be quiet. Only the Simply Silent™ family of bathroom and purpose-designed in-shower fans use unique, innovative Ghost™ Air Movement Technology to deliver near-silent running.

Fan noise comes from both the motor and the movement of air. To combat this,  $\mathsf{Ghost}^\mathsf{\scriptscriptstyle M}$   $\mathsf{Air}$ Movement Technology uses long-life silent running motors and precision engineered components to avoid mechanical noise, whilst advanced air flow management eliminates irregular air flow paths and turbulence.

The quitest intermittent bathroom fans on the market with a sleek and subtle design.

	Round Part No.	Description
C4S	C4R	Standard Fan
C4PS	C4PR	with Pullcord
C4TS	C4TR	with Timer
C4HTS	C4HTR	with Humidistat & Timer

#### Simply Silent Contour Continuously Running Fans

Our continuous bathroom and kitchen fan range combines all the benefits of the Simply Silent™ Contour with Intelligent Adaptiflow sensing, adjusting the fan speed intuitively to maintain a constant volume of extracted air.

Square Part No.		Description
Mains Voltage		
CV4S	CV4R	Constant Volume Fan
SELV Low Voltage		
LVCV4S	LVC4R	Constant Volume SELV Fan

#### Simply Silent Wall Kit

The revolutionary Simply Silent wall kit allows fuss free fitting of the outer grille from the inside. It really couldn't be easier.

Available in four different grille designs, the kit comes complete with wall tube.









Square Part No.		Description
SSWKWS	SSWKWR	White Wall Kit
SSWKBS	SSWKBR	Brown Wall Kit

#### Centrifugal Fans

#### Premier **DX** Series



The Premier DX range of centrifugal pressure developing fans is designed for bathroom, toilet and utility room installations where longer duct runs are required. They are also suitable for many commercial applications.

Part No.	Description
DX200	Single Speed Standard
DX200T	Single Speed with Timer
LVDX200T	Single Speed with Timer 12V
DX400	Twin Speed with Pullcord
DX400RS	Twin Speed Standard
DX400T	Twin Speed with Timer

#### Premier CF Series

The Premier CF20 range of centrifugal pressure developing fans is designed for condensation control in bathroom, toilet and utility room installations and especially suited to areas where longer duct runs are required.

Part No.	Description
CF20	Twin Speed with Pullcord
CF20T	Twin Speed with Timer & Pullcord
LVCF20	Twin Speed with Pullcord 12V
LVCF20T	Twin Speed with Timer & Pullcord 12V
CF40	Triple Speed with Timer & Pullcord
CF40RSTD	Triple Speed Remote Switch with Timer

#### Commercial Ventilation

#### GX Series Flush Mounting Wall/Window Axial Fans



The GX range of high performance extractor fans are purpose designed for use in kitchens, utility and bathrooms with direct ventilation to the outside. They can be window or panel mounted as supplied or wall mounted using an optional wall kit.

Part No.	Description	Size (")
GX6	Standard Fan	6
GX6T	Fan with Timer	6
GX6HT	Fan with Humidity & Timer	6
GXC6	Fan with Pullcord	6
GXC6T	Fan with Pullcord & Timer	6
GX9	Standard Fan	9
GXC9	Fan with Pullcord	9
GX12	Standard Fan	12

#### XID & XIPD In-Line Fans





The XID inline range is engineered for troublefree operation. Supplied with adjustable mounting brackets and terminal box. The XIDP range is suitable for applications where the unit will be seen - in wet areas such as kitchens, shower areas and a wide range of commercial situations. The moulded casing is designed to provide the best possible bellmouth entry.

Part No.	Description	Size
XID100	Metal Inline Fan	100mm Ø Duct
XID125	Metal Inline Fan	125mm Ø Duct
XID150	Metal Inline Fan	150mm Ø Duct
XID200	Metal Inline Fan	200mm Ø Duct
XID250	Metal Inline Fan	250mm Ø Duct
XID315	Metal Inline Fan	315mm Ø Duct
XIDP100	Plastic Inline Fan	100mm Ø Duct
XIDP125	Plastic Inline Fan	125mm Ø Duct
XIDP150	Plastic Inline Fan	150mm Ø Duct
XIDP200	Plastic Inline Fan	200mm Ø Duct
XIDP250	Plastic Inline Fan	250mm Ø Duct
XIDP315	Plastic Inline Fan	315mm Ø Duct

#### **Extract Systems**

Xplus MEV Series



Xplus MEV is a high performing central extract system designed to continuously extract stale, moist air from domestic kitchens, bathrooms and commercial wet rooms. Can also be used for commercial applications, where continuous extract is required.

Xcell MVHR Series



Xcell MCHR mechanical ventilation with heat recovery (MVHR) units with summer bypass. Features low energy EC motors, long life G4 filters and a counterflow heat recovery cell up to 90% efficient. Has a lightweight EPP construction that allows for floor or wall mounting.

# **Dimplex**

#### XLE Slimline Storage Heater



- Harnesses off-peak electricity for low running costs.
- Fan assisted to quickly, quietly and more effectively distribute heat
- Delivers variable, programmable room temperatures with three sevenday timer profiles.
- High-density cells dynamically store and use energy within a slimline design.

- Splash proof (IPX4 rated).
- Supplied with 40mm feet for weight distribution when secured to a wall, and two feet positions available.
- Slimline design that covers most traditional storage heater fixing marks.

#### Q-Rad



- Highly accurate electronic thermostat (to  $\pm$  0.2°C).
- Advanced touch control system offering temperature selection and pre-set programmes for maximum control with complete flexibility.
- 24-hour and 7-day timer control ensures suitability for domestic and commercial applications.
- · 'Eco-Start' delayed anticipatory control - the heater decides when to turn on to ensure target temperature is achieved at the selected time.
- Instant warmth through Dual-Element Technology, providing the perfect balance of convection and radiant heat.
- Open Window Technology automatically reduces output to prevent heat loss if a window is left open, thereby saving you
- Attractive styling to match the Quantum range of off-peak
- Splash proof (IPX4 rated).

Part No.	Output Rating
XLE050	500W
XLE070	700W
XLE100	1000W
XLE125	1250W
XLE150	1500W

Part No.	Output Rating
QRAD050	500W
QRAD075	750W
QRAD100	1000W
QRAD150	1500W
QRAD200	2000W

Quantum Energy System - the Electric Heating System that Adapts to its Environment

"Experience savings of up to £418 per annum when compared to a manual static storage system, and up to £975 per annum when replacing an electric convector or radiator system on standard tariff\*"

- Ultra slimline.
- Easy to install.
- Fully controllable remote RF digital thermostat.
- 2 towel rail supports for hanging towels.

Part No.	Output Rating	
QM050	500W	
QM070	700W	
QM100	1000W	
QM125	1250W	
QM150	1500W	

\*Based on 90m<sup>2</sup> 3-bed semi-detached house complying with 1960s' Building Regulations. Manual storage system comprises a mix of storage heaters plus direct acting convectors.



# **Dimplex**

#### **PLXE**



- with backlit LCD display.
- User programmable room temperatures with multiple seven-day timer profiles.
- Electronic thermostat accurate to within ± 0.2°C.
- Energy-saving technologies such as Adaptive Start and Open Window Detection.

Part No.

PLX050E

PLX075E

PLX100E

PLX125E

PLX150E

PLX200E

PLXC300E

- Forward facing louvered grille
- Splash proof for use in

**Output Rating** 

500W

750W

1000W

1250W

1500W

2000W

3000W

Slimling design that covers

- most traditional panel heater fixing marks.
- for optimum heat circulation.
- bathrooms (IP24 Rating).



- exceed 43°C, complying with NHS guidance notes.
- Highly accurate electronic thermostat (to  $\pm$  0.2°C) with frost protection.
- Advanced touch control system offering temperature selection and pre-set programmes for maximum control with complete flexibility.
- 24-hour and 7-day timer control ensures suitability for domestic and commercial applications.
- Energy-saving technologies such as Adaptive Start and Open Window Detection.
- Stylish compact and slimline
- Splash proof to IP24 for use in bathrooms.

Part No.	Output Rating
LST050	500W
LST075	750W
LST100	1000W
LST150	1500W

### Bathroom Panel Heater



- Available with a modern metal facia or tinted mirror effect with de-misting capability
- Convective element for fast and effective heat output compared to a towel rail
- Advanced controls with CapSense technology, graphical display for total flexibility of heating and highly accurate electronic thermostat (±0.2°C).

Part No.	Output Rating
BPH100G	1000W
BPH100M	1000W

#### Monterey Electronic Panel Heater



- Designer panel with upwards facing grille for optimum heat
- Seven-day timer and various user profiles such as 'holiday
- Energy saving technologies such as Adaptive Start and Open Window Detection.
- Advanced controls with CapSense technology and highly accurate electronic thermostat (±0.2°C).
- Easy-to-read LCD display for greater accessibility.
- Splash proof to IP24 for use in bathrooms.

Part No.	Output Rating
MFP050E	500W
MFP075E	750W
MFP100E	1000W
MFP150E	1500W
MFP200E	2000W

# **Dimplex**

#### Girona Electronic Panel Heater



- Sleek black or white glass facade
- Energy-saving technologies such as Adaptive Start and Open Window Detection.
- Advanced controls for total flexibility of heating and easyto-read LCD display for greater accessibility.
- Ultra-quiet operation.
- Pre-set background temperature at 5°C below thermostat setting and frost protection setting.
- Splash proof to IP24 for use in bathrooms.

Part No.	Output Rating
GFP050BE	500W
GFP075BE	750W
GFP100BE	1000W
GFP150BE	1500W
GFP200BE	2000W

#### Saletto Panel Heater



- design and virtually noiseless
- High levels of control built in with a sophisticated thermostat, accurate to  $\pm$ 0.3°C.
- Range of optional plug-in electronic timer modules: 24 hour digital timer, single-zone pilot wire programmer and runback timer.
- Pre-set background temperature at 5°C below thermostat and frost protection
- Splash proof (IPX4 rated), for use in bathroom or wet areas.
- Suitable for domestic and light commercial use.

Part No.	Output Rating
LPP050	500W
LPP075	750W
LPP100	1000W
LPP150	1500W

#### **TDTR** Towel Rail



- Easy and quick to install.
- Fluid filled for even heat distribution.
- Larger models will help to take the chill off a small bathroom or cloakroom.
- Compact, slimline design.
- Compatible with the Dimplex towel rail controllers FSC and RF ranges.

Part No.	Controls	Output Rating
TDTR175W	White	175W
TDTR350W	White	350W
TDTR175C	Chrome	120W
TDTR350C	Chrome	250W

#### FX20EIPX4 Downflow Heater

- Time period adjustable between 5 and 155 minutes on installation
- Heater can be manually switched off before time period
- Pull cord operation.
- Neon indicator.
- IPX4 rated.
- Identical footprint to current FX20 models, meaning that retro-fitting an IPX4 model is incredibly simple.



- off after a pre-set time period to prevent it being left on accidentally.
- 2kW or 1kW output selectable on installation.

Part No.	Output Rating
FX20EIPX4	2000W

#### FX20VE

- Energy-saving electronic timer automatically switches heater off after a pre-set time period to prevent it being left on accidentally.
- Time period adjustable between 5 and 155 minutes on installation.
- Heater can be manually switched off before time period expires.
- 2kW maximum output.



- 2kW or 1kW output selectable on installation.
- Pull cord operation.
- Neon indicator.

Part No.	Output Rating
FX20VE	2000W





- Variable thermostat for selection of room temperature.
- Maximum output of 2.4kW with switching for 800W and 1600W
- Model BFH24BWST has integral controls for ease of
- Model BFH24BWSR is supplied with a remote switch panel for positioning convenient to user.
- Fan only option for cool air circulation.
- All units are supplied with a choice of brown, white or stainless steel fascia's to suit any plinth unit.
- commercial use.

•	Neon	indicator	glows	when the	
	unit is	switched	on		

### • Suitable for domestic and light

•	Neon indicator	glows when the	
	unit is switched	on.	

#### Thermostatically controlled with frost and overheat protection. Choice of heat settings. 24 hour programmable

Black

Silver

Integrated carry handles

WF Fan

Convector

3kW manual or electronic models in black or silver. WFC Manual range has heat selection, accurate thermostatic control, fan only mode and frost protection setting.

WFE electronic range has auto heat selection for enhanced

electronic thermostatic control

and dual mode 24hr/5+2 day

electronic timer.

Part No.

WFE3TNB

WFE3TNS

Heaters

performance and economy,

for easy portability. Supplied with feet, cable and fitted plug.



Neon indicator showing mains

**Output Rating** 

1000/2000/3000W

1000/2000/3000W

Fine mesh filter reducing

connection.

airborne must.

Part No.	Features	<b>Output Rating</b>
DXC20		2000W
DXC20Ti	24 hour programmable timer	2000W
DXC30		3000W
DXC30Ti	24 hour programmable timer	3000W
DXC30FTi	Turbo fan and 24 hour programmable timer	3000W

### AC Over Door Heater

- New curved styling for modern interiors.
- On-board controller with seven day timer options, or Infra-red handheld remote control for extra convenience on the AC3RN
- Can be used with or without aluminium ceiling grille (AC3N).
- Full Heat, Half Heat and Fan Only settings.
- Adjustable airflow direction.
- Models AC3N, AC3RN and AC45N designed for single doorways.
- Model AC6N designed for double doorways.
- Model AC3CN comes as standard with wall control over full heat, half heat and fan only settings.

Part No.	Doorways	Output Rating
AC3N	Single	1500W/3000W
AC3RN	Single	1500/3000W
<b>AC45N</b> Single 2250 <sup>o</sup>		2250W/4500W
AC6N	Double	2250W/4500W

#### **Output Rating** Part No. **Controls** BFH24BWST Integral Controls 2400W Remote Switch Panel BFH24BWSR 2400W



- Designed for mounting up to
- Surface and recess models
- Electric, water and ambient models available.
- Suitable for 1m, 1.5m and 2m door widths
- Modular design allows easy installation of multiple air curtains together.
- Easy-fit bracket included as

- Built-in drop-rod mounting points.
- Adjustable air discharge.
- Reversible water coils for left or right hand connection.
- Electronic control system with wall mount control over fan speed, heat level and optional door sensors.
- Electronic fan run-on control.
- Dual door control.

staridard.		
Part No.	Door Width	Output Rating
CAB10E	1.0m	4500W/9000W
CAB15E	1.5m	6750W/13500W
CAB20E	2.0m	9000W/18000W
CAB10ER	1.0m	4500W/9000W
CAB15ER	1.5m	6750W/13500W
CAB20ER	2.0m	9000W/18000W



### **Electric Radiators**

# Electrorad

#### **Aeroflow**



Aeroflow has heating plates at the core of the radiator, coiled heating elements are embeded within the fireclay plates. Available in 7 sizes including a vertical mounted radiator (AF10) with outputs from 650w to 2500w featuring these energy saving features -

- Accurate built in (+/- 0.1 deg C) electronic thermostat.
- Digital 24/7 programmer.
- Adaptive start function.
- Open window sensing.
- 30 year guarantee on radiator body and heating plates, 2 years on the electronics.
- Lot 20 compliant.
- Wi-Fi enabled for control on Smartphone or tablet via optional Wi-Fi gateway with free App.

Part No.	Rating	Dimensions HxLxD (mm)	Weight (Kg)
AF01	650	615x380x90	17
AF03	1300	615x680x90	30
AF05	2000	615x980x90	45
AF07	2500	615x1280x90	55
AF10	1600	1250x380x91	34
AF12	1200	325x980x90	25
AF14	2000	325x1580x90	40
AeroGate	Wi-Fi Gateway		

#### Digi-Line



Digi-Line is an electric dynamic fluid filled radiator without the need for a circulation pump or moving parts. Available in 20 sizes with outputs from 250w to 2000w in single or double panel versions featuring these energy saving features -

- Accurate built in (+/- 0.1 deg C) electronic thermostat.
- Digital 24/7 programmer.
- Adaptive start function.
- Open window sensing.
- 10 year guarantee on radiator, 2 years on the electronics.
- Lot 20 compliant.

•	Built in RF receiver enables
	central programming and
	control from our stand alone
	4 zone RF programmer or
	Touch screen controller. The
	Touch E3 controller can be
	used as Wi-Fi gateway for
	control on Smartphone or
	Tablet with free App.

Part No.	Rating	Dimensions HxLxD (mm)	Weight (Kg)					
DE30SC40	250	300×400×60	6					
DE30SC80	500	300×800×60	10					
DE30SC110	750	300×1100×60	13					
DE30SC150	1000	300×1500×60	17					
DE50SC55	500	500×550×60	11					
DE50SC80	750	500×800×60	15					
DE50SC105	1000	500x1000x60	19					
DE50SC130	1250	500×1300× 60	23					
DE30DX50	500	300×500×80	11					
DE30DX80	750	300×800×80	15					
DE30DX100	1000	300×1000×80	20					
DE30DX130	1250	300×1300×80	25					
DE30DX160	1500	300×1600×80	30					
DE30DX200	2000	300×2000×80	36					
DE50DX40	500	500×400×80	14					
DE50DX50	750	500×500×80	17					
DE50DX65	1000	500×650×80	20					
DE50DX80	1250	500x800x80	24					
DE50DX95	1500	500x950x80	30					
DE50DX125	2000	500x1250x80	37					
	Wire	less RF Programmer						
TouchE3 Touchscreen and app								

### Electric Radiators



#### Vanguard





Vanguard is an aluminium radiator with a ceramic core, available in 4 sizes with outputs from 750w to 2000w featuring these energy

- Accurate built in (+/- 0.1 deg C) electronic thermostat.
- Digital 24/7 programmer.
- Adaptive start function.
- Open window sensing.
- Built in energy monitor.
- 5 year guarantee on radiator body and heating plates, 2 years on the electronics.
- Lot 20 compliant.

Part No.	Rating	Dimensions HxLxD (mm)	Weight (Kg)
VA750	750	575x415x95	11
VA1200	1200	575x575x95	13
VA1500	1500	575x735x95	17
VA2000	2000	575x895x95	21

#### Towel Rails

- A range of towel rails with electronic controls and optional infra-red control.
- Ambient temperature control.
- Digital 24/7 programmer.



Part No.	Rating	Dimensions HxLxD (mm)	Weight (Kg)				
White							
T400Pw	400	800×500×80	80				
T700Pw	700	1200×500×80	80				
Chrome							
T400Pc	400	800×500×80	80				
T700Pc	700	1200×500×80	80				
Infra-red Remote also available							

#### Vanguard WiFi



- Accurate built in (+/- 0.1 deg C) electronic thermostat.
- Digital 24/7 programmer.
- Adaptive start function. Open window sensing.
- Built in energy monitor.
- RF receiver enabling remote control via Wi-Fi Gateway and free app.
- 5 year guarantee on radiator body and heating plates, 2 years on the electronics.
- Geo location via the app.
- Voice control through Amazon Alexa.
- Lot 20 compliant.

Part No.	Rating	Dimensions HxLxD (mm)	Weight (Kg)				
VA750W	750	575x415x95	11				
VA1200W	1200	575x575x95	13				
VA1500W	1500	575x735x95	17				
VA2000W	2000	575x895x95	21				
Wi-Fi Multilink Gateway	Enables connection of up to 31 radiators to smartphone / tablet app						

#### Smartpanel



- electronic thermostat.
- Digital 24/7 programmer.
- Adaptive start function.
- Built in energy monitor.
- Lot 20 compliant.

Part No.	Rating	Dimensions HxLxD (mm)	Weight (Kg)
PL0600D	600	450×425×80	7
PL1200D	1200	450×585×80	8.5
PL1500D	1500	450×745×80	9
PL2000D	2000	450x1065x80	10

### Storage Heaters





#### **NEW FAMILY-**

#### **SMART STORAGE HEATERS**



### Ecombi HHR



High Heat Retention storage heater.

IEM smart heating management to reduce running costs.

- ✓ FULLY PROGRAMMABLE
- ✓ CONTROLLABLE

- ✓ OPEN WINDOW DETECTION
- ✓ SAP CATEGORY COMPLIANT







## Ecombi **SSH**



Smart Storage Heater.

IEM smart heating management to reduce running costs.

- ✓ FULLY PROGRAMMABLE
- ✓ INTERNET CONTROLLABLE

Ecombi HHR & Ecombi SSH - Both Single Power Supply Capable

### **Electric Radiators**





- NEW -

**ELECTRIC RADIATOR** 



FULLY PROGRAMMABLE DIGITAL INERTIA RADIATOR

PROGRAMMABLE • ADAPTIVE START CONTROL • OPEN WINDOW DETECTION • DRY TECHNOLOGY



Manufacturing Excellence

\*10 year guarantee consists of a 10 year body and 5 year electronics warranty



# HAVERLAND'

#### **ULTRAD**

#### Main features:

- The ultra-smart electric radiator.
- Easy & quick installation.
- Sealed for life -No maintenance required.
- Reduces energy, saves money.



Part No.	Elements	Output	Voltage	IP	Dimensions WxDxH	Weight
ULTRAD-3	3	500W	230V	24	422x100x582mm	9.0kg
ULTRAD-5	5	750W	230V	24	622x100x582mm	13.0kg
ULTRAD-6	6	1000W	230V	24	722x100x582mm	15.0kg
ULTRAD-8	8	1250W	230V	24	922x100x582mm	19.0kg
ULTRAD-9	9	1500W	230V	24	1022x100x582mm	21.0kg

Part No.	Elements	Output	Voltage	IP	Dimensions WxDxH	Weight
ULTRAD-3	3	500W	230V	24	422x100x582mm	9.0kg
ULTRAD-5	5	750W	230V	24	622x100x582mm	13.0kg
ULTRAD-6	6	1000W	230V	24	722x100x582mm	15.0kg
ULTRAD-8	8	1250W	230V	24	922x100x582mm	19.0kg
ULTRAD-9	9	1500W	230V	24	1022x100x582mm	21.0kg

#### **XTAL**

#### Main features:

- Ultra slimline.
- Easy to install
- Fully controllable remote RF digital thermostat.
- 2 towel rail supports for hanging towels.



Part No.	Colour	Output	Voltage	IP	Dimensions WxDxH	Weight
XTAL 4N	Black	400W	230V	34	480x140x840mm	12.5kg
XTAL 6N	Black	600W	230V	34	580x140x1090mm	18.0kg
XTAL 4B	Aquamarine	400W	230V	34	480x140x840mm	12.5kg
XTAL 6B	Aquamarine	600W	230V	34	580x140x1090mm	18.0kg

#### **RCTT**

#### Main features:

- Daily programming, hour by hour.
- Fully controllable digital thermostat.
- Adaptative start control.
- Manual programming function.



Part No.	Elements	Output	Voltage	IP	Dimensions WxDxH	Weight
RC 4 TT	4	500W	230V	24	484x100x572mm	8.5kg
RC 6 TT	6	750W	230V	24	617x100x572mm	11.5kg
RC 8 TT	8	1000W	230V	24	750x100x572mm	14.5kg
RC 10 TT	10	1250W	230V	24	903x100x572mm	18.0kg
RC 12 TT	12	1500W	230V	24	1036x100x572mm	22.0kg

#### **RCBL**

#### Main features:

- Specially designed for dwarf walls.
- Energy monitoring feature.
- Digitally controlled electronic thermostat.



Part No.	Elements	Output	Voltage	IP	Dimensions WxDxH	Weight
RC11BL	11	1250W	230V	X2	1018x80x378mm	15.5kg
RC13BL	13	1500W	230V	X2	1178x80x378mm	18.0kg

#### TE - TE425E/TE700E

#### Main features:

- Electronic thermostat.
- LCD infrared remote programmer.
- Daily temperature programming.
- Safety limiter.



Part No.	Elements	Output	Voltage	IP	Dimensions WxDxH	Weight
TE-425-E	17	425W	230V	44	540x37x840mm	11.5kg
TE-700-E	25	700W	230V	44	540x37x1260mm	17.0kg
TE-700-I	25	700W	230V	44	540x37x1260mm	17.0kg

#### **RCTTi**

#### Main features:

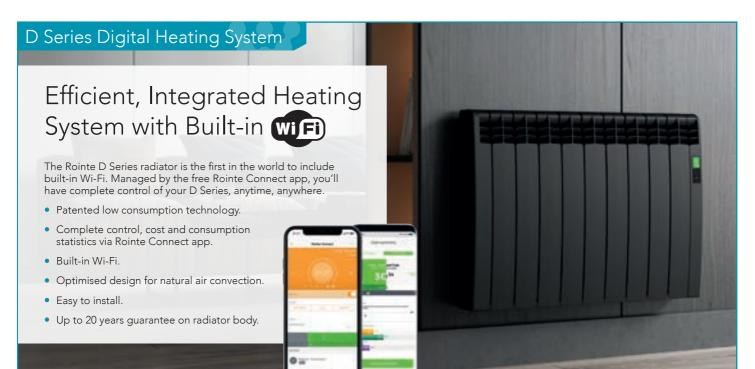
- Fully controllable digital thermostat.
- Manual programming function.
- Daily programming, hour by hour.
- Natural stone resistance with high thermal inertia.



Part No.	Elements	Output	Voltage	IP	Dimensions WxDxH	Weight
RC8TTinerzia	8	1200W	230V	20	750x100x572mm	19.0kg
RC10TTinerzia	10	1500W	230V	20	903x100x572mm	23.5kg
RC12TTinerzia	12	1800W	230V	20	1036x100x572mm	28.0kg

### Efficient Space Heating





#### D Series radiators with



- 100% slim line aluminium.
- Natural air convection.
- Energy saving functions.
- Touch control panel.
- Built-in Wi-Fi.
- 24/7 programming.



Part No.	Finish	IP Rating	Nominal Power	No. of	Dimensions
				Elements	WxH (mm)
White Finish					
DIW0330RAD	White	IP24C	330 W	3	350 x 585
DIW0550RAD	White	IP24C	550 W	5	510 x 585
DIW0770RAD	White	IP24C	770 W	7	675 x 585
DIW0990RAD	White	IP24C	990 W	9	835 x 585
DIW1210RAD	White	IP24C	1,210 W	11	992 x 585
DIW1430RAD	White	IP24C	1,430 W	13	1,160 x 585
DIW1600RAD	White	IP24C	1,600 W	15	1,320 x 585
<b>Graphite Finish</b>	ı				
DIB0330RAD	Graphite	IP24C	330 W	3	350 x 585
DIB0550RAD	Graphite	IP24C	550 W	5	510 x 585
DIB0770RAD	Graphite	IP24C	770 W	7	675 x 585
DIB0990RAD	Graphite	IP24C	990 W	9	835 x 585
DIB1210RAD	Graphite	IP24C	1,210 W	11	992 x 585
DIB1430RAD	Graphite	IP24C	1,430 W	13	1,160 x 585
DIB1600RAD	Graphite	IP24C	1,600 W	15	1,320 x 585
RAL Colour Fin	ish				
DIR0330RAD	RAL	IP24C	330 W	3	350 x 585
DIR0550RAD	RAL	IP24C	550 W	5	510 x 585
DIR0770RAD	RAL	IP24C	770 W	7	675 x 585
DIR0990RAD	RAL	IP24C	990 W	9	835 x 585
DIR1210RAD	RAL	IP24C	1,210 W	11	992 x 585
DIR1430RAD	RAL	IP24C	1,430 W	13	1,160 x 585
DIR1600RAD	RAL	IP24C	1,600 W	15	1,320 x 585

#### D Series towel rails with





Energy saving functions.

Touch control panel.





Part No.	Finish	IP Rating	Nominal Power	Dimensions (mm)
White Finish				
DTI030SEW	White	IP44	300 W	W 500 x H 843
DTI045SEW	White	IP44	450 W	W 500 x H 1,161
DTI060SEW	White	IP44	600 W	W 500 x H 1,475
DTI075SEW	White	IP44	750 W	W 500 x H 1,797
<b>Graphite Finis</b>	sh			
DTI030SEB	Graphite	IP44	300 W	W 500 x H 843
DTI045SEB	Graphite	IP44	450 W	W 500 x H 1,161
DTI060SEB	Graphite	IP44	600 W	W 500 x H 1,475
DTI075SEB	Graphite	IP44	750 W	W 500 x H 1,797
Chrome Finish	1			
DTI030SEC	Chrome	IP44	300 W	W 500 x H 843
DTI045SEC	Chrome	IP44	300 W	W 500 x H 1,161
DTI060SEC	Chrome	IP44	450 W	W 500 x H 1,475
DTI075SEC	Chrome	IP44	600 W	W 500 x H 1,797
RAL Colour Fi	nish			
DTI030SER	RAL	IP44	300 W	W 500 x H 843
DTI045SER	RAL	IP44	450 W	W 500 x H 1,161
DTI060SER	RAL	IP44	600 W	W 500 x H 1,475
DTI075SER	RAL	IP44	750 W	W 500 x H 1,797

### Efficient Electric Heating



#### KYROS Digital Heating System

The second-generation KYROS range now includes smart energy software with four lifestyle programs already installed. You'll be able to reap the benefits of advanced functions that are accessible 24 hours a day, 7 days a week. From low consumption to high quality and different aesthetic finishes to impressive visual menus, the improved KYROS range has everything you need.





#### Remote Controls

Part No.	Description				
ACMI120	AIR Control Remote - White				
ACMIB120	AIR Control Remote - Black				
BCMI120	BASIC Control Remote				

#### **KYROS** radiators

- Natural air convection.
- Energy saving functions.
- 24/7 programming.
- 4 pre-installed programs.
- Easy to install.



Part No.	Finish	IP Rating	Nominal Power	No. of Elements	Dimensions (mm)
Regular Range					
KRI0330RAD3	White	IP24C	330 W	3	W 350 x H 580
KRI0550RAD3	White	IP24C	550 W	5	W 520 x H 580
KRI0770RAD3	White	IP24C	770 W	7	W 690 x H 580
KRI0990RAD3	White	IP24C	990 W	9	W 840 x H 580
KRI1210RAD3	White	IP24C	1,210 W	11	W 1,010 x H 580
KRI1430RAD3	White	IP24C	1,430 W	13	W 1,180 x H 580
KRI1600RAD3	White	IP24C	1,600 W	15	W 1,330 x H 580
Conservatory R	ange				
KRI1100RAD3	White	IP24C	1,100 W	11	W 1,010 x H 420
KRI1200RAD3	White	IP24C	1,300 W	13	W 1,180 x H 420
KRI1500RAD3	White	IP24C	1,500 W	15	W 1,330 x H 420





#### KYROS towel rails

- Straight bar design with steel body.
- 2-Hour boost function.
- Energy saving functions.
- 4 pre-installed programs.



Part No.	Finish	IP Rating	Nominal Power	Dimensions (mm)
White Finish				
KTI030SEB3	White	IP44	300 W	W 500 x H 900
KTI050SEB3	White	IP44	500 W	W 500 x H 1,300
KTI075SEB3	White	IP44	750 W	W 500 x H 1,700
KTI100SEB3	White	IP44	1,000 W	W 500 x H 1,900
<b>Chrome Finish</b>				
KTI030SEC3	Chrome	IP44	300 W	W 500 x H 900
KTI050SEC3	Chrome	IP44	300 W	W 500 x H 1,300
KTI075SEC3	Chrome	IP44	500 W	W 500 x H 1,700
KTI100SEC3	Chrome	IP44	750 W	W 500 x H 1,900



**SMART & EASY** Touch thermostats available.



#### Atria Ultra-thin underfloor heating system

- Thinnest system on the market at only 1.8mm cable thickness.
- Suitable for ceramic/tiled floors.
- BEAB approved heating elements.
- 10 years guarantee on heating mesh and free replacement if damaged during installation.

Part No.	Area (m²)	Watts (W)
MSIECT010	1	150
MSIECT015	1.5	225
MSIECT020	2	300
MSIECT025	2.5	375
MSIECT030	3	450
MSIECT035	3.5	525
MSIECT040	4	600
MSIECT045	4.5	675
MSIECT050	5	750
MSIECT060	6	900
MSIECT070	7	1,050
MSIECT080	8	1,200
MSIECT090	9	1,350
MSIECT0100	10	1,500
MSIECT0110	11	1,650
MSIECT0120	12	1,800
MSIECT0150	15	2,400

\*Atria ultra-thin only can be installed on ceramic floors. Other systems are available for wooden or carpet flooring.

### Efficient Space Heating







#### Zehnder

Zehnder UK is a subsidiary of Zehnder Group headquartered in Switzerland. As a leading manufacturer of designer radiators, towel rails and ventilation systems Zehnder takes pride in ensuring design and innovation is at the heart of every product which is designed and developed.

#### Zehnder Aura Electric

- Simple on/off fitting available
- Thermostatic control version available
- Elegant design in high-quality
- D-profile header tube creates harmonious design
- Chrome finish



Part No.	Watts	Size mm	Colour				
Chrome finish - Simple	Chrome finish - Simple Electric Immersion Heater						
PBECZ-080-40/F	150	821 x 400	Chrome				
PBECZ-090-50/F	200	941 x 500	Chrome				
PBECZ-120-50/F	300	1261 x 500	Chrome				
PBECZ-120-60/F	400	1261 x 600	Chrome				
PBECZ-180-50/F	500	1901 x 500	Chrome				
Chrome finish - Thermostatic Control							
PBECZ-120-50/WF	300	1800 x 600	Chrome				
PBECZ-120-60/WF	400	1287 x 600	Chrome				

#### Zehnder Subway Electric

- Distinctive design ideally blends with modern bathrooms
- Available in 52 Zehnder Colours
- User-friendly control device allows simple operation
- Customisable daily and weekly programmes for convenient, on-demand operation
- Simple immersion heater or radio frequency options available
- Rear mounted brackets allowing for increased hanging space



Part No.	Watts	Size mm				
White Finish - Simple Electric Immersion Heater						
SUBE-130-045/F	500	1261 x 450				
SUBE-150-045/F	600	1549 x 450				
SUBE-150-060/F	750	1549 x 600				
SUBE-180-060/F	900	1837 x 600				
White Finish - Radio Fre	quency Remote Progra	mmer				
SUBE-130-045/GF	500	1261 x 450				
SUBE-150-045/GF	600	1549 x 450				
SUBE-150-060/GF	750	1549 x 600				
SUBE-180-060/GF	900	1837 x 600				
<b>Chrome Finish - Simple</b>	Electric Immersion Heat	er				
SUBEC-130-045/F	300	1261 x 450				
SUBEC-150-045/F	300	1549 x 450				
SUBEC-150-060/F	500	1549 x 600				
SUBEC-180-060/F	600	1837 x 600				
Chrome Finish - Radio Frequency Remote Programmer						
SUBEC-130-045/GF	300	1351 x 450				
SUBEC-150-045/GF	300	1549 x 450				
SUBEC-150-060/GF	500	1549 x 600				
SUBEC-180-060/GF	600	1837 x 600				

#### Zehnder Alura Electric

- User-friendly control panel allows simple operation
- Simple operation due to three pre-defined heating programmes
- Energy-efficient and comfortable heating with innovative "open window detection"
- Operation on demand with energy consumption indicator
- Available in White
- EcoDesign Compliant



	The state of the s	THE RESERVE TO A SECOND
Part No.	Watts	Size mm
ALE-050-036/F	500	575 x 372
ALE-075-046/F	750	575 x 472
ALE-100-056/F	1000	575 x 572
ALE-125-076/F	1250	575 x 772
ALE-150-086/F	1500	575 x 872
ALE-200-116/F	2000	575x 1172

#### Zehnder Roda Spa Asymmetrical

- Varied tube arrangement offers flexible use
- Operation as needed thanks to daily and weekly timer function
- Electric operation provides warm towels and comfortable rooms all year round
- Energy-efficient and comfortable heating
- EcoDesign Compliant
- Available in 52 Zehnder colours





D-CLONCO. 4						
Part No.	Watts	Size mm	Colour			
White finish - Simple E	lectric Immersion	n Heater				
ROFEL-080-55/GF	500	826 x 500	White			
ROFEL-120-55/GF	750	1206 x 550	White			
ROFEL-170-55/GF	1000	1699 x 550	White			
White finish - Radio Fr	White finish - Radio Frequency Remote Programmer					
ROFER-080-55/GF	500	826 x 500	White			
ROFER-120-55/GF	750	1206 x 550	White			
ROFER-170-55/GF	1000	1699 x 550	White			

### **Underfloor Heating**





The 160W/sqm is a professional fast to fit system designed to provide energy efficient floor warming in all rooms, and a full heating system in well insulated areas. This award winning electric underfloor heating mat has the additional benefit that it can be used beneath virtually any type of floor covering if covered with a levelling compound, ensuring luxurious warm floors whatever your chosen floor finish. The 200W/sqm is designed to provide sole heating in conservatories and other high loss rooms under tile or natural stone floors.

Part No.	Size Width x	Approx
4.400.44	Length (m)	Coverage m <sup>2</sup>
160W/sqm	0 F 1 4	0.7
PKM-160-0070 PKM-160-0110	0.5 x 1.4m 0.5 x 2.2m	0.7 1.1
PKM-160-0110	0.5 x 3.0m	1.5
PKM-160-0200	0.5 x 4.0m	2.0
PKM-160-0230	0.5 x 4.6m	2.3
PKM-160-0280	0.5 x 5.6m	2.8
PKM-160-0310	0.5 x 6.2m	3.1
PKM-160-0370	0.5 x 7.4m	3.7
PKM-160-0390	0.5 x 7.8m	3.9
PKM-160-0440	0.5 x 8.8m	4.4
PKM-160-0470	0.5 x 9.4m	4.7
PKM-160-0520	0.5 x 10.4m	5.2
PKM-160-0560	0.5 x 11.2m	5.6
PKM-160-0620	0.5 x 12.4m	6.2
PKM-160-0680	0.5 x 13.6m	6.8
PKM-160-0770	0.5 x 15.4m	7.7
PKM-160-0830	0.5 x 16.6m	8.3
PKM-160-0870	0.5 x 17.4m	8.7
PKM-160-0980	0.5 x 19.6m	9.8
PKM-160-1040	0.5 x 20.8m	10.4
PKM-160-1160	0.5 x 23.2m	11.6
PKM-160-1280	0.5 x 25.6m	12.8
PKM-160-1470	0.5 x 29.4m	14.7
200W/sqm		
PKM-200-0060	0.5 x 1.2m	0.6
PKM-200-0100	0.5 x 2.0m	1.0
PKM-200-0160	0.5 x 3.2m	1.6
PKM-200-0200	0.5 x 4.0m	2.0
PKM-200-0260	0.5 x 5.2m	2.6
PKM-200-0280	0.5 x 5.6m	2.8
PKM-200-0350	0.5 x 7.0m	3.5
PKM-200-0420	0.5 x 8.4m	4.2
PKM-200-0540	$0.5 \times 10.8 m$	5.4
PKM-200-0600	$0.5 \times 12.0 \text{m}$	6.0
PKM-200-0670	0.5 x 13.4m	6.7
PKM-200-0750	0.5 x 15.0m	7.5
PKM-200-0890	0.5 x 17.8m	8.9
PKM-200-0990	0.5 x 19.7m	9.9
PKM-200-1320	0.5 x 26.4m	13.2

#### 150W Combymat System



The 150W Combymat system is quick and easy to install, without the need for levelling compound. This system can provide sole source heating under a wide range of floor finishes including floating laminate or engineered boards and when combined with overlay boards carpet or vinyl. All Combymats need to be fitted onto 6mm foam underlay using aluminium tape to ensure heat spreads evenly across the floor.

Further information: All mats are 0.5m wide, Lifetime warranty, 240V, IPX7 rated, CE marked, 17th Edition Compliant, Made in Denmark.

Part No.	Length	Wattage	Coverage
	(m)	(W/m²)	(m)
CBM-150-0100	2.0	150	1.0
CBM-150-0150	3.0	225	1.5
CBM-150-0200	4.0	300	2.0
CBM-150-0250	5.0	375	2.5
CBM-150-0300	6.0	450	3.0
CBM-150-0350	7.0	525	3.5
CBM-150-0400	8.0	600	4.0
CBM-150-0450	9.0	675	4.5
CBM-150-0500	10.0	750	5.0
CBM-150-0600	12.0	900	6.0
CBM-150-0700	14.0	1050	7.0
CBM-150-0800	16.0	1200	8.0
CBM-150-0900	18.0	1350	9.0
CBM-150-1000	20.0	1500	10.0
CBM-150-1200	24.0	1800	12.0
CBM-150-1500	30.0	2250	15.0

#### Thermal Insulation Board



Heat Mat underfloor heating insulation boards will boost energy efficiency, increase warm-up time and reduce running-costs. Thermal insulation boards are waterproof and constructed with a concrete exterior for added strength. They minimise downward heat loss and help to spread the heat evenly over the floor. The boards are suitable for nearly all sub-floors and available in 4mm, 6mm, 10mm or 20mm thicknesses.

Further information: 4,6,10 or 20mm thicknesses available, made in the UK, BBA approved, all boards are 1.2 in length x 0.6m.

Part No.	Coverage (m)	Thickness (mm)	Pack Size (Boards)
TTB-004-4PCK	2.88	4	4
TTB-004-5PCK	3.60	4	5
TTB-006-5PCK	3.60	6	5
TTB-006-6PCK	4.32	6	6
TTB-006-7PCK	5.04	6	7
TTB-006-8PCK	5.76	6	8
TTB-010-4PCK	2.88	10	4
TTB-010-5PCK	3.60	10	5
TTB-010-6PCK	4.32	10	6
TTB-010-7PCK	5.04	10	7
TTB-020-0004	3.60	20	5
TTB-111-0090	Thermal insulation Board Reinforcement Tape - 90m Roll for 8m² of Boards		
TTB-111-1000	Screws and Washers for Fixing 6mm and 10mm Boards onto Floorboards (50 per pack - enough for 3 boards)		

#### **Thermostats**

Heat Mat's NGTouch thermostat is a full colour touchscreen controller. The NGTouch is simple to install and operate. The thermostat can be pre-programmed for 4 or 6 heating events per day to suit a homeowner's lifestyle. The NGTouch is available with stylish square frames in premium materials such as stainless steel, chrome or glass.

- Simple to set up and operate.
- Monitors energy use.
- Eco-mode for energy saving.
- Includes holiday mode, comfort mode, boost and frost protection.
- WiFi version available, control your UFH from an app.





Further information: Lifetime warranty, Lot 20 Compliant, BEAB Approved, 16 Amp, 17th Edition compliant, Made in Denmark

Part No.	Description	
NGT-2.0-STND	Polar White with Colour Touchscreen - 16A	
NGT-2.0-SILV	Silver with Colour Touchscreen - 16A	
NGT-2.0-BLCK	Gloss Black with Colour Touchscreen - 16A	
NGT-2.0-WiFi	WiFi Enabled NGTouch Thermostat	

### **Underfloor Heating**





The FlexHeat range is suitable for installation under a variety of floor coverings including tiles, laminate, wood, vinyl and carpet.

### FlexHeat by **Heat Mat Underfloor Heating**



Heat Mat Underfloor Heating is:

- Easy to install.
- Great value for money.
- Cables and mats covered by 10-year warranties.
- Thermostats covered by extended warranties.
- Maintenance free.
- Mix and match sizes.
- Constructed with a 3mm cable for low build height.
- Made in Europe.
- Independently approved.

The range is underpinned by Heat Mat's expertise and commitment to safety. You can trust Heat Mat to provide reliable, quality underfloor heating.

#### 150W/m<sup>2</sup> Heating Mats

High power dual conductor undertile heating mats

Part No.	Unit Power (kW)	Length (m)	Coverage
UFMAT010	0.15	1.0	2m x 0.5m
UFMAT015	0.22	1.5	3m x 0.5m
UFMAT020	0.30	2.0	4m x 0.5m
UFMAT025	0.37	2.5	5m x 0.5m
UFMAT030	0.45	3.0	6m x 0.5m
UFMAT040	0.60	4.0	8m x 0.5m
UFMAT050	0.75	5.0	10m x 0.5m
UFMAT060	0.90	6.0	12m x 0.5m
UFMAT070	1.05	7.0	14m x 0.5m
UFMAT080	1.20	8.0	16m x 0.5m
UFMAT090	1.35	9.0	18m x 0.5m
UFMAT100	1.50	10.0	20m x 0.5m

#### Underfloor Heating Cable

Ideally suited to small/complicated areas or where a higher output is required.

Part No.	Unit Power (kW)	Area (m²)	Size
UFCAB200	0.20	11.8	1.0 - 1.5
UFCAB300	0.30	17.6	1.6 - 2.2
UFCAB400	0.40	23.5	2.3 - 3.0
UFCAB600	0.60	35.3	3.1 - 4.4
UFCAB800	0.80	47.1	4.5 - 5.9
UFCAB1200	1.20	70.6	7.0 - 8.4

#### Programmable Thermostats

Part No.	Description
UFSTAT00	Thermostat 3600W - 16A
UFSTAT10	Thermostat 3600W - 16A

#### Mirror Demisters

Heat Mat's range of mirror demister pads keep bathroom mirrors steam free. A wide range of sizes are available including a 12V version. Sizes can be mixed and matched to provide the perfect coverage every time. They are simple to fit and can be wired through the lighting circuit.

Further information: Lifetime Warranty, 230v, IP44 rated, BEAB Approved. 17th Edition Compliant, Made in the UK.



Part No.	Size (mm)	Wattage
MRH-274-0150	274 x 150	7W
MRH-274-0265	274 x 265	15W
MRH-274-0584	274 x 584	25W
MRH-300-0800	300 × 800	48W
MRH-400-0450	400 x 450	36W
MRH-524-0520	524 x 520	50W
MRH-524-0785	524 x 785	W08
MRH-524-1040	524 x 1040	100W
MRH-524-1505	524 x 1505	150W

#### Ice & Snow Melting Systems

#### Driveway, Walkway & Ramp Heating

The robust heating wire systems are suitable to protect driveways, car parks, pathways, steps, loading ramps and bridges. When used in conjunction with intelligent thermostats they provide an energy efficient and fully automated heating system. Heat Mat's Scandinavian designed Ice & Snow melting systems can be used beneath virtually any surface to ensure it remains free from dangerous ice and snow build-up.

#### Roof & Gutter Heating

A complete range of heating cables, thermostats and fitting accessories, to provide fully automated protection against dangerous ice and snow build-up on roofs and in gutters. Roof heating systems are suitable for ensuring ice and snow build-up does not block drainage channels and gutters and prevents subsequent water ingress into buildings; systems can also be designed to ensure roof-based fire-escapes and walkways are kept free.

#### Trace Heating & Pipe Protection

Trace heating cables provide focused and controllable heat to prevent pipes and gutters from freezing, or to maintain process temperatures. The major benefits of Trace heating are that the specialist cables 'self-regulate' their temperature (so they cannot overheat) and they can also be cut to length during installation, to ensure the perfect fit, every time.

Contact Heat Mat to discuss your project on 01444 247020 or email tech@heatmat.co.uk

### Heating Controls



#### 4iE® Smart Wifi Thermostat



The 4iE® is designed to look great in any home décor with glass effect front faces and bevelled chrome edges that reflect wall colours. Your  $4iE^{\scriptsize{\circledR}}$  can also be customised with vinyl overlays to and personal wallpapers.



#### Always at the Right Temperature, Home or Away

Using SmartGeo<sup>™</sup>, your 4iE® works with your smartphone to ensure your home is always comfortable when you arrive, whilst using the most efficient temperatures when you are away. If you want to use a conventional program or just want to make a quick change, the MyHeating $^{\mathsf{m}}$  app is simple and easy to use.

The most efficient settings for your home The 4iE® learns how you use your heating and the unique way your home responds to changes in temperature to calculate more efficient settings.

#### Automatically on the Best Energy Tariff, Year after Year

Using AutoSwitch™ the 4iE® can find you lower energy tariffs and automatically switch you to the best deal. Saving on average £210 per year.

(Source: CMA, June 2016).





#### Now you can use the innovative 4iE® with your Central Heating System

The Warmup +Kit works with the 4iE® (sold separately) to bring the energy and money saving features of the 4iE to your entire central heating system. The +Kit receiver unit simply connects to the boiler and communicates wirelessly with the 4iE®, which can be placed anywhere in the home.

#### Warmup 3iE® **Energy-Monitor Thermostat**



Designed by Warmup®, the 3iE® Energy-Monitor Thermostat was the first programmable thermostat to come with Active Energy Management<sup>™</sup> prompting users to save up to 10% on energy bills.

#### Tempo Digital **Thermostat**



The elegant Tempo thermostat enables home-owners to setup their heating programme effortlessly in seconds.





The DCM-PRO is the fastest way to install a heated decoupling system in all areas; in fact, 40% faster than standard underfloor heating membranes. The self-adhesive underside acts as a self-healing decoupling layer and eliminates the need for an adhesive layer, reducing both time and costs.







Output	230W/m <sup>2</sup>	150W/m²	115W/m²
Spacing	60mm	90mm*	120mm
Castellations	2	3	4

Part No.	Area Covered	Area Covered	Area Covered
DCM-C-1	$0.7m^{2}$	1.0m <sup>2</sup>	1.3m <sup>2</sup>
DCM-C-1.5	1.0m <sup>2</sup>	1.5m <sup>2</sup>	$2.0m^{2}$
DCM-C-2	1.3m <sup>2</sup>	$2.0m^2$	$2.7m^2$
DCM-C-2.5	1.7m <sup>2</sup>	2.5m <sup>2</sup>	3.3m <sup>2</sup>
DCM-C-3	2.0m <sup>2</sup>	$3.0m^2$	4.0m <sup>2</sup>
DCM-C-3.5	$2.3m^2$	$3.5m^2$	4.7m <sup>2</sup>
DCM-C-4	$2.7m^2$	$4.0m^{2}$	5.3m <sup>2</sup>
DCM-C-4.5	$3.0m^{2}$	4.5m <sup>2</sup>	6.0m <sup>2</sup>
DCM-C-5	$3.3m^2$	5.0m <sup>2</sup>	6.7m <sup>2</sup>
DCM-C-6	4.0m <sup>2</sup>	6.0m <sup>2</sup>	8.0m <sup>2</sup>
DCM-C-7	4.7m <sup>2</sup>	$7.0m^{2}$	9.3m <sup>2</sup>
DCM-C-8	5.3m <sup>2</sup>	8.0m <sup>2</sup>	10.7m <sup>2</sup>
DCM-C-9	6.0m <sup>2</sup>	9.0m <sup>2</sup>	12.0m <sup>2</sup>
DCM-C-10	6.7m <sup>2</sup>	10.0m <sup>2</sup>	13.3m²
DCM-C-12	8.0m <sup>2</sup>	12.0m <sup>2</sup>	16.0m <sup>2</sup>
DCM-C-14	9.3m <sup>2</sup>	14.0m <sup>2</sup>	18.7m²
DCM-C-16	10.7m <sup>2</sup>	16.0m <sup>2</sup>	21.3m²

Part No.	Format	Length	Width	Area Covered
DCM-M-1	Sheets	1m	1m	$1m^2$
DCM-M-15	Rolls	15m	1m	15m <sup>2</sup>

### Electric Underfloor Heating



#### Warmup® Loose Wire Undertile System

Warmup Loose Wire System uses an ultra-thin dual-core heating wire that is flexible, easy to install and will not raise floor levels. Ideal for more irregular shaped areas for precise installation. The BEAB-approved element is the thinnest in the industry (1.8mm) and comes with a Lifetime Warranty.





#### Warmup Loose Wire

Part No.	Area m²	Watts	Amps
DWS300	1.5 - 2.4	300W	1.30A
DWS400	2.5 - 3.4	400W	1.80A
DWS600	3.5 - 4.4	600W	2.61A
DWS800	4.5 - 5.9	W008	3.48A

Contributions of these heaters cover up to 25m<sup>2</sup>. Ask for more details.

#### Warmup® 150W/m<sup>2</sup> & 200W/m<sup>2</sup> StickyMat System

Warmup StickyMat underfloor heating system is suitable for all projects: new-build, retrofits and refurbishments. The StickyMat System consists of a thin loose wire (1.8mm) evenly spaced and taped to a glassfibre mesh with pressure sensitive adhesive, which allows for the fastest and most secure installation method of electric underfloor heating. it is perfect for evenly heating large or regular-shaped rooms. 200/m<sup>2</sup> models are recommended for use in rooms with high-heat loss.



#### 200W/m<sup>2</sup> StickyMat 150W/m<sup>2</sup> StickyMat

Part No.	Area m²	Watts	Amps
SPM1	1.0	150W	0.65A
SPM1.5	1.5	225W	0.98A
SPM2	2.0	300W	1.30A
SMP3	3.0	450W	1.96A
SMP4	4.0	600W	2.61A
SMP5	5.0	750W	3.26A
SMP6	6.0	900W	3.91A
SMP7	7.0	1050W	4.57A
SMP8	8.0	1200W	5.22A
SMP9	9.0	1350W	5.87A
SMP10	10.0	1500W	6.52A
SMP11	11.0	1650W	7.17A
SMP15	15.0	2250W	9.78A

Part No.	Area m²	Watts	Amps
2SPM0.5	0.5	100W	0.44A
2SPM1	1.0	200W	0.87A
2SPM1.5	1.5	300W	1.30A
2SPM2	2.0	400W	1.74A
2SPM3	3.0	600W	2.61A
2SPM4	4.0	800W	3.48A
2SPM5	5.0	1000W	4.35A
2SPM6	6.0	1200W	5.22A
2SPM7	7.0	1400W	6.09A
2SPM8	8.0	1600W	6.96A
2SPM9	9.0	1800W	7.83A
2SPM10	10.0	2000W	8.70A

CPD 2017

#### Warmup<sup>®</sup> Insulation Boards



Insulate and waterproof in one easy step with Warmup Insulation Boards. Made from extruded polystyrene, the boards have a high thermal insulation property for energy efficiency and an added benefit of sound proofing. They can be used on walls or floors and are ideal for applications such as dry lining, insulating and waterproofing in areas such as wetrooms, bathrooms and kitchens. Insulation boards reduce energy usage by preventing heat loss to the subfloor. A warm floor can be achieved in as little as 20 minutes compared to over two hours if not used.

**Boards Cover any Size Room** Board Size (mm):  $1250 \times 600 \times 10$ Can withstand 30 tonnes/m<sup>2</sup>

**R Value:** 0.28

Water Absorption: Nil High Sound Proofing Properties Class "0" / "B1" fire rated



The Warmup® SafteyNet Guarantee™

is a unique customer benefit whereby Warmup will replace, at no cost, a heater accidentally damaged during installation. Ask for more details.



















### Fans & Air Conditioning





### Air Conditioning Portable Air Conditioners ACP12RC Portable Air Conditioner 850W 4.2A Cooling Capacity - 115000BTU.h DH12L Portable De-Humidifier 12 Ltrs Air ACP12RC DH12L Volume 130M<sup>3</sup>/h

## Water Heating



## Instant Electric Showers

#### Pure

A great value, compact push-button Start/Stop instant electric shower. Pure showers have right hand side entry options for water and power connectionand feature a 600mm riser rail with variable fixing centre brackets. All Pure showers are supplies with 1 metre anti-kink hose and a single mode shower head with easy rub-clean spay nozzles.

## Bright

Bright showers have been purposely designed to enable quick and easy installation. They feature SmartFit connectivity with both left and right hand side multi-entry options, twin terminal blocks and removeable bottom corner sections for ease of access making them the ultimate replacement showers. Bright models have 1.25 metre anti-kink hose, 3 mode shower head and a soap dish with hose retainer.

#### Glow

With all the same SmartFit installation features, for ease of replacement, as the Bright shower range, Glow showers also feature a LED digital temperature display and phased shutdown antiscaling technology. The showers smooth white finish is accented with chrome controls and comes complete with a full accessory kit including; 5 mode easy rub-clean showerhead and 1.5 metre anti-kink shower hose.







Part No.	Description	Rating
53531301	RPS7 PURE Push Button Start/Stop (Right Hand Connections)	7.5kW
53531001	RPS8 PURE Push Button Start/Stop (Right Hand Connections)	8.5kW
53531101	RP9S PURE Push Button Start/Stop (Right Hand Connections)	9.5kW
53533301	RBS7 BRIGHT Push Button Start/Stop (SmartFit Multi-Entry Connections)	7.5kW
53533001	RBS8 BRIGHT Push Button Start/Stop (SmartFit Multi-Entry Connections)	8.5kW
53533101	RBS9 BRIGHT Push Button Start/Stop (SmartFit Multi-Entry Connections)	9.5kW
53533201	RBS10 BRIGHT Push Button Start/Stop (SmartFit Multi-Entry Connections)	10.5kW
53535001	RGS8 GLOW Push Button Start/Stop Digital - Phased Shutdown (SmartFit)	8.5kW
53535101	RGS9 GLOW Push Button Start/Stop Digital - Phased Shutdown (SmartFit)	9.5kW
53535201	RGS10 GLOW Push Button Start/Stop Digital - Phased Shutdown (SmartFit)	10.5kW

## Beverage Water Heaters

Sensaboil Automatic Boilers



The Sensaboil range of wall mounted beverage water boilers is contemporary and functional, perfect for commercial applications. The units feature push button power on/ off with LED indicators to show power on and a 'descale now' warning. Sensaboil units automatically fill and are available in a range of capacities for delivery up to 206 cups of hot water per hour.

Part No.	Short Code	Capacity	Rating
White Casir	ng		
22672801	SB3W	3 litres	3.5kW
22673801	SB5W	5 litres	3.5kW
22674801	SB7W	7.5 litres	3.5kW
Stainless St	eel Casing		
22672805	SB3S	3 litres	3.5kW
22673805	SB5S	5 litres	3.5kW
22674805	SB7S	7.5 litres	3.5kW

## Instantaneous Water Heaters

Powerstream Eco Unvented Instantaneous Water Heaters



The Powerstream Eco instantaneous water heater delivers hot water at the point of use, eliminating the need for a centrally located hot water cylinder and long pipe runs. The units benefit from four power level selections, enabling energy management and allowing users to move between High, Eco, Low and Cold. The Powerstream Eco can be installed to supply two hand basins in many commercial applications with the recommended spray taps fitted or one basin and a shower using the Powerstream mixer kit accessory.

Part No.	Short Code	Description	Rating
Powerstream	m Eco Water	Heaters	
45673201	RP1E	Powerstream Eco	9.5kW
45673202	RP10.8E	Powerstream Eco	10.8kW
Accessories			
85793616	LT1	Level Control Sp	ray Tap
85793620	RM1	Shower Mixe	r Kit

## Handwash Water Heaters

Instant Manual 13V/Auto AV3 Hand Wash Units



Instant hand washers are compact, wall mounted warm water dispensers, delivering an unlimited supply of heated water typically used for hand and face washing. They are connected to a cold water supply only and the mains electricity and provide instant hot water. They do not store hot water but heat as they dispense - hence, instant and convenient. Manual 13V units are operated by a single control dial for start/stop, and Auto AV3 units feature automatic, hands free operation, perfect for food preperation and high care environments.

Part No.	Short Code	Description	Rating
43678901	I3V	Manual Handwash	3kW
43679901	AV3	Automatic Handwash	3kW

## Fire Detection



## Ei144rc - Mains Powered Heat Alarm



Part No.	Description
Ei144RC	Mains Powered Heat Alarm with 9V Alkaline Battery Back-up and
	Fasi-fit Base

## Ei164e - Mains Powered Heat Alarm



Part No.	Description
Ei164e	Mains Powered Heat Alarm with
	10 Year Lithium Cell Back-up

## Ei2110e Multi-Sensor Fire Alarm



- Most effective domestic fire alarm on the market.
- A heat and an optical sensor work together to respond to all fire types.
- Unique Dust Compensation feature virtually eliminates nuisance alarms.
- Compatible with RadioLINK+ Wireless Interconnection technology.
- Contains AudioLINK Data Extraction technology.
- Easi-fit base.
- Mains powered alarm with a sealed in 10 year Lithium battery back-up.

Part No.	Description
Ei2110e	Multi-Sensor Fire Alarm

## Ei141rc - Mains Powered Ionisation Smoke Alarm



Part No.	Description
Ei141RC	Mains Powered Ionisation Smoke
	Alarm with 9V Alkaline Battery
	Back-up and Easi-fit Base

## Ei161e - Mains Powered Ionisation Smoke Alarm



Part No.	Description
Ei161e	Mains Powered Ionisation Smoke Alarm with 10 Year Lithium Cell Back-up and Easi-fit Base

## Ei146RC - Mains Powered Optical Smoke Alarm



- · Mains powered with 9V alkaline battery
- Compatible with RadioLINK Wireless Interconnection Technology.
- Easi-fit base.

Part No.	Description
Ei146RC	Mains Powered Optical Smoke Alarm with 9V Alkaline Battery Back-up

## Ei166e - Mains Powered Optical Smoke Alarm



- Mains powered alarm with a sealed in 10 year Lithium battery back-up.
- Compatible with RadioLINK+ Wireless Interconnection technology.
- Easi-fit base.

Part No.	Description
Ei166e	Mains Powered Optical Smoke Alarm
	with 10 Year Lithium Cell Back-up

## Module Ei100MRF





Add the Ei100MRF RadioLINK+ Module to the Ei2110e or 160e Series Alarms to allow for wireless interconnection and whole system monitoring. Simply plug the module into the

Part No.	Description
Ei100MRF	RadioLINK+ Module

## Ei168RC RadioLINK Base



To enable RadioLINK Wireless Interconnection fit an Ei168RC RadioLINK base under each 140RC Series alarm in the system.

Part No.	Description
Ei168RC	RadioLINK Base Mains Powered with
	10 Year Lithium Battery Back-up for
	140RC Series Alarms

## Fire Detection



## Ei450 RadioLINK Alarm Controller



- Test, silence and locate alarms from an easy to reach place.
- Compatible with RadioLINK+ and RadioLINK Alarms.
- LED display to show Fire or Carbon Monoxide Alarm activation.
- 10 year life.
- Battery powered sealed in Lithium cell.

Part No.	Description
Ei450	RadioLINK+ Alarm Controller

## Ei414 RadioLINK+ Fire/CO Alarm Interface



- Interface into various other systems including warden call systems, sprinkler systems and alarm panels.
- Compatible with RadioLINK+ and RadioLINK alarms.
- Displays Fire or CO alarm activation.

Part No.	Description
Ei414	RadioLINK+ Fire/CO Alarm Interface

## Ei407 RadioLINK Manual Call Point



- Triggers alarms when front plate is pressed
- Battery powered, 10 year life
- Compatible with RadioLINK+ and RadioLINK alarms

Part No.	Description
Ei407	RadioLINK Manual Call Point

## CO Alarms



All Aico CO Alarms, as well as the Ei2110e, contain AudioLINK Data Extraction Technology. AudioLINK allows you to get real time data direct from the alarm, saving time, money and lives. Once extracted the app will display a report that can be saved or sent on.

#### The report includes:

- Alarm activations.
- Sensor status.
- Record of testing.
- Battery and back up cell status.
- Peak CO level (CO alarms only).
- Background CO levels (CO alarms only).
- Dust levels (Ei2110e only).



## Ei208WRF RadioLINK+ **Battery Powered** CO Alarm



- Battery powered sealed in Lithium cell.
- Built in AudioLINK data extraction technology.
- 10 year life.
- Built-in RadioLINK+ Wireless Interconnection technology.
- Easy to fit twist on base and multi-fixings.
- Proven electrochemical sensor.

## Ei208WRF Battery CO Alarm with RadioLINK+

## Ei208 Battery Powered CO Alarm



- Battery powered sealed in Lithium cell.
- Built in AudioLINK Data Extraction technology.
- 10 year life.
- Easy to fit twist on base and multi-fixings.
- Proven electrochemical sensor.

Part No.	Description
Ei208	Battery CO Alarm



## Fire Alarms



## **MAG**fire

#### Fire Panels

- Active end of line monitoring and head removal
- Unlimited number of call points per zone
- Integral evacuate alarm button
- · 'Class change' facility
- Enable/disable security key
- One man walk test facility
- Volt free fire change over relay

- Volt free fault change over relay
- Individual sounder circuit fault
- Individual zone/sounder isolate
- Approved to EN54 Parts 2 and 4
- Construction Products Regulation (CPR) compliant
- CE certified
- Requires only 1x12v battery

Part No.	Description
MAG2P	2 Zone Fire Panel
MAG4P	4 Zone Fire Panel
MAG816	8-16 Zone Fire Panel



#### Conventional Fire Alarm Kits

#### FLK4PH kit contains:

- MAG4P 4 zone fire panel.
- 5 x PSD-2 Optical smoke detectors complete with bases.
- 1 x FHD-2 Fixed temperature heat detector with base.
- 2 x SCP-2R call points.
- 2 x BA-2R Banshee sounders.
- 1 x BAT7 12v 7 Oah SLA batterv

#### FLK2P kit contains:

- MAG2P 2 zone fire panel.
- 6 x PSD-2 Optical smoke detectors complete with bases.
- 2 x SCP-2R call points.
- 2 x BA-2R Banshee sounders.
- 1 x BAT7 12v 7.0ah SLA battery.

• 1 X DA17 12V 7.08	in SEA Battery.
Part No.	Description
FLK4PH	4 Zone Conventional Fire Alarm Kit
FLK2P	2 Zone Conventional Fire Alarm Kit





## Fire Alarm Accessories

These MAGFire accessories have been developed to provide a perfect compliment to the MAGFire range.

Part No.	Description
PSD-2	Optical smoke detector
CSD-2	Optical smoke & fixed heat detector
FHD-2	Fixed temperature heat detector
RHD-2	Rate of rise heat detector
BA-2W	White Banshee Sounder
BA-2R	Red Banshee Sounder
CB-1R	Banshee Sounder and Strobe
FS1L	LED Strobe
IFB-1	Internal Fire Bell
SCP2R	Resettable Call Point
ZRL2	LED Indicator Plate
BAT7	12V - 7.0AH SLA Battery
MAGISORP	Fire Isolator Switch (Red)
MAGISOWP	Fire Isolator Switch (White)



## Toilet Alarms & Lighting





## Disabled Persons Toilet Alarm Kit

- Simple install, 3 part kit -Indication Module, Pull cord module & Reset Module.
- Meets Part M building regulations and BS8300.
- Antibacterial properties (UDTAKIT Only).
- Alarm to raise alert for assistance.
- Compact design to suit many
- Supplied with disabled persons sign for toilet door.
- All modules supplied with single gang back box (UDTAKIT Only).
- System is expandable to include additional indication and pull

Part No.	Description
UDTAKIT	Disabled Persons Toilet Alarm Kit
UDTAKITSS	Disabled Persons Toilet Alarm Kit (Stainless Steel)











## Combined Security LED floodlight

GuardCam LED is a complete all-in-one PIR floodlight, camera, speaker and DVR system. Simply connect to mains power, fix to wall, set the time and date and switch on!

- Detect the intruder.
- Floodlight the area and initiate a video recording
- Deliver an audible warning.
- Ability to record users own warning message.
- Captures 60,000 still images or 750 twenty second video clips with 4GB card supplied.
- Maximum card size allowable now 32GB.

Part No.	Description
GUARD-CAM LED	Combined Security LED Floodlight



## **VanCam**

## Vandal Resistant Surveillance System

VANCAM has all the features of CANCAMHD but with the added benefit of a steel vandal resistant case for installation in vulnerable applications such as a shed, rear of van, portable cabin, garage or out house.

- 1080p HD video resolution.
- 8MP still image resolution.
- Internal SD card recording.
- Battery or 6vdc powered.
- Black covert infra-red illumination
- High quality fixed 6mm lens
- Weatherproof Rating IP55.
- Supplied with vandal resistant casing

Part No.	Description
VANCAM	Vandal Resistant Surveillance System
CANCAMHD	Stand Alone External Surveillance System





## CCTV



## rekor HD

## HD 1080P CCTV Kit

- 1080P DVR.
- 2-4 x 1080P HD Cameras (Bullet / Dome options).
- 2-4 x 20m RG59 shotgun cable.
- 5 to 1 power supply.
- Remote viewing App.
- 500GB Hard drive.



Part No.	Description
REKHD4KB2W	4 Channel 1080P Bullet White 500GB 2 Camera
REKHD4KB2G	4 Channel 1080P Bullet Grey 500GB 2 Camera
REKHD4KD2W	4 Channel 1080P Dome White 500GB 2 Camera
REKHD4KD2G	4 Channel 1080P Dome Grey 500GB 2 Camera
REKHD4KB4W	4 Channel 1080P Bullet White 500GB 4 Camera
REKHD4KB4G	4 Channel 1080P Bullet Grey 500GB 4 Camera
REKHD4KD4W	4 Channel 1080P Dome White 500GB 4 Camera
REKHD4KD4G	4 Channel 1080P Dome Grey 500GB 4 Camera



## Wire Free 1080P CCTV Kit

- 4 Channel 1080P NVR.
- 2-4 x 2MP HD day/night bullet cameras.
- Silent fanless operation.
- Remote monitoring.
- 1 x HDMI cable provided.
- Remote viewing app.

Part No.	Description
FHDV4KBWF1TB	2 White Bullet Camera WIFI CCTV Kit 1TB
FHDV4KBBWF	2 Black Bullet Camera WIFI CCTV Kit 500GB
FHDV4KBBWF1TB	2 Black Bullet Camera WIFI CCTV Kit 1TB
FHDV4KB4WF	4 White Bullet Camera WIFI CCTV Kit 500GB
FHDV4KB4WF1TB	4 White Bullet Camera WIFI CCTV Kit 1TB
FHDV4KBB4WF	4 Black Bullet Camera WIFI CCTV Kit 500GB
FHDV4KBB4WF1TB	4 Black Bullet Camera WIFI CCTV Kit 1TB
FHDVC4FBBWF	WIFI CCTV Bullet Camera Black
FHDVC4FBWF	WIFI CCTV Bullet Camera White



## **CCTV**



## **HDview**

## HD 4MP CCTV Kit

- 4MP DVR.
- 2-4 4MP HD Cameras (Bullet / Dome options).
- 2-4 x 20m RG59 shotgun cable.
- 5 to 1 power supply.
- Remote viewing App.

Part No.	Description
SHDV4KB2G	4 Channel 500GB 4MP Grey Bullet Kit 2 Cameras
SHDV4KB2G1TB	4 Channel 1TB 4MP Grey Bullet Kit 2 Cameras
SHDV4KD2G	4 Channel 500GB 4MP Grey Dome Kit 2 Cameras
SHDV4KD2G1TB	4 Channel 1TB 4MP Grey Dome Kit 2 Cameras
SHDV4KB4G	4 Channel 500GB 4MP Grey Bullet Kit 4 Cameras
SHDV4KB4G1TB	4 Channel 1TB 4MP Grey Bullet Kit 4 Cameras
SHDV4KD4G	4 Channel 500GB 4MP Grey Dome Kit 4 Cameras
SHDV4KD4G1TB	4 Channel 1TB 4MP Grey Dome Kit 4 Cameras
SHDV8KB4G	8 Channel 1TB 4MP Grey Bullet Kit 4 Cameras
SHDV8KD4G	8 Channel 1TB 4MP Grey Dome Kit 4 Cameras



## **HDview**

## 4MP HD Cameras

- 3.6mm Fixed Lens.
- True High Definition 4MP Cameras.
- Built in Infrared LED Illumination.
- IP66 Weatherproof Housing.



Part No.	Description
SHDVC36FBG	Grey Bullet Camera
SHDVC36FDG	Grey Dome Camera

## **LED Monitors**

- Energy efficient wide screen LED panel.
- HDMI output (Lead Included)
- Complete with desktop stand
- VESA wall mount option

Part No.	Description
MON284K	28" Ultra High Definition Monitor
MON23L	23.8" Black 16:9 LED Monitor
MON21L	21.5" Black 16:9 LED Monitor
MON18L	18.5" Black 16:9 LED Monitor



## Door Entry



## aperta 🖡

## Colour Video Door Entry System









- Simple 2 core cable installation.
- Single power supply (included) supports all monitors and outdoor stations in a flexible combination of upto 5 devices.
- Clear high resolution colour picture on 7" hands free TFT monitor.

Part No.	Description
APKIT	(c/w White Monitor)
APKITBLK	(c/w Black Monitor)
APKITKP	Keypad System (c/w White Monitor)
APKITKPBLK	Keypad System (c/w Black Monitor)

## Door Entry Kit



Complete entry system in one box comprising of:

- EZ-TAG3 Proximity Door Entry.
- EV-EXIT Push to Exit Button.
- EVML-250 Electromagnetic Lock.
- EV-EBG Emergency Break Glass.
- EVBPSBB Boxed power supply.

Part No.	Description
EZTAG3PRO	Proximity and Keypad Door Entry Kit

## Battery Powered Wi-Fi Door Station with Record Facility







- Alerts user to visitors via smartphone APP.
- Up to 6 months battery life, based on 3 activations per day.
- Complete with wire-free door
- High Definition colour image.
- Infra-red LEDs for low light use.
- Visitor record function.
- Lock release facility.
- Weatherproof rating: IP55.

Part No.	Description
APWIFIDSBP	(Silver)
APWIFIDSBLKBP	(Black)

#### Wi-Fi Door station







- Visitor record function (Micro SD card included).
- 720P High Definition colour
- Infra-red LEDs for low light use.
- Alerts user to visitors via APP.
- Lock release facility.
- Clear 2 way audio.
- Weatherproof.
- Robust metal housing.
- Tamper alarm protection.
- Hardwired bell chime output.

Part No.	Description
APWIFIDS	(Silver)
APWIFIDSBLK	(Black)

## Fire Alarm Systems



## CFP Conventional Systems

LPCB certified to the latest revisions of EN54 parts 2 and 4, the new-look super-enhanced CFP conventional fire panel offers an array of user and installer-friendly features at a very competitive price.

Each of the 2, 4, or 8 zone panels available feature four conventional sounder circuits, class change and alert inputs, on-board fire and fault relays and combined keypad/keyswitch entry.

- LPCB certified to the latest versions of EN54 Parts 2 and 4.
- 2, 4 or 8 zone circuits (dependent on model).
- · Four conventional sounder circuits.
- Integral 1.5A EN54-4/A2 compliant switch mode PSU.
- Wide range of engineering functions including zone test, coincidence\*, zone delay and non-latching zones\*.
- Two on-board relays (Fire and Fault).
- Two open-collector outputs (Remote & Reset).
- 'Class change' and alert inputs.
- Installer-friendly design accommodates easy first fix and straightforward maintenance.
- Attractive flush or surface mountable plastic lid and enclosure - no bezel required.
- Low 25mA quiescent current.
- End of line units included (one per zone).
- Ancillary system expansion connections provided for up to eight two-wire repeaters (one CFP761 network driver card required per system) and optional CFP relay boards.





Part No.	Description
Panels	
P-3032	2 Zone CFP Conventional Control Panel
P-3033	4 Zone CFP Conventional Control Panel
P-3034	8 Zone CFP Conventional Control Panel
BAT-3002	3.4AH Batteries (x2 Required)
Detectors	
SD-1000	S65 Optical Smoke Detector
SD-1001	S65 Ionisation Smoke Detector
SD-1002	S65 Rate of Rise 57'c A1R Heat Detector
SD-1005	S65 Static 90'c Heat Detector
SD-1006	S65 Diode Base
Sounders / Beacons	
SDR-3001	Roshni Sounder
AV-1009	Solista Sounder / Beacon (VID)



Part No.	Description
EN54-23 V	isual Alarm Devices (VAD's)
AV-1040	Wall Sounder/Beacon - Red Body, White Flash
SBE-2003	Wall Beacon - Red Body, White Flash
SBE-2002	Ceiling Beacon - White Body, White Flash
Call Points	
CP-1000	Universal Call Point
CP-1001	Call Point Glass (pack of 10)
CP-1003	Call Point Protective Cover
Bells	
BEL-1015	6 Inch Red Bell

## AlarmSense® Bi-Wire System

The new Pulse2 AlarmSense® range consists of a series of conventional, 2, 4 & 8 zone fire alarm control panels designed and approved in accordance with European standards BS EN54-2 and BS EN54-4 Fire Detection and Fire Alarm systems - Control and Indicating Equipment.

- Fully certified to BS EN54-2 and BS EN54-4.
- Allows systems to be installed in accordance with BS5838: Part 6.
- 2 wire systems, reduces installation cabling.
- 2-wire repeaters and ancillary boards via serial bus.
- Fully programmable using simple menu options.
- Adjustable sounder delay time.
- Sounder configuration options.
- Zonal sounder delay for detectors only.
- · Zonal sounder delay for call points only.
- · Coincidence output via ancillary board.
- Short circuit fire selectable by zone.
- · Non latching selection by zone.
- Silent zones (common sounder outputs).
- Zone input delay for sprinkler system connection.
- AlarmSense® local alarm feature supported.
- Simple, single board construction.
- Installer friendly.
- Compatible with all AlarmSense® devices.
- Two conventional monitored sounder outputs.
- 3 Amp power supply.



Part No.	Description
Panels	
AS-3000	2 Zone Pulse Control Panel
AS-3001	4 Zone Pulse Control Panel
AS-3002	8 Zone Pulse Control Panel
SD-6013	Relay Module (1A 30v)
BAT-3003	7.0AH Batteries (x 2 Required)
Sounders /	Beacons
SD-6014	Sounder Base
SD-6015	Sounder / Beacon Base (VID)
SD-6018	Open Area Sounder
SD-6019	Open Area Sounder / Beacon (VID)



Part No.	Description
Detectors	
SD-6000	Optical Smoke Detector + Sounder + Beacon (VID)
SD-6002	Heat Detector A1 + Sounder + Beacon (VID)
SD-6004	Optical Smoke Detector + Sounder
SD-6005	Heat Detector A1 + Sounder
SD-6007	Optical Smoke Detector
SD-6009	Heat Detector A1
SD-6011	Detector Base
<b>Call Points</b>	
SD-6022	Call Point
AD-2070	Call Point Protective Cover

## Fire Alarm Systems



## TWINFLEX®pro2 Bi-Wire System

The TwinflexPro<sup>2</sup> panel is an intelligent 2-wire panel that utilises a conventional type cabling format. The system is classed as Analogue non-addressable due to the architecture used within the design. The devices communicate with the control panel using the Twinflex data protocol.

The TwinflexPro<sup>2</sup> panel is available in 2,4 & 8 zone variants which support up to 32 Twinflex devices per circuit. The TwinflexPro<sup>2</sup> is able to recognise and separately identify between smoke detector, heat detector and a manual call point alarm.

- Available in 2, 4, and 8 zone panel versions.
- Ability identify between smoke detector, heat detector and a manual call point alarm.
- Event log storing up to 500 events.
- Up to 32 devices per zone.
- Allows detectors and sounders to be installed on the same pair of wires.
- Day/night mode.
- · Alarm confirmation and delay programming options.
- With the addition of a conventional zone card, a 4 or 8 zone panel can now be configured to accept conventional devices on zones 5 to 8.
- Incorporates Integral power supply unit.



Part No.	Description
Panels	
FC-3035	2 Zone TWINFLEXpro2 Control Panel
FC-3036	4 Zone TWINFLEXpro2 Control Panel
FC-3037	8 Zone TWINFLEXpro2 Control Panel
BAT-3002	3.4AH Batteries (x 2 required)
Detectors	
FC-3046	ASD Multi-Point Detector
FC-3047	ASD Multi-Point Detector & Sounder
FC-3048	ASD Multi-Point Detector, Sounder & Beacon



Part No.	Description	
Sounders /	Beacons	
FC-3017	Red Hatari Sounder	
FC-3019	Flashpoint Sounder + LED Beacon (VID)	
Call Points		
FC-3034	Call Point - Resettable	
FC-3026	Call Point Cover	

## Addressable Alarm Systems

- 1, 2, 4 or 8 Loop formats.
- Up to 254 devices per loop (Protocol dependent).
- Up to 1000 fire detection zones.
- Up to 188,800 devices per network.
- True peer-to-peer networking.
- Networkable up to 200 nodes.
- Supports intelligent/programmable remote terminals, BMS interface, IP Gateway and I/O Drivers.
- Circuit monitoring of local panel circuits.
- Autolearn and Loop detection.
- · Simple Select & Click programming.
- 1000 event log entries.
- Simplified logic delivers click and go configuration.
- Built in voltage and current meters.
- Quick start and protect a working system after an Autolearn is performed.
- · Single area false alarm management.
- Optional Peripheral expansion card.
- Programmable logo on screen.
- Compatible with Apollo Discovery and XP95, Argus Vega, Hochiki ESP and Nittan Evolution protocols.
- Approved to EN54 parts 2 and 4.



Part No.	Description	
Panels		
AP-1000	1 Loop Addressable Panel	
AP-1014	2 Loop Addressable Panel	
AP-1019	8 Loop Addressable Panel	
ADI-2025	Intelligent Input / Output Unit	
Detectors		
AD-2000	Optical Smoke Detector	
AD-2002	Heat Detector	
AD-2005	Detector Base	









Part No.	Description
Sounders / E	Beacons
AD-2016	Sounder Base & Isolator
AD-2018	Sounder / Beacon Base & Isolator (VID)
AD-2072	Sounder / Beacon Base & Isolator (VAD)
AD-2037	Wall Sounder & Isolator
AD-2038	Wall Sounder / Beacon + Isolator (VID)
AD-2031	Wall Beacon + Isolator (VID)
Call Points	
AD-2068	Call Point & Isolator
AD-2070	Call Point Protective Cover

## Fire & Carbon Monoxide Alarms



## Mains Alarms with 10 Year Sealed for Life Lithium Battery Back-Up

#### Multi-Sensor Smoke Alarm



- Combines thermal enhancement with the latest in optical sensing technology.
- Faster reaction to all fire types in a single alarm
- Fitted by the UK's Fire and Rescue Service.
- Mains powered 10 year sealed for life lithium battery back-up.
- Hardwire interconnect up to 30 smoke and heat alarms on a single network.
- Wirelessley interlink up to 50 alarms on a single network.
- Significantly reduced energy consumption.
- 5 year warranty.

Part No.	Description	Battery
Non-Wireless		
SM-SN-1	Multi-Sensor Alarm	Lithium
Wi-Safe 2 Wire	eless Model	
WSM-SN-1	Wireless Interlink Multi-Sensor Alarm	Lithium

#### Thermistek Heat Alarm



- Unique radiant heat dish for a faster
- Predicts temperature rise and primes alarm to respond sooner.
- Mains powered 10 year sealed for life lithium battery back-up.
- Hardwire interconnect up to 30 smoke and heat alarms on a single network.
- Wirelessley interlink up to 50 alarms on a single network.
- Significantly reduced energy consumption.
- 5 year warranty.

Part No.	Description	Battery
Non-Wireless		
HM-SN-1	Heat Alarm	Lithium
Wi-Safe 2 Wireless Model		
WHM-SN-1	Wireless Interlink Heat Alarm	Lithium

## The Above Alarms Work With: Wi-Safe 2 Accessories

## Battery Powered Control Unit



- 10 year sealed for life battery.
- Remote interface between up to 50 products (smoke/heat/CO) within the Wi-Safe 2 product range.
- Test, silence, locate and memory functions.
- Mixed system compatibility with wireless and hardwired alarms.
- 5 year warranty.

Part No.	Description	Battery
Wi-Safe 2 Wireles	ss Model	
WTSL-SN-1	Wireless Interlink Control Unit	Alkaline

## Battery Powered Carbon Monoxide Alarm



- 10 year sealed for life, tamper resistant lithium battery.
- Wirelessly interlink up to 50 alarms on a single network.
- Mixed system compatibility with wireless and hardwired alarms.
- 5 year warranty.

Part No.	Description	Battery
Wi-Safe 2 Wire	eless Model	
W2-CO-10X	Wireless Interlink Carbon Monoxide Alarm	Lithium

## Mains Alarms with 9V Battery Back-Up

## Optical Smoke Alarm



- Enhanced optical technology reduces nuisance alarms.
- Mains powered with 9V battery back-up.
- Easy Installation with Push-Fit base included with every alarm to ensure a quick and easy method of fitting.
- 5 year warranty.

Part No.	Description	Battery
SW1-PF-T	Optical Smoke Alarm	9V Battery

## Heat Alarm



- Advanced thermistor sensing technology.
- Mains powered with 9V battery back-up.
- Easy Installation with Push-Fit base included with every alarm to ensure a quick and easy method of fitting.
- 5 year warranty.

Part No.	Description	Battery
HW1-PF-T	Heat Alarm	9V Battery

## The Above Alarms Work With:

## Carbon Monoxide Alarm



- Enhanced Electrochemical Technology.
- Mains powered with 9V battery back-up.
- Easy Installation with Push-Fit base included with every alarm to ensure a quick and easy method of fitting.
- 5 year warranty.

Part No.	Description	Battery
CW1-PF-T	Mains Carbon Monoxide Alarm	9V Battery

#### RF Interlink Base



- Wirelessly interlink up to 50 SW1 smoke, HW1 heat and CW1 CO alarms.
- 10 year lithium battery back-up.
- Quick to install and quick to link.
- 5 year warranty.

Part No.	Description	Battery
RF-BW-T	RF Interlink Base	9V Battery

## Firesense Limited





Firesense Limited was founded over 26 years ago, and now, from its base in Tunbridge Wells, is one of the leading fire detection distributors in the UK.

We like to think of ourselves as your "One Stop Shop" for fire detection equipment, supplying Addressable, Conventional, Wireless, Emergency Lighting, Signage, and Security products.

We work closely with leading fire and security manufactures to provide the equipment you need to "Get it Right, First Time, Every Time".



























## Firesense System Checklist

A handy checklist to work through on your new install to make sure everything is ready for commissioning and to make sure your site is as compliant as possible.

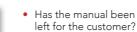
- Does the system have a mains isolation switch installed?
- Is there a log book and lockable document box for the system?



• Are the panel batteries correctly labelled with the tested date?

• Does the customer have a suitable call point test key

left at the site?



Has a USB stick been left with the current panel software?







- Is the panel correctly identifiable with a fire alarm sign?
- Are all call points identified with the correct signage?





## Firesense Limited



#### Hochiki



For 100 years Hochiki has led the way in design and manufacture of innovative life safety solutions. Its leading edge commercial and industrial fire detection and emergency lighting products have aquired global acceptance as the benchmark for high-integrity and long-term reliability.

#### Conventional Devices





Part No.	Description
SOC-E3N	Photoelectric Smoke Detector, Ivory*
DFJ-AE3	Fixed Temperature 60° Heat Detector, Ivory*
DFJ-CE3	Fixed Temperature 90° Heat Detector, Ivory*
YBN-R/6SK	Schotty Diode Base, Ivory*
YBO-R/6PA	Savwire Base, Ivory*

<sup>\*</sup>Also available in white

#### Addressable Devices





Part No.	Description
ALN-EN	Optical smoke detector, Ivory*
ATJ-EN	Heat detector, Ivory*
ACB-EW	Weatherproof heat detector, Ivory*
ACC-EN	Multisensor, Ivory*
YBN-R/3	Mounting Base*
HCP-E(SCI)	Manual Call Point with SCI, Red

## Addressable Audio/Visual Devices





Part No.	Description
CHQ-WS2	Wall Sounder, Red*
YBO-BS	Base Sounder, Ivory*
YBO-BSB2/RL	Base Sounder Beacon, Ivory* Case, Red LED's
YBO-BSB2/WL	Base Sounder Beacon, Ivory* Case, White LED's
CHQ-CB/RL	Loop Powered Beacon, Ivory*, Red LED's

#### **Detector Testers**



An innovative new tester for the functional testing of smoke detectors. Solo 365 delivers smoke via Solo ES3 smoke cartridges offering faster, simpler and cleaner testing.

Part No.	Description
365-001	Solo 365 Smoke Detector Tester
ES3-001	Solo 365 ES3 Smoke Cartridge
370-001	Solo 365 Battery Pack



Solo is the industry's most popular range of detector test equipment. Used by thousands of fire systems maintenance companies and individuals worldwide to ensure smoke, heat and CO detectors are fit for purpose, ready to activate in the event of fire.

#### Solo Test Gas



A range of aerosols to test

smoke and CO detectors.	
Part No.	Description
A5-001	Smoke Spray 250ml
C3-001	Solo CO Tester 250ml
SMOKESABRE -01-001	Smoke Sabre Test Spray 150ml

## Testifire Detector **Testers**







and CO fire detectors whether they are single or multi-sensor detectors.

Part No.	Description
1000-001	Testifire Smoke/Heat Head Unit
2000-001	Testifire Smoke/Heat/CO Head Unit
TS3-3PACK -001	Replacement Smoke Capsule, 3 Pack
TC3-3PACK -001	Replacement CO Capsule, 3 Pack

## Vox Ignis

#### Lexicomm EVCS

The Lexicomm EVCS concept covers Fire Telephone and Disabled Refuge Systems, as well as integrating Emergency Assist Alarm systems in a single solution. The use of networking in every controller ensures scalability and removes redundancy on sites allowing them to evolve from single stand alone systems to complex site wide campus scenarios

- 'Auto-start' proximity sensor automatically initiates test.
- Flexible head easy testing of hard-toaccess detectors.
- LED Auto-Torch for testing in dark areas.
- Clearing mode for eliminating re-alarms.
- Fast detector activation.
- Optional ASD Adaptor allows for testing of ASD systems.



Vox Ignis specialise in the design and manufacturer of specialist audio products for the fire and disabilities markets. They combine Disabled Refuge, Fire Telephone and Assist Call on a single network offering savings over separate systems.



## Controllers

Part No.	Description
ViLX-228-2	Lexicomm 2 Line Master Station*
ViLX-228-4	Lexicomm 4 Line Master Station*
ViLX-228-8	Lexicomm 8 Line Master Station*
ViLX- TMS-W-8	Lexicomm Touchscreen Master Station*
ViLX-LC2	Lexicomm 2 Way Line Expansion Card

<sup>\*</sup> requires 1 x 7Ah battery.

## Outstations





Part No.	Description
ViLX-OSA	Lexicomm Surface Type A Fire Telephone Handset
ViLX-OSB	Lexicomm Type B Refuge Point
ViLX-OSC	Lexicomm Combined Type A & Type B Outstation
ViLX-IPA	Lexicomm IP65 Type A Fire Telephone Handset
ViLX-IPB	Lexicomm IP65 Type B Refuge Point

## Apollo Fire Detectors





Apollo Fire Detectors Ltd specialises in the design and manufacture of high quality fire detection solutions for commercial and industrial applications. For over 40 years the have designed and built products that save lives and protect property from the risk of fire.

#### Series 65 Conventional





- Advanced electronic technology.
- Wide operating voltage.
- Flashing LED option.
- Range of bases available.

The Series 65 range of conventional detectors incorporates well-proven sensing technologies, together with advances in materials and electronics technology. These alarms meet approvals worldwide. Series 65 detectors are used on small-to-medium sized systems.

#### Detectors

Part No.	Description
55000-317APO	Series 65 Optical Smoke Detector
55000-122APO	Series 65 A1R Heat Detector
55000-127APO	Series 65 BR Heat Detector
55000-132APO	Series 65 CR Heat Detector
55000-137APO	Series 65 CS Heat Detector

Part No.	Description
45681-201APO	Series 65 Diode Base
45681-245APO	Series 65 Standard Relay Base
45681-246APO	Series 65 Auxiliary Relay Base
45681-206APO	Series 65 Sav-Wire Base
53832-070APO	Mini Disc Remote Indicator

#### Alarmsense





- · Local and general alarm switching.
- 360° LED aids visibility when in alarm.
- Approved to BS 5839-1 and 6.
- Reduced wiring costs.
- Flexibility in system design.
- RemovAlert<sup>™</sup> head removal monitoring.

The AlarmSense range of two-wire detection and alarm products work via connection to a single pair of supply wires. This benefits both the installer and the end-user by making installation easier and quicker, less expensive and more adaptable as you do not have to run separate sounder circuits.

#### **Detectors**

Part No.	Description
55000-390APO	AlarmSense Optical Smoke Detector*
55000-190APO	AlarmSense A1R Heat Detector*
55000-193APO	AlarmSense CS Heat Detector*
45681-244APO	AlarmSense Base
55400-894APO	AlarmSense Manual Call Point

\* Also available complete with Sounder or Sounder Beacon Base

#### Sounders & Beacons

Part No.	Description
55000-018APO	AlarmSense Open Area Sounder - Red
45681-510APO	AlarmSense Sounder Base
55000-017APO	AlarmSense Open Area Sounder Visual Indicator
45681-509APO	AlarmSense Sounder Visual Indicator Base

#### XPander Wireless





XPander is Apollo's wireless intelligent fire detector range, designed for use in buildings and structures where electrical wiring installations are restriced or difficult. Sometimes this is due to the architecturally sensitive nature of buildings (such as listed building and stately homes that were not designed for the modern age), but there are other instances where the design of modern building does not lend itself to cable installations.

- Alarm address for fast location of alarm.
- Alarm flag for fast alarm reporting.
- Loop Powered interface operating on 868 Mhz.
- Approved to EN 54 standard.
- Central intelligence system.
- LED status indicator.
- Analogue value report.
- Address confirmation.
- Central Intelligence System.
- Anti-tamper.
- Up to 31 devices per interface.
- Up to 5 interfaces can be installed per site.

Part No.	Description
XPA-CB-12034-APO	XPander Optical Smoke Detector and Mounting Base
XPA-CB-14016-APO	XPander Combined Sounder and Optical Smoke Detector
XPA-CB-14020-APO	XPander Sounder Visual Indicator (Red) and Optical Smoke Detector
XPA-CB-11170-APO	XPander A1R Heat Detector and Mounting Base
XPA-CB-14017-APO	XPander Combined Sounder and A1R Heat Detector
XPA-CB-14021-APO	XPander Sounder Visual Indicator (Red) and A1R Heat Detector
XPA-CB-11171-APO	XPander CS Heat Detector and Mounting Base
XPA-CB-14018-APO	XPander Combined Sounder and CS Heat Detector
XPA-CB-14022-APO	XPander Sounder Visual Indicator (Red) and CS Heat Detector
XPA-MC-14006-APO	XPander Manual Call Point
XPA-IN-14050-APO	XPander Diversity Loop Interface Unit
XPA-CB-14001-APO	XPander Sounder and Mounting Base (Red)
XPA-CB-14003-APO	XPander Sounder Visual Indicator (Red) and Mounting

Base (Red)

## Apollo Test Set



The Apollo Test set is a self contained, portable test unit capable of providing a number of useful functions in relation to individual detectors, ancillary devices or complete circuits of analogue addressable devices in the Apollo intelligent ranges, including loop diagnostics and programming individual devices. It is designed for indoor use and should not be subjected to harsh environments. The Apollo Test Set is supplied in a robust carrying case complete with a universal charger, connector cables, XPERT8 Intelligent Mounting Base and carry strap.

- 7" colour touch screen.
- Field upgradeable for future products.
- Works with XP95, Discovery and CoreProtocol.
- Colour coding for different issues.
- Multi-region AC power adaptor.
- Earth fault detection.
- 5-6 hour battery life.
- Loop in and Loop out.

Part No.	Description
SA7800-870APO	Apollo Test Set

## Apollo Fire Detectors





## SOTERIA

The new collection of SOTERIA® addressable fire detectors are the next generation in fire recognition technology. Powered by CoreProtocol® - Apollo's fire loop communication protocol - SOTERIA® enchances detection, reduces false alarms and improves reliability.

- 360° LED aids visibility when in
- Tri-coloured LED status indicator.
- Operating temperature -40°C to +70°.
- Alarm flag for fast alarm reporting.
- Alarm address for fast location
- Remote test feature.
- Compatible with CoreProtocol® digital communications protocol.
- PureLight® optical technology and dual thermistors for enhanced detection of smoke and heat.



- Compatible with Discovery and XP95 Systems.
- Hard, soft and auto-addressing.
- Automatic drift compensation.
- Remote LED function.
- Flashing LED option to indicate detector is operational.
- 5 operating modes for optical smoke and multisensor detectors, and 8 operating modes for heat detectors; each approved to EN54 standards.
- Mechanically compatible with existing bases.

#### Detectors

Part No.	Description
SA5000-600APO	SOTERIA Optical Smoke Detector
SA5100-600APO	SOTERIA Optical Smoke Detector c/w Isolator
SA5000-400APO	SOTERIA Heat Detector
SA5100-400APO	SOTERIA Heat Detector c/w Isolator
SA5000-700APO	SOTERIA Optical/Heat Multisensor
SA5100-700APO	SOTERIA Optical/Heat Multisensor c/w Isolator
SA5000-200APO	SOTERIA Detector Base
38532-064	SOTERIA XPERT 8 Card

## SOTERIA Dimension

The innovative design of the SOTERIA Dimension Optical Detector differs from standard fire detectors, having no chamber and being flush mounted. A new optical sensing technology is used to detect smoke particles outside the detector housing. A combination of Infra-Red (IR) LEDs and photodiodes identify smoke particles, detected just below the detector housing and initiates an alarm.

- Comprehensively tested to exceed EN54-7 standard.
- Virtual chamber eliminates dust and insect ingress.
- Backwards compatible with XP95 and Discovery Systems.
- Unique chamberless fire detection technology.



- Integrated Switchable Isolator as standard.
- With the intelligence of CoreProtocol.
- Tri-Coloured LED status indicator.
- Drift compensation.
- External light rejection.

#### Detectors

Part No.	Description
FL5100-600APO	SOTERIA Dimension Optical Detector
FL6100-600APO	SOTERIA Dimension Specialist Optical Detector
FL5000-200APO	SOTERIA Dimension Mounting Box

#### Addressable

#### XP95

The XP95 range of analogue addressable fire detectors uses tried and trusted technology to give the best performance, and has unique features that benefit the installer and the end user. It is suitable for medium-to-large applications with simple installation requirements.

- Alarm Flag for fast alarm reporting.
- Alarm Address for fast location of alarm.
- Electronics-free, easy fit base.
- Ease of installation.
- Automatic addressing with the patented XPERT card.
- · Compatible with Discovery and SOTÉRIA.
- Digital Protocol for error-free transmission.
- Wide range of compatible interface units.
- Wide range of compatible panels.

Part No.	Description
Detectors	
55000-500APO	XP95 Ionisation Smoke Detector
55000-600APO	XP95 Optical Smoke Detector
55000-400APO	XP95 Heat Detector Standard
55000-401APO	XP95 Heat Detector High Temperature
55000-885APO	XP95 Multisensor Detector
45681-210APO	XP95 Mounting Base
SA5900-908APO	XP95/Discovery Manual Call Point c/w Isolator
Sounders & Beac	ons
55000-001APO	Intelligent Open-Area Sounder Red
45681-278APO	Integrated Base Sounder
45681-276APO	Ancillary Base Sounder
45681-331APO	Sounder Visual Indicator Base
55000-005APO	Intelligent Open-Area Sounder Visual Indicator Red
55000-298APO	Weatherproof MultiTone Open-Area Sounder Visual Indicator Red c/w Isolator
Interfaces	
SA4700-102APO	Intelligent Input/Output Unit
SA4700-100APO	Intelligent Switch Monitor Unit
SA6700-100APO	Intelligent Twin Switch Monitor
SA4700-104APO	Intelligent Twin Input/Output Unit
SA4700-300APO	Intelligent DIN-Rail Switch Monitor
SA4700-302APO	Intelligent DIN-Rail Input/Output Unit


#### Discovery

Discovery is a range of high specification analogue addressable fire detectors suitable for use in commercial, Industrial, financial, government, IT/telecoms and healthcare applications

- Rejection of transient signals.
- Conventional alarm facility during CIE processor fault.
- Drift compensation to ensure constant sensitivity.
- · Alarm flag for fast reporting.
- 360° visibility in alarm.
- Compatible with XP95 and SOTERIA systems.
- Five response modes for ease of optimisation to changing environments.

Part No.	Description	
Detectors		
58000-500APO	Discovery Ionisation Smoke Detector	
58000-600APO	Discovery Optical Smoke Detector	
58000-400APO	Discovery Heat Detector	
58000-305APO	Discovery CO/Heat Multisensor	
58000-300APO	Discovery CO Fire Detector	
55000-700APO	Discovery Multisensor Detector	
Sounders & Beacons		
45681-702APO	Discovery Integrated Sounder Base c/w Isolator	
45681-393APO	Discovery Sounder Visual Indicator Base c/w Isolator	
58000-005APO	Discovery Open-Area Sounder Visual Indicator Red	
58000-030APO	Discovery Open-Area Voice Sounder Visual Indicator Red	

## Electro Detectors





## Zerio Plus Wireless

The EN54 Certified Zerio Plus Radio Fire Alarm System has been designed to be engineer friendly. It is based on the highly regarded Zerio System that has been manufactured for over half a decade. With all of the popular features of its predecessor, many new features have been added to enable the system to be even more user friendly with enhanced options to help the engineers install with the minimum of inconvenience.

- Fully addressable for 240 devices in up to 20 Zones.
- High visibility 4 line liquid crystal display with LED backlight.
- Separate LED indication for zone of alarm.
- Programmed via Panel 12 button keypad.
  - PC interface via USB memory stick.
  - USB QWERTY keyboard.
- Built in power supply and charger for 12V.
- 72 Hour standby as standard.

- Programmable Fire/Fault Relay.
- Programmable Sounder Circuits.
- 2x Hardwired Programmable Monitored Inputs.
- Compact enclosure permitting siting in restricted spaces.
- Internal memory can be backed up to PC or proprietary memory card.
- Programmable Function Key.
- Sophisticated configuration settings allow complete user flexibility.
- Complies with all applicable requirements of BS5839 and EN54.

## Zerio Plus Panel & Devices



#### **7erio Plus Panels**

Part No.	Description
EDA-Z5008	Zerio Plus 8 Zone Control Panel
EDA-Z5020	Zerio Plus 20 Zone Control Panel
EDA-Z5100	Zerio Plus 100 Zone Control Panel





#### Zerio Plus Sounders & Beacons

Part No.	Description
EDA-A6000	Zerio Plus Radio Sounder
EDA-A6070	Zerio Plus Radio Weatherproof Sounder
EDA-A6060	Zerio Plus Radio LED Beacon
EDA-A6071	Zerio Plus Radio Weatherproof LED Beacon
EDA-A6030	Zerio Plus Radio Sounder Beacon
EDA-A6072	Zerio Plus Weatherproof Sounder Beacon

#### Batteries and Accessories

Part No.	Description
EDA-T5100	Zerio Plus Radio Silence Alarm Button
EDA-Q620	Sounder Main Battery
EDA-Q630	Sounder Standby Battery
EDA-Q670	Call Point Battery
EDA-Q690	Zerio Plus Device Battery
EDA-Q650	Old Call Point Battery
EDA-Q660	Millennium Detector Battery

As with any wireless equipment, a survey of the installation site must be completed to check suitability



#### Zerio Plus Devices

Part No.	Description
EDA-R5000	Zerio Plus Radio Optical Smoke Detector
EDA-R6000	Zerio Plus Radio Optical Smoke Detector c/w Sounder
EDA-R6030	Zerio Plus Radio Optical Smoke Detector c/w Sounder and LED Beacon
EDA-D5000	Zerio Plus Radio Heat Detector
EDA-D6000	Zerio Plus Heat Detector c/w Sounder
EDA-D6030	Zerio Plus Heat Detector c/w Sounder and LED Beacon
EDA-R5100	Zerio Plus Enhanced Multisensor Detector
EDA-R6100	Zerio Plus Enhanced Multisensor Detector c/w Sounder
EDA-C5000	Zerio Plus Red Manual Call Point
EDA-C5040	Zerio Plus Red Weatherproof Manual Call Point



## Advanced Electronics





## Mx Pro 5 Addressable Panels

Mx Pro 5 is Advanced's highest performance, analogue addressable fire alarm control panel and is approved to EN54 parts 2, 4 and 13. It is the result of decades of fire alarm and detection experience and research and development involving installers, specifiers, consultants and end users across the world. Mx Pro 5 has been designed to offer more power and performance in a user-friendly enclosure. It packs more configuration, display, status and control options into its interface as standard than any other Advanced fire panel, which means less time and expense customising a system with peripherals. Mx Pro 5 is also compatible with AlarmCalm, the fire alarm false management solution from Advanced.

- 1, 2, 4 or 8 Loop formats.
- Up to 2000 fire detection zones.
- True peer to peer networking.
- 5000 event log entries.
- 201 Programmable false alarm management areas per panel.
- Up to 254 devices per loop (Protocol Dependent).
- Networkable up to 200 nodes.
- Compatible with Apollo Discovery, Argus Vega, Hochiki ESP & Nittan Evolution protocols.
- Programmable logo on screen.
- 20 built in, fully programmable LEDs.
- Backward compatible with MX Pro 4 network.



Part No.	Description
Mx Pro 5 Co	ntrol Panels
Mx-5101	1 Loop Panel - No Expansion
Mx-5201	1-2 Loop Panel c/w 1 Loop Card
MX-5401	1-4 Loop Panel c/w 1 Loop Card
MX-5010	Remote Display Terminal
MX-5010/FT	Remote Display Terminal Fault Tolerant
MX-5020	Remote Control Terminal
MX-5020/FT	Remote Control Terminal Fault Tolerant
MX-5030	Remote Control Terminal c/w four
	programmable push buttons
Mx Pro 5 Pe	ripherals
MXP-502	Loop Driver Card (Apollo or Hochiki)
MXP-503	Standard Network Card
MXP-509	Fault Tolerant Network Card
MMX-503	Semi Flushing Bezel Large Enclosure
MXM-502	Semi Flushing Bezel Medium
	Enclosure
MXM-501	Semi Flushing Bezel Small Enclosure
MXM-521	Semi Flushing Bezel for Mx 5010/5020

#### AlarmCalm



The AlarmCalm Button is a fully intelligent loop device that allows building occupants to acknowledge a fire alarm signal locally, for example if they believe a smoke detector has signaled an alarm because of burnt toast or water vapour from a shower. The AlarmCalm Button then extends the verification time set in the Building Area by a specified amount, giving time for any transient signal to clear. AlarmCalm Buttons are loop-powered and can be placed at any required address on the loop. On activation the Button starts a preprogrammed 2nd Stage Time.

- 20 built-in, fully programmable LED's.
- AlarmCalm, the fire alarm false alarm management solution from Advanced with 201 programmable false alarm management areas per panel.
- Complete device history from each panel.
- Timed enablement of isolated zones, input and output devices.

Part No.	Description
MXP-541A-002	AlarmCalm button with Buzzer Apollo Protocol
MXP-541V-002	AlarmCalm Button with Buzzer Argus Vega Protocol

## Mx Pro 4 Addressable Panels

Mx Pro 4 is a world proven fire panel. Built on Advanced's well established MX-4000 platform, it's a fire system installed in 100.000's of locations world wide, from single panels; single loop installations to large networks. The precurser to the Mx Pro 5, it offers uncomplicated operation as standard and can be expanded with a huge range of peripherals and accessories to meet most needs and configurations. Mx Pro 4 utilises a simplified version of Advanced's Dynamix Tools fire system software allowing easy set up and management.

Part No.	Description	
Mx Pro 4 Control Panels		
Mx-4100	1 Loop Panel - No Expansion	
Mx-4201	1-2 Loop Panel c/w 1 Loop Card	
Mx-4401	1-4 Loop Panel c/w 1 Loop Card	
Mx-4010	Remote Display Terminal	
Mx-4010/FT	Remote Display Terminal Fault Tolerant	
Mx-4020	Remote Control Terminal	
Mx-4020/FT	Remote Control Terminal Fault Tolerant	
Mx Pro 4 Peripherals		
MXP-002	Loop Driver Card (Apollo or Hochiki)	
MXP-003	Standard Network Card	
MXP-009	Fault Tolerant Network Card	
MXP-024	20 Zone LED card for Mx-4100	
MXP-025	20 Zone LED card for Mx-4200/4400/4800	
MXM-001	4 Semi Flushing Bezel for Mx-4100	
MXM-002	Semi Flushing Bezel for Mx-4200/4400	



- 1, 2, 4 or 8 Loop formats.
- Up to 1000 fire detection zones.
- True peer to peer networking.
- 1000 event log entries.
- Approved to EN54 parts 2 and 4.
- Up to 254 devices per loop (Protocol Dependent).
- Networkable up to 200 nodes.
- Compatible with Apollo Discovery, Argus Vega, Hochiki ESP and Nittan Evolution protocols.
- Programmable logo on screen.

#### TouchControl





TouchControl delivers Advanced customers unprecedented fire system control and reporting features, including active maps. TouchControl is a fully functional remote control terminal and repeater, offering full fire panel and network control and reporting. TouchControls high resolution 10 inch touch screen shows pixel perfect information via Active Maps and its custom designed interface.

Part No.	Description	
TOUCH-10	TouchControl for Standard Network	
TOUCH-10/FT TouchControl for Fault Toler		
	Network	

## Advanced **Specials**



Advanced also offer a Bespoke Design and Manufacture. The AdSpecials department work with customers to design and manufacture unique panels and control interfaces for their fire systems.

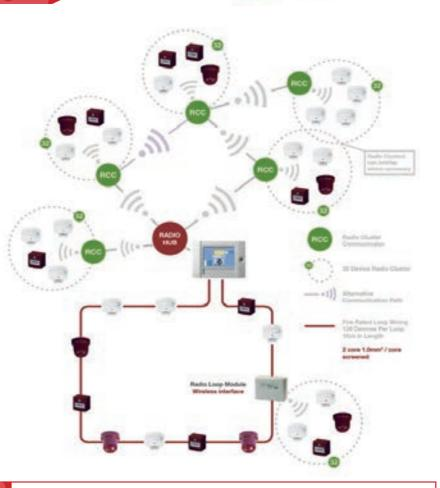
## Ziton Fire





## Ziton Configurable Solution

- EN54 certified products with 3rd party approval.
- Full wireless capability.
- Hybrid capability.
- Diversity aerials to provide greater coverage.
- Up to 127 wireless devices on a 1 loop panel.
- Programmable wireless devices.
- Free radio integrity test to give you total peace of mind.



## Conventional Wireless Interface

The ZCR452 is an interface between a conventional fire detection zone and a range of wireless, 868MHz field devices. It provides a method of interfacing any conventional or closed/managed protocol fire alarm system with a zone of wireless field devices in areas where the installation of wiring is not an option.





## Wireless Integration Equipment

Part No.	Description	
ZPR868	Radio Loop Module (RLM)	
ZPR868-H	Radio Hub	
ZPR868-CM	Radio Cluster Communicator mains (RCC)	
ZCR452	Conventional wireless interface	
ZCR868-C	Conventional wireless communicator	

## Wireless Field Devices

Part No.	Description	
ZR432-2P	Multi-criteria detector	
ZR432-2PA	Multi-criteria detector with sounder base	
ZR485-3	Manual Call Point	
ZR451-3	I/O Unit	
ZR455-3W	Radio Sounder White	

## Ziton Fire





## ZP2

The ZP2 Series life safety control systems are bringing the speed and functionality of high-end intelligent processing to small to mid size addressable applications. They feature an attractive contemporary design that fits with any decor.

#### Hardwired Field Devices

Part No.	Description	
ZP730-2P	Optical Smoke Detector	
ZP720-3P	Heat Detector	
ZP832-3P	Multi-sensor Detector	
ZP755B-2P	Sounder Base	
ZPC760W	Sounder Base with Visual Indicator	
SPB-2P	First Fix Base	
DMN782	MCP Cover	
172101	Manual Call Point	
99202	Monitored Input Unit	
99102	Output Unit	
104BL	Optical Smoke Detector, Black	

## Control and Indication Equipment

	·	
Part No.	Description	
ZP2-F1-S-99	ZP2 1 Loop Addressable Panel	
ZP2-F2-S-99	ZP2 2 Loop Addressable Panel	
ZP2-ZI-24-S	24 Zone LEDs - small cabinet only	
2010-2T-FM-S	ZP2 Flush Mount Kit	
2010-2-NB	ZP2 Network Card	
2010-2-PAK-RMOH	Contact ID PAK; enables communication with Remote Monitoring Station	



- 1, 2 or 4 loop panel.
- Up to 127 devices per loop.
- True peer to peer networking.
- EN, BS, Vds and LPCB approvals.
- TCP/IP connectivity.
- Software Integration with CCTV and Access Control.
- USB port with memory stick support.
- Email notification of events direct from panel.
- Wired, wireless and hybrid field device options.

## Entry Level Hybrid CCTV Kits

- Plug and Play configuration.
- Supports standard analogue, HD-TVI and IP technology.
- Up to 4 analogue cameras.
- Up to 4 IP cameras (when disabling all analogue channels).
- Up to 5 MPX HD-TVI camera support.
- Up to 4 MPX IP camera support.
- TruVision Navigator licensefree client/host or standalone application.
- TVRmobile app for iOS and Android.
- Use existing coax cabling for HD-TVI cameras.
- Real time Full HD recording.
- Up to 4TB internal storage.

Start-up wizard for quick and
easy installation.

Part No.	Description
TVR-504HD-KB1	TruVision DVR Kit; TVR-1504CHD-1T 1TB 4 Channel Recorder, 4 x TVB-2401 Bullet Cameras
TVR-1504HD-KT1	TruVision DVR Kit; TVR-1504CHD-1T 1TB 4 Channel Recorder, 4 x TVT-2401 Turret Cameras

Video Management Software is available for free to download





## Entry Level NVR CCTV Kits

- Up to 4 Plug & Play PoE ports.
- Automatic setup of IP address, resolution & other settings through Plug&Play ports.
- Up to 4 IP network cameras, depending on model.
- 40 Mbps for incoming streams.
- PoE-af & PoE-at support.
- Up to 5 MPX resolution support.
- HD & Full HD real-time support.

- ezDDNS.
- H.264 & MPEG-4 dual streaming.
- Compatible with TruVision Navigator.
- Compatible with TVRmobile for Android & iOS.
- Up to 4TB internal storage.

Part No.	Description	
TVN-1004-KB4	TruVision NVR Kit; TVN-1004cS-1TB 1TB 4 Channel Recorder, 4 x TVB-5301 Bullet Cameras	
TVN-1004-KT1 TruVision NVR Kit; TVN-1004cS-1T 1TB 4 Channel Rec 4 x TVT-5301 Turret Cameras		

Video Management Software is available for free to download





## Smoke & Heat Alarms





KF30

Ionisation Alarms are ideal where a fast-flaming fire may occur, say

- Optical Alarms are better for slow, smouldering fires, from PVC
- temperature locations such as kitchens, garages, unconverted lofts.

Part No.	Description	Power Source
KF10	Ionisation with Test & Hush™ + Base Plate	Mains + 9V Alkaline
KF10LL	Ionisation with Test & Hush™ + Base Plate	Mains + 9V Lithium
KF10R	Ionisation with Test & Hush™ + Base Plate	Mains + Lithium Cell

Part No.	Description	Power Source
KF20	Optical with Test & Hush™ + Base Plate	Mains + 9V Alkaline
KF20LL	Optical with Test & Hush™ + Base Plate	Mains + 9V Lithium
KF20R	Optical with Test & Hush™ + Base Plate	Mains + Lithium Cell

#### Kidde Firex Heat Alarms

Part No.	Description	Power Source
KF30	Heat with Test & Hush™ + Base Plate	Mains + 9V Alkaline
KF30LL	Heat with Test & Hush™ + Base Plate	Mains + 9V Lithium
KF30R	Heat with Test & Hush™ + Base Plate	Mains + Lithium Cell

interconnected alarms

Remote Test Mush™ Unit Allows separate one man testing or 'hushing' of all

## CO Alarms



## Kidde 230V Carbon Monoxide Alarms

Designed for professional hard-wired installations, the 4MCO interlinks with the Kidde Firex range of smoke and heat alarms and can be wallor ceiling-mounted. It will monitor the environment every 15 seconds to detect intermittent and low levels of CO using its unrivalled and independently verified long-term sensor technology.

Part No. Description		Power Source	
4MCO	Carbon Monoxide Alarm	Mains + Lithium Cell	
4MDCO	CO Alarm with Digital Display	Mains + Lithium Cell	





The 4MDCO Digital Display version offers further benefits:

- 'Fire' or 'CO' displayed depending which interconnected alarm has triggered the event.
- Peak Level memory detects and displays CO problems even when the property is unoccupied.

## Kidde Battery-Powered CO Alarms

Where space or portability is an issue, Kidde provides battery-powered alternatives. Slim and lightweight, with either Alkaline or sealed-in Lithium batteries, each range comes with a Digital Display version that clearly shows levels of CO in the environment with Peak Level display. All have a 10-year life CO sensor and a 10-year warranty.



Part No.	Description	Power Source
700	Carbon Monoxide Alarm	3 x AA Alkaline
7DCO	CO Alarm with Digital Display	3 x AA Alkaline



Part No. Description		Power Source	
10LLCO	Carbon Monoxide Alarm	Lithium	
10LLDCO	CO Alarm with Digital Display	Lithium	

The Battery CO range offers these useful benefits:

- Use at home or on holiday. Being so small and light, these alarms can be used away from home, in boats and caravans.
- Reliable additional protection. Ease of use and 10-year reliability make these alarms ideal for use with hard-wired installations.

## Kidde Fire Safety Products

Ask us for more information about these products







## Alarm Systems



## **Smart Security Alarms**

## A smart Security Alarm System Protecting what Matters Most

Keeping you and your customers securely connected.

**Control of your system** - 24/7 anywhere in the world with Eaton SecureConnect™ App and Cloud.

Class leading Scantronic radio - 40 years of reliable radio technology you can depend on.

Provide peace of mind - add Eaton cameras to view events happening in your home and receive notifications straight to your smart device.

Independently approved and third party tested ensuring quality, reliability and resilience.

Add an extra layer of security - Eaton external detection devices extend security to the boundary of your property.

Future Flexible - allowing you to adopt new technologies and add devices.

The SecureConnect™ End-User App is available on...







## Fire Alarms

## BiWire Flexi Control Panel

Electrical engineers understand that time is money. Eaton's BiWire Flexi provides a simple, cheaper wiring solution.

Choose Flexi to increase install speed and reduce time on site by utilising two-core cable.

Choose Flexi for new builds or to extend any existing 4 core systems without replacing the devices.

Choose Flexi for compliance and versatility. Eaton is the world's no.1 manufacturer of notification devices.

Projects change, your panel doesn't have to.

Part No.	Description
Panels	
EFBW2ZFLEXI	Bi-Wire Flexi 2 Zone Panel (Batteries not Supplied)
EFBW4ZFLEXI	Bi-Wire Flexi 4 Zone Panel (Batteries not Supplied)
EFBW8ZFLEXI	Bi-Wire Flexi 8 Zone Panel (Batteries not Supplied)
Accessories	
MB512	12V 5Ah Battery (2 Required per Panel)
EFBW5IN1DET	BiWire, Detector, 5 in 1
FXN520	BiWire Common Detector Base
EF5021BWS	BiWire, Base Sounder, First Fix
EF5021BWSB	BiWire, Base Sounder, VAD Beacon, First Fix
EF201BWCP	BiWire, Callpoint
CXPC	Protective Hinged Cover (Pack of 10)
EF009SB	BiWire, Wall Sounder, VAD Beacon
EF009	BiWire Wall Sounder



- 2, 4 or 8 zone options.
- Lower Cabling Costs save up to 40%.
- Wire in an Existing conventional zone without changing devices.
- Easy to commission & maintain.
- Quick installation.

- Up to 52 devices per zone.
- Supports Expansion card for FRE & FPE
- · Easy Test function.
- Flush or wall mount.
- EN54 part 2, 4 and 23 compliant.
- 2 Year Guarantee.

## Security Alarms

## Honeywell

## THE POWER OF CONNECTED



## Control Panels & Keypads

## Optima Compact GEN4

- Built-in keypad and speaker.
- 8 Zones, fully programmable PA input.
- Bell output (1 to 99 minutes).
- Strobe output.

Part No.

- Extension speaker.
- Entry/exit timers (10 to 990 seconds).
- Dimensions: 200 x 253 x 55mm.
- Battery type: 12V / 2.1Ah.



## Accenta Gen4

- RKP Indication supplied.
- 8 Zones, fully programmable.
- Bell output (1 to 99 minutes).
- Strobe output.
- Extension speaker.
- Entry/exit timers (10 to 990 seconds).
- Communicator outputs.
- Dimensions: 200 x 253 x 55mm.
- Battery type: 12V / 2.1Ah.



Part No.	Description	
8SP400A	Mini cased Accenta control panel with LED remote keypad	
8SP399A	Mini cased Accenta control panel with LCD remote keypad	

## Movement Detectors



Description

On-board illuminated keypad panel with PA and tamper

- 1 x 8SP399A-UK Accenta Mini Gen4 control panel with LCD keypad.
- 3 x IS312B Activ8 pet tolerant PIR sensors.
- 2 x AC035 door contacts.
- 1 x AC030 panic button.
- 1 x AC066 100m 6 core cable.
- 1 x 8EP420 Reson8 bell box.
- 1 x 12V 1.2Ah battery.
- 1 x 6BB002 fixing kit.

Part No.	Description
8EP407N	ADE GEN4 KIT

## IntelliSense PIR



- Sleek, Sturdy Housing - 12 x 17m detection range.
- Pet friendly Selectivity (up to 36kg).
- Integrated Screw Retention Features.



- Uniform Sensitivity.
- Optics Wall-to-Wall Coverage.
- Superior Detection and False Alarm Immunity.
- Selectable Look Down PIR White Light Immunity.

Part No.	No. Description	
IS312 Passive Infra Red Motion Sensor		
IS312B	Passive Infra Red Motion Sensor with bracket	
<b>DT8012F5</b> Dual technology detector with Pet Immunity		

## Reson8 External Sounder

- Fully integrated sounder/strobe.
- Self-activating cut-off timer.
- · Aesthetic enclosure.
- Dual anti-tamper operation.
- NiCad battery backup and twin LED status indication.
- Dimensions (h x w x d): 291 x 268 x 69mm.



#### **Batteries**



Description
12V 12Ah Battery
12V 1.2Ah Battery
12V 2.1Ah Battery
12V 7Ah Battery
12V 3Ah Battery

## Safe Isolation Kits

## Protect your staff with KEWTECH's easy to use safe isolation kits

Remember, it is required by law that we;

Work on de-energised electrical circuits.

Provide safe working practices for our employees.

Ensure their tools help them to do their job.

Introducing the unique Kewtech range of Safe Isolation Kits.

- A choice of two pole voltage tester
- A proving unit that checks all voltage levels
- A lock-off device that fits all MCB and toggle Main Switches, it even comes with re-writable warning labels





Choice of four two pole voltage testers - All specifically designed for the UK

Proving unit – always readily available. Tests all voltage ranges of your two pole tester

Strong carry case, with window for the proving unit. Keeps everything neat and tidy

Long slender probes

- fits deep terminals
- with NO covers needed to make

them comply

Comes with the popular Kewlok, one size fits all lock-off device. It also comes with warning labels and has a user selectable combination,

## Four great kits to choose from:

# KEWISO1 High spec, no nonsense,



contractor friendly KT1780 voltage detector. Also features continuity, phase indicator, bright torch and slim GS38 probes.

## KEWISO3



High spec and fully featured, contractor friendly KT1790 (LED & LCD display) voltage detector. Also features continuity, phase indicator, bright torch and slim GS38 probes.



Dual LED (for each level) KT1720 dedicated voltage detector. Retractable probe shrouds for extra safety and does not undertake continuity testing which means no ambiguity.

contractor friendly KT1710

isolation testing solution.

with continuity, and slim  $\mathsf{GS38}$ 

probes make for a great safe

## **PAT Testers**

## **KEWTEC**



## **KEWTECH**

## SUPER FAST SUPER EASY **SMARTPATS**

Introducing the NEW complete EZY and SMARTPAT testing solutions from Kewtech

The EZYPAT, EZYPAT PLUS & SMARTPAT are battery operated, have a large easyto-read display, a PASS (green) / FAIL (red) screen and each benefits from a light, ergonomic design. The testers also work in conjunction with the new KEWPAT APP, which enables fast documentation detailing the appliance and test results.

**SMARTPAT** – the ultimate PAT tester

- · Live (110V & 230V) and dead testing
- Control it manually or by the Free KEWPAT APP

**EZYPAT PLUS –** the ultimate manual tester

- · Live (110V & 230V) and dead testing
- 250V & 500V insulation tests

**EZYPAT** – The easy to use PAT test covering the essentials

- · All mandatory dead tests
- 250V & 500V insulation tests







## **FREE** download

#### **KEWPAT APP**

Use it manually to collect your appliance information or use it to have ultimate control over your SMARTPAT. Automatically saves test results and lets you make your own test sequences.



Find out more at **kewtechcorp.com** 

## Multifunction Testers



Whatever your needs - we have the right multifunction tester for you and all with robust loop impedence performance

KT64DL KT65DL





Ĺ	I	6	5	D	L		

Description

Continuity at 200mA with auto null function

for test leads	•	•	•
Insulation 250 V, 500 V & 1000 V	•	•	•
PAT testing with optional PAT ADAPTER 1	•	•	•
PAT results memory, auto ID advance and download with software			•
Continuous Live warning	•	•	•
55V loop test (tests 110V CTE on-site systems)			•
High voltage LED light	•	•	•
Low current ATT non RCD trip loop test	•	•	•
High current loop test	•	•	•
PSC / PFC test	•	•	•
$0.001~\Omega$ resolution high current loop test			•
'Hands free' testing	•	•	•
Backlight	•	•	•
RCD type AC & ACS	•	•	•
RCD type A & AS		•	•
10mA & 1000 mA RCDs		•	•
RCD auto test 30 mA	•	•	•
RCD auto test 10, 30, 100, 300, 500, 1000 mA		•	•
RCD auto test all results on one screen		•	•
Test probe with remote test button		•	•
Advanced memory software included			•
Phase rotation			•
Earth resistance with optional ACCES KIT			•
Protective lid on instrument		•	•
Carry case with extra space for testing accessories	Soft	Soft	Soft
Fused test leads	Option	Option	Option
IP40 / 54	54	40	40
Wiring & lead polarity check	•	•	•

The KT64DL and KT65DL are top quality instruments with great performance even in noisy circuits. They are easy to use with only one rotary switch and four soft keys.

Three ways to start a test

- 1. Single press of the test button
- 2. Lockdown the test button
- 3. Pressing the test button on the special test probe









#### **KT63**

The small and light MFT packed with BIG features.

Touch pad for earth potential limits 25 V or 50 V

Mains polarity check Magnetic base

Voltage measurement

## Test Leads



## High quality G7 test leads fit all popular makes of testers
























## Hole Saws

## Starrett

## Fast Cut Bi-Metal Hole Saws





The Fast Cut saw combines a new tooth material, with enhanced heat and wear resistance, and a new tooth design, providing a smoother, faster cut on a wide range of materials, when compared against the previous Constant Pitch saw.

Specifically suited to cutting stainless and mild steel sheet, the Fast Cut will also cut through tubes with a wall thickness of up to 3mm (1/8").

- New tooth material for enhanced heat and wear resistance and greater product life.
- Ideal for stainless and mild steel sheet and tubes with wall thickness of up to 3mm (1/8").
- New 5.5 TPI / 25mm tooth form provides a smoother, faster cut in all materials
- Hole saw depth of 41mm (1.5/8").

Part No.	Diameter		
	Inch	mm	
FCH0034	3/4"	19mm	
FCH2532	25/32"	20mm	
FCH1036	13/16"	21mm	
FCH0078	7/8"	22mm	
FCH1056	15/16"	24mm	
FCH0100	1"	25mm	
FCH0116	1.1/16"	27mm	
FCH0118	1.1/8"	29mm	
FCH0136	1.3/16"	30mm	
FCH0114	1.1/4"	32mm	
FCH0156	1.5/16"	33mm	
FCH0138	1.3/8"	35mm	
FCH0176	1.7/16"	37mm	
FCH0112	1.1/2"	38mm	
FCH0196	1.9/16"	40mm	
FCH0158	1.5/8"	41mm	
FCH1116	1.11/16"	43mm	
FCH0134	1.3/4"	44mm	
FCH1136	1.13/16"	46mm	
FCH0178	1.7/8"	48mm	
FCH0200	2"	51mm	
FCH0216	2.1/16"	52mm	
FCH0218	2.1/8"	54mm	
FCH056M	2.3/16"	56mm	
FCH0214	2.1/4"	57mm	
FCH0256	2.5/16" 59mm		
FCH0238	2.3/8" 60mm		
FCH0212	2.1/2"	64mm	

Part No.	Diameter		
	Inch	mm	
FCH0296	2.9/16"	65mm	
FCH0258	2.5/8"	67mm	
FCH068M	2.11/16"	68mm	
FCH0234	2.3/4"	70mm	
FCH0278	2.7/8"	73mm	
FCH0300	3"	76mm	
FCH0318	3.1/8"	79mm	
FCH0314	3.1/4"	83mm	
FCH0338	3.3/8"	86mm	
FCH0312	3.1/2"	89mm	
FCH0358	3.5/8"	92mm	
FCH0334	3.3/4"	95mm	
FCH0378	3.7/8"	98mm	
FCH0400	4"	102mm	
FCH0418	4.1/8"	105mm	
FCH0414	4.1/4"	108mm	
FCH0438	4.3/8"	111mm	
FCH0412	4.1/2"	114mm	
FCH0434	4.3/4"	121mm	
FCH0500	5"	127mm	
FCH0514	5.1/4"	133mm	
FCH0512	5.1/2"	140mm	
FCH0600	6"	152mm	
FCH160MM	6.5/16"	160mm	
FCH168MM	6.5/8"	168mm	
FCH177MM	6.31/32"	177mm	
FCH210MM	8.9/32"	210mm	

## Bi-Metal Cordless Smooth Cut Hole Saws



- Ideal for cutting stainless, tool and mild steel sheeting plus plasterboard, wood and thin plastics.
- Safety stop at the base of the hole saw prevents saw travel beyond the hole saw depth -13mm (1/2")

Part No.	Diameter		
	mm	Inch	
CSC16	16mm	5/8"	
CSC20	20mm	25/32"	
CSC22	22mm	7/8"	
CSC25	25mm	1"	
CSC32	32mm	1.1/4"	
CSC38	38mm	1 1/2"	

- Complete assembly arbor, pilot drill and ejector spring included.
- Constant pitch teeth provide exceptionally smooth cuts
- Pitch 8 teeth per 25mm / inch.
- Recommended cutting depth 2mm.

- - cutting performance.
  - Replacement pilot drills are available.

## Tungsten Carbide Tipped Stainless Steel Sheet Metal Hole Saw



- Ideal for production cutting, and particularly suitable for use in drills with limited speed control.
- Tungsten carbide tipped teeth provide superb product life and
- Complete assembly there is no requirement to purchase a separate arbor and pilot drill.
- Safety stop at the base of the hole saw prevents saw travel beyond the hole saw depth -13mm (1/2").
- Recommended cutting depth 2mm (1/8").

Part No.	Diar	neter
	mm	Inch
SM15	15mm	19/32"
SM16	16mm	5/8"
SM17	17mm	11/16"
SM18	18mm	23/32"
SM19	19mm	3/4"
SM20	20mm	25/32
SM21	21mm	13/16"
SM22	22mm	7/8"
SM23	23mm	29/32"
SM24	24mm	15/16"
SM25	25mm	1"
SM26	26mm	1.1/32"
SM27	27mm	1.1/16"

28<sub>mm</sub>

29mm

**SM28** 

1.3/32'

1.1/8

Part No.	Diameter		
	mm	Inch	
SM30	30mm	1.3/16"	
SM31	31mm	1.7/32"	
SM32	32mm	1.1/4"	
SM33	33mm	1.5/16"	
SM34	34mm	1.11/32"	
SM35	35mm	1.3/8"	
SM36	36mm	1.13/32"	
SM37	37mm	1.7/16"	
SM38	38mm	1.1/2"	
SM39	39mm	1.17/32"	
SM40	40mm	1.9/16"	
SM45	45mm	1.25/32"	
SM50	50mm	1.31/32"	
SM51	51mm	2	

## Tungsten Carbide Tipped Multi Purpose Hole Saws



- · Rapid, heat free stock removal of wood, MDF, plastics, plasterboard, and ceramic tiles.
- Carbide tipped teeth for outstanding cutting performance and product durability.
- Smooth cutting with minimal heat build up.

Part No.	Diameter		
	mm	Inch	
MPH2532	20mm	25/32"	
MPH0078	22mm	7/8"	
MPH0100	25mm	1"	
MPH0118	29mm	1.1/8"	
MPH0114	32mm	1.1/4"	
MPH0138	35mm	1.3/8"	
MPH0196	40mm	1.9/16"	
MPH0200	51mm	2"	

- Suitable for use in electric and battery powered tools.
- Hole saw depth of 54mm (2.1/8").
- · Special arbors featuring extended length pilot drills are available, alternatively fit the longer A014CE pilot drill to our standard Starrett arbors.

## Hacksaw Blades



## Bi-Metal Unique High Speed Steel Safe-Flex Grey-Flex High Carbon Steel

- Massive increase in tooth strength and reduction in tooth breakage and fracture when compared against traditional bi metal blades.
- Excellent for interrupted cuts in cramped places or where the blade is subject to bending or twisting stresses.

Part No. 2 Blades Pack	Part No. 10-Blade Pack	Part No. 50 Blade Pack	Dimensions Length x Width x Thickness	
KBS1218-2	KBS1218-10	BS1218	300mm x 13mm x	18
KBS1224-2	KBS1224-10	BS1224	0.65mm	24
KBS1232-2	KBS1232-10	BS1232	12" x 1/2" x .025"	32

## Redstripe High Speed Steel Blades



- Ideal when the blade is not subject to bending and twisting stresses.
- Uniformly hardened blade holds the edge whaen cutting hard-tomachine alloys, maintaining the straightness of the cut.

Part No. 2 Blades Pack	Part No. 10-Blade Pack	Part No. 50 Blade Pack	Dimensions Length x Width x Thickness	TPI (25mm)
KRS1218-2	KRS1218-10	RS1218	300mm x 13mm x	18
KRS1224-2	KRS1224-10	RS1224	0.65mm	24
KRS1232-2	KRS1232-10	RS1232	12" x 1/2" x .025"	32

These all-purpose blades are an economical alternative when cutting mild steel, copper, brass, aluminium and other similar materials. The blades feature an all carbon construction with a hardened cutting edge and flexible back.

Part No. 2 Blades Pack	Part No. 10-Blade Pack	Part No. 50 Blade Pack	Dimensions Length x Width x Thickness	TPI (25mm)
KGF1218-2	KGF1218-10	GF1218	300mm x 13mm x	18
KGF1224-2	KGF1224-10	GF1224	0.65mm	24
KGF1232-2	KGF1232-10	GF1232	12" x 1/2" x .025"	32

## Carbide Grit Rod Saw Ceramics and Fibreglass Cutting



 Constructed of a tough steel alloy rod that has been coated by carbide grit.

cut tough alloys such as stainless steels.

• This unique rod saw blade effectively cuts abrasive materials.

Cat. No.	Length x Width x Thickness	Tooth Type
X1200	300mm x 2.4mm 12" x 3/32"	Grit

## Dual Cut Unified Shank Jigsaw Blades

Part No.	Description 2 Blade Pack	Dimensions* Length x Width x Thickness
BU3DC-2	75mm (3") Dual Cut Jig Saw Blade	75mm x 8mm x 1.5mm 3" x 5/16" x .060"
BU2DCS-2	50mm (2") Scroll-Cutting Dual Cut Jig Saw Blade	50mm x 5mm x 1.3mm 2" x 3/16" x .050"

<sup>\*</sup> Length dimension references tooth bearing section of jig saws. The total length, including blade shank, is approximately 25mm (1") longer.

## Starrett dunfout IM

The two new wood-cutting saw designs with teeth in both directions offer a burr-free cut on both sides. Bi-metal unique saw technology provides 170% greater resistance to tooth breakage, longer life and a lower cost per cut than other blade manufacture techniques.

The solid, fully hardened molybdenum high speed steel composition

of Redstripe power hacksaw blades delivers extended life and efficient

cutting action in a broad range of materials. These blades can withstand heavier feed pressures and provide faster cut rates than blades made from composite designs. Redstripe power hacksaw blades will effectively

## Redstripe HSS Solid High Speed Steel Power




Part No.	Length x Width x Thickness (mm)	TPI TP/ 25mm	Pinhole Ø (mm)
RS1210-5	300 x 25 x 1.25	10	8.5
RS1214-5	300 X 23 X 1.25	14	8.5
RS1410-5	350 x 25 x 1.25	10	8.5
RS1414-5	350 X 25 X 1.25	14	8.5
RS1406-6		6	8.5
RS1410-6	350 x 32 x 1.60	10	8.5
RS1414-6		14	8.5
RS1606-6	400 x 32 x 1.60	6	8.5
RS1610-6	400 X 32 X 1.00	10	8.5
RS1604-7	400 × 38 × 2.00	4	8.5
RS1606-7	400 X 36 X 2.00	6	8.5
RS1706-6	425 x 32 x 1.60	6	8.5
RS1710-6	423 X 32 X 1.00	10	8.5
RS1806-6	450 x 32 x 1.60	6	10.5
RS1810-6	450 X 52 X 1.00	10	10.5
RS1804-7		4	10.5
RS1806-7	450 x 38 x 2.00	6	10.5
RS1810-7		10	10.5

Part No.	Length x Width x Thickness (mm)	TPI TP/ 25mm	Pinhole Ø (mm)
RS2006-7	500 x 38 x 2.00	6	10.5
RS2010-7	500 X 38 X 2.00	10	10.5
RS2004-8	500 x 45 x 2.25	4	10.5
RS2110-7	525 x 38 x 2.00	10	10.5
RS2104-8	505 45 0.05	4	10.5
RS2106-8	525 x 45 x 2.25	6	10.5
RS2404-8	(00 45 0.05	4	12.5
RS2406-8	600 x 45 x 2.25	6	12.5
RS2404-0	(00 50 050	4	12.5
RS2406-0	600 x 50 x 2.50	6	12.5
RS2604-0	650 x 50 x 2.50	4	12.5
RS3004-0	750 x 63 x 2.50	4	12.5
RS300-6	300 × 32 × 2.00	6	-
RS300-10	300 X 32 X 2.00	10	-
RS350-6	350 × 32 × 2 00	6	-
RS350-10	350 x 32 x 2.00	10	-
RS400-4		4	-
RS400-6	400 x 32 x 2.00	6	-
RS400-10		10	_

Part No.	Length x Width x Thickness (mm)	TPI TP/ 25mm	Pinhole Ø (mm)
RS450-4		4	-
RS450-6	450 x 38 x 2.00	6	-
RS450-10		10	-
RS500-4		4	-
RS500-6	500 x 45 x 2.00	6	-
RS500-10		10	-
RS550-4		4	-
RS550-6	550 x 45 x 2.00	6	-
RS550-10		10	-
RS575-4	575 x 50 x 2.50	4	-
RS575-6	5/5 X 50 X 2.50	6	-
RS600-4	600 x 50 x 2.50	4	-
RS600-6	000 X 30 X 2.50	6	-
RS650-4	/F0 FF 2F0	4	-
RS650-6	650 x 55 x 2.50	6	-
RS700-4	700 x 55 x 2.50	4	-
RS700-6	/UU X 55 X ∠.5U	6	-
RS850-4	050 (0 2.00	4	-
RS850-6	850 x 60 x 3.00	6	-
RS1000-2.1/2	1000 x 126 x 3.50	2.5	_

## **VDE** Tools





## Premium Quality Safety Pliers and Cutters



Made in Germany

- Two component ergonomic design, with anti-slip horns for increased comfort, control and safety.
- Induction hardened jaws for outstanding long term performance.
- Cutting jaws with C.K optimised geometry for unsurpassed cutting
- Special alloy steel, drop forged, hardened and tempered for exceptional strength and durability.

Part No.	Description	Size
431003	C.K Redline VDE Combination Pliers	200mm
431004	C.K Redline VDE CombiCutter1	160mm
431005	C.K Redline VDE Side Cutters	180mm
T37021	C.K RedLine VDE High Leverage Side Cutters	180/200mm
431008	C.K Redline VDE CombiCutter3	160mm
431012	C.K Redline VDE Wire Stripper	160mm
431014	C.K Redline VDE Snip Nose Pliers	200mm
431018	C.K VDE Side Cutters	140mm
431030	C.K Redline VDE Heavy Duty Cable Cutters	165mm
431031	C.K Redline VDE Heavy Duty Cable Cutters	210mm

## C.K Dextro VDE



## Premium Quality Safety Screwdrivers

- Tip type marking for easy identification.
- Ergonomically shaped, dual component handles for increased comfort, control and safety.
- Long, fine neck for precise fingertip control.
- Ridges along the head give extra grip in that last ¼ turn.
- Handle injection moulded directly to blade giving the ultimate bond for increased reliability and durability.
- Premium quality chrome vanadium steel blade for exceptional strength and durability.
- Precision machined tips for an exact screw fit and damage free screwdriving

Part No.	Description
T49244-035	C.K DextroVDE Slim Screwdriver SL3.5 x 100mm
T49244-040	C.K DextroVDE Slim Screwdriver SL4.0 x 100mm
T49244-055	C.K DextroVDE Slim Screwdriver SL5.5 x 125mm
T49243-1	C.K DextroVDE Slim Screwdriver PZ1 x 100mm
T49243-2	C.K DextroVDE Slim Screwdriver PZ2 x 125mm
T49242-1	C.K DextroVDE Slim Screwdriver PH1 x 100mm
T49242-2	C.K DextroVDE Slim Screwdriver PH2 x 125mm
T49245-1	C.K DextroVDE Slim Screwdriver MOD2 x 125mm
T49283	C.K DextroVDE Slim Screwdriver Set 5 PZ/SL







C.K Dextro v	DE Screwarivers
T49142-0	PH0x60
T49142-1	PH1x80
T49142-2	PH2x100
T49142-3	PH3x150
T49143-0	PZ0x60
T49143-1	PZ1x80
T49143-2	PZ2x100
T49143-2200	PZ2x200
T49143-3	PZ3x150
T49144-025	Slotted 2.5x75
T49144-030	Slotted 3.0x100
T49144-035	Slotted 3.5x100
T49144-040	Slotted 4x100
T49144-055	Slotted 5.5x125
T49144-065	Slotted 6.5x150

## Mighty Rods & Storage



## Mighty Rods Pro





## 12m SUPER >>>>> KIŁ









• 5 x 1m MightyRod PRO 6mmØ

#### 3 x ACCESSORIES

• Flexi Lead • Ring • Hook

## 10m STANDARD >>>>> KIT









#### 10 x RODS

- 2 x 1m MightyRod PRO 7mmØ
- 7 x 1m MightyRod PRO 6mmØ
- 1 x 1m MightyRod Spira-Flex 4mmØ In-line Swivel Domed Bullet

## 7 x ACCESSORIES

- Flexi Lead Ring Hook
- Gender Changer Flat Bullet









#### 12 x RODS

- 2 x 1m MightyRod PRO 7mmØ
- 8 x 1m MightyRod PRO 6mmØ
- 1 x 1m MightyRod Spira-Flex 4mmØ
- 1 x 1m MightyRod GLO 6mmØ

#### 10 x ACCESSORIES

- Flexi Lead Ring Hook
- Gender Changer Flat Bullet
- In-line Swivel Domed Bullet
- Torch Magnet Chain

Δ	ΔÂ	ADVANCED E	
	##	100% SPLINCER PROOF RODS	TRIPLE FIXED  MIGHTY-FIX  connectors
ī	Ħ	SHE	7275 kg
ш	ii 8	1 Fibreglass Core 2 100% Splinter-proof Shield GAIN WITHOUT THE PAIN	1 Glued 2 Indented 3 Crimped UNSURPASSED STRENGTH
		SPLINER SPLINER  SPLINER  1 Forder one 2 100% Spliner-proof sheld GLO	I low retens for I Mazeral  Super Floode Fit Mazeral
Part No.		Description	
T5410	(	K Mighty Rod 10m Cable	Rod Set

Part No.	Description
T5410	C.K Mighty Rod 10m Cable Rod Set
T5411	C.K Mighty Rod Tool Box Cable Rod Set 3.3m
T5420	C.K Mighty Rod Pro Cable Rod Starter Set 5m
T5421	C.K Mighty Rod Pro Cable Rod Standard Set 10m
T5422	C.K Mighty Rod Pro Cable Rod Super Set 12m
T5430	C.K Mighty Rod Pro Cable Rods 6mm Pk 2
T5431	C.K Mighty Rod Pro Cable Rods 7mm Pk 2
T5432	C.K Mighty Rod Pro Glo Cable Rods 6mm Pk 1
T5433	C.K Mighty Rod Pro SpiraFlex Cable Rod 4mm Pk 1
T5440	C.K Mighty Rod 7pc Standard Kit Accessory Pack
T5441	C.K Mighty Rod 3pc Super Kit Accessory Pack

## C.K Magma Tools Storage

- C.K Magma, C.K's range of premium tool storage, are manufactured from heavyweight polyester for exceptional durability and are truly smarter by design.
- Developed in collaboration with an extensive panel of cross trade professionals, C.K Magma storage solutions are engineered to offer leading performance, durability, accuracy and strength, all of which are key requirements for professional results



#### MA2638

C.K Magma Test Equipment Case

- Adjustable padded compartments for safe storage of test equipment & accessories • Convenient tool kit storage
  - Carrying handle & padded shoulder strap



Adjustable padded compartments for safe storage of test equipment and accessories



Convenient tool kit storage



Carrying handle and padded shoulder strap

## Tools

## Nail-Proof Stubby WoodBeaver

- The Armeg Nail-Proof WoodBeaver is the solution to drilling in nail embedded wood. The robust profile of the four precision ground cutting teeth provides extreme resistance to hard objects whilst the HSS cutting head increases durability in tough materials to give longer tool life.
- The Nail-Proof Stubby has a 120mm compact length making it perfect for inter joist drilling and working in tight spaces.
- Sizes up to 25mm have a 1/4" impact rated shank for use within impact drivers.



Part No.	Size
WWBNPST16	16mm
WWBNPST20	20mm
WWBNPST22	22mm
WWBNPST25	25mm
WWBNPST32	32mm

#### Contents

1 X 16 / 20 / 25mm



Part No.	Description
WWBNP4PCSET	4 Piece Nail-Proof
	Stubby Set

## QFDS SDS Plus Hammer Drill Bits

Armeg's premium line SDS Plus Hammer Drill Bits are the only UK manufactured SDS Plus hammer drill bits available on the market.

- Clean and accurate holes in multiple material types.
- Latest carbide tip technology - increased penetration and efficiency of cut.

Part No.	Size
S10.0X1000	10 x 1000
S12.0X1000	12 x 1000
S14.0X1000	14 x 1000
S16.0X1000	16 x 1000
S18.0X1000	18 x 1000
S20.0X1000	20 x 1000
S22.0X1000	22 x 1000
S25.0X1000	25 x 1000

## SDS Plus Channelling Chisels

Designed with forged steel for rapid channel production in soft brick and medium density block.

The products come with the SDS Plus drive system for machines with roto-stop facility and a cranked off set design which maximises ease of use.



Part No.	Description
G225B4CC30	30mm
G225B4CC50	55mm
G310B4CCSB	20mm Extended Channelling Chisel

## SDS Plus 80mm Hard Material Chisel

SDS Plus 80mm Hard Material Chisel, effectively and easily creates back box holes in hard materials. Avoid hours of labour intensive manual chiselling

Part No.	Description
EBS.BSC.HM	80mm Wide EBS
	Hard Material Chisel

## Dry Diamond Core Kit

- Designed to give rapid, clean service entries with virtually no making good required.
- 130mm throat designed for deep core drilling, can core through a standard brick in one action.
- Features laser welded Diamond Segments for extreme durability.



#### • 1 X 42, 52, 65, 117 & 127mm Dry Diamond Core drill.

- 1 X SDS Plus to ½" BSP Adaptor
- 1 X Hexagon to ½" BSP Adaptor
- 1 X 200mm ½" BSP Extension
- 1 X 400mm Masonry Pilot Drill
- 1 X 225mm A-Taper Guide Rod
- 1 X Extractor Pin

Part No.	Description
CDD5PCSET	5 Piece Core Set

## SDS Plus Scutch Comb Chisels

The SDS Plus Scutch Comb Chisel is the perfect choice for general electricians preparation work in masonry.

Part No.	Description
G150B4SCH	Scutch Comb Chisel - for 40mm Combs
SCCOX5	40mm Scutch Comb - pack of 5
G150B4SCH1	Scutch Comb Chisel - for 25mm Combs
SCCO1X5	25mm Scutch Comb - pack of 5

## 27 Piece Socket & Screwdriver Bit Set

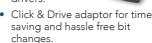


Features 'Click & Drive' adaptor & AAA Ratchet for time saving and hassle free bit changes.

Part No.	Description
SDB&SSET27	27 Piece Set

## 32 Piece Screwdriver Bit Set

 Impact rated bits for use within impact drivers



Part No.	Description
SDBSET32	32 Piece Set

## 11 Piece PZ2 Screwdriver Bit Set

• Multi pack set features most popular screwdriver bit size in a pocket sized compact



Impact rated bits for use within impact drivers.

Part No. Description	
SDBSET11PZ2	11 Piece PZ2 Set

## Acceler8% Sheet Steel Holesaw

• Designed specifically for drilling sheet steel the Acceler8% is built for speed.

ormeg

- Perfect for users drilling steel trunking, cabinets, enclosures, panels and steel cladding, it is the ultimate time saving and hassle free solution.
- ¼" quick-change shank for added convenience and rapid diameter tool change Impact rated for impact drivers.
- 8% cobalt for durability

Part No.	Size
SSH014	14mm
SSH016	16mm
SSH018	18mm
SSH020	20mm
SSH022	22mm
SSH025	25mm
SSH030	30mm
SSH032	32mm
SSH035	35mm
SSH038	38mm
SSH040	40mm

## CVP Holesaw

- Designed for extreme durability and extended tool life Armeg's CVP (Cobalt Vari-Pitch) Holesaws are the ultimate choice for the ultimate drilling performance.
- Offering an incredibly costeffective and reliable solution for producing holes in Metals, Wood and Plastics, the bi-metal

CVP holesaw has been manufactured using the most advanced technology



available.	The same of the sa
Part No.	Description
PCH020	20mm CVP Holesaw
PCH025	25mm CVP Holesaw
PCH032	32mm CVP Holesaw
PCH040	40mm CVP Holesaw
PCH051	51mm CVP Holesaw
PCH060	60mm CVP Holesaw
PCH064	64mm CVP Holesaw
PCH073	73mm CVP Holesaw
PCH076	76mm CVP Holesaw
PCH102	102mm CVP Holesaw
CHD16- 29HEX	9.5mm Hexagon Shank Drive Adaptor (14-29mm)
CHD16- 29SDS	SDS Plus Shank Drive Adaptor (14-29mm)
CHD32- 64HEX	13mm Hexagon Drive Shank Drive Adaptor (32-152mm)
CHD32- 64SDS	SDS Plus Shank Drive Adaptor (32-152mm)
CHPD	Holesaw Pilot Drill

## **VDE** Tools



## Insulated VDE Pliers



Manufactured and tested to EN 609000

#### **VDE Combination Pliers**



Part No.	Size (mm)
32019	160
31918	180
31920	200

## VDE Electricians Universal Installation Pliers



Part No.	Size (mm)
31460	200

## VDE Diagonal Side Cutters

Knipex products are manufactured to exacting standards in one of Germany's largest and most modern tool factories using the latest technology and the finest materials. Cutting edges are induction hardened to guarantee efficient cutting performance and great durability. Knipex manufacture over 10 million pairs of pliers every year. Stringent quality control ensures that these

products are amongst the finest in the world and particularly suited to industrial applications. New

developments and improvements are the normal day to day work of Knipex designers and engineers. They guarantee high quality products which satisfy the constantly growing demands of industry.



Part No.	Size (mm)
32020	125
31925	140
31926	160
32021	180

## **VDE Long Nose Pliers**



Part No.	Size (mm)
31944	160
32012	200

## VDE High Leverage Diagonal Side Cutters



Part No.	Size (mm)
32022	160
31927	180
31929	200

## VDE 'X Cut' High Leverage Diagonla Side Cutters



Part No.	Size (mm)
25885	160

## Expert Ergo Plus® Fully Insulated VDE Pliers



Expert quality, special steel hardened and tempered with cutting edges seperately induction hardened. Ergonomic shape of head and handles allow user to access difficult working areas and still keep a tight grip on the workpiece.

- Wire stripping: 1.5mm<sup>2</sup> and 2.5mm<sup>2</sup>.
- Pattress screw/bolt cutting: M3.5, M4.
- Wire cutting: medium 3.5mmØ; hard 2.5mmØ, piano 2.0mmØ.
- **Terminal crimping:** 1.5mm<sup>2</sup> and 2.5mm<sup>2</sup>.
- Wire loop forming: 4, 5, 6mm.
- Flush cutting: plastic and copper only.
- Slimline ergonomic design.

Part No.	Size (mm)
26482	185

## Insulated VDE Screwdriver Sets



## 11 Piece VDE Fully Insulated Screwdriver Set

- **5 plain slot, sizes:**  $2.5 \times 75$ ,  $3.0 \times 100$ ,  $4.0 \times 100$ 125, 5.5 x 125 & 6.5 x 150mm.
- 3 cross slot, sizes: No.0, No.1 & No.2.
- 3 PZ Type: No.0, No.1 & No.2.

Part No.	Description
69234	11 Piece VDE
	Screwdriver Set



## 10 Piece VDE Fully Insulated Interchangeable Blade Screwdriver Set

- 4 plain slot, sizes: 3.0 x 100, 4.0 x 100, 5.5 x 100 & 6.5 x 100mm.
- 2 cross slot, sizes: No.1 & No.2.
- 2 PZ Type: No.1 & No.2.
- Fully insulated high torque screwdriver
- Fully insulated precision screwdriver handle.

Part No.	Description
05721	10 Piece VDE Interchangeable Blade Screwdriver Set
	Biddo coromanior cot

## Tools





## **MORE THAN JUST TOOLS** drapertools.com

A COMPREHENSIVE RANGE OF OVER 11,000 GUARANTEED QUALITY PRODUCTS FOR THE TRADE



#### 2kVA PETROL INVERTER GENERATOR

A powerful, super quiet, compact and lightweight inverter generator, capable of producing 100% pure sine wave power

Stock No.80956





#### DIGITAL CLAMP METER (AUTO-RANGING)

Auto and manual ranging clamp mater capable of voltage, current, resistance, diode, continuity, capacitance, frequency, duty cycle and temperature testing

Stock No.41911



Manufactured to fully comply with the 'M' class standard

Stock No.86685



Ceramic shaft for long life, thermal overload protection and float switch.

Stock No.64274





FOLLOW US ON f 💆 💿 🗖 in













## WorkWear



## Safetywear

## Safety Helmets



- Fully adjustable head harness within an impact tested, high density polyethylene shell.
- Helmets in standard construction site colours.

Part No.	Description
51140	Blue Safety Helmet
51139	White Safety Helmet
51138	Yellow Safety Helmet

## Riggers Gloves



• Manufactured with split pig leather palm, thumb and knuckle guard, providing excellent abrasion resistance.

Part No.	Description
82748	Riggers Gloves

## Latex Coated Work Gloves - Large



• Multi purpose 10g polyester seamless gloves natural latex coated palms and fingertips providing extra grip and good protection from tears and punctures.

Part No.	Description
82603	Green Heavy Duty Latex Coated Work
	Gloves - Large

## Safety Goggles



- Compact and lightweight PVC frame and tough polycarbonate lens provide protection from flying debris.
- Vented body keeps air circulating whilst working.

Part No.	Description
51129	Safety Goggles

## Professional Safety Goggles



- Traditional pattern with indirect ventilation, anti-mist impact resistant polycarbonate lens and adjustable elasticated strap.
- For protection against particles i.e cinders, low grade debris etc.

Part No.	Description
51130	Professional Safety
	Goggles

## Rigger Style Safety Boot



- Upper boot made from leather with acrylic fur lining.
- Each boot has an epoxy coated steel toecap, stainless spring steel midsole, padded ankles and a pull on loops.

Part No.	Description
85972	Size 7
85973	Size 8
85974	Size 9
85975	Size 10
85976	Size 11
85977	Size 12

## Chukka Style Safety Boots



- Upper boot made from leather with a mesh fabric lining.
- Each boot has an epoxy coated steel toecap, stainless spring steel midsole.

Part No.	Description
85950	Size 7 (S1-P-SRC)
85951	Size 8 (S1-P-SRC)
85952	Size 9 (S1-P-SRC)
85953	Size 10 (S1-P-SRC)
85954	Size 11 (S1-P-SRC)
85955	Size 12 (S1-P-SRC)

## 100% Non-Metallic Composite Safety Shoe



- 100% nonmetallic shoe featuring an upper made from leather with a mesh fabric lining.
- Each shoe has a composite toecap, non metallic penetration resistant insole and a pull on heel tab.

Part No.	Description
85956	Size 4 (S1-P-SRC)
85957	Size 5 (S1-P-SRC)
85958	Size 6 (S1-P-SRC)
85959	Size 7 (S1-P-SRC)
85960	Size 8 (S1-P-SRC)
85961	Size 9 (S1-P-SRC)
85962	Size 10 (S1-P-SRC)
85963	Size 11 (S1-P-SRC)
85964	Size 12 (S1-P-SRC)

## Dust Masks



- Dust masks for protection against non toxic dusts and powders.
- Suitable only to reduce discomfort caused by exposure to coarse non-toxic particles.

Part No.	Description
82748	50 Disposable
	Nuisance Dust Masks

## Leather Knee Pads



 Expert Quality, made from top grain leather with high quality felt inners.

Part No.	Description
72932	Leather Knee Pads

## Medium First Aid Kit



First aid kit in durable plastic box with carrying handle. Essential for emergency situations around the home or workplace.

- 30 x Saline wipes.
- 9 x Large powder-free nitrile
- 6 x Medium sterile first aid dressing 12cm x 12cm pad size.
- 1 x Box of 60 washproof plasters.
- 3 x Non-woven triangular bandage 90cm x 90cm x 127cm.
- $3 \times No.16$  sterile eye pad first aid dressing with bandage.
- 3 x Sterile individually wrapped finger dressing 3.5cm x 3.5cm.
- 2 x Pack of six safety pins.
- 2 x Emergency thermal blanket 210cm x 130cm.
- 2 x Hydrogel burn dressing 10cm x 10cm.
- 2 x Conforming bandage 7.5cm x 4.5M.
- 2 x Large sterile first aid dressing 18cm x 18cm pad size.
- 1 x Revive aid mouth to mouth resuscitator.
- 1 x Small tuff cut scissors.
- 1 x Micro-porous tape 2.5cm x 5M.
- 1 x First aid at work guidance leaflet BS8599-1 Compliant Workplace First Aid Kit.

Part No.	Description		
81289	Medium First Aid Kit		

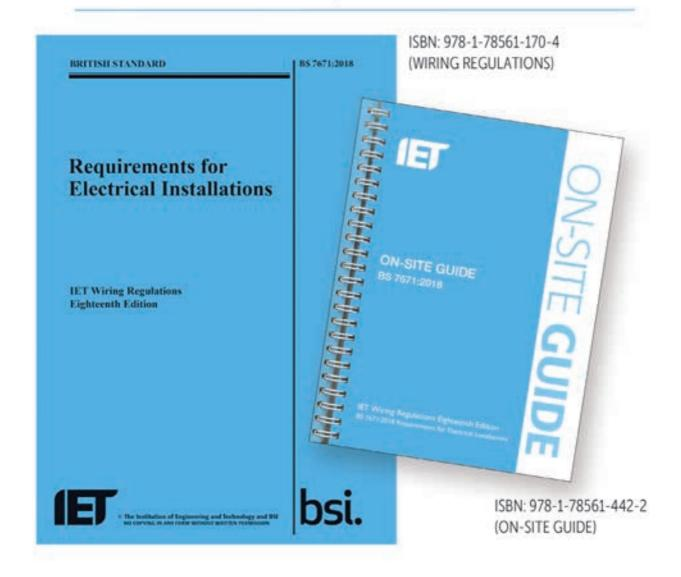
## 18th Edition

## IET WIRING REGULATIONS

# 18th EDITION

## Major Changes to **NEW Regulations Announced**

The new regulations will come into effect from 1st January 2019, making it a requirement for all electrical installations on and after this date to be compliant with BS 7671:2018



## CPR Cable



**Construction Products Regulation** 

# Substandard cable the facts

- Substandard cable causes fires in buildings
- 18% of electrical fires are caused by wiring, cables or plugs
- It is illegal to sell or install cable that is not up to standard or not correctly marked
- Up to 20% of cable currently on sale does not conform to regulations
- At least 4 million metres of substandard cable is unaccounted for in the UK market




## "ALL UNMARKED CABLE TESTED BY THE ACI TO DATE HAS FAILED TEST AGAINST THE RELEVANT STANDARDS"

Substandard, unsafe and counterfeit cable can cost you money and it could cost lives. Prysmian manufactures cable to the latest regulations, including the new Construction Products Regulations. and British Standards for cable. All cables are approved by BASEC

Once cable is installed it can remain hidden for years, but the trouble really starts if substandard cable was used in the first place. Undersized conductor is the common method of reducing the manufacturing cost of cable, i.e. not enough copper to operate at the rated current, which results in overheating of the cable. Overheating quickly

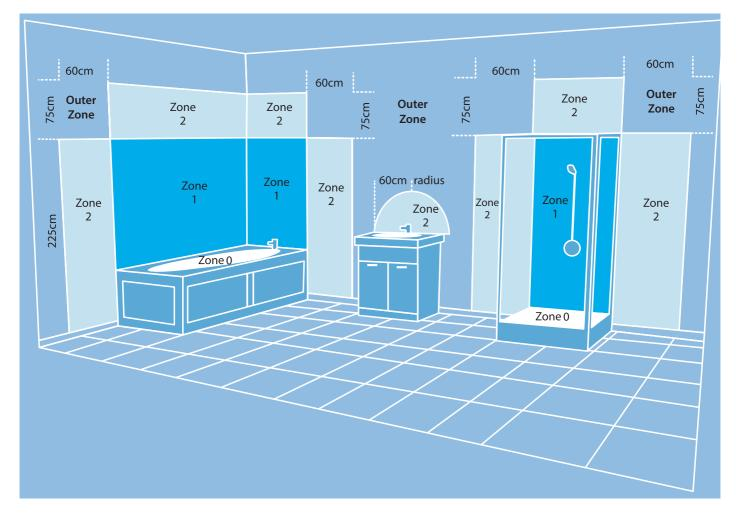




deteriorates the insulation and sheathing materials: they crack and fall off exposing the live conductors at a high temperature. This is a recipe for a fire, a fire that could start out of sight in a void in living accommodation for instance. Purchase cable you trust from a supplier you trust.

All cables in this catalogue "where applicable" conform to the new CPR regulations

## Bathroom Zone Chart



The following information is a guide to help you understand what fittings can be placed where in a bathroom. This is not an installation guide and reference should be made to the IEE Wiring Regulations 18th Edition (BS 7671:2018) or a qualified electrician.

Firstly it is important to understand the rating by which bathroom lights are classified. IP rating stands for "Ingress Protection" and is always followed by two characters. These two numbers refer to the level of protection and it is important that you choose fittings with the correct rating according to where they are to be sited within the bathroom.

The diagram above shows a bathroom split into four clear zones: 0,1, 2 and "Outside Zones".

Zone 0 is inside the bath or shower itself. Any fitting used in this zone must be low voltage, (max 12v) and be rated at least IP67 which is total immersion proof.

Zone 1 is the area above the bath to a height of 2.25m from the floor. In this zone a minimum rating of IP44 is required. If the fitting is 240v a 30ma residual current device (RCD) must also be used to protect the circuit in this zone.

Zone 2 is an area stretching 0.6m outside the perimeter of the bath and to a height of 2.25 from the floor. In this zone IP rating of at least IP44 is required.

In addition it is good practice to consider the area around a wash basin, within a 60cm radius of any tap to be considered as zone 2.

Outside Zones is anywhere outside zones 0, 1 and 2 (subject to specific limits) and where no water jet is likely to be used. No IP rating is required.

In addition to the above, if there is a likelihood of water jets being used for cleaning purpose in zones 1,2 and "Outside Zones" a fitting rated a minimum of IP65 must be used.

Full details can be found in the latest copy of the IEE wiring regulations.

## Product Index

Α			Ceiling Accessories	73	DIN Rail Terminals	157
			BG Luceco Hager	73 83	Europa Components	161
Adhesives			riagei	05	Europa Components	101
Schneid		18	Channel Nuts		Disabled Refuge Systems	
Unicrimp	)	31	Metpro	61	FireSense	229
Wiska		32	•			
Air Conditio	nina		Chisels		Distribution Boards	
CED	iiiig	216	Armeg	248	ABB	128 - 129
OLD		210			Contactum	132
Air Curtains			Combination Units	100	Crabtree	134
Dimplex		203	Rolec	120	Eaton	135
•			Commercial Ventilation		Europa Components Lewden	141 143
All Round Ba	and		Vent-Axia	198	Schneider Electric	147, 149
SWA		21	Xpelair	199	Wylex	153
_			1		y.cx	.00
В			Compounds & Gels		Domestic Ventilation	
Blank Plates			Lucas	14 - 15	Airflow	184 - 187
BG Luce		73	Commenter Power		Deta	190
DO Luce	:00	73	Connector Boxes Schneider Electric	19	Envirovent	191 - 192
Bootlace Fe	rrules		Schneider Liectric	17	Greenbrook Manrose	194 195 - 196
Terminat	tion Technology	25	Connectors		Vent-Axia	193 - 190
	0,		Unicrimp	31	Xpelair	199
					Apelan	1,,,
C			Consumer Units		Door Entry Systems	
			Contactum	131	ESP	224
Cable		5 - 11	Crabtree	133	- 411	
			Europa Components	139	Drill Bits	0:-
Cable Cleats	3		Hager Lewden	142 143	Armeg	248
SWA		21	Luceco	130	Dry Lining Boxes	111
			MK	144	Appleby	110
Cable Clips D-Line		40	Schneider Electric	145 - 146	, aprieby	110
	er Electric	18	Wylex	152	Ducting	
Unicrim		29			Airflow	189
Omemn		27	Contactors			
Cable Gland	s		Schneider Electric	165	Dust Masks	054
SWA		20, 22	Copper Terminals		Draper Tools	251
	tion Technology	27	SWA	22		
Unicrimp	0	28	Termination Technology	25	E	
Wiska		32	Unicrimp	28	_	
Cable Indica	tors				Forth on Bondon	
	tion Technology	26	Crimp Tools		Earthing Products Furse	13
			SWA	23	SWA	20
Cable Joints			Termination Technology	26	Unicrimp	30
Lucas		17			отполит <b>р</b>	
SWA		21	D		Electric Showers	
Wiska		33			Redring	217
Cable Ladde						
Unistrut		52	Dado Trunking Dietzel Univolt	20	Enclosures Schneider Electric	1.40
Unitrunk		60	Marshall Tufflex	38 44		148 162
			Marshall Tufflex	45	Europa Components Europa Components	163
Cable Prote	ctors		MK	47	Laropa Components	103
D-Line		41	Marco	49	EV Charging	
			Schneider Electric	54	Masterplug	117
Cable Reels		75			Rolec	118 - 119
BG Luce	PCO	75	Data Accessories		Scame	117
Cable Rods			FCS	123		
CK Tools	5	247	Data Cabinet Accessories		Extension Leads BG Luceco	75
		=	FCS	127	DO EUCECO	/5
Cable Ties			. 33	12/		
SWA		23	Data Cabinets		F	
	tion Technology	26	FCS	126	-	
Unicrimp	0	29			Fara	
Cable Tray			Data Cables		Fans CED	216
Unistrut		52	FCS	122	CLD	210
Trench		57	Data Cabling Tools		Fibre Optic Cables	
Unitrunk		60	FCS	124	FCS	125
_			. 55	127		
Caravan Hoo	ok-Ups		Data Modules		Fire Alarms	
Rolec		121	Scolmore	108	Advanced	233
Cartridge Fu	ica-l inke				Appleby	110
Lawson	13C-FILLY	164	Decorative Wiring Accessories	70	Eaton Electro-Detectors	238 232
LavvoUII		104	Deta Hamilton	79 84 - 88	ESP	232
CCTV Came	ras		Legrand	64 - 66 89	EU Fire & Security	225 - 226
ESP		223	Schneider Electric	100 - 101	FireSense	232 - 234
			Scolmore	102, 104 - 106	Ziton	234
CCTV Kits		202 202				
ESP FireSens		222 - 223				
Ziton	o∈	235 235				
211011		200				

## Product Index

Fire	Detection		Gridswitch		Lighting Controls	
	Aico	218 - 219	Crabtree	77	Hager	83
	Apollo	230 - 231	MK	96		
	Electro-Detectors ESP	232 220	Scolmore	108 - 109	M	444
	ESF EU Fire & Security	225 - 226	Grommets		IVI	
	FireAngel	227	Schneider Electric	18		
	FireSense	229 - 235	Unicrimp	29	Maxi Trunking	40
	Kidde	236 - 237	·		Marco	49
	Ziton	235			MCBs	
	Data dan Tartan		Н		Crabtree	133 - 134
	<b>Detector Testers</b> FireSense	229			Europa Components	139, 141
	i ileselise	227	Hacksaw Blades		Hager	142
Fire	Rated Clips		Starrett	245	IMÓ	154
	D-Line	40	15		Lewden	143
			Hand Dryers	100	Luceco	130
	Rated Downlights	440	Airflow	188	MK Schneider Electric	144 145 - 146, 148 - 149
	Appleby	110	Heating Controls		Wylex	152 - 153
Fire	Resistant Cable		Timeguard	176	VVyicx	102 100
	Prysmian	8	Warmup	214	Metal Back Boxes	
	Ventcroft	9			Appleby	110
			Heating Timers	404		
	Aid Kits		Greenbrook	181	Metal Framing	F1
	Draper Tools	251	Timeguard	183	Unistrut	51
Fixin	as .	12	Heatshrink		Metalclad Wiring Accessories	i
	Schneider Electric	19	Termination Technology	25	BG Luceco	69
	Unicrimp	30	3,		Crabtree	77
			Heavy Duty Plugs & Sockets		Deta	80
	late Wiring Accessories		BG Luceco	75	MK	94
	BG Luceco	70	Hole Saws		Schneider Electric	97
	Deta	81	Starrett	244	Meterpacks	
Flexi	ble Conduit		Armeg	248	Eaton	137
	ABB	64 - 65	,eg	2.10	Edion	137
	Flexicon	68	_		Mini Trunking	
			\ \ \ \ \ \ \ \ \ \ \ \ \ \ \ \ \ \ \		D-Line	41
	ble Conduit Contractor Packs				Marco	49
	ABB	65	In-Line Duct Fans		Mirror Demisters	
	Flexicon	67	Envirovent	193	Heatmat	213
Flexi	ble Conduit Fittings				Heatmat	213
	ABB	64	Incoming Devices		Modular Enclosures	
	ABB	66	ABB	129	Gewiss	158
	Flexicon	67	Schneider Electric	146 - 147		
	Flexicon	68	Industrial Cable		Motor Control Gear	
-1	. D		Nexans	10	IMO	155 - 156
	r <b>Boxes</b> Marshall Tufflex	46	UK Cables	11	Stag	156
	Marco	50			Mounting Boxes	36
	Schneider Electric	55	Industrial Control		MK	93
			Europa Components	159, 161	Schneider Electric	99
Flow	Wiring System		Schneider Electric	166		
	Scolmore	107	Industrial Plugs & Sockets		Multifunction Testers	
E+	wear		Europa Components	167	Kewtech	242
	<b>wear</b> Draper Tools	251	Gewiss	168		
	Draper 10013	231	Palazzoli	169	0	
			Mennekes	170 - 171	0	
G	<b>Q</b> (		Scame	172 - 173		
			Insulated Terminals		Occupancy Sensors - See Pres	ence Detection
Gel			SWA	22	<b>Outdoor Switches &amp; Sockets</b>	- See Weatherproof
	Wiska	32	Termination Technology	24	Outdoor Switches & Sockets	- See Weatherproof
			Unicrimp	28	Outlet Boxes	
Gel (	Connectors				Dietzel Univolt	39
	Lucas	15				
Gal (	Covers		J		Overload Relays	4.5
	Lucas	16			Schneider Electric	165
	Lucas	10	Junction Boxes	111		
Gird	er Clamps		BG Luceco	74	Р	
	E-Klips	34	Europa Components	163	•	
	·		Gewiss	112	n 1n '	
	er Clips		Wiska	33	Panel Boards	407
	E-Klips	34			Eaton Schneider Electric	137 151
Gla-	d Packs		K		Schneider Electric	151
	<b>d Packs</b> Schneider Electric	18			Patch Leads	
	SWA	20	Knee Pads		FCS	123
		20	Draper Tools	251		-
Glov			•		Pattresses	
	Draper Tools	251			Deta	79
_	.1		L		Power Distribution	
Gog		251			Legrand	43
	Draper Tools	251	LED Monitors		Logiana	73
			ESP	223		

## Product Index

Power Poles		Skirting Trunking		U	4 4 4
Dietzel Univolt	39	Dietzel Univolt	38	U	
Marco	50	Marshall Tufflex	44		
Schneider Electric	55	MK	47	Underfloor Heating	
December 1		Schneider Electric	54	Rointe	210
Powertrack  Marshall Tufflex	46	Classing		Heatmat	212 - 213
Marshall fulliex	40	<b>Sleeving</b> Unicrimp	30	Warmup	215
PPE		Officially	30	USB Sockets	
Draper Tools	251	Space Heating		BG Luceco	70
·		Dimplex	200 - 203	Deta	78
Presence Detection		Electrorad	204 - 205	Knightsbridge	91
Danlers	177 - 178	Elnur	206 - 207	3 3	
Elkay	179	Haverland	208		
Hager	83	Rointe Zehnder	209 - 210 211	V	
PVC Conduit	35 - 36	Zennder	211		
i ve conduit	33 - 30	Steel Adaptable Boxes		VDE Tools	
		Appleby	63	CK Tools	246
R		11 3		Draper Tools	249
		Steel Conduit	61 - 63		
Raised Plate Wiring Accessor	ios	Metpro	61	Ventilation Switches	
BG Luceco	71 - 72	6. 11.1 = 1.		Airflow	189
DG Euceco	71 72	Steel Lighting Trunking Unitrunk	59		
RCBOs		Onitrunk	37	W	
Crabtree	133 - 134	Steel Mounting Boxes	111	VV	
Eaton	135 - 136				
Europa Components	139, 141	Steel Trunking		Wall Plugs	24
Hager IMO	142	Trench	56	Unicrimp	31
IMO Lewden	154 143			Water Heating	
Luceco	130	Surge Traps & Protection	400	Redring	217
MK	144	ABB Europa Components	129 140		217
Schneider Electric	145, 146, 148, 150	Europa Components	140	Weatherproof Boxes	
Wylex	152 - 153	Switch Disconnectors		Gewiss	112
·		Contactum	132		
RCCBs		Eaton	138	Weatherproof Switches & So	
Schneider Electric	145	Europa Components	160	Greenbrook	113 74
IMO	154	Schneider	150	Luceco MK	74 95
RCD Protected Sockets				PowerBreaker	113
Greenbrook	114	Switch Fuses Schneider Electric	150	Schneider Electric	97
PowerBreaker	114	Schneider Electric	150	Scolmore	108
Timeguard	115			Timeguard	116
		Т			
RCDs		-		White Wiring Accessories	/0
MK	144	Tape		BG Luceco Crabtree	69 76
Schneider Electric Wylex	148, 150 153	Schneider Electric	18	Deta	78 78
vvylex	133	SWA	22	Hager	82
Rotary Isolator Switches		Unicrimp	29	Knightsbridge	90
Gewiss	158	·		MK	92 - 93
		Test Instruments		Schneider Electric	98 - 99
RPTS Timers		Kewtech	240 - 243	Scolmore	103
Sangamo	182	Three Phase Boards		WiFi Sockets	
		Europa Components	139, 141	BG Luceco	70
S		Europa Components	137, 141	DO Luceco	70
3		Three Phase Metering		Wire Basket	
		Schneider Electric	148	Marshall Tufflex	45
Safety Helmets	054			Marco	50
Draper Tools	251	Timer Switches		Pemsa	53
Screwless Wiring Accessories		Elkay	179 - 180	Trench	58
				Unitrunk	60
Deta		Toilet Alarms			
Deta	81	Toilet Alarms	221	Wireless Sockets	
Sealants	81	<b>Toilet Alarms</b> ESP	221	Wireless Sockets MK	95
			221	Wireless Sockets MK	95
Sealants Schneider Electric	81	ESP  Towel Rails  Dimplex	202		95
Sealants Schneider Electric Security Alarms	81	ESP  Towel Rails Dimplex Electrorad	202 205		95
Sealants Schneider Electric Security Alarms Eaton	81 18 238	ESP  Towel Rails  Dimplex  Electrorad  Haverland	202 205 208		95
Sealants Schneider Electric Security Alarms	81	ESP  Towel Rails  Dimplex Electrorad Haverland Rointe	202 205 208 209 - 210		95
Sealants Schneider Electric  Security Alarms Eaton Honeywell	81 18 238	ESP  Towel Rails  Dimplex  Electrorad  Haverland	202 205 208		95
Sealants Schneider Electric Security Alarms Eaton	81 18 238	ESP  Towel Rails  Dimplex Electrorad Haverland Rointe	202 205 208 209 - 210		95
Sealants Schneider Electric  Security Alarms Eaton Honeywell  Security Cameras ESP	81 18 238 239	ESP  Towel Rails Dimplex Electrorad Haverland Rointe Zehnder	202 205 208 209 - 210		95
Sealants Schneider Electric  Security Alarms Eaton Honeywell  Security Cameras ESP  Security Lighting	81 18 238 239 221	Towel Rails Dimplex Electrorad Haverland Rointe Zehnder  Trade Tubs	202 205 208 209 - 210 211		95
Sealants Schneider Electric  Security Alarms Eaton Honeywell  Security Cameras ESP	81 18 238 239	Towel Rails Dimplex Electrorad Haverland Rointe Zehnder  Trade Tubs Schneider Electric Unicrimp	202 205 208 209 - 210 211		95
Sealants Schneider Electric  Security Alarms Eaton Honeywell  Security Cameras ESP  Security Lighting ESP	81 18 238 239 221	Towel Rails Dimplex Electrorad Haverland Rointe Zehnder  Trade Tubs Schneider Electric Unicrimp  Trunking	202 205 208 209 - 210 211 19 30		95
Sealants Schneider Electric  Security Alarms Eaton Honeywell  Security Cameras ESP  Security Lighting ESP  Shower Units	81 18 238 239 221	Towel Rails Dimplex Electrorad Haverland Rointe Zehnder  Trade Tubs Schneider Electric Unicrimp  Trunking D-Line	202 205 208 209 - 210 211 19 30 <b>37</b> 41		95
Sealants Schneider Electric  Security Alarms Eaton Honeywell  Security Cameras ESP  Security Lighting ESP	81 18 238 239 221	Towel Rails  Dimplex Electrorad Haverland Rointe Zehnder  Trade Tubs Schneider Electric Unicrimp  Trunking D-Line Marco	202 205 208 209 - 210 211 19 30 <b>37</b> 41 49		95
Sealants Schneider Electric  Security Alarms Eaton Honeywell  Security Cameras ESP  Security Lighting ESP  Shower Units Contactum  Site Lighting	81 18 238 239 221 221	Towel Rails Dimplex Electrorad Haverland Rointe Zehnder  Trade Tubs Schneider Electric Unicrimp  Trunking D-Line Marco Marshall Tufflex	202 205 208 209 - 210 211 19 30 <b>37</b> 41 49 44 - 45		95
Sealants Schneider Electric  Security Alarms Eaton Honeywell  Security Cameras ESP  Security Lighting ESP  Shower Units Contactum	81 18 238 239 221	Towel Rails  Dimplex Electrorad Haverland Rointe Zehnder  Trade Tubs Schneider Electric Unicrimp  Trunking D-Line Marco	202 205 208 209 - 210 211 19 30 <b>37</b> 41 49		95
Sealants Schneider Electric  Security Alarms Eaton Honeywell  Security Cameras ESP  Security Lighting ESP  Shower Units Contactum  Site Lighting Brackenheath	81 18 238 239 221 221	Towel Rails Dimplex Electrorad Haverland Rointe Zehnder  Trade Tubs Schneider Electric Unicrimp  Trunking D-Line Marco Marshall Tufflex MK	202 205 208 209 - 210 211 19 30 <b>37</b> 41 49 44 - 45 47 - 48		95
Sealants Schneider Electric  Security Alarms Eaton Honeywell  Security Cameras ESP  Security Lighting ESP  Shower Units Contactum  Site Lighting Brackenheath  Site Transformers	81 18 238 239 221 221 131 174 - 175	Towel Rails Dimplex Electrorad Haverland Rointe Zehnder  Trade Tubs Schneider Electric Unicrimp  Trunking D-Line Marco Marshall Tufflex MK Legrand	202 205 208 209 - 210 211 19 30 <b>37</b> 41 49 44 - 45 47 - 48		95
Sealants Schneider Electric  Security Alarms Eaton Honeywell  Security Cameras ESP  Security Lighting ESP  Shower Units Contactum  Site Lighting Brackenheath	81 18 238 239 221 221	Towel Rails Dimplex Electrorad Haverland Rointe Zehnder  Trade Tubs Schneider Electric Unicrimp  Trunking D-Line Marco Marshall Tufflex MK Legrand	202 205 208 209 - 210 211 19 30 <b>37</b> 41 49 44 - 45 47 - 48		95



## Supplier Index

Descriptive Wining Accessories   77	A		Deta		F •	
Flexible Conduct Contractor Pede   A- 6   Flasplate Winning Accessories   B   Flexible Conduct (Flaspin   A- 6	ADD			79		
Flexibic Conduit Control are Pack   50		44 45			FCS	
Flexibit Conduit Fittings						123
Protects Pice					Data Cabinet Accessories	127
Presence   14   Accessaries   12						
Figure   Common   C	Protecta Plus Accessories					
All Flow   Demosts Vertilation   194   197   Sance Assessing   200   2	Aire		White Wiring Accessories	78		
Air Curtains   203		218 219				
All		210-217	•	203	Patch Leads	123
Description of the content of the		101 107				
Manual Systems   198					Fire Detection	227
Variation Switches	3				FireSense	
Prover Poles   39				20		235
Page		107			Disabled Refuge Systems	229
Draper Tools						
Pies Alumn   Downship	Fire Detection	230 - 231	* *			
Day Juning Boxes	Appleby			251	Fire Detector Testers	229
Find   Find   Florated   Devenlights   110		110			Flexicon	
Commerce					Flexible Conduit	68
Metal Back BoxRes					Flexible Conduit Contractor Packs	67
Arneg					Flexible Conduit Fittings	67 - 68
Processor   Proc	Steel Adaptable Boxes	63		251	Furse	
Calle	Armeg		PPE	251		13
Backer   B						
B			VDE Tools	249	c	
Box   Luceto	Hole Saws	248			G	
Box   Luceto					·	
Bolivation   Continue	R		5			
Blank Plates	В		= 15h			
Blank Plates	DC Lucas			24		
Cable Reels		72				
Celling Accessories			Girder Clips	34		
Extension Leads					·	112
Flat plate Wiring Accessories						404
Heavy Duty Plugs & Sockets   75						
Autochate   Auto		75				
Metaclade Wirting Accessories						
Raised Plate Wiring Accessories					Weatherproof Switches & Sockets	113
Page   Plate Wining Accessories   71						
White Wiring Accessories					H	
Brackenheath				204 205		
Presence Detection						
Site Lighting		70		203		
C		474 475				
C						
CED	Site transformers	1/3	I imer Switches	179 - 180		
Space Heating   206-207   White Wiring Accessories   82			Elnur			
CED	C		Space Heating	206 - 207		
Domestic Ventilation			Enviroyent		*	02
Air Conditioning Fans 216	CED			191 - 192		04 00
Fans		216			Decorative Wiring Accessories	84 - 88
CK Tools         CCTV Cameras         223 Towel Rails         208 208 208 208 209           Cable Rods VDE Tools         246 Door Entry Systems Pire Alarms         222 - 223 224 Pire Detection         Heatmat         Heatmat           Contactum         Fire Detection         200 Underfloor Heating         212 - 213 Underfloor Heating         213 - 223 Underfloor Heating         222 - 226 Underfloor Heating         213 Underf					Haverland	
Cable Rods VDE Tools         247 246         CCTV Kits Door Entry Systems         222 - 223 24         Heatmat Mirror Demisters         200           Contactum Consumer Units         131 131         LED Monitors         220 223 223 235         Heatmat Mirror Demisters         213 212 - 213           Shower Units Shower Units         132 132         Security Cameras         221 221         Honeywell           Sower Units Shower Units         132 132         Security Lighting         221 221         Honeywell           Crabtree Consumer Units Distribution Boards         133 134         Fire Alarms Fire Petection         225 - 226 225 - 226         IMO           Gridswitch MCBs         133 - 134 233         Furopa Components         139 - 141 257         MCBs McBs         139 - 141 157         MCBs McBs         157 - 158           DUIN Rail Terminals Metalclad Wiring Accessories         133 - 134 257         Europa Components 159 - 154         167 257 - 226         Motor Control Gear McBs         155 - 156 260 s         155 - 156 260 s         157 - 158         Kewtech         Kewtech           D-Line         MCBs Mirity Fine Rated Clips Mini Trunking         40 40 40 40 40 40 40 40 40 40 40 40 40 4				າາາ		
VDE Tools		247			Towel Rails	208
Contactum         Fire Alarms         220         Mirror Demisters         213           Consumer Units         131         Fire Detection         220         Underfloor Heating         212 - 213           Distribution Boards         132         Security Cameras         221         Honeywell         322           Shower Units         131         Security Lighting         221         EU Fire Rescrity Lighting         221           Switch Disconnectors         132         Toilet Alarms         221         Honeywell         Security Alarms         239           Crabtree         EU Fire & Security         EU Fire Rescrity         Fire Alarms         225 - 226         IMO         IMO           Gridswitch         77         Fire Detection         225 - 226         IMO         DIN Rail Terminals         157           Metalclad Wiring Accessories         133 - 134         Europa Components         139 - 141         MCBs         157         MCBs         157         MCBs         157         MCBs         158         MCBs         159 - 156         RCBOs         159 - 156         RCBOs         159 - 161         RCBOs         159 - 161         RCBOs         Multifunction Testers         240         Kewtech         Lect Leads         Vewetch         Vewetch					Heatmat	
Fire Detection   220		240			Mirror Demisters	213
Distribution Boards   132   Security Cameras   221   Security Alarms   239				220	Underfloor Heating	212 - 213
Security Cameras   Security Lighting   Security   Security Lighting   Security Lighting   Security Light					Honeywell	
Switch Disconnectors   132   Security Lighting   221   Switch Disconnectors   132   Toilet Alarms   221   Switch Disconnectors   132   Toilet Alarms   225 - 226   Switch Disconnectors   133   Toilet Alarms   225 - 226   Switch Disconnectors   134   Security   Security   Security   Toilet Alarms   225 - 226   Switch Disconnectors   134   Security						239
Crabtree  Consumer Units Distribution Boards D					Security / Harris	207
Consumer Units		132	Ioilet Alarms	221		
Consumer Units	Crabtree		EU Fire & Security			
Gridswitch MCBs  133 - 134 Metalclad Wiring Accessories 77 MCBo RCBOs White Wiring Accessories 76 DIN Rail Terminals 157 MCBs 139 - 141 Motor Control Gear RCBOs 133 - 134 DIN Rail Terminals 155 - 156 RCBOs DIN Rail Terminals 157 MCBs 139 - 141 Motor Control Gear RCBOs 155 - 156 RCBOs 155 - 156 RCBOs 155 - 156 RCBOs 154  Distribution Boards 161 Distribution Boards 162 - 163 Industrial Control 159, 161 Industrial Plugs & Sockets 163 MCBs 139, 141 Enclosures 163 MCBs 139, 141 Test Instruments 240 - 242 Fire Rated Clips Mini Trunking 41 Surge Traps Virial Terminals Motor Control Gear RCBOs 154  Kewtech Multifunction Testers 242 Test Instruments 240 - 242 Test Instruments 240 - 242 Test Leads 243 Kidde Fire Detection 236 - 237  Knightsbridge USB Sockets 91			Fire Alarms	225 - 226		
MCBs			Fire Detection	225 - 226		
Metalclad Wiring Accessories   77			Furona Components			
Consumer Units   139				139 - 141		
Name						
Distribution Boards					RCDOS	154
Industrial Control   159, 161   Industrial Plugs & Sockets   167   Industrial Plugs & Sockets   167   Industrial Plugs & Sockets   167   Industrial Plugs & Sockets   168   Industrial Plugs & Sockets   168   Industrial Plugs & Sockets   169   Industrial Plugs & Sockets   169   Industrial Plugs & Sockets   168   Industrial Plugs & Sockets   168   Industrial Plugs & Sockets   168   Industrial Plugs & Sockets   169   Industrial Plugs & Industrial Plu			Distribution Boards	141		
Industrial Control   159, 161   Industrial Plugs & Sockets   167   Industrial Plugs & Sockets   167   Industrial Plugs & Sockets   167   Industrial Plugs & Sockets   168   Industrial Plugs & Sockets   168   Industrial Plugs & Sockets   169   Industrial Plugs & Sockets   169   Industrial Plugs & Sockets   168   Industrial Plugs & Sockets   168   Industrial Plugs & Sockets   168   Industrial Plugs & Sockets   169   Industrial Plugs & Industrial Plu					K	
D-Line Cable Protectors Fire Rated Clips Mini Trunking  Danlers Presence Detection  Junction Boxes Junction Boxes MCBs MCBs MCBs MCBs 139, 141 Test Instruments 240 - 242 Test Leads Mini Test Leads 243 Mini Test Leads 160 Kidde Fire Detection 236 - 237 Knightsbridge USB Sockets 91	D					
Cable Protectors 41 MCBs 139, 141 Test Instruments 242 242 Fire Rated Clips 40 Surge Traps 140 Switch Disconnectors 160 Kidde  Danlers Presence Detection 177 - 178  MCBs 139, 141 Test Instruments 240 - 242 Test Leads 243 Test Leads					Kewtech	
Cable Protectors 41 RCBOs 139, 141 lest instruments 240 - 242 Fire Rated Clips 40 Surge Traps 140 Switch Disconnectors 160 Kidde  Danlers Presence Detection 177 - 178 Knightsbridge USB Sockets 91	D-Line				Multifunction Testers	242
Mini Trunking 40 Surge Traps 140 Kidde  Danlers Presence Detection 177 - 178  Wire Rated Clips 40 Surge Traps 140 Surge Traps 160 Kidde  Fire Detection 236 - 237  Knightsbridge USB Sockets 91						
Switch Disconnectors 160 Kidde  Panlers Presence Detection 177 - 178  Kidde Fire Detection 236 - 237  Knightsbridge USB Sockets 91					Test Leads	243
Danlers         Fire Detection         236 - 237           Presence Detection         177 - 178         Knightsbridge           USB Sockets         91	Mini Trunking	41			Kidde	
Presence Detection 177 - 178  Knightsbridge USB Sockets 91	Danlers		SS. Disconfidetors	100		236 - 237
USB Sockets 91		177 - 178				
						01

## Supplier Index

		R		Timeguard	
_		ĸ		Heating Controls Heating Timers	176 183
Lawson	4/4	Redring	047	RCD Protected Sockets	115
Cartridge Fuse-Links	164	Electric Showers Water Heating	217 217	Weatherproof Switches & Sockets	116
Legrand Decorative Wiring Accessories	89	Rointe		<b>Trench</b> Cable Tray	57
Power Distribution	43	Space Heating	209 - 210	Steel Trunking	56
Trunking Systems	42	Towel Rails Underfloor Heating	209 - 210 210	Wire Basket	58
Lewden Consumer Units	143	Rolec			
Distribution Boards	143	Caravan Hook-Ups Combination Units	121 120	U	77
MCBs RCBOs	143 143	EV Charging	118 - 119	UK Cables	
	143			Industrial Cable	11
Lucas Cable Joints	17	S		Unicrimp	
Compounds & Gels	14 - 15	Samana		Adhesives Cable Clips	31 29
Gel Connectors Gel Covers	15 16	Sangamo RTPS Timers	182	Cable Glands	28
Luceco		Scame		Cable Ties	29 31
Consumer Units	130	Industrial Plugs & Sockets	172 - 173	Connectors Copper Terminals	28
MCBs RCBOs	130 130	Schneider Electric 3 Phase Metering	148	Earthing Products	30
RCBOS	130	Cable Clips	18	Fixings Grommets	30 29
M		Connector Boxes Consumer Units	19 145 - 146	Insulated Terminals	28
IVI		Contactors	165	Sleeving Tape	30 29
Manrose		Dado Trunking	54 100 - 101	Trade Tubs	30
Domestic Ventilation	195 - 196	Decorative Wiring Accessories Distribution Boards	147, 149	Wall Plugs	31
Marco	40	Enclosures	148	<b>Unistrut</b> Cable Ladder	52
Dado Trunking Floor Boxes	49 50	Fixings Floor Boxes	19 55	Cable Ladder Cable Tray	52
Maxi Trunking	49	Gland Packs	18	Metal Framing	51
Mini Trunking Power Poles	49 50	Grommets Incoming Devices	18 147	Unitrunk	
Wire Basket	50	Industrial Control	166	Cable Ladder Cable Tray	60 60
Marshall Tufflex		MCBs Metalclad Wiring Accessories	45, 146, 149 97	Steel Lighting Trunking	59
Dado Trunking	44 - 45	Mounting Boxes	99	Wire Basket	60
Floor Boxes Powertrack	46 46	Overload Relays Panel Boards	165 151		
Skirting Trunking	44	Power Poles	55	V	7
Wire Basket	45	RCBOs 145, 1 RCCBs	46, 148, 150 145	Vert Acts	
Masterplug	117	RCDs	148, 150	Vent-Axia Commercial Ventilation	198
EV Charging	117	Sealants Skirting Trunking	18 54	Domestic Ventilation	197
Mennekes Industrial Plugs & Sockets	170 - 171	Switch Fuses	150	Ventcroft	
Metpro		Tape Trade Tubs	18 19	No Burn Cable	9
Channel Nuts	61	Weatherproof Wiring Accessories	97		
Steel Conduit	61	White Wiring Accessories	98 - 99	W	
MK Consumer Units	144	Scolmore Data Modules	108	Warmup	
Dado Trunking	47	Decorative Wiring Accessories 10		Heating Controls	214
Gridswitch	96	Flow Wiring System	107	Underfloor Heating	215
MCBs Metalclad Wiring Accessories	144 94	Gridswitch Wetherproof Switches & Sockets	108 - 109 108	Wiska	22
Mounting Boxes	93	White Wiring Accessories	103	Adhesives Cable Glands	32 32
RCBOs RCDs	144 144	Stag	15/	Cable Joints	33
Skirting Trunking	47	Motor Control Gear	156	Gel Junction Boxes	32 33
Trunking Wetherproof Switches & Sockets	48 95	Starrett Hacksaw Blades	245	Wylex	
White Wiring Accessories	92 - 93	Hole Saws	244	Consumer Units	152
Wireless Sockets	95	<b>SWA</b> All Round Band	21	Distribution Boards MCBs	153 152 - 153
		Cable Cleats	21 21	RCBOs	152 - 153
N		Cable Glands	20, 22	RCDs	153
Nexans	<u> </u>	Cable Joints Cable Ties	21 23		
Industrial Cable	10	Copper Terminals	22	X	7
		Crimp Tools Earthing Products	23 20	VI-:-	
P		Insulated Terminals	22	<b>Xpelair</b> Commercial Ventilation	199
		Tape	22	Domestic Ventilation	199
Palazzoli	1/0	Т •			
Industrial Plugs & Sockets	169			Z	7
Pemsa Wire Basket	53	Termination Technology		7-h-d	
PowerBreaker		Bootlace Ferrules Cable Glands	25 27	<b>Zehnder</b> Space Heating	211
RCD Protected Sockets	114	Cable Indicators	26	Towel Rails	211
Weatherproof Switches & Sockets	113	Cable Ties Copper Terminals	26 25	Ziton	
<b>Prysmian</b> Fire Resistant Cable	8	Crimp Tools	26	CCTV Kits Fire Alarms	235 234
THE NESISTALL CADIE	0	Heatshrink Insulated Terminals	25 24	Fire Detection	235



## **Our Branches**

## Cannock

Waterside Business Park Wolverhampton Road Cannock WS11 1SN

01543 735399

cannock@cedltd.co.uk

## Birmingham

Unit 1, Aston Expressway Industrial Est. Pritchett Street Birmingham B6 4EX

birmingham@cedltd.co.uk

## Wolverhampton

Unit C, Key Industrial Park Fernside Road Wolverhampton WV13 3YA

wolverhampton@cedltd.co.uk

www.cedltd.co.uk