Welcome to **Color Your World Virtual Workshop!** September 15, 2020 We appreciate you joining the virtual class. We will begin our class on time at 6:00pm. Just Some Reminders: All attendees are automatically muted and will not be able to unmute or share video once joined in the class. se place all comments or questions in the Q&A box. We will have personnel reviewing and answering stions as they are received. We will present the questions to the instructor at points within the entation and at the end.

- Class handout material(s) are in the reminder emails that were sent leading up to this class. The attachment links to the handout documents are toward the bottom of the email.
- If you are having technical difficulties, feel free to email us at: <u>conserve@chandleraz.gov</u> or call 480-782-3589
- This workshop and the conversations in the Q&A chat box will both be recorded.


Color Your World!

Cathy Rymer Certified Arborist



Class Materials Class summary Resources list Plant list Top 10 tips Landscape Themes Brochures ...

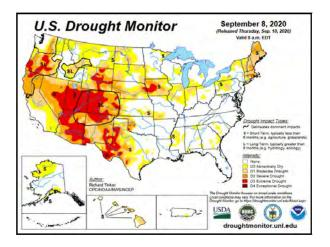














Xeros – It's a Dry World



- Xeric environments = deserts
- Xerophytes = desert plants
- Xerox = a dry copy
- Xeriscapes = dry landscapes













Color Your World!

Think of landscape as an extension of your living space.

It should be appropriate to the architecture of your home, your lifestyle, your region and climate, and your budget.

Color, Form and Texture Create Impact!

- Use Contrasting and complementing colors.
- Mass plantings of colors hold interest.
- Use a variety of textures for visual impact.
- The forms of plants frame views.

Color, Form and Texture Create Impact!

- Group plants in your yard like you would arrange furniture in your home.
- Create layers and microclimates.
- Accessorize



Hot - Warm Colors

- Red is intense & aggressive. Highly visible. Raises metabolism & blood pressure.
- Orange is enthusiastic. Creates sensation of heat. Invigorating.
- Yellow creates warming effect. Attracts attention.



Cool - Calm Colors

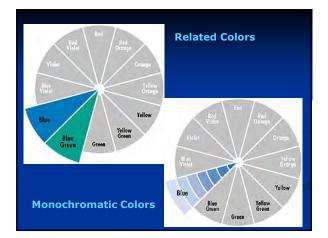
- Blue creates calming effect. Denotes tranquility, stability and calmness.
- Purple conveys mystery and magic even romance and nobility.
- Greens are restful peaceful colors that create a cooling effect.













Pick Your Color

Pick Your Plant

Why Desert Adapted?



Why Desert Adapted?

- Desert-adapted plants need less water
- Low water use plants are better adapted = less pest /disease problem = less pesticide
- Native plants attract native wildlife
- Energy Savings = ~ 30%
- Minimal Maintenance









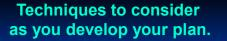
Design Rules

• #1 Keep it simple

<u>s</u>

- #2 Decide on a main theme or goal
- #3 Use 1 or 2 focal points
- #4 Have a short plant material list

Pinteres



- Work *with* Mother Nature instead of against her
- Recreate a "natural look"
- Informal landscapes are usually easier and less costly to maintain
- Work with odd numbers of plants (3, 5, 7, etc.)
- Frame views

Try tucking, massing and layering your plants

- Leave open space so eyes can "rest"
- Some plants are powerful one may be all that's needed (bold cacti, for example)
- Consider `cascades', `spills' and `drifting' as you plan.









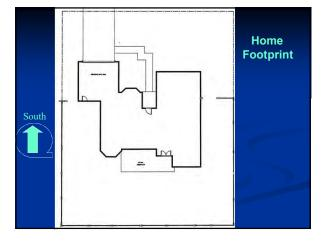
Landscape Design Process

Getting Started:

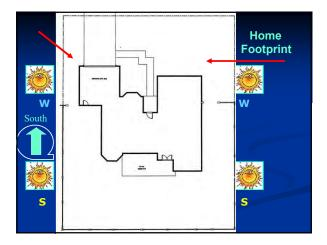
- 1. Site Analysis (Property Assessment)
- 2. Needs and wants list
- 3. Bubble diagram
- 4. Design outdoor rooms on paper
- 5. Select the plants you want to use
- 6. Install the irrigation system
- 7. Install the plants

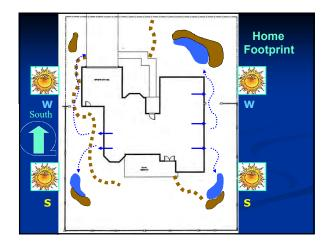
Site Analysis (Property Assessment)

- Your House and Property
- Your Lifestyle
- Your Surroundings
- Sun and Weather




- Sun Angles
- Wind direction
- People Movement
- Slope/Water Movement
- Views
- Plant Placement













Landscape Design Process

Getting Started:

- 1. Site Analysis
- 2. Needs and wants list
- 3. Bubble diagram
- 4. Design outdoor rooms on paper
- 5. Select the plants you want to use
- 6. Install the irrigation system
- 7. Install the plants

Pick Your Color

Pick Your Plant



Right Plant - Right Place

- Mature size
- Deciduous vs. evergreen
- Light requirements
- Hardiness
- Possible problems
- ♦ Go Native!

Right Plant, Wrong Location





Plants as Design Elements

- As Space Definers (horizontal and vertical plane)
- For Shade and Shelter
- For Interest and Seasonal Change
- Container Plants





























Selecting Appropriate Plants


https://www.chandleraz.gov/water





https://www.queencreek.org/waterguide































































Cathy Rymer Certified Arborist former Water Conservation Coordinat City of Chandler

Selecting Appropriate Plants

https://www.chandleraz.gov/water

CHANDLER a r i z o n a



https://www.queencreek.org/waterguide

Class Materials

20	with Desert Adapted Plants for Color, Form and Function														
		Maight a Wickle	Flower	Jan	Teb	Már	Ağı,	May	Jan	1et	Aug	547.	Det	Nov	De
Trees					1				1.0						
Sweet Acada	Acacia famesiana pr.1 immi	20 x 20	Gold												
Wittow Acacta	Acacia salcina	30 x 15	Cream					٠							
Shoeshing Acacia	Acapa stenophyla	30 x 20	Cream												
Palo Banco	Acuco enligitariana	20 x 10	Cream												
Mexican Blue Paim	Brahea armata	15 x 8	14												
Cascalde	Carsatiene cacelleco	15 x 15	Yellow		2	-	2								
Rike Palo Verde	Certriduet floridum	30 x 35	Yellow												
Thornleas hybrid Pain Varde	Coroidum hybrid	30 x 30	Yellow												
Little Leaf Palo Verde	Cercidum microphylum	15 x 15	Yelkoa												
Paio Brea	Cercidium praecox	25 8 25	Yellow												
Silk Floss	Chorista speciosa	30 x 25	FinkFaschia												
Desert Willow	Chilopsis Inninis	25 x 20	FYR/Foritik	1.2	1.2									2	12
50000	Dalbergia nasioo	40 x 30	Cream												
irorwood	Official National	25 x 25	Lavander												
Christia Pislacter	Platacia chiravasa	40 x 35	194-1	12									100	2	1.2
Tenan Etrany	Filterenkohum fersiosale	20 x 15	Cream												
Chikan Mesquite	Protopia chientus	30 x 32	Wellow												
Honey Mesquite	Prosopis glandulosa	30 x 30	Yellow				٠	٠							
Velvet Mreigutte	Prosopia velutina	25 x 25	Yellow												
Evergreen Elm	Ultrus panafola	35 x 35	104												
Chaste Tree	Vitra agros coshis	20 x 20	Purse					٠	٠			•	•		
Shrubs															



Abutilon palmeri Superstition Mallow








































Ruellia peninsularis Desert Ruellia


















Eremophila glabra



Lantana montevidensis Trailing Lantana





































Succulents & Accents



























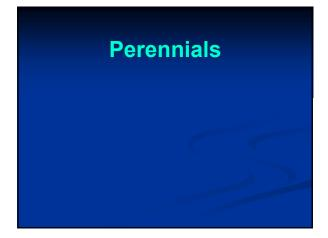
























>









Penstemon triflorus Hill Country Penstemon
































Phacelia campanularia Desert Bluebells















Questions???





