

3eTI Technologies International 3e-525/523 Series Wireless Network Access Points

Security Target Version 1.0 Revision I October 8th, 2015

© 2015 3eTI, Inc.

Page 1

© 2015 3e Technologies International, Inc. All rights reserved.

3e Technologies International Wireless Network Access Point Security Target, Revision I.

Document ID Number: 22000225-701 Revision I

Contact:

3e Technologies International, Inc. 9715 Key West Avenue 5th Floor Rockville, MD 20850 USA

Telephone:+1 (301) 670-6779Fax:+1 (301) 670-6989

Website:http://www.3eti.com/Email:mailto:info@3eti.com

Table of Contents

1 Sec 1.1	urity Target Introduction Security Target References	
1.1.1	Document References	5
1.2	TOE References	6
1.3	TOE Overview	6
1.3.1	ТОЕ Туре	7
1.3.2	TOE Usage	7
1.3.3	Hardware, Firmware, and Software Required by the	9 TOE
1.4	TOE Description	
1.4.1	Acronyms	7
1.4.2	Terminology	9
1.4.3	TOE Description	
1.4.4	Wireless Access Point (AP) TOE Component	
1.4.5	Product Guidance	
1.4.6	Physical Scope of the TOE	
1.4.7		
2 Con 2.1	formance Claims Common Criteria Conformance	
2.2	Protection Profile Claim	
2.3	Conformance Rationale	
3 Sec 3.1	urity Problem Definition Threats to Security	
3.2	Organization Security Policies	
3.3	Secure Usage Assumptions	
4 Sec 4.1	urity Objectives Security Objectives for the TOE	
4.2	Security Objectives for the Operational Environment	
5 Exte 5.1	nded Components Definition Extended Security Function Requirements Definitions	
5.2	Extended Security Assurance Requirement Definitions	s20
6 Sec 6.1	urity Requirements TOE Security Functional Requirements	
6.1.1	Security Audit (FAU) Requirements	
6.1.2	Cryptographic Support (FCS) Requirements	
6.1.3	User Data Protection (FDP) Requirements	
© 2015 3eTI	Inc. UNCLASSIFIED Re	vision I (October 2015)

6.1.4	Identification and Authentication (FIA) Requirements	31
6.1.5	Security Management (FMT) Requirements	34
6.1.6	Protection of TSF (FPT) Requirements	35
6.1.7	Resource Utilization (FRU)	35
6.1.8	TOE Access (FTA) Requirements	35
6.1.9	Trusted Path/Channels (FTP) Requirements	36
6.2 T	OE Security Assurance Requirements	37
6.2.1	Development (ADV)	37
6.2.2	Guidance documents (AGD)	38
6.2.3	Life-cycle Support (ALC)	39
6.2.4	Tests (ATE)	39
6.2.5	Vulnerability Assessment (AVA)	40
	Summary Specification	
7.1.1	Audit Generation	41
7.1.2	Audit Identity Association	41
7.1.3	Audit Review	41
7.1.4	Audit Selection	41
7.1.5	Local and External Audit Trail Storage	42
7.2 C	Cryptographic Support Functions	42
7.2.1	Cryptographic Symmetric Key Generation	44
7.2.2	Cryptographic Asymmetric Key Generation	46
7.2.3	Cryptographic Key Distribution	49
7.2.4	Cryptographic Key Destruction	50
7.2.5	Cryptographic Operation (Data Encryption/Decryption)	53
7.2.6	Cryptographic Operation (Cryptographic Signature)	54
7.2.7	Cryptographic Operation (Cryptographic Hashing)	54
7.2.8	Cryptographic Operation (Keyed-Hash Message Authentication)	54
7.2.9	Internet Protocol Security (IPsec) Communications	54
7.2.10	Random Number Generation	56
7.3 L	Jser Data Protection Functions	56
7.3.1	Full Residual Information Protection	56
7.4 lo	dentification and Authentication Functions	57
7.4.1	Authentication failure handling	57

Revision I (October 2015)

7.4.2	Password Management	57
7.4.3	User Identification and Authentication	57
7.5	Security Management Functions	61
7.6	Protection of the TSF Functions	63
7.6.1	Time Stamps	63
7.6.2	TSF Testing	63
7.6.3	Fail Secure	64
7.6.4	Trusted Update	65
7.7	Resource Utilization	65
7.8	TOE Access (FTA)	65
7.8.1	TSF-Initiated Termination	65
7.8.2	TOE Access Banners	65
7.8.3	TOE Session Establishment (FTA_TSE)	66
7.9	Trusted Path/Channels Functions	66
7.9.1	Inter-TSF Trusted Channel	66
7.9.2	Trust Path	66

List of Tables and Figures

Table 1-1: US Government and Standards Document References	5
Table 1-2 3eTI Access Point Products Comparison	6
Table 1-3: Acronyms	7
Table 1-4: Terms	9
Figure 1-1: TOE Operational Environment	. 11
Table 1-5: Product Guidance	. 11
Table 2-1: Technical Decisions ST Used	. 15
Table 3-1: Threats to Security	. 16
Table 3-2: Organizational Security Policies	. 16
Table 3-3: Secure Usage Assumptions	. 17
Table 4-1: Security Objectives	. 18
Table 4-2: Security Objectives for the Operational Environment	. 19
Table 6-1: 3e-525N & 3e-523N Security Functional Requirements	. 21
Table 6-2: Auditable Events	. 23
Table 6-3: TOE Security Assurance Requirements	. 37
Figure 7-1: TOE Cryptographic Cores	. 43

Page iii

Revision I (October 2015)

Table 7-1: TOE FIPS-140 Tested Algorithms	44
Figure 7-2: 802.11i Four Way Handshake	. 46
Table 7-2: NIST SP500-56A Conformance	. 47
Table 7-3: NIST SP800-56B Implementation	. 48
Table 7-4: TOE CSPs Use and Management	. 50
Table 7-6: Security Roles	. 62

1 Security Target Introduction

This section presents security target (ST) identification information and an overview of the ST. The structure and content of this ST comply with the requirements specified in the Common Criteria (CC), Part 1, Annex A.

1.1 Security Target References

ST Title: 3eTI 3e-525/523 Series Wireless Network Access System Security Target

ST Version: Version 1.0, Rev I

Vendor: 3e Technology International, Inc.

ST Publication Date: October 08, 2015

Keywords: Access system, radio, wireless, network, wireless local area network, wireless LAN, WLAN, 802.1X, 802.11

1.1.1 Document References

The following documents were used to develop the Security Target.

Reference	Document			
[CC_PART1]	Common Criteria for Information Technology Security Evaluation-Part 1:			
	Introduction and general model, September 2012, version 3.1 R4, CCMB-2012-09-			
	001			
[CC_PART2]				
	functional components, September 2012, version 3.1 R4, CCMB-2012-09-002			
[CC_PART3]	Common Criteria for Information Technology Security Evaluation-Part 2: Security			
	assurance components, September 2012, version 3.1 R4, CCMB-2012-09-003			
[CEM]	Common Methodology for Information Technology Security Evaluation, Evaluation			
	methodology, September 2012, version 3.1 R4, CCMB-2012-09-004			
[WLANPP]	US Government, Protection Profile for Wireless Local Area Network (WLAN)			
	Access Systems, Dec 01, 2011, Version 1.0			
[FIPS PUB 140-2]	National Institute of Standards and Technology, FIPS PUB 140-2 Security			
	Requirements for Cryptographic Modules, December 2002.			
[FIPS PUB 186-3]				
[NIST SP 800-56A]	NIST Special Publication 800-56A, "Recommendation for Pair-Wise Key			
	Establishment Schemes Using Discrete Logarithm Cryptography"			
[NIST SP 800-57]	NIST Special Publication 800-57, "Recommendation for Key Management"			
[NIST SP 800-120]	NIST Special Publication 800-120, Recommendation for EAP Methods Used in			
	Wireless Network Access Authentication, September 2009.			
[IEEE 802.1X]	IEEE 802.1X-2004, "Standard for Local and metropolitan area networks, Port-			
	Based Network Access Control, 2004			
[IEEE 802.11]	IEEE 802.11-2007; Standard for Information Technology: Telecommunications and			
	information exchange between systems: Local and metropolitan area networks:			
	Specific requirements: Part 11: Wireless LAN Medium Access Control (MAC) and			
DE0 0005	Physical Layer (PHY) Specifications, 802.11, March 2007			
RFC 2865	Remote Authentication Dial In User Service (RADIUS), June 2000			
RFC 3394	Advanced Encryption Standard (AES) Key Wrap Algorithm			
RFC 5216	The EAP-TLS Authentication Protocol, March 2008			
RFC 4301	Security Architecture for the Internet Protocol			

Table 1-1: US Government and Standards Document References

Reference	Document
RFC 4303	IP Encapsulating Security Payload (ESP)
RFC 4106	The Use of Galois/Counter Mode (GCM) in IPsec Encapsulating Security Payload (ESP)

1.2 TOE References

TOE Identification: 3eTI AirGuard[™] Wireless Network Access System.

The TOE consists of the following products:

- 3e-525N Access Point; Hardware version 1.0, firmware version 5.1, build number 221
- 3e-525N MP Access Point; Hardware version 1.0, firmware version 5.1, build number 221
- 3e-525NV Access Point; Hardware version 1.0, firmware version 5.1, build number 221
- 3e-523N Access Point; Hardware version 1.0, firmware version 5.1, build number 221
- 3e-523NR Access Point; Hardware version 1.0, firmware version 5.1, build number 221

1.3 TOE Overview

The Target of Evaluation (TOE) includes the following 3eTI AirGuard[™] wireless LAN Access Points models: 3e-525N, 3e-525N MP, 3e-525NV, 3e-523N and 3e-523NR. The modules share the identical hardware platform and firmware. Differences between models are limited to enclosure, power options, the number of Wi-Fi radio interfaces and extra video component.

The table below shows the differences among the 3eTI Access Points

Model	Number of Radio	Radio Mode	Mechanical	Comments
3e-525N	2	Access Point	Ruggedized for industrial and outdoor	
3e-525N MP	2	Access Point	Ruggedized for industrial and outdoor	Same as 3e- 525N except mobile power input
3e-525NV	2	Access Point	Ruggedized for industrial and outdoor	Same as 3e- 525N with extra video capture card
3e-523N	1	Access Point	Indoor	
3e-523NR	1	Access Point	Ruggedized for industrial and	Same as 3e- 523N expect
© 2015 3eTl, Inc.	UNCLASSIFIED	Page 6	Revision I (October 2	2015)

Table 1-2 3eTI	Access	Point	Products	Comparison
				•••••••••••

	outdoor	enclosure for outdoor deployment
--	---------	--

1.3.1 TOE Type

The TOE is classified as a Wireless Local Area Network (WLAN) Access Device. The TOE employs Mesh networking, which allows multiple TOEs to network within the operational environment.

This ST claims conformance to the US Government Protection Profile for Wireless Local Area Network (WLAN) Access Systems, December 01, 2011.

1.3.2 TOE Usage

The TOE sits between wired and wireless portions of an enterprise network and provides integrity and confidentiality of wireless traffic and restricts access of wireless endpoints to wired network systems. The TOE provides a secure, yet flexible, WLAN environment as Access Points that mediate authenticated wireless client's data through encryption/decryption and integrity protection between the wireless link and the wired LAN.

1.3.3 Hardware, Firmware, and Software Required by the TOE

The TOE consists of hardware and firmware residing on the Access Point appliances as listed in Section 1.2 above.

The evaluated configuration of the TOE requires the following Operational Environment support which is not included in the TOE's physical boundary.

- RADIUS Server: The TOE requires a RADIUS Server in the Operational Environment for wireless client authentication.
 - Wireless Clients: All wireless client hosts connecting to the wired network from the wireless network.
 - Administrator Workstations: Trusted administrators access the TOE through the HTTPS protocol.
 - Audit Servers: The TOE relies upon the audit server for storage of audit records.
 - NTP Servers: The TOE relies upon an NTP server to provide reliable time.

1.4 TOE Description

1.4.1 Acronyms

The following acronyms and abbreviations are used in this Security Target:

Acronym	Definition	
AES	Advanced Encryption S	ndard
AP	Access Point	
© 2015 3eTI, Inc.	UNCLASSIFIED	Revision I (October 2015)
,		Page 7

Table 1-3: Acronyms

Acronym	Definition	
AS	Authentication Server	
CA	Certificate Authority	
CAVP	Cryptographic Algorithm Validation Program	
CBC	Cipher Block Chaining (AES mode)	
CC	Common Criteria for Information Technology Security Evaluation	
CCM	Counter with Cipher Block Chaining-Message Authentication Code (AES mode)	
CCMP	CCM Protocol (used to meet IEEE 800.11i)	
CCTL	Common Criteria Testing Laboratory	
CEM	Common Evaluation Methodology for Information Technology Security	
CM	Configuration Management	
CMVP	Cryptographic Module Validation Program	
COTS	Commercial Off-The-Shelf	
CSP	Critical Security Parameter	
DFS	Dynamic Frequency Selection	
DN	Distinguished Name	
DSA	Digital Signature Algorithm	
DSS	Digital Signature Standard	
EAL	Evaluation Assurance Level	
EAP	Extensible Authentication Protocol	
EAPOL	EAP over LAN	
EAPOL EAP-TLS		
ECB	Extensible Authentication Protocol-Transport Layer Security Electronic Codebook (AES Mode)	
EE PROM	Electrically Erasable Programmable Read-Only Memory	
ESSID	Extended Session Set ID	
FIPS	Federal Information Processing Standard	
GTK	Group-wise transient key	
GUI	Graphic User Interface	
HLD	High Level Design	
HMAC	Hashed Message Authentication Code	
HTTPS	Secure Hypertext Transfer Protocol	
IEEE	Institute of Electrical and Electronics Engineers	
IETF	Internet Engineering Task Force	
IP	Internet Protocol	
IT	Information Technology	
KCK	Key Confirmation Key	
KEK	Key Encryption Key	
LAN	Local Area Network	
LDAP	Lightweight Directory Access Protocol	
MAC	Media Access Control	
Mbps	Megabits per second	
MSK	Master Session Key	
NIAP	National Information Assurance Partnership	
NIC	Network Interface Card	
NIST	National Institute of Standards and Technology	
OCSP	Online Certificate Status Protocol	
OS	Operating System	
PKI	Public Key Infrastructure	
PMK	Pairwise Master Keys	
PP	Protection Profile	
PSK	Pre-shared key	
PSP	Public Security Parameter	
PTK	Pair-wise Transient Key	
© 2015 3eTI, Inc.	UNCLASSIFIED Revision I (October 2015)	

Page 8

Acronym	Definition	
QoS	Quality of Service	
RADIUS	Remote Authentication Dial-In User Service	
RF Radio Frequency		
RFC	Request for Comments	
RSA	Rivest, Shamir, and Adleman	
RSTP	Rapid Spanning Tree Protocol	
SAR	Security Assurance Requirement	
SDRAM	Synchronous Dynamic Random Access Memory	
SFP	Security Function Policy	
SFR	Security Functional Requirement	
SHA-1	US Secure Hash Algorithm 1	
SNMP	Simple Network Management Protocol	
SOF	Strength of Function	
SP	Security Parameter	
SSID	Session Set ID	
ST	Security Target	
TCP	Transmission Control Protocol	
TK	Temporal Key	
TLS	Transport Layer Security	
TOE	Target of Evaluation	
TSF	TOE Security Function	
TSP	TOE Security Policy	
TTLS	Tunneled Transport Layer Security	
UDP	User Datagram Protocol	
WAN	Wide Area Network	
WAP	Wireless Access Point	
Wi-Fi	Wireless fidelity	
WLAN	Wireless Local Area Network	
WMM	Wi-Fi Multimedia	
WPA2	Wi-Fi Protected Access Version 2	

1.4.2 Terminology

The following terminology is used in the Security Target:

Table 1-4: Terms

Term	Definition
802.1X	The IEEE 802.1X standard provides a framework for many
	authentication types at the link layer.
EAP	Extensible Authentication Protocol (EAP). It is a protocol that
	supports the communication of other authentication protocols. EAP
	uses its own start and end message to carry third-party messages
	between supplicants and an authentication server.
EAP-TLS	EAP-TLS (RFC 5216) stands for Extensible Authentication Protocol-
	Transport Layers Security. Transport Layer Security (TLS) provides
	a mechanism to use certificates for mutual authentication, integrity-
	protected cipher-suite negotiation, and key exchange between two
	endpoints.
Wireless Client	A device consisting of hardware and software used to provide a
	wirelessly interface to communicate with other wireless devices as
	defined by IEEE 802.11 STA behavior.

Page 9

© 2015 3eTI, Inc.

Term	Definition
Cryptographic Module	The set of hardware, software, firmware, or some combination thereof that implements cryptographic logic or processes, including cryptographic algorithms, and is contained within the cryptographic boundary of the module.

1.4.3 TOE Description

The Target of Evaluation (TOE) is a system of wireless LAN Access Point products that includes 3e-525N, 3e-525N MP, 3e-525NV, 3e-523N and 3e-523NR Access Points (APs).

1.4.4 Wireless Access Point (AP) TOE Component

The 3eTI 3e-525N, 3e-525N MP, 3e-525NV, 3e-523N and 3e-523NR Access Points (hereafter referred to as Access Points or APs) provide the connection point between wireless client hosts and the wired network. Once installed as trusted nodes on the wired infrastructure, the APs provide the encryption service on the wireless network between themselves and the wireless clients. The APs can also communicate among themselves through the secured channel via 3eTI mesh forming or 802.11s mesh network. However this AP to AP secured communication service is not evaluated here.

The Access Points are appliances and this component of the TOE consists of hardware and firmware.

Wireless communications between clients and APs are carried out using the IEEE 802.11 protocol standard. The 802.11 standard governs communication transmission for wireless devices. For this evaluation, the APs use 802.11a, 802.11b, 802.11g and 802.11n for wireless communication. The wireless security protocol that is to be used with the APs is WPA2, which is the Wi-Fi Alliance interoperable specification based on IEEE 802.11i security standard.

The APs have one or more RF interfaces and one or more Ethernet interfaces. All these interfaces are controlled by the software executing on the APs. The Access Points included in the TOE vary by the number of RF and Ethernet interfaces and antenna support; however the differences do not affect the security functionality claimed by the TOE.

The APs maintain a security domain containing all hardware and software of the appliance for its own execution. The APs maintain this security domain by controlling the actions that can occur at the interfaces described above and providing the hardware resources that carry out the execution of tasks on the APs. The APs provide for isolation of different wireless clients that have sessions with the WLAN, which includes maintaining the keys necessary to support encrypted sessions with wireless devices.

The APs control the actions and the manner in which external users may interact with its external interfaces. Thus the APs ensure that the TOE's enforcement functions are invoked and succeed before allowing the external user to carry out any other security function with or through the APs. The figure below shows the TOE and its operational environment. The trusted path between TOE and Administration Station is TLS/HTTPS and the trusted path between TOE and RADIUS server is IPsec.

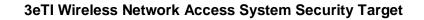
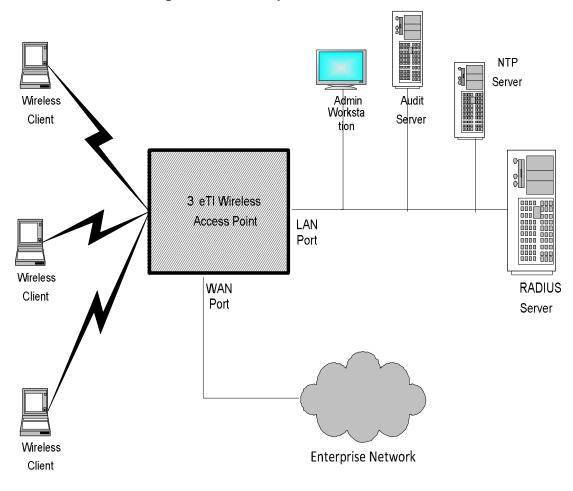


Figure 1-1: TOE Operational Environment





1.4.5 Product Guidance

Table 1-5: Product Guidance

3e Technologies International, Inc., AirGuard™ Wireless Access Point 3e-520 Series User's Guide

1.4.6 Physical Scope of the TOE

The TOE physical boundary defines all hardware and software that is required to support the TOE's logical boundary and the TOE's security functions.

The TOE includes the following Access Points appliance models:

• 3e-525N Access Point; Hardware Version 1.0, firmware Version 5.1, build number 221

Page 11

```
© 2015 3eTI, Inc.
```

- 3e-525N MP Access Point; Hardware Version 1.0, firmware Version 5.1, build number 221
- 3e-525NV Access Point; Hardware Version 1.0, firmware Version 5.1, build number 221
- 3e-523N Access Point; Hardware version 1.0, firmware version 5.1, build number 221
- 3e-523NR Access Point; Hardware version 1.0, firmware version 5.1, build number 221

The TOE physical boundary defines all hardware and firmware that is required to support the TOE's logical boundary and the TOE's security functions. The TOE hardware platform uses FreeScale MPC8378E CPU and the TOE's firmware contains embedded Linux Kernel customized by 3eTI based on kernel version 3.6. In short, the TOE's physical boundary is the physical device/appliance for all models. The APs have the following physical interfaces.

- **AP antenna ports** The AP antenna ports are connected to one 802.11a/b/g/n radio for wireless connectivity to secure WLAN clients.
- LAN local port The LAN local port is used exclusively for management of the access point. It supports Ethernet 10/100/1000 Mbps wired traffic, full duplex for fast configuration and management. The LAN port is locally terminated no data entering here goes out to the WLAN, only management data is accepted.
- WAN uplink port The WAN uplink port is intended to connect the 3eTI access points to the wired LAN. It also supports Ethernet 10/100/1000 Mbps wired traffic in a full duplex configuration. The WAN port bridges all data between the wireless domain and the wired network.

1.4.7 Logical Scope of the TOE

The Logical Scope of the TOE includes Audit, Cryptographic Services, User Data Protection, Identification and Authentication, Management, Protection of the TSF, and TOE Access security functionality.

1.4.7.1 Security Audit

The TOE generates auditable events for actions on the TOE with the capability of selective audit record generation. The records of these events can be viewed within the TOE Management Interface or they can be exported to audit log servers in the Operational Environment. The TOE generates records for its own actions, containing information about the user/process associated with the event, the success or failure of the event, and the time that the event occurred. Additionally, all administrator actions relating to the management of TSF data and configuration data are logged by the TOE's audit generation functionality.

1.4.7.2 Cryptographic Support

The TOE uses a random number generator and secures communication channels with the following cryptographic algorithms: AES, RSA, ECDSA, SHA, and HMAC. The TOE also uses its designed mechanism to zeroize Critical Security Parameters (CSPs) to mitigate the possibility of disclosure or modification.

© 2015 3eTI, Inc.

1.4.7.3 User Data Protection

The TOE protects user data, (i.e., only that data exchanged with wireless client devices), using the IEEE 801.11i standard wireless security protocol. The TOE mediates the flow of information passing to and from the WAN port and ensures that resources used to pass network packets through the TOE do not contain any residual information. The data between the TOE and management station is protected by HTTPS/TLS while data between TOE and RADIUS, NTP Server and Audit Log server is protected by IPsec.

1.4.7.4 Identification and Authentication

The TOE provides Identification and Authentication security functionality to ensure that all users are properly identified and authenticated before accessing TOE functionality. The TOE displays configurable access banner and enforces a local password-based authentication mechanism to perform administrative user authentication. Passwords are obscured when being displayed during any attempted login.

The wireless users are authenticated by the RADIUS server in the Operational Environment. EAP-TLS is used for WPA2 wireless authentication via x.509 certificates. The TOE sets up IPsec tunnel with RADIUS server and supports IKEv2 with x.509 certificates for IPsec endpoints mutual authentication.

1.4.7.5 Security Management

The Web Management Application of the TOE provides the capabilities for configuration and administration. The Web Management Application can be accessed via the dedicated LAN local Ethernet port configured for "out-of-band" management or through the WAN uplink Ethernet port. There is no local access such as a serial console port. Therefore, the local and remote management is considered the same for this evaluation.

An authorized administrator has the ability to modify, edit, and delete security parameters such as audit data, configuration data, and user authentication data. The Web Management Application also offers an authorized security administrator the capability to manage how security functions behave. For example a security administrator can enable/disable certain audit functions configurations and set encryption/decryption algorithms used for network packets.

1.4.7.6 Protection of the TSF

Internal testing of the TOE hardware, software, and software updates against tampering ensures that all security functions are running and available before the TOE accepting any communications. The TSF prevents reading of pre-shared keys, symmetric keys, private keys, and passwords. The TOE uses electronic signature verification before any firmware/software updates are installed.

The TOE runs a set of self-test on power-on to verify the correct operation of the TOE's underlying hardware, TOE software and cryptographic modules. Additional cryptographic tests are performed during normal operation. The security of network data is maintained by ensuring no residual information is included in network packets.

```
© 2015 3eTI, Inc.
```

The TOE has the capability to obtain reliable time from a remote Network Time Protocol (NTP) Server to provide reliable time stamps for audit services. Additionally, the administrator can manually set the time using the Web UI management interfaces.

1.4.7.7 TOE Access

The TOE provides the following TOE Access functionality:

- Configurable MAC address and/or IP address filtering with remote management session establishment
- TSF-initiated session termination when a connection is idle for a configurable time period
- Administrative termination of own session
- Configurable MAC address filtering for wireless client session establishment (either allow or deny the client access)
- TOE Access Banners

1.4.7.8 Trusted Path/Channels

The TOE protects interactive communication with administrators using TLS/HTTPS, both integrity and disclosure protection is ensured.

The TOE protects communication with wireless client via 802.11i-2007. IPsec tunnels are used by the TOE to setup trusted channel between TOE and NTP, RADIUS and Audit Log server.

1.4.7.9 Resource Utilization

The TOE can limit network connections in order to ensure that administrators will be able to connect when they need to perform security management operations on the TOE.

2 Conformance Claims

2.1 Common Criteria Conformance

This ST claims conformance to Common Criteria for Information Technology Security Evaluation, Version 3.1 R4, September 2012. International Standard – ISO/IEC 15408:2000.

The requirements in this Security Target are Part 2 extended, and Part 3 conformant.

2.2 Protection Profile Claim

This Security Target claims exact conformance to *Protection Profile for Wireless Local Area Network (WLAN) Access Systems*, *version 1.0, dated December 1, 2011*.

2.3 Conformance Rationale

The TOE conforms to the Wireless Local Area Network (WLAN) Access System Protection Profile, Version 1.0, dated December 1, 2011. This Protection Profile is called WLANAS PP for convenience through this Security Target.

This security target claims strict conformance to only one Protection Profile [PP] - WLANAS PP.

The security problem definition of this ST is consistent with the statement of the security problem definition in the PP, as the ST claims *exact* conformance to the PP and no other threats, organizational security policies, or assumptions are added.

The security objectives of this ST are consistent with the statement of the security objectives in the PP as the ST claims *exact* conformance to the PP and no other security objectives are added.

The security requirements of this ST are consistent with the statement of the security requirements in the PP as the ST claims *exact* conformance to the PP.

The ST document incorporates the following Technical Decision (TD) concerning WLAN PP as listed in the table below

#	TD Name	TD Details
1	TD0002	Use NDPPv1.1 FIA_PMG_EXT.1 requirement within
		the WLAS AS PP v1.0
2	TD0010	The administrator identity attribute is excluded from the
		list of attributes.
3	TD0020	Update of Requirements for IKE Authentication
4	TD0021	Update to Limits on SA Lifetimes for IKE v1 and IKE v2
5	TD0027	Removal of FPT_RPL.1 in WLAN AS PP
6	TD0036	Removal of Low-level Crypto Failure Audit in WLAN AS
		PP
7	TD0042	Removal of Low-level Crypto Failure Audit from PPs

Page 15

© 2015 3eTI, Inc.

3 Security Problem Definition

This document identifies threats are identified as T.threat with "threat" specifying a unique name. Policies are identified as P.policy with "policy" specifying a unique name. Assumptions are identified as A.assumption with "assumption" specifying a unique name.

3.1 Threats to Security

The following subsections define the security threats for the TOE, characterized by a threat agent, an asset, and an adverse action of that threat agent on that asset. These threats are taken directly from the PP unchanged.

#	Threat Name	Threat Definition	
1	T.ADMIN_ERROR	An administrator may unintentionally install or configure the TOE incorrectly, resulting in ineffective security mechanisms.	
2	T.RESOURCE_EXHAUSTION	A process or user may deny access to TOE services by exhausting critical resources on the TOE.	
3	T.TSF_FAILURE	Security mechanisms of the TOE may fail, leading to a compromise of the TSF.	
4	T.UNAUTHORIZED_ACCESS	A user may gain unauthorized access to the TOE data and TOE executable code. A malicious user, process, or external IT entity may masquerade as an authorized entity in order to gain unauthorized access to data or TOE resources. A malicious user, process, or external IT entity may misrepresent itself as the TOE to obtain identification and authentication data.	
5	T.UNAUTHORIZED_UPDATE	A malicious party attempts to supply the end user with an update to the product that may compromise the security features of the TOE.	
6	T.UNDETECTED_ACTIONS	Malicious remote users or external IT entities may take actions that adversely affect the security of the TOE. These actions may remain undetected and thus their effects cannot be effectively mitigated.	
7	T.USER_DATA_REUSE	User data may be inadvertently sent to a destination not intended by the original sender.	

Та	ble	3-1:	Threats	to	Security
		• • •	Incuto		ocounty

3.2 Organization Security Policies

An organizational security policy is a set of rules, practices, and procedures imposed by an organization to address its security needs. Table 3-2 below lists the Organizational Security Policies enforced by the TOE.

#	Policy Name	Policy Definition
1	P.ACCESS_BANNER	The TOE shall display an initial banner describing restrictions of use, legal agreements, or any other appropriate information to which users consent by accessing the TOE.

© 2015 3eTI, Inc.

#	Policy Name	Policy Definition
2	P.ACCOUNTABILITY	The authorized users of the TOE shall be held accountable for their actions within the TOE.
3	P.ADMIN_ACCESS	Administrators shall be able to administer the TOE both locally and remotely through protected communications channels.
4	P.COMPATIBILITY	The TOE must meet Request for Comments (RFC) requirements for implemented protocols to facilitate inter- operation with other network equipment (e.g., certificate authority, NTP server) using the same protocols.
5	P.EXTERNAL_SERVERS	The TOE must support standardized (RFCs) protocols for communication with a centralized audit server and a RADIUS authentication server.

3.3 Secure Usage Assumptions

Table 3-3 below lists the secure usage assumptions.

	Table 3-3: Secure Usage Assumptions		
ne		Assumption Definition	

#	Assumption Name	Assumption Definition
1	A.NO_GENERAL_PURPOSE	It is assumed that there are no general-purpose computing capabilities (e.g., compilers or user applications) available to the TOE, other than those services necessary for the operation, administration and support of the TOE.
2	A.NO_TOE_BYPASS	Information cannot flow between the wireless client and the internal wired network without passing through the TOE.
3	A.PHYSICAL	Physical security, commensurate with the value of the TOE and the data it contains, is assumed to be provided by the environment.
4	A.TRUSTED_ADMIN	TOE Administrators are trusted to follow and apply all administrator guidance in a trusted manner.

Security Objectives 4

This section defines TOE security objectives and objectives for the Operational Environment.

Security Objectives for the TOE 4.1

Table 4-1 below lists the Security Objectives for the TOE.

	TOE Security Objective	TOE Security Objective Definition
1	O.AUTH_COMM	The TOE will provide a means to ensure users are not communicating with some other entity
		pretending to be the TOE, and that the TOE is communicating with an authorized IT entity and
		not some other entity pretending to be an authorized IT entity.
2	O.CRYPTOGRAPHIC_FUNCTIONS	The TOE shall provide cryptographic functions
		(i.e., encryption/decryption and digital signature operations) to maintain the confidentiality and
		allow for detection of modification of TSF data
		that is transmitted between physically separated portions of the TOE, or stored outside the TOE.
3	O.DISPLAY_BANNER	The TOE will display an advisory warning
		regarding use of the TOE.
4	O.FAIL_SECURE	The TOE shall fail in a secure manner following failure of the power-on self -tests.
5	O.PROTECTED_COMMUNICATIONS	The TOE will provide protected communication
		channels for administrators, other parts of a distributed TOE, and authorized IT entities.
6	O.PROTOCOLS	The TOE will ensure that standardized protocols
		are implemented in the TOE to RFC and/or Industry specifications to ensure interoperability,
		that also support communication with a
		centralized audit server and a RADIUS authentication server.
8	O.RESIDUAL_INFORMATION_CLEARING	The TOE will ensure that any data contained in a
		protected resource is not available when the resource is reallocated.
9	O.RESOURCE_AVAILABILITY	The TOE shall provide mechanisms that mitigate
		user attempts to exhaust TOE resources (e.g., persistent storage).
10	O.ROBUST_TOE_ACCESS	The TOE will provide mechanisms that control an
		administrator's logical access to the TOE and to control administrative access from a wireless
		client.
11	O.SESSION_LOCK	The TOE shall provide mechanisms that mitigate the risk of unattended sessions being hijacked.
12	O.SYSTEM_MONITORING	The TOE will provide the capability to generate
		audit data and send those data to an external IT entity.
© 2015 3eTI, Inc. UNCLASSIFIED Revision I (October 2015)		

Table 4-1: Security Objectives

13	O.TIME_STAMPS	The TOE shall provide reliable time stamps and
		the capability for the administrator to set the time
		used for these timestamps.
14	O.TOE_ADMINISTRATION	The TOE will provide mechanisms to ensure that
		only administrators are able to log in and
		configure the TOE, and provide protections for
		logged-in administrators.
15	O.TSF_SELF_TEST	The TOE will provide the capability to test some
		subset of its security functionality to ensure it is
		operating properly.
16	O.VERIFIABLE_UPDATES	The TOE will provide the capability to help ensure
		that any updates to the TOE can be verified by
		the administrator to be unaltered and (optionally)
		from a trusted source.
17	O.WIRELESS_CLIENT_ACCESS	The TOE will provide the capability to restrict a
		wireless client in connecting to the TOE.

4.2 Security Objectives for the Operational Environment

Table 4-2 below lists the Security Objectives for the Operational Environment.

#	TOE Security Objective	TOE Security Objective Definition
1	OE.NO_GENERAL_PURPOSE	There are no general-purpose computing capabilities (e.g., compilers or user applications) available to the TOE, other than those services necessary for the operation, administration and support of the TOE.
2	OE.NO_TOE_BYPASS	Information cannot flow between external and internal networks located in different enclaves without passing through the TOE.
3	OE.PHYSICAL	Physical security, commensurate with the value of the TOE and the data it contains, is assumed to be provided by the IT environment.
4	OE.TRUSTED_ADMIN	TOE Administrators are trusted to follow and apply all administrator guidance in a trusted manner.

Table 4-2: Security Objectives for the Operational Environment

5 Extended Components Definition

This section provides definition of the extended security functional and assurance requirements; the components that are CC Part 2 extended (if present), and CC Part 3 extended (if present), i.e., NIAP interpreted requirements, and extended requirements.

5.1 Extended Security Function Requirements Definitions

All SFRs listed as extended in this ST are taken directly from the claimed protection profile. There are no additional extended Security Functional Requirements defined in this Security Target.

5.2 Extended Security Assurance Requirement Definitions

There are no extended Security Assurance Requirements defined in this Security Target.

6 Security Requirements

The following conventions have been applied in this document:

- Security Functional Requirements: Part 2 of the CC defines the approved set of operations that may be applied to functional requirements: iteration, assignment, selection, and refinement.
- Extended Security Functional Requirements: Extended requirements were written by the PP author when Part 2 of the CC did not offer suitable requirements to meet the authors' needs. Extended requirements will be indicated with the "_EXT" inserted within the component name (e.g., FAU_STG_EXT.1)
- **Iteration**: allows a component to be used more than once with varying operations. In the ST, iteration is indicated by a reference in parenthesis placed at the end of the component. For example FCS_COP.1 (1) and FCS_COP.1 (2) indicate that the ST includes two iterations of the FCS_COP.1 requirement, (1) and (2).
- **ST Author Assignment**: allows the specification of an identified parameter. Assignments made by the ST author are indicated using bold text and are surrounded by brackets (e.g., [assignment]).
- **ST Author Selection**: allows the specification of one or more elements from a list. Selections made by the ST author are indicated using bold text and are surrounded by brackets (e.g., [selection]).
- **ST Author Refinement**: The refinement operation is used to add detail to a requirement, and thus further restricts a requirement. Refinement of security requirements made by the ST author is denoted by the italicized and bold text. (e.g. *refinement*)
- **PP Author Selections, Assignments, & Refinements:** PP author selections and assignments are shown in normal text. Refinements made by the PP authors will not be identified as refinements in this ST. The "Refinement" identifier is reserved for identifying any refinements made by the ST author.

6.1 TOE Security Functional Requirements

The following table describes the SFRs that are satisfied by 3eTI's WLAN APs.

Functional Class	Functional Components		#
Security Audit (FAU)	FAU_GEN.1	Audit Data Generation	1
	FAU_GEN.2	User Audit Association	2
	FAU_SEL.1	Selective Audit	3
	FAU_STG.1	Protected Audit Trail Storage (Local	4
		Storage)	
	FAU_STG_EXT.1	Extended: External Audit Trail	5
		Storage	
	FAU_STG_EXT.3	Extended: Action in Case of Loss of	6
		Audit Server Connectivity	

Table 6-1: 3e-525N & 3e-523N Security Functional Requirements

© 2015 3eTI, Inc.

Functional Class	Functional Components		#
	FAU_STG_EXT.4	Extended: Prevention of Audit Data	7
		Loss	
	FAU_SAR.1	Audit Review	8
	FAU_SAR.2	Restricted Audit Review	9
Cryptographic Support (FCS)	FCS_CKM.1 (1)	Cryptographic Key Generation (Symmetric Keys for WPA2 Connections)	10
	FCS_CKM.1 (2)	Cryptographic Key Generation (Asymmetric Keys)	11
	FCS_CKM.2 (1)	Cryptographic Key Distribution (PMK)	12
	FCS_CKM.2 (2)	Cryptographic Key Distribution (GTK)	13
	FCS_CKM_EXT.4	Extended: Cryptographic Key Zeroization	14
	FCS_COP.1 (1)	Cryptographic Operation (Data Encryption/Decryption)	15
	FCS_COP.1 (2)	Cryptographic Operation (Cryptographic Signature)	16
	FCS_COP.1 (3)	Cryptographic Operation (Cryptographic Hashing)	17
	FCS_COP.1 (4)	Cryptographic Operation (Keyed- Hash Message Authentication)	18
	FCS_COP.1 (5)	Cryptographic Operation (WPA2 Data Encryption/Decryption)	19
	FCS_IPSEC_EXT.1	Extended: Internet Protocol Security (IPsec) Communications	20
	FCS_RBG_EXT.1	Extended: Cryptographic Operation (Random Bit Generation)	21
	FCS_HTTPS_EXT.1	Extended: HTTP Security (HTTPS)	22
	FCS_TLS_EXT.1	Extended: Transport Layer Security (TLS)	23
User Data Protection (FDP)	FDP_RIP.2	Full Residual Information Protection	24
Identification and	FIA_AFL.1	Authentication Failure Handling	25
Authentication (FIA)	FIA_PMG_EXT.1	Extended: Password Management	26
	FIA_UIA_EXT.1	Extended: User Identification and Authentication	27
	FIA_UAU_EXT.5	Extended: Password-based Authentication Mechanism	28
	FIA_UAU.6	Re-authenticating	29
	FIA_UAU.7	Protected Authentication Feedback	30
	FIA_8021X_EXT.1	Extended: 802.1X Port Access Entity (Authenticator) Authentication	31
	FIA_PSK_EXT.1	Extended: Pre-Shared Key Composition	32

© 2015 3eTI, Inc.

Revision I (October 2015)

Functional Class	Functional Components		#
	FIA_X509_EXT.1	Extended: X509 Certificates	33
Security Management (FMT)	FMT_MOF.1	Management of Security Functions Behavior	34
	FMT_MTD.1 (1)	Management of TSF Data (General TSF Data)	35
	FMT_MTD.1 (2)	Management of TSF Data (Reading of Authentication Data)	36
	FMT_MTD.1 (3)	Management of TSF Data (for reading of all symmetric keys)	37
	FMT_SMF.1	Specification of Management Functions	38
	FMT_SMR.1	Security Management Roles	39
Protection of TSF	FPT_FLS.1	Fail Secure	40
(FPT)	FPT_STM.1	Reliable Time Stamp	41
	FPT_TST_EXT.1	Extended: TSF Testing	42
	FPT_TUD_EXT.1	Extended: Trusted Update	43
Resource Utilization (FRU)	FRU_RSA.1	Maximum Quotas	44
TOE Access (FTA)	FTA_SSL_EXT.1	Extended: TSF-initiated session locking	45
	FTA_SSL.3	TSF-initiated termination	46
	FTA_SSL.4	User-initiated termination	47
	FTA_TAB.1	Default TOE Access Banners	48
	FTA_TSE.1	TOE Session Establishment	49
Trusted	FTP_ITC.1	Inter-TSF trusted channel	50
Path/Channels (FTP)	FTP_TRP.1	Trusted Path	51

6.1.1 Security Audit (FAU) Requirements

6.1.1.1 FAU_GEN.1 Audit Data Generation

FAU_GEN.1.1 The TSF shall be able to generate an audit record of the following auditable events:

- a) Start-up and shutdown of the audit functions;
- b) All auditable events for the not specified level of audit; and
- c) All administrative actions;
- d) Specifically defined auditable events listed in Table 6-2.

Table 6-2: Auditable Events

#	Requirement	Auditable Events	Additional Audit Record Contents
1	FAU_GEN.1	None	
2	FAU_GEN.2	None	

Page 23

```
© 2015 3eTI, Inc.
```

			Additional Audit Record
#	Requirement	Auditable Events	Contents
3	FAU SEL.1	All modifications to the audit	None
	—	configuration that occur while the	
		audit collection functions are	
		operating.	
4	FAU_STG.1	None	•
5	FAU_STG_EXT.1	None	
6	FAU_STG_EXT.3	Loss of connectivity.	None
7	FAU_STG_EXT.4	None	
8	FAU_SAR.1	None	
9	FAU_SAR.2	None	
10	FCS_CKM.1 (1)	Failure of the key generation	No additional information
	_ 、 、	activity for authentication keys.	
11	FCS_CKM.1 (2,3)	Failure of the key generation	No additional information
	_ () /	activity for authentication keys.	
12	FCS CKM.2 (1)	Failure of the key distribution	None
		activity.	
13	FCS_CKM.2 (2)	Failure of the key distribution	Identifier(s) for intended
	_ ()	activity, including failures related	recipients of wrapped key.
		to wrapping the GTK.	
14	FCS_CKM_EXT.4	None	None
15	FCS_COP.1 (1)	None	None
16	FCS_COP.1 (2)	None	None
17	FCS_COP.1 (3)	None	None
18	FCS_COP.1 (4)	None	None
19	FCS_COP.1 (5)	None	None
20	FCS_IPSEC_EXT.1	Protocol failures.	Reason for failure.
		Establishment/Termination of an	Non-TOE endpoint of
		IPsec SA.	connection (IP address) for
		Negotiation "down" from an IKEv2	both successes and failures.
		to IKEv1 exchange.	
21	FCS_RBG_EXT.1	Failure of the randomization	No additional information
		process	-
22	FCS_HTTPS_EXT.1	Protocol failures	Reason for failure.
		Establishment/Termination of a	Non-TOE endpoint of
		HTTPS session.	connection (IP address) for
			both successes and failures.
23	FCS_TLS_EXT.1	Protocol failures.	Reason for failure.
		Establishment/Termination of a	Non-TOE endpoint of
		TLS session.	connection (IP address) for
04		None	both successes and failures.
24	FDP_RIP.2	None	
25	FIA_AFL.1	The reaching of the threshold for	
		the unsuccessful authentication	
		attempts and the actions taken	
		(e.g., disabling of an account) and	
		the subsequent, if appropriate,	
		restoration to the normal state	
		(e.g., re-enabling of a terminal).	
26	FIA_PMG_EXT.1	None	
20			

© 2015 3eTI, Inc.

			Additional Audit Record
#	Requirement	Auditable Events	Contents
27	FIA_UIA_EXT.1	All use of the identification and	Provided user identity, origin of
20		authentication mechanism	the attempt (e.g., IP address) Origin of the attempt (e.g., IP
28	FIA_UAU_EXT.5	All use of the authentication mechanism.	address)
29	FIA_UAU.6	Attempts to re-authenticate.	Origin of the attempt (e.g., IP address).
30	FIA_UAU.7	None	
31	FIA_8021X_EXT.1	Attempts to access to the 802.1X controlled port.	Provided client identity (IP address).
32	FIA_PSK_EXT.1	None	
33	FIA_X509_EXT.1	Attempts to load certificates. Attempts to revoke certificates.	None
34	FMT_MOF.1	None	
35	FMT_MTD.1 (1)	None	
36	FMT_MTD.1 (2)	None	
37	FMT_MTD.1 (3)	None	
38	FMT_SMF.1	None	
39	FMT_SMR.1	None	
40	FPT_FLS.1	Failure of the TSF.	Indication that the TSF has failed with the type of failure that occurred.
41	FPT_STM.1	Changes to the time	The old and new values for the time. Origin of the attempt (e.g., IP address).
42	FPT_TST_EXT.1	Execution of this set of TSF self- tests. Detected integrity violations.	For integrity violations, the TSF code file that caused the integrity violation.
43	FPT_TUD_EXT.1	Initiation of the update. Any failure to verify the integrity of the update.	No additional information
44	FRU_RSA.1	Maximum quota being exceeded.	Resource identifier.
45	FTA_SSL_EXT.1	Locking of an interactive session by the session locking mechanism. Any attempts at unlocking of an interactive session.	None
46	FTA_SSL.3	The termination of a remote session by the session locking mechanism.	None
47	FTA_SSL.4	Terminating a session by quitting or logging off.	None
48	FTA_TAB.1	None	

© 2015 3eTI, Inc.

#	Requirement	Auditable Events	Additional Audit Record Contents
49	FTA_TSE.1	Denial of a session establishment due to the session establishment mechanism.	Reason for denial, origin of establishment attempt.
50	FTP_TRP.1	All Attempts to establish a remote administrative session. Detection of modification of session data.	Identification of the initiating IT entity (e.g., IP address).
51	FTP_ITC.1	All attempts to establish a trusted channel. Detection of modification of channel data.	Identification of the initiator and target of channel.

FAU_GEN.1.2 The TSF shall record within each audit record at least the following information:

- a) Date and time of the event, type of event, subject identity, and the outcome (success or failure) of the event; and
- b) For each audit event type, based on the auditable event definitions of the functional components included in the PP/ST, information specified in column three of the *Table 6-2*.

6.1.1.2 FAU_GEN.2 User Audit Association

FAU_GEN.2.1 For audit events resulting from actions of identified users, the TSF shall be able to associate each auditable event with the identity of the user that caused the event.

6.1.1.3 FAU_SEL.1 Selective Audit

FAU_SEL.1.1 The TSF shall be able to select the set of events to be audited from the set of all auditable events based on the following attributes:

- a) event type;
- b) success of auditable security events;
- c) failure of auditable security events; and
- d) [**None**].

6.1.1.4 FAU_STG.1 Protected Audit Trail Storage (Local Storage)

FAU_STG.1.1 The TSF shall protect [256KB] locally stored audit records in the audit trail from unauthorized deletion.

FAU_STG.1.2 The TSF shall be able to prevent unauthorized modifications to the stored audit records in the audit trail.

Page 26

6.1.1.5 FAU_STG_EXT.1 Extended: External Audit Trail Storage

FAU_STG_EXT.1.1 The TSF shall be able to transmit the generated audit data to an external IT entity using a trusted channel implementing the [**IPsec**] protocol.

6.1.1.6 FAU_STG_EXT.3 Extended: Action in Case of Loss of Audit Server Connectivity

FAU_STG_EXT.3.1 The TSF shall [**log audit server communication error and attempts to reestablish the secure channel**] if the link to the external IT entity collecting the audit data generated by the TOE is not available.

6.1.1.7 FAU_STG_EXT.4 Extended: Prevention of Audit Data Loss

FAU_STG_EXT.4.1 The TSF shall provide the Authorized Administrator the capability to select one or more of the following actions:

a) prevent auditable events, except those taken by the Authorized Administrator, and b) overwrite the oldest stored audit records to be taken if the audit trail is full.

6.1.1.8 FAU_SAR.1 Audit Review

FAU_SAR.1.1 The TSF shall provide Authorized Administrators with the capability to read all audit data from the audit records.

FAU_SAR.1.2 The TSF shall provide the audit records in a manner suitable for the Authorized Administrators to interpret the information.

6.1.1.9 FAU_SAR.2 Restricted Audit Review

FAU_SAR.2.1 The TSF shall prohibit all users read access to the audit records in the audit trail, except Authorized Administrators.

6.1.2 Cryptographic Support (FCS) Requirements

6.1.2.1 FCS_CKM.1 (1) Cryptographic Key Generation (Symmetric Keys for WPA2 Connections)

FCS_CKM.1.1 (1) The TSF shall derive symmetric cryptographic keys in accordance with a specified cryptographic key derivation algorithm PRF-384 with specified cryptographic key size 128 bits using a Random Bit Generator as specified in FCS_RBG_EXT.1 and that meet the following: 802.11-2007.

Page 27

6.1.2.2 FCS_CKM.1(2) Cryptographic Key Generation (Asymmetric Keys)

FCS_CKM.1.1(2) The TSF shall generate asymmetric cryptographic keys used for key establishment in accordance with [

 NIST Special Publication 800-56A, "Recommendation for Pair-Wise Key Establishment Schemes Using Discrete Logarithm Cryptography" for elliptic curve-based key establishment schemes and implementing "NIST curves" P-256, P-384 and [P-521] (as defined in FIPS PUB 186-3, "Digital Signature Standard")

1

and specified cryptographic key sizes equivalent to, or greater than, a symmetric key strength of 112 bits.

6.1.2.3 FCS_CKM.1(3) Cryptographic Key Generation (Asymmetric Keys)

FCS_CKM.1.1(3) The TSF shall generate asymmetric cryptographic keys used for key establishment in accordance with [

• NIST Special Publication 800-56B, "Recommendation for Pair-Wise Key Establishment Schemes Using Integer Factorization Cryptography" for RSA-based key establishment schemes

]

and specified cryptographic key sizes equivalent to, or greater than, a symmetric key strength of 112 bits.

6.1.2.4 FCS_CKM.2 (1) Cryptographic Key Distribution (PMK)

FCS_CKM.2.1 (1) The TSF shall distribute the 802.11 Pairwise Master Key in accordance with a specified cryptographic key distribution method: receive from 802.1X Authorization Server that meets the following: 802.11-2007 and does not expose the cryptographic keys.

6.1.2.5 FCS_CKM.2 (2) Cryptographic Key Distribution (GTK)

FCS_CKM.2.1 (2) The TSF shall distribute Group Temporal Key in accordance with a specified cryptographic key distribution method: AES Key Wrap in an EAPOL-Key frame that meets the following: RFC 3394 for AES Key Wrap, 802.11-2007 for the packet format and timing considerations and does not expose the cryptographic keys.

6.1.2.6 FCS_CKM_EXT.4 Extended: Cryptographic Key Zeroization

FCS_CKM_EXT.4.1 The TSF shall zeroize all plaintext secret and private cryptographic keys and cryptographic security parameters when no longer required.

6.1.2.7 FCS_COP.1 (1) Cryptographic Operation (Data Encryption/Decryption)

FCS_COP.1.1 (1) The TSF shall perform encryption and decryption in accordance with a specified cryptographic algorithm AES operating in [CCM, CBC, ECB and GCM] and cryptographic key sizes 128-bits, 256-bits, and [192 bits] that meets the following:

- FIPS PUB 197, "Advanced Encryption Standard (AES)"
- [NIST SP 800-38A, NIST SP 800-38C, NIST SP 800-38D].

6.1.2.8 FCS_COP.1 (2) Cryptographic Operation (Cryptographic Signature)

FCS_COP.1.1 (1) (2) The TSF shall perform cryptographic signature services in accordance with a

[

• RSA Digital Signature Algorithm (rDSA) with a key size (modulus) of 2048 bits or greater

]

that meets the following:

Case: RSA Digital Signature Algorithm

• FIPS PUB 186-3, "Digital Signature Standard"

FCS_COP.1.1(2) (2) The TSF shall perform cryptographic signature services in accordance with a

[

• Elliptic Curve Digital Signature Algorithm (ECDSA) with a key size of 256 bits or greater

]

that meets the following:

Case: Elliptic Curve Digital Signature Algorithm

- FIPS PUB 186-3, "Digital Signature Standard"
- The TSF shall implement "NIST curves" P-256, P-384 and [P-521] (as defined in FIPS PUB 186-3, "Digital Signature Standard").

6.1.2.9 FCS_COP.1 (3) Cryptographic Operation (Cryptographic Hashing)

FCS_COP.1.1 (3) The TSF shall perform cryptographic hashing services in accordance with a specified cryptographic algorithm [SHA-1, SHA-256, SHA-384] and message digest sizes [160, 256, 384] bits that meet the following: FIPS PUB 180-4, "Secure Hash Standard".

6.1.2.10 FCS_COP.1 (4) Cryptographic Operation (Keyed-Hash Message Authentication)

FCS_COP.1.1 (4) The TSF shall perform keyed-hash message authentication in accordance with a specified cryptographic algorithm HMAC- [SHA-1, SHA-256, SHA-384], key size [160, 256, 384 bits], and message digest size of [160, 256, 384] bits that meet the following: FIPS PUB 198-1, "The Keyed-Hash Message Authentication Code", and FIPS PUB 180-4, "Secure Hash Standard".

Page 29

Application Note: The PP calls out for FIPS PUB 180-3. Since the time of the approved PP FIPS PUB 180-4 has been approved and supersedes 180-3. Therefore, the vendor is claiming the latest standard.

6.1.2.11 FCS_COP.1 (5) Cryptographic Operation (WPA2 Data Encryption/Decryption)

FCS_COP.1.1 (5) The TSF shall perform encryption and decryption in accordance with the specified cryptographic algorithm AES CCMP and cryptographic key size of 128 bits that meet the following: FIPS PUB 197, NIST SP 800-38C and IEEE 802.11-2007.

6.1.2.12 FCS_IPSEC_EXT.1 Extended: Internet Protocol Security (IPsec) Communications

FCS_IPSEC_EXT.1.1 The TSF shall implement the IPsec protocol ESP as defined by RFC 4303 using the cryptographic algorithms AES-CBC-128, AES-CBC-256 (both specified by RFC 3602), [AES-GCM-128, AES-GCM-256 as specified in RFC 4106], and using [IKEv2 as defined in RFCs 5996 (with mandatory support for NAT traversal as specified in section 2.23), 4307, and [RFC 4868 for hash functions]] for connections to the Authentication Server and [NTP Server, Audit Log Server].

FCS_IPSEC_EXT.1.2 The TSF shall ensure that only ESP confidentiality and integrity security service is used.

FCS_IPSEC_EXT.1.3 The TSF shall ensure that IKEv1 Phase 1 exchanges use only main mode.

FCS_IPSEC_EXT.1.4 The TSF shall ensure that [**IKEv2 SA lifetimes can be configured by** an administrator based on number of packets or length of time].

FCS_IPSEC_EXT.1.5 The TSF shall generate the secret value x used in the IKE Diffie-Hellman key exchange ("x" in gx mod p) using the random bit generator specified in FCS_RBG_EXT.1, and having a length of at least **[224, 256, 384, 512]** bits.

FCS_IPSEC_EXT.1.6 The TSF shall generate nonces used in IKE exchanges in a manner such that the probability that a specific nonce value will be repeated during the life a specific IPsec SA is less than 1 in 2^[112, 128, 192, 256].

FCS_IPSEC_EXT.1.7 The TSF shall ensure that all IKE protocols implement DH Groups 14 (2048-bit MODP) and [**19 (256-bit Random ECP)**, **20 (384-bit Random ECP)**, [**21 (512-bit Random ECP)**]].

FCS_IPSEC_EXT.1.8 The TSF shall ensure that all IKE protocols implement peer authentication using [**RSA**, **ECDSA**] that use X.509v3 certificates that conform to RFC 4945 and [**Pre-shared Keys**].

FCS_IPSEC_EXT.1.9 The TSF shall be able to ensure by default that the strength of the symmetric algorithm (in terms of the number of bits in the key) negotiated to protect the [**IKEv2 IKE_SA**] connection is greater than or equal to the strength of the symmetric algorithm (in terms of the number of bits in the key) negotiated to protect the [**IKEv2 CHILD_SA**] connection.

6.1.2.13 FCS_RBG_EXT.1 Extended: Cryptographic Operation (Random Bit Generation)

FCS_RBG_EXT.1.1 The TSF shall perform all random bit generation (RBG) services in accordance with [**NIST Special Publication 800-90 using [CTR_DRBG (AES)]**]seeded by an entropy source that accumulates entropy from at least one independent TSF-hardware-based noise sources.

FCS_RBG_EXT.1.2 The deterministic RBG shall be seeded with a minimum of [**256 bits**] of entropy at least equal to the greatest bit length of the keys and authorization factors that it will generate.

6.1.2.14 FCS_HTTPS_EXT.1 Extended: HTTP Security (HTTPS)

FCS_HTTPS_EXT.1.1 The TSF shall implement the HTTPS protocol that complies with RFC 2818.

FCS_HTTPS_EXT.1.2 The TSF shall implement HTTPS using TLS as specified in FCS_TLS_EXT.1.

6.1.2.15 FCS_TLS_EXT.1 Extended: Transport Layer Security (TLS)

FCS_TLS_EXT.1.1 The TSF shall implement one or more of the following protocols [**TLS 1.0** (**RFC 2346**), **TLS 1.1 (RFC 4346**), **TLS 1.2 (RFC 5246**)] supporting the following ciphersuites:

Mandatory Ciphersuites:

TLS_RSA_WITH_AES_128_CBC_SHA TLS_RSA_WITH_AES_256_CBC_SHA TLS_DHE_RSA_WITH_AES_128_CBC_SHA TLS_DHE_RSA_WITH_AES_256_CBC_SHA

Optional Ciphersuites:

l TLS_RSA_WITH_AES_128_CBC_SHA256 TLS_RSA_WITH_AES_256_CBC_SHA256 TLS_DHE_RSA_WITH_AES_128_CBC_SHA256 TLS_DHE_RSA_WITH_AES_256_CBC_SHA256].

6.1.3 User Data Protection (FDP) Requirements

6.1.3.1 FDP_RIP.2 Full Residual Information Protection

FDP_RIP.2.1 The TSF shall enforce that any previous information content of a resource is made unavailable upon the [allocation of the resource to] all objects.

6.1.4 Identification and Authentication (FIA) Requirements

6.1.4.1 FIA_AFL.1 Authentication Failure Handling

FIA_AFL.1.1 The TSF shall detect when an Authorized Administrator configurable positive integer of successive unsuccessful authentication attempts occur related to administrators attempting to authenticate remotely.

FIA_AFL.1.2 When the defined number of unsuccessful authentication attempts has been met, the TSF shall [prevent the offending remote administrator from successfully authenticating until an Authorized Administrator defined time period has elapsed].

```
© 2015 3eTI, Inc.
```

6.1.4.2 FIA_PMG_EXT.1 Extended: Password Management

The TSF shall provide the following password management capabilities for administrative passwords:

- Passwords shall be able to be composed of any combination of upper and lower case letters, numbers, and the following special characters: ["!", "@", "#", "\$", "%", "%", "&", "&", "(", ")", ["+", "-"]];
- 2. Minimum password length shall settable by the Security Administrator, and support passwords of 15 characters or greater;

Note: This SFR is from NDPPv1.1. per Technical Decision TD0002, "Until a time that the WLAS AS PP v1.0 is updated to align with the NDPP v1.1, the FIA_PMG_EXT.1 requirement and assurance activities from NDPP v1.1 can be used to satisfy the FIA_PMG_EXT.1 requirement within the WLAS AS PP v1.0."

6.1.4.3 FIA_UIA_EXT.1 Extended: User Identification and Authentication

FIA_UIA_EXT.1.1 The TSF shall allow responses to the following actions prior to requiring the non-TOE entity to initiate the identification and authentication process:

- Display the warning banner in accordance with FTA_TAB.1;
- [ICMP Echo]

FIA_UIA_EXT.1.2 The TSF shall require each administrative user to be successfully identified and authenticated before allowing any other TSF-mediated actions on behalf of that administrative user.

6.1.4.4 FIA_UAU_EXT.5 Extended: Password-based Authentication Mechanism

FIA_UAU_EXT.5.1 The TSF shall provide a local password-based authentication mechanism, [**none**] to perform administrative user authentication.

FIA_UAU_EXT.5.2 The TSF shall ensure that administrative users with expired passwords are **[forced to change password at next login**].

6.1.4.5 FIA_UAU.6 Re-authenticating

FIA_UAU.6.1 The TSF shall re-authenticate the administrative user under the conditions: when the user changes their password, [following TSF-initiated locking (FTA_SSL)].

6.1.4.6 FIA_UAU.7 Protected Authentication Feedback

FIA_UAU.7.1 The TSF shall provide only obscured feedback to the administrative user while the authentication is in progress at the local console.

6.1.4.7 FIA_8021X_EXT.1 Extended: 802.1X Port Access Entity (Authenticator) Authentication

FIA_8021X_EXT.1.1 The TSF shall conform to IEEE Standard 802.1X for a Port Access Entity (PAE) in the "Authenticator" role.

FIA_8021X_EXT.1.2 The TSF shall support communications to a RADIUS authentication server conforming to RFCs 2865 and 3579.

FIA_8021X_EXT.1.3 The TSF shall ensure that no access to its 802.1X controlled port is given to the wireless client prior to successful completion of this authentication exchange.

6.1.4.8 FIA_PSK_EXT.1 Extended: Pre-Shared Key Composition

FIA_PSK_EXT.1.1 The TSF shall be able to use pre-shared keys for IPsec and [**no other protocols**].

FIA_PSK_EXT.1.2.(1) The TSF shall be able to accept text-based pre-shared keys for IPsec that:

- are 22 characters and [16 to 32 characters];
- composed of any combination of upper and lower case letters, numbers, and special characters (that include: "!", "@", "#", "\$", "%", "^", "&", "(", and ")").

FIA_PSK_EXT.1.3 The TSF shall condition the text-based pre-shared keys by using [SHA-1, SHA-256, [SHA-384]].

FIA_PSK_EXT.1.4 The TSF shall be able to [accept] bit-based pre-shared keys.

6.1.4.9 FIA_X509_EXT.1 Extended: X509 Certificates

FIA_X509_EXT.1.1 The TSF shall use X.509v3 certificates as defined by RFC 5280 to support authentication for IPsec and [**TLS**] connections.

FIA_X509_EXT.1.2 The TSF shall store and protect certificate(s) from unauthorized deletion and modification.

FIA_X509_EXT.1.3 The TSF shall provide the capability for Authorized Administrators to load X.509v3 certificates into the TOE for use by the security functions specified in this ST.

6.1.5 Security Management (FMT) Requirements

6.1.5.1 FMT_MOF.1 Management of Security Functions Behavior

FMT_MOF.1.1 The TSF shall restrict the ability to enable, disable, determine and modify the behavior of all of the security functions of the TOE identified in this ST to the Authorized Administrator.

6.1.5.2 FMT_MTD.1 (1) Management of TSF Data (General TSF Data)

FMT_MTD.1.1 (1) The TSF shall restrict the ability to manage the TSF data to the Authorized Administrators.

6.1.5.3 FMT_MTD.1 (2) Management of TSF Data (Reading of Authentication Data)

FMT_MTD.1.1 (2) The TSF shall prevent reading of the password-based authentication data.

6.1.5.4 FMT_MTD.1 (3) Management of TSF Data (for reading of all symmetric keys)

FMT_MTD.1.1 (3) The TSF shall prevent reading of all pre-shared keys, symmetric key, and private keys.

6.1.5.5 FMT_SMF.1 Specification of Management Functions

FMT_SMF.1.1 The TSF shall be capable of performing the following security management functions:

- Ability to configure the list of TOE services available before an entity is identified and authenticated, as specified in FIA_UIA.1, respectively.
- Ability to configure the cryptographic functionality.
- Ability to update the TOE, and to verify the updates using the digital signature capability (FCS_COP.1 (2)) and [no other functions].
- Ability to configure the TOE advisory notice and consent warning message regarding unauthorized use of the TOE.
- Ability to configure all security management functions identified in other sections of this ST.

6.1.5.6 FMT_SMR.1 Security Management Roles

FMT_SMR.1.1 The TSF shall maintain the roles:

- Authorized Administrator;
- No other roles

FMT_SMR.1.2 The TSF shall be able to associate users with roles.

FMT_SMR.1.3 The TSF shall ensure that the conditions:

- Authorized Administrator role shall be able to administer the TOE locally;
- Authorized Administrator role shall be able to administer the TOE remotely;
- The ability to remotely administer the TOE remotely from a wireless client shall be disabled by default;

are satisfied.

6.1.6 Protection of TSF (FPT) Requirements

6.1.6.1 FPT_FLS.1 Fail Secure

FPT_FLS.1.1 The TSF shall preserve a secure state when the following types of failures occur: failure of the power-on self-tests.

6.1.6.2 FPT_STM.1 Reliable Time Stamp

FPT_STM.1.1 The TSF shall be able to provide reliable time stamps for its own use.

6.1.6.3 FPT_TST_EXT.1 Extended: TSF Testing

FPT_TST_EXT.1.1 The TSF shall run a suite of self tests during the initial start-up (on power on) to demonstrate the correct operation of the TSF.

6.1.6.4 FPT_TUD_EXT.1 Extended: Trusted Update

FPT_TUD_EXT.1.1 The TSF shall provide authorized administrators the ability to query the current version of the TOE firmware/software.

FPT_TUD_EXT.1.2 The TSF shall provide authorized administrators the ability to initiate updates to TOE firmware/software.

FPT_TUD_EXT.1.3 The TSF shall provide a means to verify firmware/software updates to the TOE using a digital signature mechanism and [**no other functions**] prior to installing those updates.

6.1.7 Resource Utilization (FRU)

6.1.7.1 FRU_RSA.1 Maximum Quotas

FRU_RSA.1.1 (1) The TSF shall enforce maximum quotas of the following resources: [connections to the TOE by wireless clients limited to 64], [no other resources] that [defined group of users] can use [simultaneously].

FRU_RSA.1.1 (2)1 The TSF shall enforce maximum quotas of the following resources: [administrative sessions limited to 1], [no other resources] that [defined group of users] can use [simultaneously].

6.1.8 TOE Access (FTA) Requirements

6.1.8.1 FTA_SSL_EXT.1 Extended: TSF-initiated session locking

FTA_SSL_EXT.1.1 The TSF shall, for local interactive sessions, [terminate the session] after an Authorized Administrator specified time period of inactivity.

```
© 2015 3eTI, Inc.
```

6.1.8.2 FTA_SSL.3 TSF-initiated termination

FTA_SSL.3.1 The TSF shall terminate a remote interactive session after an Authorized Administrator-configurable time interval of session inactivity.

6.1.8.3 FTA_SSL.4 User-initiated termination

FTA_SSL.4.1 The TSF shall allow Administrator-initiated termination of the Administrator's own interactive session.

6.1.8.4 FTA_TAB.1 Default TOE Access Banners

FTA_TAB.1.1 Before establishing an administrative user session the TSF shall be capable of displaying an Authorized Administrator-specified advisory notice and consent warning message regarding unauthorized use of the TOE.

6.1.8.5 FTA_TSE.1 TOE Session Establishment

FTA_TSE.1.1 The TSF shall be able to deny establishment of a wireless client session based on location, time, day, [*none*].

6.1.9 Trusted Path/Channels (FTP) Requirements

6.1.9.1 FTP_ITC.1 Inter-TSF trusted channel

FTP_ITC.1.1 The TSF shall use 802.11-2007, IPsec, and [**no other protocols**] to provide a trusted communication channel between itself and all authorized IT entities that is logically distinct from other communication channels and provides assured identification of its end points and protection of the channel data from disclosure and detection of modification of the channel data.

FTP_ITC.1.2 The TSF shall permit the TSF, or the authorized IT entities to initiate communication via the trusted channel.

FTP_ITC.1.3 The TSF shall initiate communication via the trusted channel for [**IPsec tunnel to RADIUS server, NTP server and Audit Log Server**].

6.1.9.2 FTP_TRP.1 Trusted Path

FTP_TRP.1.1 The TSF shall use [**TLS/HTTPS**] provide a trusted communication path between itself and remote administrators that is logically distinct from other communication paths and provides assured identification of its end points and protection of the communicated data from disclosure and detection of modification of the communicated data.

FTP_TRP.1.2 The TSF shall permit remote administrators to initiate communication via the trusted path.

FTP_TRP.1.3 The TSF shall require the use of the trusted path for initial administrator authentication and all remote administration actions.

6.2 TOE Security Assurance Requirements

The security assurance requirements for the TOE are specified in Part 3 of the Common Criteria (with the exception of some name changes in accordance with the NDPP). Table 6-3 lists the assurance components.

Assurance Class	Assurance Components
Development (ADV)	ADV_FSP.1 Basic Functional Specification
Guidance Documents (AGD)	AGD_OPE.1 Operational User Guidance
	AGD_PRE.1 Preparative Procedures
Life-cycle Support (ALC)	ALC_CMS.1 TOE CM coverage
	ALC_CMC.1 Labeling of the TOE
Tests (ATE)	ATE_IND.1 Independent testing – conformance
Vulnerability Assessment (AVA)	AVA_VAN.1 Vulnerability Survey

Table 6-3	3: TOE Security	/ Assurance R	equirements
		, ,	• • • • • • • • • • • • • • • • • • • •

6.2.1 Development (ADV)

6.2.1.1 Basic Functional Specification (ADV_FSP.1)				
ADV_FSP.1.1d	The developer shall provide a functional	I specification.		
ADV_FSP.1.2d	The developer shall provide a tracing from the SFRs.	om the functional specification to		
ADV_FSP.1.1c	The functional specification shall describ for each SFR-enforcing and SFR-suppo			
ADV_FSP.1.2c	The functional specification shall identify each SFR-enforcing and SFR-supportin			
ADV_FSP.1.3c	The functional specification shall provide categorization of interfaces as SFR-non	•		
ADV_FSP.1.4c	The tracing shall demonstrate that the S functional specification.	SFRs trace to TSFIs in the		
ADV_FSP.1.1e	The evaluator shall confirm that the info requirements for content and presentation			
ADV_FSP.1.2e	The evaluator shall determine that the fu accurate and complete instantiation of the	•		
© 2015 3eTI, Inc.	UNCLASSIFIED Page 37	Revision I (October 2015)		

6.2.2 Guidance documents (AGD)

6.2.2.1 Operational User Guidance (AGD_OPE.1)

AGD_OPE.1.1d	The developer shall provide operational user guidance.
AGD_OPE.1.1c	The operational user guidance shall describe, for each user role, the user-accessible functions and privileges that should be controlled in a secure processing environment, including appropriate warnings.
AGD_OPE.1.2c	The operational user guidance shall describe, for each user role, how to use the available interfaces provided by the TOE in a secure manner.
AGD_OPE.1.3c	The operational user guidance shall describe, for each user role, the available functions and interfaces, in particular all security parameters under the control of the user, indicating secure values as appropriate.
AGD_OPE.1.4c	The operational user guidance shall, for each user role, clearly present each type of security-relevant event relative to the user-accessible functions that need to be performed, including changing the security characteristics of entities under the control of the TSF.
AGD_OPE.1.5c	The operational user guidance shall identify all possible modes of operation of the TOE (including operation following failure or operational error), their consequences and implications for maintaining secure operation.
AGD_OPE.1.6c	The operational user guidance shall, for each user role, describe the security measures to be followed in order to fulfill the security objectives for the operational environment as described in the ST.
AGD_OPE.1.7c	The operational user guidance shall be clear and reasonable.
AGD_OPE.1.1e	The evaluator shall confirm that the information provided meets all requirements for content and presentation of evidence.

6.2.2.2 Preparative Procedures (AGD_PRE.1)

- AGD_PRE.1.1d The developer shall provide the TOE including its preparative procedures.
- AGD_PRE.1.1c The preparative procedures shall describe all the steps necessary for secure acceptance of the delivered TOE in accordance with the developer's delivery procedures.
- AGD_PRE.1.2c The preparative procedures shall describe all the steps necessary for secure installation of the TOE and for the secure preparation of the operational environment in accordance with the security objectives for the operational environment as described in the ST.

AGD_PRE.1.1e	The evaluator shall confirm that the information provided meets all
	requirements for content and presentation of evidence.

AGD_PRE.1.2e The evaluator shall apply the preparative procedures to confirm that the TOE can be prepared securely for operation.

6.2.3 Life-cycle Support (ALC)

6.2.3.1 Labeling of the TOE (ALC_CMC.1)

ALC C	MC.1.1d	The developer	shall provid	e the TOE a	and a reference	for the TOE.

ALC_CMC.1.1c The TOE shall be labeled with its unique reference.

6.2.3.2 TOE CM coverage (ALC_CMS.1)

ALC_CMS.1.1d	The developer shall provide a configuration list for the TOE.
--------------	---

- ALC_CMS.1.1c The configuration list shall include the following: the TOE itself; and the evaluation evidence required by the SARs.
- ALC_CMS.1.2c The configuration list shall uniquely identify the configuration items.
- ALC_CMS.1.1e The evaluator shall confirm that the information provided meets all requirements for content and presentation of evidence.

6.2.4 Tests (ATE)

6.2.4.1 Independent testing - conformance (ATE_IND.1)

ATE_IND.1.1dThe developer shall provide the TOE for testing.ATE_IND.1.1cThe TOE shall be suitable for testingATE_IND.1.1eThe evaluator shall confirm that the information provided meets all
requirements for content and presentation of evidence.ATE_IND.1.2eThe evaluator shall test a subset of the TSF to confirm that the TSF
operates as specified.

ALC_CMC.1.1e The evaluator shall confirm that the information provided meets all requirements for content and presentation of evidence.

6.2.5 Vulnerability Assessment (AVA)

6.2.5.1 Vulnerability Survey (AVA_VAN.1)

AVA_VAN.1.1d	The developer shall provide the TOE for testing.
AVA_VAN.1.1c	The TOE shall be suitable for testing.
AVA_VAN.1.1e	The evaluator shall confirm that the information provided meets all requirements for content and presentation of evidence.
AVA_VAN.1.2e	The evaluator shall perform a search of public domain sources to identify potential vulnerabilities in the TOE.
AVA_VAN.1.3e	The evaluator shall conduct penetration testing, based on the identified potential vulnerabilities, to determine that the TOE is resistant to attacks performed by an attacker possessing Basic attack potential.

NOTE: There were inconsistencies in the assurance naming convention used in the PP. The Table 6-3 has been and section titles have been corrected to be consistent within this ST.

7 TOE Summary Specification

This chapter identifies and describes the security functions implemented by the TOE. The Security Functions are summarized in Table 6-1.

7.1 Audit Functions

7.1.1 Audit Generation

FAU_GEN.1

The TOE collects audit data for the events listed in Table 6-2. The TOE generates records for several separate classes of events: authentication/access to the system, actions taken directly on the system by network clients, and management of security functions by authorized administrators.

All audit records include the date/time of the event, the identity associated with the event (such as the service, computer or user), the success/failure of the event and a definition of the event (by code or explanation).

7.1.2 Audit Identity Association

FAU_GEN.2

All actions performed by the TOE are associated with users or with the unique MAC/IP address of a client. User associated events are those performed through the Management UI, such as an administrator changing the TOE configuration settings. MAC address associated events are those that deal with traffic sent by wireless clients of the TOE, such as successful shared secret authentication.

Since all actions performed by the TOE are associated with a unique identifier, this information is maintained in the audit record, allowing the events stored there to be traced directly to the user or system for which they were performed.

7.1.3 Audit Review

FAU_SAR.1, FAU_SAR.2

The Management GUI provides an interface for Authorized Security Administrators to review audit records.

Audit records can be selected on the basis of start time, end time, MAC address, and record ID.

7.1.4 Audit Selection

FAU_SEL.1

The TSF is able to select auditable events based on the following: user identity, event type, success of auditable security events and failure of auditable security events. The administrator selects auditable events using the Web Management UI.

```
© 2015 3eTI, Inc.
```

7.1.5 Local and External Audit Trail Storage

FAU_STG.1, FAU_STG_EXT.1, FAU_STG_EXT.3, FAU_STG_EXT.4

The TOE stores audit logs locally with up to a fixed size of 256K bytes. The Security Administrator can configure the TOE to send email alert upon the audit logs reaching a configurable percentage of the fixed size.

Local password based authentication and authorization limits the access to the local audit log records thus preventing unauthorized access. Only the Security Administrator can gain access to the local audit log records and those records are delivered confidentially over IPsec encryption.

When the TOE is configured to transmit audit logs to an external SYSLOG server, it simultaneously sends the message to the server and local store. The TOE requires the external audit server and itself to be connected via a IPsec session. The User Guide provides details about the "Auditing Logs" configuration.

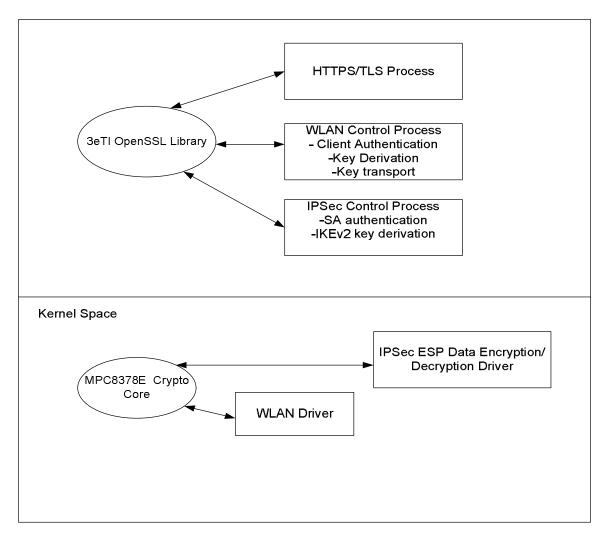
The TOE exports audit data over IPsec using AES128/192/256 bit encryption. Disconnection to external entities such as syslog, NTP and RADIUS server will result in log of communication error and attempt to re-establish secure channel. Data will be transmitted in encrypted format...

When the audit log storage space is full, the TOE provides the Authorized Security Administrator the option of avoiding audit data loss by preventing auditable events from occurring. The Authorized Administrator actions under these circumstances are not logged. The TOE also provides the Authorized Administrator the option of overwriting "old" audit records rather than preventing auditable events.

7.2 Cryptographic Support Functions

There are two cryptographic engines within the device, thus within the TOE as shown in the figure below.





First is the 3eTI's own OpenSSL library. 3eTI's OpenSSL Library serves as the sole user application level cryptographic library. It provides the FCS_COP functions listed below. All user level applications, such as HTTPS/TLS Web UI, Wireless LAN Control Application and IPsec SA Authentication Process use this library.

3eTI's OpenSSL provides the following cryptographic algorithms in FIPS mode:

- AES
- RSA
- HMAC
- SHS
- ECDSA
- DRBG

There is a FreeScale MPC8378E cryptographic core within the TOE as well. It provides cryptographic function for the Linux kernel drivers. Wireless client data encryption/decryption functions are provided by this engine. IPsec ESP data encryption/decryption using AES-CBC with SHS or AES-GCM is provided by this engine as well.

The Kernel Crypto Library provides the following cryptographic algorithms in FIPS mode:

- AES (CCM, CMAC & GCM)
- HMAC
- SHS

Algorithm	Cert No.	SFR Mapping
3eTI OpenSSL		
AES (ECB, CBC, 128, 256 bits	2060	FCS_COP.1(1)
key) ECDSA, sign/verify with P256,	202.445	FCS_CKM.2(2) FCS_COP.1(2)
P384 and P521	303,415	FCS_CKM.1(2)
SHS	1801	FCS_COP.1(3)
HMAC	1253	FCS_COP.1(4)
RSA	1072,1278,1491	FCS_COP.1(2) FCS_CKM.1(1)
DRBG NIST SP800-90 with one independent hardware based noise source of 256 bits of non- deterministic	822	FCS_RBG_EXT.1
MPC8378E Cryptographic Core		
AES (ECB, CBC,CCM)	2078	FCS_COP.1(1) FCS_COP.1(5)
AES_GCM	2105	FCS_COP.1(1)
HMAC	1259	FCS_COP.1(4)
SHS	1807	FCS_COP.1(3)

Table 7-1: TOE FIPS-140 Tested Algorithms

Secondly, the TOE also contains NIST CMVP validate cryptographic module with validation number 1791. Compliance to the CC WLANPP evaluated configuration for cryptography is provided out of the box. There is no means to modify/disable/enable the cryptography used.

7.2.1 Cryptographic Symmetric Key Generation

FCS_CKM.1 (1), FCS_CKM.1 (2)

Symmetric keys are generated using the Random Number Generator during the key agreement operations.

The symmetric key for communications between the TOE and the wireless client is generated during the 802.11i defined 4-way handshake process using random numbers generated by a FIPS-Approved Random Number Generator. 802.11-2007 specified cryptographic key derivation algorithm [PRF-384] is strictly followed by the TOE. The TOE is Wi-Fi Alliance

certificated to prove the correctness of key derivation and interoperability between the TOE and other commercial Wi-Fi products. The following 3rd party wireless clients are used to validate the correctness of PRF-384 implementation of the TOE:

- 1. Atheros AR5BXB-0092DA version: 9.2.0.499 Windows XP
- 2. Broadcom BCM943224HMS version: 5.10.112.3 XP
- 3. Intel 6300/633AN.HMWG/633AN.HMWWB version: 13.5.0.6 Windows 7
- 4. Ralink RT3800PD2 version: 1.4.13.16.17 Windows XP

The tests are derived out of "**WiFi Certified n System Interoperaility Test Plan**" version 2.0.34 table 260, published b Wi-Fi Alliance.

End-to-end wireless encryption between the TOE and the wireless client is implemented using WPA2. The PMK is generated by the RADIUS Server in coordination with the wireless client, encrypted by the IPsec tunnel, and passed to the AP in the RADIUS ACCESS_ACCEPT message. The AP uses the PMK and the 802.11i four-way handshake to generate the Pairwise Transient Key (PTK) and the GTK (Group Temporal Key).

The PTK is generated by concatenating the following attributes: PMK, AP nonce (ANonce), the client (station) nonce (SNonce), AP MAC address, and client MAC address. The product is then put through a cryptographic hash function. The four steps are as follows:

- 1. The AP sends a nonce-value to the client (ANonce). The client now has all the attributes to construct the PTK.
- 2. The client sends its own nonce-value (SNonce) to the AP together with a MIC, including authentication, which is really a Message Authentication and Integrity Code: (MAIC).
- 3. The AP sends the GTK and a sequence number together with another MIC. This sequence number will be used in the next multicast or broadcast frame, so that the receiving STA can perform basic replay detection.

Page 45

4. The client sends an acknowledgement to the AP.

The messages exchanged during the handshake are depicted in Figure 7-2 below.

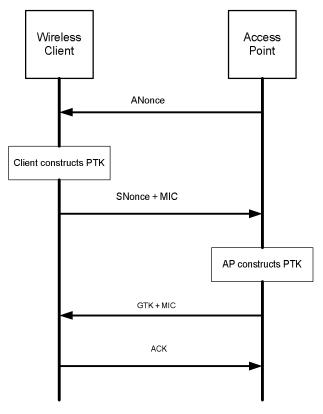


Figure 7-2: 802.11i Four Way Handshake

The PTK is divided into the individual session keys including the Key Encryption Key (KEK), the Key Confirmation Key (KCK) and the temporal key (TK)) for encrypting the wireless traffic with each wireless client that has been authenticated. The KEK is used by the EAPOL-Key frames to provide confidentiality. The KCK is used by IEEE 802.11i to provide data origin authenticity. The TK, also known as the CCMP key, is the 802.11i session key for unicast communications.

The TSF distribute Group Temporal Key (GTK) by using AES Key Wrap in an EAPOL-Key frame that meets RFC 3394 for AES Key Wrap and 802.11-2007 standard for the packet format and timing considerations.

The TOE allows for the detection of modification of user data while carrying out network communications on the wireless network through the use of AES operating in CCM (CCMP). This is done through the integrity protection capabilities of the algorithm. The Cipher Block Chaining Message Authentication Code (CBC-MAC) component of CCMP provides data integrity. The CBC-MAC allows for the detection of a modified packet. If a CBC-MAC indicates a packet has been modified the packet is dropped.

7.2.2 Cryptographic Asymmetric Key Generation

FCS_CKM.1 (2)

The TOE support both RSA and ECDSA for authentication. TOE enforces the RSA key size to be 2048 bits or greater. All keys are generated with the Approved RBG then internally verified with 3eTI OpenSSL public key verification function (PKV)

The TOE generally fulfills all of the NIST SP 800-56A requirements without extensions; the following table specifically identifies the "should", "should not", and "shall not" conditions from the publication along with an indication of whether the TOE conforms to those conditions with deviations rationalized.

NIST SP500-56A Section	"should", "should not", or	Implemented	Rationale for
Reference	"shall not"	accordingly?	deviation
5.4	Should	yes	
5.5	Should(first occurrence)	yes	
5.5	Should (second occurrence)	yes	
5.6.2	Should	yes	
5.6.2.1	Should	yes	
5.6.2.2	Should	yes	
5.6.2.3	Should	yes	
5.6.3.1	Should(first occurrence)	yes	
5.6.3.1	Should (second occurrence)	yes	
5.6.3.2	Should	yes	
5.6.4.2	Should	yes	
5.6.4.3	Should (first occurrence)	yes	
5.6.4.3	Should(second occurrence)	yes	
5.6	Shall not (first occurrence)	yes	
5.6	Shall not (second occurrence)	yes	
		no	Not needed for
5.8			TOE operation,
5.0	Shall not (first occurrence)		therefore not
			implemented.
		no	Not needed for
5.8	Shall not (second occurrence)		TOE operation,
5.8	Shail not (second occurrence)		therefore not
			implemented.
6	Should (first occurrence)	yes	
6	Should (second occurrence)	yes	
		no	Not needed for
7	Shall not (first occurrence)		TOE operation,
/	Shan not (mist occurrence)		therefore not
			implemented.
		no	Not needed for
7	Shall not (second occurrence)		TOE operation,
,			therefore not
			implemented.
		no	Not needed for
9	Shall not		TOE operation,
			therefore not
			implemented.

Page 47

The TOE generally fulfills all of the NIST SP 800-56B requirements without extensions; the following table specifically identifies the "should", "should not", and "shall not" conditions from the publication along with an indication of whether the TOE conforms to those conditions with deviations rationalized.

NIST SP800-56B Section Reference	"should", "should not", or "shall not"	Implemented accordingly?	Rationale for deviation
5.6	Should	Yes	
5.8	Shall Not	No	RSA OAEP is not supported. The TOE supports RSA PKCS1 Padding
5.9	Shall Not (1st instance)	Yes	
5.9	Shall Not (2nd instance)	Yes	
6.1	Should Not	Yes	
6.1	Should (1st instance)	Yes	
6.1	Should (2nd instance)	Yes	
6.1	Should (3rd instance)	Yes	
6.1	Should (4th instance)	Yes	
6.1	Shall Not (1st instance)	Yes	
6.1	Shall Not (2nd instance)	Yes	
6.2.3	Should	Yes	
6.5.1	Should	Yes	
6.5.2	Should	Yes	
6.5.2.1	Should	Yes	
6.6	Shall Not	Yes	
7.1.2	Should	Yes	
7.2.1.3	Should	Yes	
7.2.1.3	Should Not	Yes	
7.2.2.3	Shall Not	No	RSA OAEP is not supported. The TOE supports RSA PKCS1 Padding
7.2.2.3	Should (1st instance)	No	RSA OAEP is not supported. The TOE supports RSA PKCS1 Padding
7.2.2.3	Should (2nd instance)	No	RSA OAEP is not supported. The TOE supports RSA PKCS1 Padding

Page 48

Table 7-3: NIST SP800-56B Implementation

NIST SP800-56B Section Reference	"should", "should not", or "shall not"	Implemented accordingly?	Rationale for deviation
7.2.2.3	Should (3rd instance)	No	RSA OAEP is not supported. The TOE supports RSA PKCS1 Padding
7.2.2.3	Should (4th instance)	No	RSA OAEP is not supported. The TOE supports RSA PKCS1 Padding
7.2.2.3	Should Not	No	RSA OAEP is not supported. The TOE supports RSA PKCS1 Padding
7.2.3.3	Should (1st instance)	No	RSA-KEM-KSW is not supported
7.2.3.3	Should (2nd instance)	No	RSA-KEM-KSW is not supported
7.2.3.3	Should (3rd instance)	No	RSA-KEM-KSW is not supported
7.2.3.3	Should (4th instance)	No	RSA-KEM-KSW is not supported
7.2.3.3	Should (5th instance)	No	RSA-KEM-KSW is not supported
7.2.3.3	Should Not	No	RSA-KEM-KSW is not supported
8	Should	Yes	
8.3.2	Should Not	Yes	

When the TOE is operated in FIPS-mode, all cryptographic operations performed by the TOE are FIPS-compliant, using only FIPS-approved algorithms. The corresponding FIPS 140-2 approved algorithms are all CAVP validated by 3eTI as listed in Table 7-2.

7.2.3 Cryptographic Key Distribution

FCS_CKM.2 (1), FCS_CKM.2 (2)

The TSF's key material, such as the Pair-wise Master Key (PMK) for Wireless Protected Access (WPA2) in is distributed by RADIUS server to the TOE's 802.1X authenticator components via the ACCESS_ACCEPT message after the wireless client's successful authentication with the RADIUS server. The MSK/PMK is included in the message with attribute: MS_MPPE_SEND_KEY (16) Vendor Specific Attribute (VSA) as defined by RFC 2548. The IPsec tunnel between the TOE and RADIUS server protect the PMK from exposure.

The TSF distribute Group Temporal Key (GTK) by using AES Key Wrap in an EAPOL-Key frame that meets RFC 3394 for AES Key Wrap and 802.11-2007 standard for the packet format

and timing considerations. The GTK is first distributed to the client after the client's successful authentication with the RADIUS server, followed by the process of 802.11i 4-way handshakes which is detailed in section 7.2.1. Figure 7-2 illustrates the GTK distribution.

The TOE has a configurable GTK timeout value. At the configured time expiration, the TOE will update each client the GTK using the AES key wrap mechanism just described.

7.2.4 Cryptographic Key Destruction

FCS_CKM_EXT.4

Table 7-4 below lists all the keys and CSPs used and managed by the TOE.

Table 7-4: TOE CSPs	Use and Management
---------------------	--------------------

	Non-Protocol Keys/CSPs					
Key/CSP	Туре	Generation/ Input	Output	Storage	Zeroization	Use
Operator passwords	ASCII string	Input encrypted (using TLS session key)	Not output	PKCS5 hash in flash	Zeroized when reset to factory settings.	Used to authenticate CO and Admin role operators
Firmware verification key	ECDSA public key	Embedded in firmware at compile time. Firmware upgrade is through encrypted (using TLS session key)	Not output	Plaintext in flash	Zeroized when firmware is upgraded.	Used for firmware digital signature verification
802.1X RADIUS Server Password	ASCII string	Input encrypted (using TLS session key)	Not output	Plaintext in flash	Zeroized when password is upgraded.	Used to create authenticatio n hash value with RADIUS server
		D	RBG Keys/CSI	S		
Key/CSP	Туре	Generation/ Input	Output	Storage	Zeroization	Use
NIST SP800-90 DRBG Seed Key	32-byte value	512 bytes from hardware noise, then hashed by HMAC- SHA256	Not output	Plaintext in RAM	Zeroized every time a new random number is generated using the FIPS PRNG after it is	Used to initialize DRBG

Page 50

					used.	
					useu.	
DRBG Seed	32-byte value	512 bytes from hardware noise, then hashed by HMAC- SHA256	Not output	Plaintext in RAM	Zeroized every time a new random number is generated using the FIPS PRNG after it is used.	Used as seed for DRBG.
		RFC 2	318 HTTPS Key	vs/CSPs		
Key/CSP	Туре	Generation/ Input	Output	Storage	Zeroization	Use
RSA private key	RSA (2048) (key wrapping; key establishmen t methodology provides 112-bits of encryption strength)	Not input (installed at factory)	Not output	Plaintext in flash	Zeroized when new private key is uploaded	Used to support CO and Admin TLS/HTTPS interfaces.
TLS session key for encryption	Triple-DES (192) AES (128/192/256)	Not input, derived using TLS protocol	Not output	Plaintext in RAM	Zeroized when a page of the web GUI is served after it is used.	Used to protect TLS/HTTPS session.
			IPsec Keys			
DH Private Key	1024, 1536, 2048 bits private key	Generated	Not output	Plaintext in RAM	Zeroized when no longer used	IKE v2 SA setup
ECCDH Private Key	256,384,521 bits	Generated	Not output	Plaintext in RAM and encrypted in FLASH	RAM copy zeroized when no longer used	IKE v2 SA setup
IPSec SA Authenticatio n certificate private key	RSA (2048, 4096), ECDSA (256,384,512)	Input encrypted using TLS session key	Not output	Plaintext in RAM and encrypted in FLASH	RAM copy zeroized when no longer used	IKE v2 SA authenticatio n
IPSec SA private key password	Text string	Input encrypted using TLS session key	Not output	Plaintext in RAM and encrypted in FLASH	Zeroized when no longer used	Encrypt the IPSec SA certificate private key

IPSec SA session key	Derived from DH/ECCDH key exchange	Not input	Not output	Plaintext in RAM	Zeroized when no longer used	Encrypt and authenticate SA_Auth messages of IKE v2
IPSec ESP symmetric Data encryption key	AES, AES_CCM, AES_GCM (128,192,256)	Not input (derived from SA setup)	Not output	Plaintext in RAM	Zeroized when child SA lifetime expired	Encrypt IPSec ESP data
		Wirele	ess Access Poin	t Keys		
РМК	802.11i pairwise master key	If 802.11i PSK, it's input directly as a Hex string. Input encrypted using the TLS session key. If 802.11i EAP-TLS, then not input, instead derived (TLS master secret resulting from successful User EAP- TLS authenticatio n)	Not output	If 802.11i PSK, then plaintext in flash For both 802.11i PSK and EAP- TLS, plaintext in RAM	Zeroized when wireless user disconnect or at PMK expiration If 802.11i PSK, zeroized when reset to factory settings.	802.11i PMK
KCK	HMAC key (128 bits from PTK)	Not input (derived from PTK)	Not output	Plaintext in RAM	When 802.11i session ends.	802.11i KCK
KEK	AES ECB(e/d; 128)	Not input (derived from PTK)	Not output	Plaintext in RAM	When 802.11i session ends.	802.11i KEK
РТК	AES CCM (e/d; 128)	Not input (derived from PTK)	Not output	Plaintext in RAM	When 802.11i session ends.	802.11i TK
PTK (copy in driver)	AES CCM (e/d; 128)	Not input (derived from PTK)	Not output	Plaintext in RAM	When 802.11i session ends.	802.11i TK
GTK	AES CCM (e/d; 128)	Not input (derived from	Output encrypted	Plaintext in RAM	Zeroized when local antennae	802.11i GTK

		GMK)	(using KEK)		Approved encrypting mode either reconfigured or changed from IEEE 802.11i mode to any other local antennae Approved encrypting mode (including from 802.11i PSK to 802.11i EAP- TLS, and 802.11i EAP- TLS to 802.11i PSK).	
		Publi	c Security Para	meter		
HTTPS Public certificate	RSA (2048)	Input encrypted (using TLS session key)	During TLS session setup			Used to setup TLS session for TLS/HTTPS
HTTPS root certificate	RSA (2048)	Input encrypted (using TLS session key)	Not output			Used to setup TLS session for TLS/HTTPS

The zeroization technique is to write all 0xa5, then 0x5a, 0xff and finally all zeros to the memory location where the key is stored. The same zeroization technique is applied to flash and RAM with maximum time delay of approximately 100 ns. Therefore there is not sufficient time to read keys and CSPs before they are zeroized, ie from the zeroization determination time to the zeroization effective time.

7.2.5 Cryptographic Operation (Data Encryption/Decryption)

FCS_COP.1 (1), FCS_COP.1 (5)

AES is implemented with key sizes of 128, 192, and 256 bits in Counter with Cipher Block Chaining-Message Authentication Code (CCM) mode, Electronic Codebook (ECB) mode, Cipher Block Chaining (CBC) mode and Galois Counter Mode (GCM).

The 3eTI's OpenSSL Library provides AES services for application level data encryption and decryption. The management interface uses this library to provide Transport Layer Security (TLS/HTTPS). For TOE's TLS interface, AES_CBC with 128, 192 or 256 bits key is used.

The TOE performs WPA2 encryption/decryption on wireless traffic by having the radio driver use FIPS approved algorithms and meets FIPS PUB 197, NIST SP 800-38C, and IEEE 802.11-2007. A block of data, a key, and a block mode are passed in, and an encrypted/decrypted block and size are returned. The encryption and decryption is performed by the AES CCMP algorithm with a key size of 128 bits. This service is performed by 3eTI's MPC8378E Cryptographic Core. This cryptographic core provided AES_GCM and AES_CBC services for IPsec data encryption as well. 128, 192 and 256 bits keys are supported.

Table 7-2 lists the AES mode and key sizes, all AES algorithm implementations are NIST CAVP validated.

7.2.6 Cryptographic Operation (Cryptographic Signature)

FCS_COP.1 (2)

The 3eTI OpenSSL Library provides the RSA Digital Signature Algorithm (rDSA) to the TLS/HTTPS Daemon for the TLS session. The TLS/HTTPS Daemon enforces a 2048 or larger bits RSA key length for use with the RSA. TOE Firmware's digital signature is using ECDSA with P256. The 3eTI OpenSSL library provides ECDSA sign/verify operation support. IPsec tunnels can be configured to use rDSA (2048, 4096) or ECDSA (256, 384,512) certificate for IPsec SA authentication. Table 7-2 lists RSA and ECDSA CAVP validation certificate numbers.

7.2.7 Cryptographic Operation (Cryptographic Hashing)

FCS_COP.1 (3)

The TSF supports SHA-1, SHA-256 and SHA-384 for secure hashing. See Table 7-2 for details.

7.2.8 Cryptographic Operation (Keyed-Hash Message Authentication)

FCS_COP.1 (4)

The TOE's OpenSSL Library and the MCP Cryptographic Core both implement HMAC-SHA-1, HMAC-SHA-256, and HMAC-SHA-384, keyed-hash message authentication supporting digest sizes: 160, 256, and 384 bits and key size of 160 bits implemented to meet FIPS PUB 198-1, "The Keyed-Hash Message Authentication Code", and FIPS PUB 180-3, "Secure Hash Standard.

7.2.9 Internet Protocol Security (IPsec) Communications

FCS_IPSEC_EXT.1.1

The TOE implements IPsec protocol in full compliance with IETF RFCs as specified by FCS_IPSEC_EXT.1.1. Within the TOE, 802.1X authenticator service setups IPsec trusted

Page 54

```
© 2015 3eTI, Inc.
```

channel with RADIUS server, NTP client uses IPsec tunnel with NTP server and audit log service will use IPsec tunnel to the remote log server.

FCS_IPSEC_EXT.1.2

The TOE supports ESP mode only. Authentication Header and ESP pass through modes are not supported. The ESP enforces cipher suite of either AES-GCM or AES-CBC with SHA-384, SHA-265 and SHA1. Thus the ESP packet integrity is enforced all times as well as confidentiality. The "confidentiality only" mode is disabled.

FCS_IPSEC_EXT.1.1, FCS_IPSEC_EXT.1.3, FCS_IPSEC_EXT.1.4, FCS_IPSEC_EXT.1.5, , FCS_IPSEC_EXT.1.6, FCS_IPSEC_EXT.1.7, , FCS_IPSEC_EXT.1.8, , FCS_IPSEC_EXT.1.9

The TOE supports IKEv2 only as defined by RFCs 5996 and 4307. During the Security Association (SA) setup phase, the TOE supports the following DH groups:

- ecp521
- ecp384
- ecp256
- modp2048

The group is chosen and enforced by the TOE to make sure that the SA confidentiality strength is equivalent or greater than the configured ESP confidentiality strength. The TOE enforces that the parent SA's confidentiality strength is equal or greater than child SA's strength by the following:

- 1. If the administrator select "Cipher Suite" through the Web GUI, the Web GUI offers a fixed set of ciphers already enforces the above (admin doesn't have to freedom to choose ciphers violating the rule)
- 2. If the administrator select "auto negotiation", then the TOE enforces the above automatically. During the IPsec SA association process, it negotiates cipher with IPsec peer, it will eliminates the weaker ciphers to make sure the parent SA's strength is equal or greater than the child's.

The TOE uses NIST SP800-90 DRBG to generate the "x" in each DH group and the nonce. After the Diffie Hellman exchanges that setup the session keys, the IKEv2 payload is protected by the following encryption algorithms:

- AES-CBC-256
- AES-CBC-192
- AES-CBC-128

SHA-384, SHA-256 and SHA1 are used at the mean time to provide payload data integrity. X.509 certificates with rDSA 2048 bits or larger key or ECDSA 256/384/512 bits key are used for IPsec tunnel authentication with its peer.

© 2015 3eTI, Inc.

The TOE supports IPsec tunnel ESP mode encapsulation only. It uses the following ciphers to encrypt the IPsec ESP data:

- 1. GCM mode with Nonce length of 128, 96 and 64 bytes
 - AES-GCM-128
 - AES-GCM-192
 - AES-GCM-256
- 2. CBC mode with SHA-384, SHA-256, SHA1 as integrity
 - AES-CBC-128
 - AES-CBC-192
 - AES-CBC-256

The IPsec daemon module implements implicit policies such that only expected data packages are allowed. Any data packages that violate the policy will be discarded.

7.2.10 Random Number Generation

FCS_RBG_EXT.1

The TOE implement RBG as defined in NIST SP800-90 using AES. The entropy source is hardware based noise generator.

Entropy is obtained from a zener diode operated in avalanche mode. The noise from the diode is passed through a cascaded pair of operational amplifiers, then applied to the input of a Microchip MCP3221. MCP3221 is a successive approximation analog to digital converter (ADC) with a 12 bit resolution.

The TOE communicates with the MCP3221 hardware over the 2-wire I2C and read in the raw entropy. The raw entropy is further conditioned by the Linux kernel to produce 8 bits of entropy per byte. Then the random bytes are read by the DRBG implementation of 256 bits of DRBG key and DRBG seed.

7.3 User Data Protection Functions

7.3.1 Full Residual Information Protection

FDP_RIP.2

Message buffers are zeroized before reallocation to ensure that the TOE does not allow data from a previously transmitted packet to be inserted into unused areas or passed in the current packet. Newly allocated memory buffers are also zeroized prior to its usage.

Message buffers are stored in a pool. Each message buffers is zeroized by writing a zero to each memory location in the buffer before the buffer is added to the pool. Buffers get used by removing them from the pool, used, then returned to the pool. The buffer is zeroized by writing a zero to each memory location before it is returned to the pool.

7.4 Identification and Authentication Functions

7.4.1 Authentication failure handling

FIA_AFL.1

The only way to remotely administrate the TOE is through the Web Management UI. The Web Management UI Application will authenticate the administrator when the administrator logs in through the HTTPS connection. The user name and password will be check against the local hashed value. If the failure count reaches the configured threshold, the TOE's HTTPS server will refuse connection from this end point for an administrator configuration time period. The default timeout period is 10 minutes. The authentication failure threshold is configurable by authorized security administrator, the default value is 3. Once a connection is refused, the administrator would have to re-login after the configurable time period has elapsed.

7.4.2 Password Management

FIA_PMG_EXT.1, FIA_UAU_EXT.5

The TOE supports the password policy defined in FIA_PMG_EXT.1. Additionally, the TOE supports password lengths up to 32 characters long. NOTE: The TOE will truncate passwords that are longer than 32 characters when creating a user or changing passwords for an existing user.

7.4.3 User Identification and Authentication

Administrative User Authentication

FIA_UIA_EXT.1, FTA_TAB.1, FIA_UAU.6, FIA_UAU.7

The administrator logs on the TOE through either dedicated local Ethernet port or over WAN Ethernet port to access the Web Management UI. The Web Management UI is accessible over HTTPS only and the TOE support TLS 1.0/1.1/1.2. The Web Management Application can be accessed via the dedicated LAN local Ethernet port configured for "out-of-band" management or through the WAN uplink Ethernet port. There is no local access such as a serial console port. Therefore, the local and remote management is considered the same for this evaluation.

A successful authentication is determined by a successful username and password combination after the HTTPS connection. Incorrect password will result in a failed authentication attempt. When a user is entering their password information, the password is obscured such that no observer could read the password off the screen.

An administrative user is required to re-authenticate when that he/she changes password, and following a TSF-initiated locking as described in any of the FTA_SSL requirements in this ST. There are two TSF responses allowed prior to administrative authentication. The TSF displays the access banner warning and reply to ICMP echo messages packets.

Wireless Client User Authentication

FIA_8021X_EXT.1

When a wireless user attempts to associate to a given network, they must first associate with an AP. The TOE maintains the userID and MAC address for the user (and their client) throughout the user's session.

During the security policy discovery phase of 802.11i, the wireless client determines the security methods enforced by the TOE that are advertised by the AP. The Extensible Authentication Protocol (EAP) over LAN (EAPOL) protocol is used for communication between the wireless client and the AP.

Once the wireless client and the AP have negotiated the required security methods, the authentication phase of the process is initiated. The Access Point acts as 802.1X authenticator and provides remote EAP-TLS authentication pass through. During this 802.1x authentication state, the AP denies all packets sent by the client that are not 802.1x EAP packets.

After successful authentication of a wireless client, an IP address is also associated with the client. The IP address may be obtained from a DHCP server on the wired network, or if the client is not using DHCP, then the IP address already configured into the client will be used as an additional identifier for the client along with the MAC address. The TOE shares the identical firmware and hardware design and it is WiFi alliance certified.

The TOE conforms to the 802.1X-2010 standard as described in the following Protocol Implementation Conformance check list located in **Annex A** of **IEEE Std 802.1X-2010**. The sections of the 802.1X-2010 standard that have been implemented as well as applicable options to those sections are specified in the check list below.

Item	Feature	Status	References	Support
pae	Are the mandatory functions for a PAE for each real port implemented?	М	5.3, 5.4, 12, A.6	Yes [X]
supp	Is PAE functionality for an EAP/PACP Supplicant implemented?	0.1	5.3, 5.6, 12, 8, 11, A.7	Yes [] No [X]
auth	Is the PAE functionality for an EAP/PACP Authenticator implemented?	0.1	5.3, 5.8, 12, 8, 11, A.8	Yes [X] No []
mka	Is the PAE functionality for MACsec Key Agreement implemented?	0.1	5.3, 5.10, 12, 9, A.9	Yes [] No [X]
announce	Is the PAE capable of transmitting EAPOL announcements?	0	5.14, 12, 10, A.10	Yes [] No [X]
paeListen	Is the PAE capable of listening to EAPOL announcements?	0	5.16, A.11	Yes [] No [X]
mgt	Does the implementation support remote PAE management?	0	5.18, 13, A.12	Yes [] No [X]
vp	Is the PAE capable of implementing virtual ports?	0	5.12, 12, A.13	Yes [X] No []
pac	Is a PAC implemented for each port that does not implement a SecY?	М	5.3, 5.18, 6.4, A.14	Yes [X] N/A []

Page 58

Major Capabilities and options:

Item	Feature	Status	References	Support
eapol	Are EAPOL PDUs encoded, decoded, addressed, and validated as specified?	М	11	Yes [X]
paeRb	Are group addressed EAPOL PDUs transmitted using one, and only one, of the specified addresses?	М	5.4, Table 11-1	Yes [X]
paeRc	Is the Logon Process functionality implemented as specified in 12.5?	М	5.4, 12.5	Yes [X]
paeRd	Is the CP state machine implemented as specified in 12.4.?	М	12.4	Yes [X]
paeRe	Are the EAPOL frame reception statistics maintained and can they be retrieved?	М	5.4, 12.8.1	Yes [X]
paeRf	Are the EAPOL frame reception diagnostics maintained and can they be retrieved?	М	5.4, 12.8.2	Yes [X]
paeRg	Are the EAPOL frame transmission statistics maintained and can they be retrieved?	М	5.4, 12.8.3	Yes [X]
paeRh	Are the system configuration functions specified in 12.9 supported?	М	5.4, 12.8.3	Yes [X]
paeRi	Are a CAK and CKN derived from using EAP information as specified?	(supp OR auth) AND mka:M	5.4, 6.2.2	Yes [] N/A [X]
paeRj	Specify the group address used:	М	5.4	01:80:C2:00:00:03
paeRk	Are EAPOL Packet Types other than Announcements transmitted using a MACsec protected Controlled Port?	X	5.4, 10.2	No[X]

PAE requirements and options

Authenticator requirements and options

Item	Feature	Status	References	Support
authRa	Is EAP used as an authentication protocol, with PACP implemented as specified by the state machine, variables, and interfaces of Clause 8?	auth:M	5.6, 8.7	Yes [X] N/A []
authRb	Are EAP methods that do not meet the requirements of 8.11 used?	Х	5.6, 8.11	No [X]
authRc	Does the implementation support configuration of reAuthEnabled and reAuthPeriod?	auth:M	5.8, 8.6, 8.9	Yes [X] N/A []
authOa	Are the Authenticator diagnostic counters maintained and can they be retrieved?	auth:O	5.9, 8.10	Yes [X] No []
authO1	Does the Authenticator support use of a Secure Device Identifier?	auth:O	5.9, 5.9.1	Yes [X] N/A []
authO1a	Is the EAP method-EAP TLS implemented?	authO1:M	5.7.1, 8.11.2	Yes [X] N/A []

Page 59

Virtual ports

Item	Feature	Status	References	Support
vpRa	Specify the number of virtual ports that can be supported.	vp:M	5.12	64
vpRb	Is the PAE capable of operating 2 or more MKAinstances per port?	vp:M	5.12	Yes [X]
vpRc	Is each virtual port supported by a SecY?	vp:M	5.12	Yes [X]
vpRd	Are virtual ports created and managed as specified?	vp:M	5.12, 6.3.6, 9.14, 12.7	Yes [X]
vpRe	Are virtual ports created with Supplicant functionality?	Х	5.12	Yes [X]
vpRf	Can the PAE support simultaneous EAP exchanges for each virtual port?	vp:M	5.12	Yes [X]
vpRg	Is each virtual port that is a Bridge Port supported as specified?	vp:M	7.6	Yes [X]

PAC

Item	Feature	Status	References	Support
pacRa	Does the PAC provide an Uncontrolled and Controlled Port over a real Common Port?	pac:M	6.4	Yes [X]

TLS and IPsec Authentication

FIA_PSK_EXT.1, FIA_X509_EXT.1

TLS and IPsec authentications peer use X.509 certificate. The TOE is configured with the certificates and their corresponding private key by security administrator. The security administrator can load and delete certificates for usage of TLS/IPsec authentication. During the IPsec authentication using X509 certificate, the TOE develop a certification path from a trust anchor configured by security administrator by fully compliant with RFC 5280. The security administrator can optionally configure the TOE to use CRL as well. The X.509 certificates are stored internally to the TOE. There is no general access interfaces to the certificate stores. The only interface to import the certificates is via the Web UI by authorized administrator via Web server application. There is no interface to export the certificates out of the TOE. The certificate store is protected by access control over the Web UI. Internally, the certificate is accessed by internal applications. The certificates' private keys are stored in encrypted forms; only internal application with the correct private key password can access the private keys.

RFC 5280 is fully supported in the product. All of the MUSTs, SHALLs, and REQUIRED statements are supported; all of the MUST NOT and SHALL NOT statements are not implemented.

The TOE uses pre-shared keys for IPsec. IPsec PSK keys must be 22 character or between 16 and 32 characters. They must be composed of any combination of upper and lower case letters, numbers, and special characters (that include: "!", "@", "#", "\$", "%", "\", "&", "&", "(", and ")").The

Page 60

```
© 2015 3eTI, Inc.
```

TOE conditions the text-based pre-shared keys using the SHA1,SHA-256, and SHA384 hash algorithm and can accept and generate bit based pre-shared keys using the random bit generator.

All authentication successful and unsuccessful authentication attempts are audited by the Access Point including authentication of wireless clients, local authentication for the management user, TLS authentication for TLS connection with audit log server and IPsec

7.5 Security Management Functions

The Web Management Application provides capabilities for the authorized security administrator to manage cryptographic, audit, and authentication functions and data. No administrative functions are accessible through a TOE interface prior to administrator's successful log-in. This management interface is restricted to physical Ethernet connections only.

FMT_MOF.1, FMT_SMR.1, FMT_SMF.1, FMT_MTD.1 (1-3)

The TOE provides the authorized security administrator with the ability to configure the cryptographic settings of the WLAN environment.

The security administrator can perform the following cryptographic operations:

- Load a key
- Delete/zeroize a key
- Set a key lifetime
- Set the cryptographic algorithm
- Set the TOE to encrypt or not to encrypt wireless transmissions
- Execute self tests of TOE hardware and the cryptographic functions

FMT_MTD.1(2)

The authentication data such as user password is stored in PKCS5 hashed format on the flash. Administrator of the TOE can't access the flash memory location through any internal interfaces. Keys are stored in encrypted format on the flash.

The TOE provides visual confirmation that it is running in FIPS-mode

The TOE provides the security administrator with the ability to manage the audit settings of the TOE. The security administrator can perform the following audit functions:.

- Pre-selection of the events that trigger an audit record,
- Select the behavior of audit log when the storage space is full.
- Configure the audit log export behavior to audit log server and configure the TLS setting.

The authorized administrator can perform the following identification and authentication operations:

- Set user password expiration time.
- Set the number of authentication failures that may occur before the TOE takes action to disallow future logins

The TOE also provides the following Remote Management GUI interfaces for administrators to manage the three security functions in the TOE Access (FTA) class:

- Set the length of time a session may remain inactive before it is terminated
- Set TOE Access Banner
- Enable or disable filtering by MAC address
- Configure filtering by MAC address

The TOE safeguards all Critical Security Parameters (CSPs) such as password and private keys. The password is stored in PKCS5 format and the persistent keys are encrypted and stored on flash. There are no interfaces to output the CSPs

Security Roles

The TOE provides two roles: Security Administrator and Administrator.

The Security Administrator and Administrator are both authorized administrators.

The Security Administrator and Administrator roles have many common management functions, however, Security Administrator role has extra privileges not available to the Administrator role. The following functions are unique to the Security Administrator:

- Initialization and management of security modules and cryptographic keys
- Audit configuration and viewing
- User management (creation, deletion, reset of users, timeout settings, lockout settings).

All other management functions in the TOE can be performed by the Administrator as well as the Security Administrator. The table below shows the user roles and services.

Service and Purpose	Details	Crypto Officer (Security Administrator)	Administrator
Input of Keys	IKE v2 digital certificate private key, 802.1X supplicant private key, device HTTPS private keys, authentication key with RADIUS Server.	X	
Create and manage users	Support up to 10 administrator users and 5 crypto officer users.	Х	
Change password	Administrator changes his own password only.	Х	Х
Show system status	View traffic status and systems log excluding security audit log.	Х	Х
Manage audit logging	Select audit events to be logged. Configure remote audit logging. View audit event records.	Х	
Key zeroization via reboot	All keys in RAM will be zeroized	Х	Х

Table 7-6: Security Roles

Factory default	Delete all configurations and set device back to factory default state.	Х	
Perform Self-Test	Run algorithm KAT through reboot.	Х	Х
Load New Firmware	Upload 3eTI digitally signed firmware.	Х	
SNMP Management	Manage all SNMP settings including SNMPv3 encryption key.	Х	Х
HTTPS Management	Load HTTPS server certificate and private key.	Х	
IPsec Management	Generate IPsec profiles and load certificate or Pre-shared keys	Х	
WPA2 Security Management	Load WPA2 Pre-shared keys. Configure RADIUS Authentication Server IP address and shared secret.	Х	

7.6 Protection of the TSF Functions

7.6.1 Time Stamps

FPT_STM.1

The Access Point has a running NTP daemon to synchronize the local time with an external NTP server. IPsec tunnel is setup between the TOE and NTP server to protect the integrity and privacy of the time source. In the absence of an NTP server in the Operational Environment, the authorized administrator has the capability to set the time locally.

The local time is used for the following security functions identified in this ST:

- Time stamping each audit record.
- Verifying the validity of the Web Server X509v3 Certificate.
- Verifying the validity of the IPsec tunnel peer's Certificate.
- Verifying the validity of the Firmware X509v3 Certificate during the firmware upload process.
- Enforcing user lockout periods for "Bad Password" login attempts.
- Timing out login sessions due to inactivity.

7.6.2 TSF Testing

FPT_TST_EXT.1

The TSF performs a firmware integrity check and a configuration file integrity check on system start up. Algorithm Known Answer Tests are run at startup time as shown below:

Page 63

Power-on self-tests:

Software Integrity Test

- Bootloader Integrity Test
- Firmware Integrity Test

FreeScale PowerQUICC Crypto Engine Power-on self-tests:

 AES ECB AES_CCM AES_GCM SHA-1, SHA256, SHA384 HMAC SHA-1, SHA256, SHA384 	encrypt/decrypt KAT encrypt/decrypt KAT encrypt/decrypt KAT KAT KAT
3eTI OpenSSL library Power-on self-tests:	
• AES ECB -	encrypt/decrypt KAT

٠	Triple-DES CBC –	encrypt/decrypt KAT
٠	HMAC SHA-1, SHA256, SHA384	KAT
٠	SHA-1, SHA256, SHA384	KAT
٠	NIST SP800-90 DRBG	KAT
٠	RSA sign/verify	KAT
٠	ECDSA sign/verify	KAT

Vectors for each known answer test (KAT) are compiled into the Firmware. The known inputs are provided to the cryptographic function and the output of that function is compared to the known output. The firmware is halted if any of the known answer tests fail.

After device is powered on, the first thing done by bootloader is to check its own integrity. If the integrity is broken, firmware won't boot. Firmware integrity is performed at firmware boot up. Both firmware and bootloader are digitally signed with ECDSA.

Conditional self-tests:

- Continuous DRBG reseed test
- DH pair-wise consistency test at key generation time
- Firmware load test

The Continuous DRBG reseed test is performed whenever the reseed function is invoked and before the reseed is performed on the operational DRBG instantiation.

7.6.3 Fail Secure

FPT_FLS.1

In case of any self tests failure or runtime continuous tests failure, the TOE will put itself into SYS_HALT state where all interfaces are disabled and all cryptographic services are disabled. The TOE will flash the "FIPS" LED to indicate such failure and state. This is the only failure mode of the TOE.

```
© 2015 3eTI, Inc.
```

7.6.4 Trusted Update

FPT_TUD_EXT.1

The Security Administrator can update the TOE's firmware. The firmware is digitally signed with ECDSA. The TOE uses the public key to verify the digital signature. Upon successful verification, the TOE will load the new update upon reboot. The update will be rejected if the verification fails.

The TOE's firmware contains a self-signed X509v3 certificate compiled into the firmware. This certificate is used to verify future firmware updates. The certificate contains an ECDSA public key using prime256v1 curve. Firmware updates must be signed using the corresponding private key held in confidence by 3eTI. The certificate is built with validity dates between the years 1970 and 2038. The certificate is manually updated when a new firmware image is loaded into the device.

The customer of TOE can contact 3eTI to obtains the Common Criteria compliant firmware. The firmware is usually delivered to customer via CD/DVD or secured FTP download.

7.7 Resource Utilization

FRU_RSA.1

The TSF enforces a maximum number of simultaneous wireless connections to 64. This limits memory usage and number of virtual interfaces and buffers. This is imposed per subject (wireless connection) for simultaneous usage. Once the quota is reached, the TSF does not allow any additional wireless connections. The TOE allows one security administrator to log in the system at any given time. A new security administrator's login will cause the other's session to be closed.

7.8 TOE Access (FTA)

7.8.1 TSF-Initiated Termination

FTA_SSL_EXT.1, FTA_SSL.3, FTA_SSL.4

The Web Management Application terminates the remote or local session if it detects inactivity longer than the configured time period. The default time period is 10 minutes. The remote session will be closed by the Web Management Application together with the HTTPS session. The Security Administrator is required to re-authenticate with the TOE and setup a new session. The time intervals are configurable by the security administrator.

7.8.2 TOE Access Banners

FTA_TAB.1

The Management GUI displays a customizable TOE access banner to the security administrative user before the user can log into the system for local and remote access. The security administrator can access the Management GUI through either dedicated local LAN port or WAN port.

```
© 2015 3eTI, Inc.
```

7.8.3 TOE Session Establishment (FTA_TSE)

The TOE implements wireless client MAC address filtering functions. The security administrator can specify while list (allow) or black list (deny) or both. The list's attributes are IP address, client WiFi MAC address, time (hour and minute) and day.

An authorized security administrator can configure the TSF to deny establishment of a wireless client based on that client's location, time or day. The location is based on client MAC address as the client will usually move within one wireless BSS.

7.9 Trusted Path/Channels Functions

7.9.1 Inter-TSF Trusted Channel

FTP_ITC.1, FCS_TLS_EXT.1, FCS_IPSEC_EXT.1

The TOE provide a trusted communication channel between itself and all authorized IT entities that is logically distinct from other communication channels. IPsec is setup between the TOE and the audit log server, RADIUS and NTP server. The trusted channel can be initiated either by the TOE or by the remote IT entities.

7.9.2 Trust Path

FTP_TRP.1, FCS_TLS_EXT.1, FCS_HTTPS_EXT.1

The management interface with remote administration station is always TLS/HTTPS. The HTTPS implementation is fully compliant with RFC 2818. The TOE acts as HTTPS server and waits for client connection on TCP port 443. The TOE's HTTPS server permits an HTTP client to close the connection at any time, and the HTTPS server will recover gracefully. In particular, the HTTPS server is prepared to receive an incomplete close from the client, and is willing to resume TLS sessions closed in this fashion.

The TOE's HTTPS server supports TLS version 1.0/1.1/1.2. It support the following ciphers:

- TLS_RSA_WITH_AES_128_CBC_SHA
- TLS_RSA_WITH_AES_256_CBC_SHA
- TLS_DHE_RSA_WITH_AES_128_CBC_SHA
- TLS_DHE_RSA_WITH_AES_256_CBC_SHA
- TLS_RSA_WITH_AES_128_CBC_SHA256
- TLS_RSA_WITH_AES_256_CBC_SHA256
- TLS_DHE_RSA_WITH_AES_128_CBC_SHA256
- TLS_DHE_RSA_WITH_AES_256_CBC_SHA256

The TOE's TLS/HTTPS server uses RSA 2048 bits certificate for TLS authentication. After the TLS session's successful setup, the security administrator logs into the TOE via user name and passwords. If the failure count reaches the configured threshold, the TLS/HTTPS session will be terminated by the TLS/HTTPS server.

The TOE supports TLS protocol version 1.0 which is defined in RFC 2246 (Note: the WLAN PP incorrectly calls out RFC 2346). The All of the MUSTs, SHALLs, and REQUIRED statements are supported; all of the MUST NOT and SHALL NOT statements are not implemented.

© 2015 3eTI, Inc.

The TOE supports TLS protocol version 1.1 which is defined in RFC 4346 The All of the MUSTs, SHALLs, and REQUIRED statements are supported; all of the MUST NOT and SHALL NOT statements are not implemented.

The TOE supports TLS protocol version 1.2 which is defined in RFC 5246 The All of the MUSTs, SHALLs, and REQUIRED statements are supported; all of the MUST NOT and SHALL NOT statements are not implemented.

The TOE implements HTTP Over TLS as defined by RFC 2818, May 2000 Analysis: This RFC is fully supported in the product. All of the MUSTs, SHALLs, and REQUIRED statements are supported; all of the MUST NOT and SHALL NOT statements are not implemented.