

Display lineup September 2015



Panasonic Professional Displays Lineup

4K UHD Display



- High Durability & Reliability
- Excellent 4K Image Quality
- Easy Installation & System Expandability



TH-98LQ70





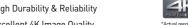
84

TH-84LQ70L

TH-98LQ70L









LQ70

Series



500 cd/m

Indoor



- High Brightness
- 24/7 Use Reliability
- System Expandability

LF50 Series

LF80

Series

LF8

Series



700 cd/m





TH-80LF50



TH-49LF80

TH-55LF80

500 cd/m

TH-55LF8

TH-42LF8

LED













Video Wall



- Installation Flexibility
- High Reliability
- High Visibility

LFV70 700 d/m





TH-55LFV70

LFV50 800 a/m



I FV5







TH-55I FV5

Super Narrow













Outdoor



- High Visibility Under Sunlight
- Durability Against Rain/Dust
- System Expandability

LFX60 2000





TH-47LFX60

LFX6N 1200...





TH-47LFX6N













Multi Touch Screen



- Easy set-up & Operation
- Wireless & Network Capability
- ECO & Good Usability

LFB70 350...



50"

TH-80LFB70

TH-65LFB70

TH-50LFB70





SLOT 2.0









Network



- Bright Clear Image Quality
- Wireless & Network Capability
- Low Power Consumption

LFC70 350 cd/m Series





65

TH-65LFC70

TH-50LFC70













Standard



- Slim & Stylish offers Excellent Visibility
- Simple, Flexible Media Presentation
- Generous Connectivity for Professional Use

Series







TH-55LFE8







TH-43LFE8







LQ Series





	Model no.	TH-98LQ70	TH-84LQ70	
	Screen Size (Diagonal)/Aspect Ratio	98-inch (2476.9 mm)/16:9	84-inch (2134.6 mm)/16:9	
	Panel Type	LCD IPS Panel/D-LED	LCD IPS Panel/E-LED	
	Effective Display Area (W x H)	2159 x 1214 mm	1860 x 1047 mm	
¥	Number of Pixels (H x V)	3840 x 2160 pixels	3840 x 2160 pixels	
DISPLAY	Brightness (Typ)	500 cd/m ²	500 cd/m ²	
Sid	Contrast Ratio	1300 :1	1400 : 1	
	Dynamic Contrast Ratio	500000 :1	500000 :1	
	Response Time	8 ms (G to G)	12 ms (G to G)	
	Viewing Angle (Horizontal/Vertical)	178° / 178°	178° / 178°	
	HDMI In	HDMI TYPE A Connector x 2 (Up to 4K@ 50/60 Hz)*1,	HDMI TYPE A Connector x 2 (Up to 2K@ 50/60 Hz)*1	
	DisplayPort In	DisplayPort x 1 (DP1.2a)*1		
	DVI-D In	DVI-D 24-pin x 1		
4	Audio In (L/R)	Stereo Mini Jack (M3):	x 1 (Shared with PC In)	
Ž	PC In	Mini D-sub 15-p	in x 1 (Female)*2	
TERMINAL	Audio In (L/R)	Stereo Mini Jack (M3) x 1 (Shared with DVI-D In)		
	Audio Out	Stereo Mini Jack (M3) x 1		
	Serial In	D-sub 9-pin x 1 , RS-232C Compatible		
	LAN	RJ45 x 1 100BASE-TX, Compatible with PJLink™ (Shared with DIGITAL LINK)		
	DIGITAL LINK	RJ45 x 1 (Shared with LAN)		
	Function Slot	SLOT NX x 2 (Vacant)		
	Power Requirements	220-240 V A	C, 50/60 Hz	
	Power Consumption	620 W	540 W	
	Power Off Condition	0.3 W	0.3 W	
	Stand-by Condition	0.5 W	0.5 W	
	Dimensions (W x H x D)	2233 x 1288 x 122 mm	1949 x 1141 x 99 mm	
R AI	Carton Size (W x H x D)	2406 x 1520 x 460 mm	2156 x 1361 x 404 mm	
GENERAL	Bezel Width	32.5 mm	32.5 mm	
GE	Weight	Approx. 136.0 kg	Approx. 108.0 kg	
	Gross Weight	Approx. 161.0 kg	Approx. 130.0 kg	
	Protective Glass	Yes	Yes	
	Built-in Speaker	20W [10W + 10		
	Operating Environment		80 % (Non condensation) / Altitude 0-2400 m*3	
	Storage Environment	Temperature: -20 °C to 60 °C / Humic		
	Pedestal	TY-ST103PF9	TY-ST85P12	
	Wall-hanging Bracket	TY-WK103PV9	TY-WK85PV12	
NS	Ceiling-hanging Bracket	TY-CE103PS10* *Tilt angle limited to 10 degree maximum.	TY-CE85PS12* *Tilt angle limited to 10 degree maximum.	
OPTIONS	Mobile Stand	_	TY-ST85PB1	
-40	3G-SDI Terminal Board	TY-TBN03G* *Require 2 boards for 4K/60p		
	Digital Interface Box	ET-YFI		
	DIGITAL LINK Switcher	ET-YFI	B200G	

- *1 : HDCP supported, Embedded auido supported *2 : RGB/YPbPr switchable
- *3: Environmental temperature to use this unit at high altitudes (1400 m and higher and below 2400 m above sea level): 0 to 35 When using the unit where it is 1400 m and higher and below 2400 m above sea level, make sure [High altitude mode] is set to [ON].

A wide range of professional 4K required applications

· Public Information

















TH-98LQ70L	TH-84LQ70L
98-inch (2476.9 mm)/16:9	84-inch (2134.6 mm)/16:9
LCD IPS Panel/D-LED	LCD IPS Panel/E-LED
2159 x 1214 mm	1860 x 1047 mm
3840 x 2160 pixels	3840 x 2160 pixels
500 cd/m ²	500 cd/m ²
1300 :1	1400 : 1
500000 :1	500000 :1
8 ms (G to G)	12 ms (G to G)
178° / 178°	178° / 178°
HDMI TYPE A Connector x 2 (Up to 4K@ 50/60 Hz)*1,	HDMI TYPE A Connector x 2 (Up to 2K@ 50/60 Hz)*1
DisplayPort x	: 1 (DP1.2a)*1
 DVI-D 24	4-pin x 1
Stereo Mini Jack (M3):	x 1 (Shared with PC In)
 Mini D-sub 15-p	in x 1 (Female)*2
Stereo Mini Jack (M3) x	1 (Shared with DVI-D In)
Stereo Mini Jack (M3) x 1	
D-sub 9-pin x 1 , RS-232C Compatible	
RJ45 x 1 100BASE-TX, Compatible wit	h PJLink™ (Shared with DIGITAL LINK)
RJ45 x 1 (Sha	ared with LAN)
SLOT NX x	(2 (Vacant)
	C, 50/60 Hz
620 W	540 W
0.3 W	0.3 W
0.5 W	0.5 W
2233 x 1288 x 113 mm	1949 x 1141 x 92 mm
2406 x 1520 x 460 mm	2156 x 1361 x 404 mm
32.5 mm	32.5 mm
Approx. 105.0 kg	Approx. 84.0 kg
Approx. 130.0 kg	Approx. 106.0 kg
_	_
·	OW] (10% THD)
	80 % (Non condensation) / Altitude 0-2400 m*3
Temperature: -20 °C to 60 °C / Humic	
TY-ST103PF9	TY-ST85P12
TY-WK103PV9	TY-WK85PV12
TY-CE103PS10*	TY-CE85PS12*
*Tilt angle limited to 10 degree maximum.	*Tilt angle limited to 10 degree maximum.
_	TY-ST85PB1
	N03G*
*Require 2 boa	
EI-YH	B100G

· Control Rooms



· Broadcast Studios



ET-YFB200G

· Meeting Rooms



Designed with Rugged Durability for Professional Use

The LQ70 Series has protective glass with 3.5J* impact resistance on the front of the display. With its strong resistance to external impacts, this rugged design allows safe installation in places where many people walk by, such as train stations, airports, and shopping malls. The special frame construction also resists twisting to boost reliability during installation. Ideal for rental applications, where the panel is frequently transported and installed.

* This value is from a Panasonic test. It does not imply a guaranteed value.





* LQ70 Series only

High Reliability Enables Continuous 24/7 Operation

In addition to being impact resistant, the LQ70 Series is capable of constant, 24/7 operation. It offers reliable use in public spaces where many people gather, such as train stations, airports, and shopping malls, as well as installation in control roms. It is also equipped with a variety of input/output terminals for versatile applications.

"In case of long time, the moving image is recommended to be displayed. If you display a still picture for an extended period, the image retention might remain on the screen. However, image retention can gradually disappear by displaying a movino images.

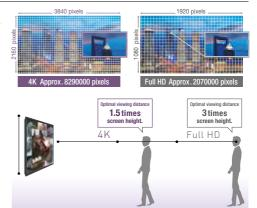


Stunning Panasonic 4K Quality Right Down to the Details

With approximately 8290000 pixels, or about four times the pixels of a Full-HD display, images are highly detailed. This dynamic, large-screen display achieves true-to-life, finely nuanced images. With an optimal viewing distance of 1.5 times the screen height, the LQ70 Series is an excellent choice for meeting rooms, where images are often viewed up close, and creates impressive ambience in signage applications for commercial facilities, where it can be expected to attract considerable attention. A 3D LUT (Look-Up Table) developed for broadcast monitors also enables stunning colour reproduction in places ranging from low to high brightness.

A comfortable viewing distance varies depending on the type of image, the viewing environment, and the physical condition of the viewer.

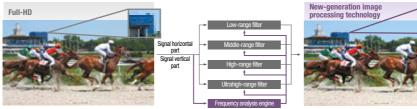
Optimal Viewing Distance Comparison TH-98LQ70: 1288 mm \times 1.5 = 1932 mm TH-103PF12: 1419 mm \times 3 = 4257 mm



Non-4K Sources Are Also Beautifully Compensated

Panasonic's new-generation image processing technology (Detail Clarity Processor3*) also reproduces non-4K image content, such as Full-HD images and PC signals, with high picture quality. In addition, it compensates motion images for smooth, non-blurry display, which was difficult with conventional models.

* Optimizes the frequency and level of the input signal in horizontal and vertical directions to produce beautifully sharp, clear images.



Some large displays are blurry around the edges.

4K UHD Display

Portrait Installation Capability

When the LQ70 Series is installed vertically, it can display a person in almost life-size dimensions. It is ideal for digital signage use because it faithfully reproduces the textures and colours of a model's clothing and accessories. It helps to maintain a high-quality brand image. Vertical installation also has no effect on the lifetime of the panel.



Capable of 4-Input Multi Display with No Processor Required

The LQ70 Series features a 4-Input Multi Display function. The image can be switched from a full-screen display to a 4-Input Multi Display with a single press of a remote control button. Ideal for checking details in various applications, such as videoconferences, digital signage, and surveillance monitoring.



- * Some restrictions exist for input signals and display splitting.
- * 3G-SDI input and 4K image are not supported by the 4-Input Multi Display function.

Designed for Easy Transportation and Installation

By mounting eyebolts to the installation holes of the LQ70 Series and attaching hooks to the eyebolts, the unit can be easily moved and installed using a hoisting device such as a crane. The tough frame resists twisting and distortion, thus reducing the burden on the installation staff.

* The unit must be installed or uninstalled only by a specially trained installer.



SLOT NX Versatile 4K Input

The new SLOT NX makes it possible to change the interface to match the application. If the optional 3G-SDI Terminal Board is mounted, the LQ70 Series can be connected with SDI. This feature is convenient for use in broadcasting stations, for rental use and for long-distance connection. The LQ70 Series is expandable and will accommodate 4K input in the future.



- * All images shown are simulated.
- * SLOT NX is not compatible with SLOT 2.0.

* Require 2 boards for 4K/60p



Feature video 4K UHD LCD Display LQ70 Series



LF Series





	Model no.	TH-80LF50	TH-70LF50	
	Screen Size (Diagonal)/Aspect Ratio	80-inch (2032 mm)/16:9	70-inch (1765 mm)/16:9	
	Panel Type	LCD VA Panel/E-LED	LCD VA Panel/E-LED	
>	Effective Display Area (W x H)	1771 x 996 mm	1538 x 865 mm	
LA	Number of Pixels (H x V)	1920 x 1080 pixels	1920 x 1080 pixels	
DISPLAY	Brightness	700 cd/m ² (Typ)	700 cd/m ² (Typ)	
۵	Contrast Ratio	5000:1	5000:1	
	Response Time	9 ms (G to G)	9 ms (G to G)	
	Viewing Angle	176°/176°	176°/176°	
	VIDEO In	BNC	Cx 1	
	Audio In (L/R)	Pin Jack	x 1 set	
	HDMI In	HDMI Type A	Connector x 1	
	Component/RGB In	BNC x 1 set		
	Audio In (L/R)	Pin Jack x 1 set		
	DVI-D In	DVI-D 24-pin x 1		
AL	Audio In (L/R)	Stereo Mini Jack (M3) x 1 (Shared with PC In)		
TERMINAL	DVI-D Out	DVI-D 24-pin x 1		
R.	PC In	Mini D-Sub 15-pin x1 (Female)		
Ë	Audio In (L/R)	Stereo Mini Jack (M3) x 1 (Shared with DVI-D In)		
	Audio Out (L/R)	Pin Jack x 1 set		
	Serial In/Out	D-Sub 9-pin x 1/D-Sub 9-pin x 1, RS-232C Compatible		
	DIGITAL LINK	_		
	LAN	RJ45 x 1 10BASE-T/100BASE	-TX, Compatible with PJLink™	
	IR In/Out	— CLOTO 0 1		
	Function Slot	SLOT2.0 x 1		
	Power Requirements	220-240 V AC, 50 Hz/60 Hz	220-240 V AC, 50 Hz/60 Hz	
	Power Consumption	Approx. 380 W	Approx. 260 W	
	Power Off Condition	Approx. 0.3 W	Approx. 0.3 W	
	Stand-by Condition	Approx. 0.5 W	Approx. 0.5 W	
ب	Dimensions (W x H x D)	1848 x 1073 x 89 mm	1604 x 931 x 89 mm	
GENERAL	Carton Size (W x H x D)	1993 x1188 x 349 mm	1750 x 1047 x 349 mm	
ä	Bezel Width	36 mm	30 mm	
95	Weight	Approx. 60.0 kg	Approx. 47.0 kg	
	Gross Weight Pitch for Wall-Hanging	Approx. 71.0 kg	Approx. 56.0 kg	
	Built-in Speakers	VESA Compliant 400 x 400 mm	VESA Compliant 400 x 400 mm	
	Operating Environment	Temperature: 0 °C to 40 °C / Humidit	— — — — — — — — — — — — — — — — — — —	
	Storage Environment	Temperature: -20 °C to 40 °C*1 / Humid		
	Pedestal	TY-ST65P20	TY-ST58P20	
	Wall-hanging Bracket	TY-WK70PV50	TY-WK70PV50	
	Protective Glass	TY-PG80LF50	TY-PG70LF50	
S	Digital Interface Box		11-FG/0LI 30	
OPTIONS	DIGITAL LINK Switcher	_	_	
PT	Early Warning Software		_	
0	Multi Window Processor	ET-MWP100G	ET-MWP100G	
	HD-SDI Terminal Board	TY-FB10HD	TY-FB10HD	
	Dual HDMI Terminal Board	TY-FB10HMD	TY-FB10HMD	
	Duai Fibivii Tellillilai Boalu	I I -I D I OI IIVID	I I I D I OI IIVID	

^{*1 :} If the temperature is 40 °C to 60 °C, please keep in humidity 20 % to 40 %.

Indoor





TH-55LF80 TH-49LF80 TH-42LF80



I III-DOLFOU	I II-49LFOU	I II-42LFOU	
55-inch (1388 mm)/16:9	49-inch (1232 mm)/16:9	42-inch (1065 mm)/16:9	
LCD IPS Panel/E-LED	LCD IPS Panel/E-LED	LCD IPS Panel/E-LED	
1210 x 680 mm	1074 x 604 mm	928 x 522 mm	
1920 x 1080 pixels	1920 x 1080 pixels	1920 x 1080 pixels	
700 cd/m² (Typ)	700 cd/m² (Typ)	700 cd/m ² (Typ)	
1300:1	1300:1	1300:1	
8 ms (G to G)	8 ms (G to G)	8 ms (G to G)	
178°/178° (CR≥10)	178°/178° (CR≥10)	178°/178° (CR≥10)	
	BNC x 1 (shared with Component In)	(5.1. 15)	
 S	tereo Mini Jack (M3) x 1 (shared with Component	In)	
	HDMI Type A Connector x 2	,	
	BNC x 1 set (shared with Video In)		
 	Stereo Mini Jack (M3) x 1 (shared with Video In)		
	DVI-D 24-pin x 1		
 	Stereo Mini Jack (M3) x 1 (Shared with PC In)		
	DVI-D 24-pin x 1		
	·		
 	Mini D-Sub 15-pin x 1 (Female)		
	Stereo Mini Jack (M3) x 1 (Shared with DVI-D In)		
Stereo Mini Jack (M3) x 1			
D-Sub 9-pin x 1/D-Sub 9-pin x 1, RS-232C Compatible			
RJ45 x 1 (Shared with LAN) RJ45 x 1 100BASE-TX, Compatible with PJLink™ (Shared with DIGITAL LINK)			
RJ45 x 1 100l		DIGITAL LINK)	
	Mini Jack (M3) x 1/x 1		
	_		
220-240 V AC, 50 Hz/60 Hz	220-240 V AC, 50 Hz/60 Hz	220-240 V AC, 50 Hz/60 Hz	
TBD	TBD	TBD	
Approx. 0.3 W	Approx. 0.3 W	Approx. 0.3 W	
Approx. 0.5 W	Approx. 0.5 W	Approx. 0.5 W	
1229 x 699 x 72 mm	1093 x 623 x 72 mm	947 x 541 x 72 mm	
TBD	TBD	TBD	
6.3 mm	6.3 mm	6.3 mm	
Approx. 24.7 kg	Approx. 19.0 kg	Approx. 15.0 kg	
TBD	TBD	TBD	
VESA Compliant 400 x 400 mm	VESA Compliant 400 x 400 mm	VESA Compliant 200 x 200 mm	
20 W [10 W + 10 W]	20 W [10 W + 10 W]	20 W [10 W + 10 W]	
Temperature	e: 0 °C to 40 °C / Humidity: 20 % to 80 % (Non C	ondensation)	
Temperature:	-20 °C to 60 °C / Humidity: 20 % to 80 % (Non 0	Condensation)	
TY-ST43PE8	TY-ST43PE8	TY-ST43PE8	
_	_	_	
_	_	_	
ET-YFB100G	ET-YFB100G	ET-YFB100G	
ET-YFB200G	ET-YFB200G	ET-YFB200G	
ET-SWA100	ET-SWA100	ET-SWA100	
_	_	_	
_	_	_	
_	_	_	
	_		

LF Series





	Model no.	TH-55LF8	TH-49LF8	
	Screen Size (Diagonal)/Aspect Ratio	55-inch (1388 mm)/16:9	49-inch (1232 mm)/16:9	
	Panel Type	LCD IPS Panel/E-LED	LCD IPS Panel/E-LED	
>	Effective Display Area (W x H)	1210 x 680 mm	1074 x 604 mm	
LA	Number of Pixels (H x V)	1920 x 1080 pixels	1920 x 1080 pixels	
DISPLAY	Brightness	500 cd/m ² (Typ)	500 cd/m ² (Typ)	
D	Contrast Ratio	1300:1	1300:1	
	Response Time	8 ms (G to G)	8 ms (G to G)	
	Viewing Angle	178°/178° (CR≥10)	178°/178° (CR≥10)	
	VIDEO In	BNC x 1 (shared w	vith Component In)	
	Audio In (L/R)	Stereo Mini Jack (M3) x 1 (shared with Component In)	
	HDMI In	HDMI Type A	Connector x 2	
	Component In	BNC x 1 set (shared with Video In)		
	Audio In (L/R)	Stereo Mini Jack (M3) x 1 (shared with Video In)		
	DVI-D In	DVI-D 24	4-pin x 1	
A L	Audio In (L/R)	Stereo Mini Jack (M3) x 1 (Shared with PC In)		
TERMINAL	DVI-D Out	DVI-D 24-pin x 1		
	PC In	Mini D-Sub 15-pin x1 (Female)		
	Audio In (L/R)	Stereo Mini Jack (M3) x 1 (Shared with DVI-D In)		
	Audio Out (L/R)	Stereo Mini Jack (M3) x 1		
	Serial In/Out	D-Sub 9-pin x 1/D-Sub 9-pi	in x 1, RS-232C Compatible	
	DIGITAL LINK	RJ45 x 1 (Sha	ared with LAN)	
	LAN	RJ45 x 1 10BASE-T/100BASE	-TX, Compatible with PJLink™	
	IR In/Out	Mini Jack (l	M3) x 1/x 1	
	Function Slot	_		
	Power Requirements	220-240 V AC, 50 Hz/60 Hz	220-240 V AC, 50 Hz/60 Hz	
	Power Consumption	TBD	TBD	
	Power Off Condition	Approx. 0.3 W	Approx. 0.3 W	
	Stand-by Condition	Approx. 0.5 W	Approx. 0.5 W	
	Dimensions (W x H x D)	1229 x 699 x 72 mm	1093 x 623 x 72 mm	
GENERAL	Carton Size (W x H x D)	TBD	TBD	
핗	Bezel Width	6.3 mm	6.3 mm	
GE	Weight	Approx. 24.7 kg	Approx. 19.0 kg	
	Gross Weight	TBD	TBD	
	Pitch for Wall-Hanging	VESA Compliant 400 x 400 mm	VESA Compliant 400 x 400 mm	
	Built-in Speakers	20 W [10 W + 10 W]	20 W [10 W + 10 W]	
	Operating Environment		ty: 20 % to 80 % (Non Condensation)	
	Storage Environment	Temperature: -20 °C to 60 °C / Humid		
	Pedestal	TY-ST43PE8	TY-ST43PE8	
OPTIONS	Digital Interface Box	_	_	
2	DIGITAL LINK Switcher	_	_	
0 P	Early Warning Software	ET-SWA100	ET-SWA100	
	Multi Window Processor	_	_	



TH-42LF8
42-inch (1065 mm)/16:9
LCD IPS Panel/E-LED
928 x 522 mm
1920 x 1080 pixels
500 cd/m ² (Typ)
1300:1
8 ms (G to G)
178°/178° (CR≥10)
BNC x 1 (shared with Component In)
 Stereo Mini Jack (M3) x 1 (shared with Component In)
HDMI Type A Connector x 2
BNC x 1 set (shared with Video In)
 Stereo Mini Jack (M3) x 1 (shared with Video In)
DVI-D 24-pin x 1
 Stereo Mini Jack (M3) x 1 (Shared with PC In)
DVI-D 24-pin x 1
Mini D-Sub 15-pin x1 (Female)
 Stereo Mini Jack (M3) x 1 (Shared with DVI-D In)
Stereo Mini Jack (M3) x 1
D-Sub 9-pin x 1/D-Sub 9-pin x 1, RS-232C Compatible
RJ45 x 1 (Shared with LAN)
RJ45 x 1 10BASE-T/100BASE-TX, Compatible with PJLink™
Mini Jack (M3) x 1/x 1
—
220-240 V AC, 50 Hz/60 Hz
TBD
Approx. 0.3 W
Approx. 0.5 W
947 x 541 x 72 mm
TBD
6.3 mm
Approx. 15.0 kg
TBD
VESA Compliant 200 x 200 mm
20 W [10 W + 10 W]
Temperature: 0 °C to 40 °C / Humidity: 20 % to 80 % (Non Condensation)
Temperature: -20 °C to 60 °C / Humidity: 20 % to 80 % (Non Condensation)
TY-ST43PE8
_
_
ET-SWA100
=

Bright, Full HD (1920 x 1080) Professional LCD Display

LF50 LF80 LF8

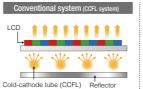
In addition to the high resolution of Full-HD and the wide viewing angle of the IPS panel, the LF Series features high brightness. This makes it possible to display crisp, clear images even in bright places, for signage with excellent information transmission performance.



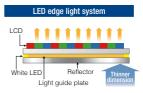
IPS Panel and LED Backlight Provide Light Weight, a Thin Profile, and Low Power Consumption

LF80 LF8

Detailed Full-HD picture quality and the wide viewing angle of the IPS panel produce clear, beautiful images in large spaces. The use of an LED backlight allows signage to be used for long periods with excellent visibility and low power consumption, to help reduce running costs.



The CCFL system requires the installation of multiple tubes that illuminate in the same way as fluorescent lamps behind the LCD panel. Thus, the display unit becomes thick.




The edge light system requires a small number of LED units because the lights are installed only on the edges of the LCD panel. This saves energy. The display unit can also be made thin and light.

Flexible, Vertical Installation

LF50 LF80 LF8

The display can be installed either horizontally or vertically to match the content and installation location without being affected by "Mura" (unevenness). This is because the display has relatively uniform pressure distribution as compared to a TV panel, which results in far better stability. Regardless of the installation direction, the LED backlight life stays the same since a constant operating temperature is maintained.






Mura (unevenness) hardly ever appear in Portrait mode.

DIGITAL LINK Function Enables Simple Installation and Low System Costs

LF80

Using DIGITAL LINK makes it possible to transmit video, audio and control signals over a long distance (up to 100 m) with a single LAN cable*1. Easy cabling also reduces labor during setup. This provides transmission of high-quality images and sounds, as well as remote control.



12

24/7 Operation







The tough design makes the display panel suitable for use as signage that operates all day and night in places such as restaurants, shopping malls and transportation facilities.



* In case of long time, the moving image is recommended to be displayed. If you display a still picture for an extended period, the image retention might remain on the screen. However, image retention can gradually disappear by displaying a moving images.

Fan-less Design







The fan-less design prevents malfunctions otherwise caused by dust particles brought in by the fan. This enables safe installation in crowded areas.

Built-in Speaker





The speaker is built into the rear of the display. There is no need for external speakers when using content that has a soundtrack.







Stylish Slim Design and Light Weight







Narrow bezel allows it to blend in with the installation space and gives greater visibility to the images on display. The bezel is also less noticeable in multi-screen displays, for effective large-screen applications.

A Slim Design that Fits almost any Installation Location







Wall-mount brackets and hanging fixtures in compliance with VESA specifications can also be used for flexible installation.



LFV Series





Screen Size (Diagonal)/Aspect Ratio 55-inch (1387 mm)/16:9 55-inch (1387 mm)/16:9	
Effective Display Area (W x H) 1209 x 680 mm 1209 x 680 mm 1209 x 680 mm 1209 x 680 mm 1209 x 1080 pixels 1920 x 1080 pix	
Number of Pixels (H x V) 1920 x 1080 pixels 1920 x 1080 pixels	
Response Time 12 ms (G to G) 10 ms (G to G) Dynamic Contrast Ratio 500000:1 500000:1 Viewing Angle 178°/178° 178°/178°	
Response Time 12 ms (G to G) 10 ms (G to G) Dynamic Contrast Ratio 500000:1 500000:1 Viewing Angle 178°/178° 178°/178°	
Response Time 12 ms (G to G) 10 ms (G to G) Dynamic Contrast Ratio 500000:1 500000:1 Viewing Angle 178°/178° 178°/178°	
Dynamic Contrast Ratio 500000:1 500000:1 Viewing Angle 178°/178° 178°/178°	
Viewing Angle 178°/178° 178°/178°	
Tanaga ang ang ang ang ang ang ang ang an	
Panel Surface Treatment Anti-clare treatment (Haze 44%) Anti-Reflection	
u i i i i i i i i i i i i i i i i i i i	
VIDEO In BNC x 1 BNC x 1	
Audio In (L/R) Pin Jack x 1 set (Shared with Component In) Pin Jack x 1 set (Shared with Component In)	
HDMI In HDMI Type A Connector x 1 HDMI Type A Connector x 1	
Component/RGB In BNC x 1 set BNC x 1 set	
Audio In (L/R) Pin Jack x 1 set (Shared with Video In) Pin Jack x 1 set (Shared with Video In)	
DVI-D In DVI-D 24-pin x 2 DVI-D 24-pin x 1	
Audio In (L/R) Stereo Mini Jack (M3) x 1 (Shared with PC In) Stereo Mini Jack (M3) x 1 (Shared with PC In)	
DisplayPort In DisplayPort x 1 —	
DVI-I Out — DVI-I 29-pin x 1	
PC In Mini D-sub 15-pin x 1 (Female) Mini D-Sub 15-pin x1 (Female)	
DVI-I Out	
DIGITAL LINK IN RJ45 x 1 —	
DIGITAL LINK Out RJ45 x 1 —	
USB USB (Type A) x 1 —	
Audio Out (L/R) Pin Jack x 1 set Pin Jack x 1 set	
Serial In/Out D-sub 9-pin x 1/D-sub 9-pin x 1	
IR Transmitter In/Out Stereo Mini Jack (M3) x 1/x 1 IR x 1/x 1	
LAN RJ45 x 1 (Shared with DIGITAL LINK) RJ45 x 1 (Web Browser Control Only)	
Power Requirements 220-240 V AC, 50/60 Hz 220-240 V AC, 50 Hz/60 Hz Power Consumption 330 W 320 W	
Stand-by Condition Approx. 0.5 W Approx. 0.5 W Dimensions (W x H x D) 1213 x 684 x 95 mm 1216 x 687 x 122 mm	
Carton Size (W x H x D) 1551 x 961 x 450 mm 1551 x 979 x 450 mm	
Bezel Width 2.25 mm (Left/Top), 1.25 mm (Right/Bottom) 3.4 mm (Left/Top), 1.9 mm (Right/Bottom) Bezel to Bezel 3.5 mm (Multi Screen) 5.3 mm (Multi Screen) Weight Approx. 30.0 kg Approx. 36.0 kg	
Weight Approx. 30.0 kg Approx. 36.0 kg	
Gross Weight Approx. 46.0 kg Approx. 48.0 kg	
Pitch for Wall-Hanging VESA Compliant 400 x 400 mm VESA Compliant 400 x 400 mm	
External Speaker	
Operating Environment Temperature: 0 °C to 40 °C / Humidity: 10 % to 90 % (Non Condensation)	
Storage Environment Temperature: -20 °C to 60 °C / Humidity: 10 % to 90 % (Non Condensation)	
TV DMSOIAN	
Nemote Control Kit	
Installation Mount	
Multi Window Processor ET-MWP100G ET-MWP100G	





TH-55LFV5	TH-47LFV5
55-inch (1387 mm)/16:9	47-inch (1192 mm)/16:9
LCD IPS Panel/D-LED	LCD IPS Panel/D-LED
1209 x 680 mm	1039 x 584 mm
1920 x 1080 pixels	1920 x 1080 pixels
500 cd/m ² (Typ)	500 cd/m ² (Typ)
1400:1	1400:1
10 ms (G to G)	12 ms (G to G)
500000:1	500000:1
178°/178°	178°/178°
Anti-Glare Treatment (Haze 10 %)	Anti-Glare Treatment (Haze 10 %)
 BNC	x 1
Pin Jack x 1 set (Share	d with Component In)
HDMI Type A (Connector x 1
 BNC x	1 set
Pin Jack x 1 set (Sha	ared with VIDEO In)
DVI-D 24	-pin x 1
Stereo Mini Jack (M3) x	1 (Shared with PC In)
_	-
DVI-I 29-	-pin x 1
 Mini D-Sub 15-pin x1 (Female)	
Stereo Mini Jack (M3) x	1 (Shared with DVI-D In)
-	-
-	-
-	-
Pin Jack	
D-Sub 9-pin x 1/D-Sub 9-pir	
IR x 1	
RJ45 x 1 (Web Bro	**
220-240 V AC, 50 Hz/60 Hz	220-240 V AC, 50 Hz/60 Hz
220 W	160 W
Approx. 0.5 W	Approx. 0.5 W
1216 x 687 x 122 mm	1045 x 590 x 109 mm
1551 x 979 x 450 mm	1390 x 950 x 445 mm
3.4 mm (Left/Top), 1.9 mm (Right/Bottom)	3.2mm (Left/Top), 1.7 mm (Right/Bottom)
5.3 mm (Multi Screen)	4.9 mm (Multi Screen)
Approx. 36.0 kg	Approx. 25.0 kg
Approx. 52.0 kg	Approx. 40.0 kg
VESA Compliant 400 x 400 mm	VESA Compliant 400 x 400 mm
8 Ω, 20 W [10 W + 10 W]	8 Ω, 20 W [10 W + 10 W]
Temperature: 0 °C to 40 °C / Humidit	•
Temperature: -20 °C to 60 °C / Humid	
TY-RM50VW	TY-RM50VW
TY-CF55VW50	TY-CF47VW5
TY-VK55LV1	TY-VK47LV1
ET-MWP100G	ET-MWP100G

Installation video





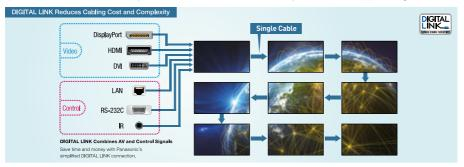
Video Wall Workflow Panasonic TY-VK55LV1

Ultra/Super Narrow Bezel LCD Display LFV Series

Video, Audio, and Control Signals Can Be Distributed by DIGITAL LINK Single Cable Daisy Chain

LFV70

The terminal board for the LFV70 Series is equipped with a DIGITAL LINK output terminal. Video, audio and control signals are combined into one DIGITAL LINK signal and can be transmitted by single cable daisy chain connection. This enables not only a multi-screen system to be configured using only displays and video sources with no need for a video splitter or other device, but also easy installation and control of multi-screen system thanks to simple cabling.



High Reliability Enables Continuous 24-Hour Operation and Portrait Installation



The use of a highly durable panel and electronic components allows continuous 24-hour operation, ideal for installation in public places, surveillance stations, etc. A built-in cooling fan automatically operates (when set to Auto) depending on the temperature. This prevents overheating in the upper screens of a multi-screen installation, which are easily subject to heating. The LFV Series can also be installed either horizontally or vertically, without any difference in panel life, so there is no effect on TCO.

* In case of long time, the moving image is recommended to be displayed. If you display a still picture for an extended period, the image retention might remain on the screen. However, image retention can gradually disappear by displaying a moving images.



USB Easy Synchronized Playing

LFV70

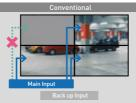
Simply connect USB memory sticks containing still contents files to a 2 x 2-unit multi-screen configuration for easy synchronized 4K signages.



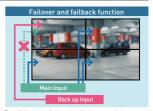
Failover and Failback Functions Support Emergency Situations

LFV70

The LFV70 Series is equipped with digital signal input terminals of two DVI-D, HDMI, DisplayPort, DIGITAL LINK, and USB. If the main video and audio signals are interrupted, the system immediately switches to alternative signals. This makes it ideal for mission critical control rooms and surveillance centres.



If the main display signal is interrupted, the image is simply cut off.



Even if the main display signal is interrupted, the system switches to a back-up signal, so the image is not cut off.

Installation Frame Simplifies Set-up

The optional Installation Mount makes it much easier to configure a video wall. There's no need for complicated display positioning, and fluctuations between installers are covered. It also saves time and cuts labor costs.

Video wall fluctuations occur when the bezels are not correctly aligned vertically and horizontally and the surfaces are not properly adjusted. Installation is quick and easy using the rigid frame, with easy adjustment using surface alignment magnets. This structure also makes the displays easier to remove when performing maintenance.



The rigid frame is connected, so there is no need for positioning adjustment.

LFV70 LFV50 LFV5

Automatic adjustment by surface alignment magnets suppresses surface shifting

*For 55-inch TY-VK55LV1 For 47-inch TY-VK47LV1

Wide Viewing Angle for Sharper Images

Anti-Glare (AG) treatment Panel

The AG layer scatters light reflected from the sun or illumination to reduce glare. This provides greater visibility. It is ideal for use in surveillance stations and public facilities



LFV70

IPS Panel

LFV70

LFV70

No information is lost when viewed from right or left angles, and images are clear and easy to see.



Ultra Narrow Bezel with 3.5 mm* Thinness

The ultra-narrow bezel results in joints that are only 3.5 mm* wide for video wall installations. Even in large-screen configurations, the screen borders can barely be seen, so images are powerful and natural.

Note: Bezel-to-bezel distance means the combined top and bottom (or left and right) bezel width of adjacent displays in multi-screen configuration. The gap between displays is not included.



TH-55LEV70 only

Pre-calibration

Calibration Functions Support Multi-Screen Installation

Video Wall Manager Software



LFV70 LFV50

Colour differences can develop between displays as time passes after multi-screen installation. This new Video Wall Manager Software supports colour sensors for Calibration. It lets you adjust colours while using your existing calibration sensor.

The colour is adjusted on the LFV Series when it is shipped from the factory so there is no adjustment necessary during installation, which greatly shortens the time required for multi-screen installation. Colour differences between the displays are also suppressed in order to display natural-appearing images.

* In some cases, visual adjustment is necessary during multi-screen installation.

Video Wall Manager Software and Auto Display Adjustment Upgrade Kit

LFV70



Panasonic's free Video Wall Manager software can be used with LFV Series displays. With this software, you can calibrate display colour using a colour sensor (optional), adjust display settings, and control and manage data via PC. If you upgrade this software with an optional TY-VUK10 Auto Camera Adjustment Kit, you can adjust brightness and colour among multiple displays automatically using a compatible camera (optional) (Nikon D5200/D5300)*.

* With normal zoom lens only.







White Balance Control



Completely Uniform Image

Supported Cameras *LEV70 Only USB Nikon D5200, D5300

Auto Display Adjustment Upgrade Kit: http://panasonic.net/prodisplays/products/tv-vuk10/index.html

LFX Series





	Model no.	TH-47LFX60	TH-47LFX6N	
	Screen Size (Diagonal)/Aspect Ratio	47-inch (1192 mm)/16:9	47-inch (1192 mm)/16:9	
	Panel Type	LCD IPS Panel/D-LED	LCD IPS Panel/D-LED	
≻	Effective Display Area (W x H)	1039 x 584 mm	1039 x 584 mm	
F	Number of Pixels (H x V)	1920 x 1080 pixels	1920 x 1080 pixels	
DISPLAY	Brightness	2000 cd/m² (Typ)	1200 cd/m ² (Typ)	
□	Contrast Ratio	1300:1	1300:1	
	Response Time	10 ms (G to G)	10 ms (G to G)	
	Viewing Angle	178°/178°	178°/178°	
	VIDEO In	-		
	Audio In (L/R)	-	_	
	HDMI In	HDMI Type A Connector x 1		
	Component/RGB In	_	_	
	Audio In (L/R)	-	_	
ERMINAL	DVI-D In	DVI-D 2	4-pin x 1	
₹	Audio In (L/R)	Stereo Mini Jack (M3)	x 1 (Shared with PC In)	
Ë	PC In	Mini D-Sub 15-	pin x1 (Female)	
_	Audio In (L/R)	Stereo Mini Jack (M3) x 1 (Shared with DVI-D In)		
	Audio Out (L/R)	Pin Jack x 1 set		
	DIGITAL LINK	RJ45 x 1 (Shared with LAN)		
	Serial In	D-Sub 9-pin x 1, RS-232C Compatible		
	LAN	RJ45 x 1 100BASE-TX, Compatible wit	h PJLink™ (Shared with DIGITAL LINK)	
	Power Requirements	220-240 V AC, 50 Hz/60 Hz	220-240 V AC, 50 Hz/60 Hz	
	Power Consumption	370 W	270 W	
	Power Off Condition	Approx. 0.3 W	Approx. 0.3 W	
	Stand-by Condition	Approx. 0.5 W	Approx. 0.5 W	
	Outdoor Mode On	Approx. 41 W	Approx. 41 W	
	Network Stand-by Mode	Approx. 16 W	Approx. 16 W	
	Dimensions (W x H x D)	1162 x 706 x 216 mm	1162 x 706 x 216 mm	
	Carton Size (W x H x D)	1308 x 851 x 323 mm	1308 x 851 x 323 mm	
GENERAL	Bezel Width	32 mm	32 mm	
ä	Weight	Approx. 47.0 kg	Approx. 47.0 kg	
GE	Gross Weight	Approx. 55.0 kg	Approx. 55.0 kg	
	Pitch for Wall-Hanging	VESA Compliant 400 x 400 mm	VESA Compliant 400 x 400 mm	
	Built-in Speakers	_	_	
	Direct Sunlight Capability	Yes (Built-in Air Cooling System)	Yes (Built-in Air Cooling System)	
	Dust and Water Resistant Level	IP55	IP55	
	Operating Environment*1	Temperature: -20 °C*2 to 50 °C / Humidity: 20 % to 80 % (Non Condensation)	Temperature: -20 °C*2 to 50 °C / Humidity: 20 % to 80 % (Non Condensation)	
	Storage Environment	Temperature: -20 °C to 60 °C / Humidity: 20 % to 80 % (Non Condensation)	Temperature: -20 °C to 60 °C / Humidity: 20 % to 80 % (Non Condensation)	
	Replacement Air Filter	TY-AF60STD	TY-AF60STD	
OPTIONS	Digital Interface Box	ET-YFB100G	ET-YFB100G	
PTI	DIGITAL LINK Switcher	ET-YFB200G	ET-YFB200G	
0	Early Warning Software	ET-SWA100	ET-SWA100	

^{*1:} Don't use in places where the presence of corrosive gases or salt damage area. *2: When used in Outdoor mode.

Dust and Water LFX IP- 5 5 Resistance Performance -Ideal for Outdoor Installation **Dust Resistance** Water Resistance Level of water resistance Level of protection from dust particles IP level dust and water resistant Degree of Protection Degree of Protection Level Level performance provides tough durability in harsh conditions. Protected against dust limited ingress 5 Protected against water jet. (no harmful deposit) * What is IP?: This denotes the degree of dust and water resistance. IP is an abbreviation of the international standard Ingress Protection. (IEC60529)

High-Brightness 2000-cd/m² Model with Wide-Viewing-Angle IPS Panel and LED Backlight

Images are clear even in brightly lit places. Full 2000 cd/m²* brightness maintains excellent visibility under direct sunlight. This makes the LFX ideal for installation in drive-through lanes. And because the brightness isn't affected by external light, information such as menu items and prices remain clear and easy to read.

* TH-47LFX60 only.

Forced Air-Cooling System Helps to Prevent Blackouts and Dew Condensation

Outside air is brought into the cabinet to produce an airflow between the front glass and the LCD panel. This suppresses internal

temperature rises and prevents blackouts when the display is installed outdoors. It also serves as a countermeasure against condensation.









The LFX operates stably even outdoors under direct sunlight.

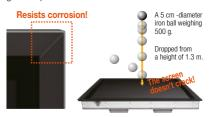
Highly Durable Display Resists Temperature Changes and the Summer Sun

Featuring an operating temperature range of -20 $^{\circ}\text{C}^{\star1}$ to 50 $^{\circ}\text{C}$, performance remains unchanged even in cold and hot climates.

*1: When used in Outdoor mode.

Aluminum Cabinet and Tempered Glass

The aluminum cabinet strongly resists corrosion. In addition, tempered glass ensures rugged strength against impacts.



High Reliability Enables Continuous 24-Hour Operation

The use of a highly durable panel and electronic components allows continuous 24-hour operation, ideal for installation in 24/7 stores, drive-thrus, public places, etc.

Supporting Stable Operation — Early Warning Software (ET-SWA100)

Early Warning Software monitors the status of display connected to an intranet and Informs you when an abnormality is detected or predicted, and when there are symptoms of trouble. The minimizes display downtime to support more stable operation.

Feature video



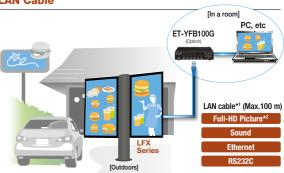


Outdoor Tough Signage Full HD LCD Display video

DIGITAL LINK for Transmission of Video, Audio and Control Signals for up to 100 m with a Single LAN Cable

Only a single LAN cable*1 is required to transmit uncompressed HD video, audio and control signals for a distance of up to 100 m. This enables indoor installation of the PC and other devices connected to the display at an outdoor location in order to protect the PC and devices from rain and dust. Since only one cable needs to be connected between the PC and panel, cable routing work is quick and easy. Because a control signal can also be sent simultaneously, it is easy to upgrade the system by combining it with the optional ET-YFB100G Digital Interface Box.

- *1: Use an STP cable of CAT5e or higher.
- *2: WUXGA (1920 × 1200 pixels) compatible.



LFB Series





	Model no.	TH-80LFB70	TH-65LFB70	
	Screen Size (Diagonal)/Aspect Ratio	80-inch (2032 mm)/16:9	65-inch (1638 mm)/16:9	
	Panel Type	LCD VA Panel/E-LED	LCD VA Panel/E-LED	
>	Effective Display Area (W x H)	1771 x 996 mm	1428 x 803 mm	
F	Number of Pixels (H x V)	1920 x 1080 pixels	1920 x 1080 pixels	
DISPLAY	Brightness	350 cd/m² (Typ)	350 cd/m² (Typ)	
О	Contrast Ratio	5000:1	4000:1	
	Response Time	4 ms (G to G)	6.5 ms (G to G)	
	Viewing Angle	176°/176°	178°/178°	
麗	Detection Method	Infrared Blocking Detection Method	Infrared Blocking Detection Method	
夏	PC Connection Port	USB (3.0 Compliant)	USB (3.0 Compliant)	
	VIDEO In	BNC		
	Audio In (L/R)	Stereo Mini Jack (M3) x 1 (Sha	ared with Component/RGB In)	
	HDMI In	HDMI Type A	Connector x 2	
	Component/RGB In	BNC x		
	Audio In (L/R)	Stereo Mini Jack (M3) x 1 (Shared with VIDEO In)		
	DVI-D In	DVI-D 24-pin (Digital) x 1		
A	Audio In (L/R)	Stereo Mini Jack (M3)		
ERMINAL	PC In), Plug & Play (VESA DDC 2B)	
臣	Audio In (L/R)	` '	1 (Shared with DVI-D In)	
1	PC Out	Mini D-Sub		
	USB A		x 1 (For Memory Viewer)	
	USB B		or x 1 (For Touch Panel)	
	Serial	D-Sub 9-pin x 1 (male) for external control, RS-232C Compatible		
	DIGITAL LINK LAN	RJ45 x 1 (Shared with LAN) RJ45 x 1, 100BASE-TX, Compatible with PJLink™ (Shared with DIGITAL LINK)		
	= " :		,	
	Function Slot Power Requirements	220-240 V AC, 50/60 Hz	2.0 X 1 220-240 V AC, 50/60 Hz	
	Power Consumption	350 W	215 W	
	Power Off Consumption	Approx. 0.3 W	Approx. 0.3 W	
	Stand-by Condition	Approx. 0.5 W	Approx. 0.5 W	
	Dimensions (W x H x D)	1868 x 1093 x 104 mm	1517 x 892 x 106 mm	
	Carton Size (W x H x D)	2075 x 1319 x 404 mm (TH-80LFB70W)	1720 x 1027 x 286 mm (TH-65LFB70W)	
		2069 x 1315 x 400 mm (TH-80LFB70E)	1714 x 1023 x 282 mm (TH-65LFB70E)	
AL.	Bezel Width	43 mm	39 mm	
GENERAL	Weight	Approx. 84.0 kg	Approx. 58.0 kg	
Ë	Gross Weight	Approx. 103.0 kg	Approx. 68.0 kg	
Θ.	Pitch for Wall-Hanging	VESA Compliant 400 x 400 mm	684 x 300 mm	
	Protective Glass Thickness	Approx. 4 mm/Anti-Glare	Approx. 3.2 mm/Anti-Glare	
	Built-in Speaker	20 W [10 W + 10 W]	20 W [10 W + 10 W]	
	External Speaker	8 Ω, 20 W [10 W + 10 W] (10 % THD)	8 Ω, 20 W [10 W + 10 W] (10 % THD)	
	Operating Environment		y: 20 % to 80 % (Non Condensation)	
	Storage Environment	Temperature: -20 °C to 60 °C, Humid	ity: 20 % to 80 % (Non Condensation)	
	Pedestal	TY-ST65P20	TY-ST65P20	
	Wall-hanging Bracket	TY-WK70PV50 (Vertical)	TY-WK65PR20 (Vertical)	
.0	Wall-hanging Bracket (Angled)	_	_	
OPTIONS	Ceiling-hanging Bracket	_	_	
ΙĔ	Mobile Stand	TY-ST80LF70	TY-ST65PB2	
O.P.	Easy Wireless Stick	ET-UW100	ET-UW100	
	Digital Interface Box	ET-YFB100G	ET-YFB100G	
	DIGITAL LINK Switcher	ET-YFB200G	ET-YFB200G	
	Early Warning Software	ET-SWA100	ET-SWA100	
FUNCTION BOARD	HD-SDI Terminal Board HD-SDI Terminal Board with Audio	TY-FB9HD	TY-FB9HD	
BOA	Dual Link HD-SDI Terminal Board Dual Link HD-SDI Terminal Board	TY-FB10HD	TY-FB10HD	
NO	Dual Link HD-SDI Terminal Board Dual HDMI Terminal Board	TY-FB11DHD	TY-FB11DHD	
E	BNC Dual Video Terminal Board	TY-FB10HMD TY-FB9BD	TY-FB10HMD TY-FB9BD	
氲	DVI-D Terminal Board	TY-FB9BD	TY-FB9BD	
	DVI-D Terminal board	IT-FBIIDU	ווי-רפווטט	



TH-50LFB70
50-inch (1257 mm)/16:9
LCD VA Panel/E-LED
1095 x 616 mm
1920 x 1080 pixels
350 cd/m² (Typ)
5000:1
6.5 ms (G to G)
176°/176°
Infrared Blocking Detection Method
USB (3.0 Compliant)
BNC x 1
 Stereo Mini Jack (M3) x 1 (Shared with Component/RGB In)
HDMI Type A Connector x 2
BNC x 1 set
 Stereo Mini Jack (M3) x 1 (Shared with VIDEO In)
DVI-D 24-pin (Digital) x 1
 Stereo Mini Jack (M3) x 1 (Shared with PC In)
 Mini D-Sub 15-pin x1 (Female), Plug & Play (VESA DDC 2B)
Stereo Mini Jack (M3) x 1 (Shared with DVI-D In) Mini D-Sub 15-pin x1
TYPE A USB Connector × 1 (For Memory Viewer)
TYPE B USB Connector x 1 (For Touch Panel)
D-Sub 9-pin x 1 (male) for external control, RS-232C Compatible
RJ45 x 1 (Shared with LAN)
RJ45 x 1, 100BASE-TX, Compatible with PJLink™ (Shared with DIGITAL LINK)
SLOT2.0 x 1
220-240 V AC, 50/60 Hz
140 W
Approx. 0.3 W
Approx. 0.5 W
1185 x 705 x 103 mm
1387 x 839 x 286 mm (TH-50LFB70W)
1385 x 836 x 284 mm (TH-50LFB70E)
39 mm
Approx. 33.0 kg
Approx. 40.0 kg
400 x 300 mm
Approx. 2.5 mm/Anti-Glare
20 W [10 W + 10 W]
8 Ω, 20 W [10 W + 10 W] (10 % THD)
Temperature: 0 °C to 40 °C, Humidity: 20 % to 80 % (Non Condensation)
Temperature: -20 °C to 60 °C, Humidity: 20 % to 80 % (Non Condensation)
TY-ST42P50
TY-WK42PV20 (Vertical)
TY-WK42PR20 (Angled)
TY-CE42PS20
TY-ST50PB2/TY-ST58PF20
ET-UW100
ET-YFB100G
ET-YFB200G
ET-SWA100
TY-FB9HD
TY-FB10HD
TY-FB11DHD
TY-FB10HMD
TY-FB9BD
TY-FB11DD

Feature videos





Built-in Whiteboard Function





Whiteboard Software Ver.5 for PC





Introduction of Panasonic Wireless Solution

LFC Series





	Model no.	TH-80LFC70	TH-65LFC70	
DISPLAY	Screen Size (Diagonal)/Aspect Ratio	80-inch (2032 mm)/ 16:9	65-inch (1638 mm)/16:9	
	Panel Type	LCD VA Panel/E-LED	LCD VA Panel/E-LED	
	Effective Display Area (W x H)	1771 x 996 mm	1428 x 803 mm	
	Number of Pixels (H x V)	1920 x 1080 pixels	1920 x 1080 pixels	
	Brightness	350 cd/m² (Typ)	350 cd/m² (Typ)	
	Contrast Ratio	5000:1	4000:1	
	Response Time	4 ms (G to G)	6.5 ms (G to G)	
	Viewing Angle	176°/176°	178°/178°	
	VIDEO In	BNC	x 1	
	Audio In (L/R)	Stereo Mini Jack (M3) x 1 (Sha	ared with Component/RGB In)	
	HDMI In	HDMI Type A	Connector x 2	
	Component/RGB In	BNC x	1 set	
	Audio In (L/R)	Stereo Mini Jack (M3) x	1 (Shared with VIDEO In)	
٠,	DVI-D In	DVI-D 24-pin (Digital) x 1		
NAI	Audio In (L/R)	Stereo Mini Jack (M3) x 1 (Shared with PC In)		
≣	PC In	Mini D-Sub 15-pin x1 (Female), Plug & Play (VESA DDC 2B)	
TERMINAL	Audio In (L/R)	Stereo Mini Jack (M3) x	1 (Shared with DVI-D In)	
_	PC Out	Mini D-Sub		
	USB	TYPE A USB Connector	× 1 (For Memory Viewer)	
	Serial	D-Sub 9-pin x 1 (male) for extern	nal control, RS-232C Compatible	
	DIGITAL LINK	RJ45 x 1 (Shared with LAN)		
	LAN	RJ45 x 1, 100BASE-TX, Compatible with PJLink™ (Shared with DIGITAL LINK)		
	Function Slot	SLOT2		
	Power Requirements	220-240 V AC, 50/60 Hz	220-240 V AC, 50/60 Hz	
	Power Consumption	345 W	210 W	
	Power off Consumption	Approx. 0.3 W	Approx. 0.3 W	
	Stand-by Condition	Approx. 0.5 W	Approx. 0.5 W	
	Dimensions (W x H x D)	1868 x 1093 x 99 mm	1484 x 859 x 97 mm	
	Carton Size	2075 x 1319 x 404 mm (TH-80LFC70W)	1720 x 1027 x 286 mm (TH-65LFC70W)	
AL.		2069 x 1315 x 400 mm (TH-80LFC70E)	1714 x 1023 x 282 mm (TH-65LFC70E)	
GENERAL	Bezel Width	45 mm	25 mm	
Ë	Weight	Approx. 83 kg	Approx. 55 kg	
·	Gross Weight	Approx. 101 kg	Approx. 64 kg	
	Pitch for Wall-Hanging	VESA Compliant 400 x 400 mm	684 x 300 mm	
	Protective Glass Thickness	Approx. 4 mm/Anti-Glare	Approx. 3.2 mm/Anti-Glare	
	Built-in Speaker	20 W [10 W + 10 W]	20 W [10 W + 10 W]	
	External Speaker	8 Ω, 20 W [10 W + 10 W] (10 % THD)	8 Ω, 20 W [10 W + 10 W] (10 % THD) y: 20 % to 80 % (Non Condensation)	
	Operating Environment Storage Environment	Temperature: -20 °C to 40 °C, Humidi		
	Pedestal	TY-ST65P20	TY-ST65P20	
	Wall-hanging Bracket	TY-WK70PV50 (Vertical)	TY-WK65PR20 (Vertical)	
	Wall-hanging Bracket (Angled)		— (Vertical)	
S	Ceiling-hanging Bracket (Aligied)	_	_	
OPTIONS	Mobile Stand	TY-ST80LF70	TY-ST65PB2	
ΡT	Easy Wireless Stick	ET-UW100	ET-UW100	
0	Digital Interface Box	ET-YFB100G	ET-YFB100G	
	DIGITAL LINK Switcher	ET-YFB200G	ET-YFB200G	
	Early Warning Software	ET-SWA100	ET-SWA100	
	HD-SDI Terminal Board	TY-FB9HD	TY-FB9HD	
FUNCTION BOARD	HD-SDI Terminal Board with Audio	TY-FB10HD	TY-FB10HD	
BO	Dual Link HD-SDI Terminal Board	TY-FB11DHD	TY-FB11DHD	
NOI	Dual HDMI Terminal Board	TY-FB10HMD	TY-FB10HMD	
NCT	BNC Dual Video Terminal Board	TY-FB9BD	TY-FB9BD	
교	DVI-D Terminal Board	TY-FB11DD	TY-FB11DD	
		I		

Network



TH-50LFC70
50-inch (1257 mm)/16:9
LCD VA Panel/E-LED
1095 x 616 mm
1920 x 1080 pixels
350 cd/m² (Typ)
5000:1
6.5 ms (G to G)
176°/176°
 BNC x 1
Stereo Mini Jack (M3) x 1 (Shared with Component/RGB In)
HDMI Type A Connector x 2
 BNC x 1 set
Stereo Mini Jack (M3) x 1 (Shared with VIDEO In)
 DVI-D 24-pin (Digital) x 1
Stereo Mini Jack (M3) x 1 (Shared with PC In)
 Mini D-Sub 15-pin x1 (Female), Plug & Play (VESA DDC 2B)
Stereo Mini Jack (M3) x 1 (Shared with DVI-D In)
Mini D-Sub 15-pin x1
TYPE A USB Connector × 1 (For Memory Viewer)
D-Sub 9-pin x 1 (male) for external control, RS-232C Compatible
RJ45 x 1 (Shared with LAN)
RJ45 x 1, 100BASE-TX, Compatible with PJLink™ (Shared with DIGITAL LINK)
SLOT2.0 x 1
220-240 V AC, 50/60 Hz
135 W
Approx. 0.3 W
Approx. 0.5 W
1151 x 672 x 94 mm
1387 x 839 x 286 mm (TH-50LFC70W) 1385 x 836 x 284 mm (TH-50LFC70E)
25 mm
Approx. 30 kg
Approx. 38 kg
400 x 300 mm
Approx. 2.5 mm/Anti-Glare
20 W [10 W + 10 W]
8 Ω, 20 W [10 W + 10 W] (10 % THD)
Temperature: 0 °C to 40 °C, Humidity: 20 % to 80 % (Non Condensation)
Temperature: -20 °C to 60 °C, Humidity: 20 % to 80 % (Non Condensation)
TY-ST42P50
TY-WK42PV20 (Vertical)
TY-WK42PR20 (Angled)
TY-CE42PS20
TY-ST50PB2/TY-ST58PF20
ET-UW100
ET-YFB100G
ET-YFB200G
ET-SWA100
TY-FB9HD
TY-FB10HD
TY-FB11DHD
TY-FB10HMD
TY-FB9BD
TY-FB11DD
-

Feature video





Introduction of Panasonic Wireless Solution

Multi Touch Screen LCD Displays LFB70 Series/ Network LCD Displays LFC70 Series

Quick-Start Whiteboard

LFB70

Start working on the built-in whiteboard instantly—just switch on the display. You can draw straight or freehand lines, and change line thickness, colour, and background using the tool palette. To switch input sources, picture settings, and volume, swipe the edge of the screen to display the main menu—no remote control necessary.



Write and Draw On Media from External Devices

LFB70

You can write on almost any media you like, including video and still images. Swipe to bring up the main menu, display content from your external device, and start making notes. These dynamic multi-media capabilities make it easy for teams to share information and contribute ideas.

Easy Save and Share

LFB70

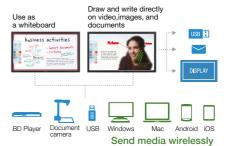
Produce up to 100 pages of work on the whiteboard and save them to the built-in memory¹¹ or USB thumb drive as JPEG image files. You can also copy data stored on internal memory to a USB drive, or send your pages as image files directly from the screen via email*². Keeping everyone in the loop is simple.

Easy and Intuitive Operation



Four-point multi-touch functionality makes it easy to resize and move graphics around on your documents. The included Stylus Pen and Eraser accessory is a convenient way to write large amounts of text. So simple to use, even for children and less technically experienced presenters.





Whiteboard Software for PC Extends Your Capabilities

LFB70

Whiteboard Software for PC offers extra functionality for power users. As well as adding extra presentation tools and a PowerPointR Link mode to easily import and modify PowerPoint files, the application's six-point touch interface lets up to six people write and draw simultaneously. Other highlights include:

- $\bullet \ \, \text{Three modes of operation} \\ ^{\star 3} \ (\text{Whiteboard Function, PowerPoint} \\ ^{\circledcirc} \ \text{Link Mode, and Desktop Operation}) \\$
- More presentation tools*3 (Loupe, Spotlight, Shade, Fade-out Marker)
- Screen video recorder function*3
- · Image capture
- · Image import (JPEG, PNG, BMP)
- Start-up from external memory*3





Wireless and USB Connectivity





Miracast™ for Instant Wireless Sharing

Transmit documents, Full-HD video, images, and audio from compatible Android devices and Windows PCs to the big screen with Miracast™ — the latest wireless standard that doesn't require software or complicated setup. With no cables, fast connection, and high bandwidth, Miracast™ makes it easy for everyone to contribute.





Instant Playback of Content via USB

Playing back Full-HD video, still images, and digital documents from USB storage devices couldn't be easier. Just insert the memory device into the display's USB port and commence your presentation without having to first connect a PC. The USB Memory Viewer app enables image (JPEG, BMP) and video (WMV, AVI, MOV, MP4, MPG) selection from handy thumbnail previews.

Wireless Apps for iOS/Android Devices and PCs

A free iOS/Android app conveniently displays content from iPod touch®, iPhone®, iPad®, and Android devices, on the screen, with no cables and no hassle, For PC users, Wireless Manager ME 6.2*4 wirelessly transmits a variety of media (including audio*5) from your computer to the display. It includes a Multi-Live mode to facilitate the display of content from up to 16 PCs or iOS/Android devices simultaneously. Alternatively you can plug an Easy Wireless Stick (ET-UW100)*6 into your computer's USB port to send content wirelessly.

4-Window Multi





16-Window Index*7

10 TTIII GOTT III GOX												
AAA			TANK.									
AAAA	AAA		AAA									
			AAA									
	4											





System Flexibility

DIGITAL LINK

DIGITAL LINK transmits uncompressed Full HD video, audio, and control commands through a single CAT5e cable for up to 100 m (328 ft).

Connect all your source devices to an optional Digital Interface Box (ET-YFB100G) and use just one cable to link your display. This simplifies installation and saves on cabling costs.



Easily Connect a Second Display

Use a VGA cable to mirror*8 content on a second display or projector — even the notes added to documents, images, or video during your presentation. This dual-display capability makes both the LFB70 and LFC70 Series ideal for use in lager venues.

Supported Inputs: HDMI/DVI/PC/Memory Viewer/Whiteboard



Other Features

- Expand and Customize with SLOT2.0
- PJLink™ Compliant
- Picture-in-Picture Capability
- Built-in Speaker
- Toughened Non-Reflective Glass

*1: Built-in memory ON/OFF is included. When OFF is selected, only one whiteboard page can be created. *2: Can be sent as JPEG format only. Does not support mail servers using SSL or STARTTLS. "3: For Windows® only, "4: Supported by Windows Vista®/Windows® 7/Windows® 8.1 and Macintosh (Mac OS X v10.6/v10.7/v10.8/v10.9). "5: Windows Vista®, Windows® 7 and Windows® 8.1 users must log in using the Administrator's account. When a Windows® 7-equipped computer is first used, the sound driver may require adjustment. *6: The ET-UW100 cannot transfer audio files. Only the 16-Window Index Style can be used in Multi-Live Mode. The ET-UW100 is available in the following countries and regions as of October 2013: North America, England, Germany, France, Spain, Italy, Belgium, Austria, Sweden, Norway, Denmark, Switzerland, Holland, Finland, Portugal, Greece, Australia, and Japan. A firmware update is necessary before using the ET-UW100. For more information, please visit our Professional Display global website at http://panasonic.net/prodisplays/*7: When using the [M-DIRECT] or [S-DIRECT] setting for your display, you can connect with up to 10 PCs at the same time in Multi-Live mode, *8: Supports 1080/60p signal only.

Note: Images on screen are simulated. Use of this product shall be in compliance with all relevant and applicable copyright protection laws. Data or work entered by the user into the Product's external inputs (including but not limited to motion pictures and photography) shall be the creation of the user (excluding quoting) or shall be authorized for use by the author(s) of the data or work. Panasonic has no right or authority to grant the product user any licence, rights, and titles to use, modify, copy, or distribute, etc., any data or work not created by the user or used with express permission of the data or work's author(s).

LFE Series





	Model no.	TH-65LFE8	TH-55LFE8											
	Screen Size (Diagonal)/Aspect Ratio	65-inch (1638 mm)/16:9	55-inch (1387 mm)/16:9											
	Panel Type	LCD VA Panel/E-LED	LCD IPS Panel/D-LED											
>-	Effective Display Area (W x H)	1428 x 803 mm	1209 x 680 mm											
DISPLAY	Number of Pixels (H x V)	1920 x 1080 pixels	1920 x 1080 pixels											
ISF	Brightness	350 cd/m ²	350 cd/m ²											
۵	Contrast Ratio	5000:1	1200:1											
	Response Time	6.5 ms (G to G)	9 ms (G to G)											
	Viewing Angle	176°/176° (CR≧20)	178°/178° (CR≧20)											
	VIDEO In	4-pole Mini	4-pole Mini Jack (M3) x 1											
	Audio In(L/R)	_	_											
	HDMI In	HDMI TYPE-A Connector x 2*	*VIERA LINK is not Supported.											
	Component/RGB In	_	–											
	Audio In (L/R)	_	_											
_	DVI-D In	DVI-D 24												
TERMINAL	Audio In (L/R)	Stereo Mini Jack (M3):	,											
₹	PC In		Mini D-sub 15-pin x 1											
岜	Audio In (L/R)	Stereo Mini Jack (M3) x 1 (Shared with DVI-D In)												
	PC Out	-												
	USB	USB 2.0 Type-A connector x 1												
	Serial	D-sub 9-pin x 1, RS-232C Compatible												
	DIGITAL LINK	_												
	LAN	RJ45 x 1 10BASE-T/100BASE-TX, Compatible with PJLink™												
	Function Slot	-	_											
	Power Requirements	220-240 V AC, 50 Hz/60 Hz	220-240 V AC, 50 Hz/60 Hz											
	Power Consumption	160 W	170 W											
	On Mode Average Power Consumption*1	115 W	130 W											
	Power off Condition	Approx. 0.3 W	Approx. 0.3 W											
	Stand-by Condition	Approx. 0.5 W	Approx. 0.5 W											
_	Dimensions (W x H x D)	1451 x 829 x 62 mm	1239 x 712 x 62 mm											
GENERAL	Carton Size	1667 x 1052 x 280 mm	1365 x 864 x 185 mm											
빌	Bezel Width	7.5 mm (Left/Right/Top), 10.5 mm (Bottom)	12.6 mm (Left/Right/Top), 14.5 mm (Bottom)											
95	Weight	Approx. 36.2 kg	Approx. 16.0 kg											
	Gross Weight	Approx. 47.0 kg	Approx. 24.0 kg											
	Pitch for Wall-Hanging	· ·	t 400 x 400 mm											
	Built-in Speaker	20 W [10W + 10) W] (10% IHD)											
	External Speaker	-	-											
	Operating Environment		ty: 20 % to 80 % (Non Condensation)*3											
	Storage Environment	•	lity: 20 % to 80 % (Non Condensation)*3											
SWOIL	Pedestal	TY-ST65PE8	TY-ST43PE8											
9	Early Warning Software	ET-SWA100	ET-SWA100											

^{*1} Based on IED 62087 Ed.2 measurement method.

^{*2} Environmental temperature to use this unit at high altitudes (1400 m and higher and below 2800 m above sea level): 0 °C to 35 °C

^{*3} Depending on the temperature or humidity conditions, uneven brightness may be observed. This is not a malfunction.







TH-48LFE8	TH-43LFE8
48-inch (1209 mm)/16:9	43-inch (1079 mm)/16:9
LCD VA Panel/D-LED	LCD VA Panel/D-LED
1054 x 592 mm	940 x 529 mm
1920 x 1080 pixels	1920 x 1080 pixels
350 cd/m ²	350 cd/m ²
4000:1	3000:1
8 ms (G to G)	6.5 ms (G to G)
178°/178° (CR≧20)	178°/178° (CR≧10)
 4-pole Mini	Jack (M3) x 1
-	_
HDMI TYPE-A Connector x 2*	*VIERA LINK is not Supported.
 -	_
-	_
 DVI-D 2	4-pin x 1
	x 1 (Shared with PC In)
 Mini D-sub	
Stereo Mini Jack (M3) x	1 (Shared with DVI-D In)
-	-
USB 2.0 Type-	
D-sub 9-pin x 1, RS	S-232C Compatible
-	-
RJ45 x 1 10BASE-T/100BASE	-TX, Compatible with PJLink™
	000 040 7/40 2011 (00 11
220-240 V AC, 50 Hz/60 Hz 150 W	220-240 V AC, 50 Hz/60 Hz 135 W
150 W	95 W
Approx. 0.3 W	Approx. 0.3 W
Approx. 0.5 W	Approx. 0.5 W
1082 x 624 x 62 mm	969 x 560 x 61 mm
1192 x 773 x 171 mm	1070 x 696 x 159 mm
11.9 mm (Left/Right/Top), 14.7 mm (Bottom)	11.9 mm (Left/Right/Top), 14.9 mm (Bottom)
Approx. 11.5 kg	Approx. 8.7 kg
Approx. 17.0 kg	Approx. 14.0 kg
VESA Complian	
·	OW (10% THD)
20 11 11011 110	- · · · · · · · · · · · · · · · · · · ·
Temperature: 0 °C to 40 °C*2 / Humidi	ty: 20 % to 80 % (Non Condensation)*3
· ·	dity: 20 % to 80 % (Non Condensation)*3
TY-ST43PE8	TY-ST43PE8
ET-SWA100	ET-SWA100

Stylish LFE8 Professional Displays Hit the Cost-to-Performance Sweet Spot

Installs in Just About Any Space

This slim design allows effective space utilization in stores, showrooms and conference rooms. With a depth of less than 62 mm, it is also not oppressive when mounted on a wall. Available in four sizes: 65, 55, 48, and 43 inches.



The Slim Bezel Enhances Viewing and Replacement

The bezel is about the same width all around the perimeter. On the 65-inch model, the bezel is only 7.5 mm wide on the top and both sides, and 10.5 mm on the bottom. In addition, when replacing, for example, a 60-inch PDP TV, a larger, 65-inch model can fit into almost the same space.



* Compared with the previous 60-inch model.

Simple Signage Operation with No Set-top Box

The LFE8 Series features a USB media player. Signage operation is possible by simply inputting the desired content via USB, eliminating the need for a set-top box. Both videos and still images can be displayed, so a wide variety of original signage content can be used.

[Notes]

- The maximum size of file is 2 GB.
- You cannot play the files which are protected by Digital Rights Management (DRM).
- . Both an image and the sound choose support form.
- Don't support reproduction of only an audio file.

[Applicable device]

- Devices with security feature are not supported.
- Devices not formatted with FAT16 or FAT32 cannot be used.
- . The maximum memory size of USB is 32 GB.





Connecting more than one unit with LAN cable reproduces files in USB memory simultaneously. One of the units becomes Master, and the others Slaves.

'For Media Player, provide the following files in USB memory. Play file / Scenario / File list

Choose the Installation to Match Your Application

The LFE8 Series is often used vertically for menu boards and town guide displays, and can be mounted in landscape, portrait, or multi-screen configuration. This provides information that is easy to see even in relatively high places inside the store, and increases mounting possibilities.



Portrait



*Tilt 0-20 degrees forward with landscape setting



Multi Display

Built-in Speakers Are Convenient for Videoconferences

The LFE8 Series features 10 W + 10 W built-in speakers. This eliminates the need for external speakers when displaying content with a sound track or when holding videoconferences. There is also no need to consider the speakers when setting up the display.



Increased Signal Support for a Wide Variety of Content

Compared to the LFE7 Series, the number of signals supported by the LFE8 Series has been increased by 25 to provide a total of 59. This lets you display the content of various formats. It also saves labor, not only for signage use, but also for reproducing materials in meeting rooms by eliminating the need to convert materials in advance.

Applicable input signals

Component/Video	PC
18 signals	59 signals
+2 signals	+25 signals

*Compared to the LFE7 Series.

Multi Monitoring & Control Software Compatible

This free Panasonic original software enables you to monitor and control up to 2048 devices over a LAN network from a single PC. As a monitoring function, the status of multiple devices can be listed in groups, and then detailed information on each devices can be separately displayed. Even more detailed information can be obtained by adding Early Warning Software (paid). As a control function, control commands such as power ON/OFF, input switching and command inputs can be executed, and a schedule function can be used.



^{*}Download Software from Global Website: http://panasonic.net/prodisplays/download/software/index.html

Early Warning Software Compatible

Combination with a network that includes Early Warning Software also allows remote monitoring of the panel's usage condition for cost-saving operation.

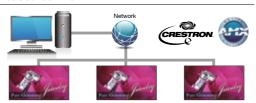
Early Warning Software: http://panasonic.net/prodisplays/products/ et-swa100/index.html

Monitoring display and projectors



A LAN Control function for Internet-based control

This function is highly convenient for operating signage for multiple displays. Control is performed from a PC over a LAN network. General-purpose LAN cabling is used, and the PC allows troubleshooting if an error should occur, for immediate response.



Panasonic professional displays at work in a variety of field and location.

Moesgaard Museum, Denmark

LFE Series TH-55LF6W x 17

How Panasonic's Visual Systems are entertaining three generations of visitors at Denmark's newly opened cultural historical museum in Aarhus

Helping put life in to items from the past

The museum installed five PT-DZ680 projectors with short throw lenses. Using reverse projection and the projector's in built edge blending software they were able to recreate two opposing animated 'Viking Armies' on opposite curved walls. The 'War Room' is a centrepiece of the museum, captivating audiences of all ages.

Why Panasonic?

- Super short throw
- Wide viewing angle
- · Reduced running costs





A full range of Panasonic displays, including the TH-80LFC70E and TH-55LF6W, are used across the museum for way-finding, video content and digital signage, with a touch screen overlay allowing them to increase interactivity on a number of exhibits – often combining the touch screen with dvnamic HD video content.

Geco, Czech Republic

Various Series x 236

All over the Czech Republic Geco replace (CLV) displays with a network of 236 Panasonic panels

Standing the test of time

In 2012, Glance Media started a project for the retailer GECO, to replace a large network of display screens. The original analogue City Light Vitrine (CLV) displays were replaced with a network of 236 Panasonic panels all over the Czech Republic. The network has continuously developed since.

Fast forward to 2015 and the displays continue to be installed, after the retailer chose to upgrade the sales points with an additional display on the store frontage and another installed in the cashbox zone of each original store. The planned number of screens, connected to the central system, will exceed 470 this year. Sizes and technologies vary, with emphasis put into the customer functionality and design.



Why Panasonic?

- No risk solution
- Unique architecture
- Seamless operations

For more information about case studies, please visit: http://business.panasonic.co.uk/visual-system/case-studies

CEMUSA, Spain

LF Series TH-70LF50 x 170

Panasonic fills Spanish airports with vibrant images, light, and colour

Spanish airports make reliable and effective digital signage imperative for an airport's successful communication.

The exclusive management of all airports of the peninsula and the Balearics was awarded to Cemusa, a leading international company in outdoor advertising based in Madrid. Cemusa presented a proposal that included installing a total of 171 advertising spaces with 70-inch displays. The displays selected were the Panasonic TH-70LF50, LCD displays that can operate continuously 24/7. The durable displays feature high image quality and high brightness levels.

Why Panasonic?

- 24/7 Operation
- Guaranteed visibility
- Wide viewing angle
- Energy saving



Throughout any major airport, passengers are exposed to panels and displays which offer flight details, global news, entertainment, advertisements and more.



Thanks to their 700 cd/m² brightness and 5000:1 contrast ratio, coupled with the 70-inch size and their wide viewing angle. the TH-70LF50 displays are highly visible in any public space.

BRISA, Portugal

LFV Series TH-55LFV5 x 44

Portugal's motorways are now safer than ever thanks to Panasonic's videowall

BRISA equips its control room with Panasonic TH-55LFV5W videowall displays

With road safety the main priority. Brisa decided to update its video control system with 44 new TH-55LFV5 video wall screens from Panasonic. Arranged in a giant rectangular mosaic covering 40 square metres, the 55" screens display real-time images of everything happening on the roads managed by Brisa.

Why Panasonic?

- 24/7 Operation
- Robust
- Reliable
- Super slim bezel for near seamless joining



Panasonic video wall displays were chosen due to their robustness and resilience to shocks and drops, as well as their seamless bezel which allows a single image to be displayed across multiple screens without any noticeable interruption.



Brisa was impressed by the high reliability of the screens and their ability to work 24 hours a day throughout the year.

Turnkey Solution for Multi-window Presentations

Multi-Window Processor ET-MWP100G





The FT-MWP100G Multi-Window Processor makes it possible to quickly and efficiently combine multiple displays and projectors into a video wall or a multi vision system.

- Flexible Window Layout
- Extensive Connectivity
- Ideal for Long-Term Operation

Digital Signage Featuring the LFV Series LCD Displays





Incorporating the ET-MWP100G into this system allows a variety of content to be displayed with a highly flexible layout. It brings powerful impact and appeal to digital signage.

Smart Hub Makes Single-Cable Connection Easy

Digital Interface Box ET-YFB100G





- Transmits Digital Signals with a Single Cable
- Outputting High-Quality Images in Their Optimal Form
- Convenient Functions Expand System Configuration Potential

Efficient AV Control Integration

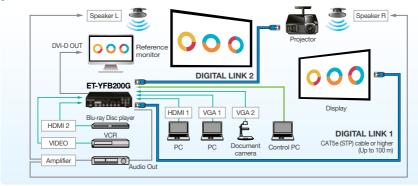
DIGITAL LINK Switcher ET-YFB200G





- Simple and Cost-Effective Multi-Output Switching
- Easy Operation and Installation
- High-Fidelity Digital Signal Transmission

Application example: Distribute Digital Signals to Two Display Devices





For more information about DIGITAL LINK, please visit:

http://business.panasonic.co.uk/visual-system/digital-link

				4K Indoor						Video Wall					ti To cree		Network			Standard			d					
_			TH-98LQ70	TH-84LQ70	TH-98LQ70L	TH-84LQ70L	TH-80LF50	TH-70LF50	TH-55LF80	TH-47LF80	TH-42LF80	TH-55LF8	TH-47LF8	TH-42LF8	TH-55LFV70	TH-55LFV50	TH-55LFV5	TH-47LFV5	TH-80LFB70	TH-65LFB70	TH-50LFB70	TH-80LFC70	TH-65LFC70	TH-50LFC70	TH-65LFE8	TH-55LFE8	TH-48LFE8	TH-43LFE8
	Siz	ze (inch)	98	84	98	84	80	70	55	47	42	55	47	42	55	55	55	47	80	65	50	80	65	50	65	55	48	43
First	Board	BNC Dual Video TY-FB9BD Dual HDMI TY-FB10HMD Dual Link HD-SDI TY-FB11DHD DVI-D for 11series TY-FB11DD HD-SDI TY-FB9HD HD-SDI with Audio TY-FB10HD 3G-SDI with Audio	_ _ _ _	_ _ _ _	_ _ _ _	_ _ _ _	- - - -	- • - -	Fixed Terminal	•	• • • • •	•	•	•	• • • • •	Fixed Terminal	Fixed Terminal	Fixed Terminal	Fixed Terminal									
		TY-TBN03G	•	•	•	•		_																				H
		TY-ST103PF9 TY-ST85P12	•	•	_	•	_	_	_	_		_	_	_			_	_	_	_	_	_	_	_				
	Pedestal	TY-ST65P20	_	_	_	_	•	_	_	_	_	_	_	_	_	_	_	_	•	•	_	•	•	_			_	
		TY-ST58P20	_	_	_	_	_	•	_	_	_	_	_	_	_	_	_	_	_	_	_	_	_	_			_	
		TY-ST42P50	_	_	_	_	_	_	_	_	_	_	_	_	_	_	_	_	_	_	•	_	_	•	_	_	_	_
		TY-ST65PE8	_	_	_	_	_	_	_	_	_	_	_	_	_	_	_	_	_	_	_	_	_	_	•	_	_	
		TY-ST43PE8	_	_	_	_	_	_	•	•	•	•	•	•	_	_	_	_	_	_	_	_	_	_	_	•	•	•
		TY-ST85PB1	_	•	_	•	_	_	_	_	_	_	_	_	_	_	_	_	_	_	_	_	_	_	_	_	_	
	tand	TY-ST80LF70	_	_	_	_	_	_	_	_	_	_	_	_	_	_	_	_	•	_	_	•	_	_	_	_	_	-
	Mobile Stand	TY-ST65PB2	_	_	_	_	_	_	_	_	_	_	_	_	_	_	_	_	_	•	_	_	•	_	_	_	_	-
SI	Mol	TY-ST58PF20	_	_	_	-	_	_	_	_	_	_	_	_	_	_	_	-	-	-	•	-	-	•	_	-	_	-
Mounting Options		TY-ST50PB2	_	_	_	_	_	_	_	_	_	_	_	_	_	_	_	_	_	_	•	_	_	•	_	_	_	
nting		TY-WK103PV9	•	_	•	-	_	-	—	_	_	—	_	_	_	_	_	-	_	-	_	-	-	_	_	_	—	-
Mou	Bracket	TY-WK85PV12	-	•	_	•	-	-	_	_	_	_	_	_	_	_	_	_	-	-	-	-	-	-	_	-	-	
	ing B	TY-WK70PV50	-	-	-	-	•	•	-	-	_	_	_	-	-	_	_	-	•	-	-	•	-	-	-	-	-	-
	Wall-hanging	TY-WK65PR20	-	-	_	-	-	-	_	_	_	_	_	_	_	_	_	_	-	•	-	-	•	-	_	-	-	
	Wall-	TY-WK42PV20	-	-	_	-	-	-	-	-	_	_	_	-	_	_	_	-	-	-	•	-	-	•	_	-	-	-
		TY-WK42PR20	_	_	_	_	_	_	_	_	_	_	_	_	_	_	_	_	_	_	•	_	_	•	_	_	_	
	Bracket	TY-CE103PS10	•*	-	•*	-	-	-	-	_	_	-	_	_	_	_	_	-	-	-	-	-	-	-	_	_	-	-
	Ceiling Bra	TY-CE85PS12	-	•*	-	•*	-	-	_	_	_	_	_	_	_	_	_	_	-	-	-	-	-	-	_	-	-	
	Seil	TY-CE42PS20	-	-	-	_	-	_	_	_	_	_	_	_	_	_	_	_	-	_	•	_	_	•	_	_	_	_
	allation unts**	TY-VK55LV1	_	-	-	-	-	_	_	-	_	_	_	-	•	•	•	-	-	_	-	-	_	_	_	-	_	-
	Insta Mou	TY-VK47LV1	-	_	_	_	-	_	_	_	_	_	_	_	_	_	_	•	_	_	_	-	-	_	_	_		_
	over ne Kit**	TY-CF55VW50	-	-	-	-	-	-	_	-	_	_	-	-	•	•	•	-	-	-	-	-	-	_	_	-	_	
	Cover Frame K	TY-CF47VW5	_	_	_	-	_	_	—	_	_	—	_	_	_	—	_	•	_	_	_	_	_	-	_		_	_

^{*} Tilt angle limited to 10 degree maximum. ** LFV Series only

		4	K					Ind	oor			
	ТН-98LQ70	TH-84LQ70	TH-98LQ70L	TH-84LQ70L	TH-80LF50	TH-70LF50	TH-55LF80	TH-47LF80	TH-42LF80	TH-55LF8	TH-47LF8	TH-42LF8
(inch)	98	84	98	84	80	70	55	47	42	55	47	42
ouch Operation	_	_	_	_	_	_	_	_	_	_	_	_
IP Rating	_	—	_	—	_	<u> </u>	—	_	_	_	_	_
24/7 Operation	Yes	Yes	Yes	Yes	Yes	Yes	Yes	Yes	Yes	Yes	Yes	Yes
DIGITAL LINK	Yes	Yes	Yes	Yes	l —	_	Yes	Yes	Yes	Yes	Yes	Yes
Protective Glass	Yes	Yes	_	_	Yes*1	Yes*1	_	_	_	_	_	_
Multi-res. Quad Display*2	Yes	Yes	Yes	Yes	_	_	_	_	_	_	_	_
Outdoor Installation	T -	_	_	_	_	_	_	_	_	_	_	_
Multi Screen	_	_	_	_	Yes	Yes	Yes	Yes	Yes	Yes	Yes	Yes
Portrait	Yes	Yes	Yes	Yes	Yes	Yes	Yes	Yes	Yes	Yes	Yes	Yes
Pre Calibration	_	_	_	_	_	_	_	_	_	_	_	_
Narrow Bezel	Yes	Yes	Yes	Yes	Yes	Yes	Yes	Yes	Yes	Yes	Yes	Yes
Fan-less Design	_	_	_	_	Yes	Yes	Yes	Yes	Yes	Yes	Yes	Yes
SLOT NX	Yes	Yes	Yes	Yes	_	_	_	_	_	_	_	_
SLOT2.0	_	_	_	_	Yes	Yes	_	_	_	_	_	_
Ceiling-Suspension	I -	_	_	_	Yes	Yes	Yes	_	_	Yes	_	_
Monitor Out	_	_	_	_	_	_	_	_	_	_	_	_
Built-in Whiteboard	T -	_	_	_	_	_	_	_	_	_	_	_
JSB Media Player	_	_	_	_	_	_	Yes	Yes	Yes	Yes	Yes	Yes
Memory Viewer	I -	_	_	_	_	_	_	_	_	_	_	_
Vireless Function	_	_	_	_	_	_	_	_	_	_	_	_
Miracast™	I -	_	_	_	_	_	_	_	_	_	_	_
LAN Control	Yes	Yes	Yes	Yes	Yes	Yes	Yes	Yes	Yes	Yes	Yes	Yes
nput Search	Yes	Yes	Yes	Yes	Yes	Yes	Yes	Yes	Yes	Yes	Yes	Yes
Digital Zoom	_	_	_	_	Yes	Yes	Yes	Yes	Yes	Yes	Yes	Yes
Bezel H/V Adjustment	_	_	_	_	Yes	Yes	Yes	Yes	Yes	Yes	Yes	Yes
Daisy-Chain Connection	_	_	_	_	Yes	Yes	Yes	Yes	Yes	Yes	Yes	Yes
R In/Out (infrared signal) Connection	I -	_	_	_	_	_	Yes	Yes	Yes	Yes	Yes	Yes
Power on Screen Delay	Yes	Yes	Yes	Yes	Yes	Yes	Yes	Yes	Yes	Yes	Yes	Yes
Display ID Control	Yes	Yes	Yes	Yes	Yes	Yes	Yes	Yes	Yes	Yes	Yes	Yes
PC Power Management	Yes	Yes	Yes	Yes	Yes	Yes	Yes	Yes	Yes	Yes	Yes	Yes
DVI-D Power Management	Yes	Yes	Yes	Yes	Yes	Yes	_	_	_	_	_	_
HDMI Power Management	Yes	Yes	Yes	Yes	_	_	_	_	_	_	_	_
Audio Input Select	Yes	Yes	Yes	Yes	_	_	_	_	_	_	_	_
Picture in Picture	_	_	_	_	_	_	_	_	_	_	_	_
Brightness Sensor	Yes	Yes	Yes	Yes	Yes	Yes	Yes	Yes	Yes	Yes	Yes	Yes
ower Save Mode	Yes	Yes	Yes	Yes	Yes	Yes	Yes	Yes	Yes	Yes	Yes	Yes
nput/Button Lock	Yes	Yes	Yes	Yes	Yes	Yes	Yes	Yes	Yes	Yes	Yes	Yes
Remocon User Level	Yes	Yes	Yes	Yes	Yes	Yes	Yes	Yes	Yes	Yes	Yes	Yes
Veekly Command Timer	Yes	Yes	Yes	Yes	_	_	-	-	-	-	_	_
Screen Saver	Yes	Yes	Yes	Yes	Yes	Yes	Yes	Yes	Yes	Yes	Yes	Yes
Outdoor Mode	- 165	_	- 165	- 165	- 165	-	-	165	165	165	_	- 165
Early Warning Comapatible	Yes	Yes	Yes	Yes	_		Yes	Yes	Yes	Yes	Yes	Yes
Super High Quality 4K Up-Scaling	Yes	Yes	Yes	Yes			163	163	163	165	163	103
onal *2 Up to Full HD.	100	100	100	162								

^{*1} Optional *2 Up to Full HD.

♦ Features Comparison

Video Wall			Outo	loor	Multi '	Touch S	creen	N	etworl	ζ	Standard				
TH-55LFV70	TH-55LFV50	TH-55LFV5	TH-47LFV5	TH-47LFX60	TH-47LFX6N	TH-80LFB70	TH-65LFB70	TH-50LFB70	TH-80LFC70	TH-65LFC70	TH-50LFC70	TH-65LFE8	TH-55LFE8	TH-48LFE8	TH-43LFE8
55	55	55	47	47	47	80	65	50	80	65	50	65	55	48	43
_	_	_	_	_	_	Yes	Yes	Yes	_	_	_	_	_	_	_
_	_	_	_	IP55	IP55	_	_	_	_	_	_	_	_	_	_
Yes	Yes	Yes	Yes	Yes	Yes	_	_	_	_	_	_	_	_	_	_
Yes	_	_	_	Yes	_	_	_	_							
_	_	_	_	Yes	_	_	_	_							
_	_	_	_			_		_				_			_
_			_	Yes	Yes	_	_	_	_	_	_	_	_		_
Yes	Yes	Yes	Yes	Yes	Yes	_	_	_	_	_	_	Yes	Yes	Yes	Yes
Yes	Yes	Yes	Yes	Yes	Yes	Yes	Yes	Yes	Yes	Yes	Yes	Yes	Yes	Yes	Yes
Yes	Yes	Yes	Yes	_	_	_	_	_	_	_	_				_
Yes	Yes	Yes	Yes		_		_	_		_	_	Yes	Yes	Yes	Yes
		_		_	_		_	_	_	_	_	Yes	Yes —	Yes —	Yes —
_	_	_	_	_	_	Yes	Yes	Yes	Yes	Yes	Yes				
Yes			_	_		165	165	162	- 165	165	165	_	_	_	_
Yes	_	_				Yes	Yes	Yes	Yes	Yes	Yes				
-		_				Yes	Yes	Yes	-	-	-			_	_
Yes	_	_	_	_	_	_	_	_	_	_	_	Yes	Yes	Yes	Yes
_	_	_	_	_	_	Yes	Yes	Yes	Yes	Yes	Yes	_	_	_	_
_	_	_	_	_	_	Yes	Yes	Yes	Yes	Yes	Yes	_	_	_	_
_	_	_	_	_	_	Yes	Yes	Yes	Yes	Yes	Yes	_	_	_	_
Yes	Yes	Yes	Yes	Yes	Yes	Yes	Yes	Yes	Yes	Yes	Yes	Yes	Yes	Yes	Yes
_	_	_	_	Yes	Yes										
Yes	Yes	Yes	Yes	Yes	Yes	Yes	Yes	Yes	Yes	Yes	Yes	Yes	Yes	Yes	Yes
Yes	Yes	Yes	Yes	Yes	Yes	_	_	_	_	_	_	Yes	Yes	Yes	Yes
Yes	Yes	Yes	Yes	_	_	_	_	_	_	_	_	_	_	_	_
Yes	Yes	Yes	Yes	_	_	_	_	_	_	_	_	Yes	Yes	Yes	Yes
Yes	Yes	Yes	Yes	Yes	Yes	Yes	Yes	Yes	Yes	Yes	Yes	Yes	Yes	Yes	Yes
Yes	Yes	Yes	Yes	Yes	Yes	Yes	Yes	Yes	Yes	Yes	Yes	Yes	Yes	Yes	Yes
Yes	Yes	Yes	Yes	Yes	Yes	Yes	Yes	Yes	Yes	Yes	Yes	Yes	Yes	Yes	Yes
Yes	Yes	Yes	Yes	Yes	Yes	Yes	Yes	Yes	Yes	Yes	Yes	Yes	Yes	Yes	Yes
Yes	_	_	_	_	_	Yes	Yes								
_	_	_	_	_	_	Yes	Yes	Yes	Yes	Yes	Yes	_	_	_	_
_	_	_	_		_	Yes	Yes	Yes	Yes	Yes	Yes	_	_	_	_
_	_	_	_	Yes	_	_	_	_							
Yes	Yes	Yes	Yes	Yes	Yes	Yes	Yes	Yes	Yes	Yes	Yes	Yes	Yes	Yes	Yes
Yes Yes	Yes	Yes	Yes	Yes	Yes	Yes Yes	Yes								
res		_	_	Yes	162	168	168	Yes							
Voc		Voc	Voc	Yes	Voc							Voc	Voc	Voc	Voc
Yes	Yes	Yes	Yes	Yes	Yes Yes	Yes	Yes								
Yes			_	Yes	Yes										
res		_		res —	res —	Yes —	res —	res —		res —	res —	Yes —	res —	res —	res
	_		_	_			_	_	_	_	_		_		

Panasonic

Weights and dimensions shown are approximate. Specifications and appearance are subject to change without notice. Product availability differs depending on region and country. These products may be subject to export control regulations. Measurement, measuring conditions, and method of notation all comply with 502 1118 international standards. DLF is a trademark or rejestered trademark of Treas Instruments. HDML the HDML logo, and High-Definition Multimedia Interface are trademarks or registered trademarks of the HDBsesT Alliance. All other trademarks are the property of their respective trademark owners. Projection images simulated. © 2014 Panasonic Corporation. All rights reserved.

For more information visit:

business.panasonic.co.uk/visual-system

Panasonic projectors: facebook page www.facebook.com/panasonicprojector

Panasonic projectors: YouTube channel

www.youtube.com/user/PanasonicProjector

All information included here is valid as of September 2015.