# PROCEEDINGS OF THE MERCHANT MARINE COUNCIL UNITED STATES COAST GUARD

Vol. 4 December 1947 No. 12



## MERCHANT MARINE COUNCIL

Published monthly at Coast Guard Headquarters, Washington 25, D. C., under the auspices of the Merchant Marine Council, in the interest of safety at sea. There are no restrictions on the republication of material appearing in this issue.

Mention of source will be appreciated.

### The Merchant Marine Council of the United States Coast Guard

Admiral J. F. Farley, U. S. C. G.
Commandant of the Coast Guard
Commodore Halert C. Shepheard,
U. S. C. G. R., Chairman
Chief, Office of Merchant Marine
Safety, U. S. C. G.

Captain A. C. RICHMOND
U. S. C. G., Member
Chief, Planning and Control Staff,
U. S. C. G.

Captain ROY L. RANEY, U. S. C. G., Member Vice Chairman, Assistant Chief, Office of Merchant Marine Safety.

Captain Kenneth K. Cowart, U. S. C. G., Member Assistant Chief, Office of Engineering.

Captain Henry T. Jewell,
U. S. C. G., Member
Chief, Merchant Vessel Personnel
Division, U. S. C. G.

Captain ROBERT A. SMYTH, U. S. C. G. R., Member Chief, Merchant Marine Technical Division, U. S. C. G.

Captain EDWARD C. CLEAVE, U. S. C. G. R., Member Chief, Merchant Vessel Inspection Division, U. S. C. G.

Mr. Kenneth S. Harrison, Chief Counsel, U. S. C. G.

Captain Joseph A. Kerrins, U. S. C. G., Secretary

For each meeting two District Commanders and three Marine Inspection Officers are designated as members by the Commandant.

# CONTENTS

	Page
Federal Court Decides Radar Collision	198
Flame Safety Lamps	199
Lessons From Casualties:	
Hazards of Ammonium Nitrate Fertilizer	203
Drowned by Lightning	205
Small Boat Casualties and Accidents	206
Appendix:	
Navigation and Vessel Inspection Circular 10-47	207
Equipment Approved by the Commandant	208
Coast Guard District Commanders and Merchant Marine Activities_	210
Cover Picture: Icebound on the Great Lakes.	

## Federal Court Decides Radar Collision

The United States District Court for the Southern District of New York on October 18, 1947, decided a case involving a collision between the British steamer Australia Star and Panamanian S. S. Hindoo, which took place on September 9, 1944, in the Caribbean Sea, about 150 miles northeast of Cristobal, Panama Canal Zone. The night was dark and cloudy; visibility was good; and, the sea was smooth and the wind slight.

The Australia Star was proceeding at full speed of 15 knots, in a southwesterly direction, enroute from United Kingdom to Cristobal. The Hindoo was traveling at full speed of 10 knots on a course from Guantanamo, Cuba, to Cartagena, Colombia. The ships were running blacked out through waters where the presence of enemy underseas craft was suspected. The Australia Star was proceeding singly with her radar in operation while the Hindoo, which had no radar, was escorted by the U. S. S. PC-616, which was equipped with radar.

The collision occurred at 9:32 p. m. Australia Star time. Twenty-eight minutes prior thereto the Australia Star picked up the Hindoo in her radar at a range of 16,000 yards, 25° on her starboard bow.

The court found it impossible to reconcile the claimed course of the Australia Star 237° true, the claimed course of the Hindoo 108° true, and the four radar observations of the Hindoo made by the Australia Star, but did find that unquestionably the two vessels were on converging courses with the Hindoo off the Australia Star's starboard bow.

Testimony from the crews of both the Australia Star and PC-616 was that the navigation lights of the Australia Star were thrown on 12 minutes prior to the collision. Because of insufficient lookout the Australia Star's lights were at first not seen by the Hindoo. Ten minutes before the collision a green light was finally observed, but minutes were wasted because of a search through the Signal Code in the belief that it was an aircraft warning signal being given by the PC-616. When the light was at last recognized as the starboard navigation light of an unknown vessel it was too late. The Hindon switched on its lights, gave a blast on its whistle, and went hard astarboard, but the collision could not be avoided

It was held that the failure of the Hindoo to see the Australia Star's lights was culpable negligence for which there was no excuse, and that whether or not the starboard hand rule, making the Hindoo the privileged vessel, was applicable to the case at bar, a competent lookout would have given the Hindoo, privileged or not, enough warning so that a successful collision-avoiding maneuver could have been executed. Insufficient lookout and failure to recognize meaning of the green light contributed to the collision.

With respect to the use of the radar by the Australia Star the court had this to say:

"Since the heading of a ship can be plotted from its bearing and distance at two or more points in time, the radar operator can with great accuracy plot the heading of a ship after taking a number of radar readings.

ready at hand apparatus which made these conjectures and inferences only second best guides for her navigation. By means of her radar the Australia Star could observe the Hindoo and determine her heading and speed with greater exactitude than if the Hindoo had shown her navigation lights. By

means of the intelligence radar supplied she could have navigated safely with respect to the *Hindoo* without relying on the surmises, in the one case, that the *Hindoo's* continued darkness was in fact a signal, 'I am keeping clear of you,' and in the other, that the *Hindoo* was maintaining a steady course and speed. Had the master made more intelligent use of his radar he would have known at 9:24 p. m. that he was almost certainly on a collision course and would have taken precautionary measures.

"The notion that a ship, equipped with radar, may, once her navigation and range lights are bright, plunge through the seas at 15 knots in the hope that all other craft will keep clear of it can not be accepted as a rule of safe and prudent navigation.

"It has been suggested that to hold the Australia Star at fault is to penalize her because of her equipment with radar. That is a misconception. The conduct which is regarded as negligent on the part of a person of sound vision is not the same as that which is condemned when practiced by the blind. The fault of the Australia Star is that she chose to remain blind when she had the means to see.

"Prudent navigation involves taking advantage of all the safety devices at hand.

A number of points were discussed

Flame safety lamps are required equipment aboard passenger vessels. Flame safety lamps should be used to test the oxygen content before men are allowed to enter places where oxygen deficiency is liable to occur, such as holds in which a fire has been smoldering, or where solid CO<sub>1</sub> has been used as a refrigerant, or in deep tanks which have been filled with oil or molasses and which have not been thoroughly aired out; or in fuel or water tanks which may have been sealed for some time, etc.

As a special safety precaution men wearing gas masks in any part of the vessel where a deficiency of oxygen might be encountered should carry

a flame safety lamp.

Normal air contains 21 percent oxygen. Candles or flame safety lamps case to burn when the oxygen content is lowered to 16 percent. (Unconsciousness occurs in humans when the oxygen content drops to 10 percent.) Therefore, the user is warned by the court, such as the duty of an escort vessel to its escortee and other vessels and the duty of a blacked out vessel keeping clear of a vessel with its lights on. The only point to be covered in this article is that involving the use of radar. In following the Barry-Medford decision, which was reported in the December 1946 issue of the "Proceedings," the court adds to the precedent that a vessel equipped with radar shall use it when the circumstances demand. The court stated "prudent navigation involves taking advantage of all the safety devices at hand." This case differs from the Barry-Medford case in that the Australia Star was operating her radar. whereas the Barry, although equipped with one, did not use it in approaching a fog bank. Therefore, the question of what was required of a vessel operating a radar was not involved in the Barry-Medford case. In the subject case the court held that, in addition to making use of the radar, it would be necessary to take a succession of ranges and bearings to determine the course and speed of any vessel picked up by the radar in order that proper avoiding action could be taken by the radar equipped vessel. The court stated: "Since the heading of a ship can be plotted from its bearing and distance at two or more points in time, the radar operator can with great accuracy plot the heading of a

ship after taking a number of radar readings.

"By means of her radar the Australia Star could observe the Hindoo and determine her heading and speed with greater exactitude than if the Hindoo had shown her navigation lights. By means of the intelligence radar supplied she could have navigated safely with respect to the Hindoo." ""

The case in question involved the approach of a radar-equipped vessel upon a blacked-out vessel. The situation can be likened to the approach of a radar-equipped vessel upon another vessel in a fog. From the holdings in the two cases, one can expect that a radar-equipped vessel operating in a fog must operate her radar, and in addition, must obtain a succession of ranges and bearings in order to determine the course and speed of any vessel picked up by radar. In the September 1947 issue of the "Proceedings" an elementary article on radar plotting was published. In view of the two decisions involving radarequipped vessels it seems that the burden is upon management personnel to issue instructions to the deck officers on such radar-equipped vessels as they may have in their fleets in order that they may know what is expected of them in the operation of the radar and in the application of the information supplied by the radar.

## Flame Safety Lamps

of oxygen deficiency in time to with-

The flame safety lamp with metalgauze enclosure was invented more than a century ago, primarily for its safe light; however, it soon became the standard device for detecting the presence of explosive gases. It still is the most widely used device for this purpose and is also the most practicable means of detecting deficiency of oxygen in confined spaces.

A permissible flame safety lamp is similar in all respects to one that, after a series of tests, has been approved by the Bureau of Mines as safe for use in gassy spaces. However, safety depends largely upon the way lamps are maintained and used.

Occasional reports of gas ignitions by supposedly permissible safety lamps indicate much misconception as to the construction and assembly of lamps and of limitations in their use.

Details of the Koehler and Wolf round-wick lamps are shown in figures 1 and 2, respectively. The corresponding flat-wick models differ only in the shape and position of the wick tube. Additional details of all the lamps are given in table 1. As originally approved by the Bureau of Mines, the Wolf lamp had a nonsymmetrical expansion ring inside the lamp over the lower-gauze ring, where it was not readily visible. Both the expansion and lower-gauze ring could be reversed inadvertently, in which positions the expansion ring permitted less expansion and the gauze ring nearly closed the inlet openings of the fount top. Lamps equipped with these old expansion and gauze rings are still in use and, if correctly assembled, are permissible.

The Koehler and Wolf round-wick permissible lamps may be equipped with a bimetal device as shown in figure 3; they then are designated as "improved" lamps.

The bimetal unit is a strip of bimetal, a, 3/2 inch wide and 0.005 inch thick, wound as a helix and mounted in a stainless-steel tube, b. The top of the helix is attached to yoke d and the bottom to pointer rod e. The tube is spot-welded to spider I, which permits its assembly in the inner gauze as shown in figure 3, A.

The unit is used with scale g, which has a translucent part, h, through which the shadow of pointer extension

<sup>&</sup>lt;sup>1</sup>Excerpt from Miners Circular No. 44 published by the U.S. Department of the Interior, Bureau of Mines, Copies may be obtained from the Superintendent of Documents, U.S. Government Printing Office, Washington 25, D.C., at 10 cents per copy.

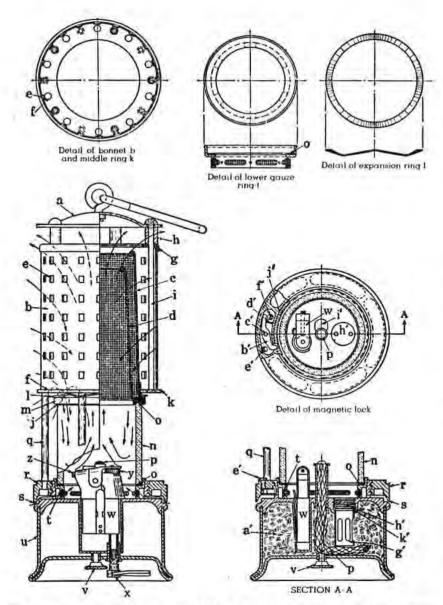


Figure 1.—Details of Koehler lamp: a, Hood: b, bonnet; c, outer gauze; d, inner gauze; e, louvers; f, air inlet holes; g, stiffening ring; h, spacer sleeves; i, assembly rods; f, gasket ring; k, middle ring; l, expansion ring; m, gauze ring; n, lamp glass; o, asbestos gaskets; p, wick; q, guard rods or standards; r, bottom or lock ring; s, bafflle; t, lower-gauze ring; u, fuel fount; v, wick adjuster; w, relighter; x, relighter handle; y, friction or file wheel; z, spark-adjustment screw; a', absorbent cotton; b', lock dog; c', lock-dog pivot; d', lock spring; e' and f', magnet contacts; g', cotton spreader; h', filling plug; i', adjustment screw cap; f', lock recesses; k', filling-plug gasket.

i is visible; a special glass with etched parallel lines permits setting the flame at a definite height. The unit is applied to round-wick lamps only because the wick tube in all flat-wick lamps is off-center; this eccentricity and the irregular shape of the flame give erratic heating of the bimetal and an unsatisfactory shadow of the pointer.

The wick of the improved lamp is larger and therefore fits more tightly in its tube; the fuel fount is vented. These improvements tend to give a more-constant flame height.

The bimetal-helix units as approved with the Koehler and Wolf lamps are identical, but details of the mountings are different, as shown in figure 3, B and C, respectively. The spider of the Koehler unit is fitted with gasket ring j, which is mounted with the gauzes in the regular way. The bimetal is riveted at k and l. The latter

purposely is left loose to permit freedom of alignment as the helix operates. Four parallel lines spaced one-fourth inch apart are etched on the inside of the Koehler glass. The position of the lines is such that when the flame tip is at the second line m it is about fifteen-sixteenths inch high. The top line is covered by the scale when used with the bimetal unit.

Rim n of the Wolf unit is a flat stainless-steel disk connected by four arms to spot-welded collar o. When the unit is assembled this disk is placed next to the rim of the inner gauze, with an asbestos gasket, p, at the bottom next to the glass. The bimetal is held loosely at the top by bolt q and is fastened at r by a loop in the pointer rod. Three parallel lines are etched on the outside of the Wolf glass. When the flame tip is at the second line s it is about seven-eighths inch high.

The helix is assembled with sufficient clearance to permit limited, free vertical movement of the pointer rod. Each is a left-hand spiral wound with the expansion side outward. Thus the helix turns the pointer rod counterclockwise, causing pointer i to move from left to right behind the scale, and the helix in turning becomes smaller in diameter.

Inch and quarter-inch divisions are marked on the translucent part of the scales. The inch divisions are designated as I, N. C, H. E, and S, instead of 0, 1, 2, 3, 4, and 5, to emphasize that they do not represent percent methane but only inches deflection of the pointer and that setting the scale to zero is not necessary. Each scale is held in place by one or two springs t, which permit the scale to be moved to any desired position.

The lined glasses are shown in proper position. Sometimes the lines inadvertently are added without regard to the manufacturer's trademarking, in which case the marking should be disregarded.

Because of excessive gumming regular motor gasoline is not suitable as flame-lamp fuel; however, the following suitable fuels are available:

- Atlantic 70° naphtha (Atlantic Refining Co.).
- Freedom safety-lamp fuel (Freedom Oil Works Co.).
- Gulf, clear, 70 octane aviation gasoline (Gulf Oil Corporation).
- 4. Sinclair safety-lamp fuel Sinclair Refining Co.).
- Standard solvent naphtha No. I (Standard Oil Co. of New Jersey and subsidiaries).
- Waverly safety-lamp fuel (Waverly Oil Works Co.).

These fuels are uncolored, straightrun gasoline having a medium distillation range of 90° to 330° F. Because all fuels may develop gumming properties on standing, especially if exposed to sunlight, they should be bought in limited amounts-not more than 1 month's supply-and kept in

an opaque container.

When a lamp is refueled care should be taken not to spill the fuel on the relighter, as this decreases the intensity of the relighter spark and is also a source of vapor, which tends to destroy steady burning of the normal flame. The excess fuel should be poured from the fount after each filling.

One requirement for permissibility is that a new lamp shall burn at least 12 hours per filling with approximately I inch flame height. This insures that all lamps, if given reasonable care, will burn for at least 8 hours. Failure to burn for 8 hours is due chiefly to decreased fuel space in the fount as the cotton and wick become filled with gum. Lamps can be so neglected in this respect that they will not burn for 8 hours unless the founts are filled to overflowing.

Even though the lamp is not used there will be a gradual loss of fuel through evaporation from the wick. It is, therefore, advisable to have available a reserve supply of fuel. One satisfactory method of keeping a small reserve handy is to use a 1-pint copper-plated engineer's filler with screw cap on the filler spout. This filler should be kept filled with fuel

and stored near the lamp.

The care that lamps receive depends upon the relative experience of the person in charge, age of lamps, conditions under which they are used, wailability of lamp auxiliaries and repair parts, and degree of supervision and discipline.

The following factors in maintemance are suggested as essential to keeping permissible flame safety lamps in a safe and satisfactory con-

Cleaning involves the removal of all dirt, rust, and inflammable materials

from all parts of the lamp.

Cleaning the fount should include removal of any deposits from the relighter file wheel and of charred materials from the wick. The relighter then should be adjusted to give adequate sparking.

One of the most severe tests of a flame safety lamp in methane-air mixtures is to place it unlighted in an 8.5-percent mixture and then operate the relighter to produce an internal explosion, which drives the fame of the explosion through the gauze at high speed. To prevent external ignition the gauze wires must cool the flame in this very short time to below the ignition temperature of the surrounding mixture. Therefore,

		TARES 1	Table 1.—Details of lamps	ambs				
	Koe	hler lamp (Koehle	Koehler lamp (Koehler Manufacturing Co., Inc.)	o., Inc.)	Well	Wolf lamp (Wolf Safety Lamp Co. of America)	Littip Co. of Am	erien)
	"Steet," flat wick	"Steel," round wick	Aluminum, flat wick	Aluminum, round wiek	"Steet," round wick	Aluminum, round wick	Aluminum, flat wiek	"Steel," flat wick
Approval No. Size of wiek. Weight of lamp without fuel	3 pounds 6 ounces,		201A.  94a-inch diam- 44a by 5a inch efter.  3 pounds 6 2 pounds 653 ounces.	201A 952-inch diam- oter. 2 pounds 612 ounces.	304. 922-inch diam- eter. 3 pounds 5 ounces.	205. Fas-fred diameter. 2 pounds 1315 ounces.	200 1/4 by 4s toch 2 pounds 13/2 ounces.	208. 116 by % inch. 3 pounds 5 ounces.
Gauses:  Material  Mesh  Outside diameter, top.  Outside diameter, bottom  Manfine  Manfine  Manking  Mank		uss Works.	Steel or briss.  2. 2. 2. 2. 3. 4. 1. 1. 1. 1. 1. 1. 1. 2. 2. 2. 2. 2. 2. 2. 2. 2. 2. 2. 2. 2.		81cel or brass. 28 or 30. 3134a. 3134. 314. 314. 314. 314. 314. 314. 31	orks, U. S. A. "), 13 mees).		

The "Snoking Chinney" glass made by the Jena Glass Co., Germany, and approved with this lamp is not now available, but many still are in use.

The "Snoking Chinney" glass made by the MacBeth-Evans Glass Co., Phisburgh, Pa., and approved with the Kochler lamp is not available but still may be in use with a lift lines.

without

OF

Co., Toledo, Ohio, and approved with the Koehler! on inside. on outside. or without etched parallel lines or without etched parallel lines or without etched parallel lines he "Libbey" glass formerly he Pyrex glass is approved the Pyrex glass is approved

December 1947

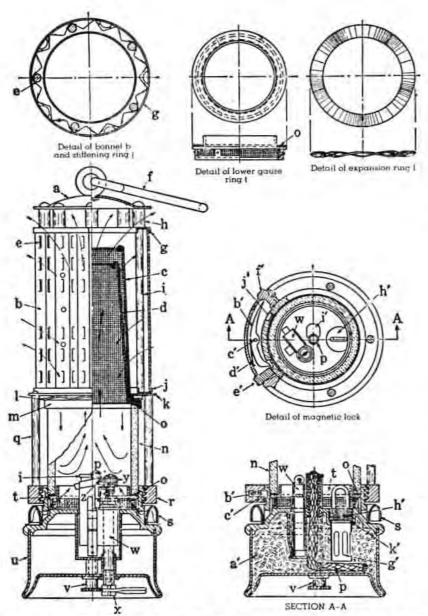


FIGURE 2.—Details of Wolf lamp: a, Hood; b, bonnet; c, outer gauze; d, inner gauze; e, louvers; f, ball; g, stiffening ring; h, spacer sleeves; f, assembly rods; f, lower stiffening ring; k, middle ring; l, expansion ring; m, gauze ring; n, lamp glass; o, asbestos gaskets; p, wick; q, guard rods; r, bottom or lock ring; s, baffle ring; f, lower-gauze ring; u, fuel fount; v, wick adjuster; w, relighter; x, relighter handle; y, friction or file wheel; z, cerium spark pin; a', absorbent cotton; b', lock dog; c', lock-dog pivot; d', lock spring; e' and f', magnet contacts; g', cotton spreader; h', filling plug; i', adjustment-screw cap; f', lock recesses; k', filling-plug gasket.

while the gauzes and glass are being cleaned all parts and surfaces should be inspected carefully for possible defects.

Any of the following defects in the gauze lowers the capacity of the gauze to cool the explosion flame and therefore decreases safety: A broken gauze wire, an enlarged mesh, mesh wires that have decreased appreciably in diameter by successive cleanings, and

wires that are coated with scale or rust of lower thermal conductivity than the original wire. A gauze that has any of these defects should be destroyed to prevent further use.

The inspection also should show other possible defects, such as a cracked or chipped glass, a broken gasket, a gasket doubled back on itself, an inadequate relighter, or a deformed bonnet. Failure of a glass

would expose the lamp flame and cause ignition of an external explosive mixture; a glass therefore should not be used if it is damaged in any way. A defective gasket usually does not form an adequate safety joint between the glass and gauze ring. A defective relighter is indirectly hazardous in that it invites unsafe opening of the lamp in an attempt to relight it.

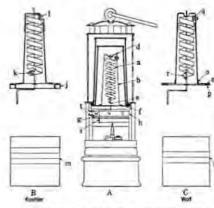


FIGURE 3.-Details of improved lamp,

The size of the bonnet louvers is determined by the opposing requirements of adequate ventilation in still atmospheres to give a freely burning flame and effective shielding of the gauzes in moving atmospheres; deformation of the bonnet usually interferes with normal burning of the lamp and may seriously lower its safety factor.

Each lamp part also should be examined as the lamps are assembled to make sure that all parts are included in the assembly, that each is in its proper place, and that asbestos gastes are above and below the glass. When the bowl is screwed to the frame it should be turned until the glass can just be turned by a thumb and one finger to allow for expansion.

The following precautions should be observed in using a flame safety lamp:

Be sure that the lamp is locked. Examine the lamp carefully to see that it is in good condition before using it.

Do not carry the key which opens the lamp with you.

Do not attempt to open the lamp in hold or tank. Always take into fresh air.

Be sure that lamp gauze is clean. Do not use one with rust, dirt, or oil on gauze.

Do not let lamp smoke. Soot may fill up the gauze,

Lamps that have not been used for some time may have rusty gauzes and hardened wick or gummy fuel. Do not use such a lamp.

#### HAZARDS OF AMMONIUM NITRATE FERTILIZER

The dangers involved in stowing and shipping ammonium nitrate fertilizer on board merchant vessels came into sharp focus when the French ship S. S. Grandcamp caught fire and exploded at Texas City. The Secretary of the Treasury appointed an Interagency Committee on Hazard of Ammonium Nitrate, Fertilizer Grade, to study every possible hazardous aspect of ammonium nitrate. The report of this committee will be in three parts. Part I is confined to a study of every possible hazardous aspect of the characteristics of ammonium nitrate fertilizer together with information relative to its hazards in marine transportation, the evaluation of suggested proposals for assuring safety in marine transportation, and recommendations to attain maximum safety in handling and stowage in such transportation. Part II will consist primarily of information relative to the hazards of ammonium nitrate ferillizer in land transportation, and in storage under various conditions. Part III will contain the results of themical and physical tests of the ammonium nitrate fertilizer and recommendations of national policy not included herein designed to attain the objective of maximum safety in the manufacture, handling, storage, stowage, and transportation of ammonium nitrate fertilizer.

This article contains excerpts from part I of the committee's report, since it is not possible to reprint the report in its entirety. These excerpts have particular reference to the ammonium mitrate fertilizer hazards in transpor-

tation on board vessels.

CHARACTERISTICS OF AMMONIUM NITRATE FERTILIZER WITH PARTICULAR REFER-ENCE TO ITS HAZARDS IN TRANSPORTA-TION ON BOARD VESSELS

(10.) The following conclusions mached by the committee, based upon information and experience thus far

developed, are set forth:

(a) Ammonium nitrate fertilizer of the type involved in the explosion on board the S. S. Grandcamp at Texas City is not of itself unstable at a temperature below 200° F.

(b) Ammonium nitrate fertilizer as a itself, and lacking mixture with combustible material, is not readily mitible. It is however, a vigorous and strong supporter of combustion. When subject to heat its melting point is at a temperature about 336° F. Apparently the lowest critical temperature of ammonium nitrate fertilizer is at about its melting point, at which temperature it gives off gas-

eous products, some of which are both combustible and toxic.

(c) The most common hazard to ammonium nitrate fertilizer in marine transportation is fire involving combustible containers or adjacent combustible material that may be present in the hold. Fire may be caused by, but not limited to open flame, sparks, burning embers, live cigarettes, cigar butts, or pipe ashes, oxyacetylene burning and welding torches, grounds and short circuits in electrical systems, exhausts of internal combustion engines, contamination by or contact with oxidizable substances capable of heating spontaneously and igniting, contact with wet paint, or oxidizable and drying

(d) Limited tests and experience indicate that ammonium nitrate fertilizer of the type involved in the Texas City disaster, stowed as cargo in holds of ships, does not heat spontaneously, when the temperature of the fertilizer at the time of loading

does not exceed 140° F.

(e) Tests so far conducted indicate that it is not possible to adversely affect ammonium nitrate fertilizer by

friction.

(f) Many small-scale tests indicate that in the absence of confinement and without added combustible or contaminating material it has not been possible to cause the detonation of ammonium uitrate fertilizer

by the application of heat.

(g) Experience with ammonium nitrate fertilizer packed in combustible containers and involved in a fire in a nonconfining structure or in a sufficiently vented compartment indicates that the combustible material will burn until consumed and that the combustion will then cease without causing the fertilizer to detonate. The record in this respect is extensive in railroad freight cars and well ventilated storage building. A ship's hold is not considered to be a nonconfining or sufficiently vented compartment when measured by this experience.

(h) Explosion, by any impact to which the fertilizer may be normally subjected to in transportation, is not likely at any temperature that will normally be encountered during

transportation.

(i) Tests so far conducted have failed to prove that it is possible at normal temperatures and under ordinary conditions to propagate a mass detonation of ammonium nitrate fertilizer by the use of blasting caps. The ammonium nitrate fertilizer in contact with the blasting cap apparently decomposed but such decomposition was confined to a very limited area and the action failed to propagate decomposition of the entire amount of the sample under the conditions of the tests.

(j) Combustible material impregnated with ammonium nitrate fertilizer will, when ignited, burn in a vigorous manner.

(k) In many tests samples of ammonium nitrate fertilizer, under conditions of loose piling, have stood the application of heat and flame without

exploding.

(1) In the committee's opinion, it is necessary to change the chemical stability of ammonium nitrate fertilizer to cause its explosion or detonation under conditions associated with its transportation as cargo. This chemical stability can be altered by the application of heat to a sufficiently high degree or by involvement of the fertilizer in a fire of combustible materials under certain conditions, that is confinement in a compartment which lends itself to the retention of heat and the building up of pressure generated by the products of decomposi-Excessive temperature and pressure create a dangerous condition in the storage or stowage of ammonium nitrate fertilizer, and in the opinion of the committee are the key factors that can cause the substance to explode or detonate.

(m) Ammonium nitrate fertilizer of the type involved in the Texas City disaster is not classified as an explosive under the definition contained in regulations governing "Explosives or Other Dangerous Articles on Board

Vessels."

SUGGESTED PROCEDURES TO ATTAIN SE-CURITY OF VESSELS WHEN IN PORT AND HAVING ON BOARD OR LOADING OR UN-LOADING A CARGO OF AMMONIUM NITRATE FERTILIZER

- (14.) (A) The committee suggests that such provisions of the following procedures as can be legally incorporated in regulations be so treated and the remaining procedures publicized in the widest possible manner as recommendations.
- (B) Condition: A vessel about to load a cargo of ammonium nitrate fertilizer:
- Prior to the beginning of actual loading of cargo the master shall:
- (a) Notify the Officer in Charge, Marine Inspection, United States Coast Guard, and
- (b) The municipal or state port warden if there is such an officer in the port, or
- (c) The chief of the municipal fire department if there is no port warden.
- (d) Consult sections 146.02-1 to 146.02-22, inclusive, 146.06-1 to 146.06-19, inclusive, 146.22-1 to 146.22-6, in-

clusive, and 146.22-100 (specifically the item ammonium nitrate) of the U. S. Coast Guard regulations entitled "Explosives or Other Dangerous Articles on Board Vessels, April 9, 1941."

(e) Take cognizance of the fact that the owners, the agent, and the master of the vessel, the stevedores, and longshoremen, the freight forwarder, shipper, and all other persons engaged in the handling and stowage of the ammonium nitrate fertilizer have the responsibility of observing the provisions of the regulations.

(f) Call a conference on the vessel of officers of the vessel, chief stevedore, hatch bosses, port warden, or chief of the local fire department to discuss all phases of the proposed loading and action to be taken in an emergency.

(g) Require all of the vessel's fire-fighting equipment to be checked to be certain that there is water under pressure in the mains, that sufficient hose is available to reach into the hold, that the engine department is instructed to maintain proper pressure on the fire mains with reserve pump or pumps in ready status, that oxygen or fresh air breathing apparatus and masks are ready and handy for use. (The most dangerous gases likely to be encountered are oxides of nitrogen and carbon monoxide.)

(h) Instruct the vessel's cargo officer to maintain a continuous watch over every feature of the handling and stowage and the behavior of personnel engaged therein. For foreign vessels supervision shall be maintained by a licensed officer of the vessel. For domestic vessels a licensed officer of the vessel or a port officer possessing a merchant marine officer's license issued by the United States Coast Guard may be so assigned.

(2) Prior to the beginning of actual loading of cargo, domestic vessel operators, or agents of foreign vessels, shall be responsible for providing and maintaining a fire watch authorized and instructed to prevent smoking by any means within their command. (One man of the fire watch shall be stationed in the cargo hold in which the fertilizer is being stowed.) The master is charged with the responsibility of supervising the fire watch. He may delegate this responsibility to the cargo officer in writing (log entry).

(3) Prior to the beginning of actual loading of cargo it shall be the responsibility of the master to have the following operations performed and carried to completion:

(a) Remove all debris and broom clean the hold in which the ammonium nitrate is to be stowed, in addition to other requirements herein. (b) Lay clean dunnage on tank top or deck of the hold.

(c) Do not allow paper to be used as dunnage.

(d) Inspect housekeeping of other portions of the ship, removing dirt and rubbish from the ship.

(e) Fit fire screens of not more than one-sixteenth inch mesh over outlet of galley smoke pipe. Fit fire screen of not more than one-eighth inch mesh over outlet of main ship funnel. Have cowl ventilator screens in place.

(f) Designate either on the ship or ashore a compartment or an area in which smoking is permitted. If the compartment is on board ship, the port holes must be screened or remain closed to prevent disposal of "butts" outside of the smoking room.

(g) Prohibit smoking on deck or elsewhere in the ship, including living quarters, (designated smoking compartment excepted). Instruct fire watch to enforce this prohibition

when hatches are open.

(h) Post "No smoking" signs at the gangplank and at the approaches to open hatches. "No smoking" legends painted on deck houses, bulwarks, and hatch coamings are not considered sufficient for this purpose. The signs should be bright, clean and painted on portable boards having hangers or fitted on standards, and lettering should be in block letters, at least 3 inches high. Red lettering on a white background, or the reverse thereof, is required. Foreign vessels shall post "No smoking" signs in English, and in the language of the country of registry.

(i) Conduct a fire drill, assuming a fire is in the hold in which the ammonium nitrate fertilizer is to be

stowed.

(4) During loading or unloading operations, repairs involving cutting or welding shall not be undertaken on board the vessel, except in accordance with the provisions of section 146.02–20 of the United States Coast Guard regulations entitled "Explosives or Other Dangerous Articles on Board Vessels," and then only upon written permission of the Officer in Charge, Marine Inspection, United States Coast Guard, and such operations shall be attended by a fire watch supplied with the proper fire extinguishing equipment.

(5) A ship having ammonium nitrate fertilizer on board shall, while moored or anchored, be maintained

in an operating status.

(6) A ship loading, unloading, or having on board a cargo of ammonium nitrate fertilizer, and unable to move under its own power, shall not be permitted to moor or anchor in a port, except upon express permission of the Officer in Charge, Marine Inspection, United States Coast Guard; and then only when the owner or master provides one or more tugs in constant attendance to move the ship. A ship unable to maintain power for fire pumps shall provide fire protection suitable to the Officer in Charge, Marine Inspection.

(7) When a vessel is working ammonium nitrate fertilizer at any location in the navigable waters, the following operations shall not be permitted until all cargo hatches are secured and with tarpaulins in place:

(a) Oil or coal bunkering.

(b) Cleaning of the fireside of boilers.

(c) Machinery or structural repair, except as specifically permitted by the Officer in Charge, Marine Inspection, United States Coast Guard.

(8) A vessel having ammonium nitrate fertilizer on board shall:

(a) When moored to a pier be moored bow out to permit easy exit. When moored to a wharf it shall be moored with bow in the direction affording easy exit to an isolated deep water section of the port. With the exception of barges servicing the vessel, no other vessel shall be moored outboard of the principal vessel.

(b) Provide a towing hawser made fast to the bits with slack coiled on deck and hung through the chock on the offshore side of the vessel so that the eye is approximately 10 feet from the water. One such hawser shall be so fitted fore and one aft on the vessel.

(c) Have sufficient engine and deck crew on board the vessel at all times in order to properly man the vessel in event of an emergency.

(d) When moored to a pier or wharf, have the vessel's anchors stowed and

secured in its hawse pipes.

(C) Condition: The master of a vessel entering a harbor and having on board a cargo of ammonium nitrate fertilizer shall:

(a) Notify the Officer in Charge, Marine Inspection, United States

Coast Guard, and

(b) Notify the municipal or state port warden if there is such an officer in the port, or

(c) Notify the chief of the municipal fire department if there is no port warden established.

(d) Observe all of the applicable provisions of instructions set forth in the foregoing paragraphs of this directive, and in addition any other local instructions given by the port warden, the chief of the local fire department, or the Officer in Charge, Marine Inspection.

PROCEDURE IN EVENT OF FIRE INVOLVING AMMONIUM NITRATE FERTILIZER IN A CARGO HOLD OF A VESSEL

(15.1 (A) The committee recommends the following procedures be in-

corporated in the dangerous cargo regulations as provisions of regulations, if legally possible, or as recommended practices if statutory authority does not exist.

(a) In event of fire notify local fire

department immediately.

(b) Apply water immediately and in as much volume as possible, preferably by using fire hose of 1½ inches to 2½ inches diameter. Bring as many hose lines to bear as the capacity of the supply will permit.

(c) Salt or fresh water may be

used with equal efficiency.

(d) Do not hesitate to apply the water directly to the containers of the ammonium nitrate fertilizer as instantaneous cooling is the desired objective. No consideration shall be given to saving the cargo from water damage. Extinguish the fire first, and only then consider salvage.

(e) The effectiveness of water sprinkler or spray systems or water fog for fires involving ammonium nitrate fertilizer is doubtful. Water deluge systems have been effective in extinguishing fires in this type of substance. Carbon dioxide gas would be ineffective insofar as excluding oxygen is concerned but might aid in cooling. Its use is not recommended except as an assisting agent while water is being applied. Foam would be of no particular value. Hand extinguishers are useless in this type of fire.

(f) Do not apply steam as an extinguishing agent. The heat of the steam will increase the temperature of the mass and this will increase the hazard.

(g) Do not close the hatch and do not blank off the hold ventilators.

Ammonium nitrate fertilizer is an oxidizing material and is capable of liberating sufficient oxygen to support a hot fast-burning fire. Sealing the hold will confine the heat of the fire, increase the temperature of the mass, cause pressure to rise, and thus aggravate the situation and compound the hazard. Remember high temperature and pressure are conditions to be avoided. At temperatures less than 200° F, it is not likely that the chemical stability of ammonium nitrate fertilizer will be affected.

(h) Oxygen breathing apparatus or hose-connected, fresh-air breathing apparatus will guard personnel against fumes generated in a fire involving ammonium nitrate fertilizer. Oxides of nitrogen and carbon monoxide are the most dangerous of the gases likely to be encountered in such a fire. The normal practice in combating a fire in the hold of a vessel is to batten down the hatches, close or blank off ventilators, and thus exclude the supply of oxygen to the fire. However, such practices have no such effect when the substance involved in the fire is an exidizing material. Ammonium nitrate fertilizer is an oxidizing material and involved in a fire will liberate oxygen freely.

(i) If sufficient heat is present it may happen that during the application of water, steam may form in pockets in the stowage of the bags of fertilizer and develop eruptions with force comparable to explosions. For this reason it is judicious not to approach too close to the fire and not become too alarmed at such steam explosions. The fire fighter should protect himself by guiding the stream from behind the protection of the hatch coaming, deck house, or other substantial barrier. The foregoing should not be interpreted as superseding "on the spot" judgment. The quicker the temperature is lowered the less likelihood there will be of steam explosions or the generation of oxides of nitrogen fumes. Rapid reduction of temperature is the essence of the entire control. After extinguishing the fire do not enter the hold without oxygen or hose connected. fresh-air breathing devices, until it has been determined all gases have been vented from the hold.

(j) Warn unnecessary personnel to leave the area, police the area, to evacuate and exclude personnel not required for emergency operations.

(k) Clean-up operations. After the extinguishment of the fire, the damaged fertilizer should be removed and disposed of Upsalvageable fertilizer may be disposed of by burying in the ground or by dumping in deep water inasmuch as it is soluble in water. When all the fertilizer has been removed the hold should be hosed and scrubbed and all residue of fertilizer washed overboard. It is advisable that all metal of the ship's hold that has been contacted by ammonium nitrate fertilizer be thoroughly washed and scrubbed to prevent corrosion. Wooden ceiling, cargo battens, and other wooden protective battens that have been contacted by wet or molten ammonium nitrate fertilizer shall be removed and replaced by new material. Wood impregnated with ammonium nitrate fertilizer, if contacted by open flames, will ignite readily and burn vigorously.

## LESSONS FROM CASUALTIES

#### Drowned by Lightning?

Acts of God do not always, by themselves, endanger the lives of those on board ship. More frequently than not, the acts of man which follow the acts of God bring misfortune to man himself. This lesson was repeated recently on a small tanker struck by lightning in a southern east-coast port. Five of the crew members immediately jumped overboard, one of whom was drowned.

The vessel, having discharged a part cargo of gasoline, departed from the oil dock and was en route down river, tank tops and openings properly secured. A heavy rain and an electrical storm was in progress at the time. The second assistant engineer was on watch in the engine room and the master was navigating the vessel

in the pilothouse. At about noon, while less than a mile from the dock, the mate and deckhand entered the pilothouse to relieve the master. At that instant there was a sharp crackling sound and an explosion. The forward deck and port side of the vessel became engulfed in flames.

The deckhand stepped through the starboard door of the pilothouse, seized a life-ring and jumped overboard. The mate stepped out of the port door, ran aft and jumped overboard on the starboard side. The master stopped outside the port door and pulled the valve to the CO<sub>2</sub> system to the cargo tanks. Thereafter, all flames subsided with the exception of those coming from the expansion trunks at No. 3 and No. 4 tanks just forward of the pilothouse.

The master went aft and called

into the engine room. The second assistant engineer answered from the starboard side of the main deck close by. He informed the master that all hands with the exception of themselves had jumped overboard and recommended that they do likewise. The master asked the second assistant to stop the engines as the vessel was proceeding at its full speed of 6 knots. While the engineer stopped the engines, the master went forward and dropped the anchor. He then attempted to put out the fire in No. 3 and No. 4 expansion trunks with a portable CO, extinguisher, but to no

The master then asked the engineer to start the fire pump. The master noted that by directing a stream of water into the expansion trunks, only increased the flames. He then

directed the water against the forwardhouse, which caused a spray to cover the tank tops, thus extinguish-

ing the flames.

In the water, the deckhand with the life-ring heard his name called by another deckhand, 4 or 5 yards away. Unable to swim towards the second deckhand because of the ring around his body, the first deckhand tried other efforts to answer the frantic calls for "help." He was too late; the second deckhand disappeared below the surface. A short while later, a small yacht rescued the four remaining crew members from the water and the master and engineer from the vessel.

Of the five men who had jumped overboard, only two had availed themselves of lifesaving equipment. One had taken a life-ring, and the

other a life preserver.

There were no personnel injuries as a result of the explosion and fire. Materiel damage consisted of four missing tank tops and vent pipes and minor damage to other parts of the vessel, including the lightning arrestor on jack staff forward.

It should be obvious from the entire incident that the only person who acted wisely was the master. He is to be commended for his levelheadedness throughout. He practically fought the whole fire singlehanded. He used good judgment, which not only saved the owner from possible total loss of the vessel, but demonstrated conclusively that the firefighting equipment required on such vessels actually fulfills its purpose.

Little can be said in favor of the action taken by the five crew members who lumped overboard with or without lifesaving equipment. They should have at least hesitated long enough to appraise the casualty and to consult the master, as in the case of the second assistant engineer. Had they done so, chances are they would have been asked to assist in fighting the fire which might have resulted in an even sooner extinguishment of the fire. It is axiomatic that the longer a shipboard fire is left burning, the more difficult it is to extinguish. The most effective fire-fighting efforts are those initiated immediately after the fire begins.

Had the crew members remained on board to assist the master, the one drowning would not have occurred.

Had the master not used the firefighting equipment, or had he heeded the engineer's recommendation to go overboard, the vessel, a small tanker engulfed in flames and moving at 6 knots, would have been a menace to navigation, as well as to dock and shore facilities had the vessel altered course on its own and headed toward shore. Had the incident taken place prior to the vessel's departure from the oil dock, the consequences would have been far more serious.

Contact by lightning is a happenstance. It does not foretell doom, even to a tank vessel, if all those on board act wisely and in accordance with good seamanship.

#### Small Boat Casualties and Accidents

Now that the vachting season is over in the northern parts of the United States a review of casualties and accidents is worthwhile before making next year's plans, Each spring we all look forward with anticipation to enjoyment found in small boating, but often gloss over the hazards involved. While the Coast Guard does not have complete jurisdiction over the reporting and investigation of small boat casualties and accidents, yet during the period from July 1945 to August 1947, 95 serious casualties or accidents were reported in which a total of 13 lives were lost and approximately \$331,635 of damage was reported.

The big hazard in small boating arises from fumes collecting in the bilges. These fumes collect through improper ventilation and often result in either an explosion or fire when a spark or flame is introduced into the confined space. Petroleum vapors are heavier than air and flow towards the lowest points within a boat. Experiments have shown that 50 cubic feet of explosive vapor can be generated from one-quarter pint of gasoline (about one-half a teacupful), and if allowed to accumulate in confined spaces it can easily wreck by explosion a 50-foot boat.

The 95 boats of less than 15 gross tons which were involved in casualties or accidents reported to the Coast Guard were damaged or destroyed due to the causes set forth in the following list:

Pumes in bilges (improper ventila-+48 Fire or explosion of unknown origin. No backfire screen on carburetor .... 10 Engine spark ignited bilge fumes \_\_\_ Short circuit, electric system..... No bilge ventilation Backfire of engine..... Motor starter spark..... Fire in galley. ...... Leaky gasoline line Fire from overheated engine..... Fire following collision.... Explosion of batteries..... Careless use of matches.... Faulty installation of gas tank..... Electric hand drill Lightning .....

\*The explosion of one boat caused damage to two other boats moored close aboard. These casualties or accidents demonstrate forcibly the necessity for the following:

- Properly ventilated bilges and engine spaces. This is absolutely essential to the safe operation of any boat.
- Properly installed vents for fuel tanks. The vent pipe should discharge to open air away from the hull openings, hatches, windows, doors, etc., and the outside end of the vent should be screened.
- Properly installed fill pipes. The fill pipe should be firmly attached to tight deck plate. The fill pipe should extend to bottom of tank with a well to form a liquid seal.
- 4. Properly installed bilge ventilating blower of adequate size for the space in which used. The ventilating bilge blower should be operated for at least 5 minutes before attempting to start the engines.
- Properly installed drip pans and backfire screens for each carburetor.
   The drip pans should be cleaned before starting the engines.
- Properly installed cooking equipment. Gasoline stoves should not be used. Gasoline should never be used for priming.
- Maintain good housekeeping practices. The entire boat and especially the engine compartment should be kept clean and free from flammable rubbish, loose oil and grease, and dirty waste or rags.
- 8. Proper fueling operations should be followed. Except in emergency, all fueling should be completed before dark. All fires or open lights should be put out and spark-causing devices should be secured before fueling operations are started and sufficient time allowed for proper ventilation after the fueling operation has been completed before fires or open lights or other spark-causing devices are put into operation.
- Maintain fire extinguishers located strategically throughout the boat in proper working order at all times.
- 10. Maintain proper ventilation while the boat is idle and work is being performed in the engine room or other confined spaces so that no accumulation of fumes can be set off by a spark or light.
- Make frequent inspection of the electrical system and equipment to check for short circuits and broken insulation.
- Prevent fuel spills from getting into hull or bilges during fueling operations. When fuel is spilled be sure to wipe up all of it.

#### SAFETY HINTS

Rope does not have to be around your

There are three ways of doing a job-

- "The right way
- "The wrong way
- "The haphazard way


Think safety-do it the safe way.

An injured eye has no trade-in value on an artificial eye.

#### WHAT NOT TO PAINT

- \*Rubber gaskets on watertight doors, portholes, and deadlights.
- \*Threads on bolts and nuts.
- \*Builders name plates on lifeboats.

- \*Manufacturers plates on boat davits.
- \*Identification plates over compartments or rooms.
- \*Fire extinguishers or lifebuoy lights.
- \*Radio antenna leadin or outlet
- \*Valve tags on fire extinguishing systems.
- \*Gear clutch shaft on anchor windlass.
- \*Detector heads or sprinkler heads.
- \*Knife edges of watertight doors and hatches.



## **APPENDIX**

## Navigation and Vessel Inspection Circular No. 10–47

United States Coast Guard, Washington 25, D. C., Oct. 24, 1947.

Methods of Construction of Class A-60, A-30, and A-15 Bulkheads and Decks to Meet the Requirements of Subchapter M, Construction or Material Alteration of Passenger Vessels of the United States of 100 Gross Tons and Over Propelled by Machinery

 Requests have been received from shipbuilders and others concerned for information concerning the application of insulation, bulkhead panels, and deck coverings to achieve the various classifications of bulkheads and decks required by subchapter M.

2. There are inclosed sketches showing typical constructions which will meet the various classifications. The thicknesses of approved materials required are minimums and greater thicknesses will be permitted. It is obviously impossible to anticipate all of the combinations of materials which might be used, but approval will be given in specific instances where it is desired to use a method of connot indicated struction by the sketches, provided it is equivalent in and heat transmission integrity qualities.

Care should be taken in applying materials other than those required. Additional approved bulkhead panel material, structural insulation, deck covering, or incombustible material may be used without restriction provided the integrity of the construction is not affected. Combustible trims and veneers may be used where permitted by the regulations, but may perform no structural function and may not be used to maintain the integrity of the construction. Overlays, such as rubber tile, linoleum, etc., not exceeding 3/8" in thickness may be applied over the required deck construction. Such overlays need not be approved. Rugs and carpets may be used in addition to any deck covering or overlay installed. Rugs and carpets used in stairways or corridors shall be of wool or other material having equivalent fire-resistive qualities.

4. There are also inclosed lists of materials approved as of this date which may be used in accordance with the sketches.

(S) J. F. FARLEY, Admiral, U. S. C. G., Commandant.

## Equipment Approval by the Commandant

By virtue of the authority vested in me by R. S. 4405 and 4491, as amended (46 U. S. C. 375, 489), and section 101 of the Reorganization Plan No. 3 of 1946 (11 F. R. 7875), as well as the additional authorities cited below, the following approvals of equipment are prescribed and shall be effective for a period of five years from date of publication in the FED-ERAL REGISTER unless sooner canceled or suspended by proper authority:

CLEANING PROCESSES FOR LIFE PRESERVERS (Where buoyancy fillers are not removed from envelope covers during cleaning process)

Approval No. 160.006/10/0, Western

Incl: Sketches of Bulkhead and Deck Constructions. List of Approved Deck Coverings. List of Approved Structural Insulations, List of Approved Bulkhead Panels. List of Approved Incombustible Materials.

Note.-The sketches and list of materials approved referred to in paragraphs 2 and 4 of this circular are not reproduced due to limitation of space, however, copies of this circular may be obtained from the Commandant (HA). Coast Guard Headquarters, Washington 25, D. C., or from any Coast Guard District Commander.

Canvas cleaning process for kapok life preservers, as outlined in attachment to manufacturer's letter of 14 October 1947, submitted by Western Canvas Products Co., 1200 Tenth Avenue. Seattle 22. Washington.

(R. S. 4417a, 4426, 4488, 4492, 35 Stat. 428, 49 Stat. 1544, 54 Stat. 164, 166, 346, and sec. 5 (e), 55 Stat. 244, as amended; 46 U. S. C. 367, 391a, 396, 404, 481, 490, 526e, 526p, 1333, 50 U. S. C. 1275; 46 CFR 160.006-4) (12 F. R. 7814, November 19, 1947.)

#### MECHANICAL DISENGAGING APPARATUS (For lifeboats)

Approval No. 160.033/36/0, Steward type B releasing gear, approved for maximum working load of 16,600 pounds per set (8,300 pounds per hook), identified by general arrangement Dwg. No. 2131-8, dated 24 September 1947, approved for use on all vessels except ocean and coastwise over 3000 gross tons where it may be used for replacement purposes only, submitted by Welin Davit and Boat Division of the Robinson Foundation. Inc., Perth Amboy, N. J.

(R. S. 4417a, 4426, 4488, 49 Stat. 1544, 54 Stat. 346, and sec. 5 (e), 55 Stat. 244, as amended; 46 U.S. C. 367, 391a, 404, 481, 1333, 50 U. S. C. 1275; 46 CFR 37.1-7, 59.68, 76.62, 94.59) (12 F. R. 7814, November 19, 1947.)

#### LIFEBOATS

Approval No. 160.035/177/0, 31.0° x 11.25' x 4.5' steel motor-propelled lifeboat with radio cabin, 74-person capacity, identified by general arrangement Dwg. No. 2891, dated 7 March 1947, manufactured by the Welin Davit and Boat Division of the Robinson Foundation, Inc., Perth Amboy. N. J.

Approval No. 160.035/178/0, 16.0' x 5.5' x 2.37' steel oar-propelled lifeboat, 12-person capacity, for service on vessels other than ocean and coastwise vessels, identified by construction and arrangement Dwg. No. 16-1, dated 21 January 1947, and revised 6 October 1947, manufactured by Marine Safety Equipment Corp., Point Pleasant, N. J.

Approval No. 160.035/175/0, 12' x 4.5' x 1.85' steel, oar-propelled lifeboat, Type OMS, for service on vessels other than ocean and coastwise vessels, 6-person capacity, identified by construction and arrangement Dwg. No. OMS 1A dated October 1947. manufactured by Tregoning Industries, Inc., Seattle, Wash. (12 F. R. 7269, November 6, 1947.)

(R. S. 4417a, 4426, 4481, 4488, 4492, 35 Stat. 428, 49 Stat. 1544, 54 Stat. 346, and sec. 5 (e), 55 Stat. 244, as amended (46 U. S. C. 367, 391a, 396, 404, 474, 481, 490, 1333, 50 U.S. C. 1275; 46 CFR 37.1-1, 59.13, 76.16, 94.15, 113.10) (12 F. R. 7814 November 19, 1947.)

> J. F. FARLEY, Admiral, U. S. Coast Guard, Commandant.

#### Certification of Articles of Ship's Stores and Supplies

Articles of ship's stores and supplies certificated from October 25, 1947, to November 25, 1947, inclusive, for use on board vessels in accordance with the provisions of Part 147 of the regulations governing "Explosives or Other Dangerous Articles on Board Vessels:"

G. N. Coughlan Co., West Orange, N. J., Powder Chimney Sweep Soot Destroyer, Certification No. 236, November 5, 1947.

## INDEX FOR "PROCEEDINGS OF THE MERCHANT MARINE COUNCIL"

Volume IV, January Through December 19 Page A Scaplane Takes a Ride\_ 148 Aids to Navigation— All Purpose High Velocity Fog Nozzle— Aluminum Ship Construction— Sf American Merchant Marine Confer-133, 149, 185 ence \_\_ Auxiliary, Coast Guard, C Motorbout Inspections. Amendments to Regulations: Courtesy CFR:
Chapter I, Coast Guard, Department of the Treasury 121, 138
Chapter II, Corps of Engineers,
War Department 121
Chapter III, Coast Guard; Inspection and Navigation 56
Chapter IV, Coast Guard; Navigational Aids 106
CFR, Chapter I, Coast Guard; Inspection and Navigation; Subchapter A:
Procedures Applicable to the Procedures Applicable to the Public\_ Subchapter B Merchant Marine Officers and

Pas	Į,
Subchapter C:	
Motorboats and Certain Ves-	
sels Propelled by Machinery	
Other Than Steam More	
Than 65 Feet in Length 24, 8	ū
Subchapter D:	
Tank Vessels 26, 13, 90, 12	3
Subchapter G:	
Ocean and Constwise, Rules	
and Regulations 26, 27, 9	ì
Subchapter H:	•
Great Lakes, General Rules	
and Regulations 26, 27, 9	2
Subchapter I:	-
Bays, Sounds, and Lakes Other	
Than the Great Lakes, Gen-	
eral Rules and Regulations 26	1
27, 9	
Subchapter J:	**
Rivers, General Rules and Reg-	
plations 26, 27, 9	2
Subchapter K:	"
Seamen 93, 19	e
Subchapter M :	•
Construction and Material Al-	
Construction and ataterial At-	

sels of the U. S. of 100 Gross

947	
Pi	ige
Tons and Over, Propelled by Machinery Subchapter N:	28
Explosives and Other Danger- ous Articles or Substances and Combustible Liquids on Board Vessels 93, 1	23
Subchapter O: Regulations Applicable to Cer- tain Vessels and Shipping During Emergency	93
Appendix A: Waivers of Navigation and Vessel Inspection Laws and Regula- tions. 89, 106, 1	
Bridges, Regulations for Lighting	8
Cargo Handling 1	71
Casualty Statistics, Merchant Vessels_ Casualties, Merchant Vessels—Fiscal	49
Year 1946	64
Cleaning Boiler Tubes 1	16
Coast Guard Auxiliary - Courtesy	
Motorboat Inspections	T
Coast Guard Merchant Marine Activi-	28

	Page		Page		
Coast Guard Assistance Operations	69	Helicopter Substitutes for Line-	·	8-47 Procedure Effecting Waivers	Page
II-A Freighter Converted for the Transportation of Edquified petro-		Throwing Gun Hints for Proper Operation of Mer-	86	of Navigation and Inspection Laws and Conditional Waivers of	
eum Gases	169	chant Marine Radar. Inspection Condition Precedent to	67	Manning Requirements; Changes	
18, 42, 66, 82, 114, 130, 146	166	Documentation	23	in Waiver Authority Occasioned by Enactment of Public Law 27.	
Onngerous Articles on Board Vessels_ ODT, Use of on Board Ship	149	of Life at Sea	167	Eightieth Congress as Amended by Public Law 293, Eightleth	
Del Norte. Documentation, Inspection Condition	22	International Ice Patrol. International Meeting of Radio Alds	48	Congress  9-47 Safety Requirements for	154
Precedent to	23	to Navigation.	85	Motorboats Operated for Pleas-	
Drunks and Fools, the Lord Does Not Take Care of	149	International Meeting on Radar, Radiobeacons, Decca and Loran	101	ure and Commercial Fishing Pur- poses and the Requirements for	
Equipment: 61, 77, 110,	125	A Line Bite Is Dangerous	24	the Numbering and Recording of Undocumented Vessels	173
Buoyant Cushions for Motorboats	13.	Accidents Boiler Fallure Due to Tube Ex-	152	10-47 Methods of Construction of	110
37, 60, 75, 94, 108, 124, 140, 160.		pansion	12	Class A-60, A-30 and A-15 Bulk- heads and Decks to Meet the Re-	
Buoyant Apparatus 75, 142, Bollers 93, 124, 142, 161,	176	Boitled Death Carelessness Causes Accidents	24	quirements of Subchapter M, Con- struction or Material Alteration	
Boiler Feed water Regulators and Low Water Alarms	142	Check your Compass Compressed Hydrogen Gas Is Dan-	58	of Passenger Vessels of the United States of 100 Gross Tons	
Certification of Articles of Ship's		gerous	88	and Over Propelled by Ma-	
Stores and Supplies 61, 77, 110, 125,	208	Compressed Air and Inflammable	172	National Maritime Day	100
Cleaning Process for Life Pre- servers 37,		Denth in the Engine Room Denth Larks in Void Spaces	105	Navigation, Radar Numbering of County and Municipal	182
Containers for Emergency Rations_	141,	Drowned by Lightning Empty Hazards	205	Vessels	7
Compasses, Lifeboat 14, 76, 142	177	Exhaust Gases Take Their Toll.	12 87	Numbered and Undocumented Vessels_ 49, 80	6, 132
Davits, Lifeboat 108, 141 Deck covering	177	Fire Follow Directions Faithfully	104 53	Operation Phobos Presidential Proclamation 2732	121
Disengaging Apparatus	14.	Foresight Will Provide the Ounce of Prevention	121	Present and Future Problems of the American Merchant Marine	100
Electrical Appliances 36, 61, 110, 125,	142	Governors and Other Delicate and		Proposed Changes in Regulations.	
Embarkation-Debarkation Ladder_ Fire Extinguishers, Hand Portable_	100,	Finely Adjusted Mechanisms Hazards of Ammonium Nitrate	120	Hearings for Proper Operation of,	131
Firing Attachment for Lyle Gub	177	Horse Play at Work	203	Merchant Marine	147
Type Line-Throwing Appliances_	142,	Lubrication Prevents Casualties Neglect of Duty is Expensive	52 73 151	Radar Plotting Radar Navigation	182
Fire Indicating and Alarm Systems_	70,	Oil Pellution is Dangerous	12	Radar, Radiobeacons, Decca and Loran, International Meeting of	101
Fire Retardant Material for Vessel	177	Radar and the Pilot Rules Remember your Responsibility	151	Radio Aids to Navigation, Interna- tional Meeting.	85
Construction 36, 60, Flashlights 60,	109	Respect Mooring Lines, They are Dangerous	136	Radio Installations in Lifeboats	170
Flame Arrestors 60	142	Slants on Safety	73	Small Watercraft	117
Flame Safety Lamps—95, 110, Fusible Plugs—95, 110, Gas Masks and Breathing Appara- tus—76, 109,	142	Small Boat Casualties and Acci- dents	206	Redesigned Standard C3 Cargo Ship Regulations for Lighting Bridges	85
Gas Masks and Breathing Appara-	142	Steering Gear Telemotor Trouble Storage Battery Explosions	186	Rules of the Rona: Differences in the Various Rules of	
Gas Kanges Using Propage or Bu-	142	The Pilot Rules Again Unsafe Practices. 173	172	the Road	10
Hand Propelling Gear, Lifeboat.	142	Watch Out for Mechanical Fall-		the Rules	71
Hatches, Lifeboat and Life Raft Items Suitable for Merchant Marine	142	Marine Information Broadcasts 50,	102,	Important Points of Difference in the Rules	71
Use14, 37, 7 Ladders, Embarkation - Debarka-	7, 95	Merchant Marine Investigating Units_	184	Pilot Rules, Obey Them and Avoid Collisions	103
tion	142	Merchant Marine Personnel Statis-		Proposed Changes in Western Riv-	118
36, 76, 109, 124, 141, 142, 161	. 177	ties15, 38, 62, 78, 111, 143, 163, 179, 195,	212	ers Rules Signals	133
Life Preservers 76,		Merchant Marine, Present and Future Problems of	100	The Various Rules and Regulations and the Arens in Which They	
Line Throwing Appliances 142 Line Throwing Appliances 142 Liquefied Petroleum Gas Valves.	, 177	Motorboat Panel and Yachting Navigation and Vessel Inspection Cir-	43	The Meeting Situation	9.104
Fittings and Gauges	142	No. 77. Requirements for Motor-		Safe Handling of Inflammable and Combustible Liquids	150
Mechanical Disongaging Apparatus, Lifebont	142	boats Operated for Pleasure and	an.	Safety of Life at Sea, International	
Mirrors, Emergency Signaling	142	No. 78, Numbering of Certain Un-	33	ConventionSanta Barbara	167
Pressure Relief and Spill Valves Pressure Vacuum Relief Valves	61	documented Vessels Sold as Sur- plus by the USMC or WSA,		Sengoing Duck Ship Fumigation—Hydrocyanic Acid_	115
Relief Valves for Liquefied Inflam-		Amendment to Navigation and Vessel Inspection Circular No.		Sound Operated Fog Signal.	70
Ring Life Buoys16	1.142	75	13	Standard C3 Cargo Ship, Redesigned_ Station Bills for Merchant Vessels_ 17	0, 184
Safety Valves 110, 141 Searchlights for Motor-Lifebouts	142	0-47 Status of Navigation and Vessel Inspection Circulars	58	Statistics, Merchant Vessel Casual- ties	49
Sen Anchors	142	1-47 Suspension of Navigation and Vessel Inspection Laws by		Statistics, Merchant Vessel Casual-	
Signal Pistols	142	Secretary of War- 2-47 See Circular No. 7-47.	124	Structural Failure of Riveted Ship.	83
Sound Powered Telephones 142 Telephone Systems 142	30	3-17 Elimination of Fire Hazards	***	Termination of Approvals:	-
Water Lights 36, 70	142	on Excursion Vessels 4-47 Motor-Propelled Lifebonts on	138	Automatic Floating Electric Water Lights	162
Winches, Lifebont 143	160	5-47 Marking Fire and Emergency	139	Fire and Indicating Alarm Sys- tems	161
Explosives and other Dangerous Ar- ticles on Board Vessels	1.417	Equipment and Apparatus, Fire		Fire Extinguishers, Hand Portable	
Fern. Federal Court Decides Radar Col-	69	Door, Watertight Doors, Lifebout Embarkation Stations and Direc-		Carbon-Dioxide type Kapok Life Preserver	177
Helon	198	tion Signs, Stateroom Notices, Instructions for Changing Steer-		Ladders, Embarkation - Debarka-	177
Flame Safety Lamps. For Generating Equipment for Fire	199	ing Gears, etc	139	Life Preservers	161
Fighting on Board Ship Fog Nozzle, All Purpose High Ve-	14	Bollers on: Necessity of Opera-		Lifesaving Equipment, General	141
locity	86	tion of, at a Factor of Safety of Not Less Than 4	154	Miscellaneous Equipment or Instal-	
Pereign Coast Guard Merchant Ma-	70	7-47 Inspected Steam Vessels; Boilers on; Necessity for Opera-	o tal	Use of DDT on Shipboard	141
rine Detalls	148	tion of, at a Factor of Safety		Whaling Conference	67
Hearing for Proposed Changes in Regulations	131	of Not Less Than 4; Cancellation of Navigation and Vessel Inspec-		What Not to Paint	207
Hearing Units 8, 23, 69, 86, 103	, 150	tion Circular No. 6-47	154	Yachting and Motorboat Panel	43

## Coast Guard District Commanders and Merchant Marine Activities

District	Title	City	State	Address
lst	Commander, 1st Coast Guard District. Marine Inspection Officer Officer in Charge, Marine Inspection do do	do do Portland	do do Maine	1400 Customhouse, 1300 Customhouse, 447 Commercial St. 76 Pearl St. 409 Federal Bldg.
24	Commander, 2d Coast Guard District Marine Inspection Officer Officer in Charge, Marine Inspection do	do do Cairo Dubuque Cincinnati Louisville Memphis Nashville Pittsburgh	do do Illinois Jowa Ohio Kentucky Tennessee do Pennsylvania	232 Old Customhouse. 210 Old Customhouse. 216 Old Customhouse. 216 Old Customhouse. 225-427 New Post Office Bldg. 301 Post Office and Courthouse. 748 Federal Bldg. Kentucky Home Life Bldg. 322 Customhouse. 1018 Stahlman Bldg. 1215 Park Bldg. Post Office Bldg.
34	Commander, 3d Coast Guard District Marine Inspection Officer Officer in Charge, Marine Inspection do do do do do	do do New London New Haven Albany	do do Connecticut do New York	42 Broadway. Do. Do. 302 New Post Office Bldg. 311 Federal Bldg. 313 Federal Bldg. 801 Customhouse, 2d and Chestnut St.
5th	Commander, 5th Coast Guard District Marine Inspection Officer Officer in Charge, Marine Inspection do	dodo	do	Box 540, New Post Office Bldg, Do. 204 Customhouse. 209 Chamber of Commerce Bldg.
7th	Commander, 7th Coast Guard District Marine Inspection Officer Officer in Charge, Marine Inspection do do do do do	dodoTampa CharlestonSayannah	dododododododod	935 DuPont Bldg. 500 Professional Bldg. 501 Professional Bldg. 406 Federal Bldg. 32 Custombouse. 205 Custombouse. 210 Federal Bldg.
8tb	Commander, 8th Coast Guard District. Marine Inspection Officer Officer in Charge, Marine Inspection do do do do do	dodo	do do Alabama Texas do	382½ Customhouse. 313 Customhouse. 311 Customhouse. 555 Courthouse and Customhouse. 410 Bleustein Bldg. 232 Customhouse. 310 Appraisers Store Bldg.
9th	Commander, 9th Coast Guard District Marine Inspection Officer Officer in Charge, Marine Inspection do	do do Buffalo Oswego Detroit Duluth Toledo Saint Ignace Chicago Ludington	do do New York do Michigan Minnesota Ohio Michigan Hilinois Michigan	1700 Keith Bldg. Do. 1134 Keith Bldg. 440 Federal Bldg. 205 Federal Bldg. 235 Federal Bldg. 311 Federal Bldg. 311 Federal Bldg. 402 Courthouse and Customhouse. Municipal Bldg. Customhouse, 610 Canal St. National Bank of Ludington. 533 Federal Bldg.
10th	Commander, 10th Coast Guard District Marine Inspection Officer Officer in Charge, Marine Inspection	do	do	La Marina. Federal Bldg. Do.
пећ	Commander, 11th Coast Guard District Marine Inspection Officer. Officer in Charge, Marine Inspection.	do	do	707 Times Bldg. 1119 Times Bldg. Do.
12th	Commander, 12th Coast Guard District Marine Inspection Officer Officer in Charge, Marine Inspection	San Francisco	do	941-K U. S. Appraisers Bldg. 907 U. S. Appraisers Bldg. 227 U. S. Appraisers Bldg.
13th	Commander, 13th Coast Guard District	do do Portland		New World Life Bldg. Do. Do. 1005 Failing Bldg. Federal Bldg.
14th	Commander, 14th Coast Guard District Marine Inspection Officer Officer in Charge, Marine Inspection	do		210 Federal Bldg. Do. Do.

## Merchant Marine Personnel Statistics

## MERCHANT MARINE LICENSES ISSUED DURING OCTOBER 1947

DECK OFFICERS

					Ma	ster								(	Chief	mat	e							Se	cone	d mi	te		
Region	00	an		ast-	Gr La	ent kes	B. S		Riv	vers	Oct	ean	Coa		Gr	reat	B, 8	S, &	Riv	ers	Oce	an	Cos		Gr	eat kes	B. S	. &	Rivers
	0	R	0	R	0	R	0	R	0	R	0	R	0	R	o	R	o	R	0	R	0	R	0	R	0	R	0	R	o R
Atlantic coast	39 13	57 10 31	2	8 4		1 4	3 1 2	40 6 1 11	1 2	1 3 9	23 7 8	12					2	2	3	3 9	30 11 8	10 4 1 3			****				
Total	67	98	2	14		5	6	58	3	13	38	14	200			****	2	6	3	12	49	18						-	
	T					Thire	i ma	te								F	llots				T	3	faste	r me	te			Tota	1
Region	0	cean		Cor			reāt akes		B.S.		Ri	vers	1	) rea	t s	В.	S. de L.		Rive	118	τ	nine	pect	ed seas	resse		Origi-		Grane
	0	1	R	0	R	0	R		0	R	0	R	0		R	0	R		0	R		0	R	0		R	nal	newa	l total
Atlantic coast	1		9 -											1	1 7	32 8	4	01 20 1 36	1 6 6	1		3			5		140 50 11 63	240 61 49 94	38 11 6 15
Total	17		18 .										4	1	8	53	13	58	13	2	2	5			5		264	444	70

#### ENGINEER OFFICERS

	Chie	of engin	eer, st	eam	First		ant eng	ineer.	Sec		istant e steam	engi-	Th	neer,		ngi-	Un	inspec	ted ves	sels
Region	Unlin	nited	Lim	ited	Unli	mited	Lin	ilted	Unli	mited	Lim	ited	Unli	mited	Lim	ited	Ch	olef neer		stant incer
	0	R	0	R	0	R	0	R	0	R	0	R	0	R	0	R	0	R	0	R
Atlantic coast. Gulf coast. Great Lakes and rivers. Fadile coast.	14 3 5	86 30 3 40	8 2 1 6	50 5 19 4	16 3 4	16 3	1 2	3	11 3 9	32 7	1	1 1	5 4 2	13 2 4	3					
Total	22	159	17	78	23	22	4	8	23	49	1	2	11	19	4					

	Chk	ef engir	icer, m	otor	First	assista mo		gineer,	Seco		istant e motor	engi-	Th		stant e motor			Total	
Region	Unlin	nited	Lim	ited	Unlin	nited	Lin	nited	Unlin	nited	Lin	ited	Unli	mited	Lin	ited	Orig-	Re-	Grand
	0	R	0	R	0.	R	0	R	0	R	o	R	0	R	0	R	inal	newal	total
Atlantic coast.  Gulf coast.  Great Lakes and rivers.  Facilic coast.	4 1 2	19 7 3 20	6 2 3 3	24 6 6 8	i	4 2	1 1 1 1	1	2	1			3	11	i		72 20 6 41	263 63 37 92	335 83 42 133
Total	7	49	14	44	1	6	4	1	2	6			5	12	1		139	455	594

#### ORIGINAL SEAMEN'S DOCUMENTS ISSUED MONTH OF OCTOBER 1947

	(1)	(2)	(3)	(4)	(5)	(6)	(7)	(8)	(9)	(10)	(11)	(12)	(13)	(14)
REGION	Staff officer	Contin- uous dis- charge book	U.S. Mer- chant mari- ner's docu- ments	AB any waters un- limited	AB any waters 12 months	AB Great Lakes 18 months	AB tugs and tow- boats any waters	AB* bays and sounds	AB sea- going barges	Life- bost- man	Q. M. E. D.	Radio opera- tors	Certifi- cate of service	Tanker- man
Atlantic coast	100 18 33 3	0 30 0 3	1, 851 879 586 809	141 36 33 21	189 94 80 57	4 6 2 24	0 0 0	0 0	0 0 0	436 131 257 80	277 134 130 95	32 9 6 0	1, 427 805 486 759	11
Total	154	33	4, 125	231	420	36	0	0	0	904	636	47	3,477	4

<sup>\*12</sup> months, vessels 500 gross tons or under not carrying passengers.

## WAIVERS OF MANNING REQUIREMENTS FROM OCTOBER 1 TO OCTOBER 31, 1947

Authority for These Waivers Contained in Navigation and Vessel Inspection Circular No. 8-47, Dated August 21, 1947

BEGION	Number of vessels	Deck offi- cers sub- stituted for higher ratings	Engineer officers sub- stituted for higher ratings	Able sea- men sub- stituted for deck officers	Ordinary seamen sub- stituted for able seamen	Qualified members of engine department substituted for engi- neer officers	Wipers or coal passers substituted for qualified members of engine department	Wipers, coal passers or cadets substituted for engi- neer officers	Ordinary seamen or cadets sub- stituted for deck officers	Total
Atlantic coast	409 206 112 164	13 2 3 4	26 16 14 10	2	687 260 101 161	3 3 1 2	203 95 66 191	1	3	933 476 194 368
Total	891	22	66	2	1, 309	9	555	5	3	1,971

## CREW SHORTAGE REPORTS FROM OCTOBER 1 TO OCTOBER 31, 1947

These Reports Submitted in Accordance With Navigation and Vessel Inspection Circular No. 8-47, Dated August 21, 1947

						Rating	s in which	shortages	occurred					
REGION	Num- ber of vessels	Chief mate	Second	Third mate	Radio	Able seamen	Ordi- nary seamen	Chief en- gineer	First en- gineer	Second en- gineer	Third en- gineer	Qualified member engine de- partment	Wiper or coal passer	Total
Atlantic ceast	22 8 5 174	1	1 1 3	1	2	76	6 4			1	1 1	16 2 3 68	1 18	4) 10 27
Total	209	6	5	29	2	\$6	28		7	13	40	89	23	32

Note .- Columns 4 through 14 indicate endorsements made on U. S. Merchant Mariner's documents.