



SAP User Manual for Measuring Point and Measuring Document Creation

Indian Ports Association (IPA) Implementation of Port EBS Project

Enterprise Business System

Business Process Manual for Measuring Point & Measuring Document Creation

Submitted by:



Plot No. 58 A & B, Noida Special Economic Zone, Uttar Pradesh-201305

www.techmahindra.com

Confidential Document

Copyright © 2018 Tech

Mahindra. All rights reserved.

Accepting No Limits

Alternative Thinking

Driving Positive Change

Page 1 of 13





This document is a desk reference tailored to the Maintenance Specialists. It is intended to provide information that will be helpful to support the Maintenance processes.

Document History:

Authors & Participants	
Role	Name

Revision History	ory		
Date	Document Version	Document Revision Description	Author
01.11.2019	1.0	Initial Draft	

Confidential Document

Copyright © 2018 Tech

Mahindra. All rights reserved.

Accepting No Limits

Alternative Thinking





Reviewed and A	pproved By		
Name	Title	Date	Approved

Confidential Document

Mahindra. All rights reserved.

Copyright © 2018 Tech

Accepting No Limits

Alternative Thinking





In this chapter we are going to learn about how Master Data transactions will be handled in SAP system. Measuring Point and Document creation is covered in this business process manual document.

Contents

1.	Creation of Measuring Point	5
2.	Measuring Document Creation	ç

Confidential Document

Mahindra. All rights reserved.

Copyright © 2018 Tech

Accepting No Limits

Alternative Thinking



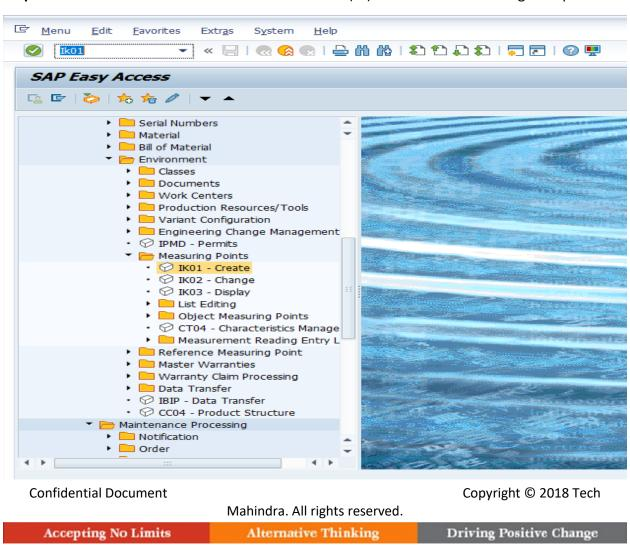


SAP User Manual for Measuring Point and Measuring Document Creation

Creation of Measuring Point

The below transaction code which we can use for creation of Equipment

Step 1: Enter Transaction code IK01 in command bar (or) Follow the below navigation path



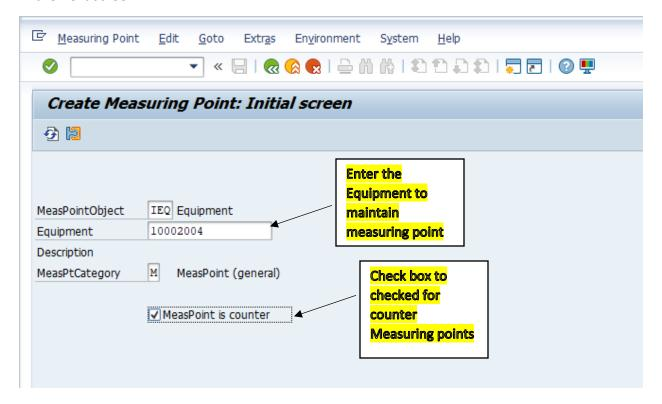
Page 5 of 13





Step 2: Double click on "IKO1" the system will open the below screen

In the next screen



Confidential Document

Mahindra. All rights reserved.

Copyright © 2018 Tech

Accepting No Limits

Alternative Thinking





Step3:

Enter the below details mentioned for Measuring Point

Measuring Point	<u>E</u> dit <u>G</u> oto Extr <u>a</u> s En <u>v</u> ironment S <u>v</u> stem <u>H</u> elp
Ø	
Create	Measuring Point: General Data
Additional Data	Last Measurement Document
Measuring point	Cat. M N Enter the Position
MeasPosition	HR Reading Top of Meter &
Description	Hour Reading Description
Equipment	10002004
Description	Diesel Electric Loco_Del 5
General data Characteristic	Z_PM_HOUR
CharactUnit	MeasPoint is Select the
Decimal places	FloatPointExp. characteristic for
Code group	Measuring point
Assembly	
AuthorizGroup	
MeasReadTransf.	Supported Transfer of
Counter data	
CntrOverReadg	+ Enter the annual
AnnualEstimate	+ 8760 Estimate
Text	

Confidential Document

Mahindra. All rights reserved.

Accepting No Limits

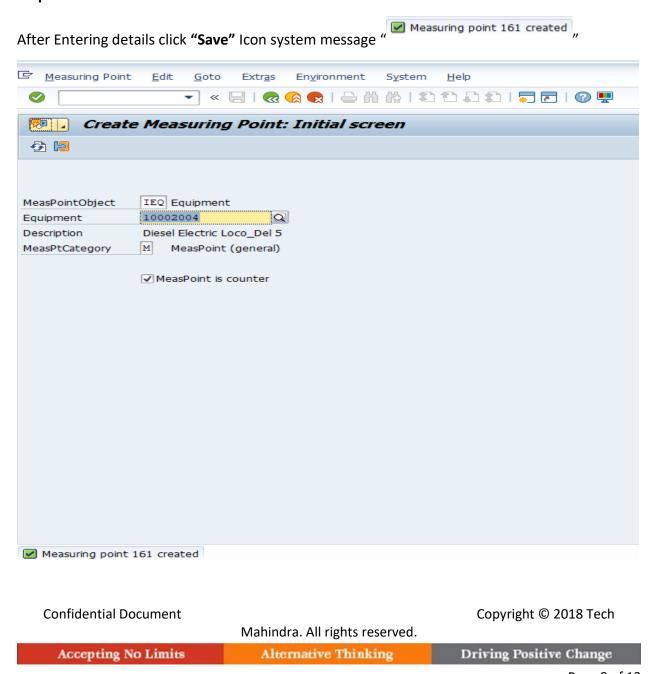
Alternative Thinking

Driving Positive Change





Step4:





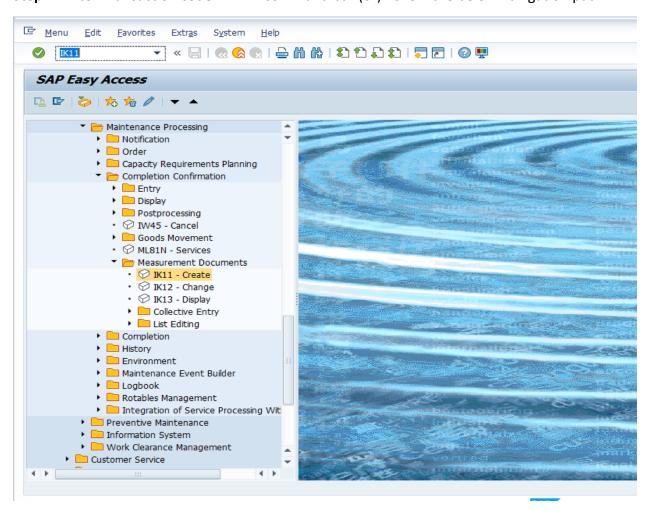


SAP User Manual for Measuring Point and Measuring Document Creation

Measuring Document Creation

The below transaction code which we can use for creation of Equipment

Step 1: Enter Transaction code IK11 in command bar (or) Follow the below navigation path



Confidential Document

Mahindra. All rights reserved.

Copyright © 2018 Tech

Accepting No Limits

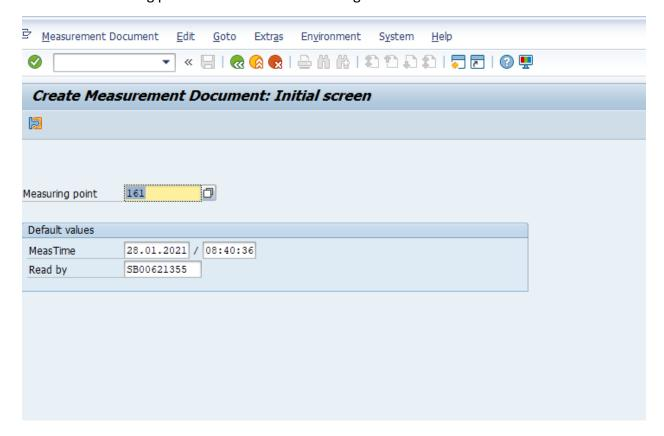
Alternative Thinking





Step2:

Enter the measuring point for creation of measuring document



Confidential Document

Mahindra. All rights reserved.

Accepting No Limits

Alternative Thinking

Copyright © 2018 Tech

Mahindra. All rights reserved.

Driving Positive Change





Step 3:

Enter the measuring counter reading need to be documents

- Creste	▼ « 님 @ 🚱 😥 🖶 🛗 📸 ₺ ₺ ₺ ₺ ‡ テ ፳ ፡
h	
MeasDocum	nents Previous Measurment Document Last Measurement Document
MeasDocument	242
Measuring point	161 Cat. M MeasPoint (general)
MeasPosition	HR READING TOP Hour Reading
Equipment	_ 10002004
Description	_ Diesel Electric Loco_Del 5
Document data	
MeasurementTime	28.01.2021 / 08:41:16
Characteristic	Z_PM_HOUR Hour meter Enter the Counter
CharactUnit	hrs Hours Reading
Counter reading	+
Difference	+
TotalCtrReading	+
Valuation code	
Text	≥ □ Long text
Additional information	on
Read by	SB00621355
ProcessStatus	

Confidential Document

Mahindra. All rights reserved.

Accepting No Limits

Alternative Thinking

Copyright © 2018 Tech

Mahindra. All rights reserved.

Driving Positive Change





Step 4:

Confidential Document

Accepting No Limits

Once reading Entered save the Measuring document using "Save" Icon Goto Extras Environment 🔻 😮 🔚 🕽 😪 🚷 🚷 🕽 🖶 1 🚱 🐪 1 🖺 1 🖺 1 🕞 🖳 Create Measurement Document: General Data MeasDocuments Previous Measurment Document... Last Measurement Document... 242 MeasDocument 161 Cat. M MeasPoint (general) Measuring point HR READING TOP MeasPosition Hour Reading 10002004 Equipment Diesel Electric Loco_Del 5 Description Document data MeasurementTime 28.01.2021 / 08:41:16 Documtd after task Z_PM_HOUR Characteristic Hour meter CharactUnit Hours 200 Counter reading 200 Difference 200 TotalCtrReading Valuation code Long text Text Additional information SB00621355 Read by ProcessStatus

Mahindra. All rights reserved.

Alternative Thinking

Copyright © 2018 Tech





Step 4:

Measurement document 242 created " Once Document saved system will propose below message Goto Extras Environment System 🔻 « 🔚 | 🚷 🚷 | 🚔 🖞 🖒 🖒 🕽 🗗 | 🕝 🖳 Create Measurement Document: Initial screen 161 Measuring point Default values 28.01.2021 / 08:41:52 MeasTime Read by SB00621355 Measurement document 242 created **Confidential Document** Copyright © 2018 Tech Mahindra. All rights reserved. Accepting No Limits **Driving Positive Change** Alternative Thinking