## Mississippi Department of Public Safety Criminal Information Center



# MCHS Tenprint Interface Control Document (ICD)

**Version 5.02 R36** 

updated December 31, 2019

### **TABLE OF CONTENTS**

1.0	SCOPE	1
2.0	REFERENCES	2
3.0	OVERVIEW OF SCANNING STATION INTERFACE WITH MCHS	3
4.0	SCANNING STATION AND INTERFACE REQUIREMENTS	4
4.1 4.2 4.3	TENPRINT TRANSACTIONS – TYPES OF AGENCIES AND TYPES OF SUBMISSIONS	6
5.0	SCANNING STATION CONFIGURATIONS	9
5.	CONFIGURATION OPTIONS  1.1 Configuration 1  1.2 Configuration 2  1.3 Configuration 3  INSTALLATION CHECKLIST	9 9
6.0	SUBMITTING CERTIFICATION TEST TRANSACTIONS	13
7.0	IDENTIFYING MESSAGES RECEIVED FROM MCHS	14
8.0	PRINT RESPONSES FROM MCHS ON SCANNING STATION PRINTER REQUIREMENTS.	15
9.0	PRINT TENPRINT AND PALM PRINT CARD AT SCANNING STATION REQUIREMENTS	16
10.0	STORE, RETRIEVE, RESUBMIT TRANSACTION ON SCANNING STATION REQUIREMENT	ΓS 17
11.0	SECURITY REQUIREMENTS	18
12.0	CIC CERTIFICATION REQUIREMENTS FOR SCANNING STATIONS	19
APPE	NDIX A CONTENT OF EACH RECORD TYPE IN A TRANSACTION	20
A.1 A.2 A.3 A.4 A.5 A.6	TYPE 1 TRANSACTION INFORMATION RECORD	25 37 41 57
APPE	NDIX B ANSI/NIST TRANSACTION FORMAT	68
B.1 B.2 B.3 B.4	TAGGED TEXT RECORD FORMAT TAGGED TEXT WITH BINARY RECORD FORMAT BINARY RECORD FORMAT IDC FIELD VALUES	70 70
APPE	NDIX C TRANSACTIONS SENT BY A SCANNING STATION TO MCHS	71
C.1 C.2	SMTPS MAIL PROCESSING REQUIREMENTSLEGACY SMTP MAIL PROCESSING	
APPE	NDIX D RESPONSES FROM MCHS TO A SCANNING STATION	74
D.1 D.2 D.3 COL D.4	POP3S MAIL PROCESSING REQUIREMENTS	75 76

D.5 N	MCHS Warning Notice	84
D.6 F	BI SEARCH RESPONSE AND FBI ERROR RESPONSE	85
APPENDI	X E ADMIN MESSAGES FROM MCHS TO A SCANNING STATION	90
	DIT TABLE DOWNLOAD MESSAGES	
E.2 A	ATN BLOCK MESSAGES	
APPENDI	X F ATN CHECK DIGIT ALGORITHM	97
APPENDI	X G SAMPLE TRANSACTIONS WITH TYPE 1, 2, AND 4 RECORDS	101
G.1 A	ARREST TRANSACTION	
G.1.1	ARR Transaction Field Contents	102
G.1.2	ARR Non-Binary Field Format	
G.1.3	ARR MIME Email Message Format	
	APPLICANT TRANSACTION	
G.2.1	APP Transaction Field Contents	
G.2.2	APP Non-Binary Field Format	
G.2.3	APP Email Message MIME Format	113
G.3.1	DOC INMATE RECEIPT TRANSACTION	
G.3.1 G.3.2	DOC Non-Binary Field Format	
G.3.3	DOC MIME Email Message Format	
APPENDI	X H SAMPLE TYPE 10 AND TYPE 15 RECORDS	119
H.1 T	YPE 10 FACIAL AND SMT IMAGE RECORDS (FUTURE)	120
H.1.1	Type 10 Record Field Contents	120
H.1.2		125
	YPE 15 PALM PRINT IMAGE RECORD	
H.2.1	Type 15 Record Field Contents	126
H.2.2	31	
APPENDI	XI CARD SAMPLES	129
I.1 N	MISSISSIPPI STATE ARREST CARD	130
I.2 F	BI APPLICANT CARD	132
I.3 F	BI PALM PRINT CARD FD-884	133

## **CHANGE LOG**

Date Version C		Change		
April 15, 2003	5.00	(New document)		
June 20, 2003	5.00	Field 1.02 Format Version Number: Value changed to "0501" Field 1.08 Arrest/Applicant/DOC Agency ORI: In Appendix A, for ARRs, the source of the value corrected and made consistent with other references in the document. Field 1.08 Arrest/Applicant/DOC Agency ORI: In Appendix A, for DOCs, the edit table was changed. Field 2.014 FBI #: Field deleted. Field 2.015 SID #: Field deleted. Field 2.018 Name: In Appendix A, valid character set modified. Field 2.020 Place of Birth: In Appendix A, edit table is changed. Field 2.037 Reason Fingerprinted: In Appendix A, source corrected to be consistent with Section 4.1. Field 2.084 Amputated and Bandaged: In Appendix A, field type and occurrences corrected and made consistent with other references in the document. Field 2.705 Arrest Charge Set/Citation: In Appendix A, underscore removed from edit table name. Field 2.706 Fee Paid: In Appendix A, Source clarified to indicate that this field applies only to Billable Applicant and No Charge Applicant Resubmit Applicant submissions. Transaction Samples: In Appendix G, value for finger positions 11-14 in Impression Type field and value for plain thumbs in hII field corrected.		
August 6, 2003	5.02	Field 1.02 Format Version Number: Value changed to "0502". Updated samples in Appendix G to reflect the new version number.  Field 1.09 Transaction Control No: Added hyphens between elements of the TCN format.  Field 1.11 Native Scanning Res: Changed length to 5.  Field 1.12 Nominal Transmitting Res: Changed length to 5.  Removed requirements for Type 7 records including reference to TIFF specification, modifications to Section 4.1, A.1, and Appendix B introduction. Removed Section A.4 and renumbered A.5 to A.4.		
October 6, 2003	5.02	Installation checklist: Added naming conventions for station and operator ids. Added step to update Hosts table. Added step to coordinate software and data entry configuration options.  Field 1.08 Arrest/Applicant/DOC Agency ORI length changed to Maximum 9.  Field 1.09 Transaction Control No value description updated to include the CERT-transactions described in Section 6.  Field 2.020 Place of Birth changed to be required for all types of transactions.  Field 2.027 Height and Field 2.029 Weight changed to be required.  Field 2.084 other requirements revised to allow both Amputated or Bandaged code and Type 4 image for the same finger if the scanning station is a cardscan. (Prescreening will delete the Type 4 image if both are found for the same finger.)  Made miscellaneous wording clarifications throughout the document. Changed the term "hardcoded-default" to "pre-set default". The definition and requirement are unchanged.		
March 17, 2004	5.02	Fields 1.07 Print Agency and 1.08 Arrest/Applicant/DOC Agency ORI Source and Value requirements clarified.  Appendix D TCN added to Rap Sheet document samples.  Appendix E.2 clarified to indicate that the ATN Block message applies only to livescans.  No requirements have been changed.		
November 30, 2004	5.02	Correct typos.		
February 25, 2005	5.02	Corrected types and made miscellaneous wording clarifications.  Resequenced the steps in the Installation Checklist in Section 5.2.  No requirements have been changed.		
July 13, 2006	5.02	Increase size of Originating Agency Case Number to 20 per FBI in EFTS 7.1.		

Date	Version	Change	
December 18, 2006	5.02	Change document name "Prosecutor Intake Form" to "Prosecutor Disposition Form".  Add new document "Court Disposition Form".  Update Installation Checklist to reflect elimination of Hosts table and changes in Users table.  Eliminate optional scanning station configuration C.  Modify Type 4 Impression Type field requirements when a Store and Forward is used.  Correct Enforce Agency 'Used with' in list of Edit Tables.  Add step 18 in the Installation Checklist regarding submitting test transactions when a new station is first installed.	
July 11, 2008	5.02	Update document references and ATN Block Message discussion.	
October 15, 2009	5.02	Update Type 4 Image Scanning Resolution field values consistent with the ANSI/NIST standard.  Add Nickname cross-field edit.  Change minimum value for Date of Birth and add cross-field edits.  Add basic date edits relative to current date.  Miscellaneous clarifications.	
November 22, 2010	5.02	Miscellaneous clarifications.	
October 28, 2011	5.02	Add Type 10 for facial and SMT images to all tenprint transactions. Appendices A.4, B, D.4, and H.  Add Type 15 for palm print images to all tenprint transactions. Appendices A.5, B, D.4, and H.  Miscellaneous clarifications.	
March 6, 2012	5.02	Add new fields to Type 10 and Type 15 per ANSI/NIST-ITL 1-2011. Not distributed.	
April 9, 2012	5.02	Minor updates to new Type 10 and Type 15 fields per ANSI/NIST-ITL 1-2011. Not distributed.	
June 7, 2013	5.02	Revise use of Amputated and Bandaged field in Type 2 record to be consistent with FBI EBTS specification.  Add requirement to communicate with MCHS over SSL/TLS secure connection (see Appendices C and D).	
January 31, 2014	5.02	Miscellaneous clarifications.	
August 11, 2014	5.02	Type 2: Changed SSN validation: SSNs beginning with 9 are now allowed.  Type 15: Corrected field 15.018 max occurs.  Type 15: Revised to allow APP transactions for specified reasons fingerprinted.	
September 2, 2014	5.02	Type 2: Changed SSN validation::SSN 123456789 is now allowed.  Type 2: Changed DOB validation: DOB 13 years before Date Printed, DOA, or DOO is now allowed and must be allowed.  Type 15: Writer's palm is required.  Type 15: Clarification that palm positions must be captured in accordance with the FBI's "Guidelines for Capturing Palmprints and Supplementals", available on FBI biospecs.org website and that the full palm position and the upper palm position must include all fingers including the distals.	
September 29, 2014	5.02	Added Sex Offender Registration (APP for OR) to Types of Agencies/Types of Submissions table in Section 4.1and Palm Print Appendix A.5; add Sex Offender Reg to field 2.037 Reason Fingerprinted.  Updated reference to FBI Palm Print Capture documentation.	
December 5, 2014	5.02 R18	Indicated only full palms are accepted from cardscans and added instructions for printing cards of upper/lower palm pairs.	
February 11, 2015	5.02 R19	Added new EBTS v. 10.0 fields to FBI Response samples.	
July 31, 2015	5.02 R20	Clarifications.	
November 4, 2015	5.02 R21	Added DNA Form sample	
November 18, 2016	5.02 R22	n/a	

Date	Version	Change
February 28, 2017	5.02 R23	Clarifications. Some of the clarifications include:
		<ul> <li>Enhanced explanation of ATN Block Messages and how scanning stations are to process them in Appendix E.2,</li> </ul>
		- Added Record Under Review message to Section 7 and Appendix D.
		<ul> <li>Enhanced explanation of requirements for recording partial amputations, full amputations, and otherwise unprintable fingerprint and palm print positions, and use of Fields 2.084 and 15.018.</li> </ul>
		<ul> <li>Enhanced explanation of messages to explain that they must be printed (and displayed) using fixed-font in order to achieve the alignment shown in the sample responses.</li> </ul>
		Removed SMTP and POP3 protocols. Only SMTPS and POP3S are allowed.
		Removed requirements for CIC operator-submitted transactions.
		All cross-field validations are mandatory for new certifications.
		Incorporated requirements that were previously documented separately: - Scanners and WSQ algorithm must be FBI-certified.
		- Additional requirements for printing MCHS and FBI responses. (Section 8)
		- Additional requirements for printing finding and 1 bit responses. (Section 6)  - Additional requirements for printing fingerprint and palm print card images. (Sec 9)
		- Additional requirements for storing transactions. (Section 10)
		- Requirement regarding VPN-IPSEC. (Section 11)
		- Sequence of fields on cardscans to accommodate efficient data entry. (Appx A.2)
		- Additional requirements for Edit Table Download messages. (Appendix E.1)
		Added validation for Field 2.022 Date of Birth: Cannot be more than 99 years before Transaction Date with exception that 19000101 must be allowed.
		Modified requirement for Fields 10.004 and 15.004 Source Agency ORI must be populated with the same value as 1.07 Print Agency ORI.
		Updated Installation Checklist.
March 31, 2017	5.02 R24	Changed allowed characters for 2.709 DOC Number: Only alphabetic and numeric
, .		characters are allowed.  Removed requirement to notify scanning station operator when station begins using
		Next ATN Block.
		Changed requirement for palm prints on cardscan: Allow either full palms or upper/lower pairs but PREFER that a cardscan support BOTH.
April 18, 2017	5.02 R25	Corrected entries in table in Sec 4.1: Reason Fingerprinted for No Charge Applicant Resubmit does not need to be the same as reason fingerprinted in original Billable Applicant transaction. (As specified in Appendix A.2.)
		Clarified that, for livescans, for the ORI in field 1.07 Print Agency ORI, the value is assigned to the livescan by the CIC.
		Changed Source options for Field 1.08 for Instate Inquiry Only APP transactions from
		CIC stations: Can be either user-entered or hardcoded - agency-specific. CIC will specify at time of installation.
May 9, 2017	5.02 R26	Clarified requirements for subfields of Employment and Residence fields.
		Clarified email To and From lines in email messages both ways between the scanning station and MCHS.
June 30, 2017	5.02 R27	Updated requirements for deleting messages from a scanning station's POP3 mail file. Vendor's software must automatically remove a scanning station's mail messages from its POP3 mail file on the server, preferably after it is retrieved, but not more than a maximum number of days specified by the CIC.
July 31, 2017	5.02 R28	Added requirement for Driver's License. It is required if reason fingerprinted is 'CDL-Hazmat'. This has been the requirement since CDL Hazmat stations were set up but was not previously documented in ICD.
August 1, 2017	5.02 R29	Clarified cross-field validation on Date of Birth for validation with Date of Offense and Arrest Type.
September 30, 2017	5.02 R30	Max size of an image in a Type 15 record increased to accommodate some large images of full palm prints.
March 30, 2018	5.02 R31	Minor wording clarifications including Section 12 and Appendix B.1.
February 15, 2019	5.02 R32	Removed CDL-HazMat related requirements for Driver's License.
, ,		Minor wording clarifications.

Date	Version	Change
July 1, 2019	5.02 R33	Update examples of Reject Notices.  Add requirements for legacy stations using SMTP and POP3 mail processing.
		Revised 2.022 Date of Birth validation, for APPs, with regard to Date Printed. Changed to only apply to APP for SOR transactions. Does not apply to any other type of APP. Minor wording clarifications.
October 25, 2019	5.02 R35	Numerous clarifications.
December 31, 2019	5.02 R36	Numerous clarifications. Updated Configuration Options. Updated Installation Checklist.

#### 1.0 SCOPE

This document provides the requirements for tenprint livescans and cardscans to interface with the Mississippi Criminal History System (MCHS).

MCHS is operated by the Mississippi Department of Public Safety Criminal Information Center (hereafter referred to as the CIC) located in Pearl, Mississippi. The CIC may be reached by telephone at (601) 933-2600.

The document is structured as follows.

- Section 2 References lists referenced documents that provide additional detail or background for the interface.
- Section 3 Interface Overview provides a high level overview of the data flows between the fingerprint scanning station and the MCHS system.
- Section 4 Interface Requirements presents detailed requirements for building and sending
  transactions to MCHS. It also describes the format and processing requirements of responses and
  administrative messages MCHS sends to a scanning station. This section refers to additional
  requirements in the appendices.
- Section 5 Scanning Station Configurations describes allowable options for configuring multiple scanning stations at one location and provides an installation checklist for installation of scanning stations at local agencies or the CIC.
- Section 6 Submitting Test Transactions describes how a vendor can submit test transactions.
- Section 7 Identifying Messages from MCHS provides guidance on how to identify messages sent from MCHS to the scanning station.
- Section 8 Printing Responses from MCHS on Scanning Stations describes requirements for printing all responses from MCHS on the scanning station printer.
- Section 9 Printing Tenprint and Palm Print card Image Requirements describes the requirements for printing card images on the scanning station printer.
- Section 10 Store, Retrieve and Resubmit Transactions describes the requirements for storing and subsequently resubmitting transactions on a scanning station
- Section 11 Security Requirements identifies the security requirements.

Sections 4 through 11 states the requirements for interfacing with MCHS and these requirements must be met in their entirety. Section 4 references Appendices A through H that include requirements that must be completely met. The reference documents in Section 2 provide more detail and may be referenced in the requirements sections.

This document includes requirements for Type 10 records for facial images and Type 10 records for SMT images. However, TYPE 10 RECORDS for either facial images or SMT images ARE NOT CURRENTLY ALLOWED. Vendors will be notified, in the future, when they can begin scheduling certification testing for submitting Type 10 records for facial images (aka mugshots).

#### 2.0 REFERENCES

The following references contain requirements for MCHS.

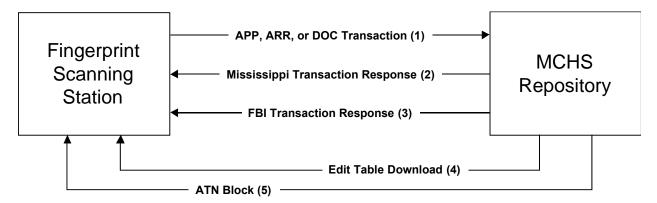
- 1. Data Format for the Interchange of Fingerprint, Facial & Other Biometric Information, American National Standards Institute (ANSI/NIST-ITL 1-2011) (referred to in this document as the 'ANSI/NIST transmission format' or 'NIST-2011').
- 2. JPEG File Interchange Format (JFIF), Version 1.02, September 1992, available at http://www.jpeg.org/public/jfif.pdf.
- 3. SMTP Service Extension for Secure SMTP over Transport Layer Security, Request for Comment (RFC) 3207, February 2002.
- 4. Updated Transport Layer Security (TLS) Server Identity Check Procedure for Email-Related Protocols, RFC 7817m March 2016.
- 5. Internet Message Format, RFC 2822, April 2001.
- 6. Post Office Protocol Version 3, RFC 1939, May 1996.
- 7. Multipurpose Internet Mail Extensions (MIME) Part One: Format of Internet Message Bodies, RFC 2045, November 1996.
- 8. Multipurpose Internet Mail Extensions (MIME) Part Two: Media Types, RFC 2046, November 1996.
- 9. MIME (Multipurpose Internet Mail Extensions) Part Three: Message Header Extensions for Non-ASCII Text, RFC 2047, November 1996.
- 10. MCHS Security Policy, version in effect at time of certification.
- 11. Instructions for Sample Transactions to Submit to CIC for Pre-Certification Review.
- MCHS Tenprint Scanning Station Certification Test Procedures, version in effect at time of certification.
- 13. MCHS Palm Print Submission Certification Test Procedures, version in effect at time of certification.
- 14. MCHS Reject Notice and Warning Notice Error Messages.
- 15. A Practical Guide for Palm Print Capture, available on fbibiospecs.org website.

The following reference provides background information. **It does not contain requirements for transactions sent to MCHS.** The MCHS system transforms data from MCHS formats to EBTS formats as needed. **MCHS does not accept FBI EFTS or EBTS transaction data formats.** 

16. Electronic Biometric Transmission Specification (EBTS), US Department of Justice (DOJ), Federal Bureau of Investigation (FBI), Criminal Justice Information Services (CJIS) Division, Version 10..0, September 30, 2017.

#### 3.0 OVERVIEW OF SCANNING STATION INTERFACE WITH MCHS

This brief overview of the data flows provides a context for understanding the detailed interface requirements.



The diagram above shows the flow of information between a fingerprint scanning station (livescan or cardscan) and MCHS. The primary flow consists of a scanning station sending applicant (APP), arrest (ARR), or Department of Corrections (DOC) tenprint transactions (labeled (1) in the diagram) to MCHS and then receiving Mississippi Transaction Responses (labeled (2) in the diagram) and FBI Transaction Responses (labeled (3) in the diagram).

A tenprint transaction (1) must include a set of rolled and plain tenprints. In some cases, it may include Palm Prints, and in the future, in some cases, it may include facial images.

A Mississippi Transaction Response (2) may be one or more of the following: a Search Response, Prosecutor and Court Disposition Forms, a DNA Database Collection Form, or a Reject Notice. A Search Response will be either a State rap sheet or an indication that no record exists for the subject (for APP transactions only). Prosecutor and Court Disposition Forms are sent at the same time as Mississippi Search Responses for an ARR. Under certain conditions, a DNA Database Collection Form will accompany Mississippi Search Responses for an ARR. MCHS sends a Reject Notice back to a scanning station if there are uncorrectable errors in the transaction content or fingerprint quality errors are detected.

Likewise, an FBI Transaction Response (3) will be either: a Search Response or an Error Response. A Search Response will be either an FBI search result containing the subject's FBI rap sheet or an indication the subject is not known to the FBI. The FBI may instead respond with an Error Response if, for example, the quality of the submitted tenprints is too low to be usable. MCHS forwards FBI responses back to the scanning station.

The remaining two data flows shown in the diagram above are administrative messages. The Edit Table Download (labeled (4) in the diagram) provides tables of valid values that are used to validate data entry fields. Edit Table Download messages are sent to initialize the valid value lists on a scanning station when a station first begins operation and subsequently when the edit tables change. Typically, this occurs one or more times per month.

The last flow, labeled (5), provides pre-assigned numeric ranges for arrest tracking numbers (ATNs). These are used by a livescan station in each arrest transaction. The message is sent to initialize a scanning station when the station first begins operation and subsequently when all of the ATNs in the previously assigned block have been used and another block is needed. How often this occurs depends on how many arrest transactions the station sends and how large a block is assigned.

December 31, 2019

#### 4.0 SCANNING STATION AND INTERFACE REQUIREMENTS

This section describes requirements for all transactions that a scanning station sends to the MCHS system and all messages MCHS sends to a scanning station. Details of these requirements are documented in Appendices A through H.

Section 4.1 identifies the tenprint transactions that may be sent from a scanning station to MCHS and describes their content. The messages sent from MCHS to a station are identified in Sections 4.2 and 4.3.

#### 4.1 Tenprint Transactions - Types of Agencies and Types of Submissions

The MCHS processes tenprint transactions for law enforcement agencies, civil applicant agencies, and the Department of Corrections. A scanning station will support multiple types of submissions for an agency depending on the type of agency that operates the scanning station and what other agencies it supports. The types of submissions required for each type of agency are as follows:

- Law Enforcement agency: A scanning station must support the following types of submissions: Arrest when a subject is arrested and booked, non-billable Law Enforcement Applicant background check, Criminal Inquiry Only background check, and Sex Offender Registration (APP for SOR) (Sheriff's Offices only).
  - Also, a law enforcement agency may support a Civil Applicant agency. If so, a single scanning station will be required to support submissions for both types of agency.
- Civil Applicant agency: A scanning station must support the following types of submissions: Billable Applicant transaction for background checks and resubmission of an applicant transaction as a No Charge Applicant Resubmit.
  - A No Charge Applicant Resubmit is used if the FBI/NGI rejects a billable transaction because the prints are not legible. In this case, the FBI allows the transaction to be corrected and resubmitted without additional charge.
- Department of Corrections: A scanning station must support the following types of submissions: DOC inmate intake when an inmate arrives for incarceration, non-billable Law Enforcement Applicant background check, and Sex Offender Registrations (APP for SOR).
- Criminal Information Center: A scanning station at the CIC must support the following types of submissions: <u>all</u> of the types of submissions described above and one additional type of background check the Instate Inquiry Only.
  - Also, a scanning station at the CIC must be able to be set up as a special purpose station that will be allowed to submit only a specified subset of these types of submissions.

Each type of submission uses one of the three types of tenprint transactions (ARR, APP, and DOC). The type of submission is identified by the values of some key fields. The table on the following page shows the types of submissions grouped by type of agency and the required value of these key fields.

A scanning station must be set up so that an operator first identifies the type of submission. Then, based on this table, the scanning station prompts the operator for only the applicable fields and hardcodes field values when there is only one possible value.

Type of 1.04 Type of 1.08 Arrest/Applicant Submission Transaction /DOC Agency ORI		1.10 Transaction Control Ref No	2.037 Reason Fingerprinted		
Law Enforcement Ag	ency				
Arrest	ARR	ORI of agency that made the arrest (same value as in field 2.702)			
Law Enforcement Applicant	APP	ORI of agency that requested the background check		'Law Enforcement'	
Criminal Inquiry Only	APP	ORI of agency that requested the inquiry		'CRIMINAL INQUIRY'	
For Sheriff's Offices only: APP for SOR (for Sex Offender Registration)	APP	ORI of Sheriff's Office agency that processed the Sex Offender Registration		'Sex Offender Reg'	
Civil Applicant Agend	<b>с</b> у				
Billable Applicant	APP	ORI of agency that requested the background check		From a predefined list of reasons (Reason Fingerprinted edit table)	
No Charge Applicant Resubmit	APP	ORI of agency that requested the background check	Transaction Control No from FBI's Error Response	From a predefined list of reasons (Reason Fingerprinted edit table)	
Department of Correct	ctions				
Inmate Intake	DOC	ORI of agency that processed the inmate intake	rocessed the inmate		
Law Enforcement Applicant	APP	ORI of agency that requested the background check		'Law Enforcement'	
APP for SOR (for Sex Offender Registration)	APP	ORI of agency that processed the Sex Offender Registration		'Sex Offender Reg'	
<b>Criminal Information</b>	Center				
Arrest	ARR	ORI of agency that made the arrest			
Law Enforcement Applicant	APP	ORI of agency that requested the background check	requested the		
Criminal Inquiry Only	APP	ORI of agency that requested the inquiry		'CRIMINAL INQUIRY'	
Instate Inquiry Only	APP	ORI of agency that requested the inquiry or CIC ORI		'Instate Inquiry Only'	
Billable Applicant	APP	ORI of agency that requested the background check	requested the		
No Charge Applicant Resubmit	APP	requested the from FBI's Error re-		From a predefined list of reasons (Reason Fingerprinted edit table)	
APP for SOR (for Sex Offender Registration)	APP	ORI of Sheriff's Office or DOC agency that processed the Sex Offender Registration	ency that ed the Sex		
Inmate Intake DOC ORI of agency where the inmate will reside		ORI of agency where the inmate will reside			

Note for cardscans: An agency may use an arrest card for a Criminal Inquiry Only request, but the cardscan must generate an APP transaction.

The MCHS tenprint ARR, APP, and DOC transaction formats follow the ANSI/NIST transmission format. The following record types must be present in each transaction:

- Type 1 Transaction Information Record
- Type 2 Tenprint Data Record
- Type 4 High-Resolution Grayscale Fingerprint Image Record

The following record types are allowed and optional in some tenprint transactions:

- Type 10 Facial Image Record (future)
- Type 10 SMT Image Record (future)
- Type 15 Variable-resolution Palm Print Image Record

Appendix A.4 and A.5 indicates which types of transaction (TOTs) may include Type 10 Facial, Type 10 SMT and Type 15 records as of the date of this document. Type 10 Facial, Type 10 SMT and Type 15 records will be allowed in additional TOTs in the future.

The appendices in this document provide details on how to build ARR, APP, and DOC transactions:

- Appendix A provides detailed requirements for each field in each type of record in a tenprint
  transaction. Note that the field source, value and other requirements may depend on type of
  transaction (ARR, APP, DOC), the type of agency where the scanning station is installed (a
  local agency, Dept. of Corrections, or the CIC), the type of submission (e.g., Billable
  Applicant), and the type of scanning station (livescan or cardscan).
- Appendix B, along with the ANSI/NIST-ITL 1-2011 transmission format, provides details
  on how to properly format an overall transaction file and each record within the file.
  Appendix B specifies the MCHS implementation of the ANSI/NIST standard. Appendix B
  provides a detailed explanation of how to use the separators in various types of tagged
  fields.
- Appendix C describes, in detail, how to package the transaction in an email message using SMTPS.
- Appendix G provides samples of an ARR, an APP, and a DOC transaction. These provide samples of the formats described in Appendices A and B.
- Appendix H provides samples of Type 10 Facial and SMT records and Type 15 Palm Print records.

#### 4.2 Transaction Response Messages

In response to a tenprint transaction, a scanning station will receive one or more transaction response messages, via email, to be printed on a printer attached to the scanning station. Some responses will be sent within minutes while others may take up to 24 hours. Each is sent as soon as it is available. At the time of installation, the agency will specify whether these responses should be sent to the printer automatically or sent to an email inbox.

There are five types of transaction response messages. When a transaction is successfully processed, MCHS generates an in-state MS Search Response (containing a rap sheet or a no record response) and, for APPs, MS Prosecutor and Court Forms.

MCHS validates the format and data content of a tenprint transaction. If uncorrectable errors occur, the transaction is not processed and a MCHS Reject Notice is sent to the scanning station. An objective of this process is to provide notification as soon as possible and often while the subject is still available, so that the transaction can be resubmitted.

Most arrest transactions, all Applicant transactions (with the exception of Instate Inquiry Only), and all DOC transactions are sent to the FBI's NGI. The FBI generates either an FBI Search Response (containing

a rap sheet or a no record response) or an FBI Error Response in response to these transactions. MCHS forwards them to the scanning station.

The transaction response messages that are sent depend on the type of submission as shown in the table below.

Type of Submission	Transaction Response Messages				
Arrest	MS Search Response, Prosecutor and Court Disposition Forms, and under certain conditions, DNA Database Collection Form - or - MCHS Reject Notice FBI Search Response - or - FBI Error Response MS Warning Notice (only if warning messages are generated) MCHS Record Under Review Notice (occasionally)				
Law Enforcement Applicant	MS Search Response - or - MCHS Reject Notice FBI Search Response - or - FBI Error Response MCHS Record Under Review Notice (occasionally)				
Criminal Inquiry Only	MS Search Response - or - MCHS Reject Notice FBI Search Response - or - FBI Error Response MCHS Record Under Review Notice (occasionally)				
APP for SOR (for Sex Offender Registration)  MS Search Response - or - MCHS Reject Notice FBI Search Response - or - FBI Error Response MS Warning Notice (only if warning messages are generated) MCHS Record Under Review Notice (occasionally)					
Billable Applicant	MS Search Response - or - MCHS Reject Notice FBI Search Response - or - FBI Error Response MCHS Record Under Review Notice (occasionally)				
No Charge Applicant Resubmit	MS Search Response - or - MCHS Reject Notice FBI Search Response - or - FBI Error Response MCHS Record Under Review Notice (occasionally)				
DOC	MS Search Response - or - MCHS Reject Notice FBI Search Response - or - FBI Error Response MS Warning Notice (only if warning messages are generated) MCHS Record Under Review Notice (occasionally)				
Instate Inquiry Only	MS Search Response - or - MCHS Reject Notice MCHS Record Under Review Notice (occasionally)				

Appendix D.1 describes how a transaction response message is packaged in an email message.

Appendix D.3 describes the MCHS-generated search responses, disposition forms, DNA forms, and review notice.

Appendix D.4 describes the MCHS-generated reject notice and Appendix D.5 describes the MCHS-generated warning notice.

Appendix D.6 describes the two responses generated by the FBI.

Section 7 explains how each message can be identified.

#### 4.3 Administrative Messages

There are two types of administrative messages.

**Edit Table Download Messages:** For many fields, the value must be selected from a pre-determined list of valid values. These lists are defined by the CIC and are periodically downloaded to the scanning stations since the values in some tables change. The valid value lists on the scanning station must be automatically updated without human intervention.

Appendix E.1 describes the content of the Edit Table Download message. The appendix describes how this table is packaged in an email message, and provides a sample of this message. Section 7 explains how this message can be identified for proper processing.

**ATN Block Messages:** Arrest Tracking Numbers (ATNs) provide a unique identifier each time a subject is arrested. ATNs are preprinted on the Arrest tenprint cards and are entered by the scanning station operator on a cardscan. However, livescans must generate the ATN when a tenprint transaction is created. The numbers are controlled by the CIC and assigned to a livescan in blocks. The assigned numbers are sent to a livescan in an ATN Block message.

Appendix E.2 describes the content of the message. The appendix describes how this message is packaged in an email message, and provides a sample of this message. Section 7 explains how this message can be identified for proper processing.

Appendix F gives the algorithm a livescan station must use to compute the check digit that must be appended to an ATN.

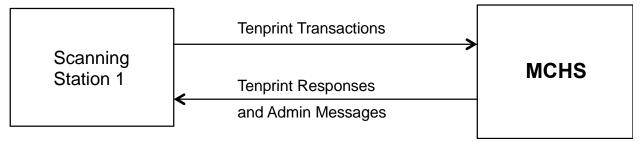
#### 5.0 SCANNING STATION CONFIGURATIONS

#### 5.1 Configuration Options

#### 5.1.1 Configuration 1

The most common configuration is a single scanning station - either a livescan or a cardscan - that connects directly to MCHS and has one type of scanner device connected to it. In this configuration, a scanning station sends transactions to MCHS according to the specifications identified in Section 4.1 and receives responses from MCHS according to Section 4.2. The scanning station also handles the administrative messages described in Section 4.3.

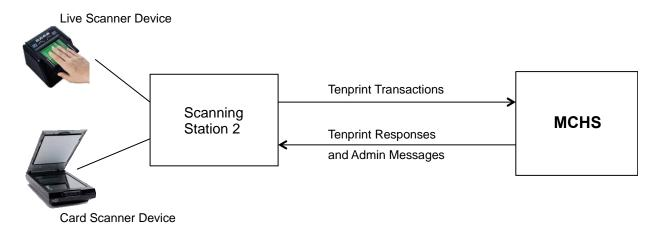
This configuration is shown in the diagram below.



#### 5.1.2 Configuration 2

Another configuration is similar to Configuration 1 with a single scanning station, but has two types of scanner devices attached - one for scanning cards and another for obtaining live scans of a person's prints. In other words, the single scanning station serves as both a livescan and a cardscan.

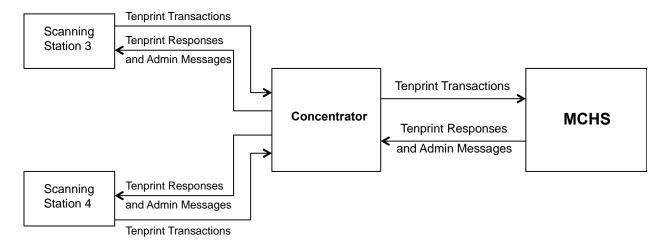
This second configuration is shown in the diagram below.



Some requirements in this document are unique to one type of scanning station or another. The single scanning station is responsible for ensuring that all transactions it submits to MCHS (Section 4.1) are compliant with the ICD requirements for each type of scanner device and for handling responses and administrative messages (Sections 4.2 and 4.3).

#### 5.1.3 Configuration 3

A third configuration is shown in the diagram below. It connects two or more scanning stations (shown as Scanning Stations 2 and 3) to MCHS through a concentrator (also known as a Store and Forward system). In this case, MCHS only interfaces with the concentrator that is connected to MCHS as if it is a single scanning station. The concentrator forwards all transactions to MCHS (Section 4.1) and receives all responses and administrative messages (Sections 4.2 and 4.3). All transactions sent to MCHS from the concentrator are associated with the station id of the concentrator.



In this configuration, the concentrator is responsible for receiving transactions sent from scanning stations 3 and 4 and sending them to MCHS. Each scanning station has one scanner device attached to it. The concentrator is also responsible for routing all responses from MCHS to the scanning station that generated the corresponding transaction (or to some other appropriate destination).

The concentrator is also responsible properly distributing all administrative messages. It is responsible for ensuring that edit table downloads are distributed to all attached scanning stations. The concentrator must manage the use of Arrest Tracking Numbers by the livescan stations. The ATN provides a key linkage for a single arrest throughout the criminal justice process. How this occurs is not important to MCHS as long as the ATNs belong to the assigned ranges and multiple scanning stations never generate the same ATN.

Finally, the concentrator vendor is responsible for ensuring that all transactions it submits to MCHS are compliant with the ICD requirements from whatever type of attached scanning station created the transaction.

#### 5.2 Installation Checklist

The following checklist summarizes the items that will need to be coordinated between the CIC, the scanning station vendor, and the local agency or MDOC <u>after certification and prior to deploying a scanning station</u>.

Item	Responsible Party	Action	
1	Vendor	Vendor: Must send a notice to the CIC not less than 10 days prior to any installation at a customer site.  If requested by the CIC, also provide a schematic of the system to be installed with an explanation detailing any changes from the configuration used by the vendor in the certification process. The CIC will review the installed configuration. Refer to Section 5.0 regarding configuration options.  Specify:  type(s) of scanning station(s) type(s) of scanners( tenprint or palm print and card scanner or live scanner) make and model of scanners.  concentrator (if applicable) printer(s) connections to other systems physical location(s)	
2	Scanning Station Vendor, Local Agency, and CIC	CIC: If schematic was requested, approve schematic of the system to be installed. If there are any changes from the certified configuration, the local agency site may not operate in a live mode until the CIC approves the configuration.	
3	Scanning Station Vendor and CIC	All parties: Determine the agency type/ types of submissions the station will be allowed to submit (refer to Section 4.1).  All parties: Determine whether livescan will be allowed to submit Type 15 palm print records.  CIC: Compare agency type/types of submission with those that were certified. If applicable, verify that palm print submission was certified. Compare make/model of scanners with those that were certified.	
4	Scanning Station Vendor, Local Agency, and CIC	Ensure that all security requirements are met (see Section 11.)	
5	Scanning Station Vendor, Local Agency, and CIC	All parties: Determine the correct values for all fields with a possible source of 'hardcoded - agency-specific' or 'pre-set default' to ensure that they are valid and correct. If there is a choice of which way to set up the field, determine which way is appropriate for the local agency.  This includes:  1.07 Print Agency ORI 1.08 Applicant Agency ORI 1.08 DOC Agency ORI (if certified for DOC TOTs) 2.067 Image Capture Equipment including Equipment Make and Equipment Model 2.702 Arrest Agency ORI (Requirements for these fields are in Appendix A.)  All parties: Determine the response routing requirements.	
6	CIC and Scanning Station Vendor	CIC: Assign an IP address. CIC: Assign a Station Id. Scanning station ids must use the following naming conventions. The first two characters must be selected from the following:  Is - local agency livescan station Ic - local agency cardscan station cs - CIC livescan station cc - CIC cardscan station Vendor: Configure scanning station. Use the station id in the Transaction Control Number, as the from_station/operator_id in the email From line, and to log into the station's POP3 mail account.	

Item	Responsible Party	Action
7	CIC	<ul> <li>Set up scanning station record.</li> <li>Set up agency record including print routing flags.</li> <li>Set up POP3 mail file for the scanning station.</li> <li>For a livescan, set up ATN blocks.</li> <li>Update authorization tables.</li> </ul>
8	CIC and Scanning Station Vendor	CIC: Send Edit Table Download and ATN Block messages to the new stations.  Vendor: Ensure that Edit Table Download and ATN Block messages are received and properly processed.
9	Scanning Station Vendor in coordination with CIC	Vendor: Submit test transactions for each type of transaction that will be supported by this scanning station. The CIC will provide instructions on how to submit test transactions.  CIC: Review test transactions. Verify that validations that should be detected by the scanning station are not appearing in Reject Notices.  CIC: Verify that Format Version Number is '0502'.  CIC: Notify the vendor of transaction format problems that are in addition to those that appear on the Reject Notice.  CIC: Verify that the station id in the TCN and the station id in the email From line are the same.
10	CIC	Approve installed system before scanning station operates in a production mode.
11	Scanning Station Vendor, Local Agency, and CIC	If palm prints are to be submitted, conduct Palm Print certification part 2 (see Palm Print Submission Certification Test Procedures document).

#### 6.0 SUBMITTING CERTIFICATION TEST TRANSACTIONS

For purposes of certification testing, a scanning station must be capable of submitting transactions with a special format in the Transaction Control No (TCN) field.

To indicate that a transaction is a certification test transaction, the following format for the TCN must be supported.

CERT-<CIC-station\_id>-<descriptive\_name>

#### where:

- the first 5 characters must be 'CERT-'
- the station\_id is assigned by the CIC
- the descriptive name is as defined in the Certification document

Note that the certification tests define the required value for the <descriptive\_name>.

#### 7.0 IDENTIFYING MESSAGES RECEIVED FROM MCHS

The following table summarizes the types of messages that MCHS may send to a scanning station and indicates how to identify them. The content of the Subject line should be sufficient for determining whether the email message contains a transaction response to be printed or an administrative message to update administrative files.

The body of each transaction response message further describes the type of response. This information is generally not needed, but could be useful for specialized processing of the responses.

Type of Message	Identification in Subject Line	Description in Message Body			
Transaction Response Messages					
MS earch Response	Begins with "ARR", "APP", or "DOC"	A few lines down from "Mississippi Criminal History Record" contains "Mississippi Rap Sheet".			
MS Prosecutor and Court Disposition Forms	Begins with "ARR"	Second line of body contains "PROSECUTOR Disposition Form" and "COURT Disposition Form", respectively.			
Record Under Review	Begins with "ARR"	Second line of body has no text.  Third line of body contains "=== RECORD UNDER REVIEW ==="			
DNA Database Collection Form	Begins with "ARR"	Second line of body contains "DNA Database Collection Form".			
MS Reject Notice	Begins with "Reject: ARR" or "Reject: APP" or "Reject: DOC"	Second line of body contains "TRANSACTION REJECT NOTICE".			
MS Warning Notice (for Type 15 palm print records)	Begins with "Warning: ARR" or "Warning:: APP" or "Warning:: DOC"	Second line of body contains "TRANSACTION WARNING NOTICE".			
FBI Search Response	Begins with "FBI Response"	Second line of body contains "FBI Rap Sheet (SRE)".  It also indicates whether it is in response to an "arrest" or an "applicant" transaction.			
FBI Error Response	Begins with "FBI Response"	Second line of body contains "FBI Error Report (ERRT)".  It also indicates whether it is in response to an "arrest" or an "applicant" transaction.			
	Administrative Messages				
Edit Table Download	Is "EDT"				
ATN Block	Is "ATN"				

Additional information regarding each type of message is found in Appendices D and E.

## 8.0 PRINT RESPONSES FROM MCHS ON SCANNING STATION PRINTER REQUIREMENTS

Each scanning station configuration (refer to Section 5.1) must be able to include a printer and must print the responses that MCHS sends to a scanning station.

- Responses include those described in Appendix D as well as the first 300 lines of any unidentified responses.
- The printed response must begin with the email header lines.
- A fixed-width font must be used. (Many of the responses do not format properly unless the scanning station uses a fixed-width font.)
- Responses must print on  $8 \frac{1}{2} \times 11$  paper.
- Responses must print automatically, with no human intervention required.

## 9.0 PRINT TENPRINT AND PALM PRINT CARD AT SCANNING STATION REQUIREMENTS

The following are the requirements to print card images on a livescan:

- Printer must be must be able to reproduce FBI-quality fingerprint and palm print images.
- Must be able to print on preprinted two-sided card stock and on 8 ½ x 11 paper using an imbedded template such that the image and data formats appear on the paper to look like cards indicated below. Biometric images and text data must be included as indicated below:
- Mississippi Criminal Arrest Card: All fingerprint positions, demographic data, and arrest data.
- FBI Applicant Card: All fingerprint positions, demographic data, and arrest data.
- FBI Palm Print Card FD-884: Palm print images and demographic data. (Fingerprints are not required.) Supplemental card FD-844a is not required.
  - o For full palms: two cards are required.
  - o For upper/lower pairs: Four cards are required with one palm pair position on each card. Include the corresponding writer's palm on each card.
  - o Fill in only the front side of the card but also print the backside of the card.
- The operator must be able to enter a new transaction and print it without transmitting it to MCHS.
- For APPs, if the transaction was entered only for the purpose of printing the card, the applicant agency ORI may not be known. Therefore, in this situation, the operator must be able to specify whether or not to include the Applicant Agency ORI (in Block 9) on the card.
- The operator must be able to retrieve a stored transaction for printing.

Samples of the arrest, applicant, and palm print cards are found in Appendix I.

## 10.0 STORE, RETRIEVE, RESUBMIT TRANSACTION ON SCANNING STATION REQUIREMENTS

The scanning station must provide a mechanism storing transactions and subsequently for the station operator to retrieve, modify and resubmit transactions.

- The scanning station must store all submitted transactions for a minimum of 30 days. Note that some agencies submit a high volume of transactions so 30 days could mean a substantial number of transactions.
- An operator must be able to retrieve a stored transaction for printing on the scanning station.
- An operator must be able to modify and resubmit a stored transaction to MCHS.
  - The station operator must be given the option to send the transaction with either the same TCN or with a new TCN.
  - For billable applicants, for a No Charge Applicant Resubmit, the scanning station may automatically populate field 1.10 Transaction Control Reference Number with the TCN of the FBI's ERRT response.
- An operator must have the option to save an unsent transaction.
- An operator must be able to retrieve an unsent transaction, update it, and send it to MCHS.

#### 11.0 SECURITY REQUIREMENTS

Scanning stations must meet the requirements specified in the version of the MCHS Security Policy that is in effect at the time of certification. The MCHS Security Policy fully incorporates the FBI's CJIS Security Policy that dictates security requirements for systems that access the FBI's NCIC and NGI data.

Security policy includes requirements for transmission of transactions between the station and MCHS, operator authentication and authorization, and requirements if the station hosts other applications in addition to those specified in this document.

Contact the CIC for a copy of the Security Policy.

The vendor will need to contact the agency where the scanning station will be installed to determine their network configuration since it will impact an individual station's security requirements. Then, the vendor must coordinate with the CIC to determine an acceptable implementation of the security requirements.

If scanning station is not directly connected to the State network, vendor must be approved by the CIC to connect to MCHS via VPN-IPSEC services. If vendor is approved to connect via VPN-IPSEC services, split tunneling is not allowed for any purpose, include accessing print services.

Transactions are sent to MCHS using the SMTPS protocol and responses are retrieved from MCHS using the POP3S protocol. The POP3S protocol requires a login as part of the session. The login name and password for a station will be provided prior to installation of each scanning station (refer to Section 5.2).

Additional SMTPS and POP3S requirements are found in Appendices C.1 and D.1.

See Appendix C..2 and D.2 for legacy SMTP and POP3 requirements for some existing livescans and cardscans.

#### 12.0 CIC CERTIFICATION REQUIREMENTS FOR SCANNING STATIONS

For each type of scanning station, each type of submission for each type of agency (as described in Section 4.1), and each make/model of tenprint-only and palm print scanner must be certified by the CIC before they can be installed at a local agency, MDOC, or the CIC.

Refer to the following documents:

- Instructions for Sample Transactions to Submit to CIC for Pre-Certification Review
- MCHS Tenprint Certification Test Procedures
- MCHS Palm Print Submission Test Procedures
  - Note that palm prints are allowed to be submitted from each individual site only after completion of Palm Print Certification Phase 4 at each individual site.

Contact the CIC for more information and to schedule certification.

Vendors will be notified, in the future, when they can begin scheduling certification testing for submitting Type 10 records for facial images (aka mugshots).

#### APPENDIX A CONTENT OF EACH RECORD TYPE IN A TRANSACTION

The ANSI/NIST tenprint transaction includes multiple records. This appendix describes the requirements for each field in each record.

In order to ensure that all of the data in a transaction belongs to the specified individual, it is essential to build completely new records for each new transaction. If data is carried over from a previous transaction, this can cause data to be erroneously associated with a subject or to be incorrectly processed.

The content of many of the fields is determined by valid value lists that must be built using the downloaded edit tables described in Appendix E.1. The agency and vendor may wish to use valid value lists for other fields as well. If so, the content of any valid value lists needs to be coordinated with the CIC.

#### A.1 Type 1 Transaction Information Record

The Type 1 record is required to be the first record in the tenprint transaction.

- The table in this appendix describes the requirements for each of the fields in the Type 1 record.
- The following applies to fields 1.07 Print Agency ORI and 1.08 Arrest/Applicant/DOC Agency ORI in the cases where they are user-entered:
  - The edit tables must be used to populate valid value lists for use by the operator at the livescan or cardscan and to validate the transaction before it is sent to MCHS.
  - o For fields that use valid value lists, the operator must not be able to enter any value other than one of the values from the valid value list.

The field type is identified in the "Field" column. Use this to refer to Appendix B.1 for an explanation of how to properly format the field in the NIST record.

The source of the data for each field is also identified in the first column. It is one of the following:

- User-entered. Value is entered by the livescan or cardscan operator.
- Generated. Value is generated by the scanning station software. It is never entered by the operator.
- Hardcoded. Value is specified by the ICD and is hardcoded by the vendor when the scanning station is installed. It is never entered by the operator.
- Hardcoded agency-specific. Value is specified by the CIC in coordination with the agency and is hardcoded by the vendor when the scanning station is installed. It is never entered by the operator.
- Pre-set default. The value will be selected by the user from predetermined list of values, but a pre-specified likely value is presented to the operator by the scanning station software. The operator will select a different value if the pre-set default is not the correct value for the transaction. The value must be reset to the pre-set default before the next transaction is entered.

For a couple fields, the source varies depending on the type of scanning station.

Applicability of a field to a type of transaction is indicated in the "ARR", "APP", and "DOC" columns. If there are further conditions with regard to applicability, this is explained in the "Requirements" column. Be sure to refer to Section 4.1 for additional discussion of which fields are applicable to a transaction type depending on the purpose of the submission.

For most fields, the requirements described in the "Requirements" column are the same for each of the three transaction types. If there are differences, the specific requirements are described for each transaction type.

If there are interdependencies between fields, they are included in the Requirements column and identified as cross-field validations.

Note that the field source and value may depend on the type of transaction (ARR, APP, DOC), the type of submission (e.g., Billable Applicants), the type of agency where the scanning station is installed (a local agency, DOC, or the CIC), or the type of scanning station (livescan or cardscan).

Field	ARR	APP	DOC	Requirements
1.01 Record Header Field Type: Simple non-repeating Source: Generated	ARR	APP	DOC	Required: Yes Occurrences: 1 Length: Maximum 9 Value and Format: - The length of this record, including this field.
1.02 Version Number Field Type: Simple non-repeating Source: Hardcoded This field contains the version number of the Interface Control Document.	ARR	APP	DOC	Required: Yes Occurrences: 1 Length: Fixed length of 4 Value and Format: - Must be '0502'.
1.03 Transaction Content Field Type: Group repeating Source: Generated The information in this field identifies the contents of the transaction in terms of record types and the sequence in which they appear.	ARR	APP	DOC	Required: Yes Occurrences: Determined by actual number of records present in the transaction. Value and Format: - Both Type and IDC must be populated in an occurrence The first occurrence pair indicates how many records (other than the Type 1 record are in the transaction The subsequent occurrences are an index to each of the records (other than the type 1 record) that are included in the transaction. They must be recorded in the occurrences in this field in the same sequence as the records actually appear in the transaction.
First Record Category Code - first occurrence of Transaction Content	ARR	APP	DOC	Length: 1 Value and Format: - Must be '1' indicating Record Type 1.
Content Record Count - first occurrence of Transaction Content	ARR	APP	DOC	Length: Maximum 2 Value and Format: - Total number of Type 2, 4, 10, and 15 records in the transaction. (Do not count the Type 1.)
Record Category Code - subsequent occurrences	ARR	APP	DOC	Length: Maximum 2 Value and Format: - Record Type (i.e., '2', '4', '10' or '15') of a record in the transaction.
Information Designation Character - subsequent occurrences	ARR	APP	DOC	Length: Maximum 9  Value and Format: A unique number assigned to the Type 2, 4, 10, or 15 records.  - See Appendix B.4 for additional requirements.
1.04 Type of Transaction (TOT) Field Type: Simple non-repeating Source: Generated	ARR	APP	DOC	Required: Yes Occurrences: 1 Length: Fixed length of 3 Value and Format: - Must be one of the following values: 'APP' Applicant Transaction 'ARR' Arrest Transaction 'DOC' DOC Inmate Receipt Transaction

Field	ARR	APP	DOC	Requirements
1.05	ARR	APP	DOC	Required: Yes
Transaction Date				Occurrences: 1
Field Type: Simple non-repeating				Length: Fixed length of 8
Source: Generated				Value and Format:
This field contains the date the				- Must be in the format CCYYMMDD where CC is
transaction is created.				19 or 20 and YY is 00 through 99. CCYYMMDD
				must be a valid calendar date and value must not be in the future.
1.07	ARR	APP	DOC	Required: Yes
Print Agency ORI				Occurrences: 1
Field Type: Simple non-repeating				Length: Fixed length of 9
Source:				Value and Format:
For transactions submitted from a				- Must be on the Agency edit table.
livescan, hardcoded - agency-specific				- For livescans, this field must be the same agency
For transactions submitted from a				ORI that is assigned to the livescan by the CIC.
cardscan, user-entered This field contains the ORI of the				
agency responsible for capturing the				
fingerprints from the subject.				
1.08	ARR	APP	DOC	Required: Yes
Arrest/Applicant/DOC Agency ORI				Occurrences: 1
Field Type: Simple non-repeating				Length: Maximum 9
Source:				Value and Format:
For ARRs, generated				- For ARRs, copy value from field 2.702; must be on
For APPs:				the Enforce Agency edit table.
For transactions submitted from				- For APPs, value must be on the Agency edit table.
a local agency, either user-entered or pre-set default				- For DOCs, value must be on the Correct Agency edit table.
For Instate Inquiry Only				Note: On the display, shorten the name to the
transactions submitted from the CIC,				applicable agency type based on the type of
either user-entered or hardcoded -				transaction.
agency-specific				
For all other transactions				
submitted from the CIC, user- entered				
For DOCs, hardcoded - agency-				
specific or pre-set default				

Field	ARR	APP	DOC	Requirements
1.09	ARR	APP	DOC	Required: Yes
Transaction Control Number (TCN)				Occurrences: 1
Field Type: Simple non-repeating				Length: Minimum 1; maximum 40
Source:				Value and Format:
For production transactions,				- A unique number assigned to the transaction.
generated				- For production transactions, the format is:
For test transactions, user-entered				<pre>&lt; station_id&gt;-<current_date>-<sequence_number></sequence_number></current_date></pre>
				where:
				the station_id is assigned by the CIC
				the current_date is in the format CCYYMMDD
				the sequence_number is a 4-digit number from 0001 to 9999. When 9999 is used, reset the
				sequence_number to 0001.
				- For test transactions, the format is:
				CERT-< station_id>- <descriptive_name></descriptive_name>
				where:
				the first 5 characters must be 'CERT-'
				the station_id is assigned by the CIC
				the descriptive name is as defined in the
				Certification document or other names assigned to
				additional test transactions
1.10		APP		Required: Yes for No Charge Applicant Resubmits
Transaction Control Ref No (TRN)				(Must not be present for any other type of
Field Type: Simple non-repeating				submission)
Source:				Occurrences: 1
For No Charge Applicant				Length: Minimum 10; maximum 40
Resubmits, pre-populated or user-				Value and Format:
entered				- May contain alphabetic, numeric, or any printable
For all other types of submission,				7-bit ascii character.
this field is not applicable This field contains the FBI-assigned				
TCN that was in the FBI Error				
Response message for the rejected				
Billable Applicant transaction.				
1.11	ARR	APP	DOC	Required: Yes
Native Scanning Resolution				Occurrences: 1
Field Type: Simple non-repeating				Length: Fixed length of 5
Source: Hardcoded				Value and Format:
The size of a pixel in millimeters.				- Must be '19.69'.
1.12	ARR	APP	DOC	Required: Yes
Nominal Transmitting Resolution				Occurrences: 1
Field Type: Simple non-repeating				Length: Fixed length of 5
Source: Hardcoded				Value and Format:
The size of a pixel in millimeters.				- Must be '19.69'.

#### A.2 Type 2 Tenprint Data Record

The Type 2 record contains descriptive information about the individual and, for an ARR, the arrest information.

- A scanning station must not allow a transaction to be sent to MCHS unless each field validates against the requirements in this section. The scanning station must perform each of the validations identified in the table in this section.
- Scanning station must pre-populate fields that have a category of 'Hardcoded-default' and all other fields must not be prepopulated.
- Scanning station software must not allow an operator to override the values in fields that are
  "Generated", "Hardcoded", or "Hardcoded agency-specific". Also, these fields do not need to be
  displayed.
- The values in all fields, other than the preset fields described above, must be cleared before an operator can begin entering a new transaction.
- The edit tables must be used by the scanning station software to populate valid value lists for use by the operator at the scanning station and to validate the transaction before it is sent to MCHS.
- For fields that use valid value lists, the scanning station operator must not be able to enter any value other than one of the values from the valid value list.
- For fields that do not use valid value lists, the scanning station must display an error to the operator if the value does not meet the field validation requirements specified in this appendix.
- For new certifications, fields with cross-field validations, the scanning station must display an error to the operator if the valued do not meet the cross-field validation requirements specified in this appendix.
- For fields that do not use valid value lists or are not all numeric, an operator must be able to enter text in mixed case.
- On cardscans, the fields must be presented to the operator in the sequence that they appear on the Mississippi Criminal Arrest Card and the FBI Applicant Card.
- On cardscans, creating DOC transactions is not applicable (since MDOC does not use printed cards at this time).
- The table in this appendix describes the requirements for each of the fields in the Type 2 record.
- The requirements for field 2.084 and record Type 4 to specify a partial amputation, a full distal amputation, and an otherwise unprintable rolled finger position are in Appendix A.6.

A field type for each field is identified in the "Field" column. Use this to refer to Appendix B.1 for an explanation of how to properly format the field in the NIST record.

The source of the data for each field is also identified in the first column. It is one of the following:

- User-entered. Value is entered by the livescan or cardscan operator.
- Generated. Value is generated by the scanning station software. It is never entered by the operator.
- Hardcoded. Value is specified by the ICD and is hardcoded by the vendor when the scanning station is installed. It is never entered by the operator.
- Hardcoded agency-specific. Value is specified by the CIC in coordination with the agency and is hardcoded by the vendor when the scanning station is installed. It is never entered by the operator.
- Pre-set default. The value will be selected by the user from predetermined list of values, but a pre-specified likely value is presented to the operator by the scanning station software. The operator will select a different value if the pre-set default is not the correct value for the

transaction. The value must be reset to the pre-set default before the next transaction is entered.

In one or two cases, the source varies depending on the type of scanning station.

Applicability of a field to a type of transaction is indicated in the "ARR", "APP", and "DOC" columns. If there are further conditions with regard to applicability, this is explained in the "Requirements" column. Refer to Section 4.1 for additional discussion of which fields are applicable to a transaction type depending on the purpose of the submission.

For most fields, the requirements described in the "Requirements" column are always the same for each of the three transaction types. If there are differences, the different cases are described.

The valid values of many of the Type 2 fields are defined in the Edit Tables that are downloaded to the scanning station (see Appendix E.1). Otherwise, the types of characters allowed in the field are described in the "Requirements" column. The following abbreviations are used:

- A = alphabetic, upper or lower case,
- N = numeric,
- S = special characters; this may be followed by further restrictions that indicates that "only" the specified subset of special characters is allowed.

If there are interdependencies between fields, they are included in the Requirements column and identified as cross-field validations.

Note that the field source, value and other requirements may depend on type of transaction (ARR, APP, DOC), the type of submission (e.g., Billable Applicants), the type of agency where the scanning station is installed (a local agency, DOC, or the CIC), or the type of scanning station (livescan or cardscan).

Field	ARR	APP	DOC	Requirements
2.001	ARR	APP	DOC	Required: Yes
Record Header				Occurrences: 1
Field Type: Simple non-repeating				Length: Maximum 9
Source: Generated				Value and Format:
				- Length of this record, including this field.
2.002	ARR	APP	DOC	Required: Yes
Information Designation Character				Occurrences: 1
(IDC)				Length: Maximum 9
Field Type: Simple non-repeating				Value and Format:
Source: Generated				- A unique number assigned to the record.
				- See Appendix B.4 for additional requirements.
2.009	ARR	APP		Required: No
Originating Agency Case #				Occurrences: 1
Field Type: Simple non-repeating				Length: Minimum 4; maximum 20
Source: User-entered				Value and Format:
				- Characters: ANS, only spaces and hyphens
2.016	ARR	APP	DOC	Required: No
Social Security #				Occurrences: Maximum 4
Field Type: Simple repeating				Length: Fixed length of 9
Source: User-entered				Value and Format:
				- Characters: N
				- The following values are not allowed:
				positions 1-3 (area) cannot be 000 or 666
				or 900-999
				positions 4-5 (group) cannot be 00
				positions 6-9 (serial number) cannot be 0000
				cannot be 111111111
2.017	ARR	APP	DOC	Required: No
Miscellaneous Id #				Occurrences: Maximum 4
Field Type: Group repeating				Value and Format:
Source: User-entered				- Both Type and Value must be populated in an occurrence.
Misc Id # Type	ARR	APP	DOC	Length: Maximum 15
•				Value and Format:
				- Value must be in Misc Number Type edit table.
Misc Id # Value	ARR	APP	DOC	Length: Maximum 12
				Value and Format:
				- Characters: ANS, only hyphens.
2.018	ARR	APP	DOC	Required: Yes
Name				Occurrences: Maximum 10
Field Type: Group repeating				Value and Format:
Source: User-entered				- Both Last Name and First Name must be
This field contains the subject's				populated in an occurrence.
name and any aliases.				- To specify a nickname: A single 'X' must be in the
				First Name field with the nickname in the last
				name field. Middle name and name suffix fields must be null.
				must be mun.

Field	ARR	APP	DOC	Requirements
Last Name	ARR	APP	DOC	Length: Maximum 35 Value and Format: - Characters: AS, only hyphens, apostrophes, and spaces
First Name	ARR	APP	DOC	Length: Maximum 20 Value and Format: - Characters: AS, only hyphens, apostrophes, and spaces
Middle Name	ARR	APP	DOC	Length: Maximum 20 Value and Format: - Characters: AS, only hyphens, apostrophes, and spaces
Name Suffix	ARR	APP	DOC	Length: Maximum 4 Value and Format: - Value must be in Name Suffix edit table.
2.020 Place of Birth Field Type: Simple non-repeating Source: User-entered	ARR	APP	DOC	Required: Yes Occurrences: 1 Length: Fixed length of 2 Value and Format: - Value must be in the Place of Birth edit table.
2.021 Country of Citizenship Field Type: Simple non-repeating Source: User-entered	ARR	APP	DOC	Required: No Occurrences: 1 Length: Fixed length of 2 Value and Format: - Value must be in the Country edit table.

Field	ARR	APP	DOC	Requirements
2.022	ARR	APP	DOC	Required: Yes
Date of Birth				Occurrences: Maximum 5
Field Type: Simple repeating				Length: Fixed length of 8
Source: User-entered				Value and Format:
				- Must be in the format CCYYMMDD where CC is 19 or 20 and YY is 00 through 99. CCYYMMDD must be a valid calendar date.
				- Value cannot be more than 99 years before Transaction Date with the exception that 19000101 must be allowed. (Cross-field validation)
				- For APPs for SOR and DOCs, value must be 14 or more years less than the Date Printed. (Cross-field validation)
				- For ARRs:
				Value must be 13 or more years less than Date Printed. (Cross-field validation)
				Value must be 13 or more years less than Date of Offense. However if Date of Offense is not supplied, Date of Birth must be 13 or more years less than Date of Arrest. (Cross-field validation)
				Value must be consistent with Arrest Type and Date of Offence. Age at Date of Offence must be less than 18 if Arrest Type is 'Juv-As-Adult' -or- greater than or equal to 18 if Arrest Type is 'Adult'.
				However if Date of Offense is not supplied, age at Date of Arrest must be less than 18 if Arrest Type is 'Juv-As-Adult' -or-greater than or equal to 18 if Arrest Type is 'Adult'. (Cross-field validation)
2.024	ARR	APP	DOC	Required: Yes
Sex/Gender				Occurrences: 1
Field Type: Simple non-repeating				Length: Maximum 6
Source: User-entered				Value and Format:
				- Characters: Value must be in the Sex edit table.
2.025	ARR	APP	DOC	Required: Yes
Race	TINK	7111	Doc	Occurrences: 1
Field Type: Simple non-repeating				Length: Maximum 7
Source: User-entered				Value and Format:
Source. Osci-citered				- Characters: Value must be in the Race edit table.
2.02	ADD	A DD	DOC	
2.02	ARR	APP	DOC	Required: No
Scars, Marks, and Tattoos (SMT)				Occurrences: Maximum 10
Field Type: Group repeating Source: User-entered				Value and Format:
		, —		- Code must be populated in an occurrence.
SMT Code	ARR	APP	DOC	Length: Maximum 20
				Value and Format:
				- Value must be in Tattoo edit table.
SMT Description	ARR	APP	DOC	Length: Maximum 20
				Value and Format:
				- Characters: ANS

Field	ARR	APP	DOC	Requirements
2.027 Height Field Type: Simple non-repeating Source: User-entered	ARR	APP	DOC	Required: Yes Occurrences: 1 Length: Fixed length of 3 Value and Format: - Value must be in feet and inches (fii) format where f must be from 4 to 7 and ii must be from 00 to 11.
2.029 Weight Field Type: Simple non-repeating Source: User-entered	ARR	APP	DOC	Required: Yes Occurrences: 1 Length: Fixed length of 3 Value and Format: - Value must be in the range 070 through 600 For values less than 100, a leading zero is required.
2.031 Eye Color Field Type: Simple non-repeating Source: User-entered	ARR	APP	DOC	Required: Yes Occurrences: 1 Length: Maximum 10 Value and Format: - Value must be in the Eye Color edit table.
2.032 Hair Color Field Type: Simple non-repeating Source: User-entered	ARR	APP	DOC	Required: Yes Occurrences: 1 Length: Maximum 10 Value and Format: - Value must be in the Hair Color edit table.
2.035 Palmprints Available Field Type: Simple non-repeating Source: User-entered	ARR		DOC	Required: Yes Occurrences: 1 Length: Maximum 3 Value and Format: - Value must be in the Yes/No edit table.
2.036 Photo Available Field Type: Simple non-repeating Source: User-entered	ARR		DOC	Required: Yes Occurrences: 1 Length: Maximum 3 Value and Format: - Value must be in the Yes/No edit table.
2.037 Reason Fingerprinted Field Type: Simple non-repeating Source: For Billable Applicant APPs and No Charge Applicant Resubmit APPs, user-entered For Law Enforcement Applicant, Criminal Inquiry Only, Instate Inquiry APPs, and APP for SORs, hardcoded		APP		Required: Yes Occurrences: Maximum 1 Length: Maximum 30 Value and Format: - For Billable Applicant APPs and No Charge Applicant Resubmit APPs, value must be in the Reason Fingerprinted edit table For Law Enforcement Applicant APPs, value must be 'Law Enforcement' For Criminal Inquiry Only APPs, value must be 'CRIMINAL INQUIRY' For Instate Inquiry APPs, value must be 'Instate Inquiry Only' For APP for SOR, value must be 'Sex Offender Reg'

Field	ARR	APP	DOC	Requirements
2.038	ARR	APP	DOC	Required: Yes
Date Printed				Occurrences: 1
Field Type: Simple non-repeating				Length: Fixed length of 8
Source:				Value and Format:
For all transactions submitted from a livescan, generated (the current date)				- Must be in the format CCYYMMDD where CC is 19 or 20 and YY is 00 through 99. CCYYMMDD must be a valid calendar date.
For APPs submitted from a cardscan, user-entered				- Value must be less than or equal to the current date.
For ARRs and DOCs submitted from a cardscan, generated				- Value must be less than or equal to Transaction Date. (Cross-field validation)
This field contains the date the subject's fingerprints were captured.				- For ARRs submitted from cardscans, copy the value from field 2.045 Date of Arrest.
				(Note: The CIC sets maximums for how old submitted prints can be based on various factors.  These may change from time to time and scanning
				stations do NOT implement these validations.)
2.039	ARR	APP		Required: No
Employment				Occurrences: 1
Field Type: Group non-repeating Source: User-entered				If Employment is present, at least one of Occupation, Employer Name, or Address 1, 2 or 3 must be populated.
Occupation	ARR	APP		Length: Maximum 50
•				Value and Format:
				- Characters: ANS
Employer Name	ARR	APP		Length: Maximum 29
1 3				Value and Format:
				- Characters: ANS
Employer Address 1	ARR	APP		Length: Maximum 29
1 7				Value and Format:
				- Characters: ANS
Employer Address 2	ARR	APP		Length: Maximum 29
r	11111	1111		Value and Format:
				- Characters: ANS
Employer Address 3	ARR	APP		Length: Maximum 29
Employer Hadress o	71111	7111		Value and Format:
				- Characters: ANS
2.041	ARR	APP		Required: No with one exception
Residence	71111	7 11 1		For APPs for SOR: Field is required
Field type: Group non-repeating				Occurrences: 1
Source: User-entered				If Residence is present, at least one of Address 1, 2
- 11 meet esser emereu				or 3 must be populated.
Residence Address 1	ARR	APP		Length: Maximum 35
				Value and Format:
				- Characters: ANS
Residence Address 2	ARR	APP		Length: Maximum 35
				Value and Format:
				- Characters: ANS

Field	ARR	APP	DOC	Requirements
Residence Address 3	ARR	APP		Length: Maximum 35
				Value and Format:
				- Characters: ANS
2.045	ARR			Required: Yes
Date of Arrest				Occurrences: 1
Field Type: Simple non-repeating				Length: Fixed length of 8
Source: User-entered				Value and Format:
				- Must be in the format CCYYMMDD where CC is 19 or 20 and YY is 00 through 99. CCYYMMDD must be a valid calendar date.
				- Value must be less than or equal to the current date.
				- Value must be less than or equal to Transaction Date and Date Printed. (Cross-field validation)
2.056	ARR		DOC	Required: No
Caution Comments				Occurrences: 1
Field Type: Simple non-repeating				Length: Maximum 50
Source: User-entered				Value and Format:
				- Characters: ANS
2.067	ARR	APP	DOC	Required: Yes
Image Capture Equipment				Occurrences: 1
Make, Model, and Serial Number of the device that was used to capture				Value and Format:
the fingerprints				- Make, Model, and Serial Number must all be populated.
Field Type: Group non-repeating				populated.
Source: Hardcoded - agency-specific				
Equipment Make	ARR	APP	DOC	Length: Maximum 25
				Value and Format:
				- Coordinate with the CIC to obtain exact text. Must be consistent for all stations from the same vendor.
Equipment Model	ARR	APP	DOC	Length: Maximum 25
				Value and Format:
				- Coordinate with the CIC to obtain exact text. Must be consistent for all stations from the same vendor.
Equipment Serial #	ARR	APP	DOC	Length: Maximum 25
				Value and Format:
				- Unique identification assigned by vendor.

Field	ARR	APP	DOC	Requirements
2.084 Amputated or Bandaged Field Type: Group repeating Source: User-entered	ARR	APP	DOC	Required: In accordance with the following: All 10 rolled finger positions must be accounted for in the transaction so there must be either a Type-4 record with an image or an indicator in field 2.084, or both, for each of the 10 rolled finger positions. MCHS follows the FBI EBTS specification for using field 2.084 to specify partial amputation vs full amputation vs unprintable for any reason other than full amputation. Refer to Appendix A.6 for detailed explanation. Occurrences: Maximum 10 Value and Format: - Both Finger Number and Amputated or Bandaged Code must be populated in an occurrence Must comply with Appendix A.6.
Finger Position	ARR	APP	DOC	Length: Maximum 2 Characters: N Value and Format: - Must be one of the following values:  1 Right thumb 2 Right index finger 3 Right middle finger 4 Right ring finger 5 Right little finger 6 Left thumb 7 Left index finger 8 Left middle finger 9 Left ring finger 10 Left little finger
Amputated or Bandaged Code	ARR	APP	DOC	Length: Maximum 2 Value and Format: - Characters: Value must be on AMP or BAND Code edit table.
2.701 Arrest Tracking # Field Type: Simple non-repeating Source: For cardscans, user-entered For livescans, generated	ARR			Required: Yes Occurrences: 1 Length: Fixed length of 10 Value and Format: - Characters: AN - Field must have correct check digit. See Appendix F For livescans, value must be within a range allocated to the livescan. See Appendix E.2.
2.702 Arrest Agency ORI Field Type: Simple non-repeating Source: Pre-set default (In some cases, this may be hardcoded - agency-specific. In order to use this option, it must first be coordinated with the CIC.)	ARR			Required: Yes Occurrences: 1 Length: Fixed length of 9 Value and Format: - Value must be in the Enforce Agency edit table.

Field	ARR	APP	DOC	Requirements
2.703	ARR	APP	DOC	Required: No
Driver's License				Occurrences: Maximum 4
Field Type: Group repeating				Value and Format:
Source: User-entered				- State and License # must both be present in an
				occurrence.
Driver's License State	ARR	APP	DOC	Length: Fixed length of 2
				Value and Format:
				- Value must be in the State edit table.
Driver's License #	ARR	APP	DOC	Length: Maximum 20
				Value and Format:
				- Characters: ANS
2.704	ARR			Required: Yes
Arrest Type				Occurrences: 1
Field Type: Simple non-repeating				Length: Maximum 14
Source: User-entered				Value and Format:
				- Value must be in the Arrest Type edit table.
2.705	ARR			Required: Yes
Arrest Charge Set				Occurrences: Maximum 98
Field Type: Group repeating				Value and Format:
Source: User-entered				- The following subfields are required in each
				occurrence:
				Citation
				# Counts
				Action
Citation	ARR			Length: Maximum 21
				Value and Format:
				- For transactions submitted from a local agency, value must be in the Statute edit table.
				- For transactions submitted from the CIC, value must be in the Statute_CIC edit table.
Charge Description	ARR			Length: Maximum 140
Cimige Description	71111			Value and Format:
				- Characters: ANS
Supplement	ARR			Length: Maximum 40
This field contains information that	71111			Value and Format:
indicates the role of the subject in				- Each individual value must be in the Supplement
this crime. For example:				edit table.
'Conspiracy, Abet'.				- Allow multiple values delimited by a comma if
				more than one value is entered.
				- Each individual value has a maximum length of
				15.
Severity	ARR			Length: Maximum 11
				Value and Format:
				- Value must be in the Severity edit table.
# Counts	ARR			Length: Maximum 3
				Value and Format:
				- Characters: N
				- Value must be in the range 1 through 999.

Field	ARR	APP	DOC	Requirements
Date of Offense	ARR			Length: Fixed length of 8 Value and Format: - Must be in the format CCYYMMDD where CC is 19 or 20 and YY is 00 through 99. CCYYMMDD must be a valid calendar date Value must be less than or equal to the current date Value must be less than or equal to Transaction Date, Date Printed, and Date of Arrest. (Cross-field validation)
Action	ARR			Length: Maximum 25 Value and Format: - Value must be in the Enforce Event edit table.
Charge Remarks	ARR			Length: Maximum 50 Value and Format: - Characters: ANS
2.706 Fee Paid Field Type: Simple non-repeating Source: For Billable Applicant APPs, user- entered For No Charge Resubmits, Law Enforcement Applicant, Criminal Inquiry Only, and Instate Inquiry APPs, this field is not applicable. This field contains the amount of the fee charged for this applicant background check.		APP		Required: No Occurrences: 1 Length: Maximum 6 Value and Format: - Characters: NS, only period Must be in whole dollars or dollars and cents.
2.707 Response Address Field Type: Simple non-repeating Source: User-entered		APP		Required: No Occurrences: 1
Response Addressee		APP		Length: Maximum 50 Value and Format: - Characters: ANS
Response Address 1		APP		Length: Maximum 35 Value and Format: - Characters: ANS
Response Address 2		APP		Length: Maximum 35 Value and Format: - Characters: ANS
Response Address 3		APP		Length: Maximum 35 Value and Format: - Characters: ANS
Response Phone #		APP		Length: Maximum 20 Value and Format: - Characters: ANS

Field	ARR	APP	DOC	Requirements
2.709			DOC	Required: Yes
DOC#				Occurrences: 1
Field Type: Simple non-repeating				Length: Maximum 10
Source: User-entered				Value and Format:
				- Characters: AN

## A.3 Type 4 High-Resolution Grayscale Fingerprint Image Record

The Type 4 record is used for fingerprint images. A set of images is required in ARR, APP, and DOC tenprint transactions.

- A scanning station must not allow a transaction to be sent to MCHS unless each field validates against the requirements in this section.
- The fingerprint image must
  - Be captured using an FBI-approved scanner
  - o Be compressed using FBI-approved WSQ compression software. Also, any image manipulation (e.g., cropping) must be done before the image is compressed.
- Usually there are 14 Type 4 records in a tenprint transaction -- 10 individual rolled finger positions, the left and right four-finger plain positions, and the two plain thumb positions. There may be fewer positions as described in Appendix A.6. All fingers must be accounted for in either Type 4 records or in field 2.084 in the Type 2 record.
- At least one Type 4 record is required in a transaction.
- Type-4 fingerprint records that are included for a hand must be consistent, e.g., if one or more rolled fingers for a hand are present, then the corresponding plain four-finger image must be present etc.
- The table in this Appendix describes the requirements for each of the fields in the Type 4 record.

The content and format of the Type 4 must comply with the specifications in the Data Format for the Interchange of Fingerprint Information, American National Standards Institute (ANSI/NIST ITL 1-2011) (subsequently referred to by 'NIST-2011'.) The CIC may impose additional requirements and, if so, they are identified in Value and Format in the Requirements column. If there are interdependencies between fields, they are included in the Requirements column.

A field type for each field is identified in the "Field" column. Use this to refer to Appendix B.3 for an explanation of how to properly format the field in the NIST record.

The source of the data for each field is also identified in the first column. It is one of the following:

- User-entered. Value is entered by the livescan or cardscan operator.
- Generated. Value is generated by the scanning station software. It is never entered by the operator.
- Hardcoded. Value is specified by the ICD and is hardcoded by the vendor when the scanning station is installed. It is never entered by the operator.
- Hardcoded agency-specific. Value is specified by the CIC in coordination with the agency
  and is hardcoded by the vendor when the scanning station is installed. It is never entered by
  the operator.
- Pre-set default. The value will be selected by the user from predetermined list of values, but a pre-specified likely value is presented to the operator by the scanning station software. The operator will select a different value if the pre-set default is not the correct value for the transaction. The value must be reset to the pre-set default before the next transaction is entered.

Field	Byte Position	Requirements
Record Header (4.001) Field Type: Four byte binary number Source: Generated	1 - 4	Required: Yes Value and Format: The length of this record, including this field. Must comply with specifications in NIST-2011 For livescans, the minimum size is 5,000 bytes.
Information Designation Character (4.002) Field Type: One byte binary number Source: Generated	5	Required: Yes Value and Format: A unique number assigned to the record. See Appendix B.4 for additional requirements. Must comply with specifications in NIST-2011.
Impression Type (4.003) Field Type: One byte binary code Source: Generated	6	Required: Yes  Value and Format: A code describing the manner in which the fingerprint image was obtained. Must comply with specifications in NIST-2011.  - The field value must be one of the following:  0 Livescan plain impression  1 Livescan rolled impression  2 Cardscan plain impression  3 Cardscan rolled impression  - The value must be '0' or '1' for a livescan.  - The value must be '2' or '3' for a cardscan.  - If a concentrator supports both livescans and cardscans, the value must be consistent with the type of scanning station that sent the transaction to the concentrator.  - The value must coincide with the value of Finger Position, e.g., if the Finger Position is '2', then the Impression Type must be either '1' or '3'.
Friction Ridge Generalized Position (4.004) Field Type: Six binary byte codes Source: Generated	7 - 12	Required: Yes  Value and Format: This array of bytes lists the finger positions that correspond to the fingerprint image. Must comply with specifications in NIST-2011.  - Value of byte position 7 of this field must be one of the following finger positions:  1 Right thumb 2 Right index finger 3 Right middle finger 4 Right ring finger 5 Right little finger 6 Left thumb 7 Left index finger 8 Left middle finger 9 Left ring finger 10 Left little finger 11 Plain right thumb 12 Plain left thumb 13 Plain right four fingers 14 Plain left four fingers - Fill all other byte positions with 255 to indicate unused.

Field	Byte Position	Requirements
Image Scanning Resolution (4.005) Field Type: One byte binary code Source: Generated	13	Required: Yes  Value and Format: A code indicating which image scanning resolution was used. Must comply with specifications in NIST-2011.  - The field value must be one of the following:  0 if half of the minimum scanning resolution is used 1 if half of the native scanning resolution is used
Horizontal Line Length (4.006) Field Type: Two byte binary number Source: Generated	14 - 15	Required: Yes  Value and Format: The number of pixels in a horizontal line of pixels in the image. Must comply with specifications in NIST-2011.  -The maximum number depends on the type of fingerprint image as follows:  Finger Position Maximum Value  1 - 10 Rolled Impressions Fingers 800  11 - 12 Plain Thumb Impressions 500  13 - 14 Four Finger Plain Impressions 1600  - The value of this field must match the corresponding value in the image data.
Vertical Line Length (4.007) Field Type: Two byte binary number Source: Generated	16 - 17	Required: Yes  Value and Format: The number of horizontal lines in the image. Must comply with specifications in NIST-2011.  - The maximum number depends on the type of fingerprint image as follows:  Finger Position Maximum Value  1 - 10 Rolled Impressions Fingers 750  11 - 12 Plain Thumb Impressions 1500  13 - 14 4 Finger Plain Impressions 1500  - The value of this field must match the corresponding value in the image data.
Compression Algorithm (4.008) Field Type: One byte binary code Source: Hardcoded	18	Required: Yes Value and Format: Specifies the algorithm used to compress the binary data. Only one algorithm, Wavelet Scalar Quantization is allowed by MCHS and the FBI/NGI system. Must comply with specifications in NIST-2011.  - The field value must be '1'.

	Byte	
Field	Position	Requirements
Image Data (4.009)	19 - end	Required: Yes if the record is present. In accordance with
Field Type: Variable length binary image	of record	the following:
Source: User-entered		All 10 rolled finger positions must be accounted for in the transaction so there must be either a Type-4 record with an image or an indicator in field 2.084, or both, for each of the 10 rolled finger positions.  MCHS follows the FBI EBTS specification for using field 2.084 to specify partial amputation vs full amputation vs
		unprintable for any reason other than full amputation.  Refer to Appendix A.6 for detailed explanation.
		Value and Format: The fingerprint image that has been compressed by the WSQ compression algorithm. Must comply with specifications in NIST-2011.
		- A nominal compression ratio of 15:1 is required by the FBI. Therefore, the following computation should result in a value of approximately 15:
		Horizontal Line Length x Vertical Line Length
		length of this Image field
		- The FBI's guideline for this field is as follows:
		1. On average, an image should have a compression ratio of 15:1.
		2. On average, if the total size of a transaction with a full set of fingerprints (no amputations) is less than 650 KB, then the images are probably compressed too much.

## A.4 Type 10 Facial and SMT Image Record (future)

TYPE 10 RECORDS ARE NOT CURRENTLY ALLOWED

The Type 10 record is used for facial images and images of scars, marks, and tattoos.

- Type 10 records are optional in ARR and DOC transactions.
- Type 10 records are currently not allowed in APP transactions.
- The facial photo or SMP photo image must be compressed using FBI-approved WSQ compression software. Also, any image manipulation (e.g., cropping) must be done before the image is compressed.
- In a transaction, there may be up to four Type 10 records with facial images (typically frontal without glasses, frontal with glasses, left profile and right profile) and up to three Type 10 records with SMT images.
- The facial images must follow Subject Acquisition Profile (SAP) Level 20 (Legacy Mugshot), Level 30 (Basic Mugshot), or Level 40 (Higher Resolution Mugshot) requirements and guidelines.
   Within a transaction, all facial image records must be the same SAP level. SAP Level 40 is preferred since it is useful for facial recognition. Only facial images of SAP Level 40 will be accepted by the FBI.
- The table in this Appendix describes the requirements for each of the fields in the Type 10 record.

The content and format of the Type 10 must comply with the specifications in the Data Format for the Interchange of Fingerprint Information, American National Standards Institute (ANSI/NIST ITL 1-2011) (subsequently referred to by 'NIST-2011'.) The CIC may impose additional requirements and, if so, they are identified in Value and Format in the Requirements column. If there are interdependencies between fields, they are included in the Requirements column.

The second and third columns indicate which fields are applicable to facial images and which are applicable to scars, marks and tattoos.

A field type for each field is identified in the "Field" column. Use this to refer to Appendix B.2 for an explanation of how to properly format the field in the NIST record.

The source of the data for each field is also identified in the first column. It is one of the following:

- User-entered. Value is entered by the livescan or cardscan operator.
- Generated. Value is generated by the scanning station software. It is never entered by the operator.
- Hardcoded. Value is specified by the ICD and is hardcoded by the vendor when the scanning station is installed. It is never entered by the operator.
- Hardcoded agency-specific. Value is specified by the CIC in coordination with the agency and is hardcoded by the vendor when the scanning station is installed. It is never entered by the operator.
- Pre-set default. The value will be selected by the user from predetermined list of values, but
  a pre-specified likely value is presented to the operator by the scanning station software. The
  operator will select a different value if the pre-set default is not the correct value for the
  transaction. The value must be reset to the pre-set default before the next transaction is
  entered.

Field	Facial	SMT	Requirements
10.001 Record Header Field Type: Simple non-repeating Source: Generated	Face	SMT	Required: Yes Occurrences: 1 Value and Format: The length specified in this field includes this field. Must comply with specifications in NIST-2011.
10.002 Information Designation Character (IDC) Field Type: Simple non-repeating Source: Generated	Face	SMT	Required: Yes Occurrences: 1 Value and Format: A unique number assigned to the record. Must comply with specifications in NIST-2011 See Appendix B.4 for additional requirements.
10.003 Image Type Field Type: Simple non-repeating Source: User-entered	Face	SMT	Required: Yes Occurrences: 1 Value and Format: Must comply with specifications in NIST-2011 Value must be one of the following: 'FACE', 'SCAR', 'MARK', 'TATTOO'.
10.004 Source Agency ORI Field Type: Simple non-repeating Source: Generated - populate with same value as 1.07 Print Agency ORI	Face	SMT	Required: Yes Occurrences: 1 Value and Format: Must comply with specifications in NIST-2011 Value must be same as value in field 1.07 Print Agency.
10.005 Photo Capture Date Field Type: Simple non-repeating Source: For livescans: Generated For cardscans: User-entered	Face	SMT	Required: Yes Occurrences: 1 Value and Format: Must comply with specifications in NIST-2011 Value must be less than or equal to the current date.
10.006 Horizontal Line Length Field Type: Simple non-repeating Source: Generated	Face	SMT	Required: Yes Occurrences: 1 Value and Format: Must comply with specifications in NIST-2011 For facial images, the minimum value depends on the 10.013 Subject Acquisition Level SAP Level as follows:  SAP Level Minimum Value 20 384 30 480 40 768 - For SMT images, the minimum value is 100.

Field	Facial	SMT	Requirements
10.007	Face	SMT	Required: Yes
Vertical Line Length			Occurrences: 1
Field Type: Simple non-repeating			Value and Format: Must comply with
Source: Generated			specifications in NIST-2011.
			- For facial images, the minimum value depends
			on the 10.013 Subject Acquisition Profile SAP
			Level as follows:
			SAP Level Minimum Value
			20 384 30 600
			40 1024
			- For SMT images, the minimum value is 100.
			- For facial images, the aspect ratio (HLL/VLL)
			depends on the 10.013 Subject Acquisition Profile
			SAP Level as follows:
			SAP Level Aspect Ratio
			20 range from 3:4 to 1:1
			30 4:5
			40 3:4
10.008	Face	SMT	Required: Yes
Scale Units			Occurrences: 1
Field Type: Simple non-repeating			Value and Format: Must comply with
Source: Generated			specifications in NIST-2011.
			- Value must be '1' or '2'.
10.009	Face	SMT	Required: Yes
Transmitted Horizontal Pixel Scale			Occurrences: 1
Field Type: Simple non-repeating			Value and Format: Must comply with
Source: Generated			specifications in NIST-2011.
10.010	_	01 5	- Value must be in the range 1 through 99999.
10.010	Face	SMT	Required: Yes
Transmitted Vertical Pixel Scale			Occurrences: 1
Field Type: Simple non-repeating			Value and Format: Must comply with specifications in NIST-2011.
Source: Generated			- Value must be in the range 1 through 99999.
			- For facial images, the pixel aspect ratio
			(thps/tvps) must be 1:1.
			(uips) typs) must be 1.1.

Field	Facial	SMT	Requirements
10.011	Face	SMT	Required: Yes
Compression Algorithm			Occurrences: 1
Field Type: Simple non-repeating Source: Generated			Value and Format: Must comply with specifications in NIST-2011.
			- For facial images, the allowable compression algorithms depend on the 10.013 Subject Acquisition Profile SAP Level as follows:  SAP Level Valid Values  20 JPEGB, JPEGL, JP2, JP2L, PNG  30 JPEGB  40 JP2, JP2L  - For SMT images, valid values are: JPEGB, JPEGL, JP2, JP2L, PNG.  (Ref.NIST-2011 Table 15.)
			- For SAP Level 40, at least one frontal facial image must be compressed using JP2L.
10.012	Face	SMT	Required: Yes
Color Space			Occurrences: 1
Field Type: Simple non-repeating Source: Generated			Value and Format: Must comply with specifications in NIST-2011.
			- For facial images, the allowable color spaces depend on the 10.013 Subject Acquisition Profile SAP Level as follows:  SAP Level Valid Values  20 RGB, SRGB, YCC, SYCC, GRAY 30 RGB, SRGB 40 SRGB - For SMT images, valid values are: RGB, SRGB, YCC, SYCC, GRAY.  (Ref. NIST-2011 Table 16.)
10.013	Face		Required: Yes
Subject Acquisition Profile	Tucc		Occurrences: 1
Field Type: Simple non-repeating Source: User-entered or Generated			Value and Format: Must comply with specifications in NIST-2011.  - Must be one of the following SAP Levels: 20 Legacy Mugshot 30 Basic Mugshot 40 Higher Resolution Mugshot (Ref. NIST-2011, Table 10.)  - A value of '40' requires that field 10.023 be present and populated. (Cross-field validation)  - A value of '40' requires that field 10.026 be present and populated. (Cross-field validation)  - A value of '40' requires that field 10.027 be present and populated. (Cross-field validation)
			- A value of '40' requires that field 10.028 be present and populated. (Cross-field validation)

Field	Facial	SMT	Requirements
10.016	Face	SMT	Required: No
Scanned Horizontal Pixel Scale			Occurrences: 1
Field Type: Simple non-repeating			Value and Format: Must comply with
Source: Generated			specifications in NIST-2011.
			- Value must be in the range 1 through 99999.
10.017	Face	SMT	Required: No
Scanned Vertical Picture Scale			Occurrences: 1
Field Type: Simple non-repeating			Value and Format: Must comply with
Source: Generated			specifications in NIST-2011.  - Value must be in the range 1 through 99999.
10.010	-		ů ů
10.018	Face		Required: No
Distortion			Occurrences: 1
Field Type: Group non-repeating Source: Generated			Value and Format: Must comply with specifications in NIST-2011.
Source. Generated			- Distortion Code, Distortion Measurement Code,
			and Distortion Severity Code must be populated.
Distortion Code			Value and Format: Must comply with
			specifications in NIST-2011.
			- Value must be 'Barrel, 'Inflated', or 'Pincushion'.
Distortion Measurement Code			Value and Format: Must comply with
			specifications in NIST-2011.
			- Value must be "E' or 'C'.
Distortion Severity Code			Value and Format: Must comply with
			specifications in NIST-2011.  - Value must be 'Mild', 'Moderate', or 'Severe'.
10.010	Essa		
10.019 Lighting Artifacts	Face		Required: No Occurrences: Maximum 3
Field Type: Simple repeating			Value and Format: Must comply with
Source: User-entered			specifications in NIST-2011.
Source. Oser efficient			- Value must be 'F', 'H', or 'R'.
10.020	Face		Required: No
Subject Pose			Occurrences: 1
Field Type: Simple non-repeating			Value and Format: Must comply with
Source: User-entered			specifications in NIST-2011, including the valid
			subject pose code values in Table 60.
			- A value of 'A' requires that field 10.021 be present and populated. (Cross-field validation)
			- A value of 'D' requires that field 10.025 be
			present and populated. (Cross-field validation)
			- There must be at least one record with a frontal
			pose in the transaction. That record must be
			either:
			- Subject Pose of 'F', or
			- Subject Pose of 'D' with Subject Pose Angles (10.025) Yaw, Pitch, and Roll of 0, 0, and 0.
			- Subject Pose of 'A' with Pose Offset Angle 0.
			Subject 1 obe of 11 what 1 obe office thingle of

Field	Facial	SMT	Requirements
10.021 Pose Offset Angle Field Type: Simple non-repeating Source: User-entered	Face		Required: Must be present if field 10.020 Subject Pose has the value 'A'.  The field should not be present if field 10.020 has a value other than 'A'.  Occurrences: 1  Value and Format: Must comply with specifications in NIST-2011.  - Value must be in the range -180 through +180.
10.023 Photo Acquisition Source Field Type: Group non-repeating Source: Hardcoded	Face		Required: Must be present if field 10.013 Subject Acquisition Profile has the value '40' or greater. Occurrences: 1 Value and Format: Must comply with specifications in NIST-2011 Photo Attribute Code must be present and populated If Photo Attribute Code is 'VENDOR', Description must be populated in each occurrence If Photo Attribute Code is any other value, Vendor-specific Description must be null.
Photo Attribute Code			Value and Format: Must comply with specifications in NIST-2011 including the valid subject acquisition source type attribute code values in Table 61.
Vendor-Specific Description			Required: Must be present if Photo Attribute Code is 'VENDOR'.  Value and Format: Must comply with specifications in NIST-2011.  - Length: Maximum 7
10.024 Subject Quality Scores Field Type: Group repeating Source: Generated	Face		Required: No Occurrences: Maximum 9 Value and Format: Must comply with specifications in NIST-2011 Quality Value, Algorithm Vendor Identification, and Algorithm Product Identification must be populated in each occurrence.
Quality Value			Value and Format: Must comply with specifications in NIST-2011 Value must be in the range 0 through 255.
Algorithm Vendor Identification			Value and Format: Must comply with specifications in NIST-2011 Value must be 4-character hexadecimal.
Algorithm Product Identification			Value and Format: Must comply with specifications in NIST-2011 Value must be in the range 1 through 65535.

Field	Facial	SMT	Requirements
10.025 Subject Pose Angles Field Type: Group non-repeating Source: User-entered	Face		Required: Must be present if field 10.020 Subject Pose has the value 'D'.  The field should not be present if field 10.020 has a value other than 'D'.  Occurrences: 1  Value and Format: Must comply with specifications in NIST-2011.  - Yaw Angle, Pitch Angle, and Roll Angle must be present and populated.  - If any of Yaw Uncertainty, Pitch Uncertainty, and Roll Uncertainty is present, then all three fields must be present and populated.
Yaw Angle			Value and Format: Must comply with specifications in NIST-2011 Value must be in the range -180 through +180.
Pitch Angle			Value and Format: Must comply with specifications in NIST-2011 Value must be in the range -180 through +180.
Roll Angle			Value and Format: Must comply with specifications in NIST-2011 Value must be in the range -90 through +90.
Uncertainty in Degrees for Ya			Value and Format: Must comply with specifications in NIST-2011 Value must be in the range 0 through 90.
Uncertainty in Degrees for Pitch			Value and Format: Must comply with specifications in NIST-2011 Value must be in the range 0 through 90.
Uncertainty in Degrees for Roll			Value and Format: Must comply with specifications in NIST-2011 Value must be in the range 0 through 90.
10.026 Subject Facial Description Field Type: Simple repeating Source: User-entered	Face		Required: Must be present if field 10.013 Subject Acquisition Profile has the value '40' or greater.  Occurrences: Maximum 50  Value and Format: Must comply with specifications in NIST-2011, including the valid subject facial description attribute code values in Table 62.  - Length: Maximum 20
10.027 Subject Eye Color Field Type: Simple non-repeating Source: User-entered	Face		Required: Must be present if field 10.013 Subject Acquisition Profile has the value '40' or greater.  Occurrences: 1  Value and Format: Must comply with specifications in NIST-2011, including the valid eye color attribute code values in Table 17.  - The value in this field must correspond to the value in the Type 2 record field 2.031.

Field	Facial	SMT	Requirements
10.028 Subject Hair Color Field Type: Simple repeating Source: User-entered	Face		Required: Must be present if field 10.013 Subject Acquisition Profile has the value '40' or greater. Occurrences: 1, except for one case - see below Value and Format: Must comply with specifications in NIST-2011, including the valid hair color attribute code values in Table 63.  - If the value of the first occurrence is 'BAL' or 'STR', a second occurrence may be included. The value of the second occurrence must be any valid attribute code except the value in the first occurrence.  - The value in this field must correspond to the value in the Type 2 record field 2.032. If field 10.028 has two occurrences, then one of the two occurrences must correspond to the value in field 2.032.
10.029 2D Facial Feature Points Field Type: Group repeating Source: User entered or Generated	Face		Required: No Occurrences: Maximum 88 Value and Format: Must comply with specifications in NIST-2011 Feature Point Type, Feature Point Code, X Coordinate, and Y Coordinate must be populated in each occurrence.
Feature Point Type			Value and Format: Must comply with specifications in NIST-2011 Value must be '1' or '2'.
Feature Point Code			Value and Format: Must comply with specifications in NIST-2011.  - If Feature Point Type is '1', value must be in the format A.B where the value of A is in the range 1 through 15 and the value of B is in the range 1 through 15.  - If Feature Point Type is '2', value must be a valid anthropometric landmark feature point id in NIST-2011 Table 65.
X Coordinate			Value and Format: Must comply with specifications in NIST-2011.  - Value must be in the range 1 through 99999.  - Value must be less than or equal to value of hll.
Y Coordinate			Value and Format: Must comply with specifications in NIST-2011.  - Value must be in the range 1 through 99999.  - Value must be less than or equal to value of vll.
10.030 Device Monitoring Mode Field Type: Simple non-repeating Source: User entered or Hardcoded	Face	SMT	Required: No Occurrences: 1 Value and Format: Must comply with specifications in NIST-2011, including the valid device monitoring mode condition values in Table 5.

Field	Facial	SMT	Requirements
10.031	Face		Required: No
Tiered Markup Collection			Occurrences: 1
Field Type: Simple non-repeating Source: Generated			Value and Format: Must comply with specifications in NIST-2011, including the valid tiered markup collection values in Table 66.  - A value of '5' requires that field 10.033 be
			present and populated. (Cross-field validation)
10.033 Feature Contours	Face		Required: Must be present if field 10.031 Tiered Markup Collection has the value '5'.
Field Type: Group non-repeating			Occurrences: 12
Source: Generated			Value and Format: Must comply with specifications in NIST-2011.
			<ul> <li>Feature Contour Code, Number of Points,</li> <li>Horizontal Point Offset, and Vertical Point Offset must be populated in each occurrence.</li> <li>Horizontal Point Offset and Vertical Point</li> </ul>
			Offset must occur a minimum of three times, in pairs, up to a maximum that is the value indicated in Number of Points.
Feature Contour Code			Value and Format: Must comply with specifications in NIST-2011, including the valid feature contour code values in Table 18.
Number of Points			Value and Format: Must comply with specifications in NIST-2011.
			- Value must be the number of occurrences of hpo-vpo pairs. Must be a minimum of three points.
Horizontal Point Offset			Occurrences: Number of hpo-vpo pairs must be the number specified in nop. See Requirements for Feature Contours.
			Value and Format: Must comply with specifications in NIST-2011.
			- Horizontal and Vertical Point Offset are provided in pairs.
			- Value must be in the range 0 through 10.006 Horizontal Line Length (hll) value.
Vertical Point Offset			Occurrences: Number of hpo-vpo pairs must be the number specified in nop. See Requirements for Feature Contours.
			Value and Format: Must comply with specifications in NIST-2011.
			- Value must be in the range 0 through 10.007 Vertical Line Length (vll) value.
10.038	Face		Required: No
Comment			Occurrences: 1
Field Type: Simple non-repeating			Value and Format: Must comply with
Source: User-entered			specifications in NIST-2011.
			- Length: Maximum 126.

Field	Facial	SMT	Requirements
10.039 Type-10 Reference Number	Face	SMT	Required: No Occurrences: 1
Field Type: Simple non-repeating Source: User-entered or Generated			Value and Format: Must comply with specifications in NIST-2011.
10.040		SMT	- Value must be in the range 0 through 255.  Required: Yes
NCIC SMT Code		JIVII	Occurrences: Maximum 3
Field Type: Simple repeating Source: User-entered			Value and Format: Must comply with specifications in NIST-2011.
			- Value must be on the Edit Table SMT. (The MCHS Edit Table is consistent with the NCIC 2000 tables but does not include conditions that are temporary (e.g., a broken bone) or cannot be
			seen (e.g., a healed bone)).
10.041		SMT	Required: No
SMT Size			Occurrences: 1
Field Type: Group repeating Source: Generated			Value and Format: Must comply with specifications in NIST-2011.
			- Height and Width must be present and populated.
Height			Value and Format: Must comply with specifications in NIST-2011.
			- Value must be in the range 1 through 999 centimeters.
Width			Value and Format: Must comply with specifications in NIST-2011.
			- Value must be in the range 1 through 999 centimeters.
10.042		SMT	Required: No
SMT Descriptors			Occurrences: Maximum 9
Field Type: Group repeating Source: User entered			Value and Format: Must comply with specifications in NIST-2011, including the tables of valid class code and subclass code values indicated below.
			- If SMT Code Indicator is 'TATTOO', 'CHEMICAL', 'BRANDED', or 'CUT', then Tattoo
			Class and Tattoo Subclass must be populated in each occurrence.
			- A value in this field requires that field 10.043 be present and populated. (Cross-field validation)
SMT Code Indicator			Value and Format: Must comply with specifications in NIST-2011.
			- Value must be one of the following: If 10.003 Image Type = 'SCAR', value must be
			'SCAR' or 'PIERCING'.
			If 10.003 Image Type = 'MARK', value must be 'MARK'.
			If 10.003 Image Type = 'TATTOO', value must be 'TATTOO', 'CHEMICAL', 'BRANDED', or 'CUT.

Field	Facial	SMT	Requirements
Tattoo Class			Required: Required if SMT Code Indicator is 'TATTOO', 'CHEMICAL', 'BRANDED', or 'CUT'. Value and Format: Must comply with specifications in NIST-2011.  - If SMT Code Indicator is 'TATTOO', 'CHEMICAL', 'BRANDED', or 'CUT', then the value must be a class code on Table 67 in NIST-2011.  - If SMT Code Indicator is 'SCAR' or 'MARK', then the value must not be present; or must be 'OTHER (for compliance with NIST-2007)'.  - If SMT Code Indicator is 'PIERCING', then the value must be null.
Tattoo Subclass			Required: Required if SMT Code Indicator is 'TATTOO', 'CHEMICAL', 'BRANDED', or 'CUT'. Value and Format: Must comply with specifications in NIST-2011.  - If SMT Code Indicator is 'TATTOO', 'CHEMICAL', 'BRANDED', or 'CUT', then the value must be a subclass code on Table 67 in NIST-2011 and must correspond to the value Tattoo Class.  - If SMT Code Indicator is 'SCAR' or 'MARK', then the value must not be present; or must be 'MISC' (for compliance with NIST-2007)'.  - If SMT Code Indicator is 'PIERCING', then the value must be null.
Tattoo Description			Required: No Value and Format: Must comply with specifications in NIST-2011 If SMT Code Indicator is 'SCAR' or 'MARK', then this field should be null but may be present (for compliance with NIST-2007). Length: Maximum 256
10.043 Tattoo Color Field Type: Group repeating Source: User entered		SMT	Required: Must be present and populated if field 10.003 Image Type is 'TATTOO' and field 10.042 SMT Description is present.  Occurrences: Must have the same number of occurrences as Field 10.042.  Value and Format: Must comply with specifications in NIST-2011.  - Predominant Color must be populated in each occurrence.  - Additional Color is optional.
Predominant Color		SMT	Value and Format: Must comply with specifications in NIST-2011, including the valid color code values in Table 68.
Additional Color		SMT	Occurrences: Maximum 5 Value and Format: Must comply with specifications in NIST-2011, including the valid color code values in Table 68.

Field	Facial	SMT	Requirements
10.044	Face	SMT	Required: No
Image Transform			Occurrences: Maximum 18
Field Type: Simple repeating			Value and Format: Must comply with
Source: User-entered			specifications in NIST-2011, including the valid
			image transform values in Table 69.
10.045	Face		Required: No
Occlusions			Occurrences: Maximum 16
Field Type: Group repeating			Value and Format: Must comply with specifications in NIST-2011.
Source: User entered			- Occlusion Opacity, Type, Number of Points,
			Horizontal Point Offset, and Vertical Point Offset
			must be present and populated.
			- Horizontal Point Offset and Vertical Point
			Offset must occur a minimum of three times, in
			pairs, up to a maximum that is the value
			indicated in Number of Points.
Occlusion Opacity			Value and Format: Must comply with
			specifications in NIST-2011, including the valid occlusion opacity code values in Table 20.
Occlusion Type	+		Value and Format: Must comply with
Occlusion Type			specifications in NIST-2011, including the valid
			occlusion type code values in Table 21.
Number of Points	†		Value and Format: Must comply with
			specifications in NIST-2011.
			- Value must be the number of occurrences of
			hpo-vpo pairs. Must be a minimum of three
	<del>                                     </del>		points.
Horizontal Point Offset			Occurrences: Number of hpo-vpo pairs must be
			the number specified in nop. See Requirements for Occlusions.
			Value and Format: Must comply with
			specifications in NIST-2011.
			- Horizontal and Vertical Point Offset are
			provided in pairs.
			- Value must be in the range 0 through the 10.006
			Horizontal Line Length (hll) value.
Vertical Point Offset			Occurrences: Number of hpo-vpo pairs must be
			the number specified in nop. See Requirements
			for Occlusions.
			Value and Format: Must comply with specifications in NIST-2011.
			- Value must be in the range 0 through the 10.007
			Vertical Line Length (vll) value.
10.902	Face	SMT	Required: No
Annotation Information			Occurrences: Maximum 100
Field Type: Group repeating			Value and Format: Must comply with
Source: Generated/Hardcoded/User entered			specifications in NIST-2011.
			- Annotation GMT, Processing Algorithm Name
			Version, Algorithm Owner, and Process
			Description must be populated in each
			occurrence.

Field	Facial	SMT	Requirements
Greenwich Mean Time			Value and Format: Must comply with specifications in NIST-2011 Must be in the format YYYYMMDDhhmmssZ.
Processing Algorithm Name Version			Value and Format: Must comply with specifications in NIST-2011 Length: Maximum 64
Algorithm Owner			Value and Format: Must comply with specifications in NIST-2011.  - Length: Maximum 64
Process Description			Value and Format: Must comply with specifications in NIST-2011 Length: Maximum 255
10.903 Device Unique Identifier Field Type: Simple non-repeating Source: Hardcoded	Face	SMT	Required: No Occurrences: 1 Value and Format: Must comply with specifications in NIST-2011, including the valid tiered markup collections hexadecimal values in Table 93 The first character must be 'M' or 'P'.
10.904 Make Model Serial Number Make, Model, and Serial Number of device that was used to capture the facial or SMT image Field Type: Group non-repeating Source: Hardcoded	Face	SMT	Required: No Occurrences: 1 Value and Format: Must comply with specifications in NIST-2011 Make, Model, and Serial Number must be present and populated.
Make			Value and Format: Must comply with specifications in NIST-2011 Length: Maximum 50
Model			Value and Format: Must comply with specifications in NIST-2011 Length: Maximum 50
Serial Number			Value and Format: Must comply with specifications in NIST-2011 Length: Maximum 50
10.993 Source Agency Name Field Type: Simple non-repeating Source: User entered or Generated	Face	SMT	Required: No Occurrences: 1 Value and Format: - Could be obtained from description in Agency edit table using Source Agency ORI Must comply with specifications in NIST-2011 Length: Maximum 125
10.996 Hash Field Type: Simple non-repeating Source: Generated	Face	SMT	Required: No Occurrences: 1 Value and Format: Must comply with specifications in NIST-2011Must be 64-character hexadecimal.

Field	Facial	SMT	Requirements
10.998 Geographic Sample Acquisition Location Field Type: Group non-repeating	Face	SMT	Required: No Occurrences: 1 Value and Format: Must comply with
Source: User entered			specifications in NIST-2011.  - If either of Latitude Degree Value and Longitude Degree value is present, then both fields must be present and populated.  - If any of Geographic Coordinate Universal Traverse Mercator Zone, Easting, and Northing is present, then all fields must be present and populated.
Universal Time Entry			Value and Format: Must comply with specifications in NIST-2011 Must be in the format YYYYMMDDhhmmssZ.
Latitude Degree Value			Value and Format: Must comply with specifications in NIST-2011.  - Value must be in the range -90 through 90.  - May be integer or decimal.  - If this field contains a decimal value, then Latitude Minute Value and Latitude Second Value must not be populated.
Latitude Minute Value			Value and Format: Must comply with specifications in NIST-2011.  - Can only be present if Latitude Degree Value is present.  - Value must be in the range 0 through < 60.  - May be integer or decimal.  - If this field contains a decimal value, then Latitude Second Value must not be populated.
Latitude Second Value			Value and Format: Must comply with specifications in NIST-2011.  - Can only be present if Latitude Minute Value is present.  - Value must be in the range 0 through < 60.  - May be integer or decimal.
Longitude Degree Value			Value and Format: Must comply with specifications in NIST-2011.  - Value must be in the range -180 through 180.  - May be integer or decimal.  - If this field contains a decimal value, then Longitude Minute Value and Longitude Second Value must not be populated.
Longitude Minute Value			Value and Format: Must comply with specifications in NIST-2011.  - Can only be present if Longitude Degree Value is present.  - Value must be in the range 0 through < 60.  - May be integer or decimal.  - If this field contains a decimal value, then Longitude Second Value must not be populated.

Field	Facial	SMT	Requirements
Longitude Second Value			Value and Format: Must comply with specifications in NIST-2011.  - Can only be present if Longitude Minute Value is present.  - Value must be in the range 0 through < 60.  - May be integer or decimal.
Elevation			Value and Format: Must comply with specifications in NIST-2011.  - Value must be in the range -422.000 through 8848.000.  - May be integer or decimal.
Geodetic Datum Code			Value and Format: Must comply with specifications in NIST-2011, including the valid datum code values in Table 6.  -Value must be 3- to 6-character hexadecimal.
Geographic Coordinate Universal Traverse Mercator Zone			Value and Format: Must comply with specifications in NIST-2011.  - Must be a valid UTM Zone with one or two digits followed by a single letter.
Geographic Coordinate Universal Traverse Mercator Easting			Value and Format: Must comply with specifications in NIST-2011 Value must be one to six digits.
Geographic Coordinate Universal Traverse Mercator Northing			Value and Format: Must comply with specifications in NIST-2011 Value must be one to eight digits.
Geographic Reference Text			Value and Format: Must comply with specifications in NIST-2011 Length: Maximum 150
Geographic Coordinate Other System Identifier			Value and Format: Must comply with specifications in NIST-2011.  - If this field is present, Geographic Coordinate Other System Value must be present and populated.  - Length: Maximum 10
Geographic Coordinate Other System Value			Value and Format: Must comply with specifications in NIST-2011.  - If this field is present, Geographic Coordinate Other System Identifier must be present and populated.  - Length: Maximum 126

Field	Facial	SMT	Requirements
10.999	Face	SMT	Required: Yes
Body Part Image			Occurrences: 1
Field Type: Variable length binary image Source: Generated			Value and Format: Must comply with specifications in NIST-2011.
			- The CIC specifies a nominal compression ratio of 15:1. Therefore, the following computation should result in a value of approximately 15:  Horizontal Line Length x Vertical Line Length
			length of this image data field
			- For facial images, the minimum and maximum
			size depends on the 10.013 Subject Acquisition
			Profile SAP Level as follows:
			SAP Level Minimum Maximum
			20 20,000 120,000
			30 20,000 120,000
			40 56,000 384,000
			- For SMT images, the minimum size is 2,000
			bytes and the maximum size is 120,000 bytes.

## A.5 Type 15 Variable-resolution Palm Print Image Record

The Type 15 record is used for palm print images.

- Type 15 records are allowed and optional in ARR transactions.
- Type 15 records are allowed and optional in DOC transactions.
- Type 15 records are allowed and optional in APP for SOR transactions.
- Palm print images must be 500 ppi.
- The palm print image must be compressed using FBI-approved WSQ compression software. Also, any image manipulation (e.g., cropping) must be done before the image is compressed.
- Either full palms or upper/lower pairs are accepted from livescans. Full palms are preferred.
- Either full palms or upper/lower pairs are accepted from livescans. Support for **BOTH full** palms and upper/lower pairs are preferred.
- For each hand, either the full palm and writer's palm or an upper/lower palm pair and the writer's palm are required.
- In accordance with the FBI's "A Practical Guide for Palm Print Capture", the palm impressions must be stored in a Type 15 record in a North/South position. Therefore, if a palm position is collected sideways, the scanning station must rotate the image before including it in a Type 15 record.
- The palm prints must be captured in accordance with the FBI's "A Practical Guide for Palm Print Capture", available on fbibiospecs.org website. Note than a full palm and an upper palm must include all fingers, including the distal of each finger.
- For cardscans, only the palm impressions are used. Therefore, only the images on the front of the FBI Standard Palm Print Card FD-884 are to be scanned and included in the tenprint transaction.
- If any Type 15 records are included in the transaction, there must be a Type 15 record for each palm position. The requirements for fields 15.018 and 15.999 to specify a partial amputation, a full amputation, and an otherwise unprintable palm position are in Appendix A.6.
- The table in this appendix describes the requirements for each of the fields in the Type 15 record.

The content and format of the Type 15 must comply with the specifications in the Data Format for the Interchange of Fingerprint Information, American National Standards Institute (ANSI/NIST ITL 1-2011) (subsequently referred to by 'NIST-2011'.) The CIC may impose additional requirements and, if so, they are identified in Value and Format in the Requirements column. If there are interdependencies between fields, they are included in the Requirements column.

A field type for each field is identified in the "Field" column. Use this to refer to Appendix B.2 for an explanation of how to properly format the field in the NIST record.

The source of the data for each field is also identified in the first column. It is one of the following:

- User-entered. Value is entered by the livescan or cardscan operator.
- Generated. Value is generated by the scanning station software. It is never entered by the operator.
- Hardcoded. Value is specified by the ICD and is hardcoded by the vendor when the scanning station is installed. It is never entered by the operator.
- Hardcoded agency-specific. Value is specified by the CIC in coordination with the agency and is hardcoded by the vendor when the scanning station is installed. It is never entered by the operator.
- Pre-set default. The value will be selected by the user from predetermined list of values, but a pre-specified likely value is presented to the operator by the scanning station software. The

operator will select a different value if the pre-set default is not the correct value for the transaction. The value must be reset to the pre-set default before the next transaction is entered

Also see Section 9 for the requirements to print palm prints on the livescan printer in an FBI Palm Print Card FD-884 card format.

Field	Requirements
15.001	Required: Yes
Record Header	Occurrences: 1
Field Type: Simple non-repeating Source: Generated	Value and Format: The length specified in this field includes this field. Must comply with specifications in NIST-2011.
15.002	Required: Yes
Information Designation Character (IDC)	Occurrences: 1
Field Type: Simple non-repeating Source: Generated	Value and Format: A unique number assigned to the record. Must comply with specifications in NIST-2011.
	- See Appendix B.4 for additional requirements.
15.003	Required: Yes
Impression Type	Occurrences: 1
Field Type: Simple non-repeating Source: Generated	Value and Format: Must comply with specifications in NIST-2011, including valid palm impression type codes on Table 11.
	- The field value must be one of the following:  10 Livescan palm 11 Non-livescan palm
	- The value must be '10' for a livescan.
	- The value must be '11' for a cardscan.
	- If a concentrator supports both livescans and cardscans, the value must be consistent with the type of scanning station that sent the transaction to the concentrator.
15.004	Required: Yes
Source Agency ORI	Occurrences: 1
Field Type: Simple non-repeating Source:	Value and Format: Must comply with specifications in NIST-2011.
Generated - populate with same value as 1.07 Print Agency ORI	- Value must be same as value in field 1.07 Print Agency.
15.005	Required: Yes
Palmprint Capture Date	Occurrences: 1
Field Type: Simple non-repeating Source:	Value and Format: Must comply with specifications in NIST-2011.
For livescans: Generated	- Value must be less than or equal to the current date.
For cardscans: User-entered	

Field	Requirements
15.006	Required: Required if an image (field 15.999) is
Horizontal Line Length	included in the record. Must not be present if there is
Field Type: Simple non-repeating	no image.
Source: Generated	Occurrences: 1
	Value and Format: Must comply with specifications in NIST-2011.
	- The maximum value depends on the palm position and is determined based on the Friction Ridge
	Generalized Position (palm positions) in field 15.013 and dimensions in Table 8 in NIST-2011 as follows:
	Palm Position Maximum Value
	21 2750
	22 900
	23 2750
	24 900
	25 2750
	26 2750
	27 2750
	28 2750
	- The value of this field must match the corresponding value in the image data.
15.007	
	Required: Required if an image (field 15.999) is included in the record. Must not be present if there is
Vertical Line Length	no image.
Field Type: Simple non-repeating	Occurrences: 1
Source: Generated	Value and Format: Must comply with specifications in NIST-2011.
	- The maximum value depends on the palm position and is determined based on the Friction Ridge Generalized Position (palm positions) in field 15.013 and dimensions in Table 8 in NIST-2011 as follows:
	Palm Position Maximum Value
	21 4250
	22 2500
	23 4250
	24 2500
	25 2750
	26 2750
	27 2750
	28 2750  - The value of this field must match the
	corresponding value in the image data.
15.008	Required: Required if an image (field 15.999) is
Scale Units	included in the record. Must not be present if there is
Field Type: Simple non-repeating	no image.
Source: Generated	Occurrences: 1
Source. Generated	Value and Format: Must comply with specifications in NIST-2011.
	- Value must be '1' or '2'.
1	- value must be 1 of 2.

Field	Requirements
15.009 Transmitted Horizontal Pixel Scale Field Type: Simple non-repeating Source: Generated	Required: Required if an image (field 15.999) is included in the record. Must not be present if there is no image.
	Occurrences: 1 Value and Format: Must comply with specifications in NIST-2011 Value must be in the range 1 through 99999.
15.010 Transmitted Vertical Pixel Scale Field Type: Simple non-repeating Source: Generated	Required: Required if an image (field 15.999) is included in the record. Must not be present if there is no image.  Occurrences: 1  Value and Format: Must comply with specifications in NIST-2011.  - Value must be in the range 1 through 99999.
15.011 Compression Algorithm Field Type: Simple non-repeating Source: Generated	Required: Required if an image (field 15.999) is included in the record. Must not be present if there is no image.  Occurrences: 1  Value and Format: Must be 'WSQ20'. (Ref.NIST-2011, Table 15.)
15.012 Bits per Pixel Field Type: Simple non-repeating Source: Generated	Required: Required if an image (field 15.999) is included in the record. Must not be present if there is no image.  Occurrences: 1  Value and Format: Must comply with specifications in NIST-2011.  - Value must be in the range 8 through 99.
15.013 Friction Ridge Generalized Position Field Type: Simple non-repeating Source: User-entered	Required: Yes Occurrences: 1 Value and Format: Must comply with specifications in NIST-2011, including the valid palm code values in Table 8.  - Value must be one of the following palm positions:  21 Right Full Palm  22 Right Writer's Palm  23 Left Full Palm  24 Left Writer's Palm  25 Right Lower Palm  26 Right Upper Palm  27 Left Lower Palm  28 Left Upper Palm  - See first page of this appendix for requirements with regard to required palm image sets.  - Can include either a full palm or an upper/lower pair but not both.  - If one of a pair is included, then both upper and lower palm prints must be included in the transaction.  - Cannot have more than one record for the same palm code.

Field	Requirements
15.016	Required: No
Scanned Horizontal Pixel Scale	Occurrences: 1
Field Type: Simple non-repeating Source: Generated	Value and Format: Must comply with specifications in NIST-2011.
	- Value must be in the range 1 through 99999.
15.017	Required: No
Scanned Vertical Pixel Scale	Occurrences: 1
Field Type: Simple non-repeating Source: Generated	Value and Format: Must comply with specifications in NIST-2011.
	- Value must be in the range 1 through 99999.
15.018 Amputated or Bandaged Field Type: Group non-repeating Source: User-entered	Required: In accordance with the following:  MCHS follows the FBI EBTS specification for using field 15.018 to specify partial amputation vs full amputation vs unprintable for any reason other than full amputation. Refer to Appendix A.6 for detailed explanation.  Occurrences: 1  Value and Format:  - Both Palm Position Number and Amputated or Bandaged Code must be populated in an occurrence.  - Must comply with Appendix A.6.
Friction Ridge Amputated or Bandaged Position	Value and Format: Must comply with specifications in
Friction Ridge Amputated of Bandaged Fosition	NIST-2011 Value must be the same as the value specified in
	15.013 Friction Ridge Generalized Position.
Amputated or Bandaged Code	Value and Format: Must comply with specifications in NIST-2011.  - Value must be one of the following  UP Fully amputated or otherwise unprintable  XX Partially amputated
15.020	Required: No
Comment	Occurrences: 1
Field Type: Simple non-repeating Source: User-entered or Generated	Value and Format: Must comply with specifications in NIST-2011.
	- Length: Maximum 126
15.024	Required: No
Palmprint Quality Metric	Occurrences: Maximum 9
Field Type: Group repeating Source: Generated	Value and Format: Must comply with specifications in NIST-2011.
	- Friction Ridge Metric Position, Quality Value, Algorithm Vendor Identification and Algorithm Product Identification must be populated in each occurrence.
Friction Ridge Metric Position	Value and Format: Must comply with specifications in NIST-2011, including the valid palm code values in Table 8.  - Value must be the same as the value specified in 15.013 Friction Ridge Generalized Position.

Field	Requirements
Quality Value	Value and Format: Must comply with specifications in NIST-2011 Value must be in the range 0 through 255.
Algorithm Vendor Identification	Value and Format: Must comply with specifications in NIST-2011.
	- Value must be 4-character hexadecimal.
Algorithm Product Identification	Value and Format: Must comply with specifications in NIST-2011.
45.000	- Value must be in the range 1 through 65535.
15.030	Required: No
Device Monitoring Mode	Occurrences: 1
Field Type: Simple non-repeating Source: User-entered or Hardcoded	Value and Format: Must comply with specifications in NIST-2011, including the valid device monitoring mode condition values in Table 5.
15.902	Required: No
Annotation Information	Occurrences: Maximum 100
Field Type: Group repeating Source: Generated/Hardcoded/User-entered	Value and Format: Must comply with specifications in NIST-2011.
	- Annotation GMT, Processing Algorithm Name Version, Algorithm Owner, and Process Description must be populated in each occurrence.
Greenwich Mean Time	Value and Format: Must comply with specifications in NIST-2011.
	- Must be in the format YYYYMMDDhhmmssZ.
Processing Algorithm Name Version	Value and Format: Must comply with specifications in NIST-2011.
	- Length: Maximum 64
Algorithm Owner	Value and Format: Must comply with specifications in NIST-2011 Length: Maximum 64
Process Description	Value and Format: Must comply with specifications in NIST-2011.
	- Length: Maximum 255
15.903	Required: No
Device Unique Identifier	Occurrences: 1
Field Type: Simple non-repeating	Value and Format: Must comply with specifications in
Source: Hardcoded	NIST-2011.
	- The first character must be 'M' or 'P'.
15.904	Required: No
Make Model Serial Number	Occurrences: 1
Make, Model, and Serial Number of device that	Value and Format: Must comply with specifications in
was used to capture the palm print image Field Type: Group non-repeating	NIST-2011 Make, Model, and Serial Number must be present
Source: Hardcoded	and populated.
Make	Value and Format: Must comply with specifications in NIST-2011.
	- Length: Maximum 50

Field	Requirements
Model	Value and Format: Must comply with specifications in NIST-2011.
	- Length: Maximum 50
Serial Number	Value and Format: Must comply with specifications in NIST-2011.
	- Length: Maximum 50
15.993	Required: No
Source Agency Name	Occurrences: 1
Field Type: Simple non-repeating	Value and Format:
Source: User-entered	- Could be obtained from description in Agency edit
	table using Source Agency ORI.
	- Must comply with specifications in NIST-2011.
	- Length: Maximum 125
15.996	Required: No
Hash	Occurrences: 1
Field Type: Simple non-repeating Source: Generated	Value and Format: Must comply with specifications in NIST-2011.
	- Must be 64-character hexadecimal.
15.998	Required: No
Geographic Sample Acquisition Location	Occurrences: 1
Field Type: Group non-repeating Source: User-entered	Value and Format: Must comply with specifications in NIST-2011.
	- If either of Latitude Degree Value and Longitude Degree value is present, then both fields must be present and populated.
	- If any of Geographic Coordinate Universal Traverse Mercator Zone, Easting, and Northing is present, then all fields must be present and populated.
Universal Time Entry	Value and Format: Must comply with specifications in NIST-2011.
	- Must be in the format YYYYMMDDhhmmssZ.
Latitude Degree Value	Value and Format: Must comply with specifications in NIST-2011.
	- Value must be in the range -90 through 90.
	- May be integer or decimal.
	- If this field contains a decimal value, then Latitude Minute Value and Latitude Second Value must not be populated.
Latitude Minute Value	Value and Format: Must comply with specifications in NIST-2011.
	- Can only be present if Latitude Degree Value is
	present.
	- Value must be in the range 0 through < 60.
	- May be integer or decimal.
	- If this field contains a decimal value, then Latitude Second Value must not be populated.

Field	Requirements
Latitude Second Value	Value and Format: Must comply with specifications in NIST-2011.
	- Can only be present if Latitude Minute Value is present.
	- Value must be in the range 0 through < 60.
	- May be integer or decimal.
Longitude Degree Value	Value and Format: Must comply with specifications in NIST-2011.
	- Value must be in the range -180 through 180.
	- May be integer or decimal.
	- If this field contains a decimal value, then Longitude Minute Value and Longitude Second Value must not be populated.
Longitude Minute Value	Value and Format: Must comply with specifications in NIST-2011.
	- Can only be present if Longitude Degree Value is present.
	- Value must be in the range 0 through < 60.
	- May be integer or decimal.
	- If this field contains a decimal value, then Longitude Second Value must not be populated.
Longitude Second Value	Value and Format: Must comply with specifications in NIST-2011.
	- Can only be present if Longitude Minute Value is present.
	- Value must be in the range 0 through < 60.
	- May be integer or decimal.
Elevation	Value and Format: Must comply with specifications in NIST-2011.
	- Value must be in the range -422.000 through 8848.000.
	- May be integer or decimal.
Geodetic Datum Code	Value and Format: Must comply with specifications in NIST-2011, including the valid datum code values in Table 6.
	- Value must be 3- to 6-character hexadecimal.
Geographic Coordinate Universal Traverse Mercator Zone	Value and Format: Must comply with specifications in NIST-2011.
	- Must be a valid UTM Zone with one or two digits followed by a single letter.
Geographic Coordinate Universal Traverse Mercator Easting	Value and Format: Must comply with specifications in NIST-2011.
- -	- Value must be one to six digits.
Geographic Coordinate Universal Traverse Mercator Northing	Value and Format: Must comply with specifications in NIST-2011.
	- Value must be one to eight digits.
Geographic Reference Text	Value and Format: Must comply with specifications in NIST-2011.
	- Length: Maximum 150

Field	Requirements
Geographic Coordinate Other System Identifier	Value and Format: Must comply with specifications in NIST-2011.  - If this field is present, Geographic Coordinate Other System Value must be present and populated.  - Length: Maximum 10
Geographic Coordinate Other System Value	Value and Format: Must comply with specifications in NIST-2011.  - If this field is present, Geographic Coordinate Other System Identifier must be present and populated.  - Length: Maximum 126
15.999 Palmprint Image Field Type: Variable length binary image Source: Generated	Required: In accordance with the following: All palm positions must be accounted for (two positions for full palms or four positions for upper/lower palm pairs) so there must be a record for each position. MCHS follows the FBI EBTS specification for using field 15.018 to specify partial amputation vs full amputation vs unprintable for any reason other than full amputation. Refer to Appendix A.6 for detailed explanation. Occurrences: 1 Value and Format: Must comply with specifications in NIST-2011 The FBI EBTS specifies a nominal compression ratio of 15:1. Therefore, the following computation should result in a value of approximately 15:  Horizontal Line Length x Vertical Line Length  length of this image data field - The minimum size is 5,000 bytes and the maximum size is 2,000,000 bytes.

## A.6 Annotations for Fingerprints in Field 2.084 and for Palm Prints in Field 15.018

For fingers, according to the **FBI EBTS Spec (pg C-3)**:

"A partially amputated finger should be printed and be marked amputated, XX. If the finger's image is missing for any reason, (for example, when the arresting agency did not specify a reason in its submission to the State Identification Bureau) the UP code should be used. This field is used to tell the AFIS which finger positions need to characterized. The UP code should only be used when the entire image is not provided for fingerprints in the submission. This code will indicate that the AFIS matcher should ignore this image and not include the image in the matching process."

#### Therefore:

- If a finger is partially amputated and a partial fingerprint (distal) impression can be captured: Capture the impression and also set the annotation 2.084 Amputated or Bandaged Code to 'XX' to indicate a partial amputation.
- If a finger (distal) cannot be captured: Supply only the annotation by setting 2.084 Amputated and Bandaged to 'UP' to indicate that a fingerprint impression cannot be captured (is unprintable).

For palm prints, according to ANSI/NIST standard (pg 385) as referenced by FBI EBTS Spec (Appx Q):

"XX shall be used only when a partial print exists due to amputation; therefore it contains some friction ridge detail. UP shall be used with the complete block where an image was to be transmitted, but there is no image due to amputation or total lack of friction ridge detail (such as with a bandage). An image with a scar should not be marked XX or UP."

#### Therefore:

- If the palm position is partially amputated and a partial impression can be captured: Capture the impression and also set the annotation 15.018 Amputated or Bandaged Code to 'XX' to indicate a partial amputation.
- If the entire palm position cannot be captured: Supply only the annotation by setting the 15.018 Amputated or Bandaged to 'UP' to indicate that the palm impression cannot be captured (is unprintable).

FINGERS	FINGERS	FINGERS	PALMS	PALMS	PALMS
	Amp/Band Code 2.084 in Type 2 record	Type 4 record with finger image	**	Amp/Band Code 15.018 in Type 15 record	Palm image in Type 15 record
Fingertip is amputated (part of distal above 1st joint is present)	XX	image	Part of upper palm is amputated	XX	image
Entire distal above 1st joint is amputated	UP	no record	Entire upper palm amputated	UP	no image
Distal is unprintable for any other reason (e.g., bandaged)	UP	no record	Entire upper palm is unprintable (e.g., bandaged)	UP	no image

<sup>\*\*</sup> Same rules apply to lower palm.

## APPENDIX B ANSI/NIST TRANSACTION FORMAT

This appendix describes some key elements of the transaction record format as implemented in MCHS.

To correctly format an MCHS tenprint transaction, both the requirements of this ICD and the ANSI/NIST-ITL 1-2011 transmission format standard must be followed. If there is a conflict between the ANSI/NIST standard and this ICD, this ICD takes precedence.

MCHS uses five of the record types that are documented in the ANSI/NIST transmission format standard:

Record Type	Record Name	Record Format	Contents
1	Transaction Information	Tagged text	Required. Information about the overall transaction file including an index to the other records in the file
2	Tenprint Data	Tagged text	Required.  MCHS-defined text record; used in MCHS for demographic and other textual data associated with the fingerprint data; the contents of this record depend of the type of transaction
4	High-resolution Grayscale Fingerprint Image	Binary	Required. High-resolution grayscale image of fingerprint(s)
10	Facial and SMT Image (future)	Tagged text with binary	Optional in ARRs and DOCs. Image of face and related textual information - or - Image of scar, mark, or tattoo and related textual information
15	Variable-resolution Palm Print Image	Tagged text with binary	Optional in ARRs and DOCs. Image of palm print and related textual information

Three different record formats are used.

- Tagged text records use a tagged structure of fields, subfields, and information items containing text values. Tags are present only if there is data for the field.
- Tagged text with binary records use a tagged structure like the tagged text records and the last field in the record contains binary image data.
- Binary records use a fixed position field structure and include binary image data.

Structure requirements for the tagged text record format are described in Appendix B.1; requirements for the tagged text with binary record format are described in Section B.2; requirements for the binary record format are described in Section B.3; and requirements for setting the IDC values in the Type 1 record.

All records begin with a length field that gives the length of the record including the length field itself and all separators. The format of the length field varies depending on whether the record is a tagged text or binary format. For tagged text record format (Types 1 and 2) and tagged text with binary record format (Types 10 and 15) the length is included in a tagged field as described in Appendix B.1. For binary record format (Type 4), the length is a 4-byte binary value in network byte order (i.e., most significant byte first).

Samples of each record type are found in Appendices G and H.

## **B.1** Tagged Text Record Format

Data fields in tagged text record format have the following format

where <sup>G</sup><sub>S</sub> is a group separator character, ASCII value hexadecimal '1d'. The tag is the leading part through the colon character. The *record type* is record type number and the *field number* is a two or three digit field number. For record type 1, the *field number* must be a two-digit number and for record type 2, *field number* must be a three-digit number with leading zeroes. The tag is followed by the field data and concludes with the <sup>G</sup><sub>S</sub> separator character. An example, using field 1.04 type of transaction in the Type 1, is

The last field of the record is terminated by an  $^{\mathsf{F}}_{\mathsf{S}}$  character, ASCII value hexadecimal '1c' instead of a  $^{\mathsf{G}}_{\mathsf{S}}$ . There are four different structures that can make up the <*field value*>, depending on the field type. The field types and required formats are documented in the table below. The term "element" is used when each position represents a different type of information - e.g., 2.067 Image Capture Equipment is a group non-repeating field with three elements - make, model, and serial number - versus multiple values for the same type of information.

Field Type	Format and Example	Comments
Simple non- repeating	<value> <sup>G</sup>s</value>	No internal separators.
	2.020:ME <sup>G</sup> <sub>S</sub>	Example: 2.020, Place of Birth
Simple repeating	$<$ $value_1$ $>$ $_S^R < value_2$ $>$ $_S^R < value_n$ $>$ $_S^G $ or $<$ $value_1$ $>$ $_S^G < value_2$ $>$ $_S^G < value_n$ $>$ $_S^G $	Internal separators may be either $_{S}^{R}$ or $_{S}^{U}$ but within a field, all must be the same. There are a variable number of < <i>values</i> >.
	2.016:555555555 <sup>R</sup> <sub>S</sub> 585001234 <sup>R</sup> <sub>S</sub> 477001234 <sup>G</sup> <sub>S</sub>	Example: 2.016, Social Security #
Group non- repeating	$<$ elemen $t_1>^R_S<$ elemen $t_2>^R_S<$ elemen $t_n>^G_S$ or $<$ elemen $t_1>^U_S<$ elemen $t_2>^U_S<$ elemen $t_n>^G_S$	Separators between elements in the group may be either Rs or S - however, within a field, all separators must be the same. There are a fixed number of <elements> and all separators must appear, even if the element values are null.</elements>
	2.039:Construction <sup>R</sup> <sub>S</sub> Reynolds Corp <sup>R</sup> <sub>S</sub> <sup>R</sup> <sub>S</sub> Rockland, MS <sup>G</sup> <sub>S</sub>	Example: 2.039, Employment
Group repeating	$ \begin{array}{l} <\!$	U <sub>S</sub> separators occur between elements in an occurrence of the group and R <sub>S</sub> characters separate group occurrences There are a fixed number of <elements> and all separators must appear, even if the element values are null.</elements>
	2.017:Natl Agency Nr <sup>U</sup> <sub>S</sub> 12-X45 <sup>R</sup> <sub>S</sub> USAF Serial Nr <sup>U</sup> <sub>S</sub> 34567 <sup>G</sup> <sub>S</sub>	Example: 2.017, Misc Id #

Additional rules that must be followed when creating a tagged text record format include:

- 1. Fields must appear in ascending order by field number.
- 2. If a field contains no data, the tag and separator characters for the field must <u>not</u> be included in the record.

## **B.2** Tagged Text with Binary Record Format

Tagged text with binary records contain all of the field types and must conform to all of the rules described in Section B.1. For record types 10 and 15, <field number> must be a three-digit number with leading zeroes.

This record format contains one additional field type, as described below:

Field Type	Format and Example	Comments
Image	<field data=""><sup>F</sup><sub>S</sub></field>	Must conform to NIST-2011 image specifications.
	10.999: <binary data="" image=""> s</binary>	Example: 10.999, Facial or SMT Image

That binary image data does not require any special handling. It may contain values equivalent to the record separators described in Section B.1 but since this is the last field in the record, it is not necessary to give them any special treatment such as escaping them. The field must, however, must conclude with the record terminator  $^{\mathsf{F}}_{\mathsf{S}}$ .

## **B.3** Binary Record Format

Rules that must be followed when creating a binary record format include:

- 1. Records with a binary layout have a fixed layout of data without any separators or tags.
- 2. Data that represents a numeric quantity of greater than one byte in length (e.g. the length field) is stored in network byte order.
- 3. Fields must appear in the order specified.
- 4. Fields must be the length specified.

#### **B.4** IDC Field Values

Each record other than the Type 1 must have a unique id number called an Information Designation Character (IDC) assigned to it. It uniquely identifies each record within the transaction. The IDC numbers must be sequential, beginning with 0, with no gaps. In Types 2, 10, and 15 the ICD is recorded in field <record type>.002. In Type 4, the ICD is recorded in byte 5.

The records, identified by their IDC, are indexed in the Type 1 in field 1.03 File Content.

The records must appear in the transaction in ascending IDC sequence.

#### APPENDIX C TRANSACTIONS SENT BY A SCANNING STATION TO MCHS

Appendix C.1 describes the requirements for a scanning station to send tenprint transactions to MCHS via SMTPS email. Appendix C.2 describes the requirements for some existing scanning stations that use SMTP.

## C.1 SMTPS Mail Processing Requirements

A scanning station must use Simple Mail Transfer Protocol Secure (SMTPS) to send tenprint transactions to MCHS. See the reference documents for more details regarding the SMTPS protocol and the format of messages. If there are conflicts between the requirements in this appendix and the referenced RFCs, the information in this appendix takes precedence over information in the referenced documents.

The SMTPS protocol is based on the SMTP protocol but is carried over an SSL/TLS secure connection. Scanning stations using SMTPS protocol connect to host mscjis.dps.ms.gov over port 465. Once the SSL/TLS connection is established, normal SMTP exchanges are used.

A scanning station's email address is from\_station/operator\_id@mscjis.dps.ms.gov where from\_station/operator\_id is the station id assigned by the CIC. This is the same scanning station id that is in the TCN field.

Email messages consist of two parts: a header and a body. The two parts are separated by a null line indicated by the four ASCII control characters for the sequence 'CR, LF, CR, LF'. The header contains routing and control information about the message and the body contains the message itself. The character case of the initial keyword in each line of the message header is allowed by the standards to be case insensitive. Thus, "FROM:", "from:", "From:", and "FrOm:" are all allowable.

A scanning station may send other header lines than those listed in the remainder of this appendix such as Date:, CC:, or BCC:. MCHS ignores these additional header lines. Furthermore, MCHS does not depend on the order of lines in the message header as long as the required lines are present.

The approach used by MCHS is very similar to that used to send transactions to the FBI/NGI system. One area of difference is in the content of the subject line of the email - MCHS has specific requirements as described below.

### Message Header

The email message header must contain the following header lines.

Header Line	Notes
To: <controller@mscjis.dps.ms.gov> or To: name <controller@mscjis.dps.ms.gov></controller@mscjis.dps.ms.gov></controller@mscjis.dps.ms.gov>	Note the angle brackets are part of the syntax around the email address.  A descriptive name may be included as in  To: MCHS Controller <controller@mscjis.dps.ms.gov></controller@mscjis.dps.ms.gov>
From: from_station/operator_id or From: from_station/operator_id @mscjis.dps.ms.gov or From: station-name < from_station/operator_id @mscjis.dps.ms.gov>	This contains the scanning station id (station_id) as assigned by the CIC. The email address may or may not contain an @ sign followed by a host name.  Note the angle brackets are part of the syntax around the email address.  May also include a descriptive name as in  From: River County SO <1s000000@mscjis.dps.ms.gov>
Subject: subject_line	As described below
Content-type: application/octet-stream	Must be present. See discussion below under "Message Body".
Content-transfer-encoding: Base64	Must be present. See discussion below under "Message Body".

Other leader lines may be included but will be ignored by MCHS.

Each email message must have a subject line in this format:

<TOT>; <Unique ID#>; <Last Name>, <First Name>; <DOB>; <C/L>

The fields in the subject line are separated by semi-colons ";" except for the Last Name, which is followed by a comma. The semi-colons and comma may be followed by a space character.

The fields in the subject line are defined in the table below.

Field	Length	Value	Notes
ТОТ	3	Type of transaction: ARR, APP, or DOC (the same value as in field 1.04 Type of Transaction)	Must be upper case; followed by a semi- colon
Unique ID Number	up to 12	For APP transactions, Applicant Agency ORI (the same value as in field 1.08 Arrest/Applicant/DOC Agency ORI)	Followed by a semi-colon
		For ARR transactions, the Arrest Tracking Number (the same as field 2.701 Arrest Tracking Number)	
		For DOC transactions, the Department of Corrections Number (this is the same as field 2.709 DOC Number)	
Last Name	up to 35	Subject's last name (the same value as in the Last Name of the first occurrence of field 2.018 Name)	Followed by a comma and a space
First Name	up to 20	Subject's first name (the same value as in the First Name of the first occurrence of field 2.018 Name)	Followed by a semi-colon
DOB	8	Subject's date of birth (the same value as in the first occurrence of field 2.022 Date of Birth)	Must be in format CCYYMMDD; followed by a semi-colon
C/L	1	C or L	"C" = not used "L" = always specify "L"

An example of the subject line of an ARR arrest fingerprint transaction is shown below:

ARR; 8897000000; BOND, JAMES; 19470805; L

where 8897000000 is the arrest tracking number.

### Message Body

The Message Body contains the NIST transaction in the body itself. The transaction must be in the body of the email itself. It cannot be an attachment. MCHS will not accept transactions sent as attachments.

The content type of the body must be binary data type of 'application/octet-stream' and it must be encoded as 'Base64'.

Base 64 is used for sending binary data in an email message body because some email exchangers transform message bodies by altering line terminations¹ or break long lines into short ones. To protect the NIST fingerprint transaction, binary data is encoded as a series of short lines consisting of only printable ASCII characters. The scheme adopted by MIME RFCs 2045-2047, known as base 64 encoding, transforms 3 binary bytes (24 bits) into four printable ASCII characters from a set of 64². The base 64 characters are placed in lines of approximately 64 characters. Line terminations are ignored by software when the base 64 encoded transaction is converted back into its binary form. If the NIST transaction is not a multiple of three bytes, there is a special method to encode the fact. (See footnotes at the bottom of this page.)

#### Example

Samples of transactions are shown in Appendix G.

December 31, 2019

<sup>&</sup>lt;sup>1</sup> Mail exchangers typically convert line terminations to match the conventions of the system on which the email exchanger is running. Lines are terminated in Linux with a newline (NL) control character. They are terminated with a carriage return (CR) control character under MacOS. The various Windows operating systems terminate lines with a CR followed by a NL.

 $<sup>^2</sup>$  The 64 characters are A through Z, a through z, 0 through 9, + and /. These characters can be thought of as "digits" in base 64, hence the name. The equals sign is used to indicate a file that is not a multiple of three bytes in length. See RFC 2045.

# C.2 Legacy SMTP Mail Processing

Some existing stations use Simple Mail Transfer Protocol Secure (SMTP) to send tenprint transactions to MCHS.

For these existing stations, requirements are the same as described in C.1 with the following differences: (1) substitute all occurrences of SMTPS with SMTP, (2) scanning stations using SMTP protocol connect to host mscjis.mchs.state.ms.us over port 25, and (3) in the message header To line, replace <controller@mscjis.dps.ms.gov> with <controller@mscjis.mchs.state.ms.us>.

## APPENDIX D RESPONSES FROM MCHS TO A SCANNING STATION

MCHS sends a variety of transaction response messages to the scanning stations. These are described in Section 4.2.

Appendix D.1 describes the requirements for a scanning station to retrieve and process all messages sent to a scanning stations POP3 mail. Appendix D.2 describes the requirements for some existing scanning stations that use POP3.

Appendix D.3 describes the MS Search Response, Prosecutor and Court Disposition Forms, and DNA Database Collection Form, and Record Under Review Notice; Appendix D.4 describes MCHS Reject Notices; Appendix D.5 describes the MCHS Warning Notice; and Appendix D.6 describes the FBI Search Response and FBI Error Response.

## D.1 POP3S Mail Processing Requirements

A scanning station must use Post Office Protocol Version 3 Secure (POP3S) to retrieve these responses from MCHS. See the reference documents for more details regarding the POP3S protocol and the format of messages. If there are conflicts between the requirements in this appendix and the referenced RFCs, the information in this appendix takes precedence over information in the referenced documents.

The POP3S protocol is based on the POP3 protocol but is carried over an SSL/TLS secure connection. Scanning stations using POP3S protocol connect to host mscjis.dps.ms.gov over port 995. Once the SSL/TLS connection is established, normal POP3 exchanges are used.

A scanning station's email address is station\_id@mscjis.dps.ms.gov where station id is the scanning station id assigned by the CIC. This is the same scanning station id that is used in the TCN field.

The POP3S protocol requires a login as part of the session. The login id is the station\_id.

Email messages consist of two parts: a header and a body. The two parts are separated by a null line indicated by the four ASCII control characters for the sequence 'CR, LF, CR, LF'. The header contains routing and control information about the message and the body contains the message itself. The character case of the initial keyword in each line of the message header is allowed by the standards to be case insensitive. Thus, "FROM:", "from:", "From:", and "FrOm:" are all allowable.

The subject line is always provided in messages sent to the scanning station from MCHS so that scanning station software can easily and reliably determine the proper handling of each incoming message.

MCHS may send other header lines than those listed in the remainder of this appendix such as Date:, CC:, or BCC:. These can be ignored by the scanning station.

The scanning station must <u>retrieve any and all messages</u> that are sent to its POP3 mail, even if it is a message that is not described in Appendices D and E. The station's processing of responses and unrecognized messages sent to its POP3 mail must include the following:

- The scanning station must <u>automatically</u> delete <u>all</u> types of messages from the station's POP3 mail file on the MCHS server. The CIC prefers that the scanning station retrieve all messages and delete them <u>on the same day that MCHS sends them</u>. The CIC sets a <u>maximum number of days</u> that messages can remain in the POP3 mail file. Currently, the maximum is 30 days; however, the CIC may change the maximum. Therefore, the maximum number of days must be configurable. (Deleting POP3 mail messages is generally done using the POP3 mail delete command 'DELE'.)
- The scanning station must be able to print any and all transaction response messages. The entire email message, including the email header lines, must be printed.
- If the scanning station is configured to automatically print transaction responses, it must also print any unexpected message in its entirety if it is less than 300 lines in length (including header lines) and only the first 300 lines otherwise.

# D.2 Legacy POP3 Mail Processing

Some existing stations use Post Office Protocol Version 3 (POP3) to send tenprint transactions to MCHS. For these existing stations, requirements are the same as described in D.1 with the following differences: (1) substitute all occurrences of POP3S with POP3, and (2) scanning stations using POP3 protocol connect

to host mscjis.mchs.state.ms.us over port 110.

# D.3 MS Search Response, Prosecutor and Court Disposition Forms, DNA Database Collection Form, and Record Under Review Notice

The responses to an arrest, applicant, or DOC transaction in MCHS include an MS Search Response (a rap sheet or a no record response). Arrest transactions also produce Prosecutor and Court Disposition Forms and, under certain conditions, also produce a DNA Database Collection Form and/or a Record Under Review Notice. All of these responses are sent to the scanning station that submitted the arrest or applicant transaction.

Each of these responses is sent in a separate email. See Section 7.0 for information on how to identify each type of message.

## Message Header

Some of the header lines included in the email message header are listed below.

Header Line	Notes
To: station-id	This contains the scanning station id (station_id) as assigned by the CIC.
or	The email address may or may not contain an @ sign followed by a host
To: station-id@mscjis.dps.ms.gov or To: station-name < station_id@mscjis.dps.ms.gov>	Note the angle brackets are part of the syntax around the email address.  May also include a descriptive name as in  To: River County SO <1s000000@mscjis.dps.ms.gov>
From: "MCHS" <mchs@mscjis.mchs.state.ms.us></mchs@mscjis.mchs.state.ms.us>	Note the angle brackets are part of the syntax around the email address.
Subject: original transaction subject line	This is the same subject line as in the transaction sent to MCHS by the scanning station.
Content-type: text/plain	
Content-transfer-encoding: 7bit	

The message header must be included when the transaction responses are printed.

## **Message Body**

All Mississippi transaction responses begin with a short header that indicates the response type, the subject name, and handling information for the scanning station operator. Examples of all of these responses are shown below.

## Print/Display

Each of these responses must be printed/displayed by the scanning station using a fixed-space font so that the data is properly aligned.

## Example: an MS Rap Sheet

```
From mchs@mscjis.mchs.state.ms.us Mon Sep 01 10:24:15 CDT 2014
Date: Mon, 01 Sep 2014 10:24:15 -0500 (CDT)
Message-Id: <201409011024.NAA20055@mscjis.mchs.state.ms.us>
. . . . . .
From: "MCHS" <mchs@mscjis.mchs.state.ms.us>
To: Smallville <1s990001>
Subject: ARR; 9010000009; BOND, JAMES; 19481129; L
Content-Type: text/plain
Content-Transfer-Encoding: 7bit
Mississippi Criminal History System
Mississippi Rap Sheet for arrest transaction
Subject Name: BOND, JAMES
Transaction Control Number: lstest1-20030214-0001
Handling Information (MS ARR-Oth3 OthEm/AgyNo):
This is an original copy for the arrest agency.
                  Mississippi Criminal History Record
               Information on file as of SEPTEMBER 1, 2014
1. INTRODUCTION
This record contains information contained in the criminal history file
of Mississippi Department of Public Safety on the date it was prepared;
if information is needed later, a new inquiry should be made. This
information is based on fingerprint identification.
If the request for this information did not include fingerprints, this
record may not describe the subject of the inquiry.
There may be further information concerning this subject in local files.
Use of this information is subject to state and federal law and is
limited to the purpose stated in the inquiry. Misuse is subject to
criminal and civil penalty.
Offenses are marked as felonies, misdemeanors or violations in
accordance with Mississippi law.
3. IDENTIFICATION DATA
NAME
BOND, JAMES ALBERT
BOND, JAMES
```

## **Example:** an MS Court Disposition Form

```
From mchs@mscjis.mchs.state.ms.us Mon Sep 01 10:24:15 CDT 2014
. . . . . .
Date: Mon, 01 Sep 2014 10:24:15 -0500 (CDT)
Message-Id: <201409011024.NAA20055@mscjis.mchs.state.ms.us>
From: "MCHS" <mchs@mscjis.mchs.state.ms.us>
To: Smallville <1s990001>
Subject: ARR; 9010000009; BOND, JAMES; 19481129; L
Content-Type: text/plain
Content-Transfer-Encoding: 7bit
                          Mississippi Criminal History System
                                COURT Disposition Form
Arrest Tracking Number: 88000001X
Name: BOND, JAMES, ,
Date of Birth (yyyymmdd): 19800831 Sex: Male Race: White
Arrest Agency: MS0000000 - Mainsville PD
Arrest Date (yyyymmdd): 20030111 Arrest Case Number: N/A
Arrest Charges:
               Description
Statute
                                                    Counts Severity
                                                                        Date
97-1-1
              Conspiracy
                                                        1 Felony
                                                                       20030110
. . . . . .
```

#### **Example:** an MS DNA Database Collection Form

```
From mchs@mscjis.mchs.state.ms.us Mon Sep 01 10:24:15 CDT 2014
Date: Mon, 01 Sep 2014 10:24:15 -0500 (CDT)
Message-Id: <201409011024.NAA20055@mscjis.mchs.state.ms.us>
. . . . . .
From: "MCHS" <mchs@mscjis.mchs.state.ms.us>
To: Smallville <1s990001>
Subject: ARR; 9010000009; BOND, JAMES; 19481129; L
Content-Type: text/plain
Content-Transfer-Encoding: 7bit
                       Mississippi Criminal History System
                          DNA Database Collection Form
State ID (SID): MS00000000 ATN: 880000001X
****************
                        FOR CRIME LAB USE ONLY
^{\star} Sample Received by: _
* Date:
* MCL No.
****************
Name: BOND, JAMES, , III
. . . . . .
```

#### Example: a Record Under Review Notice

```
From mchs@mscjis.mchs.state.ms.us Mon Sep 01 10:24:15 CDT 2014
Date: Mon, 01 Sep 2014 10:24:15 -0500 (CDT)
Message-Id: <201409011024.NAA20055@mscjis.mchs.state.ms.us>
From: "MCHS" <mchs@mscjis.mchs.state.ms.us>
To: Smallville <1s990001>
Subject: ARR; 8800000010; POTTER, ALBERT; 19800831; L
Content-Type: text/plain
Content-Transfer-Encoding: 7bit
                      Mississippi Criminal History System
                         === RECORD UNDER REVIEW ===
Regarding your transaction lstest1-20030214-1234
 Subject Name: BOND, JAMES
 Date of Birth: 19481129
 Arrest Tracking Number: 1111111111
Received by MCHS on 20140901 09:34:56
The criminal history for the subject individual (SID MS00000000
is under review and will be forwarded to you within 24 hours.
```

## D.4 MCHS Reject Notice

If a transaction sent to MCHS by a scanning station contains uncorrectable errors, a reject notice is generated and sent back to the scanning station. The transaction is not processed further and so it must be corrected and resubmitted by the scanning station operator.

#### Message Header

Some of the header lines included in the email message header are listed below.

Header Line	Notes
To: station-id	This contains the scanning station id (station_id) as assigned by the CIC.
To: station-id@mscjis.dps.ms.gov or To: station-name <station_id@mscjis.dps.ms.gov></station_id@mscjis.dps.ms.gov>	The email address may or may not contain an @ sign followed by a host name.  Note the angle brackets are part of the syntax around the email address.  May also include a descriptive name as in  To: River County SO  <1s000000@mscjis.dps.ms.gov>
From: MCHS Prescreening <controller@mscjis.mchs.state.ms.us> or From: MCHS Postscreening <mchs@mscjis.mchs.state.ms.us></mchs@mscjis.mchs.state.ms.us></controller@mscjis.mchs.state.ms.us>	Note the angle brackets are part of the syntax around the email address.
Subject: Reject: original transaction subject line	This contains the subject line information from the submitted transaction.
Content-type: text/plain	
Content-transfer-encoding: 7bit	

#### Message Body

The message body contains the MCHS Reject Notice. It lists general information about the transaction followed by a listing of uncorrectable errors.

The error messages that will appear in a reject notice if the transaction is not compliant with this ICD are found in the MCHS Reject Notice and Warning Notice Error Messages document.

If an uncorrectable error is in a field with multiple occurrences, the occurrence number with the uncorrectable error is listed. The first occurrence is occurrence 1.

#### Print/Display

This response must be printed/displayed by the scanning station using a fixed-space font so that the data is properly aligned.

**Example 1:** An annotated example of the Transaction Reject Notice due to errors other than problems with fingerprints is shown on the following page.

```
From mchs@mscjis.mchs.state.ms.us Mon Sep 01 10:24:15 CDT 2014
Date: Mon, 01 Sep 2002 10:24:15 -0500 (CDT)
Message-Id: <202009011024.NAA20055@mscjis.mchs.state.ms.us>
From: MCHS Prescreening <controller@mscjis.mchs.state.ms.us>
To: CLARKSDALE PD <1s140123>
Subject: ARR; 123456789X; SMITH, JOHN; 19650215; L (1st & 2nd fields vary by TOT)
. . . . . . .
Content-Type: text/plain
Content-Transfer-Encoding: 7bit
                                          MISSISSIPPI CRIMINAL HISTORY SYSTEM
                                                     TRANSACTION REJECT NOTICE
Type of Transaction:
                                                                                Applicant -or- Arrest -or- DOC
Subject Name:
                                                                               SMITH, JOHN
Subject Date of Birth:
                                                                              19650215
Transmitting Agency (from TCN): MS0140123 - CLARKSDALE PD
Station/Operator Id (Email "From"): 1s140123 - CLARKSDALE PD LS 1
Station Vendor:

Statio
Scatton vendor: Moore Biometrics
Transaction Control Number: 1s140123-20020901-0001
Arrest Agency: (ARR only)
-or-
Applicant Agency: (APP only)
-or-
DOC Agency: (DOC only)
                                                                              MS0140123 - CLARKSDALE PD
Print Agency:
Print Agency:
Date Transaction Created: 20020901
Received at MCHS Prescreening: 20020901 10:40
Version Number:
                                                                                 0502
Equipment:
                                                                                Scanners Inc JS-920 112-346
Originating Agency Case Number: 2002-16329F
(ARR and APP only) (only if populated)
Arrest Tracking Number: (ARR only) 125356789X
Highest Severity: (ARR only)
                                                                                 Felony
Reason Fingerprinted: (APP only)
                                                                               Gaming App 75-76-33
                                                                                 DOC12345
DOC Number: (DOC only)
V - Vendor software or configuration errors
                                        IDC OCC PROBLEM
FIELD/VALUE
Social Security #
                                                                    1
                                                                             V511 Invalid field value
'111111111'
Hair Color 'Blueberry'
                                                                                 V701 Value not on MCHS edit table
                                                                                 Hair Color
Further information about messages listed above is found in the MCHS
Tenprint Transaction Reject Notice and Warning Notice Error Messages
document.
```

The information at the beginning of the Reject Notice identifies the transaction. The following is additional information about some of the fields:

• "Transmitting Agency (from TCN)" and "Station Location and Type" are based on the station id in the TCN. (See TCN in Appendix A.1).

- "Station/Operator Id (Email "From")" is the station id that was in the email From line. (See Appendix C.)
- "Station/Operator Id (Email "From")" and "Station Id From TCN" must always be the same. If they are not, there will be an error message indicating this problem.
- "Arrest Agency" is from field 1.08 Arrest Agency ORI in the Type 1 record. Fields 1.08 and 2.702 Arrest Agency must always be the same. If not, an error message will indicate this problem.
- "Highest Severity" indicates the highest severity specified in the arrest charges.
- If there is a problem with the Type 1 record such that it cannot be parsed, some information that is normally in the Reject Notice cannot be included and is indicated by Unknown or Unavailable.
- If there is no value in the optional fields, the line is not included.

The errors that caused the transaction to be rejected are listed below the column headings "FIELD/VALUE IDC OCC PROBLEM".

- The error messages are described in the Reject Notice and Warning Notice Error Messages document..
- If the value in error is in a repeating field, the occurrence ("OCC") is included. The OCC field identifies the occurrence within a field that may have multiple values (e.g., more than one SMT may be entered). The OCC is specified in the "OCC" column.
- If the error is about a specific Type 4, 10 or 15 record, the IDC value is included. The IDC identifies the specific record within the transaction that has the error. The IDC value is specified in the "IDC" column. This will be useful information for a vendor.

## Example 2: an MCHS Reject Notice for an ARR due to problems with fingerprints (rejected by AFIS)

```
From mchs@mscjis.mchs.state.ms.us Mon Sep 01 10:24:15 CDT 2014
Date: Mon, 01 Sep 2014 10:24:15 -0500 (CDT)
Message-Id: <201409011024.NAA20055@mscjis.mchs.state.ms.us>
. . . . . .
From: MCHS Prescreening <controller@mscjis.mchs.state.ms.us>
To: SMALLVILLE SO <1s990001>
Subject: ARR; 9010000009; POTTER, HARRY; 19900315; L
. . . . . . .
Content-Type: text/plain
Content-Transfer-Encoding: 7bit
                     MISSISSIPPI CRIMINAL HISTORY SYSTEM
                         TRANSACTION REJECT NOTICE
Type of Transaction:
                                          Arrest
Subject Name:
                                          POTTER, HARRY
                                         19900315
Subject Date of Birth:
Transmitting Agency (from TCN): MS0000000 - SMALLVILLE SO Station/Operator Id (Email "From"): 1s990001 - SMALLVILLE SO LIVESCAN 1
Station Id From TCN:

Station Location and Type:

Station Vendor:

Station Vendor:

Station Vendor:

Station Vendor:

Station Location Agency Livescan
                                        Concord Inc
                                     ls990001-20140901-1234
MS0990000 - SMALLVILLE PD
Transaction Control Number:
Arrest Agency:
                                        MS0000000 - SMALLVILLE SO
Print Agency:
Date Transaction Created:
                                      20140901
                                         9010000009
Arrest Tracking Number:
                                         Felony
Highest Severity:
Archive ID:
                                          9999999
Transaction Entered Workflow:
                                          20140901 14:14
Transaction Completed Workflow: 20140901 14:14
Transaction Completed Workflow: 20140901 14:45
Your transaction was canceled with the message '<afis error message>'.
Please retake the fingerprints and resubmit the transaction.
```

## D.5 MCHS Warning Notice

### TYPE 10 RECORDS ARE NOT CURRENTLY ALLOWED

If a transaction sent to MCHS by a scanning station contains Type 10 or Type 15 records with uncorrectable errors, a warning notice is generated and sent back to the scanning station.

If the Type 1, Type 2, and Type 4 records did not have errors, the transaction will be processed and the Type 10 and Type 15 records cannot be resubmitted. This warning notice advises submitter of problems that need to be addressed so that future facial image records, SMT image records, and palm print image records are successfully submitted and processed.

If the Type 1, Type 2, or Type 4 records also had uncorrectable errors, MCHS will also send an MCHS Reject Notice and the transaction will not be processed. The Type 10 and Type 15 errors can be corrected and resubmitted when the Type 1, 2 and 4 errors are corrected and resubmitted.

#### Message Header

The email message header is the same as the header for the MCHS Reject Notice, as shown in D.3, except the subject line is as follows.

Header Line	Notes
Subject: Warning: original transaction subject line	This contains the subject line information from the submitted transaction.

## **Message Body**

The message body contains the MCHS Transaction Warning Notice. It is identical to the MCHS Reject Notice, as shown in Example 1 in D.4. It lists only errors in the Type 10 and Type 15 records.

The error messages that will appear in a warning notice if the transaction is not compliant with this ICD are found in the MCHS Reject Notice and Warning Notice Error Messages document.

#### Print/Display

This response must be printed/displayed by the scanning station using a fixed-space font so that the data is properly aligned.

## D.6 FBI Search Response and FBI Error Response

When transactions complete their processing at MCHS, many are reformatted and sent to the FBI/NGI system for additional processing. The results of processing at FBI/NGI are received by MCHS and then sent by MCHS to the scanning station in one of these messages.

#### Message Header

Some of the header lines included in the email message header are listed below.

Header Line	Notes
To: station-id	This contains the scanning station id (station_id) as assigned by the CIC.
To: station-id@mscjis.dps.ms.gov	The email address may or may not contain an @ sign followed by a host name.
To: <b>station-name</b> < <b>station_id</b> @mscjis.dps.ms.gov>	Note the angle brackets are part of the syntax around the email address.
	May also include a descriptive name as in To: River County SO <1s000000@mscjis.dps.ms.gov>
From: "MCHS" <mchs@mscjis.mchs.state.ms.us></mchs@mscjis.mchs.state.ms.us>	Note the angle brackets are part of the syntax around the email address.
Subject: FBI Response for last name, first name	The subject name is the same as given in the original transaction sent to MCHS.
Content-type: text/plain	
Content-transfer-encoding: 7bit	

#### The following is an example:

```
From mchs@mscjis.mchs.state.ms.us Mon Sep 01 13:12:26 CDT 2014 .....

Date: Mon, 01 Sep 2014 13:12:25 -0500 (CDT)

Message-Id: <201409011312.NAA20069@mscjis.mchs.state.ms.us>
.....

From: "MCHS" <mchs@mscjis.mchs.state.ms.us>
To: River County SO <ls000000@mscjis.mchs.state.ms.us>
Subject: FBI Response for POTTER, HAROLD
.....

Content-Type: text/plain
Content-Transfer-Encoding: 7bit
```

The message header must be included when the transaction responses are printed.

#### Message Body

All FBI transaction responses begin with a short header that indicates the response type, the subject name, and handling information for the scanning station operator. Examples of these responses are shown on the following pages.

## Print/Display

Each of these responses must be printed/displayed by the scanning station using a fixed-space font so that the data is properly aligned.

## Example: an FBI Search Response to an APP, ARR, or DOC if FBI Record is not found

Note the annotations in angle brackets.

```
Mississippi Criminal History System
FBI Rap Sheet (SRE) for applicant transaction
Subject Name: POTTER, HAROLD
Transaction Control Number: 1s000000-20140901-0002
Handling Information (FBI APP-Oth3 OthEm/AgyNo):
This is an original copy for the applicant agency.
   ** FBI Response for APP Transaction
   ***********
   * *
      Type of Submission: APP
       Type of Submission: APP
Type of Response: SRE
Archive ID: 9000000
  ** SID: MSUUUUU: ...

** Date Submitted: 20140901

** Response Received: 20140901

The Posponse TCN: E201309010000
                                               **
                                                       <if APP: only if found on MCHS>
         FBI Response TCN: E20130901000000139999 **
   ***********
   * *
               No FBI Record Found
   ***********
                                                      <APP/ARR only; only if in APP/ARR>
Originating Agency Case Number: 111-01
           State ID Number: MS000000X
                                                      <ARR only>
                     Name: POTTER, HAROLD CODSWALLOP <from APP/ARR/DOC>
      Employer and Address: ACME, 123 Main St, Rose, TX <APP/ARR only; only if in APP/ARR>
                                                    <APP/ARR only; only if in APP/ARR>
               Occupation: Driver
Residence of Person Fingerprinted: 999 Main St, Rose, TX < APP/ARR only; only if in APP/ARR>
     Controlling Agency ID: MS00000Z
    Search Results Findings: N
                                                       <ARR only; only if in ARR>
            Treat as Adult: Y
                   Message: M0111-Another message from the FBI <only if there is a value>
                            <can be up to 11 messages>
      Electronic Rap Sheet: (Identity History Summary)
                      CIVIL APPLICANT RESPONSE
                                                       <APP only>
NCN E20130901000000139999 CIDN OCA <if APP>
FBI UCN 555222WS0 SID MS0000000X OCA 1111 <if ARR>
  A SEARCH OF THE FINGERPRINTS ON THE ABOVE
INDIVIDUAL HAS REVEALED NO PRIOR ARREST
DATA. CJIS DIVISION
End of FBI Rap Sheet
```

Example: an FBI Search Response to an APP, ARR, or DOC if an FBI Record is found

The sample is shown on the next page. Note the annotations in angle brackets.

The content and format of the Electronic Rap Sheet will vary.

If the response is for an APP, the following will appear above the asterisk boxes:

```
<<< ATTENTION >>>>
<<< ATTENTION >>>>
<<< ATTENTION >>>>
```

Hit received for Applicant

```
Mississippi Criminal History System
FBI Rap Sheet (SRE) for applicant transaction
Subject Name: POTTER, HAROLD
Transaction Control Number: 1s000000-20140901-0002
Handling Information (FBI APP-Oth3 OthEm/AgyNo):
This is an original copy for the arrest agency.
   FBI Response for APP Transaction
  ***********
  **
      Type of Submission: APP
       Type of Response: SRE
Archive ID: 9000000
                                              **
  * *
                                             **
  * *
              Archive ID: 9000000
                                             * *
                     SID: MS0000017X
                                                    <if APP: only if found on MCHS>
  ** Date Submitted: 20140901

** Response Received: 20140901
                                             **
                                              **
  **
        FBI Response TCN: E20130901000000139999 **
  * *
  ***********
  ***********
              FBI Record Found
                                              **
               Rep Sheet Printed Below
  ***********
                                                    <APP/ARR only; only if in APP/ARR>
Originating Agency Case Number: 111-01
           FBI Number/UCN: 1234FFBI9
           State ID Number: MS000000X
                                                    <ARR only>
                    Name: POTTER, HAROLD CODSWALLOP
                                                    <FBI Master Name>
      Employer and Address: ACME, 123 Main St, Rose, TX <APP/ARR only; only if in APP/ARR>
              Occupation: Driver
                                                    <APP/ARR only; only if in APP/ARR>
Residence of Person Fingerprinted: 999 Main St, Rose, TX < APP/ARR only; only if in APP/ARR>
     Controlling Agency ID: MS000000Z
                                                  <only if different than FBI Master Name>
           Submitted Name: POTTER, HARRY
   Search Results Findings: N
                                                    <ARR only; only if in ARR>
           Treat as Adult: Y
                  Message: M0111-Another message from the FBI <only if there is a value>
                          <can be up to 11 messages>
      Electronic Rap Sheet: (Identity History Summary)
                      UNITED STATES DEPARTMENT OF JUSTICE
MS000000Z
                                           NCN E20130901000000139999
TCN 0009000000
End of FBI Rap Sheet
```

## Example: an FBI Error Response to and APP, ARR, or DOC

Note the annotations in angle brackets.

The most common causes of error responses are poor quality fingerprints and mislabeled fingers.

```
Mississippi Criminal History System
FBI Error Report (ERRT) for applicant transaction
Subject Name: POTTER, HAROLD
Transaction Control Number: 1s000000-20140901-0002
Handling Information (FBI APP-Oth3 OthEm/AgyNo):
This is an original copy for the applicant agency.
                                                    <<<< ATTENTION >>>>
                                                    <<< ATTENTION >>>>
                                                    <<< ATTENTION >>>>
                                                        ERR/ERRT received
   **********
   ** FBI Response for Applicant Transaction **
   ************
   * *
      Type of Submission: APP
  ** Type of Response: ERR

** Archive ID: 9000001

** SID: MS0000017X

** Date Submitted: 20140901

** Response Received: 20140901
                                                **
                    SID: MS0000017X
                                                       <if APP: only if found on MCHS>
         FBI Response TCN: E20130901000000139999 **
  **
   ************
                                                      <APP/ARR only; only if in APP/ARR>
Originating Agency Case Number: 111-01
          State ID Number: MS000000X
                                                      <ARR only>
     Controlling Agency ID: MS000000Z
MESSAGE IS:
{\tt L0008} - The quality of the characteristics is too low to be used .
End of FBI Error Report
```

## APPENDIX E ADMIN MESSAGES FROM MCHS TO A SCANNING STATION

MCHS sends the two administrative messages described in Section 4.3.

A scanning station must use the Post Office Protocol Version 3 (POP3S) to retrieve the messages from MCHS. See the reference documents for more details regarding the POP3S protocol and the format of messages. There should not be any conflict between the requirements in this appendix and the referenced RFCs but, in case of a conflict, the information in this appendix takes precedence over information in the referenced documents.

The POP3S protocol is based on the POP3 protocol but is carried over an SSL/TLS secure connection. Scanning stations using POP3S protocol must connect to host mscjis.dps.ms.gov over port 995. Once the SSL/TLS connection is established, normal POP3 exchanges are used.

A scanning station's email address is station\_id@mscjis.dps.ms.gov where station id is the scanning station id assigned by the CIC. This is the same scanning station id that is used in the TCN field.

The POP3S protocol requires a login as part of the session. The login id is the station\_id.

Email messages consist of two parts: a header and a body. The two parts are separated by a null line indicated by the four ASCII control characters for the sequence 'CR, LF, CR, LF'. The header contains routing and control information about the message and the body contains the message itself. The character case of the initial keyword in each line of the message header is allowed to vary by Internet standards. Thus "FROM:", "from:", "From:", and "FrOm:" are all allowable.

The subject line is always provided in messages sent to the scanning station from MCHS so that scanning station software can easily and reliably determine how to handle each incoming message.

MCHS may send other header lines than those listed in the remainder of this appendix such as Date:, CC:, or BCC:. These can be ignored by the scanning station.

The scanning station must <u>retrieve any and all messages</u> that are sent to its POP3 mail, even if it is a message that is not described in Appendices D and E. The station's processing of administrative messages sent to its POP3 mail must include the following:

• The scanning station must <u>automatically</u> delete <u>all</u> types of messages from the station's POP3 mail file on the MCHS server. The CIC prefers that the scanning station retrieve all messages and delete them <u>on the same day that MCHS sends them</u>. The CIC sets a <u>maximum number of days</u> that messages can remain in the POP3 mail file. Currently, the maximum is 30 days; however, the CIC may change the maximum. Therefore, the maximum number of days must be configurable. (Deleting POP3 mail messages is generally done using the POP3 mail delete command 'DELE'.)

## **E.1** Edit Table Download Messages

Edit table downloads allow the set of valid values for some fields to be updated automatically at a scanning station whenever they change on the MCHS system. This is particularly important for fields such as state statute citations as new statutes are enacted each year and existing statutes are revised.

- The edit tables must be used to populate valid value lists for use by the operator at the scanning station and to validate the transaction before it is sent to MCHS. The table below identifies the edit tables and the fields with which they are to be used. If an edit table is used in a subfield, the group field name is followed by a slash followed by the subfield name.
- A scanning station must automatically update its valid value lists, without human intervention, whenever it receives an Edit Table Download message.
- If the agency has a front-end application that interfaces to the scanning station (such as a booking system), the other application must not override the content of the downloaded edit tables.
- The scanning station operator must not be able to enter any value other than one of the values from the downloaded edit tables.

Edit Table	Must be used for the following field(s)	
Agency	1.07 Print Agency ORI (for cardscan only)	
	1.08 Applicant Agency ORI	
AMP or BAND Code	2.084 Amputated or Bandaged / Amputated or Bandaged Code	
Arrest Type	2.704 Arrest Type	
Country	2.021 Country of Citizenship	
Correct Agency	1.08 DOC Agency ORI	
Enforce Agency	2.702 Arrest Agency ORI	
Enforce Event	2.705 Arrest Charge Set / Action	
Eye Color	2.031 Eye Color	
Hair Color	2.032 Hair Color	
	This includes the entry 'ZZDoNotUse'.	
Misc Number Type	2.017 Miscellaneous Id / Miscellaneous Id Number Type	
Name Suffix	2.018 Name / Name Suffix	
Place of Birth	2.020 Place of Birth	
Race	2.025 Race	
Reason Fingerprinted	2.037 Reason Fingerprinted	
	Used only for Civil Applicant Agency APPs	
	(Not used for 'Law Enforcement', Instate Inquiry Only', 'CRIMINAL INQUIRY' or 'Sex Offender Reg')	
Severity	2.705 Arrest Charge Set / Severity	
Sex	2.024 Sex/Gender	
State	2.703 Driver's License / Driver's License State	
Statute	2.705 Arrest Charge Set / Citation	
	The description will contain a vertical bar ( ) with a severity after it. This is for informational purposes for the scanning station operator. It is independent of the severity that the operator specifies in 2.705 Arrest	
	Charge Set/Severity. There is no need for the livescan to do anything other than display this information.	
	For example:	
	Statute 49-7-31.1 Hunting - unlawful to hunt	
01-1-1- 010	deer during gun season without orange vest Misdemeanor	
Statute_CIC	2.705 Arrest Charge Set / Citation (for CIC only)	
Suffix	2.018 Name / Suffix	
Supplement	2.705 Arrest Charge Set / Supplement	
Tattoo	2.026 Scars, Marks, and Tattoos / SMT Code 10.040 NCIC Designation Code	
	For example:	
	Tattoo TAT UL ARM Tattoos, Arm, left upper	

Edit Table	Must be used for the following field(s)	
Yes/No	2.035 Palm Prints Available	
	2.036 Photo Available	

## Message Header

The email message header contains the following header lines.

Header Line	Notes		
To: station-id or To: station-id@mscjis.dps.ms.gov or To: station-name < station_id@mscjis.dps.ms.gov>	This contains the scanning station id (station_id) as assigned by the CIC.  The email address may or may not contain an @ sign followed by a host name.  Note the angle brackets are part of the syntax around the email address.  May also include a descriptive name as in  To: River County SO <1s000000@mscjis.dps.ms.gov>		
From: "MCHS" <mchs@mscjis.mchs.state.ms.us></mchs@mscjis.mchs.state.ms.us>	Note the angle brackets are part of the syntax around the email address.		
Subject: EDT	This indicates that the message is an edit table download message.		
Content-type: TEXT/PLAIN			
Content-transfer-encoding: 7bit			

## Message Body

The message body consists of a series of lines in a fixed format. The lines have a maximum of 172 characters and may be padded on the right end with spaces to this length. The format of each line is

- 1. A 20 character edit table name. This name may contain multiple words such as 'Eye Color'.
- 2. A single space.
- 3. A 30-character value. This may contain one or more words. Leading and trailing spaces must be removed from these values. Do not change the character case of the values. (The maximum length of the value will not be greater than the maximum length of the field(s) that use the table.)
- 4. A single space.
- 5. A 120-character description of the value. This may contain multiple words or may be completely

All of the values for a given edit table will appear consecutively. The overall message body is very large, approximately 1 million bytes.

## Example

The following is an extracted portion of an edit table download message. Note that the first line in the example is not the SMTPS From: line (note the lack of a colon following the word From). The true From: line is the sixth line.

```
From mchs@mscjis.mchs.state.ms.us Mon Apr 16 13:12:26 CDT 2001
 Date: Mon, 16 Apr 2001 13:12:25 -0500
 Message-Id: <200104161812.NAA20065@mscjis.mchs.state.ms.us>
 From: "MCHS" <mchs@mscjis.mchs.state.ms.us>
 To: scanning station name <1s000000@mscjis.mchs.state.ms.us>
 Subject: EDT
 . . . . . .
 Content-type: TEXT/PLAIN; charset=US-ASCII
 Content-Transfer-Encoding: 7bit
 Status: RO
 Agency
                                                             MS0010000
                                                                                                                                                       ADAMS COUNTY SO
 Agency
                                                             MS0010100
                                                                                                                                                       NATCHEZ PD
Enforce Agency
Enforce Agency
Enforce Agency
Enforce Agency
Enforce Event
Enforce Even
                                                                                                                                                       MS H.P. TROOP K - GULFPORT
                                                                                                                                                      MS H.P. TROOP M - BROOKHAVEN
                                                                                                                                                       DPS FIREARMS PERMIT
                                                                                                                                                       Black
                                                        Blue
 Eye Color
                                                                                                                                                       Blue
 Eye Color
                                                        Brown
                                                                                                                                                       Brown
 Eye Color
                                                       Gray
                                                                                                                                                       Gray
                                                      Green
Hazel
Unknov
Bald
Black
 Eye Color
Eye Color
                                                                                                                                                       Green
                                                                                                                                                       Hazel
 Eye Color
                                                            Unknown
                                                                                                                                                       Unknown
 Hair Color
                                                                                                                                                       Bald
 Hair Color
                                                                                                                                                       Black
 Hair Color
                                                        Blond
                                                                                                                                                       Blond or Strawberry
 Hair Color
                                                        Blue
                                                                                                                                                       Blue
 Hair Color
                                                        Brown
                                                                                                                                                       Brown
 Hair Color
                                                         Gray
                                                                                                                                                       Gray or Partially Gray
 Hair Color
                                                            Green
                                                                                                                                                       Green
 Hair Color
                                                         Orange
                                                                                                                                                       Orange
 Hair Color
                                                         Pink
                                                                                                                                                       Pink
 Hair Color
                                                         Purple
                                                                                                                                                       Purple
Hair Color Red
Hair Color Sandy
Hair Color Unknown
Hair Color ZZDoNotUse
Misc Number Type Alien Reg Nr
Misc Number Type Bureau Fugitive
                                                                                                                                                       Red or Auburn
                                                                                                                                                       Sandy
                                                                                                                                                       Unknown
                                                                                                                                                       <date and time of download>
                                                                                                                                                      Alien Registration Number
                                                                                                                                                  Bureau Fugitive Index Number
```

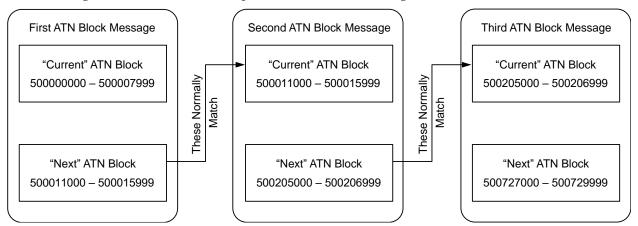
## **E.2** ATN Block Messages

Livescans that process arrest transactions must generate arrest tracking numbers (ATNs) that are unique across the MCHS system. To ensure that two different livescans do not inadvertently generate the same ATN, they are managed centrally MCHS by the CIC.

The ATN Block Message was designed so that a livescan station would never be prevented from submitting arrests because its allocated range of ATNs was used up. The concept is as follows.

One ATN Block message contains <u>two</u> blocks of ATN numbers. Each block consists of two numbers - lowest ATN and highest ATN - which identify the range of ATNs included in the block.

The following describes the ATN Block process. It refers to the diagram below.



First ATN Block Message: When a livescan is initially set up, the CIC creates and sends the <u>first</u> ATN Block message. This contains the following:

- The "current" block of ATNs which contains the first block of ATNs that the livescan will use and
- A "next" block of ATNs for the livescan to use when ATNs in the "current" block have been used.

The livescan takes an ATN from the "current" block for each ARR transaction that is created. When the last number in the "current" block is used, the livescan software:

• Makes the "next" block the livescan's "current" block.

Second ATN Block Message: The CIC receives a notification from MCHS that the livescan is using the Next ATN Block. The CIC creates and sends a <u>second</u> ATN Block message for the livescan. This contains the following:

- The "current" block of ATNs <u>normally</u> this is the same as in the "next" block of the previous ATN Block message and
- A "next" block of ATNs for the livescan to use when all ATNs in the "current" block have been used.

When the livescan receives the second ATN Block message, it will take an ATN from the "current" block for each ARR transaction that is created.

Usually the content of the "current" block of ATNs is the same as the "next" block of the previous ATN Block message. However, the CIC may issue a different ATN range in the "current" block of ATNs than what was in the "next" block of the previous ATN Block message.

The livescan must always use the "current" block as soon as it receives the new ATN Block message. If

the "current" block is the same as the "next" block of the previous ATN Block message, the livescan should continue using the block starting after the last ATN number that the livescan used. If the "current" block is different than the "next" block of the previous ATN Block message, the livescan software should start using ATN numbers at the beginning of the "current" block.

When the last number in the "current" block is used, the livescan software:

• Makes the "next" block the livescan's "current" block.

Third ATN Block Message: The CIC receives a notification from MCHS that the livescan is using the Next ATN Block. The CIC creates and sends a third ATN Block message. The message content and process are as described for the second ATN Block Message.

Subsequent ATN Block Messages: The message content and process continue as described for the third ATN Block Message.

#### Message Header

The email message header must contain the following header lines.

Header Line	Notes		
To: station-id or To: station-id@mscjis.dps.ms.gov or To: station-name < station_id@mscjis.dps.ms.gov>	This contains the scanning station id (station_id) as assigned by the CIC.  The email address may or may not contain an @ sign followed by a host name.  Note the angle brackets are part of the syntax around the email address.  May also include a descriptive name as in  To: River County SO <1s000000@mscjis.dps.ms.gov>		
From: mchs <mchs@mscjis.mchs.state.ms.us></mchs@mscjis.mchs.state.ms.us>	Note the angle brackets are part of the syntax around the email address.		
Subject: ATN	This indicates that the message is an ATN block message.		
Content-type: TEXT/PLAIN			
Content-transfer-encoding: 7bit			

### Message Body

The message body consists of four lines, each consisting of a single nine-digit number with the following meanings:

- Lowest ATN in the "current" ATN block range
- Highest ATN in the "current" ATN block range
- Lowest ATN in the "next" ATN block range
- Highest ATN in the "next" ATN block

ATNs are consecutive within a range. A range is inclusive of the lowest and highest ATNs in the range.

A check digit must be suffixed (added) to each ATN. The algorithm to determine the check digit is in Appendix F.

#### Example

The following message shows that the current range of ATNs to be used is from 500000000 through 500007999 and the next range is from 500008000 through 500015999. Note that the first line in the example is not the SMTPS From: line (note the lack of a colon following the word From). The true From: line is the sixth line.

```
From mchs@mscjis.mchs.state.ms.us Mon Apr 16 13:29:00 CDT 2001
......
Date: Mon, 16 Apr 2001 13:29:00 -0500 (CDT)
Message-Id: <200104161329.NAA20065@mscjis.mchs.state.ms.us>
......
From: "MCHS" <mchs@mscjis.mchs.state.ms.us>
To: scanning station name <1s000000>
Subject: ATN
.....
Content-type: TEXT/PLAIN; charset=US-ASCII
Content-Transfer-Encoding: 7bit
Status: RO

500000000
500007999
500008000
500015999
```

## APPENDIX F ATN CHECK DIGIT ALGORITHM

The check digit algorithm is applied to the nine digit ATN base of Field 2.701 ATN #. The full ATN is the original nine-digit number from the assigned ATN number range with the check digit appended for a total of 10 characters. The check digit may be 'X' so the resulting ATN must be treated as a character string, not a number.

- 1. Set sum to 0.
- 2. Set multiplier to 2.
- 3. For each digit in number proceeding from right to left loop
  - 4. Increase sum by the product of multiplier and the digit value.
  - 5. Increase multiplier by 1.
- 6. End loop
- 7. Set remainder to the integer remainder of sum divided by 11.
- 8. Set check to 11 minus the remainder.
- 9. If check is 11 then return 0 as the check digit..
- 10. If check is 10 then return X as the check digit.
- 11. Otherwise, return check as the check digit.

Examples of check digit calculations, using a maximum of nine digits, are shown in the table below.

Input String	Sum	Remainder	Check Digit
000000000	0	0	0
111111111	54	10	1
123456789	210	1	X
29725	101	2	9
989064850	337	7	4
889700023	285	10	1

The following listing shows the MCHS implementation of the algorithm for the ATN check digit in an Oracle PL/SQL procedure. It is provided in case it is useful to see an operational implementation. This software will validate check digits ATN fields in ARR transaction sent to MCHS.

```
/**********************
* Module:
               modulus 11
* Created:
               July 23, 1997
^{\star} Description: This function generates the mod-11 check digit from
               a numeric string. It receives a string as input and
               returns a single alpha character. An exception is raised
               if the input string is null or contains a non-numeric
               character. Check digit validation is required for the
               Arrest Tracking Number (ATN). This function
               implements the algorithm used by Moore Business Forms
               to print the MCHS Arrest Fingerprint Cards. That algorithm
               is stated to be the algorithm used by the State of Texas.
       *******************
create or replace function modulus 11 (the string in varchar2)
                            return varchar2 is
the sum number;
the_weight number;
the_length number;
the_digit number;
the mod number;
the char char(1);
os number;
null input EXCEPTION;
non numeric EXCEPTION;
BEGIN
   Obtain the length of the input string and set the position counter
   to that value. Initialize the sum to zero and the weight to 2.
the length := length(the string);
os := the_length;
the sum := 0;
the weight := 2;
   If the input string is null, raise an exception and exit.
if the string is null
   then
      raise null input;
end if;
   Now start with the rightmost character in the string and loop backwards
   through the string, incrementing the sum for each character in the
   string.
*/
loop
   Begin by converting the current digit to a number. If that conversion
   fails, raise an exception and exit.
   BEGIN
```

```
the_digit := to_number(substr(the_string,os,1),'9');
    EXCEPTION
    when others then raise non numeric;
/*
    Each digit is multiplied by the position-number, where
    the rightmost digit has position number 2. The position-number has been
    initialized to 2 and will be incremented for each iteration through the
    loop. First, increment the sum by the product of the current digit
   and the current position. Then, add 1 to the current weight in
    preparation for the next iteration. Then, decrement the position
    counter by 1. If the counter is then at zero, then the leftmost digit
   has just been processed. Exit the loop without further processing.
*/
   the sum := the sum + (the digit * the weight);
   the weight := the weight + 1;
   os := os - 1;
   if os <= 0
       then
          exit:
   end if;
end loop;
   Now, divide the sum by 11 and then subtract the remainder from 11.
the mod := 11 - mod(the sum, 11);
/*
   The result of the computation above is table-lookuped to yield the
   check character. The use of the SQL decode function requires a select
    from DUAL. The I/O involved in this select could be avoided by recoding
    this operation as an if \dots elsif \dots statement, but the overall saving in
    I/O would be trivial. Note that this table must contain 11 values
    to accommodate the case that the sum is evenly divisible by 11 and the
    remainder is thus zero.
select decode(the_mod,1,'1',
                      2, '2',
                      3, '3',
                      4,'4',
                      5, '5',
                      6,'6',
                      7, '7',
                      8, 181,
                      9, '9',
                     10,'X',
                     11,'0')
    into the char
    from dual;
   Return the result of the table lookup and exit.
return the char;
EXCEPTION
```

# APPENDIX G SAMPLE TRANSACTIONS WITH TYPE 1, 2, AND 4 RECORDS

This appendix contains examples of Type 1, Type 2, and Type 4 records in ARR, APP, and DOC transactions. The purpose of the appendix is as an aid to a scanning station vendor in determining whether transactions are being properly formatted in accordance with Appendices A and B and then properly encoded as email messages according to Appendix C.

#### **G.1** Arrest Transaction

A sample of an ARR transaction is shown in this appendix. Appendix G.1.1 lists the contents of the Type 1, Type 2, and Type 4 records of the transaction. The transaction includes 14 Type 4 records, each with an image field, which for sample purposes only, consists of a single zero byte.

Appendix G.1.2 shows the non-binary fields of the transaction defined in G.1.1 in NIST-2011 format, including the record separators.

Appendix G.1.3 shows a complete email message containing the transaction from Appendix G.1.1. The transaction is very short because of the small size of the Type 4 test records. Ordinarily, a transaction with 14 finger print images is more than 650,000 bytes in size before Base64 encoding and 860,000 bytes after encoding.

Field n.01Record Header is calculated by the scanning station software. It is the length of the record, including field n.01, in bytes.

"(no data)" indicates that no data is in the subfield and is therefore null.

#### **G.1.1** ARR Transaction Field Contents

	Value
Type 1 Record:	
Record Header	194 (Calculated)
1.01 (len)	
Version Number	0502
1.02 (ver)	
File Contents	
1.03 (cnt)	
First Record Category Code (Record Category Code (0))	1
Content Record Count (Information Designation Character (0))	15
Record Category Code (1)	2
Information Designation Character (1)	0
Record Category Code (2)	4
Information Designation Character (2)	1
Record Category Code (3)	4
Information Designation Character (3)	2
Record Category Code (4)	4
Information Designation Character (4)	3
Record Category Code (5)	4
Information Designation Character (5)	4
Record Category Code (6)	4
Information Designation Character (6)	5
Record Category Code (7)	4
Information Designation Character (7)	6
Record Category Code (8)	4
Information Designation Character (8)	7
Record Category Code (9)	4
Information Designation Character (9)	8
Record Category Code (10)	4
Information Designation Character (10)	9
Record Category Code (11)	4
Information Designation Character (11)	10

	Value
Record Category Code (12)	4
Information Designation Character (12)	11
Record Category Code (13)	4
Information Designation Character (13)	12
Record Category Code (14)	4
Information Designation Character (14)	13
Record Category Code (15)	4
Information Designation Character (15)	14
Type of Transaction	ARR
1.04 (tot)	,
Transaction Date	20020405
1.05 (dat)	
Print Agency ORI 1.07 (dai)	MS0000000
Arrest/Applicant/DOC Agency ORI	MS0000000
1.08 (ori)	
Transaction Control Number 1.09 (tcn)	ls000000-20150315-0025
Native Scanning Res.	19.69
1.11 (nsr)	
Nominal Transmitting Res.	19.69
1.12 (ntr)	
Type 2 Record:	
Record Header 2.001 (len)	680 (Calculated)
Information Designation Character 2.002 (idc)	0
Originating Agency Case # 2.009	02-123456
Social Security # (0) 2.016	123456789
Social Security # (1) 2.016	987654321
Miscellaneous Id # 2.017	-
Misc Id # Type (0)	Natl Agency Nr
Misc Id # Value (0)	12-X45
Name	-
2.018	
Last Name (0)	POTTER
First Name (0)	HAROLD
Middle Name (0)	ALBERT
Name Suffix (0)	JR
Place of Birth 2.020	YY
Country of Citizenship 2.021	EN
Date of Birth (0) 2.022	19800831
Sex/Gender 2.024	Male

	Value
Race	White
2.025	
Scars, Marks, and Tattoos 2.026	
SMT Code (0)	SC FHD
SMT Description (0)	LIGHTNING BOLT
SMT Code (1)	TAT UL ARM
SMT Description (1)	Owl
Height 2.027	507
Weight 2.029	130
Eye Color 2.031	Hazel
Hair Color 2.032	Brown
Palm Prints Available 2.035	Yes
Photo Available 2.036	No
Date Printed 2.038	20020405
Employment 2.039	
Occupation	Construction
Employer Name	Reynolds Corp.
Employer Address 1	(no data)
Employer Address 2	Suite 45
Employer Address 3	Riverville, MS 22222
Residence 2.041	
Residence Address 1	200 Side Street
Residence Address 2	Apt. 40
Residence Address 3	Riverville, MS 22225
Date of Arrest 2.045	20020405
Caution Comments 2.056	Uses a Nimbus 2000 broomstick
Image Capture Equipment 2.067	
Equipment Make	Scanner Maker
Equipment Model	9000
Equipment Serial #	00001
Arrest Tracking # 2.701	8800000002
Arrest Agency ORI 2.702	MS0000000
Driver's License 2.703	
Driver's License State	MS
Driver's License #	111-333-666

	Value
Arrest Type	Adult
2.704	
Arrest Charge Set (0)	-
2.705	
Citation (0)	49-7-31(1)(vi)
Charge Description (0)	Hunting without an orange vest
Supplement (0)	Conspiracy
Severity (0)	Misdemeanor
# Counts (0)	2
Date of Offense (0)	20020401
Action (0)	Arrest Charge
Charge Remarks (0)	Remark for Charge 1
Type 4 Records:	14 records with IDC values from 1 to 14
Record Header (len)	19
Information Designation Character (idc)	1 through 14
Impression Type (imp)	1 for finger positions 1-10; 0 for finger positions 11-14
Finger Position (fgp)	1 through 14 in the first position followed by 5 bytes of -1
Image Scanning Resolution (isr)	1
Horizontal Line Length (hll)	700 for finger positions 1-10 and 13-14; 500 for finger positions 11-12
Vertical Line Length (vII)	700
Compression Algorithm (gca)	1
Image Data (data)	<a 0="" a="" byte="" image="" of="" one="" value="" with=""></a>

#### G.1.2 ARR Non-Binary Field Format

```
Type 1 record:
 1.01:194<GS>
 1.02:0502<GS>
 1.03:1<US>15<RS>2<US>0<RS>4<US>1<RS>4<US>2<RS>4<US>3<RS>4<US>4<RS>
       4<US>5<RS>4<US>6<RS>4<US>7<RS>4<US>8<RS>4<US>9<RS>4<US>10<RS>
       4<US>11<RS>4<US>12<RS>4<US>13<RS>4<US>14<GS>
 1.04:ARR<GS>
 1.05:20020405<GS>
 1.07:MS0000000<GS>
 1.08:MS0000000<GS>
 1.09:1s000000-20150315-0025<GS>
 1.11:19.69<GS>
 1.12:19.69<FS>
Type 2 record:
 2.001:680<GS>
 2.002:0<GS>
 2.009:02-123456<GS>
 2.016:123456789<RS>987654321<GS>
 2.017:Natl Agency Nr<US>12-X45<GS>
 2.018:POTTER<US>HAROLD<US>ALBERT<US>JR<GS>
 2.020:YY<GS>
 2.021:EN<GS>
 2.022:19800831<GS>
 2.024:Male<GS>
 2.025:White<GS>
 2.026:SC FHD<US>LIGHTNING BOLT<RS>TAT UL ARM<US>Owl<GS>
 2.027:507<GS>
 2.029:130<GS>
 2.031:Hazel<GS>
 2.032:Brown<GS>
 2.035:Yes<GS>
 2.036:No<GS>
 2.038:20020405<GS>
 2.039:Construction<RS>Reynolds Corp.<RS>Suite 45<RS>Rivervill
        e, MS 22222<GS>
 2.041:200 Side Street<RS>Apt. 40<RS>Riverville, MS 22225<GS>
 2.045:20020405<GS>
 2.056:Uses a Nimbus 2000 broomstick<GS>
 2.067:LiveScan Maker<RS>9000<RS>00001<GS>
 2.701:8800000002<GS>
 2.702:MS0000000<GS>
 2.703:MS<US>111-333-666<GS>
 2.704:Adult<GS>
 2.705:49-7-31(1)(vi)<US>Hunting without an orange vest<US>Conspir
        e<US>Misdemeanor<US>2<US>20020401<US>Arrest Charge<US>Remar
        k for charge 1<FS>
```

#### G.1.3 ARR MIME Email Message Format

```
From ls000000@mscjis.dps.ms.gov Tue Apr 15 11:27:01 2003 ... ...

Date: Tue, 15 Apr 2003 11:27:01 -0400 (EDT)

Message-Id: <201409011024.NAA20055@mscjis.dps.ms.gov> ... ...

From: Livescan <1s000000@mscjis.dps.ms.gov> To: <controller@mscjis.dps.ms.gov> Subject: ARR; 8800000002; POTTER, HAROLD; 19800831; L ... ...

Mime-Version: 1.0

Content-Type: application/octet-stream
Content-Transfer-Encoding: base64
```

MS4wMToxOTQdMS4wMjowNTAyHTEuMDM6MR8xNR4yHzAeNB8xHjQfMh40HzMeNB80HjQfNR40HzYe NB83HjQfOB40HzkeNB8xMB40HzExHjQfMTIeNB8xMx40HzE0HTEuMDQ6QVJSHTEuMDU6MjAwMjA0  $\verb|MDUdMS4wNzpNUzAwMDAwMDAdMS4wODpNUzAwMDAwMDAdMS4wOTpDRVJULWxzMDAwMDAwLUFSUi0x| \\$ HTEuMTE6MTkuNjkdMS4xMjoxOS42ORwyLjAwMTo2ODAdMi4wMDI6MB0yLjAwOTowMi0xMjM0NTYd  $\verb|Mi4wMTY6MTIzNDU2Nzg5hjk4NzY1NDMyMR0yLjAxNzpOYXRsIEFnZW5jeSBOch8xMi1YNDUdMi4w| \\$ MTq6UE9UVEVSH0hBUk9MRB9BTEJFUlQfSlIdMi4wMjA6WVkdMi4wMjE6RU4dMi4wMjI6MTk4MDA4 MzEdMi4wMjQ6TWFsZR0yLjAyNTpXaGl0ZR0yLjAyNjpTQyBGSEQfTE1HSFROSU5HIEJPTFQeVEFU IFVMIEFSTR9Pd2wdMi4wMjc6NTA3HTIuMDI5OjEzMB0yLjAzMTpIYXplbB0yLjAzMjpCcm93bh0y LjAzNTpZZXMdMi4wMzY6Tm8dMi4wMzg6MjAwMjA0MDUdMi4wMzk6Q29uc3RydWN0aW9uHlJleW5v bGRzIENvcnAuHh5TdW10ZSA0NR5SaXZlcnZpbGx1LCBNUyAyMjIyMh0yLjA0MToyMDAgU21kZSBT dHJ1ZXQeQXB0LiA0MB5SaXZ1cnZpbGx1LCBNUyAyMjIyNR0yLjA0NToyMDAyMDQwNR0yLjA1NjpV c2VzIGEgTmltYnVzIDIwMDAgYnJvb21zdGljax0yLjA2NzpMaXZlU2NhbiBNYWtlch45MDAwHjAw MDAxHTIuNzAxOjqwMDAwMDIdMi43MDI6TVMwMDAwHTIuNzAzOk1THzExMS0zMzMtNjY2 HTIuNzA00kFkdWx0HTIuNzA10jQ5LTctMzEoMSkodmkpH0h1bnRpbmcqd210aG91dCBhbiBvcmFu Z2UgdmVzdB9Db25zcGlyYWN5H01pc2RlbWVhbm9yHzIfMjAwMjA0MDEfQXJyZXN0IENoYXJnZR9S ZW1hcmsqZm9yIGNoYXJnZSAxHAAAABMBAQE/Pz8/PwECPwI/AQAAAAATAqECPz8/Pz8BAj8CPwEA AAAAEwMBAz8/Pz8/AQI/Aj8BAAAAABMEAQQ/Pz8/PwECPwI/AQAAAAATBQEFPz8/Pz8BAj8CPwEA AAAAEwYBBj8/Pz8/AQI/Aj8BAAAAABMHAQc/Pz8/PwECPwI/AQAAAAATCAEIPz8/Pz8BAj8CPwEA AAAAEwkBCT8/Pz8/AQI/Aj8BAAAAABMKAQo/Pz8/PwECPwI/AQAAAAATCwALPz8/Pz8BAT8DPwEA AAAAEwwADD8/Pz8/AQE/Az8BAAAAABMNAA0/Pz8/PwEGQAM/AQAAAAATDqAOPz8/Pz8BBkADPwEA

# **G.2** Applicant Transaction

A sample of an APP transaction is shown in this appendix. Appendix G.2.1 lists the contents of the Type 1, Type 2, and Type 4 records of the transaction. The transaction includes 14 Type 4 records, each with an image field, which for sample purposes only, consists of a single zero byte.

Appendix G.2.2 shows the non-binary fields of the transaction defined in G.2.1 in NIST-2011 format, including the record separators.

Appendix G.2.3 shows a complete email message containing the transaction from Appendix G.2.1. The transaction is very short because of the small size of the Type 4 test records. Ordinarily, a transaction with 14 finger print images is more than 650,000 bytes in size before Base64 encoding and 860,000 bytes after encoding.

Field n.01Record Header is calculated by the scanning station software. It is the length of the record, including field n.01, in bytes.

"(no data)" indicates that no data is in the subfield and is therefore null.

#### **G.2.1** APP Transaction Field Contents

	Value
Type 1 Record:	
Record Header 1.01 (len)	194 (Calculated)
Version Number 1.02 (ver)	0502
File Contents 1.03 (cnt)	
First Record Category Code (Record Category Code (0))	1
Content Record Count (Information Designation Character (0))	15
Record Category Code (1)	2
Information Designation Character (1)	0
Record Category Code (2)	4
Information Designation Character (2)	1
Record Category Code (3)	4
Information Designation Character (3)	2
Record Category Code (4)	4
Information Designation Character (4)	3
Record Category Code (5)	4
Information Designation Character (5)	4
Record Category Code (6)	4
Information Designation Character (6)	5
Record Category Code (7)	4
Information Designation Character (7)	6
Record Category Code (8)	4
Information Designation Character (8)	7
Record Category Code (9)	4
Information Designation Character (9)	8
Record Category Code (10)	4
Information Designation Character (10)	9
Record Category Code (11)	4

	Value
Information Designation Character (11)	10
Record Category Code (12)	4
Information Designation Character (12)	11
Record Category Code (13)	4
Information Designation Character (13)	12
Record Category Code (14)	4
Information Designation Character (14)	13
Record Category Code (15)	4
Information Designation Character (15)	14
Type of Transaction 1.04 (tot)	APP
Transaction Date 1.05 (dat)	20020405
Print Agency ORI 1.07 (dai)	MS0000000
Arrest/Applicant/DOC Agency ORI 1.08 (ori)	MS0000000
Transaction Control Number 1.09 (tcn)	ls000000-20150315-6775
Native Scanning Res. 1.11 (nsr)	19.69
Nominal Transmitting Res. 1.12 (ntr)	19.69
Type 2 Record:	
Record Header 2.001 (len)	527 (Calculated)
Information Designation Character 2.002 (icd)	0
Originating Agency Case # 2.009	02-123456
Social Security # 2.016	123456789
Miscellaneous Id # 2.017	
Misc Id # Type (0)	Natl Agency Nr
Misc Id # Value (0)	12-X45
Misc Id # Type (1)	Passport Nr
Misc Id # Value (1)	1234567000
Name 2.018	
Last Name (0)	POTTER
First Name (0)	HAROLD
Middle Name (0)	JAMES
Name Suffix (0)	
Last Name (1)	HARRY
First Name (1)	X
Middle Name (1)	
Name Suffix (1)	
Place of Birth	YY
2.020	

	Value
Country of Citizenship	EN
2.021	
Date of Birth	19800831
2.022	
Sex/Gender	Male
2.024	
Race	White
2.025	
Scars, Marks, and Tattoos	-
2.026 SMT Code (0)	SC FHD
	LIGHTNING BOLT
SMT Description (0)	
Height 2.027	507
Weight	130
2.029	100
Eye Color	Green
2.031	
Hair Color	Black
2.032	
Reason Fingerprinted	Law Enforcement
2.037	
Date Printed	20020405
2.038	
Employment	
2.039	I MC
Occupation	Wizard
Employer Name	Wizards Ltd
Employer Address 1	234 River St.
Employer Address 2	Suite 45
Employer Address 3	Riverville, MS 22222
Residence 2.041	-
Residence Address 1	200 Side Street
Residence Address 2	(no data)
	Riverville, MS 22225
Residence Address 3	Riverville, MS 22225
Image Capture Equipment 2.067	-
Equipment Make	Scanner Maker
Equipment Model	9000
Equipment Serial #	00001
Driver's License	
2.703	
Driver's License State	MS
Driver's License #	111-333-666
Response Address	
2.707	
Response Addressee	Severus Snape
Response Address 1	(no data)
Response Address 2	(no data)
Response Address 3	Hogwarts Castle, Wales
•	<u> </u>

	Value
Response Phone #	222-111-4444
Type 4 Records:	14 records with IDC values from 1 to 14
Record Header (len)	19
Information Designation Character (idc)	1 through 14
Impression Type (imp)	1 for finger positions 1-10; 0 for finger positions 11-14
Finger Position (fgp)	1 through 14 in the first position followed by 5 bytes of -1
Image Scanning Resolution (isr)	1
Horizontal Line Length (hll)	700 for finger positions 1-10 and 13-14; 500 for finger positions 11-12
Vertical Line Length (vII)	700
Compression Algorithm (gca)	1
Image Data (data)	<a 0="" a="" byte="" image="" of="" one="" value="" with=""></a>

#### G.2.2 APP Non-Binary Field Format

```
Type 1 record:
 1.01:194<GS>
 1.02:0502<GS>
  1.03:1<US>15<RS>2<US>0<RS>4<US>1<RS>4<US>2<RS>4<US>3<RS>4<US>4<RS>
       4<US>5<RS>4<US>6<RS>4<US>7<RS>4<US>8<RS>4<US>9<RS>4<US>10<RS>
       4<US>11<RS>4<US>12<RS>4<US>13<RS>4<US>14<GS>
  1.04:APP<GS>
  1.05:20020405<GS>
 1.07:MS0000000<GS>
 1.08:MS0000000<GS>
 1.09:ls000000-20150315-6775<GS>
 1.11:19.69<GS>
 1.12:19.69<FS>
Type 2 record:
  2.001:527<GS>
  2.002:0<GS>
  2.009:02-123456<GS>
  2.016:123456789<GS>
  2.017:Natl Agency Nr<US>12-X45<RS>Passport Nr<US>1234567000<GS>
  2.018:POTTER<US>HAROLD<US>JAMES<US><RS>HARRY<US>X<US><US><GS>
  2.020:YY<GS>
  2.021:EN<GS>
  2.022:19800831<GS>
  2.024:Male<GS>
 2.025:White<GS>
 2.026:SC FHD<US>LIGHTNING BOLT<GS>
 2.027:507<GS>
  2.029:130<GS>
  2.031:Green<GS>
  2.032:Black<GS>
  2.037:Law Enforcement<GS>
  2.038:20020405<GS>
  2.039:Wizard<RS>Wizards Ltd<RS>234 River St.<RS>Suite 45<RS>River
        ville, MS 22222<GS>
  2.041:200 Side Street<RS><RS>Riverville, MS 22225<GS>
  2.067:LiveScan Maker<RS>9000<RS>00001<GS>
  2.703:MS<US>111-333-666<GS>
  2.707:Severus Snape<RS><RS>Hogwarts Castle, Wales<RS>222-111-
        4444<FS>
```

#### G.2.3 APP Email Message MIME Format

```
From ls000000@mscjis.dps.ms.gov Tue Apr 15 11:27:01 2003 ... ...

Date: Tue, 15 Apr 2003 11:27:00 -0400 (EDT)

Message-Id: <201409011024.NAA20055@mscjis.dps.ms.gov> ... ...

From: Livescan <ls000000@dps.ms.gov> To: <controller@mscjis.dps.ms.gov> Subject: APP; MS0000000; POTTER, HAROLD; 19800831; L ... ...

Mime-Version: 1.0

Content-Type: application/octet-stream

Content-Transfer-Encoding: base64
```

MS4wMToxOTQdMS4wMjowNTAyHTEuMDM6MR8xNR4yHzAeNB8xHjQfMh40HzMeNB80HjQfNR40HzYe NB83HjQf0B40HzkeNB8xMB40HzExHjQfMTIeNB8xMx40HzE0HTEuMDQ6QVBQHTEuMDU6MjAwMjA0  $\verb|MDUdMS4wNzpNUzAwMDAwMDAdMS4wODpNUzAwMDAwMDAdMS4wOTpDRVJULWxzMDAwMDAwLUFQUC0x||$ HTEUMTE6MTkuNjkdMS4xMjoxOS42ORwyLjAwMTo1MjcdMi4wMDI6MB0yLjAwOTowMi0xMjM0NTYd Mi4wMTY6MTIzNDU2Nzg5HTIuMDE3Ok5hdGwgQWdlbmN5IE5yHzEyLVg0NR5QYXNzcG9ydCBOch8x MjM0NTY3MDAwHTIuMDE401BPVFRFUh9IQVJPTEQfSkFNRVMfHkhBUlJZH1qfHx0yLjAyMDpZWR0y LjAyMTpFTh0yLjAyMjoxOTgwMDgzMR0yLjAyNDpNYWxlHTIuMDI1OldoaXRlHTIuMDI2OlNDIEZI RB9MSUdIVE5JTkcqQk9MVB0yLjAyNzo1MDcdMi4wMjk6MTMwHTIuMDMxOkdyZWVuHTIuMDMyOkJs YWNrHTIuMDM30kxhdyBFbmZvcmNlbWVudB0yLjAzODoyMDAyMDQwNR0yLjAzOTpXaXphcmQeV216 YXJkcyBMdGQeMjM0IFJpdmVyIFN0Lh5TdWl0ZSA0NR5SaXZlcnZpbGxlLCBNUyAyMjIyMh0yLjA0 MToyMDAqU21kZSBTdHJ1ZXQeHlJpdmVydmlsbGUsIE1TIDIyMjI1HTIuMDY3OkxpdmVTY2FuIE1h a2VyHjkwMDAeMDAwMDEdMi43MDM6TVMfMTExLTMzMy02NjYdMi43MDc6U2V2ZXJ1cyBTbmFwZR4e HkhvZ3dhcnRzIENhc3RsZSwqV2FsZXMeMjIyLTExMS00NDQ0HAAAABMBAQE/Pz8/PwECPwI/AQAA AAATAGECPz8/Pz8BAj8CPwEAAAAAEwMBAz8/Pz8/AQI/Aj8BAAAAABMEAQQ/Pz8/PwECPwI/AQAA AAATBQEFPz8/Pz8BAj8CPwEAAAAAEwYBBj8/Pz8/AQI/Aj8BAAAAABMHAQc/Pz8/PwECPwI/AQAA AAATCAEIPz8/Pz8BAj8CPwEAAAAAEwkBCT8/Pz8/AQI/Aj8BAAAAABMKAQo/Pz8/PwECPwI/AQAA AAATCWALPz8/Pz8BAT8DPWEAAAAAEwwADD8/Pz8/AQE/Az8BAAAAABMNAA0/Pz8/PWEGQAM/AQAA AAATDgAOPz8/Pz8BBkADPwEA

#### **G.3** DOC Inmate Receipt Transaction

A sample of a DOC transaction is shown in this appendix. Appendix G.3.1 lists the contents of the Type 1, Type 2, and Type 4 records of the transaction. The transaction includes 14 Type 4 records, each with an image field, which for sample purposes only, consists of a single zero byte.

Appendix G.3.2 shows the non-binary fields of the transaction defined in G.3.1 in NIST-2011 format, including the record separators.

Appendix G.3.3 shows a complete email message containing the transaction from Appendix G.3.1. The transaction is very short because of the small size of the Type 4 test records. Ordinarily, a transaction with 14 finger print images is more than 650,000 bytes in size before Base64 encoding and 860,000 bytes after encoding

Field n.01Record Header is calculated by the scanning station software. It is the length of the record, including field n.01, in bytes.

"(no data)" indicates that no data is in the subfield and is therefore null.

#### **G.3.1** DOC Transaction Field Contents

	Value
Type 1 Record:	
Record Header	194 (Calculated)
1.01 (len)	
Version Number	0502
1.02 (ver)	
File Contents	
1.03 (cnt)	
First Record Category Code (Record Category Code (0))	1
Content Record Count (Information Designation Character (0))	15
Record Category Code (1)	2
Information Designation Character (1)	0
Record Category Code (2)	4
Information Designation Character (2)	1
Record Category Code (3)	4
Information Designation Character (3)	2
Record Category Code (4)	4
Information Designation Character (4)	3
Record Category Code (5)	4
Information Designation Character (5)	4
Record Category Code (6)	4
Information Designation Character (6)	5
Record Category Code (7)	4
Information Designation Character (7)	6
Record Category Code (8)	4
Information Designation Character (8)	7
Record Category Code (9)	4
Information Designation Character (9)	8
Record Category Code (10)	4
Information Designation Character (10)	9
Record Category Code (11)	4

	Value
Information Designation Character (11)	10
Record Category Code (12)	4
Information Designation Character (12)	11
Record Category Code (13)	4
Information Designation Character (13)	12
Record Category Code (14)	4
Information Designation Character (14)	13
Record Category Code (15)	4
Information Designation Character (15)	14
Type of Transaction	DOC
1.04 (tot)	
Transaction Date 1.05 (dat)	20020405
Print Agency ORI 1.07 (dai)	MS0000000
Arrest/Applicant/DOC Agency ORI 1.08 (ori)	MS0000000
Transaction Control No 1.09 (tcn)	ls000000-20150315-9999
Native Scanning Res. 1.11 (nsr)	19.69
Nominal Transmitting Res. 1.12 (ntr)	19.69
Type 2 Record:	
Record Header 2.001 (len)	367 (Calculated)
Information Designation Character 2.002 (idc)	1
Originating Agency Case # 2.009	02-123456
Social Security # 2.016	123456789
Miscellaneous Id # 2.017	
Misc Id # Type (0)	Natl Agency Nr
Misc Id # Value (0)	12-X45
Misc Id # Type (1)	Passport Nr
Misc Id # Value (1)	1234567-007
Name 2.018	
Last Name (0)	BOND
First Name (0)	JAMES
Middle Name (0)	ALBERT
Name Suffix (0)	
Place of Birth 2.020	YY
Country of Citizenship 2.021	EN
Date of Birth 2.022	19550315 19520513

	Value
Sex/Gender	Male
2.024	
Race	White
2.025	
Height	601
2.027	
Weight 2.029	180
	Blue
Eye Color 2.031	Dide
Hair Color	Brown
2.032	
Palm Prints Available	No
2.035	
Photo Available	Yes
2.036	
Date Printed	20020405
2.038	
Caution Comments 2.056	Carries a Walther PPK
Image Capture Equipment	
2.067	
Equipment Make	Scanner Maker
Equipment Model	9000
Equipment Serial #	00001
Driver's License	
2.703	
Driver's License State	MS
Driver's License #	111-333-666
DOC Number	DOC222222
2.709	
Type 4 Records:	14 records with IDC values from 1 to 14
Record Header (len)	19
Information Designation Character (idc)	1 through 14
Impression Type (imp)	1 for finger positions 1-10; 0 for finger positions 11-14
Finger Position (fgp)	1 through 14 in the first position followed by 5 bytes of -1
Image Scanning Resolution (isr)	1
Horizontal Line Length (hll)	700 for finger positions 1-10 and 13-14; 500 for finger positions 11-12
Vertical Line Length (vII)	700
Compression Algorithm (gca)	1
Image Data (data)	<a 0="" a="" byte="" image="" of="" one="" value="" with=""></a>

#### G.3.2 DOC Non-Binary Field Format

```
Type 1 record:
 1.01:194<GS>
 1.02:0502<GS>
  1.03:1<US>15<RS>2<US>0<RS>4<US>1<RS>4<US>2<RS>4<US>3<RS>4<US>4<RS>
       4<US>5<RS>4<US>6<RS>4<US>7<RS>4<US>8<RS>4<US>9<RS>4<US>10<RS>
       4<US>11<RS>4<US>12<RS>4<US>13<RS>4<US>14<GS>
  1.04:DOC<GS>
 1.05:20020405<GS>
 1.07:MS0000000<GS>
 1.08:MS0000000<GS>
 1.09:ls000000-20150315-9999<GS>
 1.11:19.69<GS>
 1.12:19.69<FS>
Type 2 record:
  2.001:367<GS>
  2.002:0<GS>
  2.009:02-123456<GS>
  2.016:123456789<GS>
  2.017:Natl Agency Nr<US>12-X45<RS>Passport Nr<US>1234567-007<GS>
  2.018:BOND<US>JAMES<US>ALBERT<US><GS>
  2.020:YY<GS>
  2.021:EN<GS>
  2.022:19550315<RS>19520513<GS>
 2.024:Male<GS>
 2.025:White<GS>
 2.027:601<GS>
 2.029:180<GS>
 2.031:Blue<GS>
 2.032:Brown<GS>
  2.035:No<GS>
  2.036:Yes<GS>
  2.038:20020405<GS>
  2.056:Carries a Walther PPK<GS>
  2.067:LiveScan Maker<RS>9000<RS>00001<GS>
  2.703:MS<US>111-333-666<GS>
  2.709:DOC222222<FS>
```

## G.3.3 DOC MIME Email Message Format

```
From ls000000@mscjis.dps.ms.gov Tue Apr 15 11:27:01 2003
...

Date: Tue, 15 Apr 2003 11:27:01 -0400 (EDT)

Message-Id: <201409011024.NAA20055@mscjis.dps.ms.gov>
...

From: Livescan <1s000000@mmscjis.dps.ms.gov>
To: <controller@mscjis.dps.ms.gov>
Subject: DOC; DOC222222; BOND, JAMES; 19550315; L
...

Mime-Version: 1.0
Content-Type: application/octet-stream
Content-Transfer-Encoding: base64
```

MS4wMToxOTQdMS4wMjowNTAyHTEuMDM6MR8xNR4yHzAeNB8xHjQfMh40HzMeNB80HjQfNR40HzYe NB83HjQfOB40HzkeNB8xMB40HzExHjQfMTIeNB8xMx40HzE0HTEuMDQ6RE9DHTEuMDU6MjAwMjA0  $\verb|MDUdMS4wNzpNUzAwMDAwMDAdMS4wODpNUzAwMDAdMS4wOTpDRVJULWxzMDAwMDAwLURPQy0x|\\$ HTEuMTE6MTkuNjkdMS4xMjoxOS42ORwyLjAwMTozNjcdMi4wMDI6MB0yLjAwOTowMi0xMjM0NTYd Mi4wMTY6MTIzNDU2Nzg4HTIuMDE3Ok5hdGwgQWdlbmN5IE5yHzEyLVg0NR5QYXNzcG9ydCBOch8x MjM0NTY3LTAwNx0yLjAx0DpCT05EH0pBTUVTH0FMQkVSVB8dMi4wMjA6WVkdMi4wMjE6RU4dMi4w MjI6MTk1NTAzMTUeMTk1MjAzMTMdMi4wMjQ6TWFsZR0yLjAyNTpXaG10ZR0yLjAyNzo2MDEdMi4w Mjk6MTqwHTIuMDMxOkJsdWUdMi4wMzI6QnJvd24dMi4wMzU6Tm8dMi4wMzY6WWVzHTIuMDM4OjIw MDIwNDA1HTIuMDU2OkNhcnJpZXMqYSBXYWx0aGVvIFBOSx0vLjA2NzpMaXZ1U2NhbiBNYWtlch45 MDAwHjAwMDAxHTIuNzAzOk1THzExMS0zMzMtNjY2HTIuNzA50kRPQy0yMjIyMjIcAAAAEwEBAT8/ Pz8/AQI/Aj8BAAAAABMCAQI/Pz8/PwECPwI/AQAAAAATAwEDPz8/Pz8BAj8CPwEAAAAAEwQBBD8/ Pz8/AQI/Aj8BAAAAABMFAQU/Pz8/PwECPwI/AQAAAAATBqEGPz8/Pz8BAj8CPwEAAAAAEwcBBz8/ Pz8/AQI/Aj8BAAAABMIAQq/Pz8/PwECPwI/AQAAAAATCQEJPz8/Pz8BAj8CPwEAAAAAEwoBCj8/ Pz8/AQI/Aj8BAAAABMLAAs/Pz8/PwEBPwM/AQAAAAATDAAMPz8/Pz8BAT8DPwEAAAAAEw0ADT8/ Pz8/AQZAAz8BAAAABMOAA4/Pz8/PwEGQAM/AQAxMC4wMDE6MTU3HTEwLjAwMzpGQUNFHTEwLjAw NDpNU0NFU1Q0HTEwLjAwNToyMDAyMDQwNR0xMC4wMDY6MR0xMC4wMDc6MR0xMC4wMDq6MB0xMC4w MDk6MR0xMC4wMTA6MR0xMC4wMTE6S1BFR0IdMTAuMDEyOl1DQx0xMC4wMjA6Rh0xMC4wMjI6R0xB U1NFUx4dMTAuOTk5Olgc

# APPENDIX H SAMPLE TYPE 10 AND TYPE 15 RECORDS

This appendix contains examples of Type 10 and Type 15 records. The purpose of the appendix is as an aid to a scanning station vendor in determining whether the records are being properly formatted in accordance with Appendices A and B.

### H.1 Type 10 Facial and SMT Image Records (future)

A sample of a Type 10 Facial Record and a Type 10 SMT record is shown in this appendix. Appendix H.1.1 lists the contents of the Type 10 records. Appendix H.1.2 shows the non-binary fields of the records defined in H.1.1 in NIST-2011 format, including the record separators.

Field n.01Record Header is calculated by the scanning station software. It is the length of the record, including field n.01, in bytes.

"(no data)" indicates that no data is in the subfield and is therefore null.

#### H.1.1 Type 10 Record Field Contents

#### Facial Record:

	Value
Record Header	242426 (Calculated)
10.001 (len)	
Information Designation Character (IDC) 10.002 (idc)	16
Image Type 10.003 (imt)	FACE
Source Agency ORI 10.004 (src)	MS00000000
Photo Capture Date 10.005 (phd)	20110414
Horizontal Line Length 10.006 (hll)	480
Vertical Line Length 10.007 (vII)	600
Scale Units 10.008 (slc)	1
Transmitted Horizontal Pixel Scale 10.009 (thps)	1
Transmitted Vertical Pixel Scale 10.010 (tvps)	1
Compression Algorithm 10.011 (cga)	JPEGB
Color Space 10.012 (csp)	SRGB
Subject Acquisition Profile 10.013 (sap)	30
Scanned Horizontal Pixel Scale 10.016 (shps)	1
Scanned Vertical Pixel Scale 10.017 (svps)	1
Distortion 10.018 (dist)	
Distortion Code (idk)	Barrel
Distortion Measurement Code (idm)	E
Distortion Severity Code (dsc)	Moderate
Lighting Artifacts 10.019 (laf)	Н
Subject Pose 10.020 (pos)	D

	Value
Photo Acquisition Source	<not 40="" <="" if="" included="" is="" sap=""></not>
10.023 (pas)	
Photo Attribute Code (pac)	<not 40="" <="" if="" included="" is="" sap=""></not>
Vendor-Specific Description (vsd)	<not 40="" <="" if="" included="" is="" sap=""></not>
Subject Quality Scores 10.024 (sqs)	
Quality Score (qvu)	101
Algorithm Vendor Identification (qav)	AAAA
Algorithm Product Identification (qap)	500
Subject Pose Angles 10.025 (spa)	
Yaw Angle (yaw)	+100
Pitch Angle (pit)	+45
Roll Angle (rol)	-20
Uncertainty in Degrees for a Yaw (yawu)	0
Uncertainty in Degrees for a Pitch (pitu)	3
Uncertainty in Degrees for a Roll (rolu)	20
Subject Facial Description 10.026 (sxs)	BEARD
Subject Eye Color 10.027 (sec)	BRO
Subject Hair Color 10.028 (shc)	BLK
2D Facial Feature Points 10.029 (ffp)	
Feature Point Type (fpt)	1
Feature Point Code (fpc)	1.4
X Coordinate (hcx)	21
Y Coordinate (hcy)	235
Device Monitoring Mode 10.030 (dmm)	CONTROLLED
Feature Contours 10.033 (fec)	
Feature Contour Code (fcc)	eyetop
Number of Points (nop)	25
Horizontal Point Offset (hpo)	420
Vertical Point Offset (vpo)	599
Comment	None of this sample data makes sense.
10.038 (com)	
Type-10 Reference Number 10.039 (T10)	2
Image Transform 10.044 (itx)	CROP
Occlusions 10.045 (occ)	
Occlusion Opacity (ocy)	T
Occlusion Type (oct)	R
Number of Points (nop)	52
Horizontal Point Offset (0) (hpo)	420
Vertial Point Offset (0) (vpo)	599

	Value
Vertial Point Offset (1) (vpo)	153
Annotation Information	
10.902 (ann)	
Greenwich Mean Time (gmt)	20120126112233Z
Processing Algorithm Name Version (nav)	Smith's Algorithm
Algorithm Owner (own)	Mr. Smith
Process Description (pro)	A secret.
Device Unique Identifier 10.903 (dui)	Р
Make Model Serial Number 10.904 (mms)	
Make (mak)	Smith's
Model (mod)	S-001
Serial Number (ser)	1234D347
Source Agency Name 10.993 (san)	Smithville
Hash 10.996 (has)	<calculated></calculated>
Geographic Sample Acquisition Location 10.998 (geo)	
Universal Time Entry (ute)	<null></null>
Latitude Degree Value (ltd)	25.85
Latitude Minute Value (Itm)	<null></null>
Latitude Second Value (lts)	<null></null>
Longitude Degree Value (lgd)	85.112
Longitude Minute Value (Igm)	<null></null>
Longitude Second Value (lgs)	<null></null>
Elevation (ele)	<null></null>
Geodetic Datum Code (gdc)	BES
Geographic Coordinate Universal Traverse Mercator Zone (gcm)	3F
Geographic Coordinate Universal Traverse Mercator Easting (gce)	23
Geographic Coordinate Universal Traverse Mercator Northing (gcn)	224
Geographic Reference Text (grt)	<null></null>
Geographic Coordinate Other System Identifier (osi)	GARS
Geographic Coordinate Other System Value (ocv)	<null></null>
Body Part Image 10.999 (data)	<image data=""/>

# SMT Record:

	Value
Record Header	25971 (Calculated)
10.001 (len)	
Information Designation Character (IDC)	17
10.002 (idc)	
Image Type	TATTOO
10.003 (imt)	Monogono
Source Agency ORI 10.004 (src)	MS00000000
Photo Capture Date	20110414
10.005 (phd)	20110414
Horizontal Line Length	350
10.006 (hll)	
Vertical Line Length	480
10.007 (vII)	
Scale Units	1
10.008 (slc)	
Transmitted Horizontal Pixel Scale	1
10.009 (thps)	
Transmitted Vertical Pixel Scale 10.010 (tvps)	1
Compression Algorithm	JPEGB
10.011 (cga)	JFEGB
Color Space	SRGB
10.012 (csp)	
Scanned Horizontal Pixel Scale	1
10.016 (shps)	
Scanned Vertical Pixel Scale	1
10.017 (svps)	
Device Monitoring Mode	CONTROLLED
10.030 (dmm)	
Type-10 Reference Number 10.039 (T10)	1
NCIC SMT Code	TAT BACK
10.040 (smt)	IAI BAOK
SMT Size	
10.041 (sms)	
Height (hgt)	36
Width (wid)	29
SMT Descriptors	
10.042 (smd)	
SMT Code Indicator (smi) (0)	TATTOO
Tattoo Class (tac) (0)	ANIMAL
Tattoo Subclass (tsc) (0)	DRAGON
Tattoo Description (tds) (0)	<null></null>
SMT Code Indicator (smi) (1)	BRANDED
Tattoo Class (tac) (1)	PLANT
Tattoo Subclass (tac) (1)	ROSE
Tattoo Description (tds) (1)	with thorns
Tattoo Color	
10.043 (col)	DI AOY
Predominant Color (tc1) (0)	BLACK

Additional Color (tc2) (0)	RED
Predominant Color (tc1) (1)	RED
Additional Color (tc2) (1)	<null></null>
Image Transform	DOWNSAMPLE
10.044	
Annotation Information	<null></null>
10.902 (ann)	
Greenwich Mean Time (gmt)	
Processing Algorithm Name Version (nav)	
Algorithm Owner (own)	
Process Description (pro)	
Device Unique Identifier	<null></null>
10.903 (dui)	
Make Model Serial Number	
10.904 (mms)	
Make (mak)	AAA
Model (mod)	A-2999
Serial Number (ser)	A-2999 45738
Source Agency Name	Smallville PD
10.993 (san)	
Hash	<calculated></calculated>
10.996 (has)	
Geographic Sample Acquisition Location 10.998 (geo)	
Universal Time Entry (ute)	<null></null>
	-85
Latitude Degree Value (Itd)	
Latitude Minute Value (Itm)	21.3
Latitude Second Value (Its)	<nul></nul>
Longitude Degree Value (Igd)	30.5
Longitude Minute Value (Igm)	<null></null>
Longitude Second Value (Igs)	<nul></nul>
Elevation (ele)	-422
Geodetic Datum Code (gdc)	<null></null>
Geographic Coordinate Universal Traverse Mercator Zone (gcm)	<null></null>
Geographic Coordinate Universal Traverse Mercator Easting (gce)	<null></null>
Geographic Coordinate Universal Traverse Mercator Northing (gcn)	<null></null>
Geographic Reference Text (grt)	<null></null>
Geographic Coordinate Other System Identifier (osi)	LANDMARK
Geographic Coordinate Other System Value (ocv)	More detailed information.
Body Part Image 10.999 (data)	<image data=""/>

#### H.1.2 Type 10 Record Non-Binary Field Format

```
Type 10 Facial Record:
 10.001:242426<GS>
 10.002:16<GS>
 10.003:FACE<GS>
 10.004:MS00000000<GS>
 10.005:20110414<GS>
  10.006:480<GS>
  10.007:600<GS>
  10.008:0<GS>
 10.009:1<GS>
 10.010:1<GS>
 10.011:JPEGB<GS>
 10.012:SRGB<GS>
 10.013:20<GS>
 10.016:1<GS>
 10.017:1<GS>
 10.020:D<GS>
 10.024:101<US>AAAA<US>500<GS>
 10.025:+100<US>+45<US>-30<US>0<US>3<US>20<GS>
 10.026:BEARD<GS>
 10.027:BROWN<GS>
  10.029:1<US>1.4<US>21<US>235<qs>
  10.030:CONTROLLED<GS>
  10.999:<image data>
Type 10 SMT Record:
 10.001:25971<GS>
 10.002:17<GS>
 10.003:TATTOO<GS>
 10.004:MS00000000<GS>
 10.005:20110414<GS>
 10.006:350<GS>
 10.007:480<GS>
 10.008:0<GS>
  10.009:1<GS>
  10.010:1<GS>
  10.011:JPEGB<GS>
  10.012:SRGB<GS>
 10.016:1<GS>
 10.017:1<GS>
 10.030:CONTROLLED<GS>
 10.040:TAT BACK<GS>
 10.041:36<US>29<GS>
 10.042:TATTOO<US>ANIMAL<US>DRAGON<RS>BRANDED<US>PLANT<US>ROSE<US>with thorns<GS>
 10.043:BLACK<US>RED<RS>RED<GS>
  10.999:<image data>
```

# H.2 Type 15 Palm Print Image Record

A sample of a Type 15 Palm Print record is shown in this appendix. Appendix H.2.1 lists the contents of the Type 15 records. Appendix H.2.2 shows the non-binary fields of the records defined in H.2.1 in NIST-2011 format, including the record separators.

Field n.01Record Header is calculated by the scanning station software. It is the length of the record, including field n.01, in bytes.

"(no data)" indicates that no data is in the subfield and is therefore null.

# **H.2.1** Type 15 Record Field Contents

	Value
RecordHeader	123096 (Calculated)
15.001 (len)	
Information Designation Character (IDC) 15.002 (idc)	18
Impression Type 15.003 (imp)	10
Source Agency 15.004 (src)	MS00000000
Palm Print Capture Date 15.005 (pcd)	20110414
Horizontal Line length 15.006 (hll)	900
Vertical Line Length 15.007 (vll)	1112
Scale Units 15.008 (slc)	1
Transmitted Horizontal Pixel Scale 15.009 (thps)	1
Transmitted Vertical Pixel Scale 15.010 (tvps)	1
Compression Algorithm 15.011 (cga)	WSQ20
Bits Per Pixel 15.012 (bpx)	8
Friction Ridge Generalized Position 15.013 (fgp)	21
Scanned Horizontal Pixel Scale 15.016 (shps)	1
Scanned Vertical Pixel Scale 15.017 (svps)	1
Amputated or Bandaged 15.018 (amp)	
Friction Ridge Amputated or Bandaged Position (frap)	21
Amputated or Bandaged Code (abc)	XX
Comment 15.020 (com)	Right Palm Comment
Palm Print Quality Metric 15.024 (pqm)	
Friction Ridge Metric Position (frmp)	21
Quality Value (qvu)	150

	Value
Algorithm Vendor Identification (qav)	B1B1
Algorithm Product Identification (qap)	237
Device Monitoring Mode	CONTROLLED
15.030 (dmm)	
Annotation Information	
15.902 (ann)	
Greenwich Mean Time (gmt)	20111224134002Z
Processing Algorithm Name Version (nav)	Algorithm XYZ
Algorithm Owner (own)	ABC Corp.
Process Description (pro)	A description of the algorithm
Device Unique Identifier 15.903 (dui)	P123456789012
Make Model Serial Number 15.904 (mms)	
Make (mak)	Acme
Model (mod)	P-37
Serial Number (ser)	123-4444
Source Agency Name 10.993 (san)	Print Agency Name
Hash 15.996 (has)	<calculated></calculated>
Geographic Sample Acquisition Location 15.998 (geo)	
Universal Time Entry (ute)	20111224102315Z
Latitude Degree Value (ltd)	75
Latitude Minute Value (Itm)	21.4
Latitude Second Value (lts)	<null></null>
Longitude Degree Value (Igd)	60
Longitude Minute Value (Igm)	22
Longitude Second Value (Igs)	.5
Elevation (ele)	-200.15
Geodetic Datum Code (gdc)	AIRY
Geographic Coordinate Universal Traverse Mercator Zone (gcm)	60D
Geographic Coordinate Universal Traverse Mercator Easting (gce)	20019
Geographic Coordinate Universal Traverse Mercator Northing (gcn)	114236
Geographic Reference Text (grt)	Hollywood and Vine
Geographic Coordinate Other System Identifier (osi)	USNG
Geographic Coordinate Other System Value (ocv)	A value from the Other System
Palm Print Image 15.999 (data)	<image data=""/>

# H.2.2 Type 15 Record Non-Binary Field Format

```
Type 15 Record:
 15.001:123096<GS>
 15.002:18<GS>
 15.003:10<GS>
 15.004:MS00000000<GS>
 15.005:20110414<GS>
 15.006:900<GS>
 15.007:1112<GS>
 15.008:0<GS>
 15.009:1<GS>
 15.010:1<GS>
 15.011:WSQ20<GS>
 15.012:8<GS>
 15.013:21<GS>
 15.016:1<GS>
 15.017:1<GS>
 15.020:Right Palm Comment<GS>
 15.024:20<US>150<US>B1B1<US>237<GS>
  15.030:CONTROLLED<GS>
 15.999:<image data>
```

# APPENDIX I CARD SAMPLES


# I.1 Mississippi State Arrest Card

STATE OF MI	SSISSIPPI FINGERF	PRINT CARD	ARREST	TRACKIN	G NUMBI	ER 🐠	200424	85
LAST NAME, FIRST NAME, MI	DDLE NAME, SUFFIX		2. SOCIAL SECUI	RITY NUMBER		3. DRIVERS LIC	ENSE NUMBER	
SIGNATURE OF PERSON FING	ERPRINTED		5. AGENCY CASI	NUMBER		6. SID NUMBER		
			J. AGERCY CASI	JACABER		O. SID NUMBER		
ALIASES, MAIDEN		8. ARREST TYPE	9. ARRESTING A	GENCY ORI, NAME,	ADDRESS			
		ADULT						
		JUVENILE TREAT AS ADULT						
FBI NUMBER	II. DATE OF ARREST (MM DD YYYY)		13. SEX	14. RACE	15. HEIGHT	16. WEIGHT	17. EYES	18. HAIR
COLDS ALLENGE THE COLD								
SCARS, MARKS, IAI 100S, A	ND AMPUTATIONS (INCLUDE TATTOO DESC	RIPHON)						
MISCELLANEOUS NUMBERS	5	21. RESIDENCE (	COMPLETE ADDRES	SS)				
							T	
1. R. THUMB	2. R. INDEX	3. R. MIDDLE		4. R. RIN	0		5. R. LITTLE	
		U.T. MIDDEL		4.11.1111	<u> </u>		S. N. LITTLE	
6. L. THUMB	7. L. INDEX	8. L. MIDDLE		9. L. RIN	G		10. L. LITTLE	
				0.2.1111			10. 2. 211722	

# MISSISSIPPI CRIMINAL HISTORY SYSTEM

					115. RECEIVED	AT STATE BUREAU
116. BOOKED BY (ORI, AGENCY NAME)			117. OFFIC	TAL TAKING FINGERPRI	NTS (NAME AND I	NUMBER)
118. PLACE OF BIRTH (STATE OR COUNTRY)				119. COUNTRY O	E CITIZENSHIP	
118. PLACE OF BIRTH (STATE OR COUNTRY)				119. COONIKI O	r CHIZENSHIP	
120. EMPLOYER AND OCCUPATION						
121. PHOTO TAKEN? Y/N		122. PALMPRINTS TAKEN? Y/N		123. DNA SAMPLI	ETAKEN? Y/N	
124. STATE STATUTE	125. CHARGE DESC	RIPTION		126. SEVERITY	127. COUNTS	128. DATE OF OFFENSE (MM DD YYYY)
	-					
129. STATE STATUTE	130. CHARGE DESC	RIPTION		131. SEVERITY	132. COUNTS	133. DATE OF OFFENSE (MM DD YYYY)
134. STATE STATUTE	135. CHARGE DESC	CRIPTION		136. SEVERITY	137. COUNTS	[38. DATE OF OFFENSE (MM DD YYYY)
139. STATE STATUTE	140. CHARGE DESC	CRIPTION		141. SEVERITY	142. COUNTS	143. DATE OF OFFENSE (MM DD YYYY)
NA ADDITIONAL INTORMATION UNASIGEOR CAUTIO						

# I.2 FBI Applicant Card



# I.3 FBI Palm Print Card FD-884



FO-884 (10-30-98) G2OV U.S. GOVERNMENT PRINTING OFFICE: 1000-010-11260073

FEDERAL BUREAU OF INVESTIGATION, UNITED STATES DEPARTMENT OF JUSTICE 1000 CUSTER HOLLOW ROAD, CLARKSBURG, WEST VIRGINIA 26306

THUMB	MDEX	MIDDLE	RING	LITTLE