CABLE RACK, CHANNEL TYPE, WITH 1-1/2" & 2" SOLID OR TUBULAR SIDE BAR

www.eNewton.com

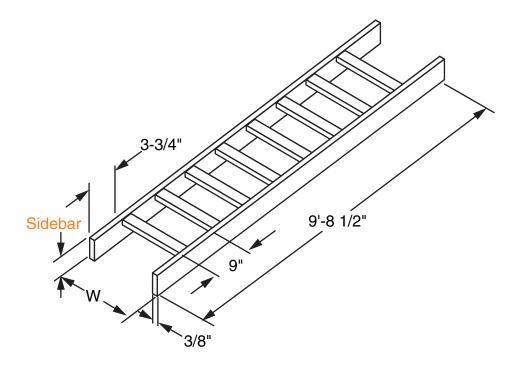
Modified:12/19/2018

Phone: (919) 575-6426

Fax: (919) 575-4708

AKA: ladder rack, ladder tray, cable tray

Description: Typically used to manage copper wire and fiber cable in a data or telecommunication environment.





Reinforcement on 25", 27", 30" and 36" wide cable rack

Notes:

- XX = finish code; standard finish, XX = 30.
- Certified as meeting National Electric Code (NEC) requirements for use as an equipment grounding conductor [NEC article 318-7; table 318-7 (b) (2)]; file number E112147 Certification label must not be removed
- Material: steel 1-1/2". Solid side bar Equipment Grounding Conductor (EGC) cross-section equals 1.12 Square inches 1-1/2" tubular side bar EGC Cross-section equals 0.45 Square inches.

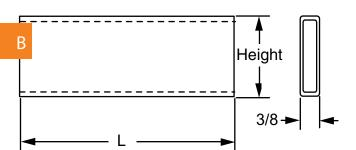
1-1/2" Sidebar Ordering Table

,		
Solid	Tubular	W
00200301xx	00200316xx	5″
00200302xx	00200317xx	6″
00200303xx	00200318xx	9″
00200304xx	00200319xx	10″
00200305xx	00200320xx	11″
00200306xx	00200321xx	12″
00200307xx	00200322xx	15″
00200308xx	00200323xx	18″
00200309xx	00200324xx	20″
00200310xx	00200325xx	21″
00200311xx	00200326xx	24″
00200312xx	00200327xx	25″
00200313xx	00200328xx	27″
00200314xx	00200329xx	30″
00200315xx	00200330xx	36″

2" Sidebar Ordering Table

- Jimenui Gimeinig impie			
Solid	Tubular	W	
00200331xx	00200346xx	5″	
00200332xx	00200347xx	6″	
00200333xx	00200348xx	9″	
00200334xx	00200349xx	10″	
00200335xx	00200350xx	11″	
00200336xx	00200351xx	12″	
00200337xx	00200352xx	15″	
00200338xx	00200353xx	18″	
00200339xx	00200354xx	20″	
00200340xx	00200355xx	21″	
00200341xx	00200356xx	24″	
00200342xx	00200357xx	25″	
00200343xx	00200358xx	27″	
00200344xx	00200359xx	30″	
00200345xx	00200360xx	36″	

END CLOSING TUBING Modified:09/22/2009



Phone: (919) 575-6426

Fax: (919) 575-4708 www.eNewton.com

Notes:

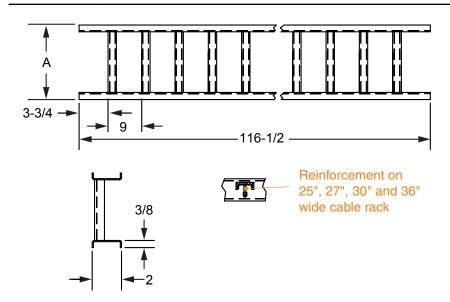
• Finish is zinc plated and gold chromate.

	1-1/2″	2″	length
	0021020110	0021021610	5″
	0021020210	0021021710	6″
4	0021020310	0021021810	9″
able	0021020410	0021021910	10″
Ordering Table	0021020510	0021022010	11″
erir	0021020610	0021022110	12″
oro	0021020710	0021022210	15″
	0021020810	0021022310	18″
	0021020910	0021022410	20″
	0021021010	0021022510	21″
	0021021110	0021022610	24″
	0021021210	0021022710	37″
	0021021310	0021022810	45″
	0021021410	0021022910	46″
	0021021510	0021023010	48″

CABLE RACK, 2" CHANNEL TYPE SIDE RAILS

Modified:07/18/2014

W



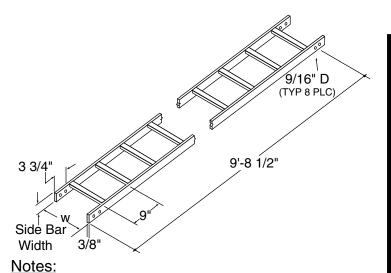
Ordering Table Part Number

Part Number	VV
21151701xx	5"
21151702xx	6"
21151703xx	9"
21151704xx	10"
21151705xx	11"
21151706xx	12"
21151707xx	15"
21151708xx	18"
21151709xx	20"
21151710xx	21"
21151711xx	24"
21151712xx	25"
21151713xx	27"
21151714xx	30"
21151715xx	36"

NEWTON INSTRUMENT COMPANY

CABLE RACK, CHANNEL TYPE

Modified:09/24/2010



21566201xx	5″
21566202xx	6″
21566203xx	9″
21566204xx	10″
21566205xx	11″
21566206xx	12″
21566207xx	15″
21566208xx	18″
21566209xx	20″
21566210xx	21″
21566211xx	24″
21566212xx	25″
21566213xx	27″
21566214xx	30″
21566215xx	36″
	21566202xx 21566203xx 21566204xx 21566205xx 21566206xx 21566207xx 21566209xx 21566210xx 21566211xx 21566212xx 21566212xx 21566212xx

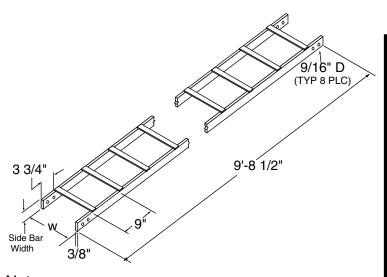
	part number	width
	21566301xx	5″
	21566302xx	6″
	21566303xx	9″
4	21566304xx	10″
able	21566305xx	11″
2″side bar Ordering Ta	21566306xx	12″
erir	21566307xx	15″
Oro	21566308xx	18″
bar	21566309xx	20″
ide	21566310xx	21″
2″s	21566311xx	24″
	21566312xx	25″
	21566313xx	27″
	21566314xx	30″
	21566315xx	36″

CABLE RACK, BAR TYPE

24" And above have reinforced cross bar

XX= finish code.

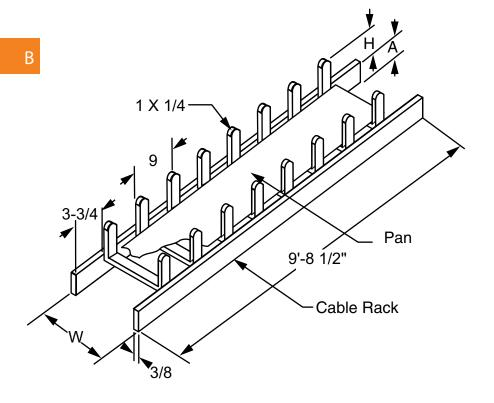
Modified:09/24/2010



	part number	width
	21566001xx	5″
	21566002xx	6″
	21566003xx	9″
ole	21566004xx	10″
1-1/2″side bar Ordering Table	21566005xx	11″
ring	21566006xx	12″
rde	21566007xx	15″
ar O	21566008xx	18″
e b	21566009xx	20″
sid	21566010xx	21″
1/2′	21566011xx	24″
÷	21566012xx	25″
	21566013xx	27″
	21566014xx	30″
	21566015xx	36″

	part number	width
	21566101xx	5″
	21566102xx	6″
	21566103xx	9″
4	21566104xx	10″
able	21566105xx	11″
J G	21566106xx	12″
eri	21566107xx	15″
Ö	21566108xx	18″
2 side bar Ordering Table	21566109xx	20″
de	21566110xx	21″
2.5	21566111xx	24″
	21566112xx	25″
	21566113xx	27″
	21566114xx	30″
	21566115xx	36″

- XX= finish code.
- 24" And above have reinforced cross bar



1-1/2" Side Bar Ordering Table

Part Number	Width	Height
00200401xx	5″	5″
00200402xx	6″	5″
00200403xx	10″	8″
00200404xx	12″	8″
00200405xx	15″	8″
00200406xx	18″	8″
00200407xx	22″	8″
00200408xx	24″	8″
00200409xx	30″	8″
00200410xx	36″	8″

2" Side Bar Ordering Table

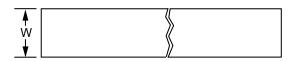
Part Number	Width	Height
00200421xx	5″	5″
00200422xx	6″	5″
00200423xx	10″	8″
00200424xx	12″	8″
00200425xx	15″	8″
00200426xx	18″	8″
00200427xx	22″	8″
00200428xx	24″	8″
00200429xx	30″	8″
00200430xx	36″	8″

- XX = finish code; standard finish, XX = 30.
- Order cable rack and cable rack pan separately
- Certified as meeting National Electric Code (NEC) requirements for use as an equipment grounding conductor [NEC article 318-7; table 318-7 (b) (2)]; file number E112147.
 Certification label must not be removed.
- Material: steel 1-1/2" Solid side bar Equipment Grounding Conductor (EGC) cross-section equals 1.12 Square inches.

NEWTON[°] INSTRUMENT COMPANY

CABLE RACK PANS -- .028 THICK, KYDEX

Sales Sheet Modified:01/07/2019



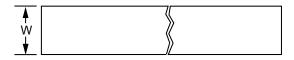
Note

10 Ft. Length Kydex PVC material is rated U. L. 94 V-0 and has a minimum oxygen index rating of 29

Ordering Table

Part Number	Width	CR Size	Color
0020043100	3-1/2	5″	Grey
0020043200	4-1/2	6″	Grey
0020043300	8-1/2	10″	Grey
0020043400	10-1/2	12″	Grey
0020043500	13-1/2	15″	Grey
0020043600	16-1/2	18″	Grey
0020043700	20-1/2	22″	Grey
0020043800	22-1/2	24″	Grey
0020043900	28-1/2	30″	Grey
0020044000	34-1/2	36″	Grey
0020045100	3-1/2	5″	Orange
0020045200	4-1/2	6″	Orange
0020045300	8-1/2	10″	Orange
0020045400	10-1/2	12″	Orange
0020045500	13-1/2	15″	Orange
0020045600	16-1/2	18″	Orange
0020045700	20-1/2	22″	Orange
0020045800	22-1/2	24″	Orange
0020045900	28-1/2	30″	Orange
0020046000	34-1/2	36″	Orange

CABLE RACK PANS -- 028 THICK, KYDEX, ODD SIZES



Note:

 10 Ft. Length Kydex PVC material is rated U. L. 94 V-0 and has a minimum oxygen index rating of 29.

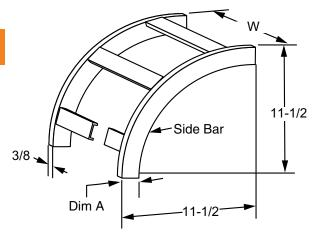
Ordering Table

Part Number	Width	CR Size	Color
0020049100	18-1/2	20	Grey
0020049200	23-1/2	25	Grey
0020049300	18-1/2	20	Orange
0020049400	23-1/2	25	Orange

Phone: (919) 575-6426

Fax: (919) 575-4708

www.eNewton.com



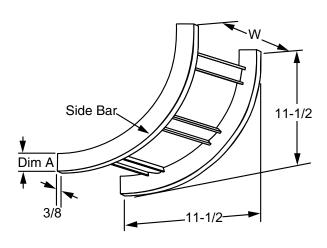
	1-1/2" side bar (A)	2" side bar (A)	width (w)
	00200701xx	00200716xx	5″
	00200702xx	00200717xx	6″
4	00200703xx	00200718xx	9″
Ordering Table	00200704xx	00200719xx	10″
T GC	00200705xx	00200720xx	11″
eri	00200706xx	00200721xx	12″
Orc	00200707xx	00200722xx	15″
	00200708xx	00200723xx	18″
	00200709xx	00200724xx	20″
	00200710xx	00200725xx	21″
	00200711xx	00200726xx	24″
	00200712xx	00200727xx	25″
	00200713xx	00200728xx	27″
	00200714xx	00200729xx	30″
	00200715xx	00200730xx	36″

Notes:

- XX = finish code; standard finish, XX = 30.
- Certified as meeting National Electric Code (NEC) requirements for use as an Equipment Grounding Conductor [NEC article 318-7; table 318-7 (b)
 (2)]. Certification label must not be removed.
- Material: steel 1-1/2" Solid side bar equipment grounding conductor (EGC) cross-section equals 1.12 square inches 2" Solid side bar Equipment Grounding Conductor (EGC) cross-section equals 1.50 Square inches.

CABLE RACK, 90° INSIDE BEND, CHANNEL TYPE

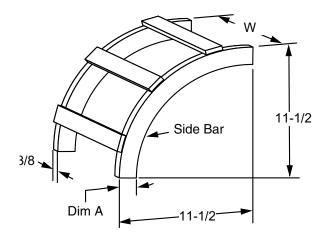
Modified:09/22/2009



	1-1/2" side bar (A)	2" side bar (A)	width (w)
	00200801xx	00200816xx	5″
	00200802xx	00200817xx	6″
4	00200803xx	00200818xx	9″
Table	00200804xx	00200819xx	10″
	00200805xx	00200820xx	11″
Ordering	00200806xx	00200821xx	12″
Orc	00200807xx	00200822xx	15″
	00200808xx	00200823xx	18″
	00200809xx	00200824xx	20″
	00200810xx	00200825xx	21″
	00200811xx	00200826xx	24"
	00200812xx	00200827xx	25″
	00200813xx	00200828xx	27″
	00200814xx	00200829xx	30″
	00200815xx	00200830xx	36″

- XX = finish code; standard finish, XX = 30.
- Certified as meeting National Electric Code (NEC) requirements for use as an Equipment Grounding Conductor [NEC article 318-7; table 318-7 (b)
 (2)]. Certification label must not be removed.
- Material: steel 1-1/2" Solid side bar equipment grounding conductor (EGC) cross-section equals 1.12 square inches 2" Solid side bar Equipment Grounding Conductor (EGC) cross-section equals 1.50 Square inches.





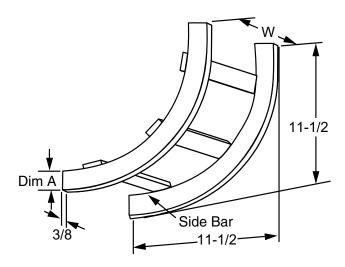
	1-1/2" side bar (A)	2" side bar (A)	width (w)
	00200501xx	00200516xx	5″
	00200502xx	00200517xx	6″
4)	00200503xx	00200518xx	9″
able	00200504xx	00200519xx	10″
Ordering Table	00200505xx	00200520xx	11″
erir	00200506xx	00200521xx	12″
Ord	00200507xx	00200522xx	15″
	00200508xx	00200523xx	18″
	00200509xx	00200524xx	20″
	00200510xx	00200525xx	21″
	00200511xx	00200526xx	24"
	00200512xx	00200527xx	25″
	00200513xx	00200528xx	27″
	00200514xx	00200529xx	30″
	00200515xx	00200530xx	36″

Notes:

- XX = finish code; standard finish, XX = 30.
- Certified as meeting National Electric Code (NEC) requirements for use as an Equipment Grounding Conductor [NEC article 318-7; table 318-7
 (b) (2)]. Certification label must not be removed.
- Material: steel 1-1/2" Solid side bar equipment grounding conductor (EGC) cross-section equals 1.12 square inches 2" Solid side bar Equipment Grounding Conductor (EGC) cross-section equals 1.50 Square inches.

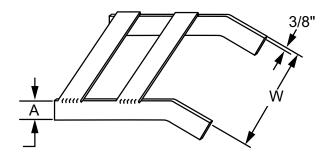
CABLE RACK, 90° INSIDE BEND, BAR TYPE

Modified:09/22/2009



	1-1/2" side bar (A)	2" side bar (A)	width (w)
	00200601xx	00200616xx	5″
	00200602xx	00200617xx	6″
	00200603xx	00200618xx	9″
able	00200604xx	00200619xx	10″
Ordering Table	00200605xx	00200620xx	11″
erir	00200606xx	00200621xx	12″
Ord	00200607xx	00200622xx	15″
	00200608xx	00200623xx	18″
	00200609xx	00200624xx	20″
	00200610xx	00200625xx	21″
	00200611xx	00200626xx	24″
	00200612xx	00200627xx	25″
	00200613xx	00200628xx	27″
	00200614xx	00200629xx	30″
	00200615xx	00200630xx	36″

- XX = finish code; standard finish, XX = 30.
- Certified as meeting National Electric Code (NEC) requirements for use as an Equipment Grounding Conductor [NEC article 318-7; table 318-7 (b)
 (2)]. Certification label must not be removed.
- Material: steel 1-1/2" Solid side bar equipment grounding conductor (EGC) cross-section equals 1.12 square inches 2" Solid side bar Equipment Grounding Conductor (EGC) cross-section equals 1.50 Square inches.



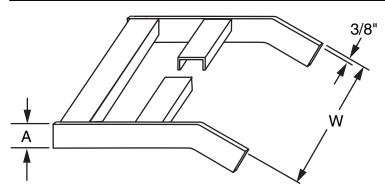
	1-1/2" side bar (A)	2" side bar (A)	width (w)
	00200901xx	00200916xx	5″
	00200902xx	00200917xx	6″
4)	00200903xx	00200918xx	9″
able	00200904xx	00200919xx	10″
Ordering Table	00200905xx	00200920xx	11″
eri	00200906xx	00200921xx	12″
Öre	00200907xx	00200922xx	15″
	00200908xx	00200923xx	18″
	00200909xx	00200924xx	20″
	00200910xx	00200925xx	21″
	00200911xx	00200926xx	24″
	00200912xx	00200927xx	25″
	00200913xx	00200928xx	27″
	00200914xx	00200929xx	30″
	00200915xx	00200930xx	36″

Notes:

- XX = finish code; standard finish, XX = 30.
- Certified as meeting National Electric Code (NEC) requirements for use as an equipment grounding conductor [NEC article 318-7; table 318-7 (b) (2)]; file number E112147. Certification label must not be removed.
- Material: steel 1-1/2" Solid side bar Equipment Grounding Conductor (EGC) cross-section equals 1.12 Square inches.

CABLE RACK, 300 DROP OFF, CHANNEL TYPE

Modified:03/25/2014



Notes

- XX = finish code; standard finish, XX = 30.
- Certified as meeting National Electric Code (NEC) requirements for use as an equipment grounding conductor [NEC article 318-7; table 318-7 (b) (2)]; file number E112147. Certification label must not be removed.
- Material: steel 1-1/2" Solid side bar Equipment Grounding Conductor (EGC) cross-section equals 1.12 Square inches.

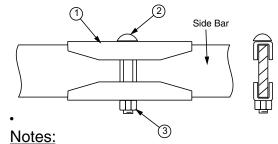
1-1/2" side bar (A)	2" side bar (A)	Width (W)
00201001xx	00201016xx	5″
00201002xx	00201017xx	6″
00201003xx	00201018xx	9″
00201004xx	00201019xx	10″
00201005xx	00201020xx	11″
00201006xx	00201021xx	12″
00201007xx	00201022xx	15″
00201008xx	00201023xx	18″
00201009xx	00201024xx	20″
00201010xx	00201025xx	21″
00201011xx	00201026xx	24″
00201012xx	00201027xx	25″
00201013xx	00201028xx	27″
00201014xx	00201029xx	30″
00201015xx	00201030xx	36″

Ordering Table

Modified:11/04/2009

JUNCTIONING OF SIDE BAR (SINGLE)





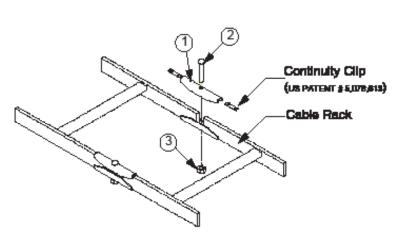
	item	qty.	description
st	1	2	splice clamp
tock List	2	1	3/8"-16 bolt
toc	3	1	3/8"-16 nut
S			

	part number	side bar
e e	0020110010	1-1/2″
g Table	0020110110	2″
Ordering ⁻		
ō		

Finish is zinc plated and gold chromate.

CABLE RACK JUNCTION (SET)

Modified:03/08/2017



	Part Number	Side Bar	Continuity Clip
ole	0020120010	1-1/2″	0
Table	0020120110	2″	0
ing	0020120210	1-1/2″	4
Ordering	0020120310	2″	4
ō			

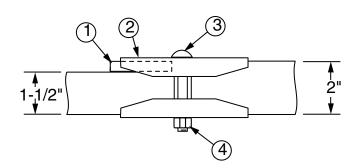
	Item	Qty.	Description
st	1	4	splice clamp
k List	2	2	3/8"-16 bolt
tock	3	2	3/8"-16 nut
S			

Notes:

- Finish is zinc plated and gold chromate.
- Scratch or break paint beneath clip to assure that continuity clip makes contact with metal.

JUNCTIONING OF SIDE BARS OF DIFFERENT HEIGHT

Sales Sheet Modified:01/27/2016



Ordering Table

Part Number

0020360010

Stock List

ltem	QTY	Description
1	1	Filler
2	2	Splice Clamp
3	1	Bolt
4	1	Nut

Finish is zinc plated and gold chromate.

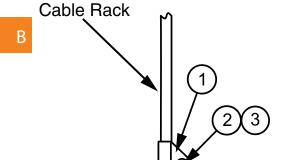


www.eNewton.com JUNCTIONING OF RIGHT ANGLE SIDE BAR (SINGLE)

Phone: (919) 575-6426

Fax: (919) 575-4708

Modified:11/04/2009



	part number	side bar
D	0020130010	1-1/2″
Ordering	0020130110	2″
Jrde		

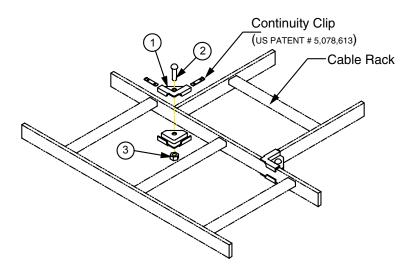
	item	qty.	description
st	1	2	corner clamp
tock List	2	1	3/8"-16 bolt
toc	3	1	3/8"-16 nut
S			

Notes:

Finish is zinc plated and gold chromate.

CONNECTING TWO CABLE RACKS BY "T" JUNCTION (SET)

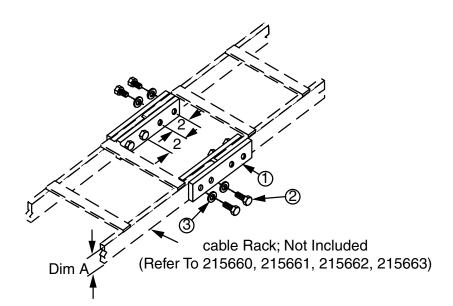
Modified:04/23/2013



	Part Number	Side Bar	Continuity Clips
e le	0020140010	1-1/2″	0
Table	0020140110	2″	0
Ordering	0020140210	1-1/2″	4
rde	0020140310	2″	4
ō			

	Item	Qty.	Description
st	1	4	corner clamp
k List	2	2	3/8"-16 bolt
Stock	3	2	3/8"-16 nut
S			

- Finish is zinc plated and gold chromate.
- Scratch or break paint beneath clip to assure that continuity clip makes contact with metal.





Part Number	Α
21566601xx	1-1/2″
21566602xx	2″

Stock List

Item	QTY	Description
1	4	Bracket
2	8	3/8″-16 X 1-1/4″ HHCS
3	8	3/8" External Tooth Lock Washer



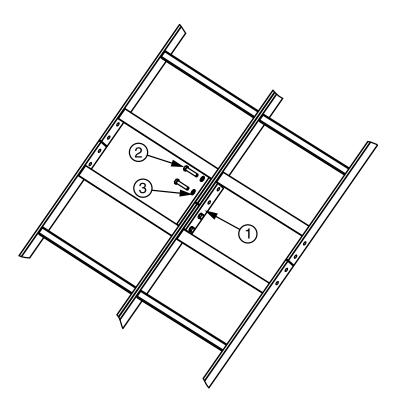
Part Number	Α
21566603xx	1-1/2″
21566604xx	2″

Stock List

Item	QTY	Description
1	2	Bracket
2	4	3/8″-16 X 1-3/4″ HHCS
3	4	3/8″ External Tooth Lock Washer

Notes:

• XX = finish code; standard finish, xx = 30.



T-JUNCTION FOR 1-1/2"TO 2" CABLE RACK

1-1/2 CA. RACK SIDE BAR

2" CA. RACK SIDE BAR

Ordering Table

Part Number

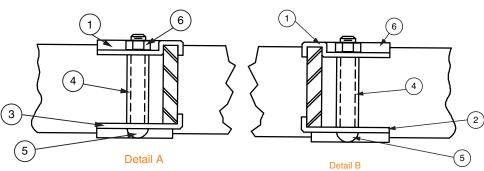
2094630010

Stock List

ltem	QTY	Description
1	2	corner clamp
2	1	R.H. transition clamp
3	1	L.H. transition clamp
4	2	spacer sleeves
5	2	3/8″-16 x 1-11/16″ conn. bolt
6	2	3/8″-16 nut

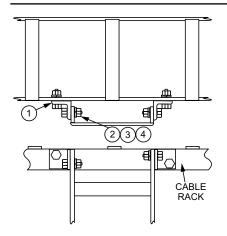
Note:

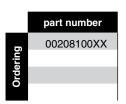
Finish is zinc plated and gold chromate.



ATTACHING VERTICAL CABLE RACK TO 1 SIDE BAR OF HORIZONTAL CABLE RACK

Modified:09/22/2009



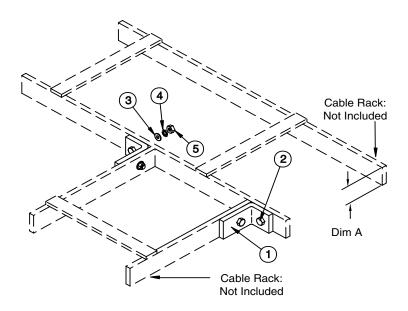


	item	qty.	description
ist	1	2	angle support
κLi	2	4	3/8"-16 x 1-1/4" hhcs
Stoc	3	4	3/8" lock washer
S	4	4	3/8″-16 nut

Notes:

Finish is zinc plated and gold chromate.

RIGID TEE JUNCTION KIT



	Part #	Α
D	20914501xx	1-1/2″
Ordering	20914502xx	2″
Orde		
0		

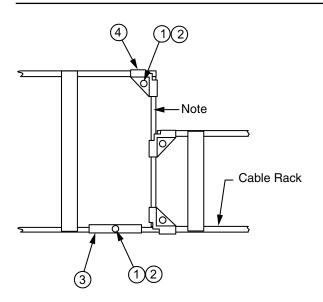
	Item	Qty	Description
	1	2	angle bracket
List	2	4	3/8"-16 x 1-1/2" hhcs
Stock List	3	4	3/8" flat washer
Sto	4	4	3/8" external tooth lock washer
	5	4	3/8"-16 hex nut

Notes:

- Angle bracket material is 1/2" x 3/8" x dim a steel.
- XX= finish code.
- 20914501xx is for cable rack with 1-1/2" side bar; 20914502xx is for cable rack with 2" side bar.

JOINING CABLE RACKS OF DIFFERENT WIDTHS IN SAME PLANE

Modified:10/15/2009



	part number	side bar
6	0020150010	1-1/2″
Ordering	0020150110	2″
ğ		

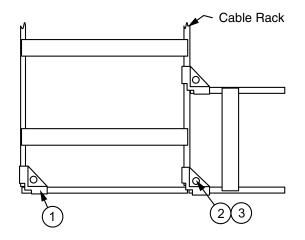
	item	qty.	description
st	1	4	3/8″-16 hhn
stock List	2	4	3/8"-16 connector bolt
toc	3	2	cable rack splice
S	4	6	corner clamp

- Finish is zinc plated and gold chromate. Not included; refer to 002085.



MAKING 90° TURN AND JUNCTIONING CABLE RACK





	part number	side bar
5	0020170010	1-1/2″
rdering	0020170110	2″
Örd		
0		

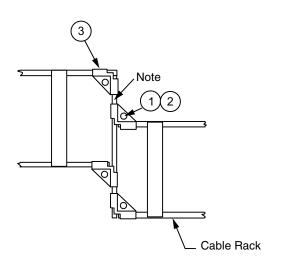
	item	qty.	description
st	1	6	corner clamp
k List	2	3	3/8"-16 bolt
Stock	3	3	3/8"-16 nut
S			

Notes:

Finish is zinc plated and gold chromate.

SMALL OFFSET LESS THAN WIDTH OF CABLE RACK AND IN SAME PLANE

Modified:10/14/2009



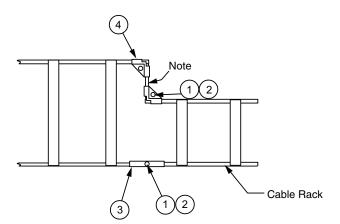
	part number	side bar
5	0020190010	1-1/2″
ering	0020190110	2″
Orde		

	item	qty.	description
st	1	4	3/8"-16 hhn
k List	2	4	3/8"-16 connector bolt
Stock	3	8	corner clamp
S			

- Finish is zinc plated and gold chromate.
- Not included; refer to 002086.

JOINING TWO CABLE RACKS OF UNEQUAL WIDTH

Modified:10/15/2009



	part number	side bar
ole .	0020230010	1-1/2″
rdering Table	0020230110	2″
ring		
rde		
0		

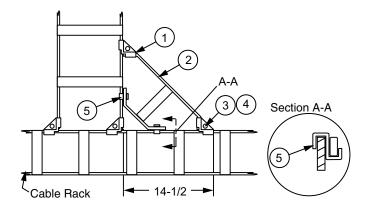
	item	qty.	description
st	1	3	3/8"-16 hhn
Stock List	2	3	3/8"-16 connector bolt
toc	3	2	cable rack splice
S	4	4	corner clamp

- Finish is zinc plated and gold chromate.
- Not included; refer to 002086.



CORNER BRACE AT TURN OR INTERSECTION

Modified:09/22/2009



	part number	side bar
6	00202400xx	1-1/2″
Ordering	00202401xx	2″
Ord		

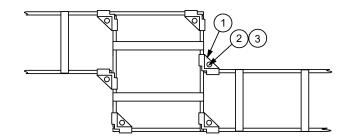
	item	qty.	description
st	1	8	corner clamp
Stock List	2	1	brace
toc	3	4	3/8"-16 bolt
S	4	4	3/8"-16 nut
	5	2	S-clip

Notes:

XX = finish code; standard finish, XX = 30.

LARGE OFFSET LESS THAN WIDTH OF CABLE RACK IN SAME PLANE

Modified:09/22/2009



	part number	side bar
ole	0020250010	1-1/2″
Table	0020250110	2″
Ordering		
rde		
0		

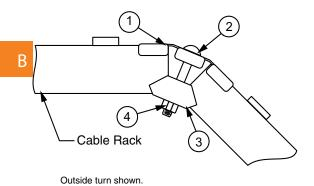
	item	qty.	description
st	1	12	corner clamp
k List	2	6	3/8"-16 bolt
tock	3	6	3/8"-16 nut
S			

Notes:

• Finish is zinc plated and gold chromate.



45° EDGE CLAMP USED FOR INSIDE OR OUTSIDE TURN



	Part Number	Side Bar	Turn
5	0020270010	1-1/2″	outside
ərin	0020270110	2″	outside
Ordering	0020280010	1-1/2"	inside
	0020280110	2″	inside

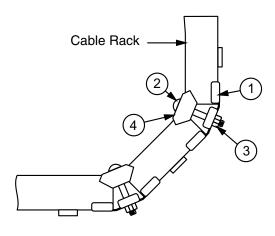
	Item	Qty.	Description
st	1	2	45° clamp
k List	2	2	3/8"-16 x 2-3/8" bolt
tock	3	2	edge clamp
S	4	2	3/8"-16 nut

Notes:

Finish is zinc plated and gold chromate.

90° INSIDE OR OUTSIDE TURN USING 45° CLAMPS

Modified:10/08/2009



Inside	turn	shown	
--------	------	-------	--

	Part Number	Side Bar	Turn
e e	0020290010	1-1/2″	inside
Table	0020290110	2″	inside
ring	0020300010	1-1/2″	outside
rde	0020300110	2″	outside
0			

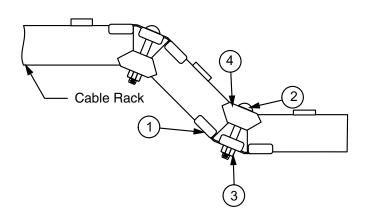
	Item	Qty.	Description
st	1	4	45° clamp
k List	2	4	3/8"-16 x 2-3/8" bolt
Stock	3	4	3/8"-16 nut
S	4	4	edge clamp

Notes:

- Finish is zinc plated and gold chromate.
- · Inside turn shown.

CABLE RACK ELEVATION RISER

Modified:09/22/2009



	part number	side bar
5	0020310010	1-1/2″
ering	0020310110	2″
Orde		

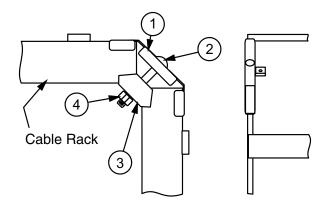
	item	qty.	description
ts.	1	4	45° clamp
k List	2	4	3/8"-16 x 2-3/8" bolt
Stock	3	4	3/8"-16 nut
S	4	4	edge clamp

Notes:

Finish is zinc plated and gold chromate.



90° OUTSIDE TURN Modified:09/22/2009



	part number	side bar
ole .	0020320010	1-1/2″
Table	0020320110	2″
rdering		
ge		
0		

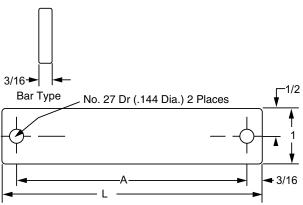
	item	qty.	description
ist	1	2	90° clamp
κLi	2	2	3/8"-16 x 2-3/8" bolt
toc	3	2	edge clamp
S	4	2	3/8"-16 nut

Notes:

- Finish is zinc plated and gold chromate. For strap, bar type, refer to 002079.
- For strap, channel type, refer to 002080.

STRAP, BAR TYPE 1"X 3/16"HRS

Modified:10/14/2009



3/16→		- 1/2
Bar Type No. 27 Dr (.144 Dia.) 2 Places		↓ 1/2
	 	↑ ↑ ↑
A	<u> </u>	→ 3/16

- XX = finish code; standard finish, XX = 30.
 Only works with 002032 and 002035 seriers kits,

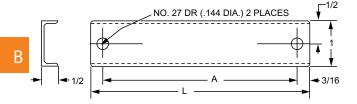
	part number	L	Α	CR width
	00207901xx	3-7/8″	3-1/2″	5″
	00207902xx	4-7/8″	4-1/2"	6″
a	00207903xx	7-7/8″	7-1/2″	9″
Ordering Table	00207904xx	8-7/8"	8-1/2"	10″
T Gr	00207905xx	9-7/8"	9-1/2"	11″
erir	00207906xx	10-7/8″	10-1/2″	12″
Ord	00207907xx	13-7/8″	13-1/2″	15″
	00207908xx	16-7/8″	16-1/2″	18″
	00207909xx	18-7/8″	18-1/2″	20″
	00207910xx	19-7/8″	19-1/2″	21″
	00207911xx	22-7/8"	22-1/2″	24″
	00207912xx	23-7/8"	23-1/2″	25″
	00207913xx	25-7/8"	25-1/2″	27″
	00207914xx	28-7/8"	28-1/2″	30″

	item	qty.	description
< List	1	1	strap
	2	2	3/32" dia x 3/4" cotter pin
Stock			
S			



STRAP, CHANNEL TYPE 1"X 1/2"X 1/8"HRS

Modified:10/14/2009



	item	qty.	description
st	1	1	strap
Stock Lis	2	2	3/32" dia x 3/4" cotter pin
toc			
S			

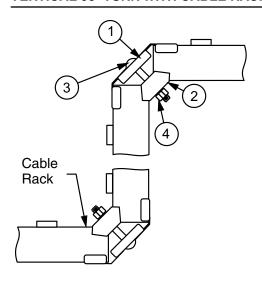
Notes:

- XX = finish code; standard finish, XX = 30.
- Only works with 002032 and 002035 seriers kits,

part number L Α CR width 00208001xx 3-7/8" 3-1/2" 5″ 00208002xx 4-7/8" 4-1/2" 6″ 00208003xx 7-7/8" 7-1/2" 9" 00208004xx 8-7/8" 8-1/2" 10" 11" 00208005xx 9-7/8" 9-1/2" 00208006xx 10-7/8" 10-1/2" 12" 00208007xx 13-7/8" 13-1/2" 15" 00208008xx 16-7/8" 16-1/2" 18" 00208009xx 18-7/8" 18-1/2" 20" 19-7/8" 19-1/2" 00208010xx 21" 22-1/2" 00208011xx 22-7/8" 24" 23-7/8" 23-1/2" 25" 00208012xx 00208013xx 25-7/8" 25-1/2" 27" 00208014xx 28-7/8" 28-1/2" 30"

VERTICAL 90° TURN WITH CABLE RACK

Modified:09/22/2009



	part number	side bar
e e	0020350010	1-1/2″
Table	0020350110	2″
rdering		
rde		
0		

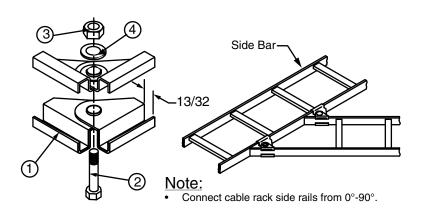
		item	qty.	description
	st	1	4	90° clamp
(List	2	4	edge clamp	
	Stock	3	4	3/8"-16 x 2-3/8" bolt
	S	4	4	3/8"-16 nut

Notes:

• Finish is zinc plated and gold chromate.

ADJUSTABLE CORNER ASSEMBLY

Modified:03/10/2011



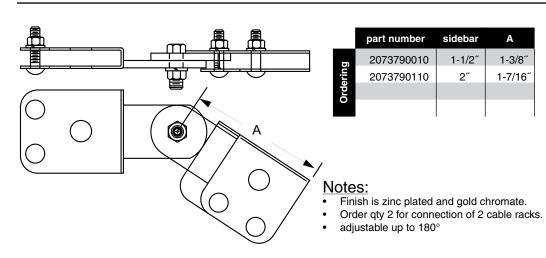
	part number	side bar
ole	2105000110	1-1/2″
Table	2105000210	2″
ering		
rde		
0		

	item	qty.	description
Stock List	1	4	bracket
	2	4	3/8"-16 x 2-3/8" hhcs
	3	2	3/8"-16 hex nut
	4	4	3/8"-16 lock washer



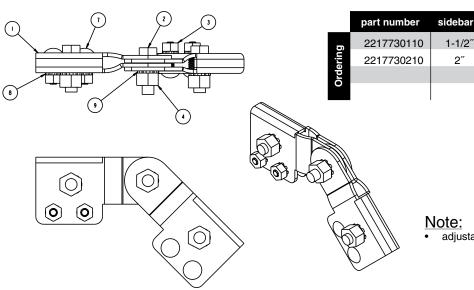
PIVOT ASSEMBLY, HORIZONTAL TO VERTICAL IN-LINE SPLICE (SINGLE)

Modified:03/10/2011



	Item	Qty	Description
Ħ	1	1	clamp assembly
k List	2	1	clamp assembly
Stock L	3	4	carriage bolt
S	4	4	1/4 lock washer
	5	4	1/4"-20 hex nut
	6	1	3/8"-16 hhcs
	7	1	3/8"-16 hex nut
	8	1	3/8" lock washer

Modified:11/04/2009



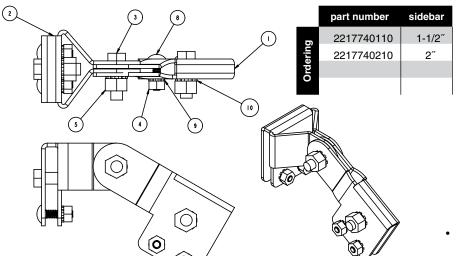
	Item	Qty	Description
	1	4	pivot clamp
	2	6	3/8"-16 x 1-1/4" hhcs
	3	8	1/4"-20 hhn
List	4	6	3/8"-16 hex nut
Stock List	5	8	1/4" lock washer
Stc	6	6	3/8" lock washer
	7	8	carriage bolt 1/4"-20 x 1"
	8	8	1/4" external tooth washer
	9	6	3/8" external tooth washer

adjustable up to 180°

T-PIVOT CLAMP ASSEMBLY (SET)

INLINE PIVOT CLAMP ASSEMBLY (SET)

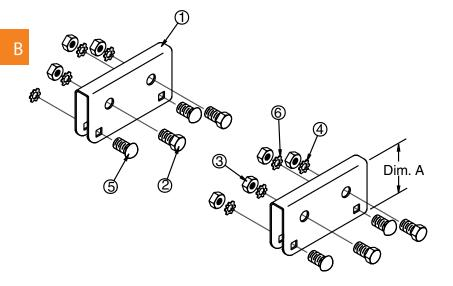
Modified:11/04/2009



	Item	Qty	Description
	1	2	pivot clamp
	2	2	T-pivot clamp
	3	6	3/8"-16 x 1-1/4" hhcs
st	4	8	1/4"-20 hhn
Stock List	5	6	3/8"-16 hex nut
itoc	6	8	1/4" lock washer
U,	7	6	3/8" lock washer
	8	8	carriage bolt 1/4"-20 x 1"
	9	8	1/4" external tooth washer
	10	6	3/8" external tooth washer

adjustable up to 180°

RIGID SPLICE FOR CABLE RACK



	Part #	Α
D	20914600xx	1-1/2″
Ordering	20914601xx	2″
Orde		

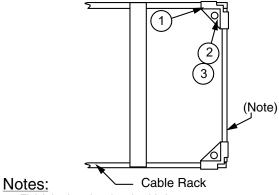
	Item	Qty	Description	
	1	2	splice bracket	
	2	4	3/8"-16 hhcs	
ist	3	4	3/8"-16 hex nut	
Stock List	4	4	3/8" external tooth lock washer	
Sto	5	4	1/4"-20 x 1" carriage bolt	
	6	4	1/4" external washer	
	7	4	1/4"-20 hex nut	

Notes:

- Splice bracket material is 16 ga. Steel.
- Finish is zinc plated with gold chromate, finish code 10.

CLOSING END OF CABLE RACK

Modified:09/22/2009



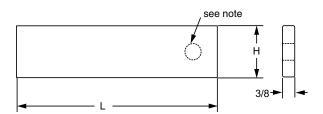
- Finish is zinc plated and gold chromate.
- Not included; refer to 002085.

	part number	CR sidebar
able	0020160010	1-1/2″
Tak	0020160110	2″
ing		
rdering		
Ō		

	Item	Qty	Description
st	1	4	corner clamp
Stock List	2	2	3/8"-16 bolt
toc	3	2	3/8"-16 nut
S			

NEWTON INSTRUMENT COMPANY

END CLOSING BAR Modified:01/23/2017



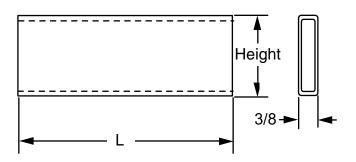
Notes:

- XX = finish code; standard finish, XX = 30.
- Bar may contain end hole(s) depending on length and finish.
- Use 002014xxxx hardware when mounting or assembling to cable rack.

	1-1/2″	2″	CR width	L
	00208501xx	00208515xx	5″	4-3/4"
	00208502xx	00208516xx	6″	5-3/4"
	00208503xx	00208517xx	9″	8-3/4"
Table	00208504xx	00208518xx	10″	9-3/4"
T Gr	00208505xx	00208519xx	11″	10-3/4"
Ordering	00208506xx	00208520xx	12″	11-3/4″
oro	00208507xx	00208521xx	15″	14-3/4″
	00208508xx	00208522xx	18″	17-3/4″
	00208509xx	00208523xx	20″	19-3/4"
	00208510xx	00208524xx	21″	20-3/4"
	00208511xx	00208525xx	24″	23-3/4"
	00208512xx	00208526xx	25″	24-3/4"
	00208513xx	00208527xx	27″	26-3/4"
	00208514xx	00208528xx	30″	29-3/4"
	20237920xx	20166325xx	36″	35-3/4"

END CLOSING TUBING

Modified:09/22/2009



Notes:

Finish is zinc plated and gold chromate.

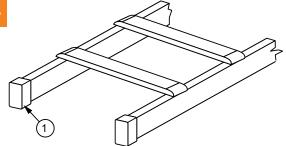
1-1/2″	2″	length
0021020110	0021021610	5″
0021020210	0021021710	6″
0021020310	0021021810	9″
0021020410	0021021910	10″
0021020510	0021022010	11″
0021020610	0021022110	12″
0021020710	0021022210	15″
0021020810	0021022310	18″
0021020910	0021022410	20″
0021021010	0021022510	21″
0021021110	0021022610	24″
0021021210	0021022710	37″
0021021310	0021022810	45″
0021021410	0021022910	46″
0021021510	0021023010	48″
	0021020110 0021020210 0021020310 0021020410 0021020510 0021020610 0021020710 0021020810 0021020910 0021021010 0021021110 0021021210 0021021310 0021021410	0021020110 0021021610 0021020210 0021021710 0021020310 0021021810 0021020410 0021021910 0021020510 0021022010 0021020610 0021022110 0021020710 0021022210 0021020810 0021022310 0021020910 0021022410 0021021010 0021022510 0021021110 0021022610 0021021210 0021022710 0021021310 0021022810 0021021410 0021022910



RUBBER FINISHING CAP FOR CABLE RACK

Modified:09/22/2009

В



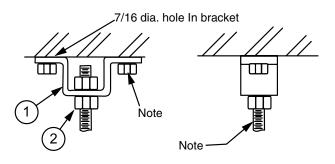
	part number	CR sidebar
able	0021170000	1-1/2″
	0021170100	2″
rdering		
rde		
0		

Notes:

- Material is black abs rubber, 50 durometer.
- · Two caps included.

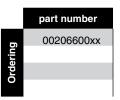
CEILING HANGER BRACKET

Modified:10/08/2009



Notes:

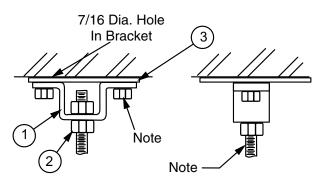
- XX = finish code; standard finish, XX = 30.
- Ceiling attachment hardware not included; refer to hardware section for available options.
- Not included; refer to 003022 for required threaded rod.



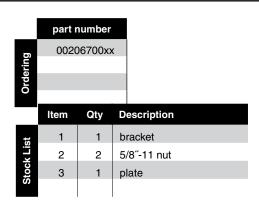
	Item	Qty	Description
st	1	1	bracket
k List	2	2	5/8"-11 nut
tock			
S			

CEILING HANGER BRACKET WITH PLATE

Modified:09/22/2009

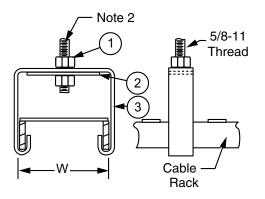


- XX = finish code; standard finish, XX = 30.
- Ceiling attachment hardware not included; refer to section 3000 for available options.
- Not included; refer to 003022 for required threaded rod.



NEWTON INSTRUMENT COMPANY

SUPPORTING CABLE RACK



	part number	CR size (w)
e e	00206800xx	6″
Table	00206900xx	5″
rdering		
rde		
0		

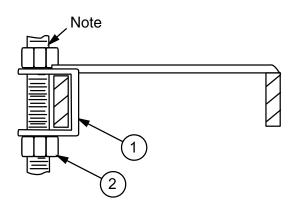
	Item	Qty	Description
st	1	2	5/8"-11 nut
Stock List	2	1	plate
toc	3	1	bracket
o			

Notes:

- XX = finish code; standard finish, XX = 30.
- Not included; refer to 003022 for required threaded rod.

SUPPORTING CABLE RACK (ONE SIDE) FROM AUXILIARY FRAMING OR CEILING

Modified:10/14/2009



	part number	CR side bar	threaded rod
ele	2137640310	1-1/2″	1/2″-13
Table	2137640410	2″	1/2″-13
ering	0020460010	1-1/2″	5/8″-11
rdel	0020460110	2″	5/8″-11
0			

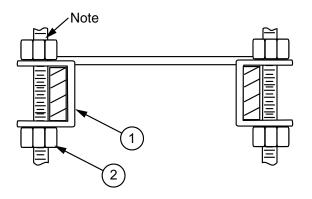
	Item	Qty	Description
st	1	1	bracket
Stock List	2	2	nut
toc			
S			

Notes:

- Finish is zinc plated and gold chromate.
- Not included; refer to 003021 or 003022 for required threaded rod.

SUPPORTING CABLE RACK (BOTH SIDES) FROM AUXILIARY FRAMING OR CEILING

CR side bar	threaded rod



Notes:

- Finish is zinc plated and gold chromate.
- Not included; refer to 003021 or 003022 for required threaded rod.

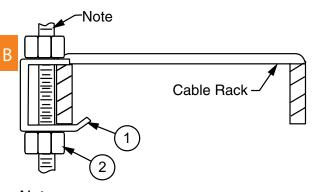
	part number	CR side bar	threaded rod
able	2137630310	1-1/2″	1/2″-13
	2137630410	2″	1/2″-13
ering	0020470010	1-1/2″	5/8″-11
rde	0020470110	2″	5/8″-11
0			

	Item	Qty	Description
;t	1	2	bracket
Stock List	2	4	nut
tocl			
S			

Modified:10/15/2009

SLOTTED TYPE CABLE RACK HANGER BRACKET (ONE SIDE)

Modified:09/22/2009



	part number	CR side bar	threaded rod
e	2137620210	1-1/2″	1/2″-13
Table	2137620310	2″	1/2″-13
rdering	0020530010	1-1/2″	5/8″-11
rde	0020530110	2″	5/8″-11
0			

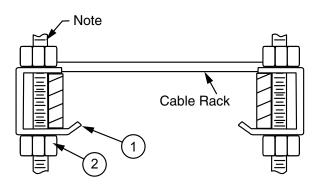
	Item	Qty	Description
it.	1	1	bracket
k List	2	2	nut
tocl			
S			

Notes:

- · Finish is zinc plated and gold chromate.
- Not included; refer to 003021 or 003022 for required threaded rod.

SLOTTED TYPE CABLE RACK HANGER BRACKET (BOTH SIDES)

Modified:09/22/2009



	part number	CR side bar	threaded rod
ele	2137610210	1-1/2″	1/2″-13
Table	2137610310	2″	1/2″-13
ering	0020540010	1-1/2″	5/8″-11
rder	0020540110	2″	5/8″-11
Ō			

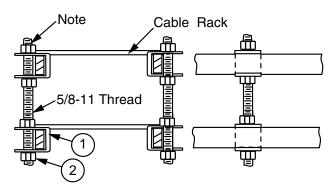
	Item	Qty	Description
st	1	2	bracket
Stock List	2	4	nut
toc			
S			

Notes:

- · Finish is zinc plated and gold chromate.
- Not included; refer to 003021 or 003022 for required threaded rod.

ASSEMBLY OF PARALLEL CABLE RACK ON TWO LEVELS

Modified:09/22/2009



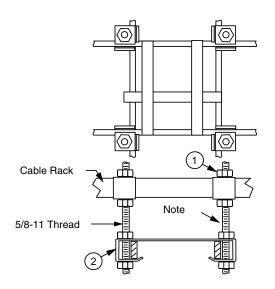
- Finish is zinc plated and gold chromate.
- Not included; refer to 003022 for required threaded rod.

	part number	CR side bar
0	0020500010	1-1/2″
ering	0020500110	2″
)rde		

	Item	Qty	Description
st	1	4	bracket
k Lisi	2	8	5/8"-11 nut
Stoc			
(C)			

ASSEMBLY OF CABLE RACK AT RIGHT ANGLES ON TWO LEVELS

Modified:09/22/2009



	part number	CR side bar
50	0020570010	1-1/2″
ering	0020570110	2″
rde		
0		

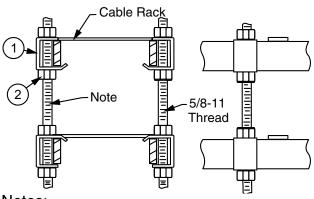
	Item	Qty	Description
st	1	16	5/8"-11 nut
k List	2	8	bracket
toc			
S			

Notes:

- Finish is zinc plated and gold chromate.
- Not included; refer to 003022 for required threaded rod.

SUPPORTING CABLE RACK ABOVE CABLE RACK

Modified:09/22/2009



	part number	CR side bar
ລ	0020590010	1-1/2″
ering	0020590110	2″
ğ		

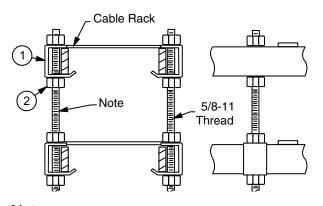
	Item	Qty	Description
stock List	1	4	bracket
	2	8	5/8"-11 nut
S			

Notes:

- Finish is zinc plated and gold chromate.
- Not included; refer to 003022 for required threaded rod.

ASSEMBLY OF PARALLEL CABLE RACK ON TWO LEVELS

Modified:09/22/2009



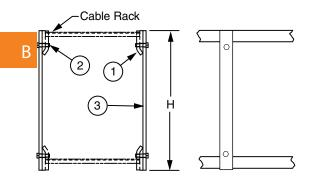
- Finish is zinc plated and gold chromate.
- Not included; refer to 003022 for required threaded rod.

	part number	CR side bar
5	0020610010	1-1/2″
ering	0020610110	2″
Orde		

	Item	Qty	Description
) t	1	4	bracket
k List	2	8	5/8"-11 nut
toc			
S			



SUPPORTING UPPER CABLE RACK FROM LOWER CABLE RACK



	Item	Qty	Description
Ħ	1	4	clamp
ć Lis	2	4	3/8"-16 x 1-1/4" hhcs
Stock List	3	2	bar
S			

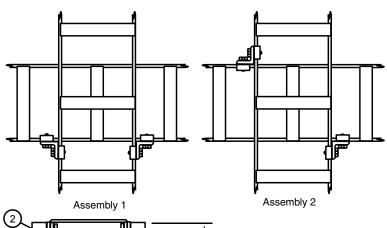
Notes:

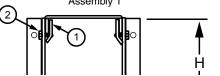
XX = finish code; standard finish, XX = 30.

	part number	н
	00207402xx	6-1/2"
	00207403xx	7-1/2″
	00207404xx	8-1/2"
le	00207405xx	9-1/2″
ordering Table	00207406xx	10-1/2″
ing.	00207407xx	11-1/2″
rdeı	00207408xx	12-1/2″
Ō	00207409xx	13-1/2″
	00207410xx	14-1/2″
	00207411xx	15-1/2″
	00207412xx	16-1/2″

SUPPORTING UPPER CABLE RACK FROM LOWER CABLE RACK AT CROSSOVERS

Sales Sheet Modified:03/26/2019





Notes:

- XX = finish code; standard finish, XX = 30.
- Assembly 1 or 2 may be accomplished with

Stock List

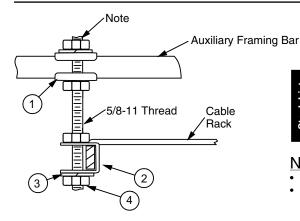
Item	QTY	Description	
1	4	Clamp	
2	4	3/8″-16 X 1-1/4″ HHCS	
3	2	Angle	

Ordering Table

Part Number	Н
00207502xx	6-1/2″
00207503xx	7-1/2″
00207504xx	8-1/2″
00207505xx	9-1/2″
00207506xx	10-1/2″
00207507xx	11-1/2″
00207508xx	12-1/2″
00207509xx	13-1/2″
00207510vv	1/1/2″

SUPPORTING CABLE RACK FROM AUXILIARY FRAMING

Modified:04/05/2011



		Item	Qty	Description
	st	1	2	clip
	k Lis	2	1	bracket
	toc	3	2	5/8" lock washer
ß	4	4	5/8"-11 nut	

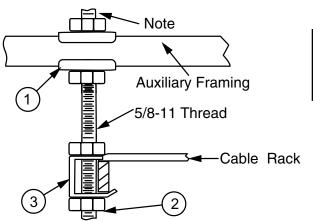
	part number	CR side bar	framing
e	0020510010	1-1/2″	bar
Table	0020510110	2″	bar
ing	0020510210	2″	channel
rdering	0020510310	1-1/2″	channel
Ō			

- Finish is zinc plated and gold chromate.
- Not included; refer to 003022 for required threaded rod.



SUPPORTING CABLE RACK BELOW AUXILIARY FRAMING

Modified:09/22/2009



	Item	Qty	Description
st	1	2	clip
k List	2	4	5/8" -11 nut
stoc	3	1	bracket
S			

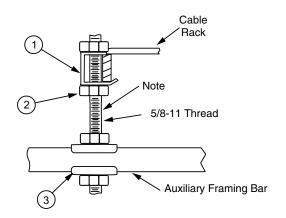
				_
	part number	Side bar	framing	
ole	0020550010	1-1/2″	bar	
Table	0020550110	2″	bar	ı
rdering	0020550210	2″	channel	
rde	0020550310	1-1/2″	channel	
0				

Notes:

- Finish is zinc plated and gold chromate.
- Not included; refer to 003022 for required threaded rod.

SUPPORTING CABLE RACK ABOVE AUXILIARY FRAMING

Modified:09/22/2009



	part number	CR side bar	framing
ole	0020560010	1-1/2″	bar
Table	0020560110	2″	bar
ering	0020560210	2″	channel
rdeı			
ō			

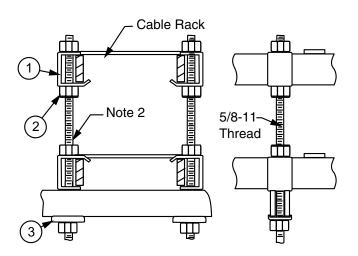
	Item	Qty	Description
st	1	1	bracket
ck Lis	2	4	5/8" -11 nut
tocl	3	2	clip
S			

Notes:

- Finish is zinc plated and gold chromate.
- Not included; refer to 003022 for required threaded rod.

SUPPORTING CABLE RACK ACROSS AUXILIARY FRAMING

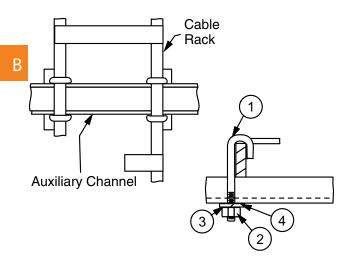
Modified:09/22/2009



	part number	CR side bar	framing
e	0020600010	1-1/2″	bar
Ordering Table	0020600110	2″	bar
ring	0020600210	2″	channel
<u>de</u>			
0			

	Item	Qty	Description
t;	1	4	bracket
Stock List	2	8	5/8" -11 nut
toc	3	2	clip
S			

- Finish is zinc plated and gold chromate.
- Not included; refer to 003022 for required threaded rod.



	part number	CR side bar	Thread size
0	0020380010	1-1/2″	1/4-20
Ordering	0020380110	2″	5/16-18
)rde			
0			

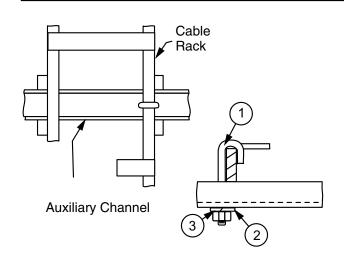
	Item	Qty	Description
Ħ	1	4	J-bolt
Stock List	2	4	hexnut
tocl	3	4	lock washer
S	4	2	plate

Notes:

• Finish is zinc plated and gold chromate.

FASTENING CABLE RACK TO 2"X 1"X 3/16" AUXILIARY CHANNEL WITH J-BOLTS

Modified:07/15/2013



	part number	CR side bar	Thread size
0	0020390010	1-1/2″	1/4-20
Ordering	0020390110	2″	5/16-18
Zde			
0			

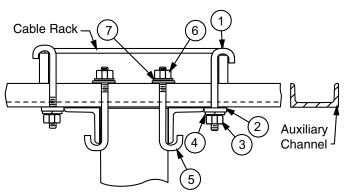
	Item	Qty	Description
st	1	2	J-bolt
ck Li	2	2	lock washer
Stoc	3	2	hex nut
ഗ			

Notes:

Finish is zinc plated and gold chromate.

FASTENING 2"X 1"X 3/16" AUX. AND CABLE RACK TO FRAME WITH J-BOLT ASS.

Modified:07/15/2013



- Finish is zinc plated and gold chromate.
- Items 1,3,4 are designated by thread size in ordering table.

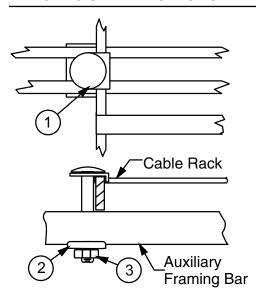
	part number	CR side bar	Thread size
50	0020410010	1-1/2″	1/4-20
ering	0020410110	2″	5/16-18
Orde			

	Item	Qty	Description
	1	4	j-bolt
	2	4	plate
List	3	4	hex nut
Stock List	4	4	lock washer
Stc	5	4	5/16"-18 j-bolt
	6	4	5/16"-18 hex nut
	7	4	5/16" lock washer



ATTACHING CABLE RACK TO AUXILIARY FRAMING CLIP WITH J-BOLTS

Modified:09/05/2012



	part number	CR side bar	framing
4)	0020630010	1-1/2″	bar
Ordering Table	2072510010	1-1/2″	channel
T G L	0020630110	2″	bar
erir	0020630210	2″	channel
Ord	0020630310	2″	channel**
	2072510110	1-1/2″	channel**

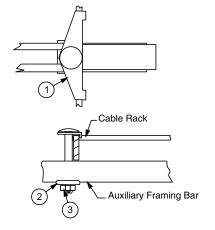
	Item	Qty	Description
st	1	1	clip j-bolt
k List	2	1	clip
Stock	3	1	1/2"-13 nut
S			

Notes:

- Finish is zinc plated and gold chromate.
- ** = Doubled stock list quantities

ATTACHING CABLE RACK TO AUX. FRAMING BAR WITH SPANNER J-BOLT

Modified:09/22/2009



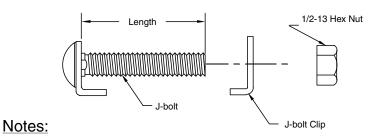
	part number	CR side bar	framing
ole	0020640010	1-1/2″	bar
Table	2072630010	1-1/2″	channel
Ordering	0020640110	2″	bar
rde	0020640210	2″	channel
0			

	Item	Qty	Description
Ħ	1	1	spanner j-bolt
Stock List	2	1	clip
toc	3	1	1/2"-13 nut
S			

Notes:

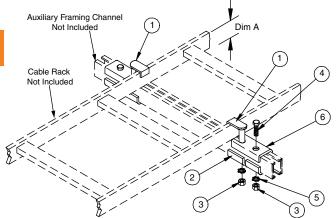
• Finish is zinc plated and gold chromate.

J-BOLT KIT Modified:09/22/2009



	part number	length	j-bolt clip
ele	2115810110	4-3/8"	1
Table	2115810210	4-7/8″	1
Ordering	2115810310	4-7/8″	2
rder			
Ō			

Finish is zinc plated and gold chromate.

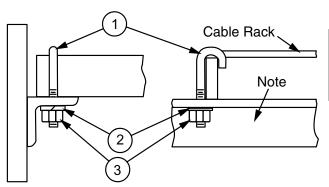


	Part #	A
DG.	2140250110	1-1/2"
Ordering		
Ord		

	Item	Qty	Description
	1	2	clip J- bolt
t	2	4	frame clip
Stock List	3	4	1/2"-13 nut
Stoc	4	2	1/2"-13 x 2-3/4" hhcs
	5	4	12 external tooth lock washer
	6	2	anti-slip clip

FASTENING CABLE RACK TO WALL ANGLE

Modified:09/22/2009



	Item	Qty	Description
Ħ	1	2	j-bolt
tock List	2	2	1/4" lock washer
toc	3	2	1/4"- 20 nut
S			

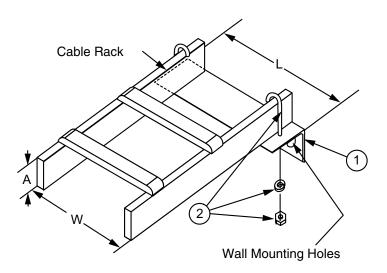
	part number	CR side bar
n	0020420010	1-1/2″
8	0020420110	2″
5		
,		

Notes:

- Finish is zinc plated and gold chromate.
- Not included; refer to 003033 for available options.

DRILLED WALL ANGLE

Modified:10/14/2009



Notes:

• XX = finish code; standard finish, XX = 30.

	1-1/2" side bar	2" side bar)	width (w)	length (I)
	00212101xx	00212117xx	5″	7″
	00212102xx	00212118xx	6″	8″
4)	00212103xx	00212119xx	9″	11″
able	00212104xx	00212120xx	10″	12″
Ordering Table	00212105xx	00212121xx	11″	13″
eri	00212106xx	00212122xx	12″	14″
Orc	00212107xx	00212123xx	15″	17″
	00212108xx	00212124xx	18″	20″
	00212109xx	00212125xx	20″	22″
	00212110xx	00212126xx	21″	23″
	00212111xx	00212127xx	22″	24″
	00212112xx	00212128xx	24″	26″
	00212113xx	00212129xx	25″	27″
	00212114xx	00212130xx	27″	29″
	00212115xx	00212131xx	30″	32″
	00212116xx	00212132xx	36″	38″

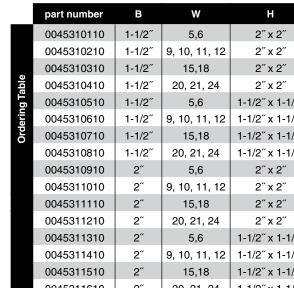
	Item	Qty	Description
st	1	1	wall angle
k List	2	1	j-bolt kit
Stock			
S			



CABLE RACK TO EQUIPMENT RACK MOUNTING PLATE ASSEMBLY

Modified:11/09/2010

ORDERING TABLE FOR USE WITH RACKS WITH TOP ANGLE



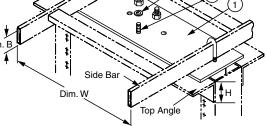
1-1/2" x 1-1/2" 0045311610 2" 20, 21, 24 1-1/2" x 1-1/2"

ORDERING TABLE FOR USE WITH RACKS WITH TOP BAR

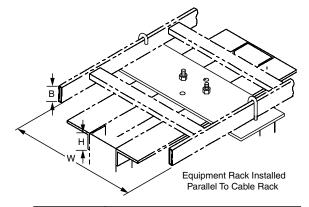
	part number	В	W	Н
	0045311710	1-1/2″	5,6	1-1/4" x 1"
	0045311810	1-1/2″	9, 10, 11, 12	1-1/4" x 1"
able	0045311910	1-1/2″	15,18	1-1/4" x 1"
Ordering Table	0045312010	1-1/2″	20, 21, 24	1-1/4" x 1"
	0045312110	2″	5,6	1-1/4" x 1"
	0045312210	2″	9, 10, 11, 12	1-1/4" x 1"
	0045312310	2″	15,18	1-1/4" x 1"
	0045312410	2″	20, 21, 24	1-1/4" x 1"

Notes:

Finish is zinc plated and gold chromate.



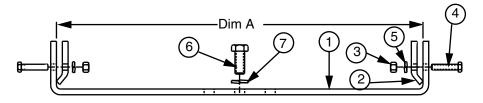
Equipment Rack Installed Perpendicular To Cable Rack



	Item	Qty	Description
st	1	1	mounting plate
Stock List	2	2	j-bolt
itoc	3	2	j-bolt
0)	4	4	5/16" spring lock washer
	5	4	5/16"-18 heavy hex nut

CABLE RACK SUPPORT KIT

Sales Sheet Modified:02/24/2017



Ordering Table

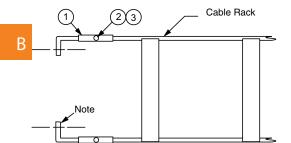
Part Number	Description
00443701xx	12"
00443702xx	24"
00443703xx	18"
00443704xx	10"
00443705xx	15"

Stock List

Item	QTY	Description
1	1	Support Bracket
2	2	Clamp Assembly
3	2	3/8-16 Hex Nut
4	2	3/8-16 1-3/4 Hhcs
5	2	3/8 Lock Washer
6	1	5/8-11 X 1-1/4 Hhcs
7	1	5/8 Lock Washer



FASTENING CABLE RACK TO FLOOR OR WALL



	part number	CR side bar
5	0020260010	1-1/2″
rdering	0020260110	2″
Orde		

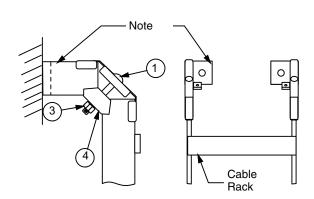
	Item	Qty	Description
st	1	4	splice clamp
Stock List	2	2	3/8"-16 bolt
toc	3	2	3/8″-16 nut
S			

Notes:

- Finish is zinc plated and gold chromate.
- Not included; refer to 002083 for available options.

VERTICAL CABLE RACK WALL SUPPORT

Modified:09/22/2009



	part number	CR side bar
6	0020370010	1-1/2″
ering	0020370110	2″
Orde		
0		

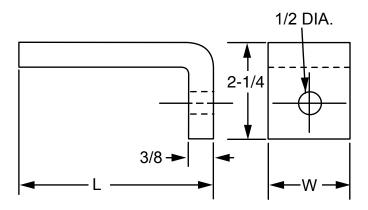
	lkowa	Otre	Description
	Item	Qty	Description
t .	1	2	3/8"-16 x 2-3/8" bolt
Stock List	2	2	90° clamp
toc	3	2	3/8"-16 nut
S	4	2	edge clamp

Notes:

- Finish is zinc plated and gold chromate.
- Not included; refer to 002083 for available options.

CABLE RACK MOUNTING ANGLE

Modified:06/13/2012

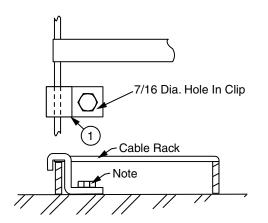


	part number	1	w
	00208301xx	3-1/2"	1-1/2″
able	00208302xx	6″	1-1/2″
Ing	00208303xx	12″	1-1/2″
	00208304xx	3-1/2"	2″
Order	00208305xx	6″	2″
	00208306xx	12″	2″

Notes:

XX = finish code; standard finish, XX = 30.

SUPPORTING CABLE RACK TO WALL OR STRUT WITH CLIP



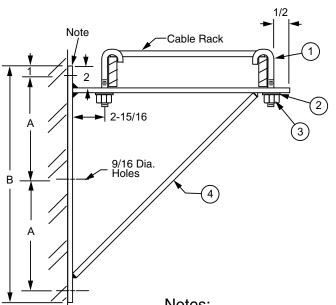
	part number	CR side bar
D	00207800xx	1-1/2″
ering	00207801xx	2″
ğ		

Notes:

- XX = finish code; standard finish, XX = 30.
- qty = 2 clips
- Wall attachment hardware not included; refer to hardware section for available options.

ATTACHING CABLE RACK TO WALL WITH SUPPORT BRACKET

Modified:09/22/2009



	1-1/2" side bar	2″ side bar	CR width	Α	В
	00206501xx	00206511xx	5″	5″	12″
	00206502xx	00206512xx	6″	5″	12″
•	00206503xx	00206513xx	9″	7″	16″
Table	00206504xx	00206514xx	10″	7″	16″
)g T	00206505xx	00206515xx	11″	7″	16″
Ordering [·]	00206506xx	00206516xx	12″	7″	16″
Ord	00206507xx	00206517xx	15″	7″	16″
	00206508xx	00206518xx	18″	9″	20″
	00206509xx	00206519xx	20″	9″	20″
	00206510xx	00206520xx	24″	11″	24″

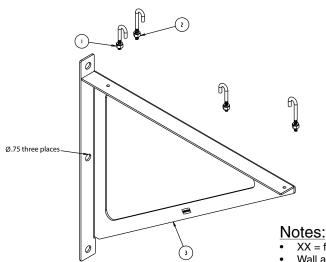
	Item	Qty	Description
it.	1	2	j-bolt
k List	2	2	lock washer
Stock	3	2	1/4"-20 nut
S	4	1	wall support bracket

Notes:

- XX = finish code; standard finish, XX = 30.
- Wall attachment hardware not included; refer to hardware section for available options.

FORMED WALL BRACKET KIT (1-1/2" OR 2" SIDEBAR)

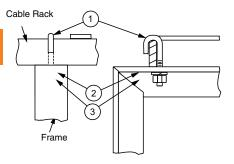
Modified:05/21/2012



	Part Number	Cable Rack Width
ø	22217901xx	5", 6"
Table	22217902xx	9", 10", 11" 12"
ring	22217903xx	15", 18"
rder	22217904xx	20"
0	22217905vv	24"

	item	qty.	description
st	1	1	J-bolt kit for 1-1/2" siderail cable rack
k List	2	1	J-bolt kit for 2" siderail cable rack
Stock	3	1	wall bracket
S			

- XX = finish code; standard finish, XX = 30.
- Wall attachment hardware not included; refer to hardware section for available options.



	part number	CR side bar
5	0020430010	1-1/2″
ering	0020430110	2″
Orde		
J		

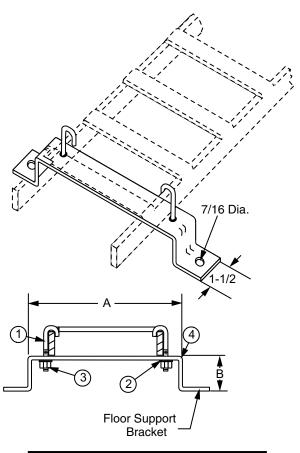
Item Qty Description 1 2 j-bolt 2 2 1/4" lock washer 3 2 1/4"-20 nut

Notes:

• Finish is zinc plated and gold chromate.

MOUNTING CABLE RACK TO FLOOR WITH FLOOR SUPPORT BRACKET

Modified:06/12/2013

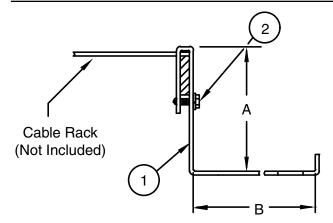


	Item	Qty	Description
Ħ	1	2	j-bolt
k List	2	2	1/4" lock washer
tock	3	2	1/4"-20 hex nut
S	4	1	support bracket

	1-1/2" side bar	2" side bar	CR width	Α	В
	00210801xx	00210812xx	5″	7″	2″
	00210802xx	00210813xx	6″	8″	2″
4)	00210803xx	00210814xx	9″	11″	2″
able	00210804xx	00210815xx	10″	12″	2″
Ordering Table	00210805xx	00210816xx	11″	13″	2″
derii	00210806xx	00210817xx	12″	14″	2″
Orc	00210807xx	00210818xx	15″	17″	2″
	00210808xx	00210819xx	18″	20″	2″
	00210809xx	00210820xx	20″	22″	2″
	00210810xx	00210821xx	21″	23″	2″
	00210811xx	00210822xx	24″	26″	2″
	00210901xx	00210912xx	5″	7″	4″
	00210902xx	00210913xx	6″	8″	4″
	00210903xx	00210914xx	9″	11″	4″
	00210904xx	00210915xx	10″	12″	4″
	00210905xx	00210916xx	11″	13″	4″
	00210906xx	00210917xx	12″	14″	4″
	00210907xx	00210918xx	15″	17″	4″
	00210908xx	00210919xx	18″	20″	4″
	00210909xx	00210920xx	20″	22″	4″
	00210910xx	00210921xx	21″	23″	4″
	00210911xx	00210922xx	24″	26″	4″
	00211001xx	00211012xx	5″	7″	6″
	00211002xx	00211013xx	6″	8″	6″
	00211003xx	00211014xx	9″	11″	6″
	00211004xx	00211015xx	10″	12″	6″
	00211005xx	00211016xx	11″	13″	6″
	00211006xx	00211017xx	12″	14″	6″
	00211007xx	00211018xx	15″	17″	6″
	00211008xx	00211019xx	18″	20″	6″
	00211009xx	00211020xx	20″	22″	6″
	00211010xx	00211021xx	21″	23″	6″
	00211011xx	00211022xx	24″	26"	6″



POWER CABLE BRACKET Sales Sheet Modified:06/02/2020



Notes:

• XX = finish code; standard finish, XX = 30.

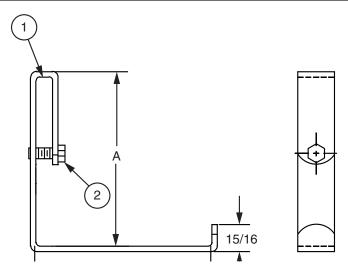
Ordering Table

Part Number	Α	В	CR Side rail
20756701xx	4-1/2"	9″	1-1/2″
20756702xx	9″	9″	1-1/2″
20756703xx	6″	3-1/2"	2″
20756706xx	10-1/2"	5″	1-1/2″
20756707xx	6″	3″	2″
20756708xx	6″	6″	2″
20756709xx	6″	5″	2″
20756710xx	6″	5″	1-1/2″
20756711xx	14″	3-1/2"	2″
20756713xx	4-1/2"	3″	2″
20756714xx	9″	9″	2″
00205200xx	4-1/2"	5″	1-1/2″
00205201xx	4-1/2"	5″	2″
20756715xx	9"	5"	2"
20756716XX	4-1/2"	9"	2"

Stock List

Item	QTY	Description
1	1	Bracket
2	1	3/8″-16 x 1″ HHCS

POWER CABLE BRACKET FOR CABLE RACK



Ordering Table

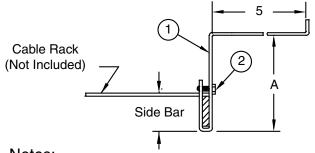
Part Number	Side Bar	Α	В
21052904xx	1-1/2"	6"	6"
21052905xx	1-1/2"	4-1/2"	5-1/2"
21052906xx	1-1/2"	4-3/16"	3-1/2"
21052907xx	2"	6"	3-1/2"
21052908xx	2 "	6"	6"
21052909xx	1-1/2"	6"	3-1/2"

Stock List

Item	QTY	Description
1 2	1 1	Cable Bracket 3/8-16 Hex Nut

POWER CABLE BRACKET

Modified:10/08/2009



Notes:

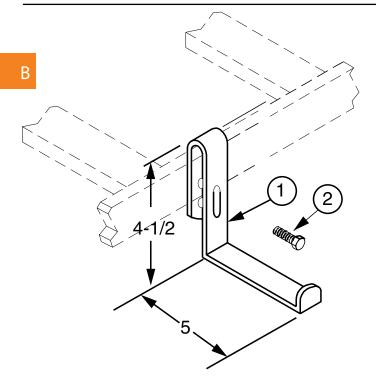
• XX = finish code; standard finish, XX = 30.

	Part Number	Side Bar	Α
able	21213001xx	2″	4-1/2"
Tab	21213002xx	1-1/2″	4-1/2"
rder	21213003xx	1-1/2" or 2"	7-1/2″
ō			

s

POWER CABLE BRACKET ASSEMBLY FOR 1-1/2 OR 2" CABLE RACK

Sales Sheet Modified:04/01/2019



Ordering Table

Part Number

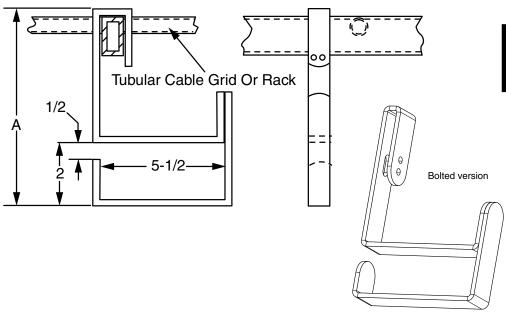
21265900xx

Stock List

Item	QTY	Description	
1	1	power cable bracket	
2	1	5/16″-18 hhcs	

REAR AISLE POWER AND SIGNAL BRACKET

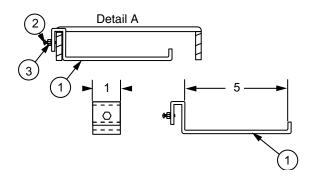
Modified:07/11/2011



	Part Number	Туре	Α
5	00208700xx	slip on	6-3/16"
Ordering	21748800xx	bolted	8-3/16"
Ç			

- Finish is zinc plated and gold chromate.
- Works with both 1-1/2" and 2" side bar.

INSTRUMENT COMPANY



	Part Number	CR Side Bar
50	00210600xx	1-1/2″
rdering	00210601xx	2″
Orde		

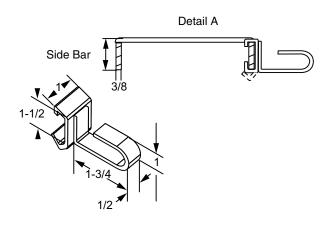
	Item	Qty	Description
t i	1	1	power cable bracket
Stock List	2	1	10/32" x 1/2" rhms
toc	3	1	10/32" hex nut
S			

Notes:

Detail "A" shown attached to cable rack; can also be used with cable grid section.

CABLE RACK, CABLE RING FOR SIGNAL WIRE, ETC.

Modified:05/18/2010



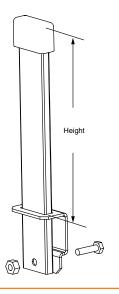
	part number	CR side bar
5	00210700xx	1-1/2″
ering	00210701xx	2″
S T G		

Notes:

- Detail "A" shows section view of cable ring attached to cable rack After clipping ring to side rail, squeeze shut with pliers. Rings can also be used with cable grid.

CABLE RACK POST ASSEMBLY

Modified:03/19/2010

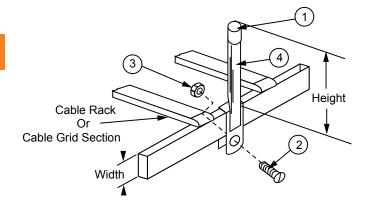


	Part Number	cable rack	post height
ole	22229701xx	1-1/2″	6″
Table	22229702xx	2″	6″
Ordering	22229703xx	1-1/2″	8″
rdel	22229704xx	2″	8″
0			

	Item	Qty	Description
st	1	1	rubber end cap
k List	2	1	1/4-20 x 1 hhcs
Stock	3	1	1/4-20 Kepsn ut
S	4	1	retainer post
	5	1	retainer post bracket

Notes:

XX = finish code; standard finish, XX = 30.

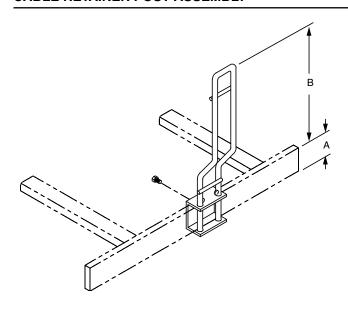


	1-1/2"Part Number	2" Part Number	height
e	0021050110	0021050610	5"
Ordering Table	0021050210	0021050710	6"
ring	0021050310	0021050810	7"
rde	0021050410	0021050910	8"
0	0021050510	0021051010	9"

	Item	Qty	Description
at or	1	1	end cap
k List	2	1	1/4-20 x 3/4 rhms
Stock	3	1	1/4-20 hex nut
တ	4	1	cable retainer post

CABLE RETAINER POST ASSEMBLY

Modified:10/08/2009



	Part Number	Α	В
	2111680110	1-1/2″	8-1/4″
g	2111680210	2″	7-1/4″
Ordering	2111680310	1-1/2	11-7/8″
Ord	2111680410	2	5
	2111680510	2	11-3/8″
	2111680610	1-1/2	5

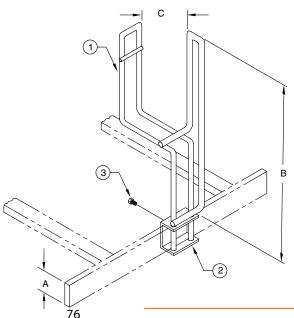
	Item	Qty	Description
st	1	1	retainer post
Ĺ	2	1	bracket
toc	3	1	1/4"-20 x 1/2" hhcs
S			

Notes:

• Finish is zinc plated and gold chromate.

CABLE RACK SUPPORT BRACKET ASSEMBLY

Modified:10/08/2009



	Part Number	Α	В	С
e le	21196001xx	1-1/2″	8-1/4″	2-1/4"
Table	21196002xx	2″	7-3/4″	2-1/4″
Ordering	21196003xx	2″	7-3/4″	6″
rder	21196004xx	1-1/2″	8-1/4″	6″
ō				

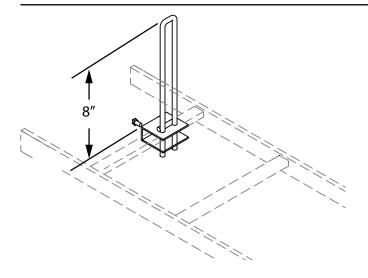
	Item	Qty	Description
st	1	1	retainer post
k List	2	1	bracket
Stock	3	1	1/4"-20 x 1/2" hhcs
S			

Note:

1. Finish is zinc plated and gold chromate.

CABLE DIVIDER POST ASSEMBLY

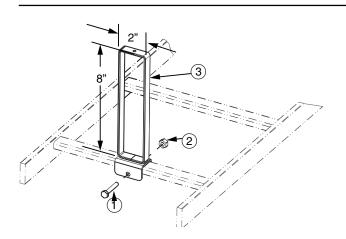
Modified:11/04/2009





SEPARATOR KIT FOR CHANNEL TYPE CABLE RACK, 2"

Modified:10/02/2013

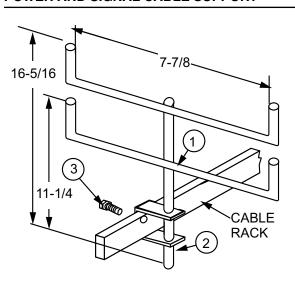


	Part Number
able	22397400xx
ring T	
Orde	

	Item	Qty	Description
);	1	7	1/4"-20 x 1-1/2" hhcs
c List	2	7	1/4 <i>"</i> -20 hhn
Stock	3	7	cable rack separator
S			•

POWER AND SIGNAL CABLE SUPPORT

Modified:09/22/2009



	Part Number	Side Bar	Α
e e	0021180010	1-1/2″	4-1/2"
rder Table	0021180110	2″	4-1/2"
rder			
Ō			

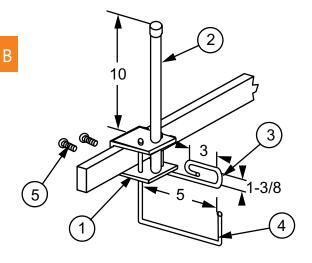
	Item	Qty	Description
#	1	1	cable rack support bracket
List	2	1	cable rack mtg clip
Stock	3	1	5/16"-18 x 1/2" hhcs
Ste			

Notes:

• Finish is zinc plated and gold chromate.



WIRE SUPPORT BRACKET ASSEMBLY



	part number	CR side bar
5	0021190010	1-1/2″
ering	0021190110	2″
J Z		

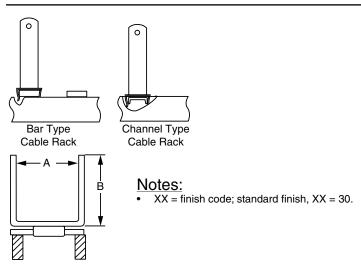
	Item	Qty	Description
it.	1	1	bracket
Stock List	2	1	rod assembly
itocl	3	1	wire ring
o	4	1	wire bracket
	5	2	1/4"-20 x 5/16"rhms

Notes:

• Finish is zinc plated and gold chromate.

U-CABLE BRACKET FOR CABLE RACK

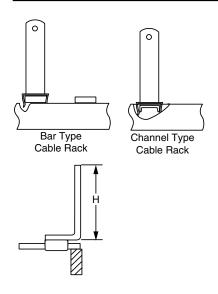
Modified:10/14/2009



	bar type	channel type	Α	В
	00207001xx	00207301xx	4″	3″
	00207002xx	00207302xx	4″	5″
	00207003xx	00207303xx	4″	7″
Table	00207004xx	00207304xx	5″	3″
	00207005xx	00207305xx	5″	5″
Ordering	00207006xx	00207306xx	5″	7″
Ö	00207007xx	00207307xx	8″	3″
	00207008xx	00207308xx	8″	5″
	00207009xx	00207309xx	8″	7″
	00207010xx	00207310xx	11″	3″
	00207011xx	00207311xx	11″	5″
	00207012xx	00207312xx	11″	7″

L-CABLE BRACKET FOR CABLE RACK

Modified:09/22/2009



	bar type	channel type	н
ele	00207101xx	00207201xx	3″
Table	00207102xx	00207202xx	4″
rdering	00207103xx	00207203xx	5″
rde	00207104xx	00207204xx	6″
0	00207105xx	00207205xx	7″

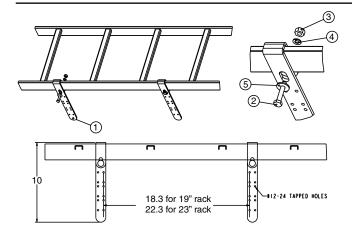
Notes:

• XX = finish code; standard finish, XX = 30.



CABLE RACK BRACKET ASSEMBLY - FOR EQUIPMENT MOUNTING

Modified:02/16/2012



	part number
g Table	2207350010
Orderin	

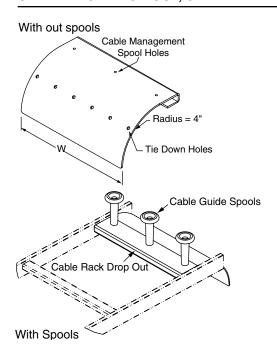
	Item	Qty	Description
;t	1	2	rack bracket
k List	2	2	1/4"-20 x 1-1/2" hhcs
Stock	3	2	1/4"-20 hhn
S	4	2	1/4" lock washer
	5	2	1/4" flat washer

Note:

Works on 1-1/2" or 2" cable Rack

CABLE RACK DROP-OUT, CENTER

Modified:02/16/2012



	Part Number W/o Spools	Part Number With Spools	CR Width	W	Tie Down Holes	Cable Guides Holes	Mtg Screws
	21848801xx	21848831xx	5	4″	2″	2	2
	21848802xx	21848812xx	6	5″	3″	2	2
4	21848803xx	21848813xx	9	8″	4″	2	3
Ordering Table	21848804xx	21848814xx	10	9″	5″	3	3
E gc	21848805xx	21848815xx	11	10″	5″	3	3
erir	21848806xx	21848816xx	12	11″	6″	3	3
O	21848807xx	21848817xx	15	14″	7″	3	3
	21848808xx	21848818xx	18	17″	9″	3	3
	21848809xx	21848819xx	20	19″	10″	3	3
	21848810xx	21848820xx	21	20″	10″	3	3
	21848811xx	21848821xx	24	23″	12″	3	3

Notes:

- xx = finish code; standard finish, xx = 30.
- Material: steel.
- Cable management spools can be ordered separately (2189260000)

With Spools Ordering Table

CR side

Rail

1-1/2"

CABLE RACK DROP-OUT, SIDE RAIL

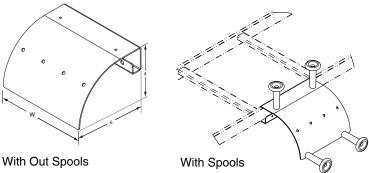
Sales Sheet Modified:01/25/2017

Cable Guides

Holes

Mtg

Screws



21999302xx | 2" | 7-1/2" | 4 With out Spools Ordering Table

Part Number

21999301xx

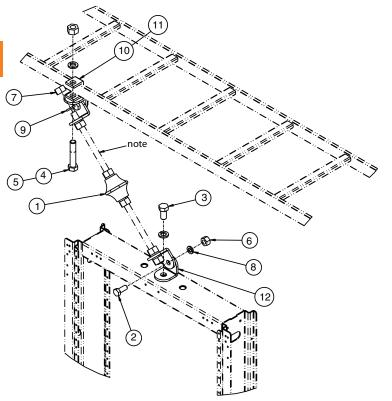
Part Number	CR side Rail	W	Tie Down Holes	Cable Guides Holes	Mtg Screws
21999201xx	1-1/2"	7-1/2″	4	4	2
21999202xx	2"	7-1/2"	4	4	2

Tie Down

Holes

Notes:

- xx = finish code; standard finish, xx = 30.
- Material: steel.
- Cable management spools can be ordered separately (2189260000)



	part number
ng	22012600xx
rderi	
0	

	Item	Qty	Description
	1	1	insulator
	2	2	1/2-13 x 1-1/4" hhcs
	3	1	5/8-11 x 1-1/4" hhcs
	4	1	5/8-11 x 3-1/4" hhcs
ŧ	5	1	5/8-11 x 3-3/4" hhcs
Stock List	6	2	1/2-13 hex nut
toc	7	7	5/8-11 hex nut
()	8	2	1/2-13 lock washer
	9	8	5/8-11 lock washer
	10	1	side bar hanger bracket for 1.5"
	11	1	side bar hanger bracket for 2"
	12	4	bracket

Note:

• 5/8"-11 threaded rod not included, see 003022 series.

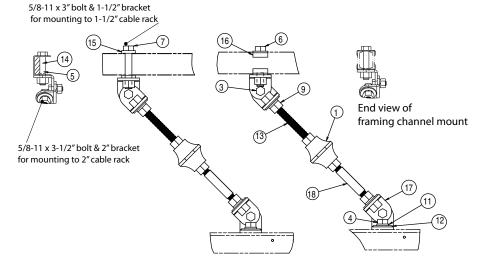
BRACING KIT FOR CABLE RACK OR FRAMING TO A FRAME

Modified:02/16/2012

Note:

- Item 2 included if caps are needed on the ends of the threaded rod.
- Items 8 & 10 (1/2 washer & nut) used with Item 3 (not shown because parts are to the rear of the view).
- Item 19 included to replace Item 4 when mounting bracing kit to M16 metric rack.

	Part Number
Table	22284900xx
ing	
rder	
0	



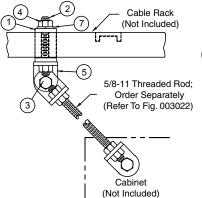
	Item	Qty	Description
	1	2	fiberglass insulator kit
	2	6	threaded rod cap
	3	4	1/2-13 x 1-1/4" HHCS
	4	2	5/8-11 x 1-1/2" HHCS
	5	2	5/8-11 x 3 HHCS
	6	2	5/8-11 x 3-1/4" HHCS
	7	2	5/8-11 x 3-1/2" HHCS
	8	4	1/2-13 hex nut
List	9	10	5/8-11 hex nut
Stock List	10	4	1/2" lock washer
Sto	11	6	5/8" lock washer
	12	6	5/8" flat washer
	13	2	5/8-11 x 48" threaded rod
	14	2	sidebar hanger bracket for 1.5"
	15	2	sidebar hanger bracket for 2"
	16	4	framing clip
	17	8	bracket
	18	2	36" split tubing
	19	2	m16 x 40mm HHCS

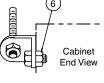
NEWTON*

BRACING CABLE RACK FROM CABINET

INSTRUMENT COMPANY www.eNewton.com

Modified:02/16/2012





	part number	
6	2108370010	
ıring		
Orde		
0		

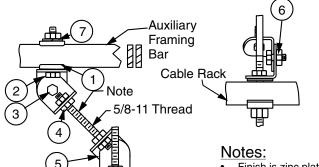
	Item	Qty	Description
Ħ	1	1	cable rack hanger bracket
Stock List	2	1	5/8"-11 x 3-1/4" hhcs
tocl	3	2	1/2"-13 x 1-1/4" hhcs
()	4	5	5/8"-11 hex nut
	5	3	bracket
	6	2	1/2"-13 hex nut
	7	1	5/8" lock washer

Notes:

Finish is zinc plated and gold chromate.

BRACING CABLE RACK FROM AUXILIARY FRAMING BAR WITH THREADED ROD

Modified:02/16/2012



	Part Number	Framing
6	0020620010	bar
əring	0020620110	channel
Orde		
0		

Ľ	<u> 10165.</u>	
•	Finish	is zinc plated and gold chromate.
_	NIat in	dudad, rafar ta 000000 far raguira

Not included; refer to 003022 for required threaded rod.

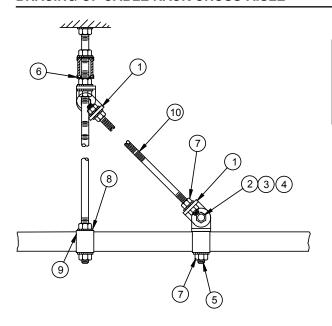
,	Cable	rack	clip	not	included	
---	-------	------	------	-----	----------	--

	Item	Qty	Description
	1	2	clip
ist	2	1	5/8"-11 hhcs
	3	2	1/2"-13 hhcs
Stock List	4	5	5/8"-11 hex nut
Sto	5	4	bracket
	6	2	1/2"-13 hex nut
	7	1	5/8" lock washer

BRACING OF CABLE RACK CROSS-AISLE

Note

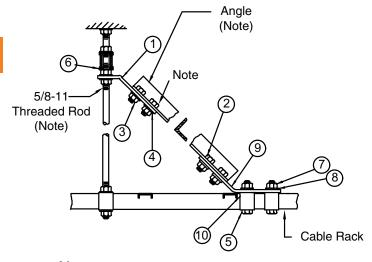
Modified:03/12/2013



	Part Number
ole	21988601xx
Tab	21988602xx
ring	
rdel	
Ō	

	Item	Qty	Description
	1	4	Bracket
	2	2	1/2"-13 X 1-1/4" HHCS
	3	2	1/2"-13 Nut
);	4	2	1/2" Int. Lock Washer
Stock List	5	1	5/8"-11 X 3-1/2" HHCS
toc	6	2	Clip
S	7	10	5/8"-11 Nut
	8	10	5/8" Int. Lock Washer
	9	2	Slotted Hanger Bracket
	10	1	5/8"-11X12" Thrd Rod

END-WISE BRACING FOR CABLE RACK



N	\sim	tΔ	s:
IV	U	ιc	ο.

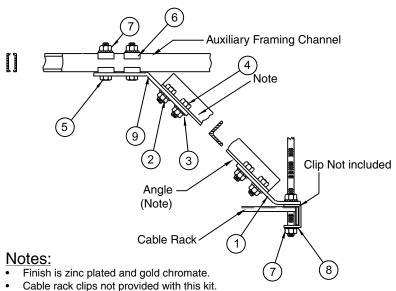
- Finish is zinc plated and gold chromate.
- Holes drilled in angle by installer.
- Not included; refer to 003022.
- Not included; refer to 003035 for required angle.

	Part Number	side rail
5	2140230110	1-1/2″
ering	2140230210	2″
Orde		
-0		

	Item	Qty	Description
	1	1	brace
	2	4	1/2"-13 1-1/4" hhcs
	3	4	1/2"-13 nut
it	4	4	1/2"-13 lock washer
Stock List	5	2	5/8"-11 hhcs
toc	6	2	clip
S	7	8	5/8″-11 nut
	8	8	5/8" int lock washer
	9	1	brace
	10	3	cable rack clip

SIDEWISE BRACING FOR CABLE RACK

Modified:02/13/2012



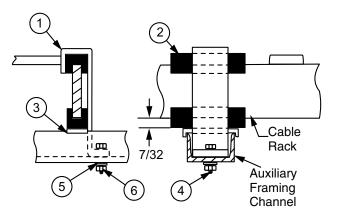
Part Number 2140240110

	Item	Qty	Description
	1	1	brace
	2	4	1/2"-13 nut
	3	4	1/2" int lock washer
ist	4	4	1/2"-13 x 1-1/4 hhcs
Stock List	5	2	5/8"-11 x 3-1/2" hhcs
Sto	6	4	framing clip
	7	4	5/8″-11 nnut
	8	4	5/8" lock washer
	9	1	brace

- Holes drilled in angle by installer.
- Not included; refer to 003035 or 003034 series for required angle.

INSULATING CABLE RACK SIDE BAR FROM 2"X 1"X 3/8" AUX. FRAMING CHANNEL

Modified:10/08/2009



Notes:

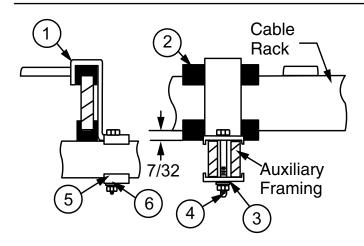
- Finish is zinc plated and gold chromate.
- Insulator material is rated U.L 94 V-1 and has an oxygen index rating of greater than 29.

	Part Number	side bar
D	0021120010	1-1/2″
ering	0021120110	2″
Orde		
0		

	Item	Qty	Description
st	1	1	brace
Stock List	2	2	insulator
stoc	3	1	shim
0,	4	1	3/8"-16 x 7/8" hhcs
	5	1	3/8" lock washer
	6	1	3/8"-16 hex nut

INSULATING CABLE RACK SIDE BAR FROM AUXILIARY FRAMING

Sales Sheet Modified:11/22/2016



Ordering Table

Part Number	Side bar	Description
0021130010	1-1/2"	Bar
0021130110	2″	Bar
0021130210	1-1/2″	Channel
0021130310	2″	Channel

Stock List

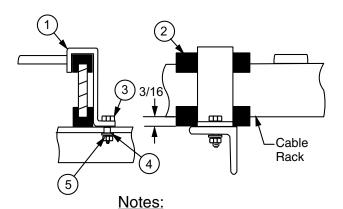
Item	QTY	Description	
1	1	Bracket	
2	2	Insulator	
3	1	Clip	
4	1	3/8″-16 x 2-3/4″ HHCS	
5	1	3/8″ Lock Washer	
6	1	3/8"-16 Hex Nut	

Notes:

- Finish is zinc plated and gold chromate.
- Insulator material is rated U. L 94 V-1 and has

INSULATING CABLE RACK SIDE BAR FROM TOP BAR OR WALL ANGLE

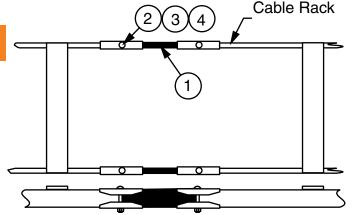
Modified:10/08/2009



- Finish is zinc plated and gold chromate.
- Insulator material is rated U. L 94 V-1 and has an oxygen index rating of greater than 29.

	Part Number	CR side bar
5	0021140010	1-1/2″
Ordering	0021140110	2″
) rd		

	Item	Qty	Description
Ħ	1	1	bracket
Stock List	2	2	insulator
stoc	3	1	3/8-16 x 7/8 hhcs
U)	4	1	3/8" lock washer
	5	1	3/8"-16 hex nut



Phone: (919) 575-6426

Fax: (919) 575-4708 www.eNewton.com

	part number	CR side bar
5	0021150010	1-1/2″
ering	0021150110	2″
Ord		

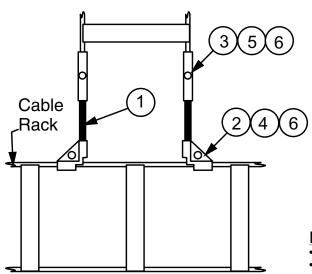
	Item	Qty	Description
st	1	2	insulator
k List	2	8	splice clamp
Stock	3	4	3/8"-16 x 2-1/8" conn. bolt
(C)	4	4	3/8"-16 hex nut

Notes:

- Finish is zinc plated and gold chromate
 Insulator material is rated U.L 94 V-1 and has an oxygen index rating of greater than 29.

INSULATING "T" JUNCTION FOR CABLE RACK

Modified:09/22/2009



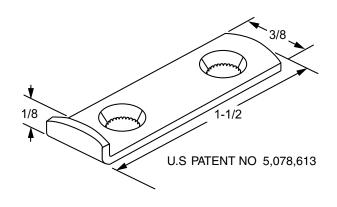
	part number	CR side bar
D	0021160010	1-1/2″
Ordering	0021160110	2″
Ord		

	Item	Qty	Description
Ħ	1	2	insulator
Stock List	2	4	cornor clamp
toc	3	4	splice clamp
0)	4	2	3/8"-16 x 1-3/8" conn. bolt
	5	2	3/8"-16 x 2-1/8" conn. bolt
	6	4	3/8"-16 hex nut

Notes:

- Finish is zinc plated and gold chromate
- Insulator material is rated U.L 94 V-1 and has an oxygen index rating of greater than 29.

CONTINUITY CLIP Modified:10/14/2009

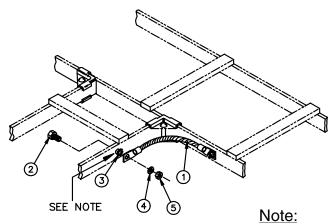


	part number	packaged QTY
	0021200110	1
Ordering Table	0021200210	10
	0021200310	50
	0021200410	100
	0021200510	500
	0021200610	1000

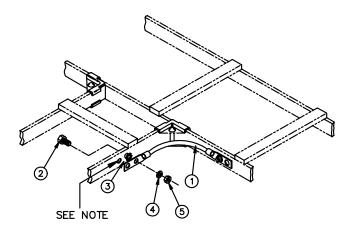
Notes:

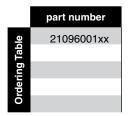
- Finish is zinc plated and gold chromate.
- To insure continuity paint surface needs to be removed.

GROUNDING ASSEMBLY



Prepare surface by sanding paint to expose bare metal





	Item	Qty	Description
ti.	1	1	ground strap
Ĺİ	2	2	1/4-20x1 hhcs
Stock List	3	2	1/4 external tooth washer
S	4	2	1/4 lockwasher
	5	2	1/4-20 hex nut

INSTRUMENT COMPANY

	part number
ole	21096002xx
Ta	
ring	
'der	
ō	

	Item	Qty	Description
Stock List	1	1	ground strap (insulated)
	2	4	1/4"-20 x 1" hhcs
	3	4	1/4" external tooth washer
U)	4	4	1/4" lock washer
	5	4	1/4"-20 hex nut