

# **Selected Acquisition Report (SAR)**

RCS: DD-A&T(Q&A)823-101



H-1 Upgrades (4BW/4BN) (H-1 Upgrades)

As of FY 2017 President's Budget

Defense Acquisition Management Information Retrieval (DAMIR)

## **Table of Contents**

Common Acronyms and Abbreviations for MDAP Programs	3
Program Information	5
Responsible Office	5
References	5
Mission and Description	6
Executive Summary	7
Threshold Breaches	8
Schedule	9
Performance	11
Track to Budget	16
Cost and Funding	17
Low Rate Initial Production	26
Foreign Military Sales	27
Nuclear Costs	27
Unit Cost	28
Cost Variance	31
Contracts	34
Deliveries and Expenditures	39
Operating and Support Cost	40

# **Common Acronyms and Abbreviations for MDAP Programs**

Acq O&M - Acquisition-Related Operations and Maintenance

**ACAT - Acquisition Category** 

ADM - Acquisition Decision Memorandum

APB - Acquisition Program Baseline

APPN - Appropriation

APUC - Average Procurement Unit Cost

\$B - Billions of Dollars

BA - Budget Authority/Budget Activity

Blk - Block

BY - Base Year

CAPE - Cost Assessment and Program Evaluation

CARD - Cost Analysis Requirements Description

CDD - Capability Development Document

CLIN - Contract Line Item Number

**CPD - Capability Production Document** 

CY - Calendar Year

DAB - Defense Acquisition Board

DAE - Defense Acquisition Executive

DAMIR - Defense Acquisition Management Information Retrieval

DoD - Department of Defense

**DSN - Defense Switched Network** 

EMD - Engineering and Manufacturing Development

EVM - Earned Value Management

FOC - Full Operational Capability

FMS - Foreign Military Sales

FRP - Full Rate Production

FY - Fiscal Year

FYDP - Future Years Defense Program

ICE - Independent Cost Estimate

IOC - Initial Operational Capability

Inc - Increment

JROC - Joint Requirements Oversight Council

\$K - Thousands of Dollars

KPP - Key Performance Parameter

LRIP - Low Rate Initial Production

\$M - Millions of Dollars

MDA - Milestone Decision Authority

MDAP - Major Defense Acquisition Program

MILCON - Military Construction

N/A - Not Applicable

O&M - Operations and Maintenance

ORD - Operational Requirements Document

OSD - Office of the Secretary of Defense

O&S - Operating and Support

PAUC - Program Acquisition Unit Cost

PB - President's Budget

PE - Program Element

PEO - Program Executive Officer

PM - Program Manager

POE - Program Office Estimate

RDT&E - Research, Development, Test, and Evaluation

SAR - Selected Acquisition Report

SCP - Service Cost Position

TBD - To Be Determined

TY - Then Year

UCR - Unit Cost Reporting

U.S. - United States

USD(AT&L) - Under Secretary of Defense (Acquisition, Technology and Logistics)

## **Program Information**

## **Program Name**

H-1 Upgrades (4BW/4BN) (H-1 Upgrades)

#### **DoD Component**

Navy

## **Responsible Office**

Col Steven Girard PMA-276 USMC Light/Attack Helicopter Program Executive Officer - Air, Anti-Submarine Warfare, Assault & Special Mission 48202 Bronson Road, 2nd Floor Patuxent River, MD 20670-1547 Phone:301-757-5534Fax:301-342-3788DSN Phone:757-5534DSN Fax:342-3788

Date Assigned: January 31, 2013

steven.girard@navy.mil

### References

### **SAR Baseline (Production Estimate)**

Defense Acquisition Executive (DAE) Approved Acquisition Program Baseline (APB) dated December 22, 2008

#### Approved APB

Navy Acquisition Executive (NAE) Approved Acquisition Program Baseline (APB) dated February 11, 2011

## **Mission and Description**

The mission of the AH-1Z attack helicopter is to provide rotary wing close air support, anti-armor, armed escort, armed/visual reconnaissance and fire support coordination capabilities under day/night and adverse weather conditions for the United States Marine Corps. The mission of the UH-1Y utility helicopter is to provide command, control and assault support under day/night and adverse weather conditions. Both the AH-1Z and UH-1Y aircraft incorporate state-of-the-art designs, which serve to improve capability, lethality, and survivability. Major modifications include a new four-bladed rotor system with semi-automatic blade fold of the new composite rotor blades, new performance matched transmissions, a new four-bladed tail rotor and drive system, upgraded landing gear, and pylon structural modifications. The H-1 Upgrades aircraft have increased maneuverability, speed, and payload capability. Both aircraft have fully integrated common cockpits/avionics that reduce operator workload and improve situational awareness, thus increasing safety.

## **Executive Summary**

Both the UH-1Y and AH-1Z continue to meet all KPPs. The UH-1Y has completed Operation Enduring Freedom deployments, amassing over 162,000 flight hours. All West coast Marine Expeditionary Units (MEU) deploy with UH-1Y and AH-1Z aircraft. East coast MEUs deploy with UH-1Y and AH-1W aircraft.

Production of H-1 Upgrades aircraft continues at Bell Helicopter with final assembly and delivery occurring in Amarillo, Texas. There are 243 aircraft (Lots 1-12) on contract, which includes 148 UH-1Y, 37 AH-1Z remanufactured and 58 AH-1Z Build New (ZBN) aircraft. Lot 12 (FY 2015) also includes the first three of 12 AH-1Z Build New aircraft for Pakistan under FMS case PK-P-SBO. As of January 25, 2016, 174 production aircraft (127 UH-1Ys, 37 remanufactured AH-1Zs, and 10 ZBNs) have been delivered to the Fleet. All remaining AH-1Z deliveries are Build New aircraft.

The program office continues to make progress on improving material availability, reliability, as well as depot capability. Corrective action plans for readiness degraders are maturing & progressing towards fielding, or fielded & being validated for effectiveness. Depot capability continues to increase across the Fleet Readiness Centers.

A Letter of Offer and Acceptance (LOA) was signed by Pakistan on July 10, 2015 for 12 AH-1Z helicopters, initial support, and training. The LOA value is \$681M, which includes the total package approach.

There are no significant software-related issues with this program at this time.

## **Threshold Breaches**

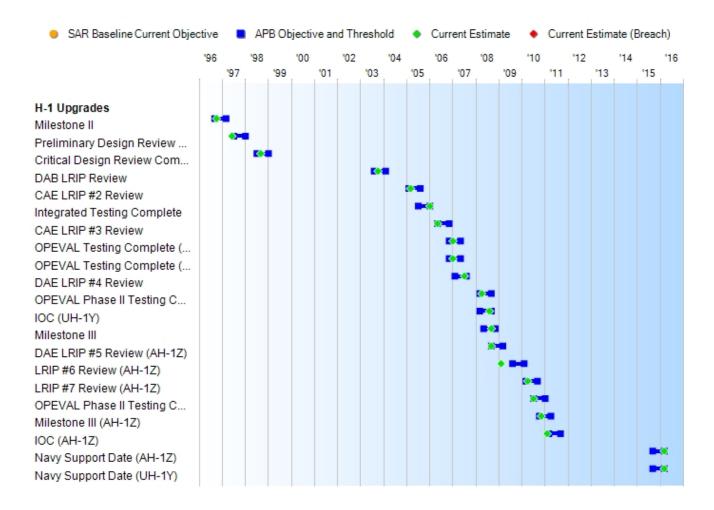
APB Breach	ies							
Schedule								
Performanc	е							
Cost	RDT&E							
	Procurement							
	MILCON							
	Acq O&M							
<b>O&amp;S Cost</b>								
<b>Unit Cost</b>	PAUC							
	APUC							
Nunn-McCurdy Breaches								
Current UCR Baseline								
	DA110							

PAUC None APUC None

**Original UCR Baseline** 

PAUC None APUC None

## **Schedule**



Schedule Events											
Events	SAR Baseline Production Estimate	Prod	ent APB luction e/Threshold	Current Estimate							
Milestone II	Sep 1996	Sep 1996	Mar 1997	Oct 1996							
Preliminary Design Review Complete	Jul 1997	Jul 1997	Jan 1998	Jun 1997							
Critical Design Review Complete	Jul 1998	Jul 1998	Jan 1999	Sep 1998							
DAB LRIP Review	Aug 2003	Aug 2003	Feb 2004	Oct 2003							
CAE LRIP #2 Review	Feb 2005	Feb 2005	Aug 2005	Mar 2005							
Integrated Testing Complete	Jul 2005	Jul 2005	Jan 2006	Jan 2006							
CAE LRIP #3 Review	May 2006	May 2006	Nov 2006	May 2006							
OPEVAL Testing Complete (AH-1Z)	Nov 2006	Nov 2006	May 2007	Jan 2007							
OPEVAL Testing Complete (UH-1Y)	Nov 2006	Nov 2006	May 2007	Jan 2007							
DAE LRIP #4 Review	Feb 2007	Feb 2007	Aug 2007	Jul 2007							
OPEVAL Phase II Testing Complete (UH-1Y)	Mar 2008	Mar 2008	Sep 2008	Apr 2008							
IOC (UH-1Y)	Mar 2008	Mar 2008	Sep 2008	Aug 2008							
Milestone III	May 2008	May 2008	Nov 2008	Sep 2008							
DAE LRIP #5 Review (AH-1Z)	Sep 2008	Sep 2008	Mar 2009	Sep 2008							
LRIP #6 Review (AH-1Z)	Aug 2009	Aug 2009	Feb 2010	Feb 2009							
LRIP #7 Review (AH-1Z)	Mar 2010	Mar 2010	Sep 2010	Apr 2010							
OPEVAL Phase II Testing Complete (AH-1Z)	Jul 2010	Jul 2010	Jan 2011	Jul 2010							
Milestone III (AH-1Z)	Oct 2010	Oct 2010	Apr 2011	Nov 2010							
IOC (AH-1Z)	Mar 2011	Mar 2011	Sep 2011	Feb 2011							
Navy Support Date (AH-1Z)	Mar 2012	Sep 2015	Mar 2016	Mar 2016							
Navy Support Date (UH-1Y)	Mar 2012	Sep 2015	Mar 2016	Mar 2016							

## **Change Explanations**

(Ch-1) The Navy Support Date (AH-1Z and UH-1Y) Current Estimate has changed from Sep 2015 to Mar 2016 to reflect the Threshold requirement.

## **Acronyms and Abbreviations**

CAE - Component Acquisition Executive OPEVAL - Operational Evaluation

December 2015 SAR

# **Performance**

	Pe	rformance Characteris	tics	
SAR Baseline Production Estimate	Produ	nt APB uction Threshold	Demonstrated Performance	Current Estimate
4BW (AH-1W/AH-1Z)				
MFHBA (hrs)				
35.0	35.0	24.0	63.8	63.8
MMH/FH (hrs)				
3.6	3.6	4.3	2.5	2.5
Cruise Speed (kts	)			
165	165	135	139	139
Payload (Hot Day)	(lbs)			
3500 lbs	3500 lbs	2500 lbs 6 Wing Stations 4 Universal Under Wing Stations	3429	3429
Weapon Stations				
Universal Mour	nts			
6	6	4	4	4
Precision Guide	ed Munitions			
16	16	12	16	16
Maneuverability/A	gility (G's)			
-0.5 to +2.5	-0.5 to +2.5	-0.5 to +2.5	-0.5 to +2.5	-0.5 to +2.5
Mission Radius (N	IM)			
200 NM	200 NM	110 NM	135 NM x 1	135 NM x 1
Shipboard Compa	tibility			
Fully compatible to include blade fold.	Fully compatible to include blade fold.	Fully compatible to include blade fold.	Fully compatible to include blade fold.	Fully compatible to include blade fold.
Interoperability				
The system must fully support execution of all operational activities identified in the applicable joint and system integrated architectures and the system must satisfy the technical requirements for Net Centric military	The system must fully support execution of all operational activities identified in the applicable joint and system integrated architectures and the system must satisfy the technical requirements for Net-Centric military	The system must fully support execution of joint critical operational activities identified in the applicable joint and system integrated architectures and the system must satisfy the technical requirements for	The system must fully support execution of all operational activities identified in the applicable joint and system integrated architectures and the system must satisfy the technical requirements for Net Centric military	The system must fully support execution of all operational activities identified in the applicable joint and system integrated architectures and the system must satisfy the technical requirements for Net Centric military

1) DISR mandated profiles identified in the TV-1, 2) DISR mandated GIG KIPs identified in the KIP declaration table, 3) **NCOW RM Enterprise Services** 4) Information assurance requirements including availability, integrity, authentication, confidential-ity, and non-repudiation, and issuance of an 5) Operationally effective information exchanges: and mission critical performance and information assurance attributes. data correctness. data availability, and consistent data processing specified and system integrated architecture views.

operations to include: operations to include: transition to Net-1) DISR-mandated GIG IT standards and GIG IT standards and profiles identified in the TV-1, 2) DISRmandated GIG KIPs identified in the KIP declaration table, 3) **NCOW RM Enterprise Services** 4) Information assurance requirements including availability, integrity, authentication, confidenti-ality, and non-repudiation. and issuance of an ATO by the DAA, and ATO by the DAA, and 5) Operationally effective information exchanges: and mission critical performance and information assurance attributes, data correctness. data availability, and consistent data processing specified in the applicable joint in the applicable joint and system integrated architecture views.

Centric military operations to include: 1) DISR-mandated GIG IT standards and profiles identified in the TV-1, 2) DISRmandated GIG KIPs identified in the KIP declaration table, 3) NCOW RM **Enterprise Services** 4) Information assurance requirements including availability, integrity, authentication, confidential-ity, and non-repudiation, and issuance of an IATO by the DAA, and 5) Operationally effective information exchanges; and mission critical performance and information assurance attributes. data correctness. data availability, and consistent data processing specified in the applicable joint and system integrated architecture views.

1) DISR mandated profiles identified in the TV-1, 2) DISR mandated GIG KIPs identified in the KIP declaration table, 3) **NCOW RM Enterprise Services** 4) Information assurance requirements including availability, integrity. authentication, confidentiality, and non-repudiation, and issuance of an ATO by the DAA, and 5) Operationally effective information exchanges; and mission critical performance and information assurance attributes. data correctness, data availability, and consistent data processing specified in the applicable joint and system integrated architecture views.

operations to include: operations to include: 1) DISR mandated GIG IT standards and GIG IT standards and profiles identified in the TV-1, 2) DISR mandated GIG KIPs identified in the KIP declaration table, 3) NCOW RM Enterprise Services 4) Information assurance requirements including availability, integrity, authentication, confidentiality, and non-repudiation, and issuance of an ATO by the DAA, and 5) Operationally effective information exchanges; and mission critical performance and information assurance attributes. data correctness, data availability, and consistent data processing specified in the applicable joint and system integrated architecture views.

#### Force Protection (Seating)

Two AH-1Z pilot seats that are stroking, crashworthy, and 20Gs longitudinal, Gs laterally.

Two AH-1Z pilot seats that are stroking, crashworthy, and capable of sustaining capable of sustaining 20Gs longitudinal, 20Gs vertical, and 10 20Gs vertical, and 10 Gs laterally.

Two AH-1Z pilot seats that are stroking, crashworthy, and capable of sustaining 20Gs longitudinal, 20Gs vertical, and 10 Gs laterally.

Two AH-1Z pilot seats that are stroking, crashworthy, and capable of sustaining 20Gs longitudinal, 20Gs vertical, and 10Gs laterally.

Two AH-1Z pilot seats that are stroking, crashworthy, and capable of sustaining 20Gs longitudinal, 20Gs vertical, and 10Gs laterally.

#### Survivability (Ballistic Tolerance/Hardening)

Airframe structure and flight critical systems shall be ballistic tolerant/ hardened against 23 mm HEI.

Airframe structure and flight critical systems shall be ballistic tolerant/ hardened against 23 mm HEI.

Airframe structure and flight critical systems shall be ballistic tolerant/ hardened against 12.7 mm API.

and flight critical systems shall be ballistic tolerant/hardened against 12.7 mm

Airframe structure

Airframe structure and flight critical systems shall be ballistic tolerant/hardened against 12.7 mm

MMH/FH (hrs) 2.9  Cruise Speed (kts)	40.2 2.9 165	33.1	56.6	56.6
40.2 4  MMH/FH (hrs) 2.9 2  Cruise Speed (kts) 165 1	2.9		56.6	56.6
MMH/FH (hrs)         2.9       2         Cruise Speed (kts)       1         165       1	2.9		56.6	56.6
2.9 2  Cruise Speed (kts)  165 1		3.9		
2.9 2  Cruise Speed (kts)  165 1		3.9		
Cruise Speed (kts)			2.0	2.0
165 1				
		140	155	155
Pavioao (not bavi o				
	4500	2800	2982	2982
Weapon Stations	1000	2000	2002	2002
•	2 Univ. Mounts	2 Hard Mounts	2 Hard Mounts	2 Hard Mounts
Maneuverability/Agi		Z Hard Woulds	2 Hard Mounts	2 Hard Mounts
	-0.5 to +2.5	0.5 to .0.0	0.5 to . 0.0	0.5 to .0.0
		-0.5 to +2.3	-0.5 to +2.3	-0.5 to +2.3
Mission Radius (NN	•	440 1114	400 1 114	400 1114
	200 NM	110 NM	130 NM	130 NM
Shipboard Compatil	-			
	Fully compatible to include blade fold.	Fully compatible to include blade fold.	Fully compatible to include blade fold.	Fully compatible to include blade fold.
Interoperability				
fully support execution of all operational activities identified in the applicable joint and system integrated architectures and the system must satisfy the technical requirements for Net Centric military operations to include: 1) DISR mandated GIG IT standards and profiles identified in the TV-1, 2) DISR mandated GIG KIPs identified in the KIP declaration table, 3) NCOW RM Enterprise Services 4) Information assurance	execution of all operational activities identified in the applicable joint and system integrated architectures and the system must satisfy the technical requirements for Net-Centric military operations to include:  1) DISR-mandated GIG IT standards and profiles identified in the TV-1, 2) DISR-mandated GIG KIPs identified in the KIP declaration table, 3)	system must satisfy the technical requirements for transition to Net- Centric military	system must satisfy the technical requirements for Net Centric military operations to include: 1) DISR mandated GIG IT standards and profiles identified in	The system must fully support execution of all operational activities identified in the applicable joint and system integrated architectures and the system must satisfy the technical requirements for Net Centric military operations to include: 1) DISR mandated GIG IT standards and profiles identified in the TV-1, 2) DISR mandated GIG KIPs identified in the KIP declaration table, 3) NCOW RM Enterprise Services 4) Information assurance requirements

integrity, authenticat- integrity, ion, confidenti-ality, and non-repudiation, and issuance of an ATO by the DAA, and issuance of an ATO 5) Operationally effective information exchanges; and mission critical performance and information assurance attributes. information data correctness. data availability, and consistent data processing specified in the applicable joint processing specified and system integrated architecture views.

authentication. confidentiality, and non-repudiation, and by the DAA, and 5) Operationally effective information exchanges; and mission critical performance and assurance attributes, data correctness, data availability, and consistent data in the applicable joint and system integrated architecture views.

requirements including availability, integrity, authentication, confidentiality, and non-repudiation, and issuance of an IATO by the DAA, and 5) Operationally effective information exchanges; and mission critical performance and information assurance attributes. data correctness. data availability, and consistent data processing specified in the applicable joint and system integrated architecture views.

integrity, authentication, confidentiality, and non-repudiation, and issuance of an ATO by the DAA, and 5) Operationally effective information exchanges; and mission critical performance and information assurance attributes. data correctness. data availability, and consistent data processing specified in the applicable joint and system integrated architecture views.

integrity, authentication. confidentiality, and non-repudiation, and issuance of an ATO by the DAA, and 5) Operationally effective information exchanges; and mission critical performance and information assurance attributes, data correctness, data availability, and consistent data processing specified in the applicable joint and system integrated architecture views.

### **Force Protection (Seating)**

Two UH-1Y pilot seats and ten UH-1Y cabin seats that are stroking, crashworthy, and capable of sustain-ing 20Gs longitudinal, 20Gs vertical, and 10 Gs laterally.

Two UH-1Y pilot seats and ten UH-1Y cabin seats that are stroking, crashworthy, and capable of sustaining 20Gs longitudinal, 20Gs vertical, and 10 Gs laterally.

Two UH-1Y pilot seats and ten UH-1Y cabin seats that are stroking, crashworthy, and capable of sustaining 20Gs longitudinal, 20Gs vertical, and 10 Gs laterally.

Two UH-1Y pilot seats and ten UH-1Y cabin seats that are stroking, crashworthy, and capable of sustaining 20Gs longitudinal, 20Gs vertical, and 10Gs laterally.

Two UH-1Y pilot seats and ten UH-1Y cabin seats that are stroking, crashworthy, and capable of sustaining 20Gs longitudinal. 20Gs vertical, and 10Gs laterally.

## Survivability (Ballistic Tolerance/Hardening)

Airframe structure and flight critical systems shall be ballistic tolerant/hardened against 23 mm HEI.

Airframe structure and flight critical systems shall be ballistic tolerant/hardened against 23 mm HEI.

Airframe structure and flight critical systems shall be ballistic tolerant/hardened against 12.7 mm API.

Airframe structure and flight critical systems shall be ballistic tolerant/hardened against 12.7 mm API.

Airframe structure and flight critical systems shall be ballistic tolerant/hardened against 12.7 mm API.

## **Requirements Reference**

UH-1Y CPD and AH-1Z CPD dated June 11, 2007 as modified by JROC Memorandum 195-08 dated October 14, 2008

## **Change Explanations**

(Ch-1) The current estimate values for R&M have changed as follows based on the Naval Air Systems Command R&M Review Board #106 in December 2015: 4BW (AH-1W/AH-1Z) MFHBA from 57.8 to 63.8 and MMH/FH from 1.9 to 2.5.

(Ch-2) The current estimate values for R&M have changed as follows based on the Naval Air Systems Command R&M Review Board #106 in December 2015: 4BN (UH-1N/UH-1Y) MFHBA from 61.5 to 56.6 and MMH/FH from 2.4 to 2.0.

## **Acronyms and Abbreviations**

API - Armor Piercing Incendiary

ATO - Authority to Operate

DAA - Designated Approving Authority

DISR - DoD Information Technology Standards Registry

FRACAS - Failure Reporting, Analysis and Corrective Action System

G's - Gravitational forces

GIG - Global Information Grid

HEI - High Explosive Incendiary

hrs - Hours

IATO - Interim Authority to Operate

IT - Information Technology

KIP - Key Interface Protocol

kts - Knots

lbs - Pounds

MFHBA - Mean Flight Hours Between Abort

mm - Millimeter

MMH/FH - Maintenance Man Hours per Flight Hours

NCOW - Net-Centric Operation and Warfare

NM - Nautical Miles

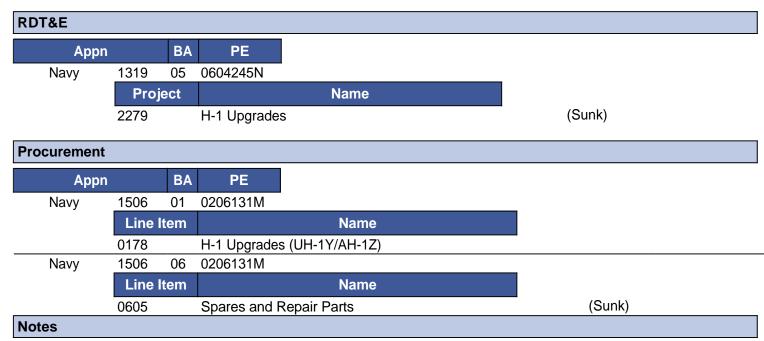
R&M - Reliability and Maintainability

RM - Reference Model

TV-1 - Technical Standards Profile

Univ. - Universal

# **Track to Budget**



Aircraft Procurement, Navy - BA 05 for Line Item 0532, PE 0206131M, is incorporated into the program as a subset of total O&S.

## **MILCON**

Арр	on	ВА	PE
Navy	1205	01	0216496M
	Pro	ject	
	991 H-1 Y/Z Helico		
			Facility

## **Cost and Funding**

## **Cost Summary**

	Total Acquisition Cost													
	B	/ 2008 \$M		BY 2008 \$M	TY \$M									
Appropriation	SAR Baseline Production Estimate	Current APB Production Objective/Threshold		Current Estimate	SAR Baseline Production Estimate	Current APB Production Objective	Current Estimate							
RDT&E	1799.2	1848.3	2033.1	1704.1	1644.1	1696.2	1537.1							
Procurement	9404.2	10088.4	11097.2	9894.6	10542.7	11022.1	10871.2							
Flyaway				8348.0			9234.3							
Recurring				7853.2			8716.4							
Non Recurring				494.8			517.9							
Support				1546.6			1636.9							
Other Support				1300.9			1389.2							
Initial Spares				245.7			247.7							
MILCON	0.0	16.3	17.9	16.0	0.0	17.6	17.6							
Acq O&M	0.0	0.0		0.0	0.0	0.0	0.0							
Total	11203.4	11953.0	N/A	11614.7	12186.8	12735.9	12425.9							

### **Confidence Level**

Confidence Level of cost estimate for current APB: 50%

The estimate recommendation aims to provide sufficient resources to execute the program under normal conditions, encountering average levels of technical, schedule, and programmatic risk and external interference. It is consistent with average resource expenditures on historical efforts of similar size, scope, and complexity and represents a 50% confidence level.

Total Quantity											
Quantity	SAR Baseline Production Estimate	Current APB Production	Current Estimate								
RDT&E	4	4	4								
Procurement	349	349	347								
Total	353	353	351								

## **Quantity Notes**

The four RDT&E aircraft include two UH-1Ys and two AH-1Zs. The 347 Procurement aircraft include 37 AH-1W helicopters remanufactured into AH-1Zs, 149 AH-1Z Build New models, 10 UH-1N helicopters remanufactured into UH-1Ys, and 151 new UH-1Y models. Program currently funded to 347 aircraft; Program of Record remains 349.

# **Cost and Funding**

# **Funding Summary**

	Appropriation Summary													
FY 2017 President's Budget / December 2015 SAR (TY\$ M)														
Appropriation	Prior	FY 2016	FY 2017	FY 2018	FY 2019	FY 2020	FY 2021	To Complete	Total					
RDT&E	1537.1	0.0	0.0	0.0	0.0	0.0	0.0	0.0	1537.1					
Procurement	7404.9	840.8	817.0	887.7	908.8	6.0	6.0	0.0	10871.2					
MILCON	17.6	0.0	0.0	0.0	0.0	0.0	0.0	0.0	17.6					
Acq O&M	0.0	0.0	0.0	0.0	0.0	0.0	0.0	0.0	0.0					
PB 2017 Total	8959.6	840.8	817.0	887.7	908.8	6.0	6.0	0.0	12425.9					
PB 2016 Total	8963.1	857.0	917.7	899.5	921.6	16.9	16.3	0.0	12592.1					
Delta	-3.5	-16.2	-100.7	-11.8	-12.8	-10.9	-10.3	0.0	-166.2					

	Quantity Summary												
	FY 2017 President's Budget / December 2015 SAR (TY\$ M)												
Quantity	Undistributed	Prior	FY 2016	FY 2017	FY 2018	FY 2019	FY 2020	FY 2021	To Complete	Total			
Development	4	0	0	0	0	0	0	0	0	4			
Production	0	240	29	24	27	27	0	0	0	347			
PB 2017 Total	4	240	29	24	27	27	0	0	0	351			
PB 2016 Total	4	240	28	27	27	27	0	0	0	353			
Delta	0	0	1	-3	0	0	0	0	0	-2			

# **Cost and Funding**

# **Annual Funding By Appropriation**

	Annual Funding 1319   RDT&E   Research, Development, Test, and Evaluation, Navy												
		TY \$M											
Fiscal Year	Quantity	End Item Recurring Flyaway	Non End Item Recurring Flyaway	Non Recurring Flyaway	Total Flyaway	Total Support	Total Program						
1996							10.9						
1997							67.9						
1998							81.3						
1999							116.7						
2000							178.5						
2001							138.2						
2002							167.4						
2003							232.9						
2004							99.1						
2005							168.2						
2006							58.6						
2007							26.4						
2008							12.6						
2009							4.4						
2010							28.1						
2011							57.6						
2012							60.6						
2013							27.7						
Subtotal	4						1537.1						

	Annual Funding 1319   RDT&E   Research, Development, Test, and Evaluation, Navy												
		BY 2008 \$M											
Fiscal Year	Quantity	End Item Recurring Flyaway	Non End Item Recurring Flyaway	Non Recurring Flyaway	Total Flyaway	Total Support	Total Program						
1996							13.3						
1997							82.0						
1998							97.4						
1999							138.1						
2000						208.3							
2001							159.1						
2002							190.7						
2003							261.5						
2004							108.3						
2005							179.0						
2006							60.5						
2007							26.6						
2008							12.5						
2009							4.3						
2010							27.0						
2011							54.1						
2012							56.0						
2013							25.4						
Subtotal	4						1704.1						

Annual Funding 1506   Procurement   Aircraft Procurement, Navy									
			TY \$M						
Fiscal Year	Quantity	End Item Recurring Flyaway	Non End Item Recurring Flyaway	Non Recurring Flyaway	Total Flyaway	Total Support	Total Program		
2001						6.0	6.0		
2002									
2003									
2004	9	197.8		23.8	221.6	105.9	327.5		
2005	7	136.9		18.7	155.6	78.3	233.9		
2006	7	150.9		42.2	193.1	162.0	355.1		
2007	11	228.8		136.5	365.3	170.1	535.4		
2008	15	315.5		25.2	340.7	154.3	495.0		
2009	24	514.0		42.6	556.6	80.5	637.1		
2010	27	655.7		34.8	690.5	70.7	761.2		
2011	31	688.5		77.6	766.1	127.0	893.1		
2012	25	567.6		46.3	613.9	120.0	733.9		
2013	30	772.8		3.8	776.6	89.6	866.2		
2014	23	574.3		1.6	575.9	85.6	661.5		
2015	31	792.3			792.3	106.7	899.0		
2016	29	780.5			780.5	60.3	840.8		
2017	24	719.8		6.4	726.2	90.8	817.0		
2018	27	822.4		2.3	824.7	63.0	887.7		
2019	27	798.6		56.1	854.7	54.1	908.8		
2020						6.0	6.0		
2021						6.0	6.0		
Subtotal	347	8716.4		517.9	9234.3	1636.9	10871.2		

Annual Funding 1506   Procurement   Aircraft Procurement, Navy											
			BY 2008 \$M								
Fiscal Year	Quantity	End Item Recurring Flyaway	Non End Item Recurring Flyaway	Non Recurring Flyaway	Total Flyaway	Total Support	Total Program				
2001						6.8	6.8				
2002											
2003											
2004	9	212.6		25.6	238.2	113.8	352.0				
2005	7	143.1		19.6	162.7	81.8	244.5				
2006	7	153.5		42.9	196.4	164.8	361.2				
2007	11	227.5		135.7	363.2	169.1	532.3				
2008	15	309.0		24.7	333.7	151.1	484.8				
2009	24	496.5		41.2	537.7	77.7	615.4				
2010	27	620.4		32.9	653.3	66.9	720.2				
2011	31	638.8		72.0	710.8	117.8	828.6				
2012	25	519.2		42.3	561.5	109.8	671.3				
2013	30	699.3		3.4	702.7	81.2	783.9				
2014	23	513.0		1.4	514.4	76.5	590.9				
2015	31	697.3			697.3	93.9	791.2				
2016	29	675.2			675.2	52.2	727.4				
2017	24	611.1		5.4	616.5	77.1	693.6				
2018	27	684.8		1.9	686.7	52.4	739.1				
2019	27	651.9		45.8	697.7	44.2	741.9				
2020						4.8	4.8				
2021	<b></b>					4.7	4.7				
Subtotal	347	7853.2		494.8	8348.0	1546.6	9894.6				

Cost Quantity Information 1506   Procurement   Aircraft Procurement, Navy						
Fiscal Year	Quantity	End Item Recurring Flyaway (Aligned With Quantity) BY 2008 \$M				
2001						
2002						
2003						
2004	9	212.6				
2005	7	143.1				
2006	7	153.5				
2007	11	227.5				
2008	15	309.0				
2009	24	496.5				
2010	27	572.6				
2011	31	632.5				
2012	25	521.3				
2013	30	693.1				
2014	23	517.6				
2015	31	695.1				
2016	29	682.4				
2017	24	611.1				
2018	27	684.8				
2019	27	700.5				
2020						
2021 Subtotal	247	7853.2				
Subloial	347	1003.2				

Annual Funding 1205   MILCON   Military Construction, Navy and Marine Corps					
Fiscal	TY \$M				
Year	Total Program				
2012	17.6				
Subtotal	17.6				

Annual Funding 1205   MILCON   Military Construction, Navy and Marine Corps					
Fiscal	BY 2008 \$M				
Year	Total Program				
2012	16.0				
Subtotal	16.0				

## **Low Rate Initial Production**

Item	Initial LRIP Decision	Current Total LRIP
Approval Date	10/22/2003	6/7/2010
<b>Approved Quantity</b>	28	55
Reference	LRIP ADM	LRIP VII ADM
Start Year	2004	2004
End Year	2005	2010

The Current Total LRIP Quantity is more than 10% of the total production quantity due to the need to permit an orderly increase in the production rate and efficiency until successful completion of operational testing.

# **Foreign Military Sales**

Country	Date of Sale	Quantity	Total Cost \$M	Description
Pakistan	7/10/2015	12	57.9	FMS Case PK-P-BSO, AH-1Z helicopters, initial support, and training.

## Notes

Total Cost reflects the procurement of 3 out of 12 total aircraft. The Total Cost will increase upon Contract Award of the additional 9 aircraft.

PK-P-SBO is the only H-1 Upgrades active FMS case at this time.

## **Nuclear Costs**

None

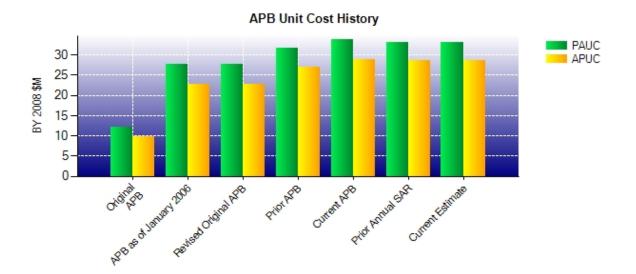
# **Unit Cost**

# **Unit Cost Report**

	BY 2008 \$M	BY 2008 \$M		
Item	Current UCR Baseline (Feb 2011 APB)	Current Estimate (Dec 2015 SAR)	% Change	
Program Acquisition Unit Cost	•	•		
Cost	11953.0	11614.7		
Quantity	353	351		
Unit Cost	33.861	33.090	-2.28	
Average Procurement Unit Cost				
Cost	10088.4	9894.6		
Quantity	349	347		
Unit Cost	28.907	28.515	-1.36	

	BY 2008 \$M	BY 2008 \$M	% Change	
Item	Revised Original UCR Baseline (Apr 2005 APB)	Current Estimate (Dec 2015 SAR)		
Program Acquisition Unit Cost				
Cost	7852.2	11614.7		
Quantity	284	351		
Unit Cost	27.649	33.090	+19.68	
Average Procurement Unit Cost				
Cost	6352.9	9894.6		
Quantity	280	347		
Unit Cost	22.689	28.515	+25.68	

# **Unit Cost History**



ltem	Date	BY 200	08 \$M	TY \$M		
item	Date	PAUC	APUC	PAUC	APUC	
Original APB	Oct 1996	12.089	9.903	12.491	10.554	
APB as of January 2006	Apr 2005	27.649	22.689	28.172	23.843	
Revised Original APB	Apr 2005	27.649	22.689	28.172	23.843	
Prior APB	Dec 2008	31.738	26.946	34.524	30.208	
Current APB	Feb 2011	33.861	28.907	36.079	31.582	
Prior Annual SAR	Dec 2014	33.192	28.644	35.672	31.626	
Current Estimate	Dec 2015	33.090	28.515	35.401	31.329	

## **SAR Unit Cost History**

Initial SAR Baseline to Current SAR Baseline (TY \$M)									
Initial PAUC	Changes							PAUC	
Development Estimate	Econ	Qty	Sch	Eng	Est	Oth	Spt	Total	Production Estimate
12.491	-0.078	-1.056	1.772	2.351	15.397	0.000	3.647	22.033	34.524

Current SAR Baseline to Current Estimate (TY \$M)									
PAUC Production	Changes							PAUC Current	
Estimate	Econ	Qty	Sch	Eng	Est	Oth	Spt	Total	Estimate
34.524	-0.710	0.071	-0.055	0.275	1.422	0.000	-0.126	0.877	35.401

Initial SAR Baseline to Current SAR Baseline (TY \$M)									
Initial APUC	onangos							APUC	
Development Estimate	Econ	Qty	Sch	Eng	Est	Oth	Spt	Total	Production Estimate
10.554	-0.003	-0.686	1.722	1.632	13.299	0.000	3.690	19.654	30.208

Current SAR Baseline to Current Estimate (TY \$M)									
APUC				Chan	ges				APUC
Production Estimate	Econ	Qty	Sch	Eng	Est	Oth	Spt	Total	Current Estimate
30.208	-0.725	0.046	-0.055	0.000	1.982	0.000	-0.127	1.121	31.329

SAR Baseline History									
ltem	SAR Planning Estimate	SAR Development Estimate	SAR Production Estimate	Current Estimate					
Milestone I	N/A	N/A	N/A	N/A					
Milestone II	N/A	Sep 1996	Sep 1996	Oct 1996					
Milestone III	N/A	Feb 2004	May 2008	Sep 2008					
IOC	N/A	Jun 2005	Mar 2008	Aug 2008					
Total Cost (TY \$M)	N/A	3547.5	12186.8	12425.9					
Total Quantity	N/A	284	353	351					
PAUC	N/A	12.491	34.524	35.401					

# **Cost Variance**

Summary TY \$M									
Item	RDT&E	Procurement	MILCON	Total					
SAR Baseline (Production Estimate)	1644.1	10542.7		12186.8					
Previous Changes									
Economic	+2.5	-208.2	+0.4	-205.3					
Quantity									
Schedule		-18.5		-18.5					
Engineering	+96.7			+96.7					
Estimating	-206.2	+643.1	+17.2	+454.1					
Other									
Support		+78.3		+78.3					
Subtotal	-107.0	+494.7	+17.6	+405.3					
Current Changes									
Economic	-0.2	-43.5	-0.1	-43.8					
Quantity		-44.2		-44.2					
Schedule		-0.7		-0.7					
Engineering									
Estimating	+0.2	+44.7	+0.1	+45.0					
Other									
Support		-122.5		-122.5					
Subtotal		-166.2		-166.2					
Total Changes	-107.0	+328.5	+17.6	+239.1					
CE - Cost Variance	1537.1	10871.2	17.6	12425.9					
CE - Cost & Funding	1537.1	10871.2	17.6	12425.9					

	Summary BY 2008 \$M									
Item	RDT&E	Procurement	MILCON	Total						
SAR Baseline (Production	1799.2	9404.2		11203.4						
Estimate)										
Previous Changes										
Economic										
Quantity										
Schedule		-20.9		-20.9						
Engineering	+83.6			+83.6						
Estimating	-178.9	+545.8	+15.9	+382.8						
Other										
Support		+67.8		+67.8						
Subtotal	-95.3	+592.7	+15.9	+513.3						
Current Changes										
Economic										
Quantity		-34.6		-34.6						
Schedule		-3.3		-3.3						
Engineering										
Estimating	+0.2	+39.2	+0.1	+39.5						
Other										
Support		-103.6		-103.6						
Subtotal	+0.2	-102.3	+0.1	-102.0						
Total Changes	-95.1	+490.4	+16.0	+411.3						
CE - Cost Variance	1704.1	9894.6	16.0	11614.7						
CE - Cost & Funding	1704.1	9894.6	16.0	11614.7						

Previous Estimate: December 2014

RDT&E	\$1	N
Current Change Explanations	Base Year	Then Year
Revised escalation indices. (Economic)	N/A	-0.2
Adjustment for current and prior escalation. (Estimating)	+0.2	+0.2
RDT&E Subtotal	+0.2	0.0

Procurement	\$N	1
Current Change Explanations	Base Year	Then Year
Revised escalation indices. (Economic)	N/A	-43.5
Adjustment for current and prior escalation. (Estimating)	+15.6	+17.7
Revised estimate to reflect the application of new outyear inflation indices. (Estimating)	+19.2	+23.0
Quantity variance resulting from a decrease of 2 helicopters from 349 to 347. (Subtotal)	-46.1	-56.5
Quantity variance resulting from a decrease of 2 helicopters from 349 to 347. (Quantity)	(-41.1)	(-50.3)
Allocation to Schedule resulting from Quantity change. (Schedule) (QR)	(+0.1)	(+0.1)
Allocation to Estimating resulting from Quantity change. (Estimating) (QR)	(-5.1)	(-6.3)
Additional quantity variance resulting from procurement profile adjustments in FY 2016 through FY 2019. (Quantity)	+6.5	+6.1
Realignment of funding resulting from procurement buy profile adjustments in FY 2016 through FY 2019. (Schedule)	0.0	+1.7
Additional schedule variance resulting from procurement profile adjustments in FY 2016 through FY 2019. (Schedule)	-3.4	-2.5
Revised cost estimate in FY 2014 for M-299 life of type buy for obsolescence. (Estimating)	+14.3	+16.1
Revised cost estimate in FY 2016 for Target Sight System Engineering Change Orders and repair. (Estimating)	+8.0	+9.0
Revised cost estimate due to updated procurement strategy and unit prices for Government Furnished Equipment. (Estimating)	-12.8	-14.8
Adjustment for current and prior escalation. (Support)	+2.4	+2.6
Decrease in Other Support due to updated support strategy and realignment of funds to accommodate the purchase of an additional aircraft in FY 2016. (Support)	-106.5	-125.7
Increase in Initial Spares due to revised cost estimate. (Support)	+0.5	+0.6
Procurement Subtotal	-102.3	-166.2

# (QR) Quantity Related

MILCON	\$1	N
Current Change Explanations	Base Year	Then Year
Revised escalation indices. (Economic)	N/A	-0.1
Adjustment for current and prior escalation. (Estimating)	+0.1	+0.1
MILCON Subtotal	+0.1	0.0

#### Contracts

#### **Contract Identification**

**Appropriation:** Procurement

Contract Name: H-1 Upgrades Production Contract Lot 8

**Contractor:** Bell Helicopter Textron

Contractor Location: 600 Hurst Blvd

Hurst, TX 76053

Contract Number: N00019-10-C-0015
Contract Type: Firm Fixed Price (FFP)
Award Date: February 05, 2010

**Definitization Date:** July 25, 2011

Contract Price							
Initial Contract Price (\$M) Current Contract Price (\$M)				Estimated Pr	ice At Completion (\$M)		
Target	Ceiling	Qty	Target	Ceiling	Qty	Contractor	Program Manager
50.3	N/A	33	600.4	N/A	33	600.4	600.4

## **Target Price Change Explanation**

The difference between the Initial Contract Price Target and the Current Contract Price Target is due to the contract award for the Lot 8 UH-1Y and AH-1Z aircraft. The current contract represents the definitization of the Advanced Acquisition Contract for long lead items and, as a result, the Initial Contract Price Target increased from \$50.3M to the Current Contract Price Target of \$600.4M.

## **Cost and Schedule Variance Explanations**

Cost and Schedule Variance reporting is not required on this (FFP) contract.

**Appropriation:** Procurement

Contract Name: H-1 Upgrades Production Contract Lot 9

**Contractor:** Bell Helicopter Textron

Contractor Location: 600 Hurst Blvd

Hurst, TX 76053

Contract Number: N00019-11-C-0023
Contract Type: Firm Fixed Price (FFP)

Award Date: March 14, 2011

Definitization Date: October 16, 2012

Contract Price							
Initial Co	tract Price (\$M) Current Contract Price (\$M)			Estimated Price At Completion (\$M)			
Target	Ceiling	Qty	Target	Ceiling	Qty	Contractor	Program Manager
56.3	N/A	26	474.7	N/A	25	474.7	474.7

### **Target Price Change Explanation**

The difference between the Initial Contract Price Target and the Current Contract Price Target is due to the contract award for the Lot 9 UH-1Y and AH-1Z aircraft. The Initial Contract Price Target was for the Advanced Acquisition Contract (AAC) for long lead items. The Initial Contract Price Target increased from \$48.4M to \$56.3M under a subsequent modification after the Continuing Resolution Authority expired to apply additional advanced procurement funding. The current contract represents the definitization of the AAC for long lead items, as well as other requirements in support of the Lot 9 production aircraft, resulting in a Current Contract Price Target of \$474.7M.

### **Cost and Schedule Variance Explanations**

Cost and Schedule Variance reporting is not required on this (FFP) contract.

**Appropriation:** Procurement

Contract Name: H-1 Upgrades Production Contract Lot 10

**Contractor:** Bell Helicopter Textron

Contractor Location: 600 Hurst Blvd

Hurst, TX 76053

Contract Number: N00019-12-C-0009

**Contract Type:** Fixed Price Incentive(Firm Target) (FPIF)

Award Date: February 13, 2012

Definitization Date: December 27, 2012

Contract Price								
Initial Co	ntract Price (	(\$M)	Current Contract Price (\$M)			Estimated Price At Completion (\$M)		
Target	Ceiling	Qty	Target	Ceiling	Qty	Contractor	Program Manager	
56.7	N/A	25	570.1	586.0	28	570.1	570.1	

## **Target Price Change Explanation**

The difference between the Initial Contract Price Target and the Current Contract Price Target is due to the contract award for the Lot 10 UH-1Y and AH-1Z aircraft. The current contract represents the definitization of the Advanced Acquisition Contract for long lead items and, as a result, the Initial Contract Price Target increased from \$56.7M to the Current Contract Price Target of \$570.1M.

Contract Variance							
Item	Cost Variance	Schedule Variance					
Cumulative Variances To Date (12/31/2015)	+2.2	-119.0					
Previous Cumulative Variances	+8.3	-30.4					
Net Change	-6.1	-88.6					

## **Cost and Schedule Variance Explanations**

The unfavorable net change in the cost variance is due to rework of Main Rotor Gearboxes driven by the need to inspect for, and replace as required, discrepant sub-assembly components, as well as higher than anticipated costs for cabin detail parts.

The unfavorable net change in the schedule variance is due to the impact of the poor quality of the Kaman cabin assembly component from previous ZBN Aircraft Production lots.

**Appropriation:** Procurement

Contract Name: H-1 Upgrades Production Contract Lot 11

**Contractor:** Bell Helicopter Textron

Contractor Location: 600 Hurst Blvd

Hurst, TX 76053

**Contract Number:** N00019-13-C-0023

**Contract Type:** Fixed Price Incentive(Firm Target) (FPIF)

Award Date: April 01, 2013

Definitization Date: May 16, 2014

Contract Price							
Initial Contract Price (\$M) Current Contract Price (\$M)				Estimated Pr	ice At Completion (\$M)		
Target	Ceiling	Qty	Target	Ceiling	Qty	Contractor	Program Manager
13.1	N/A	25	543.7	551.4	24	543.7	543.7

## **Target Price Change Explanation**

The difference between the Initial Contract Price Target and the Current Contract Price Target is due to the contract award for the Lot 11 UH-1Y and AH-1Z aircraft. The current contract represents the reduction to the Lot 11 price associated with the Lot 12 Advanced Procurement of long lead items, resulting in a Current Contract Price Target of \$543.7M.

Contract Variance				
Item	Cost Variance	Schedule Variance		
Cumulative Variances To Date	0.0	0.0		
Previous Cumulative Variances	0.0	0.0		
Net Change	+0.0	+0.0		

### **Cost and Schedule Variance Explanations**

None

#### **Notes**

Lot 11 includes two FY 2013-funded aircraft.

The contract modification to add Earned Value (EV) reporting awarded on September 30, 2015.

Data will be available in the next reporting period.

**Appropriation:** Procurement

Contract Name: H-1 Upgrades Production Contract Lot 12

**Contractor:** Bell Helicopter Textron Inc.

Contractor Location: 600 E Hurst Blvd

Hurst, TX 76053

**Contract Number:** N00019-13-C-0023/12

**Contract Type:** Fixed Price Incentive(Firm Target) (FPIF)

Award Date: August 25, 2015

Definitization Date: August 25, 2015

Contract Price							
Initial Contract Price (\$M) Current Con				ontract Price (	(\$M)	Estimated Pr	ice At Completion (\$M)
Target	Ceiling	Qty	Target	Ceiling	Qty	Contractor	Program Manager
59.7	59.7	26	623.4	635.0	34	623.4	623.4

## **Target Price Change Explanation**

The difference between the Initial Contract Price Target and the Current Contract Price Target is due to receipt of additional funding in support of the Advanced Acquisition Contract (AAC) for long lead items and the subsequent definitization for 34 Lot 12 H-1 Upgrade Aircraft (15 UH-1Y and 19 AH-1Z (including 3 FMS Pakistan ZBN)) and Lot 13 AAC. FPI construct utilizes share ratios as follows: above target 50/50 and below target 50/50.

Contract Variance				
Item	Cost Variance	Schedule Variance		
Cumulative Variances To Date	0.0	0.0		
Previous Cumulative Variances				
Net Change	+0.0	+0.0		

### **Cost and Schedule Variance Explanations**

None

### **General Contract Variance Explanation**

Cost and schedule variances are not reported for this contract, because earned value management reporting has not yet commenced due to an issue with the contract requirement for reporting and will be reported in the next available submission following receipt of data.

#### **Notes**

This is the first time this contract is being reported.

# **Deliveries and Expenditures**

Deliveries					
Delivered to Date Planned to Date Actual to Date Total Quantity Percent Delivered					
Development	4	4	4	100.00%	
Production	184	174	347	50.14%	
Total Program Quantity Delivered	188	178	351	50.71%	

Expended and Appropriated (TY \$M)					
Total Acquisition Cost	12425.9	Years Appropriated	21		
Expended to Date	7551.0	Percent Years Appropriated	80.77%		
Percent Expended	60.77%	Appropriated to Date	9800.4		
Total Funding Years	26	Percent Appropriated	78.87%		

The above data is current as of February 09, 2016.

## **Operating and Support Cost**

#### **Cost Estimate Details**

Date of Estimate: February 09, 2016

Source of Estimate: POE
Quantity to Sustain: 349
Unit of Measure: Aircraft
Service Life per Unit: 30.00 Years

Fiscal Years in Service: FY 2007 - FY 2051

Aircraft quantity is 349 (not including four EMD assets not inducted into the Fleet).

Program currently funded to 347 aircraft; program of record remains 349 aircraft.

2016 inflation rates are included in this estimate.

PB17 Flight Hour controls from document 3871 are used in this estimate.

Cost estimate updated to reflect recovery of AH-1Z delivery schedule through FY 2017.

H-1 Procurement Profile: 189 AH-1Z, 160 UH-1Y.

H-1 Primary Authorized Aircraft profile: 149 AH-1Z, 125 UH-1Y.

Combined squadrons are composed of 15 AH-1Z and 12 UH-1Y aircraft.

The life cycle includes a 30-year service life with an average annual usage of 239 flight hours per AH-1Z aircraft and an average annual usage of 296 flight hours per UH-1Y aircraft accumulating a total of 8,130 operating aircraft years.

Each aircraft has a designed fatigue life of 10,000 hours per aircraft.

Attrition rates are 1% for AH-1Z and 0.7% for UH-1Y.

Pipeline rates are 10% for AH-1Z and 8.3% for UH-1Y.

Maintenance Costs consisting of Aviation Depot Level Repairable and Consumables are now estimated using a bottomsup model, utilizing historical costs and reliability performance projections for both the UH-1Y and AH-1Z.

O&S cost estimate is based on three levels of organic maintenance with chargeable manning (fleet squadron) estimated at 100%.

#### **Sustainment Strategy**

The sustainment strategy for H-1 Upgrades has three major tenants: 1) ensuring Organizational, Intermediate, and Depot level maintenance capabilities are established and that the Program Office optimizes Fleet support based on a three level maintenance concept, 2) ensuring Intermediate level maintenance capability is established and expanded capability is implemented based on approved Business Case Analysis (BCAs), and 3) establishing organic Depot level capability for core components using a direct approach that focuses on components that have the greatest impact on Fleet readiness to include ensuring the correct balance of government and original equipment manufacturer depot component

repair is maintained in support of Fleet readiness.

#### **Antecedent Information**

The H-1 antecedent estimate is a composite of AH-1W and UH-1N series aircraft. Cost per aircraft is the combined three-year (FY 2007 - FY 2009) average of Naval Visibility and Management of Operating and Support Costs Aviation Type Model Series Report database. Manpower for antecedent and upgrade aircraft are set equal as the table of organization is deemed to be equivalent. Antecedent aircraft have historically flown 21.7 flight hours per month and 260 flight hours annually.

Annual O&S Costs BY2008 \$M				
Cost Element	H-1 Upgrades Average Annual Cost Per Aircraft	UH-1N/AH-1W (Antecedent) Average Annual Cost Per Aircraft		
Unit-Level Manpower	1.310	1.310		
Unit Operations	0.370	0.230		
Maintenance	1.430	1.510		
Sustaining Support	0.090	0.110		
Continuing System Improvements	0.190	0.340		
Indirect Support	0.520	0.530		
Other	0.000	0.000		
Total	3.910	4.030		

		Total O&S	Cost \$M	
Item	H-1 Upgrades			UH-1N/AH-1W
Item	Current Produ Objective/T		Current Estimate	(Antecedent)
Base Year	33301.8	36632.0	31711.7	32723.4
Then Year	0.0	N/A	48904.4	N/A

### **Equation to Translate Annual Cost to Total Cost**

H-1 Upgrades Average Annual Cost Per Aircraft = Total O&S Cost (BY) / Total Operating Aircraft Years

\$3.9 M Per Year Per Aircraft = \$31,711.7M / 8,130 Total Operating Aircraft Years

O&S Cost Variance			
Category	BY 2008 \$M	Change Explanations	
Prior SAR Total O&S Estimates - Dec 2014 SAR	33929.8		
Programmatic/Planning Factors	-1937.9	Updated with Aircraft Program Data File (APDF) v119, updated with PB17 flight hours, and changed the	

	calculation to reflect the APDF PAA until TAI cannot meet 50% of squadron's PAA.
Cost Estimating Methodology	1862.8 Updated flight hours to reflect actuals and Planning Factors Memo. Continued transitioning to a Y/Z actuals based estimate.
Cost Data Update	<ul> <li>-2085.4 Updated Flying Hour Program CPH based on latest Flying Hour Program data using FY 2015 prices and updated inflation to the 2016 indices.</li> </ul>
Labor Rate	<ol><li>2.2 Incorporated update for depot labor rates.</li></ol>
Energy Rate	-59.8 Updated Fuel cost /gal to FY 2015 rate for JP5.
Technical Input	0.0
Other	0.0
Total Changes	-2218.1
Current Estimate	31711.7

**Disposal Estimate Details** 

Date of Estimate: February 09, 2016

Source of Estimate: POE

Disposal/Demilitarization Total Cost (BY 2008 \$M): Total costs for disposal of all Aircraft are 80.2

This Rough Order of Magnitude estimate will be refined as the System Disposal Plan Annex to the Life Cycle Sustainment Plan is developed.