Vol. 30, No. 5 ISSN:1541-9576 Periodicals 6200 Aurora Avenue • Suite 200W Des Moines, Iowa 50322-2864, USA

Food Protection Trends

Science and News from the International Association for Food Protection








www.foodprotection.org

Use of Linear Models for Thermal Processing of Acidified Foods

Characterization of Multidrug-resistant Salmonella enterica Typhimurium Isolated from Feedlot Cattle



Does your technology stack up in the battle against *E. coli* O157:H7?

Developed in collaboration with the USDA Agricultural Research Service, the new DuPont Qualicon BAX® System Real-Time PCR Assay for *E. coli* O157:H7 accurately detects all known sub-types of this pathogen in beef, trim and produce.

Using the power of real-time PCR, the BAX® System can process up to 96 enriched samples in less than an hour.

With advanced Scorpion® probes, the new assay incorporates the latest in real-time PCR technology to deliver superior sensitivity and specificity—so you can get the reliable results you need to help keep even the biggest burgers safe.

Accurate, flexible and easy to use—with an elusive enemy like *E. coli* O157:H7, you can trust DuPont Qualicon to deliver science and technology that stacks up to any challenge.

See the latest science from a global leader in food diagnostics.

1-800-863-6842 realtime-ecoli.com Technology rules. Results matter.

DuPont

Qualicon

Campylobacter
E. coli 0157:H7
E. sakazakii
Listeria
L. monocytogenes
Salmonella
Staphylococcus aureus
Vibrio
Yeast and Mold

Copyright © 2010 DuPont. The DuPont Oval Logo, The miracles of science", and BAX' are trademarks or registered trademarks of E.I. du Pont de Nemours and Company or its affiliates. All rights reserved Scorpions' is a registered trademark of DXS Ltd.

QUPOND

The miracles of science

In collaboration with ILSI Europe,
the Society for Applied Microbiology
and the World Health Organization.
With the technical cooperation of the
Food and Agricultural Organization
of the United Nations.



Symposium
will be held at
University
College Dublin

Dublin, Ireland 9-11 June 2010




IAFP's Sixth European

Symposium on Food Safety

The Symposium provides an excellent forum to learn about the latest developments and techniques in food science and food safety.

The mission of IAFP and purpose of the European Symposium is to provide food safety professionals worldwide with a forum to exchange information on protecting the food supply. Join us to learn from and network with the many, recognised food safety experts from Europe and around the world.

Programme information is available at: www.foodprotection.org





6200 Aurora Avenue, Suite 200W Des Moines, Iowa 50322-2864, USA

- + 1 515.276.3344
- + 1 800.369.6337
- + 1 515.276.8655 Fax



VOLUME 30, NO. 5

ARTICLES

- Use of Linear Models for Thermal Processing of Acidified Foods 268 Frederick Breidt, K. P. Sandeep and Fletcher M. Arritt
- 273 Characterization of Multidrug-resistant Salmonella enterica subsp. enterica Serovar Typhimurium var. Copenhagen and Typhimurium Isolated from Feedlot Cattle Ebot S. Tabe, James Oloya, Dawn K. Doetkott and Margaret L. Khaitsa

ASSOCIATION NEWS

- 261 Sustaining Members
- 264 Vickie's View from Your President
- Commentary from the Executive Director 266
- 286 **New Members**

DEPARTMENTS


- 289 What's Happening in Food Safety
- 293 Industry Products
- 312 Coming Events
- 314 Advertising Index

■ EXTRAS

- 281 IAFP Secretary Announcement
- 282 Highlights from the Dubai International Food Safety Conference IAFP 2010
 - 301 Preliminary Program
 - 302 Ivan Parkin Lecture
 - 303 John H. Silliker Lecture
 - 304 Activities
 - 305 General Information
 - 306 Exhibitors
 - 308 Workshops
- 316 Journal of Food Protection Table of Contents
- 318 Audiovisual Library Order Form
- 319 Booklet Order Form
- 320 Membership Application

The publishers do not warrant, either expressly or by implication, the factual accuracy of the articles or descriptions herein, nor do they so warrant any views offered by the authors of said articles and descriptions.

Pathogen Detection Solutions for Food Safety



Microbiology Media Solutions for Food Safety

plated medium for the isolation, detection

- · Faster time to result

- compared to official methods

Find out what we can do for you. Visit us on the web at www.bd.com/ds

BD Diagnostics



International Association for Food Protection

6200 Aurora Avenue, Suite 200W Des Moines, IA 50322-2864, USA Phone: +1 800.369.6337 • +1 515.276.3344 Fax: +1 515.276.8655 E-mail: info@foodprotection.org Web site: www.foodprotection.org

FPT JOURNAL STAFF

David W. Tharp, CAE: Executive Director E-mail: dtharp@foodprotection.org

Lisa K. Hovey, CAE: Managing Editor E-mail: lhovey@foodprotection.org

Donna A. Bahun: Production Editor E-mail: dbahun@foodprotection.org

Pam J. Wanninger: Proofreader

INTERNATIONAL ASSOCIATION FOR FOOD PROTECTION STAFF

David W. Tharp, CAE: Executive Director E-mail: dtharp@foodprotection.org

Lisa K. Hovey, CAE: Assistant Director E-mail: lhovey@foodprotection.org

Donna A. Bahun: Design and Layout E-mail: dbahun@foodprotection.org

Farrah L. Benge: Accounting Assistant E-mail: fbenge@foodprotection.org

Julie A. Cattanach: Membership Services E-mail: jcattanach@foodprotection.org

Donna Gronstal: Senior Accountant E-mail: dgronstal@foodprotection.org

Terri M. Haffner: Program Coordinator E-mail: thaffner@foodprotection.org

Karla K. Jordan: Order Processing E-mail: kjordan@foodprotection.org

Didi Loynachan: JFP Editorial Assistant E-mail: dloynachan@foodprotection.org

Susan A. Smith: Association Services E-mail: ssmith@foodprotection.org

Pam J. Wanninger: Proofreader

ADVERTISING

David Larson

Phone: +1 515.440.2810 Fax: +1 515.440.2809 E-mail: dave@larsonent.com

PROTECTION SCIENCE AND NEWS FROM THE INTERNATIONAL ASSOCIATION FOR FOOD PROTECTION

Food ProtectionTrends (ISSN-1541-9576) is published monthly beginning with the January number by the International Association for Food Protection, 6200 Aurora Avenue, Suite 200W, Des Moines, Iowa 50322-2864, USA. Each volume comprises 12 numbers. Printed by Heuss Printing, Inc., 911 N. Second Street, Ames, Iowa 50010, USA. Periodical Postage paid at Des Moines, Iowa 50318 and additional entry offices.

Manuscripts: Correspondence regarding manuscripts should be addressed to Donna A. Bahun, Production Editor, International Association for Food Protection.

Copyright® 2010 by the International Association for Food Protection. No part of the publication may be reproduced or transmitted in any form, or by any means, electronic or mechanical, including photocopy, recording, or any information storage and retrieval system, except in limited quantitites for the non-commercial purposes of scientific or educational advancement, without permission from the International Association for Food Protection Editorial office.

News Releases, Updates, Coming Events and Cover Photos: Correspondence for these materials should be sent to Donna A. Bahun, Production Editor, International Association for Food Protection.

"Instructions for Authors" may be obtained from our Web site at www.foodprotection.org or from Donna A. Bahun, Production Editor, International Association for Food Protection.

Orders for Reprints: All orders should be sent to Food Protection Trends, Attention: Donna Bahun, International Association for Food Protection. Note: Single copies of reprints are not available from this address; address single copy reprint requests to principal author.

Reprint Permission: Questions regarding permission to reprint any portion of **Food Protection Trends** should be addressed to: Donna A. Bahun, Production Editor, International Association for Food Protection

Business Matters: Correspondence regarding business matters should be addressed to Lisa K. Hovey, Managing Editor, International Association for Food Protection.

Membership Dues: Membership in the Association is available to individuals. Dues are based on a 12 month period. Food Protection Trends, Journal of Food Protection and JFP Online are optional Member benefits. See the Membership form at the back of this issue for pricing information. Correspondence regarding changes of address and dues must be sent to Julie A. Cattanach, Membership Services, International Association for Food Protection.

Sustaining Membership: Three levels of sustaining membership are available to organizations. For more information, contact Julie A. Cattanach, Membership Services, International Association for Food Protection.

Subscription Rates: Food Protection Trends is available by subscription for \$263.00 US, \$278.00 Canada/Mexico, and \$293.00 International. Single issues are available for \$31.00 US and \$40.00 all other countries. All rates include shipping and handling. No cancellations accepted. For more information contact Julie A. Cattanach, Membership Services, International Association for Food Protection.

Claims: Notice of failure to receive copies must be reported within 30 days domestic, 90 days outside US.

Postmaster: Send address changes to Food Protection Trends, 6200 Aurora Avenue, Suite 200W, Des Moines, Iowa 50322-2864, USA.

Food Protection Trends is printed on paper that meets the requirements of ANSI/NISO 239.48-1992.



Life IS a RISK Successful Food Brands Aren't

It's impossible to overestimate the importance of safety to your brand.

That's why 3M Food Safety is dedicated to protecting your brand and improving your productivity. Every day, in more than 100 countries, 3M products are helping food and beverage processors succeed in achieving their goal of maintaining the highest food safety standards possible. Our reliable, proven products include:

- 3M" Petrifilm" Plates
- 3M" Clean-Trace" Hygiene Monitoring Systems
- 3M" Tecra" Pathogen, Toxin and Allergen Testing
- 3M" Sample Handling & Media Solutions
- 3M Microbial Luminescence System

We have the tools you need to succeed. Contact your local 3M Food Safety representative or visit www.3m.com/foodsafety/FPT.

3M

IAFP Gold Sustaining Member

FUTURE ANNUAL MEETINGS

FOOD Protection, FOOD PROTECTION TRENDS

International Association for

EXECUTIVE BOARD

PRESIDENT, Vickie Lewandowski, M.S., Kraft Foods, I Kraft Court, Glenview, IL 60025-5066, USA; Phone: 847.646.6798; E-mail: vlewandowski@kraft.com

PRESIDENT-ELECT, Lee-Ann Jaykus, Ph.D., North Carolina State University, Dept. of Food Science, Schaub Hall, Room 339A, 400 Dan Allen Drive, Raleigh, NC 27695-7624, USA; Phone: 919.513.2074; E-mail: leeann_jaykus@ncsu.edu

VICE PRESIDENT, Isabel Walls, Ph.D., USDA–The National Institute of Food and Agriculture, 800 – 9th St. SW, Room 3423, Washington, D.C. 20024-2475, USA; Phone: 202.401.6357; E-mail: iwalls@nifa.usda.gov

SECRETARY, Katherine M. J. Swanson, Ph.D., Ecolab, 655 Lone Oak Dr., Eagan, MN 55121-1649, USA; Phone: 651.795.5943; E-mail: katie. swanson@ecolab.com

PAST PRESIDENT, J. Stan Bailey, Ph.D., bioMérieux, Inc., 1290 Creekshore Dr., Athens, GA 30606-6229, USA; Phone: 706.201.7564; E-mail: stan. bailey@na.biomerieux.com

AFFILIATE COUNCIL CHAIRPERSON, Dan Erickson, Harold Wainess & Associates, 2460 1st Ave. E., North St. Paul, MN 55109-3243; Phone: 651.779.3700; E-mail: djerickson2460@aol.com

EXECUTIVE DIRECTOR, David W. Tharp, CAE, 6200 Aurora Ave., Suite 200W, Des Moines, IA 50322-2864, USA; Phone: 515.276.3344; E-mail: dtharp@foodprotection.org

SCIENTIFIC EDITOR

David A. Golden, Ph.D., University of Tennessee, Dept. of Food Science and Technology, 2605 River Dr., Knoxville, TN 37996-4591, USA; Phone: 865. 974.7247; E-mail: david.golden@tennessee.edu

IAFP 2010

AUGUST 1-4

Anaheim Convention Center
Anaheim, California

IAFP 2011

JULY 31-AUGUST 3

Midwest Airlines Center Milwaukee, Wisconsin

IAFP 2012

JULY 22-25

Rhode Island Convention Center Providence, Rhode Island

"The mission of the Association is to provide food safety professionals worldwide with a forum to exchange information on protecting the food supply."



FPT EDITORIAL BOARD

| JULIE A. ALBRECHT (12) | Lincoln, NE |
|--|--|
| ELIZABETH ANDRESS (11) | Athens, GA |
| KRISTINA BARLOW (12) | |
| SANDRA BASTIN (12) | Lexington, KY |
| MARK BERRANG (11) | |
| RENEE R. BOYER (10) | |
| TOM G. BOUFFORD (10) | |
| CHRISTINE BRUHN (12) | |
| SCOTT BURNETT (II) | |
| MARK W. CARTER (11) | |
| BENJAMIN CHAPMAN (I2) | |
| WARREN S. CLARK, JR. (10) | |
| ROCHELLE CLAVERO (11) | |
| JULIAN M. COX (12) | |
| FAITH CRITZER (10) | |
| CATHERINE N. CUTTER (10) | |
| MICHELLE DANYLUK (II) | |
| JAMES S. DICKSON (10) | |
| FRANCISCO DIEZ-GONZALEZ (11) | |
| JOSEPH D. EIFERT (II) | |
| PHYLLIS ENTIS (11) | 9 |
| DAVID GOMBAS (12) | |
| ROBERT B. GRAVANI (10) | |
| JUDY D. GREIG (11) | |
| DALE GRINSTEAD (11) | |
| JUDY HARRISON (11) | |
| JOHN HOLAH (12) | |
| SCOTT HOOD (10) | |
| | |
| IAN JENSEN (10) | , |
| SOPHIA KATHARIOU (II) | |
| DATRICIA MENDALI (III) | |
| PATRICIA KENDALL (II) | Fort Collins, CO |
| KALMIA E. KNIEL (11) | Fort Collins, CO Newark, DE |
| KALMIA E. KNIEL (11) DENISE LINDSAY (11) | Fort Collins, CO Newark, DE Wits, South Africa |
| KALMIA E. KNIEL (11) DENISE LINDSAY (11) SUSAN K. MCKNIGHT (11) | Fort Collins, CO Newark, DE Wits, South Africa Northbrook, IL |
| KALMIA E. KNIEL (11) DENISE LINDSAY (11) SUSAN K. MCKNIGHT (11) RUTH L. PETRAN (10) | |
| KALMIA E. KNIEL (II) DENISE LINDSAY (II) SUSAN K. MCKNIGHT (II) RUTH L. PETRAN (I0) KATHLEEN T. RAJKOWSKI (II) | Fort Collins, CO Newark, DE Wits, South Africa Northbrook, IL Eagan, MN Wyndmoor, PA |
| KALMIA E. KNIEL (11) | Fort Collins, CO Newark, DE Wits, South Africa Northbrook, IL Eagan, MN Wyndmoor, PA Springfield, MO |
| KALMIA E. KNIEL (11) | Fort Collins, CO Newark, DE Wits, South Africa Northbrook, IL Eagan, MN Wyndmoor, PA Springfield, MO Knoxville, TN |
| KALMIA E. KNIEL (11) | Fort Collins, CO Newark, DE Wits, South Africa Northbrook, IL Eagan, MN Wyndmoor, PA Springfield, MO Knoxville, TN East Lansing, MI |
| KALMIA E. KNIEL (11) | Fort Collins, CO Newark, DE Wits, South Africa Northbrook, IL Eagan, MN Wyndmoor, PA Springfield, MO Knoxville, TN East Lansing, MI Pensacola, FL |
| KALMIA E. KNIEL (11) DENISE LINDSAY (11) SUSAN K. MCKNIGHT (11) RUTH L. PETRAN (10) KATHLEEN T. RAJKOWSKI (11) GLENNER M. RICHARDS (11) JENNIFER K. RICHARDS (10) SARAH J. RISCH (11) ROBERT L. SANDERS (10) KYLE SASAHARA (10) | Fort Collins, CO Newark, DE Wits, South Africa Northbrook, IL Eagan, MN Wyndmoor, PA Springfield, MO Knoxville, TN East Lansing, MI Pensacola, FL Hilo, HI |
| KALMIA E. KNIEL (II) | Fort Collins, CO Newark, DE Wits, South Africa Northbrook, IL Eagan, MN Wyndmoor, PA Springfield, MO Knoxville, TN East Lansing, MI Pensacola, FL Hilo, HI Ames, IA |
| KALMIA E. KNIEL (11) DENISE LINDSAY (11) SUSAN K. MCKNIGHT (11) RUTH L. PETRAN (10) KATHLEEN T. RAJKOWSKI (11) GLENNER M. RICHARDS (11) JENNIFER K. RICHARDS (10) SARAH J. RISCH (11) ROBERT L. SANDERS (10) KYLE SASAHARA (10) JOE SEBRANEK (12) AMARAT H. SIMONNE (11) | Fort Collins, CO Newark, DE Wits, South Africa Northbrook, IL Eagan, MN Wyndmoor, PA Springfield, MO Knoxville, TN East Lansing, MI Pensacola, FL Hilo, HI Ames, IA Gainesville, FL |
| KALMIA E. KNIEL (11) DENISE LINDSAY (11) SUSAN K. MCKNIGHT (11) RUTH L. PETRAN (10) KATHLEEN T. RAJKOWSKI (11) GLENNER M. RICHARDS (11) JENNIFER K. RICHARDS (10) SARAH J. RISCH (11) ROBERT L. SANDERS (10) KYLE SASAHARA (10) JOE SEBRANEK (12) AMARAT H. SIMONNE (11) O. PETER SNYDER (10) | Fort Collins, CO Newark, DE Wits, South Africa Northbrook, IL Eagan, MN Wyndmoor, PA Springfield, MO Knoxville, TN East Lansing, MI Pensacola, FL Hilo, HI Ames, IA Gainesville, FL St. Paul, MN |
| KALMIA E. KNIEL (11) DENISE LINDSAY (11) SUSAN K. MCKNIGHT (11) RUTH L. PETRAN (10) KATHLEEN T. RAJKOWSKI (11) GLENNER M. RICHARDS (11) JENNIFER K. RICHARDS (10) SARAH J. RISCH (11) ROBERT L. SANDERS (10) KYLE SASAHARA (10) JOE SEBRANEK (12) AMARAT H. SIMONNE (11) O. PETER SNYDER (10) JOHN N. SOFOS (11) | Fort Collins, CO Newark, DE Wits, South Africa Northbrook, IL Eagan, MN Wyndmoor, PA Springfield, MO Knoxville, TN East Lansing, MI Pensacola, FL Hilo, HI Ames, IA Gainesville, FL St. Paul, MN Ft. Collins, CO |
| KALMIA E. KNIEL (11) DENISE LINDSAY (11) SUSAN K. MCKNIGHT (11) RUTH L. PETRAN (10) KATHLEEN T. RAJKOWSKI (11) GLENNER M. RICHARDS (11) JENNIFER K. RICHARDS (10) SARAH J. RISCH (11) ROBERT L. SANDERS (10) KYLE SASAHARA (10) JOE SEBRANEK (12) AMARAT H. SIMONNE (11) O. PETER SNYDER (10) JOHN N. SOFOS (11) KELLY A. STEVENS (11) | Fort Collins, CO Newark, DE Wits, South Africa Northbrook, IL Eagan, MN Wyndmoor, PA Springfield, MO Knoxville, TN East Lansing, MI Pensacola, FL Hilo, HI Ames, IA Gainesville, FL St. Paul, MN Ft. Collins, CO Golden Valley, MN |
| KALMIA E. KNIEL (II) DENISE LINDSAY (II) SUSAN K. MCKNIGHT (II) RUTH L. PETRAN (I0) KATHLEEN T. RAJKOWSKI (II) GLENNER M. RICHARDS (II) JENNIFER K. RICHARDS (I0) SARAH J. RISCH (II) ROBERT L. SANDERS (I0) KYLE SASAHARA (I0) JOE SEBRANEK (I2) AMARAT H. SIMONNE (II) O. PETER SNYDER (I0) JOHN N. SOFOS (II) KELLY A. STEVENS (II) T. MATTHEW TAYLOR (I0) | Fort Collins, CO Newark, DE Wits, South Africa Northbrook, IL Eagan, MN Wyndmoor, PA Springfield, MO Knoxville, TN East Lansing, MI Pensacola, FL Hilo, HI Ames, IA Gainesville, FL St. Paul, MN Ft. Collins, CO Golden Valley, MN College Station, TX |
| KALMIA E. KNIEL (11) DENISE LINDSAY (11) SUSAN K. MCKNIGHT (11) RUTH L. PETRAN (10) KATHLEEN T. RAJKOWSKI (11) GLENNER M. RICHARDS (11) JENNIFER K. RICHARDS (10) SARAH J. RISCH (11) ROBERT L. SANDERS (10) KYLE SASAHARA (10) JOE SEBRANEK (12) AMARAT H. SIMONNE (11) O. PETER SNYDER (10) JOHN N. SOFOS (11) KELLY A. STEVENS (11) | Fort Collins, CO Newark, DE Wits, South Africa Northbrook, IL Eagan, MN Wyndmoor, PA Springfield, MO Knoxville, TN East Lansing, MI Pensacola, FL Hilo, HI Ames, IA Gainesville, FL St. Paul, MN Ft. Collins, CO Golden Valley, MN College Station, TX Ames, IA |

There are MORE THAN 3,400 reasons for your organization to join IAFP as a SUSTAINING MEMBER



As a SUSTAINING MEMBER, consider the more than 3,400 members of the International Association for Food Protection (IAFP) who share your commitment for ensuring the safety of the world's food supply.

- · Members will see your organizations' name in our monthly publications.
- Members will interact with you at IAFP's Annual Meeting
- Members will appreciate your sponsorship of keynote speakers at our Annual Meeting.
- Members will link to your Web site from the IAFP Web site

As a SUSTAINING MEMBER, your organization will enjoy these and other outstanding benefits of being associated with an organization representing more than 3,400 food safety professionals dedicated to Advancing Food Safety Worldwide®, and that is the best reason of all for joining IAFP.



Visit foodprotection.org to learn more about the various Sustaining Membership programs available to organizations like yours.

SUSTAINING MEMBERS

3M

3M Food Safety St. Paul, MN www.3m.com ECOTUB. 2

Ecolab Inc. St. Paul, MN www.ecolab.com

AB Applied Biosystems

Applied Biosystems
Foster City, CA
www.appliedbiosystems.com

Kelloggis

Kellogg Company Battle Creek, MI www.kellogg.com

⊕ BD

BD Diagnostics Sparks, MD www.bd.com kraft foods

Kraft FoodsGlenview, IL
www.kraftfoods.com



bioMérieux, Inc. Hazelwood, MO www.biomerieux.com MAPLE

Maple Leaf Foods Toronto, Ontario, Canada www.mapleleaf.com

BIO RAD

Bio-Rad Laboratories Hercules, CA www.biorad.com Nestle

Good Food, Good Life

Nestle USA, Inc. Glendale, CA www.nestle.com

Cargill

Cargill Minneapolis, MN www.cargill.com PEPSICO

PepsiCo Chicago, IL www.pepsico.com

The Coca Cola Company

The Coca-Cola Company Atlanta, GA www.thecoca-colacompany.com SGS

SGS North America Fairfield, NJ www.us.sgs.com

ConAgra Foods ConAgra Foods, Inc. Omaha, NE www.conagrafoods.com



Silliker Inc. Homewood, IL www.silliker.com



DuPont QualiconWilmington, DE
www.dupont.com



VLM Food Trading International Inc. Kirkland, Quebec, Canada www.vlmtrading.com

(Continued on next page)

SUSTAINING MEMBERS

SILVER (Continued)



AEGIS Food Testing Laboratories

North Sioux City, SD www.aegisfoodlabs.com



Johnson Diversey

Sharonville, OH www.johnsondiversey.com



AIV Microbiology & Food Safety Consultants, LLC

Hawthorn Woods, IL www.aivfoodsafety.com



MATRIX MicroScience, Inc.

Golden, CO www.matrixmsci.com



Chemstar Corporation

Lithia Springs, GA www.chemstarcorp.com



Orkin Commercial Services

Atlanta, GA www.OrkinCommercial.com



Dubai Municipality

Dubai, United Arab Emirates www.dm.gov.ae



Quality Flow Inc.

Northbrook, IL www.qualityflow.com



F & H Food Equipment Co.

Springfield, MO www.fhfoodequipment.com



Supervalu

Eden Prairie, MN www.supervalu.com



Food Safety Net Services, Ltd.

San Antonio, TX www.food-safetynet.com



Weber Scientific

Hamilton, NJ www.weberscientific.com

SUSTAINING

3-A Sanitary Standards, Inc., McLean, VA; www.3-a.org

Abbott Nutrition, Columbus, OH; www.abbottnutrition.com

ABC Research Corporation, Gainesville, FL; www.abcr.com

Advanced Instruments, Inc., Norwood, MA; www.aicompanies.com

AEMTEK, Inc., Fremont, CA; www.aemtek.com

ASI Food Safety Consultants, Inc., St. Louis, MO; www.asifood.com

Bentley Instruments, Inc., Chaska, MN; www.bentleyinstruments.com

BioControl Systems, Inc., Bellevue, WA; www.biocontrolsys.com

Biolog, Inc., Hayward, CA; www.biolog.com

Burger King Corp., Miami, FL; www.burgerking.com

Charm Sciences, Inc., Lawrence, MA; www.charm.com

Chemir Analytical Services, Maryland Heights, MO; www.chemir.com

Chestnut Labs, Springfield, MO; www.chestnutlabs.com

DARDEN Restaurants, Inc., Orlando, FL; www.darden.com

De Wafelbakkers, North Little Rock, AR; www.dewafelbakkers.com

Decagon Devices, Inc., Pullman, WA; www.decagon.com

Deibel Laboratories, Inc., Lincolnwood, IL; www.deibellabs.com

DeLaval Cleaning Solutions, Kansas City, MO; www.delaval.com

Delhaize Group, Brussels, Belgium; www.delhaizegroup.com

DNV, Orland Park, IL; www.dnvcert.com

DonLevy Laboratories, Crown Point, IN; www.donlevylab.com

SUSTAINING MEMBERS

SUSTAINING

DQCI Services, Mounds View, MN; www.dqci.com

Electrol Specialties Co., South Beloit, IL; www.esc4cip.com

Elena's, Auburn, Hills, MI; www.elenas.com

Fisher Scientific, Pittsburgh, PA; www.fishersci.com

Food Directorate, Health Canada, Ottawa, Ontario, Canada; www.hc-sc.gc.ca

Food Lion, LLC, Salisbury, NC; www.foodlion.com

Food Research Institute, University of Wisconsin–Madison Madison, WI; www.wisc.edu/fri/

Grocery Manufacturers Association, Washington, D.C.; www.gmaonline.org

Hardy Diagnostics, Santa Maria, CA; www.hardydiagnostics.com

HiMedia Laboratories Pvt. Limited, Mumbai, Maharashtra, India; www.himedialabs.com

IBA Inc., Millbury, MA; 508.865.6911

Idaho Technology, Inc., Salt Lake City, UT; www.idahotech.com

IDEXX Laboratories, Westbrook, ME; www.idexx.com

IEH Laboratories & Consulting Group, Lake Forest Park, WA; www. jehinc.com

International Dairy Foods Association, Washington, D.C.; www.idfa.org

Iowa State University Food Microbiology Group, Ames, IA; www.iastate.edu

The Kroger Co., Cincinnati, OH; www.kroger.com

Lester Schwab Katz & Dwyer, LLP; Short Hills, NJ; www.lskdnylaw.com

Malt-O-Meal Company, Northfield, MN; www.malt-o-meal.com

Margaritaville Enterprises, LLC, Orlando, FL; www.margaritaville.com

Michelson Laboratories, Inc., Commerce, CA; www.michelsonlab.com

Michigan State University-ProMS in Food Safety, East Lansing, MI; www.msu.edu

Microbial-Vac Systems, Inc., Bluffdale, UT; www.m-vac.com

MicroBioLogics, Inc., St. Cloud, MN; www.microbiologics.com

Microbiology International, Frederick, MD; www.800ezmicro.com

Micro-Smedt, Herentals, Belgium; www.micro-smedt.be

Nasco International, Inc., Fort Atkinson, WI; www.enasco.com

The National Food Laboratory, Inc., Dublin, CA; www.thenfl.com

Nelson-Jameson, Inc., Marshfield, WI; www.nelsonjameson.com

Neogen Corporation, Lansing, MI; www.neogen.com

NSF International, Ann Arbor, MI; www.nsf.com

OpGen, Gaithersburg, MD; www.opgen. com

Oxoid Canada, Nepean, Ontario, Canada; www.oxoid.com

Penn State University, University Park, PA; www.psu.edu

Process Tek, Des Plaines, IL; www.processtek.net

Publix Super Markets, Inc., Lakeland, FL; www.publix.com **Q Laboratories, Inc.,** Cincinnati, OH; www.glaboratories.com

R&F Laboratories, Downers Grove, IL; www.rf-labs.com

Randolph Associates, Birmingham, AL; www.raiconsult.com

REMEL, Inc., Lenexa, KS; www.remel.com

Rochester Midland Corporation, Rochester, NY; www.rochestermidland. com

rtech[™] laboratories, St. Paul, MN; www.rtechlabs.com

SDIX, Newark, DE; www.sdix.com

Seiberling Associates, Inc., Dublin, OH; www.seiberling.com

Siemens Building Technologies, Inc., Buffalo Grove, IL; www.buildingtechnologies.usa.siemens.com

Sodexo, Gaithersburg, MD; www. sodexousa.com

The Steritech Group, Inc., Charlotte, NC; www.steritech.com

Texas A&M University-Center for Food Safety, College Station,TX; www.tamu.edu

ThermoDrive LLC, Grand Rapids, MI; www.thermodrivellc.com

United Fresh Produce Association, Washington, D.C.; www.unitedfresh.org

Walmart, Bentonville, AR; www. walmart.com

Walt Disney World Company, Lake Buena Vista, FL; www.disney.com

Wegmans Food Markets, Inc., Rochester, NY; www.wegmans.com

WTI, Inc., lefferson, GA; www.wtiinc.com

"VICKIE'S VIEW" FROM YOUR PRESIDENT

reetings to All! Spring has certainly sprung here in Illinois! In fact, I am sitting outside as I write this column, enjoying the first 70+ degree day we have had since September. The arrival of spring brings a lot of changes, new things and new events. My family and I recently attended a spring festival at the boys' school. One of the organized events was "The Cake Walk." The premise of the game is the same as musical chairs; there is a circle of spots, with one spot less than the number of walkers. When the music starts, the children walk around in a circle; when the music stops everyone stops, hopefully on a spot. The child without a spot to stand on is out of the game. The game continues until there is one child left, the winner of a sugary sweet cake! As you can imagine, with a prize like that on the line all of the children were desperate to be the last standing. As the game neared the end there was a lot of fast walking, pushing, a little shoving and the like going on. In the end, neither of my boys won a cake but walked away with a few bruises to show for their efforts! As I watched this event it reminded me a lot of the IAFP Silent Auction held each year at the Annual Meeting. More than once I've walked away empty handed with only bruises to show for my efforts! There really is nothing "silent" about the event and it is more like a sporting event than an auction. I truly look forward to the Silent Auction every year, the items and the mad rush as the clock winds down. The last 15 seconds are analogous to only one spot being left in the cake walk event!

For IAFP the arrival of spring brings about an abundance of new news! The IAFP staff recently said tearful goodbyes to two coworkers; Lani McDonald and Tamara Ford. Both Lani and Tamara have left IAFP for moves out-of-state to pursue other opportunities. At the same time, the staff has welcomed two new people to the



By VICKIE LEWANDOWSKI PRESIDENT

"Your participation and support of the Foundation will enable IAFP to continue to achieve its Mission"

IAFP office; Susan Smith and Terri Haffner. Susan is replacing Lani and is already hard at work supporting the affiliate needs. Terri has moved into Tamara's position and has jumped in right where Tamara left off in organizing the European Symposium happening June 2010 in Dublin as well as working non-stop on the Annual Meeting to be held August 2010 in Anaheim. We wish Tamara and Lani the best and enthusiastically welcome Susan and Terri!

With spring comes the Secretary election results. Don Schaffner is our new incoming Secretary; please extend your congratulations to him! At this time we also extend a huge thank you to Maria Teresa Destro for her commitment to our Association as exemplified by her willingness to be a candidate in the election. I would also like to thank all of our committed members who took the time to participate in the election by voting! Spring also reveals the result of the efforts of many of our members' hard work, those who took the time to coordinate award nominations, those who wrote letters of support for a nominee and those who served as jurors, on award committees. I am pleased to be able to report that this year we had a nomination for every award! Thanks to all of you who recognized your colleagues. The award winners will be announced soon.

Each spring we also have the honor of awarding Student Travel Scholarships. Please join us in congratulating these scholarship recipients:

- · Abel Atukwase, Makerere University, Uganda
- Mary Pia Cuervo, Texas A&M,
- Vania Ferreira, Portuguese Catholic University, Portugal
- Clyde Manuel, Colorado State University, USA
- Csaba Nemeth, University of Budapest, Hungary
- · Anh Linh Nguyen, University of New South Wales, Australia
- Iryna Sybirtseva, North Carolina State University, USA
- Duygu Tosun, Ege University,

The Student Travel Scholarships are funded from the IAFP Foundation. The Foundation also supports the Ivan Parkin Lecture, the John H. Silliker Lecture, Annual Meeting speaker travel support, the Developing Scientist Competition and shipment of IFP and FPT journals to developing countries through FAO. The Foundation is

currently funded through contributions from corporations and individuals.

A large portion of the support is provided from the Sustaining Membership of IAFP. The Sustaining Membership Program is a unique way for organizations to partner with the Association. There are three levels of Sustaining Membership: Gold (\$5,000/year), Silver (\$2,500/year) and Sustaining (\$750/year). We currently have 18 Gold memberships, 12 Silver memberships and 75 Sustaining memberships. Sustaining Members receive all the benefits of Association Membership plus discounts on advertising and exhibit space, depending on their level of support. Members can designate an individual or individuals, depending on level, from within their organization to receive all the benefits of IAFP membership. For more information, please go to the IAFP Web site at http:/www.foodprotection.org/ membership/types-of-membership/ sustaining/.

Support from individuals is also crucial to the Foundation. Contributions, big or small, make a positive impact on the Fund and subsequently an impact on the programs it supports. One of the easiest and most fun ways to make an individual contribution is by donating an item to the Silent Auction. That's right, proceeds from the "brutal" event I referred to earlier goes to the IAFP Foundation.

You can contribute to the IAFP Foundations' Silent Auction today by contacting Donna Gronstal via E-mail (dgronstal@foodprotection. org) or phone (+1 515.276.3344 or +1 800.369.6337). The items in past auctions have ranged from t-shirts to jewelry to an antique microscope, with a lot of wine and food in between! Following is a sample of items donated last year:

- · 3M Food Safety Gift Box
- "Taste of Chicago" Gift Certificates
- "Experience Atlanta" Gift Basket
- Rosemary's Garden Bath & Body Products
- 2010 Annual Meeting Registration
- Jimmy Buffet Autographed Album
- Cultured Freshwater Pearl Necklace w/Sapphire and Silver Clasp
- · JFP On-A-Stick (Back Issues)
- Y'all Come Eat Signed by Paula Deen
- Author Signed Scientific Text Books
- · 10 lb Nestle Crunch Bar

Be sure to stop by the Silent Auction at the Anaheim meeting and let the bidding begin!

Of course there are some who share the philosophy of Steven Spielberg (American Film director and producer), "Why pay a dollar for a bookmark? Why not use the dollar for a bookmark?" Why buy an item for the Silent Auction to support the Foundation?

Why not donate that money directly instead? Go for it! You can easily make an individual general donation. In addition to making a general donation, IAFP is pleased to now be able to offer our supporters the ability to make a donation as a Tribute or a Memorial Donation instead! If the donation is a Tribute or Memorial, there is an option to send a card. For more information, contact David Tharp via E-mail (dtharp@foodprotection. org) or phone (+1 515.276.3344 or +1 800.369.6337).

In addition to the Silent Auction, each year at the Annual Meeting there is also a special fundraising event for the Foundation. This year we will be incorporating the Foundation fundraising event with the golf outing. We are looking for sponsorship in the form of money and or prizes for this event. This is a great opportunity for a company or organization. There are 18 holes available to sponsor, various contests (closest to the pin, longest putt, longest drive, etc.). This is IAFP's first time holding this event as a fundraiser and we need your help to make this a fun and successful event. Any and all ideas are welcomed. Please reach out to me or the IAFP staff with your ideas. Your participation and support of the Foundation will enable IAFP to continue to achieve its Mission; to provide food safety professionals worldwide with a forum to exchange information on protecting the food supply. As always, you can reach me directly by E-mail at VLewandowski@kraft.com.

"COMMENTARY" M THE EXECUTIVE DIRECTOR

any times I am asked how IAFP decides on our meeting locations, whether it be Annual Meeting, our European Symposium or the International Symposium. It might be good to review our procedures to familiarize you with our selection process.

For the IAFP Annual Meeting, we are normally working on site selection four to five years in advance of the actual meeting taking place. We have found that this ensures our ability to find locations that match well with the needs of our meetings and attendees. For instance, at the current time we are working to finalize contracts for IAFP 2014 and have begun the city selections for IAFP 2015.

We begin the selection process with a Board review of where we have been (prior meeting locations) and where we will be meeting in the upcoming years. By looking at those locations, we can then assess if there is an area of the country that we have not recently held a meeting or do not have plans to hold a meeting in for a number of years. Our "unwritten rule" is to not return to the same city or state for a 10-year period. We also avoid returning to the same facilities within a city where we have previously met. By adhering to these "guidelines," we feel our Annual Meeting attendees are able to experience new cities and exciting properties each and every year.

Once a review of our past and near future locations is completed, we can then properly look to the future. In an Executive Board discussion, regions of the country are discussed and advantages of each are addressed. The Board ends their discussion with a short list of cities to be considered. It should also



By DAVID W. THARP, CAE **EXECUTIVE DIRECTOR**

"We feel our **Annual Meeting** attendees are able to experience new cities and exciting properties each and every year"

be stated that IAFP avoids holding successive meetings in the same geographic region. For instance, we do not want to hold a meeting in Orlando followed by a meeting in Atlanta. It is our preference to move it around the country to allow for variety and ease of access for Members around North America and the world.

At the point where the Board develops a list of cities, IAFP staff then conducts a search of facilities in those cities and arrives at viable options for the Board to consider. After this Board discussion and arriving at a more defined direction, staff continues to focus in on a specific city or facility to arrive at contractual agreements. It is a long process, but one that has proven to provide a good variety of facilities in many interesting cities around North America. We are fortunate to be of a size where we have many options for facilities to accommodate our Annual Meeting needs. Although we have outgrown most single facility properties, we have found many new opportunities that offer new areas to explore!

For our European Symposium, we rely on the organizing committee to give us direction on where to establish our meeting site. In years past, we held this symposium during the fourth quarter of the year and that was somewhat limiting on acceptable locations. This year, we moved the symposium to lune and will hold the event in Dublin, In the future, we hope to be able to establish at least a two-year list of future locations but at present, we are still planning one-year at a time in Europe.

We have seen an increased interest in the European Symposium and have worked to spread the news about IAFP's efforts in Europe. If you have colleagues in Europe who could participate we hope you will encourage their active involvement in IAFP's European Symposium. This can help to further their contact list within Europe and beyond.

To conclude, let me review our International Symposium and how it is developed. Currently, we are working on the Third International Symposium on Food Safety to be held September 21–24 in Bogota, Colombia. This International Symposia and our past symposia held in Seoul, Korea and Campinas, Brazil have been fully organized with the direct assistance of our Affiliate organizations in these countries. They establish the program, the facilities, location and contract for all services. We have found this to be the best process to follow since they know the local business practices and customs.

Both the Campinas and Seoul Symposia were very successful and helped to bring IAFP's spirit of providing food safety professionals worldwide with a forum to exchange information on protecting the food supply to those countries. We look forward to the unique opportunities presented by the upcoming Bogota Symposium and hope to see many new and current IAFP Members this September!

To date, our efforts with the International Symposia have been organized around the goal of holding a symposium in Latin America every other year, then holding the alternating year in another region of the world. We anticipate being able to grow our international participation around the globe by becoming more and more visible in areas where IAFP Affiliate organizations reside.

Should you have any questions about IAFP's meeting structure, feel free to contact me through the IAFP office. We look forward to the opportunity to welcome you to one or more of IAFP's meetings in the future!

Announcing

IAFP's New Professional Development Groups holding organizational meetings at IAFP 2010

Food Defense
Packaging
Pre-Harvest Food Safety
Young Professionals

For a complete committee meeting schedule, go to our Web site at www.foodprotection.org



Use of Linear Models for Thermal Processing of Acidified Foods

FREDERICK BREIDT, K.P. SANDEEP² and FLETCHER M. ARRITT*² ¹USDA/ARS, 322 Schaub Hall, North Carolina State University, Raleigh, NC 27603-7624, USA; ²Dept. of Food, Bioprocessing, and Nutrition Sciences, 129 Schaub Hall, North Carolina State University, Raleigh, NC 27695-7624, USA

ABSTRACT

Acidified vegetable products with a pH above 3.3 must be heat processed to assure the destruction of Escherichia coli O157:H7, Salmonella enterica, Listeria monocytogenes, and other pathogenic bacteria that might be present in the product. Recently, the Food and Drug Administration has required that linear models for heat process data be used with electronic process filing forms. Existing recommendations for heat processing acidified vegetables are based on non-linear (Weibull and exponential decay) models. We report here the parameters for a linear model that meets or exceeds the established heat processing conditions needed to assure safety.

INTRODUCTION

Acid and acidified foods are partially defined in the Code of Federal Regulations as foods having a final equilibrium pH at or below 4.6 (21 CFR part 114), with a water activity of 0.85 or greater. Fermented and refrigerated products are excluded from this regulation. The pH 4.6 value was based on data show-

ing that spores of Clostridium botulinum will not germinate and produce neurotoxin at or below pH 4.6 (6). Acid foods include, among other things, fermented vegetables such as cucumber pickles or sauerkraut, which naturally have a pH below 4.6. Acidified foods achieve pH 4.6 or lower by the addition of an acidulent (typically acetic acid) or acid food

ingredients. Acidified foods include most fresh pack cucumber pickle and pepper products.

Fermented cucumber pickles are primarily sold to customers who purchase hamburger dill pickle slices on a wholesale basis. Fermented pickles are excluded from regulation in 21 CFR part 114 because a variety of antimicrobial metabolites (such as organic aids, peroxides, antimicrobial peptides) that eliminate vegetative pathogens are produced during fermentation (5). The retail market, however, is dominated by acidified shelf stable pickled vegetables (fresh pack products), including cucumber pickles, peppers and other vegetables. Acetic acid is commonly used as the primary acidulent in these products. The pH of acidified cucumber pickles is typically between 3.4 and 4.1. At this pH, the survival of acid resistant bacterial pathogens (Escherichia coli O157:H7, Salmonella enterica, and Listeria monocytogenes) that may be present on fresh vegetables is a concern. While these pathogens do not grow in acidified vegetables, they may survive long enough to cause disease (2).

A peer-reviewed article

*Author for correspondence: Phone: 919.513.0176; Fax: 919.515.7124
E-mail: fletcher_arritt@ncsu.edu

TABLE I. D values from TDT data

| Temp (°C) | R ² | D value ^a |
|-----------|----------------|----------------------|
| 50 | 0.96 | 17.65 (0.91) |
| 52 | 0.94 | 12.58 (0.68) |
| 54 | 0.86 | 7.34 (0.70) |
| 56 | 0.90 | 4.31 (0.45) |
| 58 | 0.98 | 1.37 (0.034) |
| 60 | 0.97 | 0.58 (0.023) |

 $^{\rm a}\textsc{One}$ log reduction time (min.); standard error for each value is shown in parentheses.

TABLE 2. Z and FValues

| Modela | Z value (°F) | F ₁₆₀ ^b |
|------------------|--------------|-------------------------------|
| Exp. Decay (5SE) | 19.50 | 1.20 |
| Exp. Decay | 15.70 | 0.34 |
| Five D Model | 11.98 | 0.08 |
| One D Model | 11.98 | 0.02 |

^aModels as described in the text: Exp. Decay (5SE), exponential decay model with five times the standard error added; Exp. Decay, exponential decay model; Five D Model, linear model based on a five log reduction; One D Model, linear model based on a one log reduction.

^bF₁₆₀: Time in minutes (F value) needed to achieve the predicted reduction in cell numbers at a reference temperature of 160°F.

The infectious dose for *E. coli* O157:H7 may be as low as one to ten cells. For this reason, acidified vegetables must be processed to assure a five log reduction in acid resistant pathogenic bacteria.

The details of the processes that are needed to assure safety of acidified vegetables are included in process filings, which manufacturers file with the Food and Drug Administration (FDA). There are two kinds of processes that have been shown to assure a five log reduction in acid resistant pathogens. The acid present in some products may be sufficient to assure a five log reduction in numbers of acid resistant pathogens. For this reason, products with acetic acid as the primary acidulent and a pH below 3.3 do not require a heat process, but do require a temperature dependent holding time to

assure safety (3). E. coli O157:H7 has been found to be the most acid resistant pathogen of concern for these products (3). To achieve a five log reduction at 77°F (25°C), a holding time of 48 hours is needed. However, at 50°F (10°C), a holding time of six days is required for a five log reduction. Interestingly, L. monocytogenes, a psychrotrophic organism, which can grow at refrigeration temperatures at neutral pH, does not survive as well as E. coli O157:H7 under similar cold and acidic conditions (3).

For products with a pH above 3.3, heat processes needed to assure a five log reduction in vegetative bacterial pathogens in acidified vegetable products have been published (4). The processing conditions were determined using a Weibull

model, because, in some cases, non-linear kinetics were observed for the thermal destruction of the *E. coli* O157:H7, *Salmonella*, and *Listeria* strains used in the study. For required process filing forms, FDA has recently requested that a linear model be used for the thermal destruction of vegetative pathogens. The use of linear model parameters (Z and F-values, reference temperature, and a least sterilizing value) allows a comparison of processes for both low acid canned food processes and acidified foods.

There are some differences, however, between the methods for processing low acid canned foods and acidified pickled vegetable products. In heat processed acidified foods, spores are not inactivated. Pathogenic spore outgrowth is prevented by maintaining the pH at or below 4.6. The objective in heat processing acidified foods is to eliminate vegetative cells of microbial pathogens and spoilage microorganisms capable of surviving in the product. A five log reduction in E. coli O157:H7 cell numbers is sufficient for assuring safety of acidified foods, similar to the juice HACCP regulations (21 CFR part 120). Another difference between low acid canned foods and acidified foods is that most acidified foods are heat processed in multi-stage pasteurizers that have several different temperatures, unlike a sealed retort with a fixed temperature. Most processors remove jars from pasteurizer segments and manually determine the internal temperature to confirm that the appropriate center temperature for a given process has been achieved. The time-temperature conditions needed for a five log reduction in bacterial pathogens occur within an internal segment of the pasteurizer, after the containers have been pre-heated.

To meet published safe processing conditions (4) and allow electronic filing of acidified food processes, a new linear model is needed. We describe a linear model that meets or exceeds the published times and temperatures required for achieving a five log reduction of *E. coli* O157:H7 and other vegetative pathogens that may be present in acidified vegetable products.

MATERIALS AND METHODS

Modeling of microbial heat kill data was based on the F-value method

FIGURE 1. D values for existing TDT data. Temperatures for each data set are shown on the graph in °C. Data for three replicates at the indicated times for 50°C (122°F, octagons), 52°C (126°F, triangles), 54°C (129°F, squares), 56°C (133°F, circles), 58°F (136°F, diamonds), and 60°C (140°F, inverted triangles) are shown. Regression lines for each data set are shown next to the corresponding temperature number.

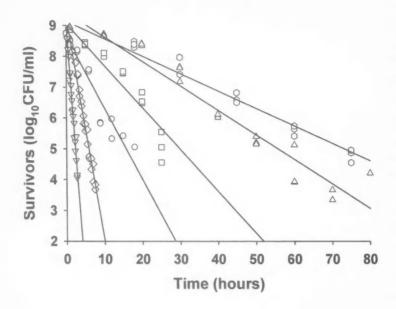
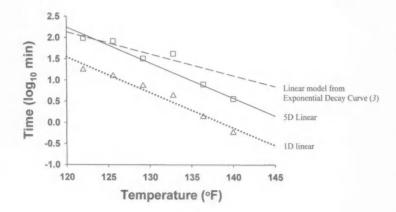


FIGURE 2. Processing times based on three different models. The triangles represent the \log_{10} of the D values determined for the linear model as described in the text. The squares represent the published Weibull five log reduction data with five times the standard error added. The regression lines are as follows: dotted line, from the one log reduction values (triangles); solid black line, five log reduction times; dashed black line, exponential decay model with five times the standard error added.



(1), and the D and Z values were determined by two approaches. The first approach was to develop a linear model based on the published five log reduction times that were originally determined by a non-linear (Weibull) model (4). A log-linear transformation of the published five log reduction times (generated by use of the Weibull model) was plotted against temperature. Linear regression was then carried out to determine a Z value from the slope of the regression line. In the second approach, the existing thermal death time (TDT) raw data (4) was re-examined using a linear model instead of a Weibull model. Linear regression of log,0 surviving cells vs. time, and log, D values vs. temperature, to determine D and Z values (respectively), was carried out. All regression calculations were performed with SigmaPlot software (Version 10.0, Systat Software, Inc, Chicago IL). For both methods, 160°F was chosen as a reference temperature.

RESULTS

The D values for a temperature range of 50°C (122°F) to 60°C (140°F) were generated by use of a linear model with the existing TDT data (Fig. 1). Based on these D values (Table 1), a Z value of 11.98°F was determined for E. coli O157:H7. For a reference temperature of 160°F, a processing time of 0.016 min. was determined for the linear model (Fig. 2). The five log reduction line from these data has the same slope and Z value, but the processing time at the reference temperature of 160°F was 0.08 min (Table 2). The R2 value for the log-linear regression to determine the Z value was 0.96 (Fig.2).

Previously, Breidt et al. (4) used a Weibull model and a exponential decay function to predict five log reduction times. The predicted values from an exponential decay model were used to determine safe processing times for temperatures between 160°F and 180°F (4). Recommendations for safe processing times for industry included the addition of five times the standard error to the predicted processing times. From these data, a linear model was used to fit the predicted values from the exponential decay model by taking the log₁₀ of the predicted

TABLE 3. Recommended heat processing time/temperature combinations for a 5-log reduction in bacterial pathogens for acidified products with a pH of 4.1 or below

| Temp (°F) | Time (min.) | Temp (°F) | Time (min.) |
|-----------|-------------|-----------|-------------|
| 140 | 12.7 | 161 | 1.1 |
| 141 | 11.3 | 162 | 0.9 |
| 142 | 10.1 | 163 | 0.8 |
| 143 | 8.9 | 164 | 0.7 |
| 144 | 7.9 | 165 | 0.7 |
| 145 | 7.1 | 166 | 0.6 |
| 146 | 6.3 | 167 | 0.5 |
| 147 | 5.6 | 168 | 0.5 |
| 148 | 4.9 | 169 | 0.4 |
| 149 | 4.4 | 170 | 0.4 |
| 150 | 3.9 | 171 | 0.3 |
| 151 | 3.5 | 172 | 0.3 |
| 152 | 3.1 | 173 | 0.3 |
| 153 | 2.7 | 174 | 0.2 |
| 154 | 2.4 | 175 | 0.2 |
| 155 | 2.2 | 176 | 0.2 |
| 156 | 1.9 | 177 | 0.2 |
| 157 | 1.7 | 178 | 0.1 |
| 158 | 1.5 | 179 | 0.1 |
| 159 | 1.4 | 180 | 0.1 |
| 160 | 1.2 | 181 | 0.1 |

curve (Fig. 2). The Z values determined for each model are shown in Table 2. The recommended time-temperature processing conditions from the log-linear transform of the exponential decay data are shown in Table 3. The Z value for these data was 19.5°F with an F value of 1.2 min, at a reference temperature of 160°F.

DISCUSSION

Recently, FDA has returned process filings because of a lack of a Z, F and least sterilizing value as well as a reference temperature on the filing forms. Linear kinetic parameters were desired for comparison with other thermal processes for a wide variety of food products. The original data used to generate the published five log reduction times for *Salmonella*, *Listeria*, and *E. coli* O157:H7 included non-linear heat killing curves. Fitting the non-linear curves with a linear model resulted in significant under-processing, compared to the published five log reduction times.

An alternate approach, using a linear approximation of the existing five log reduction values generated from a non-linear (Weibull) model, resulted in a model that would assure safety, based on the published data. This model has an F value of 1.2 min., a Z value of 19.5°F, and a reference temperature of 160°F (Table 2). These conservative

processing time-temperature conditions (Table 3) are well below the times and temperatures used for many commercial processes for shelf stable acidified foods. For example, a processing temperature of 165°F (74°C) for 15 min. was recommended by Monroe et al. (7) for fresh-pack dill pickles for microbial stability and quality factors, including the inactivation of softening enzymes. Typical industry practices therefore have a large margin of safety. The linear model described here predicts the minimum times and temperatures needed for safety, in terms of the destruction of E. coli O157:H7, Salmonella, and Listeria, and can be used with either FDA electronic or paper filing forms.

ACKNOWLEDGMENTS

The authors acknowledge the following persons for helpful discussions relating to this work: Dr. Roger F. McFeeters, USDA/ARS, Raleigh, NC; Mr. Mike Wuller, Dalton's Best Maid, Fort Worth, TX; Mr. Jim Cook, M. A. Gedney Co., Chaska, MN. This work was supported in part by a grant from the Pickle Packers International Inc.

REFERENCES

- Ball, C. O., and F. C.W. Olsen. 1957. Sterilization in food technology; theory, practice, and calculations, 1st ed. McGraw-Hill Book Co., New York.
- Breidt, F. 2005. Safety of minimally processed, acidified, and fermented vegetable products, p. 313–338. In G. M. Sapers, J. R. Gorney, and A. E. Yousef (eds.), Microbiology of fruits and vegetables. CRC Taylor & Francis, Boca Raton, FL.
- Breidt, F., J. Hayes, and R. F. McFeeters. 2007. Determination of 5-log reduction times for food pathogens in acidified cucumbers during storage at 10 and 25 degrees J. Food Prot. 70:2638–2641.
- Breidt, F., J. S. Hayes, J. A. Osborne, and R. F. McFeeters. 2005. Determination of 5-log pathogen reduction times for heat-processed, acidified vegetable brines. J. Food Prot. 68:305–310.

- DeVuyst, L., and E. J. Vandamme. 1994. Antimicrobial potential of lactic acid bacteria, pp. 91–142. In bacteriocins of lactic acid bacteria. Blackie Academic and Professional, London, UK.
- Ito, K. A., J. K. Chen, P. A. Lerke, M. L. Seeger, and J. A. Unverferth. 1976. Effect of acid and salt concentration in fresh-pack pickles on the growth of Clostridium botulinum spores. Appl. Environ. Microbiol. 32:121–124.
- Monroe, R. J., J. L. Etchells, J. C. Pacilio, A. F. Borg, D. H. Wallace, M. P. Rogers, L. J. Turney, and E. S. Schoene. 1969. Influence of various acidities and pasteurizing temperatures on the keeping quality of fresh-pack dill pickles. Food Technol. 23:71–77.

Congratulations...

In March 2010, the International Association for Food Protection participated at the 2010 Food Safety Education Conference in Atlanta, Georgia. While exhibiting, we offered a free drawing for a one-year membership with our association. We are pleased to announce the following winner of the drawing:

Dr. Mercedes E. Erazo HACCP Consulting Group, L.L.C. Canton, Georgia



Characterization of Multidrugresistant Salmonella enterica subsp. enterica Serovar Typhimurium var. Copenhagen and Typhimurium Isolated from Feedlot Cattle

EBOT S.TABE, JAMES OLOYA, DAWN K. DOETKOTT and MARGARET L. KHAITSA Dept. of Veterinary and Microbiological Sciences, North Dakota State University, 1523 Centennial Blvd., Fargo, ND 58105–5406, USA; Dept. of Epidemiology and Biostatistics, University of Georgia, 235B Paul D. Coverdell Center, Athens, GA 30602–0001, USA

ABSTRACT

The objective of this study was to characterize Salmonella enterica subsp. enterica Serovars Typhimurium and Typhimurium var. Copenhagen isolated from naturally infected feedlot cattle (n = 138) in North Dakota for antimicrobial resistance (AMR), presence of integrons and genotypic relatedness by use of PFGE assays. A panel of 15 selected antimicrobials and the Sensititre automated antimicrobial susceptibility test system (TREK Diagnostic Systems, Westlake, OH) were used. Class I and 2 integrons were targeted by PCR, using primers specific for the intl I and intl2 genes. Pulsed field gel electrophoresis (PFGE) assays were performed by the E. coli Reference Center, Pennsylvania State University, University Park, PA. All 58 Salmonella isolates tested were resistant to ≥ 1 of the antimicrobials, with 56/58 (96.6%) showing multidrug resistance (resistant to ≥ 2 antimicrobials). Twenty-nine (26 of which were Salmonella serovars Typhimurium var Copenhagen) were positive for class I integron; two also tested positive for integron 2. The 58 Salmonella isolates were grouped into 9 distinguishable PFGE profiles, with the most prevalent genotype accounting for 46.6% (27/58) of the isolates. The predominant resistance phenotype (94.8%, 55/58) was Amox/Cla-Amp-Chl-Str-Sul-Tet. In addition, these data indicate that Salmonella enterica subsp. enterica Serovars Typhimurium and Typhimurium var. Copenhagen Salmonella isolated from naturally infected feedlot cattle in North Dakota showed widespread AMR, with or without presence of class I integron.

A peer-reviewed article

*Author for correspondence: Phone: 701.231.5946; Fax: 701.231.7514 E-mail: Margaret.Khaitsa@ndsu.edu

INTRODUCTION

Foodborne diseases caused by nontyphoid Salmonella represent an important public health problem and an economic burden in many parts of the world today (11, 18, 27). In the United States (US), Salmonella is the second most common identifiable cause of illness, and the leading cause of hospitalizations and deaths, due to foodborne bacterial infection (17). Most people who suffer from Salmonella infections present with temporary gastroenteritis that usually does not require treatment. However, when infection becomes invasive, antimicrobial treatment is mandatory (29). Traditionally, ampicillin, chloramphenicol, and trimethoprim-sulfamethoxazole have been used to treat such severe cases. However, the increasing number of antimicrobial-resistant Salmonella strains has led to a decrease in the efficacy of these treatments (2). Additionally, the frequency of isolation of Salmonella strains resistant to one or more antimicrobial agents has risen in the US (7), and elsewhere in the world (1). Fluoroguinolones and broad-spectrum cephalosporins have been employed most recently as the preferred drugs for treatment of adults and children, respectively, due to the low likelihood of resistance to them (2, 4). However, the usefulness of these drugs may be diminishing, as Salmonella strains producing β-lactamases conferring resistance to broad-spectrum cephalosporins have been isolated from clinical patients (6, 29); some of these microorganisms have been acquired from cattle (8). The situation is reported to be more complex and difficult in developing countries in which there is a widespread misuse of antimicrobials in both human and veterinary medicine practices (21). This uncontrolled exposure to combinations or several classes of antimicrobials has led to the emergence of multidrug-resistant (MDR) strains that may pass from food animals to humans (7).

The spread of antibiotic resistance among bacteria has been associated with mobile genetic elements such as plasmids, transposons (30) and integrons (19). Notably, MDR has been frequently linked with microbial genomic elements known as integrons, which have the ability to distribute genes encoding resistance to a number of antimicrobial drugs (19). Integrons can capture genes, notably those encoding antimicrobial resistance, by a site-specific recombination system and have been located in both chromosomal and extra chromosomal DNA (3, 12). The main classes of integrons are found in the family Enterobacteriaceae, with class 1 integrons being the most extensively studied. Class 1 integrons are characterized by the presence of two conserved segments, the 5'-conserved segment (5'-CS) and 3'-conserved segment (3'-CS) (3), and are defined by an intl gene encoding integrase, a recombinant site attl, and a strong promoter. Previous studies (30, 31) on integrons and associated antimicrobial resistance genes in Salmonella revealed a predominance of gene cassettes that confer resistance to aminoglycosides and trimethoprim. The investigation of multidrug-resistance in foodborne pathogens in general and Salmonella in particular is essential for a more complete understanding of the epidemiology of emerging multidrug resistance in Salmonella serovars (31). The implication of therapeutic failure in public health due to multidrug resistance is particularly important, given that Salmonella is the leading cause of foodborne infection in the US (17).

This study reports on the association between the presence of integrons (Class 1 and 2) and MDR in Salmonella serovars isolated from naturally infected feedlot cattle housed at the North Dakota State University (NDSU) cattle feedlot research facility.

MATERIAL AND METHODS

Sample collection

Fecal samples were collected from each steer in accordance with the guidelines established by the Institute for Animal Care and Use Committee (IACUC), following a previously described protocol (13). Briefly, each steer was restrained in a hydraulic chute, and about 20 g of feces was collected from the rectum. A new set of sterile polythene sleeve gloves was used for collection from each steer. The feces were put into sterile plastic cups that were placed on ice to be transported to the laboratory at NDSU for processing. In addition, a sterile dry cotton swab was used to culture the dorsal mucosa of the rectoanal junction (RAJ). Each RAJ mucosal swab was placed into a 15 ml culture tube containing 3 ml of Trypticase Soy Broth (Difco™ Becton Dickinson & Company MD, USA) supplemented with cefixime and potassium tellurite (Dynal Biotech ASA, Oslo, Norway). Both the fecal samples and swabs were placed in iced-pack coolers before being transported to the laboratory. The sampling procedure was repeated every three weeks for the entire finishing period (March - June, 2007) and has been described in detail elsewhere (26).

Isolation of Salmonella

Fecal samples were cultured by use of conventional culture methods optimized for the detection of Salmonella (14). Briefly, a sterile swab was loaded with fecal sample, which was pre-enriched in buffered peptone water (Difco™ Becton Dickinson & Company, MD) at 37°C overnight; this was followed by immunomagnetic bead separation specific for Salmonella species (Dynabeads® anti-Salmonella, Dynal Biotech, Inc., Lake Success, NY) according to the manufacturer's instructions. After the final wash, the beads were transferred to 10 ml of Rappaport Vassiliadis R10 (RV) broth (Becton Dickinson, Sparks, MD) and incubated (with constant gentle shaking) at 42° for 24 h. Following incubation, the RV cultures were streaked onto modified brilliant green agar (mBGA) (Becton Dickinson) and mannitol lysine crystal violet brilliant green agar (MLCB) (Oxoid LTD, Basingstoke, UK). Colonies with typical Salmonella characteristics were stabbed and also inoculated on the surface of 10 ml triple sugar iron agar slants (Becton Dickinson), and biochemical results were read after 24 hours incubation.

Serotyping and antimicrobial susceptibility testing

Serotyping of Salmonella isolates was performed at the National Veterinary Laboratory Services (NVSL) at Ames, Iowa, following standard methods. The antimicrobial susceptibility test of Salmonella isolates was determined on a panel of 15 selected antimicrobials by use of the Sensititre automated antimicrobial susceptibility test system (TREK Diagnostic Systems, Westlake, OH) according to the manufacturer's instructions. The MIC breakpoint levels and concentrations of each antimicrobial were based on those specified by the

TABLE 1. Number (%) of Salmonella isolates resistant/susceptible to various antimicrobial agents tested. (Results for Ceftiofur were not interpretable)

| | Susceptible | Intermediate | Resistant | |
|---|--------------|--------------|--------------|--|
| Antibiotics | Isolates (%) | Isolates (%) | Isolates (%) | |
| Amikacin (0.5–64) | 58 (100.0) | - | - | |
| Amoxicillin/clavulanic acid (1/0.5–32/16) | 2 (3.5) | 1 (1.7) | 55 (94.8) | |
| Ampicillin (2–32) | 2 (5.3) | | 56 (94.7) | |
| Cefoxitin (0.5–32) | 58 (100.0) | - | - | |
| Cetriaxone (0.25-64) | 58 (100.0) | | - | |
| Ceftiofur (0.5–8) | NI | NI | NI | |
| Chloramphenicol (2-32) | - | 2 (5.3) | 56 (94.7) | |
| Ciprofloxacin (0.015-4) | 58 (100.0) | - | 4 | |
| Gentamycin (0.25–16) | 58 (100.0) | - | | |
| Kanamycin (6–64) | 58 (100.0) | - | | |
| Nalidixic acid (0.5-32) | 58 (100.0) | | - | |
| Streptomycin (32–64) | NI | NI | 56 (94.7) | |
| Sulfizoxazole (16–512) | 2 (5.3) | | 56 (94.7) | |
| Tetracycline (4–32) | 2 (5.3) | | 56 (94.7) | |
| Trimethoprim-sulfamethoxazole (4–76) | 58 (100.0) | - | - | |

National Committee for Clinical Laboratory Standards (20). The 15 different antimicrobials used were amikacin (0.5–64 µg ml⁻¹), amoxacillin/clavulanic acid (1/0.5–32/16 µg ml⁻¹), ampicillin (2–32 µg ml⁻¹), ceftoitin (0.5–32 µg ml⁻¹), cetriofur (0.12–8 µg ml⁻¹), cetriaxone (0.25–64 µg ml⁻¹), chloramphenicol (2–32 µg ml⁻¹), ciprofloxacin (0.015–4 µg ml⁻¹), gentamycin (0.25–16 µg ml⁻¹), kanamycin (6–64 µg ml⁻¹), nalidixic acid (0.5–32 µg ml⁻¹), streptomycin (32–64 µg ml⁻¹), sulfizoxazole (16–512 µg ml⁻¹), tetracycline (4–32 µg ml⁻¹) and trimethoprim-sulfamethoxazole (0.12/2.4–4/76 µg ml⁻¹).

Pulsed field gel electrophoresis (PFGE)

The Salmonella isolates recovered from this study were sent to the E. coli Reference Centre, Pennsylvania State University, University Park, PA. PFGE assays were performed on 58 Salmonella serotypes to investigate


their genotypic relatedness. The sample preparation, restriction digestion, electrophoresis, and gel staining for PFGE were accomplished following the CDCreferenced standard method. Restriction endonuclease Xbal (Roche Diagnostics Corporation, Indianapolis, IN) was used for restriction digestion of cDNA. The size standard used for all gels was Xbal-digested DNA from Salmonella Braenderup strain H9812 (American Type Culture Collection catalog no. BAA-664), i.e., the universal size standard used by all PulseNet laboratories. Fingerprints were analyzed by use of Bio-Numerics software version 3.5 (Applied Maths, Austin, Texas). Strain relatedness was done based on previously recommended criteria (10), using "different bands" algorithm for clustering and the unweighted pair group for arithmetic means (UPGMA) tree-building approach with optimization of 1 and 0.5% position tolerance. Visual inspection of the patterns was performed as the final step of analysis.

PCR amplification of class I and 2 integrons

The bacterial DNA template preparation and the PCR conditions for the detection of class 1 and class 2 integrons were undertaken as previously described (18). The screening for the presence of class 1 and class 2 integrons was carried out using PCR with primers specific for the intl1 (13) and intl2 (10). Amplifications were performed in 10µL of 5× Taq PCR Master Mix (Promega, Madison, WI, USA), µl dntp 2pmol/L each primer, and 2 µg template DNA. Amplification specifications were as follows: 5 min at 94°C followed by 35 cycles of 1 min at 94°C, 1 min at 55°C, and 30 s at 72°C. PCR products were analyzed by gel electrophoresis with 2% agarose gels. Both negative and positive controls were used in the PCR reactions. In addition, a standard DNA ladder (Promega, Madison, WI, USA) was used on the gels.

FIGURE 1. Dendrogram generated from the Xbal patterns of the 58 Salmonella isolates using UPGMA clustering analysis with the BioNumerics software. A positive tolerance of 1.5% was chosen.

Percent similarity



SS= Salmonella Serovar; SP= Sampling points; STC= Salmonella Typhimurium serovar Copenhagen; ST= Salmonella Typhimurium.

RESULTS

Salmonella serotypes and antimicrobial susceptibility testing

A total of 54 of 58 (93.1%) of the Salmonella species belonged to the serotype Typhimurium vars Copenhagen. The rest (4/58, 6.9%) were Salmonella Typhimurium. AMR testing showed that all isolates were resistant to more than one of the antibiotics (Table 1). All but two of the isolates (ID 26 and 30) were resistant to more than two of the antibiotics tested, with 96.6% (56 of 58) of the isolates being MDR. All isolates tested were susceptible to amikacin, cefoxitin, cetriaxone, ciprofloxacin, gentamycin, nalidixic acid, and trimethoprim-sulfamethoxazole. Almost all of the isolates recovered from this study had a similar antimicrobial resistance pattern.

Presence of integrons

Regardless of sampling points (1, 2, or 3), 29 were positive for class I integron (280 bp product) while only two of the

isolates showed a 233-bp PCR product by use of primers *intl2*, suggesting the presence of class 2 integron. Both of the two isolates also carried the class 1 integron.

PFGE analysis

The PFGE analysis identified 9 distinguishable Salmonella genotypes. Of the 9 PFGE profiles, STC and ST accounted for 94.8% (55 of 58) and 5.2 % (3 of 58) of the isolates, respectively (Fig. 1). Type IV, V, VII, VIII, and IX derived from cattle at two sampling periods showed 100% similarity. Type X (1 isolate from sampling 2), which is the most distant strain, showed only 73% similarity in PFGE banding patterns. Genotype V was the most prevalent (28/58, 48.3%) of the isolates, followed by types VI (15/58, 25.9%), IV and IX (both 3/58, 5.2%). Additionally, genotypes I, II, II, and X each represented 1.7% (1 of 58) of the genotypes (Fig. 1). Isolates 49 and 65, which were positive for both Int 1 and 2, belonged to genotypes I and IV, respectively. The relationship between molecular types, integron carriage and resistance phenotypes of the *Salmonella* Typhimurium serovars Copenhagen is shown in Table 2.

DISCUSSION

In this study, all but two of the Salmonella isolates were resistant to more than two of the antimicrobials tested, with 96.6% of the isolates showing multidrug resistance. The widespread AMR of Salmonella isolated from cattle in North Dakota has been reported before (23), with most animal strains showing more multidrug resistance than human Salmonella isolates show, possibly due to a difference in antimicrobial selection pressure exerted on the microorganisms in the two populations.

The emergence and dissemination of MDR among *Salmonella* isolates from healthy cattle have potential adverse implications to public health. Since the first description of class 1 integron by

TABLE 2. Relationship between molecular types, integron carriage and resistance phenotypes of the Salmonella Typhimurium serovar Copenhagen and Salmonella Typhimurium. STC = Salmonella Typhimurium serovar Copenhagen; ST = Salmonella Typhimurium

| PFGE genotype | No. of isolates | Serovars | Int I No. (%) | Int 2 No. (%) | Resistance phenotypes |
|------------------|-----------------|----------|------------------|------------------|------------------------------|
| - | 1 | STC | 1 (100) | - | Amox/Cla-Amp-Chl-Str-Sul-Tet |
| II | 1 | STC | 1 (100) | - | Amox/Cla-Amp-Chl-Str-Sul-Tet |
| 111 | 1 | STC | 1 (100) | - | Amox/Cla-Amp-Chl-Str-Sul-Tet |
| IV | 4 | STC | 3 (75) | 1 (33) | Amox/Cla-Amp-Chl-Str-Sul-Tet |
| V | 26 | STC | 11 (42.3) | - | Amox/Cla-Amp-Chl-Str-Sul-Tet |
| V | 1 | STC | - | - | Susceptible |
| V | 1 | STC | - | - | Amp-Chl-Str-Sul-Tet |
| VI | 14 | STC | 6 (42.9) | - | Amox/Cla-Amp-Chl-Str-Sul-Tet |
| VI | 1 | STC | - | | Susceptible |
| VII | 2 | STC | 2 (100) | ~ | Amox/Cla-Amp-Chl-Str-Sul-Tet |
| VIII | 2 | STC | 2 (100) | 1 (50) | Amox/Cla-Amp-Chl-Str-Sul-Tet |
| IX | 4 | STC | 2 (50) | - | Amox/Cla-Amp-Chl-Str-Sul-Tet |
| Total | 58 | 29 | (50) | 2 (3.4) | |

Stokes and Hall (25), integron-mediated resistance has been reported in clinical isolates of various organisms, including K. pneumoniae, K. oxytoka, Pseudomonas aeroginosa, E. coli, C. fruedii and V. cholerae (23, 24). It has been reported (5) that classes 1 and 2 are most common in resistant bacteria, and the mobility of these integrons was undoubtedly important in facilitating their spread into many different bacterial species.

In this study, although the prevalence of class 1 and 2 integrons were 50% (29/58) and 3.5% (2/58), respectively, more than 90% of the isolates were multidrug resistant. The commonest resistance phenotype was Amox/Cla-Amp-Chl-Str-Sul-Tet (94.8%, n = 55/58). The observed lower frequency of class 2 than class 1 integrons in this study cannot be fully explained, but reasons could vary from lower exposure to selective pressure of antibiotics among the isolates (31). Additionally, two isolates positive for class 1 integrons also had class 2 integrons. These isolates

belonged to genotypes I and IV (Table 1 and 2) and showed only about 67% genomic similarity (Fig. 1). They were recovered from different sampling points (points one and two, respectively).

It is important to note that all 29 isolates with class 1 integrons were susceptible to amikacin, cefoxitin, cetriaxone, ciprofloxacin, gentamycin, kanamycin, nalidixic acid, and trimethoprim-sulfamethoxazole (not shown on table). Reasons for this are not known but could vary from lack of exposure to possibly presence of non-functional integrons, as reported in a previous study (15). Classes 1 and 2 integrons were not detected in 29 isolates (n = 29) and yet 93% (27/29) of these were MDR. Similarities in the drug resistance phenotypes between integron positive and negative isolates indicate that AMR may or may not be integron related. This observation is similar to what has been reported in a previous study in which class 1 integron was not always involved in the resistance of E. coli isolates to antimicrobial agents (15). However, integrons have been often associated with broad antibiotic resistance, even if they do not encode multiple drug resistant determinants (30). This was also evident in our study, as not all integron bearing strains expressed resistance to antibiotics. Predominance of resistance phenotype Amox/Cla-Amp-Chl-Str-Sul-Tet across different PFGE profiles and integron carriage is strongly suggestive of influence of farm or microbial environment. Isolation of S. Typhimurium vars Copenhagen as the major Salmonella serovar (95% of the isolates) supports previous reports of the predominance of genotypes of some serotypes circulating among the steers. Clonality (both PFGE and antimicrobial resistance profiles) of S. Typhimurium vars Copenhagen was reported in a study that characterized Salmonella isolates from feedlot cattle (14), humans, and ready-to-eat-turkey produce (22). This strongly suggests the existence of well-established strains or similarities in antimicrobial usage in the farm environments. Therefore, surveillance of AMR and their determinants in bacteria isolated from food animals and their products is critical to stem the risk they present to humans.

Variations in MDR profiles and integron carriage in Salmonella isolated from healthy feedlot steers in this study further support previous reports that MDR may or may not be integron related (17, 27). Additionally, different genotypes were observed to share similar antimicrobial resistance profiles, a strong suggestion of the influence of common environmental (farm) exposure. This phenomenon, which has been observed before by other studies (8), calls for inclusion of farm environments and their antimicrobial drug usage in future studies.

CONCLUSION

This study highlighted the genotypic and phenotypic variations in Salmonella isolated in healthy feedlot steers. A common farm environment seemed to influence observed similarities in the resistance profiles of the different genotypes isolated. Although the AMR observed in the majority of Salmonella isolates was not matched with presence of integrons, an indication that AMR in Salmonella may be explained by determinants or mechanisms other than integrons warrants further research.

ACKNOWLEDGMENT

The authors thank the National Veterinary Laboratory Services (NVSL) at Ames, Iowa for serotyping Salmonella. Funding for this project was provided by USDA-APHIS (Agrosecurity: Disease Surveillance and Public Health) and USDA-CSREES (Food Safety Risk Assessment Grant).

REFERENCES

- Al-Tawfiq, J. A. 2007. Antimicrobial susceptibility of Salmonella typhi and non-typhi in a hospital in eastern Saudi Arabia. J. Chemother. 19:62–65.
- Angulo, F. J., K. R. Johnson, R. V. Tauxe, and M. L. Cohen. 2000.
 Origins and consequences of antimicrobial-resistant nontyphoidal Salmonella: implications for the use of fluoroquinolones in food animals. Microb. Drug Resist. 6:77–83.

- Bennett, P. M., 1999. Integrons and genes: a genetic construction kit for bacteria. J. Antimicrob. Chemother. 43:1–4
- Chiappini, E., L. Galli, P. Pecile, A. Vierucci, and M. de Martino. 2002. Results of a five year prospective surveillance study of antibiotic resistance among Salmonella enterica isolates and ceftriaxone therapy among children hospitalized for acute diarrhea. Clin. Ther. 24:1585– 1594.
- Collis, C. M., M. J. Kim, H. W. Stokes, and R. M. Hall. 2002. Integronencoded *Intl* integrases preferentially recognize the adjacent cognate attl site in recombination with a 59-be site. Mol. Microbiol. 46:1415–1427.
- Dunne, E. F., P. D. Fey, P. Kludt, R. Reporter, F. Mostashari, P. Shillam, J. Wicklund, C. Miller, B. Holland, K. Stamey, T. J. Barrett, J. K. Rasheed, F. C. Tenover, E. M. Ribot, and F. J. Angulo. 2000. Emergence of domestically acquired ceftriaxoneresistant Salmonella infections associated with AmpC beta-lactamase. J. Am. Med. Assoc. 284:3151–3156.
- Fey, P. D., T. J. Safranek, M. E. Rupp, E. F. Dunne, E. Ribot, P. C. Iwen, P. A. Bradford, F. J. Angulo, and S. H. Hinrichs. 2000. Ceftriaxone-resistant Salmonella infection acquired by a child from cattle. N. Engl. J. Med. 342:1242–1249.
- Frye, J. G., and P. J. Fedorka-Cray. 2007. Prevalence, distribution and characterization of ceftiofur resistance in Salmonella enterica isolated from animals in the USA from 1999 to 2003. Int. J. Antimicrob. Agents 30:134–142.
- Gebreyes, W. A., C. Altier, and S. Thakur. 2006. Molecular epidemiology and diversity of Salmonella serovar Typhimurium in pigs using phenotypic and genotypic approaches. Epidemiol. Infect. 134:187–198.
- Goldstein, C., M. D. Lee, S. Sanchez, C. Hudson, B. Phillips, B. Register, M. Grady, C. Liebert, A. O. Summers, D. G. White, and J. J. Maurer. 2001. Incidence of class 1 and 2 integrases in clinical and commensal bacteria from livestock, companion animals, and exotics. Antimicrob. Agents Chemother. 45:723–7266.
- Gomez, T. M., Y. Motarjemi, and S. Miyagawa. 1997. Foodborne salmonellosis. World Health Stat. Q. 50:81–9.

- Hall, R., and C. M. Collis. 1995.
 Mobile gene cassettes and integrons: capture and spread of genes by site-specific recombination. Mol. Microbiol. 15:593–600.
- Khaitsa, M. L., M. L. Bauer, G. P. Lardy, D.K. Doetkott, R. B. Kegode, and P. S. Gibbs. 2006. Fecal shedding of Escherichia coli O157:H7 in North Dakota feedlot cattle in the fall and spring. J. Food Prot. 60:1154–1158.
- 14. Khaitsa, M. L., R. B. Kegode, M. L. Bauer, P. S. Gibbs, G. P. Lardy, and D. K. Doetkott. 2007. A longitudinal study of Salmonella shedding and antimicrobial resistance patterns in North Dakota feedlot cattle. J. Food Prot. 70:476–481.
- Khaitsa, M. L., J. Oloya, D. Doetkott, and R. Kegode. 2008. Antimicrobial resistance and association with class 1 integrons in *Escherichia coli* isolated from turkey meat products. 1. Food Prot. 71:1679–1684.
- Kraft, C.A., M. C. Timbury, and D. J. Platt. 1986. Distribution and genetic location of Tn7 in trimethoprimresistant Escherichia coli. J. Med. Microbiol. 22:125–131.
- Mead, P. S., L. Slutsker, V. Dietz, L. F. McCaig, J. S. Bresee, C. Shapiro, P. M. Griffin, and R. V. Tauxe. 1999. Food-related illness and death in the United States. Emerg. Infect. Dis. 5:607–625.
- Miko, A., K. Pries, A. Schroeter, and R. Helmuth. 2005. Molecular mechanisms of resistance in multidrug-resistant serovars of Salmonella enterica isolated from foods in Germany. J. Antimicrob. Chemother. 56:1025–1033.
- Molla, W., B. Molla, D. Alemayehu, A. Muckle, L. Cole, and E. Wilkie.
 2006. Occurrence and antimicrobial resistance of Salmonella serovars in apparently healthy slaughtered sheep and goats of central Ethiopia. Trop. Anim. Health Prod. 3:455–462.
- National Committee for Clinical Laboratory Standards. 2001. Performance standards for antimicrobial susceptibility testing. M100-S11, NCCLS, Villanova, PA, USA.
- Okeke, I. N., K. P. Klugman, Z. A. Bhutta, A. G. Duse, P. Jenkins, T. F. O'Brien, A. Pablos-Mendez, and R. Laxminarayan. 2005. Antimicrobial resistance in develop-

- ing countries. Part II: Strategies for containment. *Lancet Infect. Dis.* 5:568–580.
- Oloya, J., D. K. Doetkott, and M. L. Khaitsa. 2009. Antimicrobial drug resistance and molecular characterization of Salmonella isolated from domestic animals, humans, and meat products. Foodborne Path. Dis. 6:273–284.
- Orman, B. E., S. A. Pineiro, S. Arduino, M. Galas, R. Melano, M. Caffer, D. O. Sordelli, and D. Centrón. 2002. Evolution of multiresistance in nontyphoid Salmonella serovars from 1984–1988 in Argentina. Antimicrob. Agents Chemother. 46:3963–3970.
- Sallen, B., A. Rajoharison, S. Desvarenne, and C. Mabilat. 1995. Molecular epidemiology of integronassociated antibiotic resistance genes in clinical isolates of Enterobacteriaceae. Microb. Drug Resist. 1:195–202.
- 25. Stokes, H. W., and R. M. Hall. 1989. A novel family of potentially mobile DNA elements encoding

- site-specific gene-integration functions: integrons. *Mol. Microbiol.* 3:1669–1683.
- Tabe, E., J. Oloya, D. K. Doetkott, M. L. Bauer, P. Gibbs, and M. L. Khaitsa. 2008. Comparative effect of direct-fed microbial on fecal shedding of Escherichia coli O157:H7 and Salmonella in naturally infected feedlot cattle. J. Food Prot. 71:539–544.
- Vugia, D. J., M. Samuel, M. M. Farley, R. Marcus, B. Shiferaw, S. Shallow, K. Smith, and F. J. Angulo. 2004. Invasive Salmonella infections in the United States, FoodNet, 1996– 1999: incidence, serotype distribution, and outcome. Clin. Infect. Dis. 38:S149–S156.
- White, D. G. 2005. Characterization of Salmonella Typhimurium of animal origin obtained from the national antimicrobial resistance monitoring system. Foodborne Path. Dis. 2:169–181.
- 29. Winokur, P. L., A. Brueggemann, D. L. DeSalvo, L. Hoffmann,

- M. D. Apley, E. K. Uhlenhopp, M.A. Pfaller, and G.V. Doern. 2000. Animal and human multidrugresistant, cephalosporin-resistant Salmonella isolates expressing a plasmid-mediated CMY-2 AmpC beta-lactamase. Antimicrob. Agents Chemother. 44:2777–2783.
- Zhang, H., L. Shi, L. Li, S. Guo, X. Zhang, S. Yamasaki, S. Mioyoshi, and S. Shinoda. 2004. Identification and characterization of Class I integron resistance gene cassettes among Salmonella strains isolated from humans in China. Microbiol. Immunol. 48:639–645.
- Zhao, S., P. J. Fedorka-Cray, S. Friedman, P. F. McDermont, R. D. Walker, S. Qaiyumi, S. L. Foley, S. K. Hubert, S. Ayers, L. English, D. A. Dargatz, B. Salamone, and D. G. White. 2005. Characterization of Salmonella Typhimurium of animal origin obtained from the National Antimicrobial Resistance Monitoring System. Foodborne Path. Dis. 2:169–81.

In Memory

Stanley E. Gilliland Stillwater, Oklahoma

We extend our deepest sympathy to the family of Dr. Stanley Gilliland who recently passed away. IAFP will always have sincere gratitude for his contribution to the Association and the profession. Dr. Gilliland had been a member of IAFP since 1999.



IAFP Exhibitor















Interact with 3,400 food safety professionals on a daily basis.

Get Involved Today!
Visit our Web site at www.foodprotection.org









Don Schaffner Elected as Secretary



he International Association for Food Protection welcomes Dr. Donald W. Schaffner to the Executive Board as Secretary. Dr. Schaffner will take office at the conclusion of the Awards Banquet at IAFP 2010, in Anaheim, California. By accepting this position, Dr. Schaffner has made a five-year commitment to the Association and will begin his term as President in 2014.

Dr. Schaffner is Extension Specialist in Food Science and Professor at Rutgers University. He also serves as the Director of the Center for Advanced Food Technology. His research interests include quantitative microbial risk assessment and predictive food microbiology.

Dr. Schaffner has authored more than 100 peer-reviewed publications, book chapters and abstracts. He has been the recipient of more than \$5 million in grants and contracts, largely in the form of competitive national grants. Dr. Schaffner has educated thousands of Food Industry professionals through numerous short courses and workshops in the United States and more than a dozen countries around the world.

Dr. Schaffner was awarded the IAFP Elmer Marth Educator Award in 2009 for outstanding service to the public and IAFP in the area of food safety and food protection education. He also received the Sustained Research and Impact Award in 2008 from the Rutgers School of Environmental and Biological Sciences and NJ Agricultural Experiment Station in recognition of research and scholarship that has provided significant contributions to his profession, and contributions that have had direct measurable impact on the communities he serves.

Dr. Schaffner has served on a variety of national and international expert committees. He served on the U.S. National Academy of Sciences Standing Committee on Use of Public Health Data in FSIS Food Safety Programs and the Committee to Review the Use of Scientific Criteria and Performance Standards for Safe Food. He chaired two expert workshops on microbial risk assessment for the World Health Organization (WHO) and Food and Agriculture Organization (FAO) of the United Nations. Expert reports offering guidelines for Microbial Exposure Assessment and Risk Characterization arising from those two workshops were recently published by FAO/WHO. He also served on a number of Institute of Food Technologist (IFT) expert panels working on projects for FDA including: development and implementation of a risk-ranking framework to evaluate potential high threat microbiological agents, toxins, and chemicals in food; evaluation and definition of potentially hazardous foods; and quantification of the destruction kinetic of alternative processing technologies. Dr. Schaffner also served two terms on the US National Advisory Committee on Microbial Criteria for Foods (NACMCF), co-authoring documents on Parameters for Determining Inoculated Pack/Challenge Study Protocols and Consumer Guidelines for the Safe Cooking of Poultry Products.

Dr. Schaffner is active in several scientific associations including IAFP, IFT, Society for Risk Analysis (SRA), American Society for Microbiology (ASM), and Conference for Food Protection (CFP). Dr. Schaffner is an Editor for the ASM Journal, Applied and Environmental Microbiology, and serves on CFP, Council III - Science and Technology.

His recent service to IAFP includes membership on the *Journal of Food Protection* Editorial Board, IAFP Foundation Committee, Program Committee, Organizing Committee for IAFP's Second European Symposium on Food Safety, GMA Food Safety Award Jury and Nominating Committee. He currently serves as Vice Chairman for the IAFP Membership Committee.

Dr. Schaffner holds a B.S. in Food Science from Cornell University and a M.S. and Ph.D. in Food Science and Technology from the University of Georgia.





Fifth Dubai International Food Safety Conference



he Fifth Dubai International Food Safety Conference (DIFSC) took place over the dates of February 21 to 24 at the Dubai Convention and Exhibition Centre. Alongside of Gulfood Expo, DIFSC attracted more than 1,200 attendees from 53 countries with a large increased participation from researchers and university personnel. IAFP is proud to be involved in supporting this food safety

conference and it was nice to see so many IAFP Members participating by speaking or through poster presentations. It was truly in IAFP's spirit of sharing information on protecting the food supply with food safety professionals "worldwide".

DIFSC provides delegates with a good understanding of the current food safety issues, food safety management techniques and the best practices followed in the food industry. The Conference offers an excellent opportunity for industry professionals to meet with experts from around the world while acting as a platform to resolve food safety issues in the region. Direct interaction with presenters provides attendees and students the proper conditions to learn about food safety.

At the Opening Session, IAFP Executive Director David Tharp presented infor-











mation about how the Dubai Municipality and IAFP have worked together to further the food safety message in Dubai, the United Arab Emirates and the Gulf States region. Vickie Lewandowski. IAFP President, focused her plenary presentation on how IAFP's international activities have grown over the past five years. Both presentations provided IAFP great exposure to the many attendees. A good number of the audience members came forward afterwards to express interest in becoming actively involved with IAFP. Growth in Membership from countries in the region can be seen as a direct result of IAFP's active participation with DIFSC.

We look forward to continuing work with DIFSC organizers from the Dubai Municipality for program development of future conferences. This cooperative effort provides an excellent occasion for IAFP to communicate directly with food safety professionals in the region while helping to identify leading food authorities for inclusion on the program. Our ongoing working arrangement with the Dubai International Food Safety Conference provides IAFP with opportunities we cannot achieve alone.











Every link may trigger a chain reaction

Consumers reward brands that care



Safe, efficient and sustainable operations

DNV works with companies to understand and manage their risks, assisting them to ensure safe, efficient and sustainable operations along their entire value chain.

Our certification, training and advisory services include:

- Food Chain Traceability
- Feed Safety Standards
- Food Packaging Standards
- Ethical Supply Chain/SA 8000 Certification
- Management System Certification
- Supply Chain Risk Management
- Sustainable Fisheries Certification
- Crisis Management/Business Continuity

- Food Safety Management
 - BRC
 - FSSC 22000
 - GLOBAL G.A.P.
 - HACCP
 - IFS
 - SQF



Stop by and see us at an upcoming event!

IFT Annual Meeting

July 17-21

Food Safety Summit Washington D.C. April 12-14

Chicago, IL IAFP Annual Meeting Anaheim, CA

August 1-4

1.877.368.3530 www.dnvcert.com | ContactUs@dnv.com

MANAGING RISK



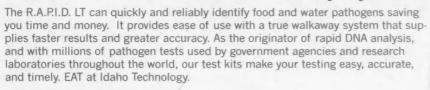
Daily Special **High Volume Kits**

Now Available!





Food Security System





Sides

| Salmonella | AOAC | Approved |
|------------------|------|------------|
| Listeria spp | AOAC | Approved |
| E. coli 0157:H7 | | |
| Campylobacter | | Available |
| L. monocytogenes | | Available |
| C. botulinum | | Available |
| Avian Influenza | | .Available |



DESSEL


| Multi-Test Capable | Included |
|----------------------|----------|
| Auto Result Software | Included |
| Small Footprint | Included |
| Software Updates | Free |
| Hands On Training | Included |
| Customer Support | Superb |

MAKE FOOD SAFE

Distributed in the U.S. exclusively by



800-396-4276 800EZMICRO.com





NEW MEMBERS

BELGIUM

Jean Kennedy

European Food Information Council Brussels

BOSNIA AND HERZEGOVINA

Goran Cvijan

University of Sarajevo Ilijas

BRAZIL

Mario Killner

SFDK Laboratorio de Analise de Produtos Ltda São Paulo

CANADA

Ioanne Gale

University of Guelph Guelph, Ontario

Colin O. Gill

Agriculture & Agri-Food Canada Lacombe, Alberta

Peter Parys

Manitoba Health Winnipeg, Manitoba

Humayun Ramooz

Mississauga, Ontario

Fan Wu University of Guelph

Guelph, Ontario

COSTA RICA

Maria Laura Arias-Echandi University of Costa Rica

San Pedro

FRANCE

Cyril A. Bonnault Ecolab

Sèvres

Gilles Salvat

AFSSA LERAPP

Ploufragan

GEORGIA

Dea Pochkhidze

Ivane Javakhishvili Tbilisi State University Tbilisi

GERMANY

Jan Kranghand

METRO AG

Duesseldorf

IRELAND

Eileen Soraghan

BIM/Irish Sea Fisheries Board Dunlaoghaire, Co Dublin

IAPAN

Hiroshi Fujikawa

Tokyo University of Agriculture and Technology Fuchu, Tokyo

Alonzo A. Gabriel Hiroshima University Higashi-Hiroshima

Ahmed M. Hammad Hiroshima University

Higashi-Hiroshima

MEXICO Rodrigo Zapata Alvarez

DuPont Qualicon

Medico, DF

Lorena Gonzalez

Universidad Autonoma De San Luis Potosi San Luis Potosi

THE NETHERLANDS

Yadira Tejeda

Wageningen University Wageningen

PORTUGAL

Vania Borges Ferreira

Escola Superior de Biotecnologia Porto

SENEGAL.

Kerbai Said Eroumé

Ecole Inter-Etats des Sciences et de Médecine Vétérinaires Dakar

SOUTH KOREA

Dong Min Kim

University of Science and Technology Sungnam-Si

laekwon Ko

Kosung Hi-Tech Seoul

Sang Kee Woo Dong Seo Food Seoul

SPAIN

Inmaculada Amoros Universidad Politecnica De Valencia

Valencia

Tilahun Kidanemariam Gelaw

University of Rovira i Virgili Tarragona

Pilar Munoz

University of Murcia Murcia

Guiomar D. Posada

University of Cordoba Cordoba

SUDAN

Yasir Yousif AbuRyada

Sayga Trading Co., Ltd. Khartoum



NEW MEMBERS

TURKEY

Duygu Tosun Ege University Bornova/Izmir

Isil Var Cukurova University Adana

Nihal Yücel Gazi Universitesi Ankara

UNITED ARAB EMIRATES

Jaikumar Arumugam Marriott Hotels Dubai

Joselito Y. de Vera, Jr. TRAKHEES-EHS Dubai

Rosaline Rodrigues Ecolab-Gulf FZE Dubai

UNITED KINGDOM

Najla Albaridi University of Surrey Guildford

Amir H P-T Anvarian University of Birmingham Birmingham

UNITED STATES

ALABAMA

Sharon M. Weatherspoon Tuskegee University Auburn

ARIZONA

John C. Warren Bakery Products Tolleson

CALIFORNIA

Gordon M. Brock
Certified Laboratories
Merced

Brian A. Coelho Central Valley Meat Hanford

Kai Lai Grace Ho Chiquita / Fresh Express Salinas

James L. Knighton AvidBiotics Corp. South San Francisco

Maria L. Marco University of California–Davis Davis

Maria Angela V. Reyes Panda Restaurant Group, Inc. Rosemead

COLORADO

Christina Ahlstrom Colorado State University Fort Collins

CONNECTICUT

Mary Anne Amalaradjou University of Connecticut Storrs

FLORIDA

Yi-Tien ChenFlorida State University
Tallahassee

Jack A. Ofori Florida State University Tallahassee

Shelley L.Thomson Orlando

Joshua P. Vandamm University of Florida Gainesville

GEORGIA

Frederick Angulo
National Center for Environmental
Health, CDC
Decatur

Ali Aydin University of Georgia Griffin

Charles S. Otto, III USPHS/CDC Atlanta

Lamar Thomas Walmart Stores, Inc. Fairmount

ILLINOIS

Jeffrey B. Charkow Stein, Ray & Harris LLP Chicago

Pam Coleman Silliker, Inc. Homewood

Bradd P. Eldridge Abbott Laboratories Abbott Park

Natalie A. Hadley Kraft Foods Glenview

Jeffrey A. Priebe Chiquita Brands North America/ Fresh Express Franklin Park

Arun Ramabadran Spraying Systems Co. Wheaton

Nancy Szankowski Siemens Industry, Inc. Buffalo Grove

IOWA

Steven R. Dean Rochester Midland Corp. Cumming



NEW MEMBERS

Steven T. Larsen National Pork Board Clive

Debjani Mitra Iowa State University Ames

KANSAS

Douglas A. Powell Kansas State University Manhattan

MARYLAND

Sean Ferguson USDA Silver Spring

Alan Taylor State of Maryland Baltimore

MINNESOTA

Karla Kawatski Davisco Foods Int'l. Inc. Le Sueur

Brian M. Paulson Davisco Foods Int'l. Inc. Le Sueur

MISSOURI

Thomas J. Kinder DairiConcepts, L.P. Springfield

Daniel R. Quillen Dr. Pepper/Snapple Group St. Louis

NEW YORK

Edmund Maguire Hero/Beech-Nut Amsterdam

Andrea I. Moreno Switt Cornell University Ithaca

OKLAHOMA

Sally F. Yoder **AEGIS Food Testing Laboratories** Oklahoma City

PENNSYLVANIA

Aaron Brown Food Round Table, Inc. Philadelphia

Catherine Templeton Ottens Flavors Philadelphia

TEXAS

William G. Fry WG Fry Enterprises, LLC

Sundeep Yanamala IBS Swift & Co. Cactus

VIRGINIA

Tammy J. Burton Altria Client Services Richmond

Teresa B. Hileman Altria Client Service Richmond

WASHINGTON

Robert L. Adams Snokist Growers Inc. Yakima

Susan Leaman Intertox, Inc. Seattle

WISCONSIN

Brenda Becker JohnsonDiversey Burlington

Adam Brock Sargento Foods, Inc. Kiel

Akhila Vasan University of Wisconsin-Madison Madison

Callie Wild Cargill Waukesha

WHAT'S HAPPENING. IN FOOD SAFETY

3-A SSI Announces New Information on 3-A Symbol Holders

-A Sanitary Standards, Inc. (3-A SSI) announces new public information on current 3-A Symbol holders to assist regulatory sanitarians, processors, equipment fabricators, and other interested parties. Along with a list of authorized 3-A Symbol licensees for 2010, 3-A SSI posted the first licensee information on a new Probationary

"The public data on 3-A Symbol licensees is more valuable today than ever for inspection authorities, equipment fabricators and users," according to 3-A SSI Executive Director Tim Rugh. "Recognition and demand for the 3-A Symbol have grown in step with the need to know that equipment conforms to the appropriate 3-A Sanitary Standards, and the 3-A Symbol conveys this assurance," he said.

New this year, a Probationary List was recently added to disclose information on any licensee that is responsible for a finding of nonconformance, including the company name and the specific type and model of equipment. According to Tim Rugh, "The Probationary List is not intended to penalize the licensee, but to help inform all concerned parties that the licensee is addressing specific issues it has acknowledged require correction." The licensee remains in this status until a plan for corrective action is completed and verified by third party inspection.

The value of the 3-A Symbol in the marketplace was enhanced by the Third Party Verification (TPV) inspection requirement instituted in 2003 as a requirement for 3-A Symbol authorization. The TPV

requirement moved 3-A Symbol authorization away from an era of self-certification. Between 2003 and the end of 2007, approximately 520 TPV inspections were completed for equipment fabricated in the United States and 22 other countries around the world, according to 3-A SSI. The inspections must be renewed every five years to maintain a 3-A Symbol authorization, whenever equipment non-conformance is found, or if there is a significant change in materials or manufacturing processes.

Since 1956, the 3-A Symbol has been used to identify equipment that meets 3-A Sanitary Standards for design and fabrication. Voluntary use of the 3-A Symbol on dairy and food equipment assures processors that equipment meets sanitary standards, provides accepted criteria to equipment manufacturers for sanitary design, and establishes guidelines for uniform evaluation and compliance by sanitarians.

The public information on 3-A Symbol licensees is important public information because it shows all equipment that conforms to 3-A Sanitary Standards for dairy and food processing equipment and meets provisions of the 3-A Symbol program. Maintained on the 3-A SSI Web site at http://www.3-a.org/symbol/holders list.html, the lists include current and discontinued licensees and the new Probationary List. The discontinued symbol holders list shows the reason for discontinuation, such as the equipment is no longer in production, the equipment was consolidated in another 3-A Symbol authorization resulting from a change in company ownership, or the failure of the holder to maintain the authorization in accordance with the terms and conditions for use of the 3-A Symbol.

FDA Calls on Food Companies to Correct Labeling Violations; FDA Commissioner Issues an Open Letter to the Industry

he U.S. Food and Drug Administration has notified 17 food manufacturers that the labeling for 22 of their food products violates the Federal Food, Drug, and Cosmetic Act.

The action follows an October 2009 statement by Commissioner of Food and Drugs Margaret Hamburg, M.D., encouraging companies to review their labeling to ensure that they were in compliance with FDA regulations, and were truthful and not misleading.

In an open letter to the industry dated March 3, 2010, Dr. Hamburg underscored the importance of providing nutrition information that consumers could rely on.

"Today, ready access to reliable information about the calorie and nutrient content of food is even more important, given the prevalence of obesity and diet-related diseases in the United States," Dr. Hamburg said in the letter. She also expressed her hope that the warning letters would clarify the FDA's expectations for food manufacturers as they review their current labeling.

The violations cited in the warning letters include unauthorized health claims, unauthorized nutrient content claims, and the unauthorized use of terms such as "healthy," and others that have strict, regulatory definitions.

Companies that received warning letters have 15 business days to inform the FDA of the steps they will take to correct their labeling.

Dr. Hamburg has made nutrition labeling a priority for the FDA. The warning letters are the agency's most recent action to help improve consumers' ability to make nutri-

HAT'S HAPPENING IN FOOD SAFETY



tious choices. The FDA soon will propose guidance regarding calorie and nutrient labeling on the front of food packages and plans to work collaboratively with the food industry to design and implement innovative approaches to front-of-package labeling that can help consumers choose healthy diets.

Auburn's Food Science Program Moves to Department of Poultry Science

n a strategic move to consolidate food safety efforts at Auburn University, a proposal is in process to transfer the university's food science program from the College of Human Sciences back into the College of Agriculture, its original academic home.

Pending required approvals, the food science program will become a formal part of the Department of Poultry Science. Three current food science faculty members will join the department, and the food science teaching program will become an option within the poultry science curriculum.

"Given that the Alabama poultry industry represents a modern global food industry, moving the food science program will allow the department and the College of Agriculture to better serve the poultry industry's needs," said Don Conner, head of the poultry science department.

"We will continue to have strong efforts devoted to live production, and adding strength in the food science discipline will uniquely position our department to truly address critical issues from the farm to the fork," he added.

Auburn University is developing a comprehensive Food Safety Initiative to address critical food safety issues facing our state and nation, and the Department of Poultry Science will play a key role in this university-wide initiative.

USDA and FDA Coordinating Efforts to Ensure Safety of Produce

he US Department of Agriculture (USDA) and the Food and Drug Administration are working together to achieve the goals of enhancing the safety and quality of fresh produce in ways that take into account the wide diversity of farming operations. We are committed to leveraging the expertise of our partner agencies and working together to ensure that our current produce safety and quality activities are complementary and consistent. While USDA's Agricultural Marketing Service (AMS) is in the midst of evaluating a proposed marketing agreement for the leafy green industry, the FDA is currently developing a proposed produce safety regulation. It is our expectation that these products will take into account the diverse nature of farming operations and that any marketing agreement would conform to any regulations that may be promulgated by FDA.

The success of these efforts depends on the feedback and comments we receive from growers and other produce safety stakeholders. AMS will continue to review the comments that have been submitted to USDA on the proposed marketing agreement. To further inform its planned rulemaking, the FDA is announcing the establishment of a docket to receive information about current practices and conditions for the production and packing of fresh produce and practical approaches to improving produce safety. The FDA will work with AMS to have the testimony from the AMS hearings placed in the FDA docket for consideration by the FDA. The FDA encourages all interested persons to submit information they believe will inform the development of safety standards for fresh produce at the farm and packing house, as well as strategies and cooperative efforts to ensure compliance with those standards.

Enviro Tech Chemical Services Awarded FDA Food **Contact Notification 944** for New Bromine-based Antimicrobial Developed for **Meat and Poultry Industry**

nviro Tech Chemical Services. Inc., a company in bromine chemistry, was awarded FDA Food Contact Notification (FCN) 944 for a newly developed brominebased, liquid antimicrobial that the company will market as "HB2." FCN 944 allows for the use of HB2 in the meat and poultry industry, giving food processors a powerful preventive weapon in the battle against foodborne illnesses spread by outbreaks of Listeria, Salmonella, E. coli O157:H7, Campylobacter, and other bacterial and spoilage-causing microorganisms.

HB2's patent pending technology offers antimicrobial benefits comparable to chlorine-based products, but with significant advantages, including increased stability at the higher pH levels encountered in most food processing applications. While HB2 may be used in higher concentrations than chlorine, enhancing its efficacy, its toxicology profile is more benign than chlorinebased antimicrobials.

"In the field of bromine-based antimicrobials, HB2 is unsurpassed in terms of efficacy, cost effectiveness, ease of use, and worker safety," said Jonathan Howarth, Ph.D., Enviro Tech's vice president of technology.

Bromine-based antimicrobials have proven efficacious in combating pathogen-causing bacteria. As the regulatory environment and public scrutiny requires heightened vigilance in preventing outbreaks of foodborne illnesses, HB2 should help meat and poultry processors in their efforts to adhere to the highest standards for food safety.

WHAT'S HAPPENING IN FOOD SAFETY



Dr. James Dickson Named NAMP Top Educator

he North American Meat Processors Association has honored Dr. James Dickson, a meat science professor at Iowa State University, with the Harry L. Rudnick Educator of the Year Award.

NAMP bestows the award annually on an industry leader who demonstrates a commitment to the highest standards in meat and/or food science education.

Dr. Dickson currently serves as a professor in ISU's Department of Animal Science, is professor in charge of the ISU component of the Food Safety Consortium and holds a courtesy appointment the University's Department of Food Science and Human Nutrition.

Dr. Dickson's research focuses on controlling bacteria in foods of animal origin to protect public health.

NAMP established the Rudnick award in 1969, named for the organization's first executive vice president who served as its attorney and EVP for 20 years until his retirement.

Dr. Peter Snyder Jr. Receives the 2010 Foodservice Consultants Society International Trendsetter Award

r. Peter Snyder was awarded the 2010 FCSI Americas Trendsetter Award. The award is presented to an individual who best exemplifies innovation, creativity and unique and lasting contributions to the foodservice industry and is presented biannually.

Dr. Peter Snyder Jr., founder and president of Hospitality Institute of Technology & Management, was recognized for his lifetime commitment to food safety education. For over 50 years, Dr. Snyder has provided food technology and management education to the hospitality industry

and government personnel. After retiring from the U.S. Army as food service R&D coordinator at the rank of lieutenant colonel, he began helping food companies implement HACCP-based Total Quality Management programs. Dr. Snyder is known by colleagues as a professional who persistently sticks to science with a depth of knowledge relating to his craft and HACCP with its prerequisites that is unmatched.

President Obama, Secretary Vilsack Announce Intent to Nominate Dr. Elisabeth Hagen as USDA Under Secretary for Food Safety

resident Obama has announced his intent to nominate Dr. Elisabeth Hagen as the U.S. Department of Agriculture's Under Secretary for Food Safety. Hagen will serve with Agriculture Secretary Tom Vilsack.

"There is no more fundamental function of government than protecting consumers from harm, which is why food safety is one of USDA's top priorities," said Vilsack. "We can and must do a better job of ensuring the safety of meat and poultry products regulated by USDA, and Dr. Hagen brings the background, skills, and vision to lead USDA's efforts to make sure that Americans have access to a safe and healthy food supply."

The Food Safety mission of USDA includes the Food Safety and Inspection Service (FSIS), which is the public health agency in the U.S. Department of Agriculture responsible for ensuring that the nation's commercial supply of meat, poultry, and egg products is safe, wholesome, and correctly labeled and packaged. When the President announced the creation of the Food Safety Working Group last March, he said, "In recent years, we've seen a number of problems with the

food making its way to our kitchen tables... That is a hazard to public health. It is unacceptable." President Obama charged Secretary Vilsack and Health and Human Services (HHS) Secretary Kathleen Sebelius, the co-chairs of the Food Safety Working Group, with working to upgrade our food safety laws for the 21st century; foster coordination throughout government; and ensure that we enforce these laws to keep the American people safe. As part of this effort, Secretary Vilsack has instituted a top-to-bottom review of USDA's food safety regulations.

Dr. Elisabeth Hagen is currently the USDA's Chief Medical Officer, serving as an advisor to USDA mission areas on a wide range of human health issues. Prior to her current post, she was a senior executive at FSIS, where she played a key role in developing and executing the agency's scientific and public health agendas. She has been instrumental in building relationships and fostering coordination with food safety and public health partners at the federal, state, and local level.

Before joining the federal government in 2006, Hagen taught and practiced medicine in both the private and academic sectors, most recently in Washington, D.C. She holds an M.D. from Harvard Medical School, and a B.S. from Saint Joseph's University. Dr. Hagen completed her specialty medical training at the University of Texas Southwestern and the University of Pennsylvania, and is board certified in infectious disease. She is married and lives with her husband and two young children in northern Virginia.

The Global Food Safety Initiative Announces New Board Chairman

he Global Food Safety Initiative (GFSI), managed by The Consumer Goods Forum, announced during the closing session of the Global Food Safety

AT'S HAPPENING IN FOOD SAFET



Conference in Washington, D.C., the appointment of Jürgen Matern, vice president, Strategic Quality Management at Metro AG to succeed IP Suarez, Walmart as its Board Chairman. Matern took over the leadership of GFSI immediately.

Commenting on the appointment, outgoing Chairman JP Suarez said, "The GFSI Board is delighted that Jürgen has agreed to take over this role, which occurs at an important time for GFSI. The initiative has gained tremendous momentum over the last few years in many parts of the world. GFSI still has a key role to play in effectively managing the adoption of GFSI recognized schemes by building awareness among key stakeholders in the food industry to demonstrate the efficiencies associated with having a set of globally accepted food safety schemes."

lürgen Matern added, "There are many more challenges ahead, and we look forward to building on our existing work in global markets and across the entire supply chain, to continuing to build relationships between the private and public sector, and to expanding awareness of GFSI and measuring its global impact."

Jürgen Matern will become the fifth Chairman of the Global Food Safety Initiative.

Having completed a Food Technology Engineering degree, Jürgen was responsible for Research and Development/Quality Assurance at Quaker Oats and Royal Canin in Germany from 1981 to 1989. In 1990, he joined Metro Germany to set up Quality Assurance for the food business in Germany. In the following years, he developed quality assurance in Metro to an international department with almost 500 engineers and specialists in 32 countries, covering the whole food and non-food business and assuring fulfillment of legal and company requirements in the stores.

Key Technology Appoints Teri Johnson to Inter-**Continental Sales Manager**

ey Technology announces the appointment of Teri Johnson to the new position of intercontinental sales manager for the Australia/New Zealand, Asia Pacific, and Latin American regions. Ms. Johnson is responsible for leading Key's sales and aftermarket activities in these areas to bring the company's automated inspection, specialized conveying, product preparation systems, and world-class service to the market.

"Key Technology has a long history of providing process automation systems to food processors and industrial customers. We need to constantly work to understand the changing dynamics of our diverse markets," said John Boutsikaris, senior vice president of global sales and aftermarket. "Teri is ideally suited to take the lead in this important arena. Given the depth of her experience with our products and the industries we serve, she is a terrific resource for our customers and a valuable asset to our team."

Ms. Johnson has been with Key for 25 years. Most recently, she was the Fresh-Cut Industry manager responsible for supporting Key's activities in this strategic industry around the world. Previously, she held a number of positions at Key including product marketing manager responsible for Key's Smart Shaker® vibratory conveyors, systems engineer, sales engineering manager, service manager, VP/GM Automated Inspection Systems, and sales and marketing support director. She holds a bachelor's degree in agricultural engineering from Oregon State University, and has completed the California Institute of Technology's Program for technology marketing.

Strategic Diagnostics Inc. **Becomes SDIX**

trategic Diagnostics Inc., a provider of biotechnology-based products and services for a broad range of life science, biotechnology, diagnostic, and food safety applications, has announced it will be doing business as SDIX (Strategic Diagnostics Inc. d/b/a SDIX).

The new SDIX name and logo are designed to better reflect the company's evolution from its historical beginnings as an industrial diagnostics products and antibody production company to the company it is today, a biotechnology company, with all of its core capabilities and expanded expertise in developing and delivering a full suite of innovative immuno-solutions. The new name also aligns the company name with its Web site address and NAS-DAQ listing, making the company easier to find and connect to. Commenting on the announcement, Mr. Fran DiNuzzo, president and CEO of SDIX said, "Over the last twenty years, Strategic Diagnostics Inc. has grown by delivering value and innovation to our customers. Over the past several years, the company has emerged as an innovative supplier of immuno-solutions to new customers in the Life Science market. As such, the company has evolved beyond its name and brand. Today, our company is much more than the original Strategic Diagnostics name or SDI logo represented. We are transforming SDI into a biotechnology company with a key focus on growth in the Life Science and Food Safety markets. We intend for SDIX and our updated logo to symbolize our commitment to be experts at creating advantage for our customers and partners using quality, innovative, and effective immuno-solutions."



Eriez

Eriez® Introduces Extra Wide Combination Dual-Beam Multi-Zone X-Ray and Metal Detector System

riez® has introduced an extra wide combination E-Z Tec® Dual-Beam Multi-Zone X-Ray and Metal Detector System. This state-of-theart device offers optimal detection and precise rejection of virtually any foreign object for packaged or bulk flow applications.

"Working together, the X-Ray will provide Eriez customers with unsurpassed foreign objects detection for ferrous, nonferrous, stainless steel and non-metallics such as stone, glass, bone and some plastics. Additionally, the metal detector will provide for the best possible detection for aluminum-which is the most difficult metal for the X-Ray machine to detect," explains Ray Spurgeon, Eriez product manager-Inspection Systems. "Now, processors can use both technologies to improve their food safety," he says.

An additional benefit of the dual beam X-Ray System is it offers zone detection as packaged or raw product moves through the unit, according to Spurgeon. Rather than rejecting an entire row of product, the X-Ray unit will pinpoint a single product with a foreign object for precise rejection, thus allowing noncontaminated product to proceed. "This will save our customers thousands of dollars in re-work and labor," says Spurgeon.

Moreover, Eriez X-Ray Systems operate using very low beam energy because of the company's unique beam architecture. This design places Eriez' X-Ray source very close to the belt/product and thus, the lowest energy. "Conversely, other manufacturers' systems require more energy, as the x-ray sources need to be higher up from the belt/product. This can cause burn through of the foreign object," says Spurgeon.

The dual beam technology also provides coverage for a conveyor belt more than 40 inches wide. Traditional X-Ray systems have accommodated belts up to 24 inches, according to Spurgeon. The sheer size of the dual beam coverage is unique to the industry as well as the use of individual zones with dedicated rejects for each.

The Eriez E-Z Tec DSP Metal Detector complements the dual beam X-Ray system by detecting ferrous, nonferrous, stainless steel and aluminium objects in package and raw product. The standard three-coil aperture arrangement sends a signal to the unit's control for digital processing.

According to Spurgeon, the E-Z Tec X-Ray system and E-Z Tec DSP Metal Detector can be monitored and controlled remotely by using Eriez E-Z Link™ software.

> Eriez 888.300.ERIEZ (3743) Erie, PA www.eriez.com

DuPont Qualicon Releases New BAX® System Test for E. coli O157:H7

eef processors, service labs Dand other food industries can now use a new test from DuPont Qualicon to quickly and accurately check beef and produce for contamination with E. coli O157:H7. Developed in collaboration with the USDA Agricultural Research Service, this BAX® System assay uses realtime polymerase chain reaction (PCR) technology to quickly detect all known E. coli O157:H7, even atypical strains that can be missed by some other tests.

E. coli O157:H7 is a foodborne pathogen that can cause serious, sometimes fatal, illness at very low infectious doses-as few as 10 organisms. The BAX® System realtime assay was validated on industry standard sizes of ground beef, beef trim, lettuce and spinach that were spiked at 1-2 cells per portion, and it was found to perform as well or better than the reference culture

According to Dr. Frank Burns, senior scientist at DuPont Qualicon, E. coli O157:H7 is a highly complex and variable organism that can be challenging to detect at low

The publishers do not warrant, either expressly or by implication, the factual accuracy of the products or descriptions herein, nor do they so warrant any views or opinions offered by the manufacturer of said articles and products.

levels. "This new BAX® System assay is an extremely accurate and robust molecular method. Its rapid reaction time allows for quick test completion, which is essential for customers who hold perishable products while waiting for test results before shipping."

Food processing companies around the world rely on the BAX® system to detect pathogens or other organisms in raw ingredients, finished products and environmental samples. The automated system uses leading-edge technology, including polymerase chain reaction (PCR) assays, tableted reagents and optimized media to detect Salmonella, Listeria species, Listeria monocytogenes, E. coli O157:H7, Enterobacter sakazakii, Campylobacter, Staphylococcus aureus, Vibrio, and yeast and mold. With certifications and regulatory approvals in the Americas, Asia and Europe, the BAX® system is recognized globally as one of the most advanced pathogen testing system available to food companies. For more information on the new E. coli O157:H7 test, please visit www. realtime-ecoli.com.

> DuPont Qualicon 800.863.6842 Wilmington, DE www.dupont.com

Charm Sciences Introduces New Rapid One Step Assay for Streptomycin in Milk

charm Sciences, Inc. announces the Charm® Streptomycin Test, a new Rapid One Step Assay (ROSA) for the detection of streptomycin in raw milk.

Charm Streptomycin Test uses patented ROSA technology combining fast, accurate detection with ease of use. It follows the same simple procedure and uses the same equipment as other ROSA lateral flow milk tests – add milk to the test strip, incubate and read on the ROSA Pearl Reader.

With a minimum detection level of 75 ppb, the Charm Streptomycin Test helps users meet regulatory requirements around the world: EU/CODEX/Australian/New Zealand MRL (200 ppb), US Tolerance (0 ppb), Canadian MRL (125 ppb), and the new Russian Milk Federation import requirement of 500 ppb. Streptomycin is a member of the aminoglycoside family and can inhibit the growth of yogurt and cheese cultures.

Charm Streptomycin Test joins the Charm family of ROSA milk tests - the leading residue diagnostic tests employed by the dairy industry worldwide. Other ROSA milk tests include beta-lactam tests for the North American dairy market, MRL beta-lactam tests for international markets, as well as tests for tetracyclines, sulfa drugs, enrofloxacin, chloramphenicol, and aflatoxin MI. Combination beta-lactam/tetracycline kits are also available. All ROSA tests follow a similar test procedure and uses the same equipment, making testing efficient and cost effective. The ROSA Pearl Reader stores results electronically for record keeping and analysis.

Charm Sciences, Inc. 978.687.9200 Lawrence, MA www.charm.com

Biochrom Anthos 2010 Microplate Reader

When running routine microplate absorbance assays a robust, easy-to-use microplate reader is needed. The Biochrom Anthos 2010 Microplate Reader is simply designed to meet researchers' needs for a quality instrument at a moderate price.

Four filters are supplied as standard that cover the wavelengths for most common absorbance assays with a colorimetric endpoint, e.g., ELISA, BCA, Bradford, and Lowry assays and additional filters are available.

A choice of software packages enables the user to connect to a PC and run both endpoint and kinetic assays with ease. Results can be printed directly or exported to a spreadsheet for further analysis.

Biochrom Ltd. +44 (0) 1223 427811 Cambridge, United Kingdom www.biochrom.co.uk



Gainco

Gainco Now Representing Fortress Technology in the Sale and Service of Metal Detectors to the U.S. Poultry Processing Industry

ainco, Inc., introduces that it is now representing Fortress Technology in the sale of Fortress metal detection equipment to poultry and meat processors in the United States. The agreement between Gainco and Canadian-based Fortress Technology enables both

Be sure to mention,"I read about it in Food Protection Trends"!

companies to supply top-quality equipment and systems that represent the state-of-the-art in processing and data capture.

According to Joe Cowman, general manager of Gainco, Inc., the relationship with Fortress Technology was forged after a systematic review of metal detection equipment and systems produced by a variety of manufacturers. "As part of our evaluation, we commissioned an outside research firm to conduct a customer satisfaction survey with a cross-section of poultry and meat processors. More than a dozen metal detection equipment manufacturers were evaluated, and the results clearly showed that Fortress Technology is among the most highly rated in terms of the design quality and performance of its metal detectors in the harsh processing environment"

One of the most popular items being represented by Gainco is the Fortress Phantom metal detector. This highly rated model is equipped with the latest-generation digital equipment processing technology, and delivers the processing power needed to ensure superior detection accuracy, along with high-speed productivity and easy operability.

Fortress Phantom metal detectors are powered by a high-speed digital signal processor that gives these units the greatest processing power available in the market today. The equipment's special UltraSense capability enables the smallest metal contaminants to be detected at the highest sensitivity levels.

Moreover, Fortress Phantom metal detectors make life easy for production line operators. An "intuitive" interface means there

are no complicated menu systems or terminology to learn, while dedicated shortcut keys allow for instant activation of the most common functions. A multi-unit control capability allows for the operation and monitoring of numerous detector units - all from a single control panel.

The exceptional engineering of Fortress Phantom metal detectors provides other productivity-enhancing benefits, such as AutoTest automated system testing that reduces the inconsistencies associated with manual testing that so often lead to higher costs for poultry processors. In addition, an auto-balance feature enables the system to automatically adjust to changes in the production environment, thereby eliminating the need for manual balancing.

Fortress Phantom metal detectors are available in a choice of aperture sizes for integration with conveyor belt operations, or for standalone operation. Units are offered with an IP69k-certified, extra-rugged casing for complete waterproof protection as well as protection against harsh washdown chemicals and other daily rigors on the production floor.

Fortress Phantom metal detectors allow for PC-to-PC communication via special software designed to capture event logging, thereby making these units a critical control point in HACCP programs. Powered by an SQL database, the system can store an extensive volume of information for long periods of time, and on-demand reports can be generated easily and downloaded or exported in Excel® format. Flash RAM memory technology prevents any inadvertent loss of information.

In addition to representing Fortress Technology products, Gainco's field service technicians are factory-trained in the installation and servicing of the equipment.

> Gainco, Inc. 800.467.2828 Atlanta, GA www.gainco.com

Hoefer, Inc. Has Introduced a Full Line of Single Channel **Variable Volume Pipettes**

he new Hoefer Variable Volume Pipettes are designed for the demanding liquid handling applications found in research laboratories.

Six sizes are available from 0.5 µl for PCR protocols to 5 ml volumes for large sample dilutions.

The ergonomic design with low plunger force helps to reduce the risk of repetitive stress injuries. The Hoefer Variable Volume Pipettes have a tapered cone design which enables them to use pipette tips from a wide variety of manufacturers. The Hoefer Pipettes are fully autoclavable to eliminate cross contamination. All Hoefer pipettes come with a shelf bracket, calibration tool, and calibration certificate.

These Pipettes are available in six sizes including 0.5-10 µl, 2-20 µl, 10-100 μΙ, 20-200 μΙ, 100-1000 μΙ and I-5 ml.

A large display window makes it easy to select the correct volume. Volume adjustment is made by turning the plunger button, eliminating the risk of accidental volume changes during pipetting.

Hoefer, Inc. 800.227.4750 Holliston, MA www.Hoeferinc.com



Mettler Toledo

Mettler Toledo's New Era of Density and Refractive Index Meters for the Food and Beverage Industry

Mettler Toledo is delighted to announce the new LiquiPhysics™ Excellence instruments for density and refractive index determinations within the food and beverage industry.

The new LiquiPhysics™ Excellence density and refractometers are simple to operate and can be automated to determine pH and color simultaneously; making them the ideal tools for handling the high sample throughput requirements of the food and beverage industry.

The One Click™ user interface allows quick, simple and direct access to all routine tasks and provides clear user information utilizing shortcut buttons to start routine tasks immediately. Every operator has a personalized home screen, shortcuts and operation language. A unique product/method concept fulfills even the most demanding requirements without having to alter any settings. Measurement results are automatically converted into user-defined units such as Brix or alcohol concentrations, while sophisticated barcode functions conveniently input sample data and automatically ensure the right measurement method is always chosen.

The highly flexible concept, with full modularity, facilitates the combination of density with refractive index, color and/or pH/conductivity measurements. This supports the simple expansion of measuring systems and simultaneous determinations of several parameters when additional needs arise, enabling the simultaneous determination of mul-

tiple parameters. Powerful sampling and automation units can completely automate measurement procedures and greatly reduce or even eliminate time-consuming cleaning procedures. A smooth and seamless LIMS/SAP integration with LabX[™] PC software organizes comprehensive sample lists containing all the relevant data to entirely automate quality control.

Complete and secure traceability is only a click away with LabX™ PC software in order to easily, yet fully comply with the many regulatory demands facing the food and beverage industry. User identification and access control is performed with biometric identification via a finger print reader. Comprehensive test and error detection functions, as well as automatic adjustment verifications, add significant security—ensuring the instruments always provide exact results.

Mettler Toledo 614.438.4505 Columbus, OH www.mt.com/LiquiPhysics



INTRODUCING... PATHATRIX* - AUTO ...THE ULTIMATE IN HIGH VOLUME IMS

The PATHATRIX® system is widely used and approved by multi-national companies, contract laboratories, regulators, and researchers.

PATHATRIX® - AUTO has been developed in response to our customers increasing demand for automation.



PATHATRIX - AUTO BENEFITS

- Fully Automated
 - at the press of a button
- High Sample Throughput
 - 150 samples per hour
- High Volume
 - 10 to 60 ml sample size
- Enhances Detection
 - PCR, ELISA, Selective Agar Plate
- Save up to 60% of your PCR costs using our AOAC-RI approved PATHATRIX® Pooling methods

We have customers using a wide variety of PCR systems from all of the major manufacturers and have successfully delivered the benefits of PATHATRIX®



IAFP Exhibitor

If you want to know more...
Contact us at:

sales@matrixmsci.com
US Tel: 303 277 9613
www.matrixmsci.com

IAFP Silver Sustaining Member

IAFP CAREER SERVICES





IAFP Career Services is the premier electronic recruitment resource for the food safety industry.

Whether you are looking for a new job or recruiting new talent — IAFP Career Services is a great resource!

For more information, including rates, visit:

http://www.foodprotection.org/resources/career-services/







Food Process Control Microorganisms

When the world's leading food manufacturers need to meet expanding regulatory, liability, and quality assurance challenges they put their trust in Microbiologics. Our food process controls are guaranteed to deliver a specific number of colony forming units. Each easy-to-use microorganism preparation is authentic and traceable to an original reference strain.



EZ-FPC™ EZ-SPORE™



EZ-Accu Shot

EZ-FPCTM

- · Qualitative preparations for Presence/Absence Testing
- Quantitative preparations for Quantitative Test Methods
- · Vial of 10 lyophilized microorganism pellets

EZ-SPORETM

- Quantitative preparations for Spoilage Detection Methods
- · Vial of 10 lyophilized microorganism pellets

EZ-Accu Shot™

- · Quantitative preparations for Ecometric Test Methods
- 5 vials of lyophilized microorganism pellets (1 pellet per vial)
- 5 vials of hydrating fluid (1.2 mL in each vial)

www.microbiologics.com 800-599-BUGS (2847)



IAFP Sustaining Member



Special Contributors































Sponsors

Advanced Instruments, Inc.
California Association of Dairy and Milk Sanitarians (CADMS)
ConAgra Foods, Inc.
Ecolab, Inc.
ELISA Systems, Pty, Ltd.
F & H Food Equipment Company Wilbur Feagan

Frozen Food Foundation
GMA
International Food Information
Council (IFIC)
International Life Sciences
Institute, N.A. (ILSI, N.A.)
International Packaged Ice
Association (IPIA)

Nasco International, Inc.
Nelson-Jameson, Inc.
Pall GeneSystems
Quality Assurance & Food
Safety Magazine
Walmart
Weber Scientific



Preliminary Program

SUNDAY, AUGUST 1

Opening Session - 6:00 p.m.

Ivan Parkin Lecture - Michael R. Taylor, Deputy Commissioner for Foods, U.S. Food and Drug Administration, Washington, D.C.

MONDAY, AUGUST 2

Poster Session

- Antimicrobials
- Seafood
- Risk Assessment
- Novel Laboratory Methods
- Beverages and Water
- Sanitation
- Epidemiology Communication
- Outreach and Education · Dairy and Other Food Commodities

Morning

Symposia

- Data Deluge, Interacting Players, and Complex Networks in Food Sciences
- Global Water Storages: Their Impact on Water Safety and Quality
- Microbiological Environmental Testing and Validation: Leading Edge Issues for Low-moisture Foods
- Human Pathogens Associated with Edible Plants
- Government, Academic, and Industry Collaborations to Advance the Development and Use of Microbiological Risk
- Converging Industry Initiatives on Traceability
- Ripple or Tsunami? Riding the Regulatory Wave to Safer Bottled Water and Water Beverages

· Research Needs a Roundtable: Retail and Foodservice Food Safety

Technical Session

Applied Laboratory and Novel Laboratory Methods

Symposia

- Buy Local? Addressing the Safety Issues Behind Green Food Trends
- Less Recognized and Presumptive Pathogens: What Now, What Next?
- What's Been Keeping You Up at Night? Selected Unanswered
- Food Safety Questions 'Ingredient' is a Ten-letter Word for Financial Disaster
- Good Agricultural Practices and the Small Scale Producer: What's Really Going on Out There?
- Flour Food Safety: The Changing Landscape E. coli 0157:H7

Technical Sessions

- · Pathogens, Sanitation and Seafood
- Antimicrobials and Microbial Food Spoilage

TUESDAY, AUGUST 3

Poster Session

- Applied Laboratory Methods
- · Microbial Food Spoilage
- Non-microbial Food Safety
- General Microbiology
- Pathogens
- Food Toxicology

Morning

Symposia

· Risk-based Design of Thermally Processed Foods -A Look into the Future

- European Concept on Hygiene Monitoring in the Food Supply Chain - 'Farm-to-Fork' Concept in Practice
- National Institute of Food and Agriculture Showcase
- The Salmonella Smorgasbord: The Problem with Too Many Choices
- Food Packaging Technology: Opportunities and Challenges
- That Enhance Food Safety Non-O157:H7 *E. coli*: An Increasing International Concern
- Global Product Safety Harmonization: Exploring the Comparative Differences of International Policies

Technical Sessions

- Produce
- · Meat and Poultry

Symposia

- · Surveillance for Foodborne Disease: Challenging Phases
- Way before the Fork: Impact of Pre-harvest Management Programs and Supply Chain Influences on the Control of Shiga Toxin-producing E. coli Contamination in Beef
- Food and Food Environment Test Considerations in View of Changing Regulations
- Human Noroviruses: Attribution, Transmission, and Control
- Advances in Detection Technologies to Address Food Safety and Food Defense Needs

Technical Sessions

- · Produce and Communication Outreach and Education
- Risk Assessment and Epidemiology

WEDNESDAY, AUGUST 4

Poster Session

- Produce
- · Meat and Poultry

Morning

Symposia

- Global Issues and Impact of Gluten Allergy and Celiac Disease
- Foodborne Disease Outbreak Update
- Food Safety in Developing Countries
- Setting the Science-based Agenda for Co-management of Watershed Quality and Produce Safety
- A Practical Approach to Risk Communication: Engaging Stakeholders and the Public
- Maintaining Consumer and Market Continuity during Animal Disease Outbreaks

Afternoon

Symposia

- Bacterial Toxins: A Past or an Emerging Issue for Food and Beverage Safety?
- WHO's Epidemiological Approach to Estimating Foodborne Diseases - WHO FERG
- Tools for Predictive Microbiology and Microbial Risk Assessment
- Issues in Production and Manufacture of Nuts and Nutcontaining Products: Nuts to You
- Risk Benefit Analysis of Food Production and Consumption New Definitions in Imported Seafood Safety

4:00 p.m. - 4:45 p.m.

John H. Silliker Lecture - Robert L. Buchanan, Ph.D., Director and Professor, Center for Food Safety and Security Systems, University of Maryland, College Park, MD

Ivan Parkin Lecture

MICHAEL R. TAYLOR

Deputy Commissioner for Foods U.S. Food and Drug Administration Washington, D.C.

At the Opening Session Sunday, August 1 6:00 p.m. - 7:30 p.m.



r. Michael R. Taylor was named Deputy Commissioner for Foods at the U.S. Food and Drug Administration (FDA) in January 2010. He is the first individual to hold the position, which was created along with a new Office of Foods in August 2009. Mr. Taylor is leading FDA efforts to develop and carry out a prevention-based strategy for food safety; plan for new food safety legislation; and ensure that food labels contain clear and accurate information on nutrition.

Mr. Taylor joined the FDA in July 2009, as Senior Advisor to the Commissioner of Food and Drugs, with responsibility for overseeing the planning and implementation of food safety reform at FDA.

From June 2000 until joining FDA, Mr. Taylor worked in academic and research settings as a research professor at The George Washington University School of Public Health and Health Services, a professor at the

University of Maryland's School of Medicine, and a senior fellow at Resources for the Future.

Mr. Taylor has served in government as Administrator of USDA's Food Safety and Inspection Service (1994–1996), Deputy Commissioner for Policy at the Food and Drug Administration (1991–1994), and FDA Staff Lawyer and Executive Assistant to the FDA Commissioner (1976–1981).

In the private sector, he established and led the food and drug law practice at King & Spalding (1981—1991 and November 1996—September 1998) and was Vice President for Public Policy at Monsanto Company (October 1998—January 2000).

Mr. Taylor has served on several National Academy of Sciences committees studying food-related issues. Until joining the FDA, he was a senior fellow with The Partnership to Cut Hunger and Poverty in Africa and a board member of Resolve, Inc. and the Alliance to End Hunger.

Mr. Taylor received his law degree from the University of Virginia and his B.A. in Political Science from Davidson College.

John H. Silliker Lecture

ROBERT L. BUCHANAN, PH.D.

Director and Professor, Center for Food Safety and Security Systems College of Agriculture and Natural Resources University of Maryland College Park, Maryland

> Wednesday, August 4 4:00 p.m. - 4:45 p.m.



r. Robert L. Buchanan received his B.S., M.S. M. Phil, and Ph.D. degrees in Food Science from Rutgers University, and post-doctoral training in Mycotoxicology at the University of Georgia. Since then, he has had over 30 years of experience teaching and conducting research in food safety, first in academia, then with the USDA Agricultural Research Service and the Food and Drug Administration.

Dr. Buchanan recently joined the faculty of the University of Maryland as Professor and Director of the new Center for Food Safety and Security Systems. His scientific interests are diverse and include extensive experience in predictive microbiology, quantitative microbial risk assessment, microbial physiology, mycotoxicology, and food safety systems. He has published over 400 manuscripts, book chapters, and abstracts on a wide range of subjects related to food safety, and has given hundreds of invited lectures on five continents.

Additionally, he is one of the co-developers of the widely used USDA Pathogen Modeling Program, and served on the boards of editors of several journals.

Dr. Buchanan holds an ongoing interest in the development of science-based public health policy. He served as the FDA Center for Food Safety and Applied Nutrition's Senior Science Advisor, as the Director of the CFSAN Office of Science, the FDA Lead Scientist for the U.S. Food Safety Initiative, and as Deputy Administrator for Science with the USDA Food Safety and Inspection Service.

Dr. Buchanan served on numerous national and international advisory bodies, including as the U.S. Delegate to the Codex Alimentarius Commission Committee on Food Hygiene and a permanent member of the International Commission on Microbiological Specification for Foods. Dr. Buchanan also served as a member of the National Academy of Science's Institute of Medicine Committee on Emerging Microbial Threats, the National Advisory Committee on Microbiological Criteria for Foods, and numerous international expert consultations for the FAO and WHO. Dr. Buchanan received numerous national and international honors and is a Fellow of both the American Academy for Microbiology and the Institute of Food Technologists.



Activities

SATURDAY, JULY 31

COMMITTEE MEETINGS 2:30 p.m. - 5:00 p.m.

WELCOME RECEPTION 5:00 p.m. - 6:30 p.m. Sponsored by Eurofins Scientill

SUNDAY, AUGUST 1

COMMITTEE MEETINGS 7:00 a.m. - 5:30 p.m.

STUDENT LUNCHEON (ticket required) 12:00 p.m. - 1:30 p.m.

EDITORIAL BOARD RECEPTION (by invitation) 4:30 p.m. - 5:30 p.m.

OPENING SESSION AND IVAN PARKIN LECTURE 6:00 p.m. - 7:30 p.m.

CHEESE AND WINE RECEPTION
7:30 p.m. - 9:30 p.m.
Sponsored by Kraft Foods, Inc.

MONDAY, AUGUST 2

COMMITTEE AND PDG CHAIRPERSON BREAKFAST (by invitation) 7:00 a.m. - 9:00 a.m.

EXHIBIT HALL LUNCH 12:00 p.m. - 1:00 p.m. Sponsored by Johnson Diverse:

EXHIBIT HALL RECEPTION 5:00 p.m. - 6:00 p.m. Sponsored by DuPont Qualicon

TUESDAY, AUGUST 3

EXHIBIT HALL LUNCH 12:00 p.m. - 1:00 p.m. Sponsored by DNV

BUSINESS MEETING 12:15 p.m. - 1:00 p.m.

EXHIBIT HALL RECEPTION 5:00 p.m. - 6:00 p.m. Sponsored by 3M Food Safety

PRESIDENT'S RECEPTION (by invitation) 6:00 p.m. - 7:00 p.m.

WEDNESDAY, AUGUST 4

JOHN H. SILLIKER LECTURE 4:00 p.m. - 4:45 p.m.

AWARDS RECEPTION AND BANQUET 6:00 p.m. - 9:30 p.m.

IAFP JOB FAIR

Sunday, August 1 through Wednesday, August 4

Employers, take advantage of the opportunity to recruit the top food scientists in the world! Post your job announcements and interview candidates.

TOURS

IAFP has partnered with Southern California Gray Line to offer daily sightseeing tours to all major Southern California attractions. Specialty tours include LA/Hollywood and San Diego/Tijuana city tours, OC beaches, shopping excursions, movie stars' homes and Catalina Island. Book your tours now at www.graylineanaheim.com with your special IAFP discount coupon available under 'Special Promotions.' Or visit the IAFP Registration Desk once you arrive in Anaheim to arrange your tours.

FOUNDATION GOLF TOURNAMENT

Saturday, July 31

Tustin Ranch Golf Club

6:30 a.m. - 2:00 p.m.

This championship 18-hole Ted Robinson designed course is unique to Orange County and extremely popular. Experience breathtaking scenery, sparkling lakes and cascading falls at this course. Voted the "Best Orange County Golf Course 2009" by the readers of the Orange County Register and 4-Star recipient of Golf Digest Magazine's "Places to Play".

Your registration fee helps to support the IAFP Foundation.





General Information

REGISTER ONLINE

Register online at www.foodprotection.org,

REGISTRATION

Register to attend the world's leading food safety conference. Full Registration includes:

- · Program Book
- · Welcome Reception
- · Ivan Parkin Lecture
- · Cheese and Wine Reception
- Technical Sessions
- · Poster Presentations
- Symposia
- Roundtables
- · Exhibit Hall Admittance
- · Exhibit Hall Lunch (Mon. & Tues.)
- · Exhibit Hall Reception (Mon. & Tues.)
- · John H. Silliker Lecture
- · Awards Banquet

GUEST REGISTRATION

Guest registration includes:

- · Welcome Reception
- · Exhibit Hall Admittance
- · Ivan Parkin Lecture
- · Exhibit Hall Lunch (Mon. & Tues.)
- Cheese and Wine Reception
- · Exhibit Hall Reception (Mon. & Tues.)

Please note that Guest registration applies to those individuals who are not employed in the food safety arena.

PRESENTATION HOURS

| Cound | mee | Aug. | 4 |
|-------|-----|------|-----|
| Sumo | dV. | AUS. | - 1 |

Opening Session

6:00 p.m. - 7:30 p.m.

Monday, Aug. 2

Symposia & Technical Sessions

8:30 a.m. - 5:00 p.m.

Tuesday, Aug. 3

Symposia & Technical Sessions

8:30 a.m. - 5:00 p.m.

Wednesday, Aug. 4

Symposia & Technical Sessions

8:30 a.m. - 3:30 p.m.

Closing Session

4:00 p.m. - 4:45 p.m.

FOUNDATION GOLF TOURNAMENT

Saturday, July 31

Tustin Ranch Golf Club Benefiting the IAFP Foundation 6:30 a.m. - 2:00 p.m.

EVENING EVENTS

Sunday, Aug. 1

Opening Session

6:00 p.m. - 7:30 p.m.

Cheese and Wine Reception

7:30 p.m. - 9:30 p.m.

Monday, Aug. 2

Exhibit Hall Reception

5:00 p.m. - 6:00 p.m.

Tuesday, Aug. 3

Exhibit Hall Reception

5:00 p.m. - 6:00 p.m.

Wednesday, Aug. 4

Awards Banquet Reception

6:00 p.m. - 7:00 p.m.

Awards Banquet

To be determined

7:00 p.m. - 9:30 p.m.

SPECIAL EVENTS

NFPA Alumni and Friends Reception

EXHIBIT HOURS

7:30 p.m. - 9:30 p.m. Sunday, Aug. 1

Monday, Aug. 2 10:00 a.m. - 6:00 p.m.

10:00 a.m. - 6:00 p.m. Tuesday, Aug. 3

HOTEL INFORMATION

A special rate of \$149 per night is available at the Hilton Anaheim. Reservations can be made from the IAFP Web site. The Hilton Anaheim is adjacent to the Anaheim Convention Center where the sessions, exhibits and events will be held.

CANCELLATION POLICY

Registration fees, less a \$50 administration fee and any applicable bank charges, will be refunded for written cancellations received by July 16, 2010. No refunds will be made after July 16, 2010 however, the registration may be transferred to a colleague with written notification. Refunds will be processed after August 9, 2010. Event and extra tickets purchased are nonrefundable.



Des Moines, IA 50322-2864, USA Phone: +1 800.369.6337 • +1 515.276.3344 Fax: +1 515.276.8655 Web site: www.foodprotection.



Exhibitors

Companies Scheduled to Exhibit as of April 5, 2010

Indicates IAFP Sustaining Members

| 3-A Sanitary Standards 703.790.0295 | www.3-a.org |
|--|---|
| 3M Food Safety 651.737.8286 | www.3m.com/microbiology |
| A2LA-The American Association 101.644.3248 | for Laboratory Accreditation www.a2la.org |
| Advanced Analytical Technologi 15.296.6600 | es Inc. www.aati-us.com |
| Advanced Instruments, Inc. 781.320.9000 | www.aicompanies.com |
| AEMTEK 510.979.1979 | www.aemtek.com |
| AES Chemunex 09.235.9272 | www.aeschemunex.com |
| AIB International 785.537.4750 | www.aibonline.org |
| Alchemy Systems 512.637.5100 | www.alchemysystems.com |
| Alpha Biosciences, Inc. 410.467.9983 | www.alphabiosciences.com |
| American Proficiency Institute 800.333.0958 | www.api-pt.com |
| Applied Biosystems 650.638.5715 | www.appliedbiosystems.com |
| ASI Food Safety Consultants 800.477.0778 | www.asifood.com |
| ASM Press 800.546.2416 | http://estore.asm.org/ |
| ATCC 703.365.2700 | www.atcc.org |
| BD Diagnostics 410.316.4000 | www.bd.com/ds |
| Bio-Rad Laboratories 800.876.3425 | www.bio-rad.com |
| BioControl 425.603.1123 | www.biocontrolsys.com |
| BioLumix, Inc. 734.984.3100 | www.mybiolumix.com |
| bioMérieux 314.731.8658 | www.biomerieux-usa.com |
| Biotest Microbiology Corporati 973.625.1300 | on www.biotestusa.com |
| BSK Associates-Food and Dairy 559.277.6960 | Laboratories www.bskassociates.com |
| Certified Laboratories 516.576.1400 | www.800certlab.com |
| | |

| Chestnut Labs 417.829.3772 ClorDiSys Solutions, Inc. 908.236.4100 Covance Laboratories, Inc. 608.395.3652 CRC Press-Taylor & Francis Group LLC 561.998.2507 Decagon Devices 509.332.2756 Deibel Laboratories 608.241.1177 DNV 281.396.1770 DuPont Qualicon 302.695.5244 Ecolab Inc. 651.293.2233 EMD Chemicals, Inc. 800.222.0342 Eurofins Scientific 504.251.0098 Exponent 888.656.3976 Fisher Scientific 412.490.8300 Food Safety Magazine 818.842.2829 Food Safety Magazine 818.842.2829 Food Safety Net Services 210.308.0675 Gosselin 33.328.4193.03 Hardy Diagnostics 805.348.294 Www.harnainst.com Hygiena 805.388.841 www.hygiena.net Idabo Technology, Inc. 800.222.534 www.eichnction or Food Protection www.ied.com www.hienc.com International Association for Food Protection www.ielenc.com www.hienc.com www.hygiena.net | | |
|---|--|--|
| Covance Laboratories, Inc. 608.395.3652 www.covance.com CRC Press-Taylor & Francis Group LLC 561.998.2507 www.decagon.com Decagon Devices 509.332.2756 www.decagon.com Deibel Laboratories 608.241.1177 www.deibellabs.com DuPont Qualicon 302.695.5244 www.qualicon.com Ecolab Inc. 651.293.2233 www.ecolab.com EMD Chemicals, Inc. 800.222.0342 www.emdchemicals.com Eurofins Scientific 504.251.0098 www.eurofinsus.com Exponent 888.656.3976 www.eurofinsus.com Exponent 888.656.3976 www.exponent.com Fisher Scientific 412.490.8300 www.fishersci.com Food Quality Magazine-A Wiley-Blackwell Publication www.wiley.com/go/food Food Safety Magazine 818.842.2829 www.foodsafetymagazine.com Food Safety Net Services 210.308.0675 www.food-safetynet.com Gosselin 33.328.4193.03 www.plastiques-gosselin.fr Hanna Instruments 401.765.7500 www.hannainst.com Hardy Diagnostics 805.346.2766 www.hardydiagnostics.com Hygiena 805.388.8841 www.hygiena.net Idaho Technology, Inc. 801.736.6354 www.iehinc.com IEH Laboratories and Consulting Group 206.522.5432 www.iehinc.com International Association for Food Protection | | www.chestnutlabs.com |
| CRC Press-Taylor & Francis Group LLC 561.998.2507 Decagon Devices 509.332.2756 Deibel Laboratories 608.241.1177 DNV 281.396.1770 DuPont Qualicon 302.695.5244 Ecolab Inc. 651.293.2233 EMD Chemicals, Inc. 800.222.0342 Eurofins Scientific 504.251.0098 Exponent 888.656.3976 Exponent 888.656.3976 Fisher Scientific 412.490.8300 Food Quality Magazine-A Wiley-Blackwell Publication 515.292.0140 Food Safety Magazine 818.842.2829 Food Safety Net Services 210.308.0675 Gosselin 33.328.4193.03 Hardy Diagnostics 805.346.2766 HiMedia Laboratories Pvt. Ltd. 91.22.40951919 Hygiena 805.388.8841 www.hardydiagnostics.com IEH Laboratories and Consulting Group 206.522.5432 www.eerofinsus.com www.foodsafetymagazine.com www.food-safetynet.com www.hardydiagnostics.com | ClorDiSys Solutions, Inc. 908.236.4100 | www.clordisys.com |
| Decagon Devices 509. 332.2756 | Covance Laboratories, Inc. 608.395.3652 | www.covance.com |
| Deibel Laboratories 608.241.1177 DNV 281.396.1770 DuPont Qualicon 302.695.5244 Ecolab Inc. 651.293.2233 EMD Chemicals, Inc. 800.222.0342 Eurofins Scientific 504.251.0098 Exponent 888.656.3976 Fisher Scientific 412.490.8300 Food Quality Magazine-A Wiley-Blackwell Publication 515.292.0140 Food Safety Magazine 818.842.2829 Food Safety Net Services 210.308.0675 Gosselin 33.328.4193.03 Hardy Diagnostics 805.384.62766 HiMedia Laboratories Pvt. Ltd. 91.22.40951919 www.iehinc.com IEH Laboratories and Consulting Group 206.522.5432 www.iehinc.com International Association for Food Protection | CRC Press-Taylor & Francis Group 561.998.2507 | |
| DNV 281.396.1770 www.deibellabs.com DuPont Qualicon 302.695.5244 www.qualicon.com Ecolab Inc. 651.293.2233 www.ecolab.com EMD Chemicals, Inc. 800.222.0342 www.emdchemicals.com Eurofins Scientific 504.251.0098 www.eurofinsus.com Exponent 888.656.3976 www.exponent.com Fisher Scientific 412.490.8300 www.fishersci.com Food Quality Magazine-A Wiley-Blackwell Publication 515.292.0140 www.foodsafetymagazine.com Food Safety Magazine 818.842.2829 www.foodsafetymagazine.com Food Safety Net Services 210.308.0675 www.plastiques-gosselin.fr Hanna Instruments 401.765.7500 www.hardydiagnostics.com HiMedia Laboratories Pvt. Ltd. 91.22.40951919 www.himedialabs.com Hygiena 805.388.8841 www.hygiena.net Idaho Technology, Inc. 801.736.6354 www.iehinc.com IEH Laboratories and Consulting Group 206.522.5432 www.iehinc.com International Association for Food Protection | Decagon Devices 509.332.2756 | www.decagon.com |
| DuPont Qualicon 302.695.5244 www.qualicon.com Ecolab Inc. 651.293.2233 www.ecolab.com EMD Chemicals, Inc. 800.222.0342 www.emdchemicals.com Eurofins Scientific 504.251.0098 www.eurofinsus.com Exponent 888.656.3976 www.exponent.com Fisher Scientific 412.490.8300 www.fishersci.com Food Quality Magazine-A Wiley-Blackwell Publication 515.292.0140 www.wiley.com/go/food Food Safety Magazine 818.842.2829 www.foodsafetymagazine.com Food Safety Net Services 210.308.0675 www.food-safetynet.com Gosselin 33.328.4193.03 www.plastiques-gosselin.fr Hanna Instruments 401.765.7500 www.hardydiagnostics.com Hardy Diagnostics 805.346.2766 www.hardydiagnostics.com Hygiena 805.388.8841 www.hygiena.net Idaho Technology, Inc. 801.736.6354 www.idahotech.com IEH Laboratories and Consulting Group 206.522.5432 www.iehinc.com International Association for Food Protection | | www.deibellabs.com |
| Ecolab Inc. 651.293.2233 EMD Chemicals, Inc. 800.222.0342 Eurofins Scientific 504.251.0098 Exponent 888.656.3976 Fisher Scientific 412.490.8300 Food Quality Magazine-A Wiley-Blackwell Publication 515.292.0140 Food Safety Magazine 818.842.2829 Food Safety Net Services 210.308.0675 Gosselin 33.328.4193.03 Harna Instruments 401.765.7500 Www.harnainst.com Hardy Diagnostics 805.346.2766 HiMedia Laboratories Pvt. Ltd. 91.22.40951919 Www.hygiena.net Idaho Technology, Inc. 801.736.6354 www.iewi.com Www.hygiena.net International Association for Food Protection | | www.dnvcert.com |
| EMD Chemicals, Inc. 800.222.0342 www.emdchemicals.com Eurofins Scientific 504.251.0098 www.eurofinsus.com Exponent 888.656.3976 www.exponent.com Fisher Scientific 412.490.8300 www.fishersci.com Food Quality Magazine-A Wiley-Blackwell Publication 515.292.0140 www.wiley.com/go/food Food Safety Magazine 818.842.2829 www.foodsafetymagazine.com Food Safety Net Services 210.308.0675 www.food-safetynet.com Gosselin 33.328.4193.03 www.plastiques-gosselin.fr Hanna Instruments 401.765.7500 www.hardydiagnostics.com Hardy Diagnostics 805.346.2766 www.hardydiagnostics.com HiMedia Laboratories Pvt. Ltd. 91.22.40951919 www.himedialabs.com Hygiena 805.388.8841 www.hygiena.net Idaho Technology, Inc. 801.736.6354 www.idahotech.com IEH Laboratories and Consulting Group 206.522.5432 www.iehinc.com International Association for Food Protection | DuPont Qualicon 302.695.5244 | www.qualicon.com |
| Eurofins Scientific 504.251.0098 Exponent 888.656.3976 Fisher Scientific 412.490.8300 Food Quality Magazine-A Wiley-Blackwell Publication 515.292.0140 Food Safety Magazine 818.842.2829 Food Safety Net Services 210.308.0675 Gosselin 33.328.4193.03 Harna Instruments 401.765.7500 Www.harnainst.com Hardy Diagnostics 805.346.2766 HiMedia Laboratories Pvt. Ltd. 91.22.40951919 Hygiena 805.388.8841 Www.hygiena.net Idaho Technology, Inc. 801.736.6354 Www.iehinc.com IEH Laboratories and Consulting Group 206.522.5432 International Association for Food Protection | Ecolab Inc. 651.293.2233 | www.ecolab.com |
| Exponent 888.656.3976 Fisher Scientific 412.490.8300 Food Quality Magazine-A Wiley-Blackwell Publication 515.292.0140 Food Safety Magazine 818.842.2829 Food Safety Net Services 210.308.0675 Gosselin 33.328.4193.03 Hanna Instruments 401.765.7500 Www.hannainst.com Hardy Diagnostics 805.346.2766 HiMedia Laboratories Pvt. Ltd. 91.22.40951919 Www.hannainst.com Hygiena 805.388.8841 Www.hygiena.net Idaho Technology, Inc. 801.736.6354 Www.iehinc.com IEH Laboratories and Consulting Group 206.522.5432 International Association for Food Protection | EMD Chemicals, Inc. 800.222.0342 | www.emdchemicals.com |
| 888.656.3976 www.exponent.com Fisher Scientific 412.490.8300 www.fishersci.com Food Quality Magazine-A Wiley-Blackwell Publication 515.292.0140 www.wiley.com/go/food Food Safety Magazine 818.842.2829 www.foodsafetymagazine.com Food Safety Net Services 210.308.0675 www.food-safetynet.com Gosselin 33.328.4193.03 www.plastiques-gosselin.fr Hanna Instruments 401.765.7500 www.hannainst.com Hardy Diagnostics 805.346.2766 www.hardydiagnostics.com HiMedia Laboratories Pvt. Ltd. 91.22.40951919 www.himedialabs.com Hygiena 805.388.8841 www.hygiena.net Idaho Technology, Inc. 801.736.6354 www.idahotech.com IEH Laboratories and Consulting Group 206.522.5432 www.iehinc.com International Association for Food Protection | Eurofins Scientific 504.251.0098 | www.eurofinsus.com |
| 412.490.8300 www.fishersci.com Food Quality Magazine-A Wiley-Blackwell Publication www.wiley.com/go/food Food Safety Magazine 818.842.2829 www.foodsafetymagazine.com Food Safety Net Services 210.308.0675 www.food-safetynet.com Gosselin 33.328.4193.03 www.plastiques-gosselin.fr Hanna Instruments 401.765.7500 www.hannainst.com Hardy Diagnostics 805.346.2766 www.hardydiagnostics.com HiMedia Laboratories Pvt. Ltd. 91.22.40951919 www.himedialabs.com Hygiena 805.388.8841 www.hygiena.net Idaho Technology, Inc. 801.736.6354 www.idahotech.com IEH Laboratories and Consulting Group 206.522.5432 www.iehinc.com International Association for Food Protection | Exponent 888.656.3976 | www.exponent.com |
| Food Safety Magazine 818.842.2829 www.foodsafetymagazine.com Food Safety Net Services 210.308.0675 www.food-safetynet.com Gosselin 33.328.4193.03 www.plastiques-gosselin.fr Hanna Instruments 401.765.7500 www.hannainst.com Hardy Diagnostics 805.346.2766 www.hardydiagnostics.com HiMedia Laboratories Pvt. Ltd. 91.22.40951919 www.himedialabs.com Hygiena 805.388.8841 www.hygiena.net Idaho Technology, Inc. 801.736.6354 www.idahotech.com IEH Laboratories and Consulting Group 206.522.5432 www.iehinc.com International Association for Food Protection | Fisher Scientific 412.490.8300 | www.fishersci.com |
| Food Safety Net Services 210.308.0675 www.food-safetynet.com Gosselin 33.328.4193.03 www.plastiques-gosselin.fr Hanna Instruments 401.765.7500 www.hannainst.com Hardy Diagnostics 805.346.2766 www.hardydiagnostics.com HiMedia Laboratories Pvt. Ltd. 91.22.40951919 www.himedialabs.com Hygiena 805.388.8841 www.hygiena.net Idaho Technology, Inc. 801.736.6354 www.idahotech.com IEH Laboratories and Consulting Group 206.522.5432 www.iehinc.com International Association for Food Protection | Food Quality Magazine-A Wiley-Bl 515.292.0140 | |
| 210.308.0675 www.food-safetynet.com Gosselin 33.328.4193.03 www.plastiques-gosselin.fr Hanna Instruments 401.765.7500 www.hannainst.com Hardy Diagnostics 805.346.2766 www.hardydiagnostics.com HiMedia Laboratories Pvt. Ltd. 91.22.40951919 www.himedialabs.com Hygiena 805.388.8841 www.hygiena.net Idaho Technology, Inc. 801.736.6354 www.idahotech.com IEH Laboratories and Consulting Group 206.522.5432 www.iehinc.com International Association for Food Protection | Food Safety Magazine 818.842.2829 ww | w.foodsafetymagazine.com |
| 33.328.4193.03 www.plastiques-gosselin.fr Hanna Instruments 401.765.7500 www.hannainst.com Hardy Diagnostics 805.346.2766 www.hardydiagnostics.com HiMedia Laboratories Pvt. Ltd. 91.22.40951919 www.himedialabs.com Hygiena 805.388.8841 www.hygiena.net Idaho Technology, Inc. 801.736.6354 www.idahotech.com IEH Laboratories and Consulting Group 206.522.5432 www.iehinc.com International Association for Food Protection | Food Safety Net Services 210.308.0675 | www.food-safetynet.com |
| Hardy Diagnostics 805.346.2766 www.hardydiagnostics.com HiMedia Laboratories Pvt. Ltd. 91.22.40951919 www.himedialabs.com Hygiena 805.388.8841 www.hygiena.net Idaho Technology, Inc. 801.736.6354 www.idahotech.com IEH Laboratories and Consulting Group 206.522.5432 www.iehinc.com International Association for Food Protection | Gosselin 33.328.4193.03 | www.plastiques-gosselin.fr |
| HiMedia Laboratories Pvt. Ltd. 91.22.40951919 www.himedialabs.com Hygiena 805.388.8841 www.hygiena.net Idaho Technology, Inc. 801.736.6354 www.idahotech.com IEH Laboratories and Consulting Group 206.522.5432 www.iehinc.com International Association for Food Protection | | www.hannainst.com |
| 91.22.40951919 www.himedialabs.com Hygiena 805.388.8841 www.hygiena.net Idaho Technology, Inc. 801.736.6354 www.idahotech.com IEH Laboratories and Consulting Group 206.522.5432 www.iehinc.com International Association for Food Protection | Hardy Diagnostics 805.346.2766 | www.hardydiagnostics.com |
| Idaho Technology, Inc. 801.736.6354 www.idahotech.com IEH Laboratories and Consulting Group 206.522.5432 www.iehinc.com International Association for Food Protection | | |
| 801.736.6354 www.idahotech.com IEH Laboratories and Consulting Group 206.522.5432 www.iehinc.com International Association for Food Protection | Hygiena 805.388.8841 | www.hygiena.net |
| 206.522.5432 www.iehinc.com International Association for Food Protection | Idaho Technology, Inc. 801.736.6354 | www.idahotech.com |
| | | |
| ooo.369.6337 www.100dprotection.org | International Association for Food 800.369,6337 | d Protection www.foodprotection.org |

International Association for Food Protection Student PDG 800.369.6337 www.foodprotection.org

www.charm.com

Charm Sciences 978.687.9200

Pall GeneSystems 33.299.055.790 International Food Hygiene 44.0.1377.241724 www.positiveaction.co.uk www.pall.com/genedisc O Laboratories, Inc. Interscience Laboratories Inc. 781.792.2133 www.intersciencelab.com 513.471.1300 www.qlaboratories.com Log 5 Corporation 240.544.2050 QMI-SAI Global www.log5.com 416,401,8700 www.qmi-saiglobal.com Matrix MicroScience, Inc. Quality Assurance & Food Safety Magazine 330.523.5400 www.gualitya 303.277.9613 www.matrixmsci.com www.qualityassurancemag.com Medical Wire / ABSP R&F Laboratories 630.969.5300 919.724.4010 www.mwe-usa.com www.rf-labs.com Michelson Laboratories, Inc. 562,928,0553 Remel www.michelsonlab.com 913.895.4240 www.remel.com Michigan State University Online Master of Science in Food Safety Rochester Midland Corporation, Food Safety Division 585.336.2200 www.rochestermidland.com 517.884.2078 www.online.foodsafety.msu.edu Romer Labs Microbial-Vac Systems 636.583.8600 www.romerlabs.com 801.523.3962 www.m-vac.com rtech laboratories MicroBioLogics 320.253.1640 800.328.9687 www.rtechlabs.com www.microbiologics.com Safe Quality Food Institute Microbiology International 301.662.6835 202.220.0635 www.sqfi.com www.800ezmicro.com SDIX MO BIO Laboratories 800.544.8881 www.sdix.com 760.929.9911 www.mobio.com SGS MOCON Inc 973.575.5252 www.foodsafety.sgs.com 763.493.7231 www.mocon.com Siemens Industry Inc. Nasco Whirl-Pak 847.941.6470 www.usa.siemens.com/buildingtechnologies 800.558.9595 www.enasco.com/whirlpak Silliker, Inc. 708.957.7878 The National Food Lab www.silliker.com 925.551.4205 www.thenfl.com Society for Applied Microbiology The National Institute for Hometown Security 44.0.1234.761752 www.sfam.org.uk 606.451.3440 www.thenihs.org Springer Nelson-Jameson Inc. 212.460.1500 www.springer.com 715.387.1151 www.nelsonjameson.com Neogen Corporation 517.372.9200 Stericycle Expert RECALL 312.275.7588 www.expertrecall.com www.neogen.com University of Wisconsin-Madison Food Research Institute Neutec Group, Inc. 608.263.7777 www.fri-wisc.edu 516.870.0877 www.neutecgroup.com Northwest Analytical Inc. Vista Enterprises Incorporated 503.224.7727 925.755.0511 www.vistaenterprisesinc.com www.nwasoft.com Weber Scientific 609.584.7677 NSF International 734.827.7768 www.nsf.org www.weberscientific.com Wiley-Blackwell **Orkin Commercial Services** 404.888.2794 www.orkincommercial.com 515.292.0140 www.wiley.com/go/food

EXHIBIT HOURS

Sunday, August 1

7:30 p.m. - 9:30 p.m.

Monday, August 2

10:00 a.m. - 6:00 p.m.

Tuesday, August 3

10:00 a.m. - 6:00 p.m.

Hours subject to change. See final program for actual hours

SPECIAL EXHIBIT HALL EVENTS

CHEESE AND WINE RECEPTION

Sunday, August 1 7:30 p.m. - 9:30 p.m.

EXHIBIT HALL BREAKS

Monday, August 2 10:00 a.m. Pastries and Coffee

3:00 p.m. Coffee Break Sponsored by Idaho Technology, Inc.

Tuesday, August 3 10:00 a.m. Pastries and Coffee Sponsored by Springer

3:00 p.m. Coffee Break

EXHIBIT HALL LUNCH

12:00 p.m. - 1:00 p.m. Monday, August 2

Tuesday, August 3 12:00 p.m. - 1:00 p.m.

EXHIBIT HALL RECEPTIONS

Monday, August 2 5:00 p.m. - 6:00 p.m.

Tuesday, August 3 5:00 p.m. - 6:00 p.m. Sponsored by 3M Food Safety



Workshops

IAFP Workshops will be held at or depart from the Hilton Anaheim

WORKSHOP 1

Characterization and Identification of Spoilage-causing Fungi: A Hands-on Workshop

Friday and Saturday July 30-July 31 8:00 a.m. - 5:00 p.m.

WORKSHOP 2

Microbial Challenge Testing for Foods

Friday and Saturday July 30-July 31 8:00 a.m. - 5:00 p.m.

REGISTRATION — (Payment must be received by July 16, 2010 to avoid late registration rates.)

Cancellations received by July 16 will be refunded, less a \$50.00 administrative fee. No refunds will be made after this date

| | Early Rate | Late Rate | | Early Rate | Late Rate |
|------------|------------|-----------|------------|------------|-----------|
| Member | \$615.00 | \$690.00 | Member | \$480.00 | \$555.00 |
| Non-Member | \$715.00 | \$790.00 | Non-Member | \$580.00 | \$655.00 |

Student rates available, contact Julie at jcattanach@foodprotection.org for more information.

Workshop 1 — Characterization and Identification of Spoilage-causing Fungi: A Hands-on Workshop

Friday, July 30 and Saturday, July 31 • 8:00 a.m. - 5:00 p.m.

Laboratory Host:

Dr. Anuradha Prakah, Chapman University

Description:

The purpose of this workshop is to provide a hands-on experience and expertise in a live wet lab setting for isolation and identification of industrial significant yeast and mold. This workshop will lead to better understanding and rapid identification of fungal spoilage issues faced by the food industry. Mitigating the risks of yeasts and mold contamination remains a constant battle within certain segments of the food and beverage industry. Molds and yeasts cause significant food spoilage losses and mycotoxigenic molds pose significant food safety/regulatory hazards. Fungal identification is a scientific challenge requiring both art and technical expertise. There are a limited number of scientists who understand and have developed the art of fungal identification to a sound science. This workshop provides attendees a unique opportunity to interact first-hand with a group of experts, learning the best practices for isolating different fungi as well as the basics of classical identification methods. This workshop will also cover current molecular methods that are used to identify yeast and mold. Fifty percent of the workshop will involve live demonstration and a direct hands-on experience in a laboratory setting.

Note: Workshop participants will meet each day at the Hilton Anaheim and be transported to laboratory facilities at Chapman University.

Topics:

- · Cultural Method Identification
- Method Demonstrations
- Case Studies

Instructors:

Frank Burns, DuPont Qualicon Shawn Johnson, Universal Sanitizers Inc. Dave Pincus, bioMérieux Emilia Rico, BCN Research Laboratories, Inc.

Organizers:

Julie Castro, Pepsico Jacquelyn Miles, Dr. Pepper Snapple Group Mangesh Palkar, Kraft Foods, Inc.

Intended Audience:

Microbiologists from Industry, Academia and Analytical Labs

Workshop 2 — Microbial Challenge Testing for Foods Friday, July 30 and Saturday, July 31 • 8:00 a.m. — 5:00 p.m.

Description:

The food industry routinely uses challenge testing to determine whether a specific food requires time and temperature control for safety, or is suitably formulated. When laboratory testing is used to support a change in how the product is handled in a food establishment (e.g., refrigerated to unrefrigerated holding, extending shelf life, increasing ambient temperature storage or eliminating the need for date marking), the data are submitted to a state or local regulatory agency or directly to the FDA in the form of a variance application for approval. Food establishments or manufacturers submitting laboratory data to support their proposals must ensure the study is appropriate for the food and pathogen of concern and incorporate the necessary elements into the study to yield a valid design and conclusion. Because of the many questions raised by regulatory and industry professionals about the appropriate use of challenge studies, the National Advisory Committee on Microbiological Criteria for Foods (NACMCF) was asked to provide guidance on the topic of challenge studies and their use. This workshop will present the NACMCF report and instructors will guide the students though use of the material in the report to develop actual challenge study protocols based on NACMCF recommendations.

Tonice

- Overview of challenge study design (purpose of study, product description, product assessment, pathogens of concern, sampling intervals, test conditions, other controls, pass/fail criteria).
- Introduction to models and their use (examples of models, applicability of models to different foods, pathogen growth ranges used in modeling programs).
- Purpose of study, product description and assessment (purpose of the study, time/temperature control, lethality, formulation efficacy, product, ingredients, preparation, storage, ph and water activity).
- Pathogens of concern (selection criteria, ecology and epidemiology, use of models and the literature, inactivation study parameters).
- Sampling intervals and test conditions (growth vs. inactivation studies, strain selection, inoculation methods, packaging, sample size and replicates).
- Other controls and pass/fail criteria (surrogates, un-inoculated controls, pass/fail criteria selection and limitations of study).

Instructors:

Kathy Glass, University of Wisconsin-Madison Linda Harris, University of California-Davis Don Schaffner, Rutgers, The State University of New Jersey

Organizer

Don Schaffner, Rutgers, The State University of New Jersey

Intended Audience:

Food industry professionals, testing lab personnel and regulators



Contribute to the Silent Auction!

Proceeds from the Silent Auction Benefit the IAFP Foundation







Support the Foundation by donating an item today. A sample of items donated last year included:

- Hand Dipped Premium Chocolate Truffles
- Borden Glass Milk Bottles
- · Georgia Gift Basket
- The Texas Cowboy Kitchen Cookbook
- Hand Painted Armadillo
- Down Home with the Neelys Cookbook
- Margaritaville Frozen Concoction Maker
- New York State Maple Syrup
- · Ontario Ice Wine
- Food Safety Culture Book
- Tetley Tea Gift Set
- Cultured Pearl and Lemon Quartz Necklace
- Holstein Leather Jacket


To donate an item go to our Web site at www.foodprotection.org and complete the Silent Auction Donation Form or contact Donna Gronstal at dgronstal@foodprotection.org +1 515.276.3344; +1 800.369.6337



Now Available from QMI

A Faster, Safer & More Accurate Way of Sampling Your Tanker Truck

The QMI ASEPTIC SAMPLING SYSTEM Is Now FDA & NCIMS Approved for Tanker Truck Sampling



Quality Management, Inc. (QMI)



426 Hayward Avenue North Oakdale, Minnesota 55128 651-501-2337 (phone) 651-501-5797 (fax)

E-mail: info@qmisystems.com Web Address: www.qmisystems.com

COMING EVENTS

JUNE

- · 6-9, NEHA Annual Educational Conference, Albuquerque, NM. For more information, go to http://www. neha.org.
- 7-9, Texas Association for Food Protection Annual Meeting, Omni Austin Hotel-Southpark, Austin, TX. For more information, call Fred Reimers at 210.658.9108.
- · 8-10, 2nd International MoniQA Conference, Krakow, Poland. For more information, go to http:// krakow.moniga.org.
- · 8-11, 2nd International Symposium on Gluten-free Cereal Products and Beverages, Tampere, Finland. For more information, go to http://www.helsinki.fi/gf10.
- 9-11, IAFP's Sixth European Symposium on Food Safety, University College Dublin, Dublin, Ireland. For more information, go to www.foodprotection.org.
- · 11-18, Rapid Methods and Automation in Microbiology Workshop, Kansas State University, Manhattan, KS. For more information, go to http://www.dce. k-state.edu/conf/rapidmethods.
- 14-15, Brazil Association for Food Protection Annual Meeting, Conselho Regional de Quimica, São Paulo, SP, Brazil. For more information, E-mail Maria Teresa Destro at mtdestro@usp.br or go to www. abrappa.org.br.
- · 18-20, Food Processing Suppliers Association Annual Conference, Chicago, IL. For more information, call 703.761.2600 or go to www.fpsa.org.
- 19-23, AFDO 114th Annual Educational Conference, Sheraton Waterside Hotel, Norfolk, VA. For more information, contact Leigh Ann Stambaugh at 717.757.2888 or go to www.afdo.org.
- 28-July 2, The Molecular Methods in Food Microbiol-

ogy Symposium and Workshop, Fort Collins, CO. For more information, contact Kendra Nightingale at Kendra.Nightingale@ColoState.

JULY

- 5-8, Society for Applied Microbiology's Summer Conference, Brighton, UK. For more information, call +44 (0)1234 761752 or go to www.sfam.org.uk.
- · 14-16, NACCHO Annual Meeting, Marriott Memphis Downtown, Memphis Cook Convention Center, Memphis, TN. For more information, go to www.naccho.org.
- 17-21, IFT 2010 Annual Meeting and Food Expo, McCormick Place, Chicago, IL. For more information, go to www.am-fe.ift.org/cms/.
- 18-20, FPSA Process Expo - 2010, McCormick Place, Chicago, IL. For more information, call 703.761.2600 or go www. fpsa.
- 30–31, IAFP Workshops, Anaheim Convention Center, Anaheim, CA. For more information, go to www. foodprotection.org.

AUGUST

- · I-4, IAFP 2010 Annual Meeting, Anaheim Convention Center, Anaheim, CA. For more information, go to www.foodprotection.org.
- · 18-19, 5th Innovative Foods Conference: Higher Valued Foods (FIESTA 2010), Melbourne, Australia. For more information, go to www.innovativefoods2010.com.
- 25-26, 2010 BioPro Expo, Cobb Galleria Centre, Atlanta, GA. For more information call 800.332.8686 or go to www.tappi.org.
- 30-Sept. 3, FoodMicro 2010, Copenhagen, Denmark. For more information, go to www.foodmicro.

SEPTEMBER

- · 13-15,2010 International Dairy Show, Dallas Convention Center, Dallas, TX. For more information, go to www.dairyshow.com
- 21-23, New York State Association for Food Protection 87th Annual Meeting, Syracuse, NY. For more information, contact Janene Lucia at 607.255.2892; E-mail: igg@cornell.edu.
- 21-24, IAFP's Latin American Symposium of Food Safety, Bogota, Colombia. For more information, go to www.acta.org.co/ Congreso2010.php.
- · 22-23, Wisconsin Association for **Food Protection Joint Education** Conference, Holiday Inn, Eau Claire, WI. For more information, go to www.wafp-wi.org.
- · 22-24, Kansas Environmental Health Association Fall Conference, Great Wolf Lodge, Kansas City, KS. For more information, go to www.e-keha.org.
- · 22-24, Washington Association for Food Protection Annual Conference, Campbell's Resort, Lake Chelan, WA. Contact Stephanie Olmsted at 206.660.4594 or go to www.waffp.org.
- 28-29, Arkansas Association for Food Protection Annual Meeting, Tyson Foods, Springdale, AR. For more information, contact Mike Sostrin at 479.277.8641 or go to http://arkafp.org.

OCTOBER

- 5-6, Iowa Association for Food Protection Annual Conference, Quality Inn & Suites, Ames, IA. For more information, contact Lynn Melchert at 563.599.2394 or E-mail lynne.melchert@swissvalley.com.
- · 13-14, Metropolitan Association for Food Protection Fall Seminar, Douglass Student Center,

COMING EVENTS

Rutgers University, New Brunswick, NJ. For more information, contact Carol Schwar at cschwar@co.warren.nj.us or go to www. metrofoodprotection.org.

- 17-20, UW-River Falls 30th Food Microbiology Symposium, University of Wisconsin-River Falls, River Falls, WI. For more information, contact the Food Science Dept. at 715.425.3704 or go to
- www.uwrf.edu/afs-all/institutes/foodmicro.
- 19–21, China International Food Safety and Quality Conference & Expo, Longemont Hotel, Shanghai, P.R.C. For more information, go to www.chinafoodsafety.com.
- 26–28, North Dakota Environmental Health Association Annual Conference, Bismarck, ND.
 For more information, go to www. ndeha.org.
- 31-Nov. 3, Pack Expo International, McCormick Place, Chicago, IL.
 For more information, go to www. packexpo.com.

NOVEMBER

 17–20, UW-River Falls 30th Food Microbiology Symposium, University of Wisconsin-River Falls, River Falls, WI. For more information, contact the Food Science Dept. at 715.425.3704.

IAFP UPCOMING MEETINGS

AUGUST 1-4, 2010 Anaheim, California

JULY 31-AUGUST 1, 2011 Milwaukee, Wisconsin

JULY 22-25, 2012 Providence, Rhode Island



Search, Order, Download 3-A Sanitary Standards

Get the latest 3-A Sanitary Standards and 3-A Accepted Practices and see how the 3-A Symbol program benefits equipment manufacturers, food and dairy processors and product sanitarians.

Order online at www.3-a.org

ADVERTISING INDEX

| 3M Microbiology | 257 |
|--------------------------|--------------------|
| AES Chemunex | 314 |
| BD Diagnostics | 255 |
| ClorDiSys | 315 |
| DNV | 284 |
| DuPont Qualicon | Inside Front Cover |
| Idaho Technology, Inc | 285 |
| MATRIX Microscience, Inc | 297 |
| Microbiologics | 299 |
| Nasco | 279 |
| Quality Management, Inc | 311 |
| SDIX | Back Cover |

Ultra-rapid Microbial Testing

Finished Products - Raw Materials In-Process Testing - Hygiene Controls

Release your products within 24 hours!



Dairy & Fermented Milk Products

Unique Proven Technology Counts every Living Cell **Quantitative Direct Results in Minutes** Presence/Absence Tests in Hours **Direct Labeling and Detection Technology** A Solution for every Laboratory



Fruit Juices & Concentrates, Soft Drinks, **Water & other Beverages**













call 609 235 9272



Applied to the Double

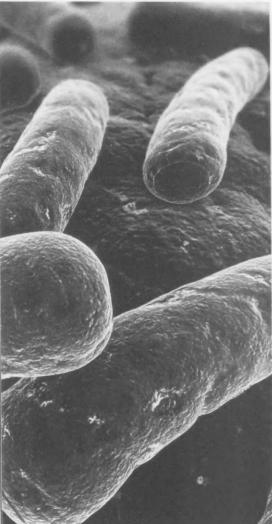
www.aeschemunex.com

IAFP Exhibitor

(L) ClorDiSys

Decontamination Services

If you have contamination issues or are interested in facility decontamination as preventative maintenance, Clordisys can help.



What?

- -Processing Tanks
- -Equipment
- -HVAC ductwork
- -Entire Facilities

When?

- -Processing Rooms -During Scheduled Maintenance
 - -Contaminations
 - -Facility Shut Downs

Clordisys' method of using chlorine dioxide gas allows for complete decontamination using an EPA registered sterilant offering minimal downtime and no residues.

Chlorine Dioxide Gas:

-Gentle on materials, including electronics -Kills viruses, bacteria, including spores and more...

Please call for more information or for a free quotation.

Ph: 908-236-4100



The Table of Contents from the Journal of Food Protection is being provided as a Member benefit. If you do not receive JFP, but would like to add it to your Membership contact the Association office.

Journal of Food Protection ® ISN 0362-028X Official Publication



| /ol. 73 | April 2010 | Vo. 4 |
|--|---|-------|
| Sarah Endrikat, Daniel Gallagher | nt for <i>Listeria monocytogenes</i> in Prepackaged versus Retail-Sliced Deli Meat * Régis Pouillot, Heather Hicks Quesenberry, David LaBarre, Carl M. Schroeder, | 612 |
| Quantitative Risk Assessment of Contamination of Deli Meats Or | of Listeriosis-Associated Deaths Due to <i>Listeria monocytogenes</i> riginating from Manufacture and Retail Abani K, Pradhan,* Renata Ivanek, Ifigenia Geornaras, John N. Sofos, and Martin Wiedmann | 621 |
| | d Diacetate Synergistically Reduces Cold Growth in Brain Heart Infusion Broth s Lineages Matthew J. Stasiewicz, Martin Wiedmann, and Teresa M. Bergholz* | 63 |
| | ımination in Pork Can Originate from Farms Sanna Hellström,* Riikka n, Jukka Ranta, Riitta Maijala, and Hannu Korkeala | 64 |
| exporting Abattoirs of Argentin | and Genotypic Analysis at Escherichia coli O157:H7/NM from Selected Beef na M. O. Masana,* G. A. Leotta, L. L. Del Castillo, B. A. D'Astek, P. M. Palladino, uri, H. R. Rodriguez, and M. Rivas | 64 |
| | aracterization of Lactic Acid Bacteria Isolated from Artisanal Italian Goat etti," M. Frusca, and M. Scarpellini | 65 |
| Combined Chitosan-Thyme Tre Product V. Giatrakou, A. Ntzin | eatments with Modified Atmosphere Packaging on a Ready-to-Cook Poultry nani, and I. N. Savvaidis* | 66 |
| Design of a New Universal Rea | al-Time PCR System Targeting the <i>tuf</i> Gene for the Enumeration of Bacterial | 67 |
| | raction for Recovery of Salmonella Typhimurium and Listeria monocytogenes lester, Martin Wagner, and Peter Rossmanith* | 68 |
| | Method for Monitoring Clostridium botulinum Type A in Rice Samples Hajime and Bon Kimura* | 68 |
| Development of a Novel Immu | no-PCR Assay for Detection of Ricin in Ground Beef, Liquid Chicken Egg, and McMahon, Thomas A. McKeon, and David L. Brandon | 6 |
| Enzyme-Linked Immunosorber | nt Assay Detection of Melamine in Infant Formula and Wheat Food Products A. Brewer | 7 |
| | Research Notes | |
| | of Listeria monocytogenes on Vacuum-Packaged Ready-to-Eat Meals orneman, Cécile Ané, and Barbara H. Ingham* | . 7 |
| | on the Membrane Properties of <i>Lactobacillus casei</i> Zhang Subjected to ijun Lu, Hongfang Guo, Wei Li, and Heping Zhang* | 7 |
| | Characterization of Campylobacter spp. Isolated from Retail Meat Michela babelli," Incoronata Fanelli, Guido Maria Grasso, and Manuela Tamburro | 7 |
| | ejuni to 6°C: Effects on Heat Resistance and Electron Transport Activity Cogan, and Tom Humphrey | . 7 |
| Pathogenic Vibrio Species in | Dutch Shellfish Destined for Direct Human Consumption Franciska M. Schels,* Saskia A. Rutjes, and Ana Maria de Roda Husman | |
| Rapid Detection and Identifica | tion of Bacterial Pathogens by Using an ATP Bioluminescence Immunoassay Lim* | |
| Effects of Experience with Sw | vabbing Procedures on the Numbers of Bacteria Recovered from Carcasses by O. Gill* and M. Badoni | |
| Practical Evaluation of Mung | Bean Seed Pasteurization Method in Japan M. L. Bari,* K. Enomoto, D. Nei, and | |
| A Ready-to-Use Antifungal Sta | arter Culture Improves the Shelf Life of Packaged Bread C. L. Gerez, M. I. Torino, | |
| Fumigation Characteristics of | le Valdez* Ozone in Postharvest Treatment of Kabkab Dates (<i>Phoenix dactylifera</i> L.) ation Mehrdad Niakousari,* Zahra Erjaee, and Shahram Javadian | |
| Species Identification and Vita | amin A Level in Lutianid Fish Implicated in Vitamin A Poisoning Deng-Ewa | |
| | n-Feng Lin | . 7 |
| Colmonalla in Chieles 2 | Reviews | |
| Vandeplas,* R. Dubois Daup | nt and Developing Strategies To Reduce Contamination at Farm Level hin, Y. Beckers, P. Thonart, and A. Théwis | . 7 |
| an overview of Methods User | d To Clarify Pathogenesis Mechanisms of Campylobacter jejuni N. Haddad, | |

^{*}Asterisk indicates author for correspondence.



Guidelines for the Dairy Industry" from the **Dairy Practices Council®**

IAFP OFFERS

Guidelines now available on CD

IAFP has agreed with the Dairy Practices Council® to distribute their guidelines. DPC is a non-profit organization of education, industry, and regulatory personnel concerned with milk quality and sanitation. Its membership roster lists individuals and organizations throughout the world. Professionals working through six permanent DPC task forces write DPC guidelines. Prior to distribution, every guideline is peer reviewed and submitted for approval to state regulatory agencies, where exceptions to each state's regulations are noted in the final document. These guidelines represent the state of the knowledge at the time they are written.

The guidelines are renowned for their common sense and useful approach to proper and improved sanitation practices. We think they will be a valuable addition to your professional reference library.

| Guidelines are available on CD an | | |
|---|--------------------|-------------------|
| Complete sets in printed form are Please check which guidelines you | bound in 3-ring bi | |
| Complete set (over 80 guidelines): | : CD (\$270) □ | Printed (\$330) □ |
| Farm Set (58 guidelines): | CD (\$180) | Printed (\$250) |
| Plant Set (44 guidelines): | CD (\$135) 🗆 | Printed (\$160) □ |
| Small Ruminants (19 guidelines): | CD (\$61.20) | Printed (\$68) |
| shipping and handling. Outside US Make checks payable in US dollar Name | rs on a US bank or | |
| Company | T HORE | . 140. |
| | | |
| Street Address | | |
| | | |
| City, State Province, Code | | |
| City, State | | |

AUDIOVISUAL LIBRARY ORDER FORM

| Company | M | ember# | | | | | |
|--|-----|----------------|---|-----|-----|---------|---|
| PRises pepty Home Work State or Province Country | Fir | st Name | e M.i | | La | st Nam | ne |
| Please specify: Home Work City | C | ompany | | | Jo | b Title | |
| Please specify: Home Work City | M | ailing Ad | dress | | | | |
| Potal Code/Zip + 4 Telephone # FAX # Date Needed Allow 4 weeks minimum from date of request.) Potal Needed Allow 6 weeks minimum from date of request.) Potal Needed Allow 6 weeks minimum from date of request.) Potal Needed Allow 7 weeks minimum from date of request.) Potal Needed Allow 7 weeks minimum from date of request.) Potal Needed Allow 7 weeks minimum from date of request.) Potal Needed Allow 8 weeks minimum from date of request.) Potal Needed Allow 8 weeks minimum from date of request.) Potal Needed Allow 8 weeks minimum from date of request.) Potal Needed Allow 8 weeks minimum from date of request.) Potal Needed Allow 8 weeks minimum from date of request.) Potal Needed Allow 8 weeks minimum from date of request.) Potal Needed Maniferration. Potal Needed Allow 8 weeks minimum from date of request.) | | ~ | | | | | |
| Fact Part | Ci | ty | | | Sta | ate or | Province |
| Fact Part | Po | stal Cod | de/Zip + 4 | | C | ountry | |
| PAIR CHICA DOS NEXT TO YOUR VEDG CHOICE OR PLACETAPE # HERE. DAIRY | | | | | | | |
| DAIRY DAIRY DIG The black Milk Hander Protocol & Procedures DAIRY DIG The black Milk Hander Protocol & Procedures DIG To The black Milk Hander Protocol & Procedures DIG To Dig To The black Milk Hander Protocol & Procedures DIG To Dig To The black Milk Hander Protocol & Procedures DIG To | | | π | | | | |
| DAIRY DIG The Bulk Mik Hander Protocol & Procedures DIG The Bulk Mik Hander Protocol & Procedures DIG Tool Statey Part Pounds DIG Tool Part Engineer DIG Tool Part Enginee | | | K BOX NEXT TO YOUR VIDEO CHOICE OR PLACE TAPE # HERE | | 0 | ate ive | |
| DALKY Difford The flulk Milk Haufer Protocols & Procedures Difford Dary Part Difford Di | | | | | 17 | 2133 | Food Safety First |
| Dillot The hilk Milk Hauler Protocol & Procedures GPP Basics Avoiding Microbia Cross Control Practices Dillot | | | | | F. | 2134 | Food Safety: Fish and Shellfish Safety |
| Dillow Frozen Darry Produces GAP Basics Process Control Practices Dillow Mik Hauling Training GAP Basics Process Control Practices For Dillow Mik Hauling Training GAP Basics Process Control Practices For Dillow 10 Process Garden Practices For Practice Induced Practices For Dillow 10 Process Garden | 9 | | | | E | 2137 | GMP Basics: Avoiding Microbial Cross-Contamination |
| Dillow Frozen Darry Produces GAP Basics Process Control Practices Dillow Mik Hauling Training GAP Basics Process Control Practices For Dillow Mik Hauling Training GAP Basics Process Control Practices For Dillow 10 Process Garden Practices For Practice Induced Practices For Dillow 10 Process Garden | n | D1050 | Food Safety: Dairy Details | | | 2140 | GMP Basics: Employee Hygiene Practices GMP Basics: Guidelines for Maintenance Personnel |
| D1109 Mastits Prevention and Control D1120 Mistro Preventing and Engineering D1120 Passeturizer Design and Regulation D1212 Passeturizer Design and Regulation D | 8 | | Frozen Dairy Products High-Temperature, Short-Time Pasteurizer | | F. | 2147 | GMP Basics: Process Control Practices |
| ENVIRONMENTAL Fals Allergy Beware Fals Fal | | D1100 | Mastitis Prevention and Control | | | | GMP: Personal Hygiene and Practices in Food Manufacturing |
| ENVIRONMENTAL Fals Allergy Beware Fals Fal | 5 | | Milk Processing Plant Inspection Procedures | - | | | GMP Food Safety Video Series |
| ENVIRONMENTAL Fals Allergy Beware Fals Fal | 9 | | Pasteurizer: Design and Regulation | | F. | 2152 | Tape 2 - Personnel and Personnel Facilities |
| ENTRONMENTAL | | | | | | | Tape 3 - Building and Facilities |
| E904 Abesies wareness | | 15 (5) | ENVIRONMENTAL | 0 | F. | 2155 | Tape 5 - Production and Process Controls |
| E 5905 Birticite Handwashing – Preventing Cross Contamination in the food Service Industry 1 Preventing Cross Contamination in the food Service Industry 1 Preventing Cross Contamination in the food Service Industry 1 Preventing Cross Contamination in the food Service Industry 1 Preventing Cross Contamination in the food Service Industry 1 Preventing Cross Contamination in the food Service Industry 1 Preventing Cross Contamination in the food Service Workers Food Safety for Food Service Entire Handwashing – Food Safety for Food Service Entire Handwashing – Food Safety for Food Service Industry 1 Preventing Cross Contamination in the food Service Workers Food Safety for Food Service Industry 1 Preventing Cross Contamination In Preventing Cross Cross Contamination In Preventing Cross Contamination In Preventing Cross Cr | - | Dian. | | 0 | F | 2160 | GMP: Sources and Control of Contamination during Processing |
| in the food Service Industry E 31-32 F 31-32 F 31-32 F 31-33 F 31-34 | 8 | | Asbestos Awareness | | | 2161 | Tape 1 - Definitions |
| File | | E3055 | Effective Handwashing - Preventing Cross Contamination | | | 2162 | Tape 2 - Personnel and Personnel Practices Tape 3 - Building and Facilities |
| Fig. 255 Regulatory and Good Manufacturing Practices Fig. 2526 Regulatory and Good Manufacturing Practices Fig. 2526 Regulatory and Good Manufacturing Practices Fig. 2526 Regulatory and Good Manufacturing Practices Fig. 2527 Regulatory and Good Manufacturing Practices Fig. 2527 Regulatory and Good Manufacturing Practices Fig. 2528 Regulatory and Good Manufacturing Practices Fig. 2529 Reg | 0 | | Good Pest Exclusion Practices | | F | 2164 | Tape 4 - Equipment and Utensils |
| Fig. 255 Regulatory and Good Manufacturing Practices Fig. 2526 Regulatory and Good Manufacturing Practices Fig. 2526 Regulatory and Good Manufacturing Practices Fig. 2526 Regulatory and Good Manufacturing Practices Fig. 2527 Regulatory and Good Manufacturing Practices Fig. 2527 Regulatory and Good Manufacturing Practices Fig. 2528 Regulatory and Good Manufacturing Practices Fig. 2529 Reg | 7 | | Integrated Pest Management (IPM) Key Pests of the Food Industry | | | | Tape 5 - Production/Process Controls HACCP Advantage - Good Manufacturing Practices |
| E32519 | | E3133 | Physical Pest Management Practices | 0 | F | 2169 | HACCP: Training for Employees - USDA Awareness |
| E32519 | 3 | E3236 | Rodent Control Strategies | | | | |
| E3251 Swabbing Techniques for Sampling the Environment and Equipment FOOD FO | | E3240 | Sink a Germ | | F | 2173 | Inside HACCP: Principles, Practices and Results |
| F2005 A. Lot on the Line F2200 The Amazing World of Microorganisms F2200 F2200 The Amazing World of Microorganisms F2200 F22 | n | E3251 | Would Your Restaurant Kitchen Pass Inspection? | | F | | HACCP: Safe Food Handling Techniques Microbial Food Safety: Awareness to Action |
| F2005 A Lot on the Line F2200 On the Line F2260 On the Line F2260 On the Line F2260 F2260 F2260 A Day in the Delt's Service, Selection, and Good Safety F2260 A Day in the Delt's Service, Selection, and Good Safety F2260 A Day in the Delt's Service, Selection, and Good Safety F2260 F2261 A Recipe for Food Safety Success F2260 A Day in the Delt's Service, Selection, and Good Safety F2260 F2261 A Day in the Delt's Service, Selection, and Good Safety F2260 F2260 A Day in the Delt's Service, Selection, and Good Safety F2260 F2260 A Day in the Delt's Service, Selection, and Good Safety F2260 F2260 A Day in the Delt's Service, Selection, and Good Safety F2260 F2261 A Day and the Delt's Service, Selection, and Good Safety F2260 F2260 A Day in the Delt's Service, Selection, and Good Safety F2260 A Day in the Delt's Service, Selection, and Good Safety F2260 A Day in the Delt's Service, Selection, and Good Safety F2260 A Day in the Delt's Service, Selection, and Good Safety F2260 A Day in the Delt's Service, Selection, and Good Safety F2260 A Day in the Delt's Service, Selection, and Good Safety F2260 A Day in the Delt's Service, Selection, and Good Safety F2260 A Day in the Delt's Service, Selection, and Good Safety F2260 F2260 A Day in the Delt's Service, Selection, and Good Safety F2260 F2260 T2260 | | E3260 | Swabbing Techniques for Sampling the Environment and Equipment | | F | 2220 | Proper Handling of Peracidic Acid |
| F2205 A Lot on the Line F2260 F2260 A Day in the Dills Service, Selection, and Good Safety F2260 A Day in the Dell's Service, Selection, and Good Safety F2261 F2265 A Day in the Dell's Service, Selection, and Good Safety F2267 F2268 A Recipe for Food Safety Success F2206 HACCP. A Basic Choderstanding F2207 F2208 Available Post Harvest Processing Technologies for Oysters F2211 Available Post Harvest Processing Technologies for Oysters F2212 Control of Listeria monocytogenes in Serall Setablishments F2216 Control of Listeria monocytogenes in Serall Meet and Poultry Establishments F2206 F2215 Control of Listeria monocytogenes in Serall Meet and Poultry Establishments F2216 F2216 F2216 F2216 F2217 F2216 F2217 F2216 F2217 F2216 F2217 | 8 | | FOOD | | | | |
| F22007 The Amazing World of Microorganisms F22008 Recipie for food safety success F22009 Basic Personnel Practices F2201 A Recipie for food safety success F2201 A Recipie for food safety success F2201 A Recipie for food safety success F2202 Basic Personnel Practices F2203 A Recipie for food safety success F2204 Recipie for food safety success F2204 Recipie for food safety success F2205 Controlling Food Allergens in the Plant F2201 Gontrolling Food Allergens in the Plant F2201 Gontrolling Listerica A Team Approach F2202 Eap Production F2202 Eap Production F2203 Building a Better Burger - Improving Food Safety in the Food Supply Chain F2204 F2205 Controlling Listerica A Team Approach F2206 F2207 | - 5 | F2005 | A Lot on the Line | | F | 2260 | 100 Degrees of DoomThe Time and Temperature Caper |
| Papil Papil Pasic Personnel Practices Papil | 3 | | The Amazing World of Microorganisms | 3 | F | 2265 | A Day in the Deli: Service, Selection, and Good Safety HACCP: A Basic Understanding |
| F2012 Control of Listeria monocytogenes in Retail Establishments F2015 Control of Listeria monocytogenes in Small Meat and Poultry Establishments F2016 Controlling Food Allergens in the Plant F2015 F2016 Controlling Establishments F2016 F2016 Early Controlling Establishments F2017 Early Establishments F2017 Ea | ă | F2009 | Basic Personnel Practices | | F | 2271 | Preventing Foodborne Illness |
| F2015 Controlling food Allergens in the Plant Controlling Conditional Controlling Listeria. A Fam Approach F2016 F2017 F2017 F2017 F2018 F2018 F2018 F2018 F2019 F20 | | | Available Post Harvest Processing Technologies for Oysters | 2 | F | 72280 | Principles of Warehouse Sanitation Product Safety and Shelf Life |
| F 22016 Bloodborne Pathogens: What Employees Must F 22017 F 22018 Bloodborne Pathogens: What Employees Must F 22018 Bloodborne Pathogens: What Employees A production F 22018 F 22018 F 22018 Bloodborne Pathogens: What Employees A production F 22018 F 22019 F 2201 | | F2013 | Control of Listeria monocytogenes in Small Meat and Poultry Establishmen | s I | F | 2320 | Safe Handwashing |
| F 22016 Bloodborne Pathogens: What Employees Must F 22017 F 22018 Bloodborne Pathogens: What Employees Must F 22018 Bloodborne Pathogens: What Employees A production F 22018 F 22018 F 22018 Bloodborne Pathogens: What Employees A production F 22018 F 22019 F 2201 | 8 | F2014 F2015 | Controlling Listoria: A Team Approach | | | | All Hands on Deck The Why The When and The How Video |
| F2021 Egg Production F2025 The Special of the Day:The Eggecptional Egg F2030 The Special Of the Day:The Egge Enge In the Fire Purchasing, Proceed Safety and Storage F2350 - Step Three: Purchasing, Proceed Step Two: Ensuring Proper Presonal Hygiene F2350 - Step Two: Ensuring Out Starty F250 - Step T | | F2016 | Bloodborne Pathogens: What Employees Must | 0 | F | F2325 | Safe Practices for Sausage Production |
| F2035 The Special of the Day: The Eggecytional Egg F2036 Egg Games Foodservice Egg Handling and Cooking and Service Series I (4 videos) F2046 Food Microbiological Control F2057 F2058 Food Safet Food Smart - HACCP and its Application to the Food Industry (Part 1 & 2) F2058 Food Safe Series I (4 videos) F2069 Food Safe Series I (4 videos) F2080 Food Safe Series I (4 videos) F2081 Food Safet Series II (4 videos) F2082 Food Safet Series II (4 videos) F2083 Food Safety Begins on the Farm F2095 Food Safety Series II (4 videos) F2096 Food Safety Series II (4 videos) F2097 F2098 Food Safety Food Service Series II F2098 F2098 Food Safety Food Service Series II F2099 F2098 | - 7 | F2021 | Egg Production | | | | Sanitizing for Safety Seafood HACCP Alliance Internet Training Course |
| F2036 Emerging Pathogens and Grinding and Cooking and Service Series I (4 videos) F2046 Food Safet Food Safety Series II (4 videos) F2057 F004 Safe Food Safety Series II (4 videos) F2081 F005 Food Safe Series II (4 videos) F2081 F006 Safety Series II (4 videos) F2082 F006 Safety Series II (4 videos) F2083 F006 Safety Series II (4 videos) F2084 F006 Safety Series II (4 videos) F2085 F006 Safety Series II (4 videos) F2086 F006 Safety Series II (4 videos) F2087 F006 Safety Series II (4 videos) F2088 F006 Safety Series II (4 videos) F2095 F006 Safety Series II (4 videos) F2096 F006 Safety Series II (4 videos) F2097 F2097 F006 Safety Series II (4 videos) F2098 F006 Safety Series II (4 videos) F2099 F006 Safety Series II (4 videos) F2090 F006 Safety | 8 | F2025 F2030 | The Special of the Day: The Eggceptional Egg "Fee Games" Foodservice Fee Handling & Safety | | F | F2350 | ServSafe Steps to Food Safety |
| F2039 Food for Thought - The GMP Quiz Show F2450-3 Step Three: Purchasing, Receiving and Storage F2350-3 Step Three: Purchasing, Recei | 0 | F2036 | Emerging Pathogens and Grinding and Cooking Comminuted Beet | | | F2350-1 | Step One: Starting Out with Food Salety Step Two: Ensuring Proper Personal Hygiene |
| F 2046 Food diradiation F 2046 Food dirabiological Control F 2046 Food Microbiological Control F 2046 Food Microbiological Control F 2046 Food Microbiological Control F 2046 Food Safe-Food Samar - HACCP and Its Application to the Food Industry (Part 1 & 2) F 2040 Food Safe Series I (4 videos) F 2040 Food Safe Series I (4 videos) F 2040 Food Safe Series II (4 videos) F 204 | | | Food for Thought - The GMP Quiz Show | | F | F2350-3 | Step Three: Purchasing, Receiving and Storage |
| F2060 F2070 Food Safe's Series I (4 videos) F2391 Understanding Foodborne Pathogens F2490 | 9 | F2040 | Food Irradiation | | F | F2350-4 | Step Four: Preparing, Cooking and Serving Step Five: Cleaning and Sanitizing |
| F2060 F2081 F2081 F2081 F2081 F2081 F2082 F2083 F2084 F2085 F2086 F2086 F2086 F2087 F2087 F2088 F2088 F2088 F2088 F2089 F2080 | | | Food Safe-Food Smart - HACCP and Its Application to the Food Industry | | F | F2350-6 | Step Six: Take the Food Safety Challenge: Good Practices, Bad Practices - |
| F 2708 Food Safe Series II (4 videos) F 2709 Food Safe Series II (4 videos) F 2709 Food Safe Series II (4 videos) F 2709 Food Safety Regins on the Farm F 2709 Food Safety An Educational Video for Institutional Food Service Workers F 2709 Food Safety F Food Service Series II F 2709 F 2709 Food Safety for Food Service HACCP F 2709 F 2700 F 270 | | F2060 | (Part 1 & 2) Food Safe Series I (4 videos) | | | | Understanding Foodborne Pathogens |
| F2081 Food Safety An Educational Video for Institutional Food Service Workers F2450 Food Safety An Educational Video for Institutional Food Service Workers F2450 F2095 Now You're Cooking F2450 F2451 F2461 F2462 F2462 F2462 F2462 F2462 F2463 F24 | | F2070 | Food Safe Series II (4 videos) | | F | F2430 | Smart Sanitation: Principles and Practices for Effectively Cleaning Your Food Plant |
| Fe099 Food Safety: An Educational Video for Institutional Food Service Workers Food Safety for Food Service Series I F2105 F2105 Tape 1 - Food Safety for Food Service: HACCP F2106 Tape 2 - Food Safety for Food Service: Time and Temperature Controls Food F2107 F2107 Tape 2 - Food Safety for Food Service: Time and Temperature Controls Food F2108 F2109 F2 | | | | | | | Cleaning and Sanitizing in Vegetable Processing Plants: Do It Well, Do It Safely |
| F2005 Safety for Food Service Series I F2101 Tape 1 - Food Safety for Food Service: HACCP F2103 Tape 2 - Food Safety for Food Service: Time and Temperature Controls Food Safety for Food Service: Time and Temperature Controls Food Safety for Food Safety for Food Service: Time and Temperature Controls Food Safety for Food Safety for Food Service: Time and Temperature Controls Food Safety for Food Safety for Food Service: Time and Temperature Controls Food Safety Service Series II F2105 Tape 1 - Basic Microbiology and Foodborne Illness F2106 F206 Tape 2 - Handling Knives, Cuts. and Burns F2107 F2107 Tape 4 - Sanitation F2110 F207 F2107 F207 F207 F207 F207 F207 F207 F207 F2 | | | Food Safety: An Educational Video for Institutional Food Service Workers | 9 | | | A Guide to Making Safe Smoked Fish A HACCP-based Plan Ensuring Food Safety in Retail Establishments |
| F2101 Tape 1 - Food Safety for Food Service: HACCP F2500 Tape 2 - Food Safety for Food Service: Time and Temperature Controls Food Safety for Food Service: Time and Temperature Controls Food Safety for Food Service Series II F2501 Tape 1 - Food Safety Service Series II F2502 Tape 1 - Food Safety Service Series II F2503 Tape 2 - Receiving and Storage Service Series II F2504 Tape 3 - Service F2505 Tape 4 - Food Production F2506 Tape 4 - Food Production F2506 Tape 5 - Warewashing Worker Health and Hygiene Program for the Produce Industry Service F2506 Tape 4 - Food Production F2506 Tape 5 - Warewashing Worker Health and Hygiene Program for the Produce Industry Service F2506 Tape 4 - Food Production F2506 Tape 5 - Warewashing Worker Health and Hygiene Program for the Produce Industry Services F2506 F2506 Tape 5 - Warewashing Worker Health and Hygiene Program for the Produce Industry Services F2506 | | F2005 | Food Safety for Food Service Series I Now You're Cooking | | | | Safer Processing of Sprouts |
| F2105 Tape 2 - Food Safety for Food Service: Time and Temperature Controls Food Safety for Food Service: Series II F2104 Tape 1 - Basic Microbiology and Foodborne Illness F2501 Tape 3 - Service F2106 Tape 2 - Handling Knives, Cuts, and Burns F2501 Tape 4 - Food Production F2106 Tape 5 - Warrens, Cuts, and Burns F2501 Tape 5 - Warrenshing F2110 Food Safety is No Mystery F2117 Food Safety is No Mystery F2118 Food Safety is No Mystery F2119 F2011 | | F2101 | Tape 1 - Food Safety for Food Service: HACCP | . 0 | 1 1 | F2500 | |
| F2104 Tape 1 - Basic Microbiology and Foodborne Illness F2503 Tape 4 - Food Production | 0 | F2103 | Tape 2 – Food Safety for Food Service: Time and Temperature Controls Foo Safety for Food Service Series II | 2-2 | 1 | F2501 | Tape 2 - Receiving and Storage |
| F2105 Tape 2 - Handling Knives, Cuts. and Burns F2504 Tape 5 - Working Safety to Prevent Injury F2107 Tape 4 - Sanitation F2506 | | | Tape I - Basic Microbiology and Foodborne Illness | | | | Tape 4 - Food Production |
| F2107 F2107 F2107 F2107 F2107 F2107 F2107 F2108 F2108 F2108 F2109 F210 | | | Tape 2 - Handling Knives, Cuts, and Burns Tape 3 - Working Safely to Prevent Injury | | | | Tape 5 - Warewashing |
| F2110 Food Safety is No Mystery Success May Depend on It! Success May Depend on It! Success May Depend on It! F2101 Food Safety Sun Controlling Sulmonates Strategies That Work F2126 F2126 Fape 1 - Food Safety Zone: Basic Microbiology F2600 | 0 | F2107 | Tape 4 – Sanitation | | 3 1 | F2505 | Manager Guide to Worker Health and Hygiene Your Company's |
| F2121 Food Safety the HACCP Way Food Safety Zone Video Series F2600 F2 | | | Food Safety is No Mystery Controlling Salmonella: Strategies That Work | | | | Success May Depend on It! |
| F2127 Tape 3 - Food Safety Zone: Personal Hygiene M4030 Ice: The Forgotten Food F2129 F2130 F2 | - | F2121 | Food Safety the HACCP Way Food Safety Zone Video Series | | | | Food Industry Security Awareness: The First Line of Defense |
| F2127 Tape 3 - Food Safety Zone: Personal Hygiene M4030 Ice: The Forgotten Food F2129 F2130 F2 | | F2126 | Tape 2 – Food Safety Zone: Basic Microbiology Tape 2 – Food Safety Zone: Cross Contamination | - | | - | OTHER |
| □ F2129 Food Technology: Irradiation □ M4050 Personal Hygiene and Sanitation for Food Processing Employees □ F2130 Food Safety: You Make the Difference □ M4060 Psychiatric Aspects of Product Tampering | | F2127 | Tape 3 - Food Safety Zone: Personal Hygiene | 9 | 1 | M4030 | |
| ☐ F2130 Food Safety: You Make the Difference ☐ M4060 Psychiatric Aspects of Product Tampering | - 6 | F2129 | Food Technology: Irradiation | C | 3 | M4050 | Personal Hygiene and Sanitation for Food Processing Employees |
| | | | Food Safety: You Make the Difference | | | | Psychiatric Aspects of Product Tampering Tampering: The Issue Examined |

Visit our Web site at www.foodprotection.org for detailed tape descriptions



| SHIP TO: | | | | | |
|--|------------------|-------------------------|--------------------------|--|---------------------|
| Member # | | | | | |
| First Name | MI | Last Name | | | |
| Company | | | | | |
| Mailing Address | | job ride | | | |
| | | | | | |
| Please specify: Home Work | C | | | | |
| City | | | | | |
| Postal Code/Zip + 4 | | | _ | | |
| Telephone # | _ rax # | | | | |
| E-Mail | - | | | | |
| DO OVI ETTO | | | | | |
| BOOKLETS: | | | | | |
| QUANTITY DESCRIPTION | | | MEMBER OR GOV'T PRICE | NON-MEMBER PRICE | TOTAL |
| Procedures to Investigate Waterborne Illnes | | ion | \$12.00 | \$24.00 | |
| Procedures to Investigate Foodborne Illness | | | 12.00 | 24.00 | |
| SHIPPING AND HANDLING – \$3.00 (US) \$5.0 | 0 (Outside l | Lacii additioi | 1441 | hipping/Handling | |
| Multiple copies available at reduced prices. Phone our office for pricing information on quantities | of 25 or mo | re. booklet \$1.5 | 50 | Booklets Total | |
| | | | | | |
| OTHER PUBLICATIONS: | | | | | |
| QUANTITY DESCRIPTION | | | MEMBER OR | NON-MEMBER PRICE | TOTAL |
| *JFP Memory Stick – September 1952 through D | | | \$295.00 | \$325.00 | |
| *International Food Safety Icons and International | | en Icons CD | 25.00 | 25.00 | |
| Pocket Guide to Dairy Sanitation (minimum order | | / | .75 | 1.50 | |
| Before Disaster Strikes A Guide to Food Safet, Before Disaster Strikes Spanish language vers | | , | .75 | 1.50 | |
| Food Safety at Temporary Events (minimum order | | in order or roj | .75 | 1.50 | |
| Food Safety at Temporary Events – Spanish lan | | - (minimum order of 10) | .75 | 1.50 | |
| *Annual Meeting Abstract Book Supplement (year | r requested _ |) | 30.00 | 30.00 | |
| *IAFP History 1911-2000 | | | 25.00 | 25.00 | |
| SHIPPING AND HANDLING - per 10 - \$2.50 (U | JS) \$3.50 | (Outside US) | | pping/Handling | |
| *Includes shipping and handling | | | | Publications Total | |
| PAYMENT: | | | | DER AMOUNT , | |
| Payment must be enclosed for order to be processed • US FUN | DS on US BA | NK | , | Prices effective through | August 31, 2010 |
| The state of the s | | William Control | | and the state of t | Marie Briefly |
| ☐ Check Enclosed ☐ Visa ☐ Mastercard ☐ Ameri | can Express | Discover | | | |
| CREDIT CARD # | | | | | |
| CARD ID # EXP. DATE | | | | | |
| SIGNATURE | | | | International Ass | ociation for |
| * Visa, Mastercard and Discover: See 3-digit Card ID number on the back of the | card after accou | unt number. | | Food Prot | ection |
| American Express: See 4-digit, non-embossed number printed above your acco | unt number on t | he face of your card. | | 10001100 | o cion _e |
| A FAC | VIAVAVA | TO OBBER | | | |
| 4 EAS | TWAYS | TO ORDER | | | |
| PHONE FAX | | MAIL | | WEB SIT | E |
| +1 800.369.6337; +1 515.276.8655 | 6200 A | urora Ave., Suite 200 | Ww | ww.foodprotect | ion.org |
| +1 515.276.3344 | Des Moi | ines, IA 50322-2864, I | USA | | |

MEMBERSHIP APPLICATION

| Prefix (☐ Prof. ☐ Dr. ☐ Mr. ☐ Ms.) | | | | | | | |
|---|--|------------|--|--|---|--|--|
| First Name M.I Last Name | | | | | | | |
| Company JobTitle | | | | | | | |
| Mailing Address | | | | | | | |
| Please specify: Home Work | | | | | | | |
| City | State or Pro | vince | | | | | |
| Postal Code/Zip + 4 Country | | | | | | | |
| Telephone # | | | | | | | |
| E-Mail | | IAF E-m | P occasionally prail) to vendors s | rovides Members' addresses (ex upplying products and services in the NOT to be included in these lise | or the food safety | | |
| MEMBERSHIPS | | | US | Canada/Mexico | International | | |
| ☐ IAFP Membership | | | \$ 50.00 | \$ 50.00 | \$ 50.00 | | |
| (Member dues are based on a 12-month period and includes the IAF | P Report) | | | | | | |
| Optional Benefits: | | | | | | | |
| ☐ Food Protection Trends | A | Add | \$ 60.00 | \$ 75.00 | \$ 90.00 | | |
| Journal of Food Protection | A | Add | \$150.00 | \$170.00 | \$200.00 | | |
| ☐ Journal of Food Protection Online | F | Add | \$ 36.00 | \$ 36.00 | \$ 36.00 | | |
| ☐ All Optional Benefits — BEST VALUE! | A | Add | \$200.00 | \$235.00 | \$280.00 | | |
| Student Membership (Full-time student verification required) | | | \$ 25.00 | \$ 25.00 | \$ 25.00 | | |
| Optional Benefits: | | | | | | | |
| ☐ Student Membership with FPT | | ٨٨٨ | \$ 30.00 | \$ 45.00 | \$ 60.00 | | |
| Student Membership with JFP | | Add | \$ 75.00 | \$ 95.00 | \$125.00 | | |
| ☐ Student Membership with IFP Online | | Add | \$ 18.00 | \$ 18.00 | \$ 18.00 | | |
| ☐ All Optional Benefits — BEST VALUE! | , | Add | \$100.00 | \$135.00 | \$180.00 | | |
| | A Part of the State of the Stat | 30/10 | | | STORAGE CO | | |
| Recognition for your organization and many ot | her benefits. | | | Contact the | : IAFP office | | |
| ☐ GOLD | | | 00.00 | for more infor | mation on the | | |
| ☐ SILVER☐ SUSTAINING | \$2,500.00 \$ 750.00 | | | Sustaining Membership Program. | | | |
| G SOSTAINING | 1997 477 1174 | D | 30.00 | Marie Branch and Albanda Williams | 1 - 10 - 10 - 10 - 10 - 10 - 10 - 10 - | | |
| | | 30 10 | TOTA | AL MEMBERSHIP PAYMENT \$ | | | |
| Check Enclosed Visa Mastercard American E | express Dis | scove | r | | | | |
| CREDIT CARD # | | | | | clude shipping and handling ve through August 31, 2010 | | |
| CARD ID #*EXP. DATE | | | | | | | |
| SIGNATURE | | | | Intern | ational Association for | | |
| * Visa, Mastercard and Discover: See 3-digit Card ID number on the back of the | card after account | numb | er. | (()) For | d Protection | | |
| | | | The state of the s | 100 | u Hotoblioli _s | | |
| | SY WAYS | | | STATE STATE OF THE | 14 6 5 7 F 10 10 10 10 10 10 10 10 10 10 10 10 10 | | |
| PHONE FAX +1 800.369.6337; +1 515.276.8655 | 6200 A | | AIL Ave., Suite 2 | DOLLE | VEB SITE | | |
| +1 515.276.3344 | | | 50322-286 | TO MANIE | odprotection.org | | |



One destination. Global connections.



Advancing Food Safety Worldwide®

Advance your professional potential by joining us for three energizing days of presentations, discussions, and networking with the leading minds in food safety research and technology.

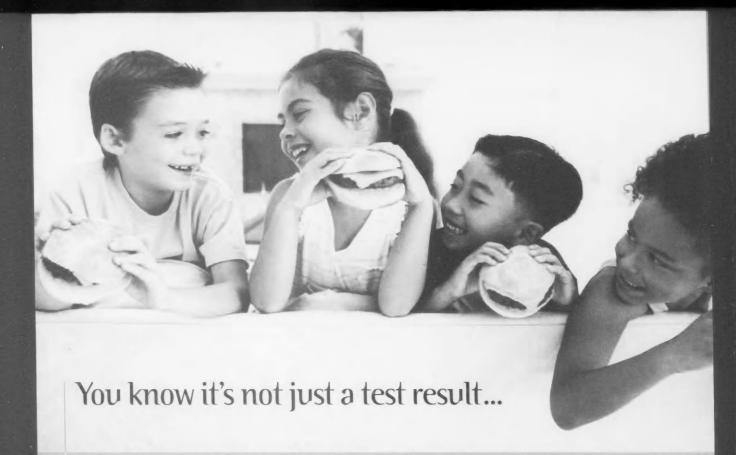
Explore, Learn, Participate!

Information is available at: www.foodprotection.org



www.foodprotection.org

6200 Aurora Avenue, Suite 200W Des Moines, IA 50322-2864 +1 800,369,6337 | +1 515,276,3344 FAX +1 515,276,8655



RapidChek® E. coli 0157 (including H7) Test System.

Validated on Composite Raw Beef Samples to Help Ensure Safe Products and Compliant Testing.

As a beef processor, you know there is absolutely nothing more important than producing safe products. SDIX can help you do that. Its RapidChek Test System can give you:

- · confidence in your testing results,
- · faster product release time,
- lower overall testing costs.

So protect your company with a proven leader in pathogen detection.

Visit www.sdix.com, email: safebeef@sdix.com, or phone: 1-877-SDIX-NOW (734-9669).

RapidChek. Simply Accurate.

Salmonella, E. coli 0157, Listeria



