

# GLASI\\\ Glass interiors

SHOWER CABINS CATALOGUE

2020





# GLASI OB glass interiors

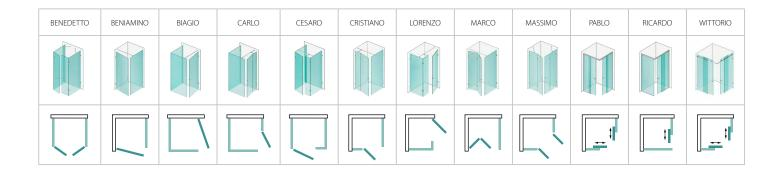
The company Glasimo combines the family glassmaking traditions with modern glass processing. The foundation of Glasimo is supported by 25 years of experience in the glass industry. Glasimo relies on the dynamic development of the company, starting from qualified personnel, ending with investing in the latest technologies that allow for the provision of services at the highest level.

The products offered by Glasimo include finished glass products such as balustrades, desks, tables, canopies, doors, facades, showcases, shower cabins, mirrors, cladding, floors, toilet partitions, glazing, stairs, lift shafts and washbasins.

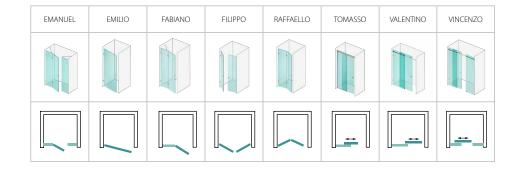
#### **CONTENTS**

Introduction		1	III Recess shower doors	30	V Shower screens	52
Glass ch	naracteristics	6	Model EMANUEL I	31	Model GIOVANNI I	53
Flush fit	ttings	7	Model EMANUEL II	31	Model GIULIANO	54
Digital F	-	8	Model EMILIO	32	Model GIUSEPPE	57
•	printing	9 /	Model FABIANO I	33	Model LEONARDO I	58
Engrave	ed patterns	10	Model FABIANO II	33	Model LEONARDO II	58
Enclosu	ire installation methods	11	Model FILIPPO	34		
		-	Model RAFFAELLO	37		
II Shower cabins	12		Model TOMASSO II	38		
			Model VALENTINO I	39		
Model E	BENEDETTO I	13	Model VALENTINO II	39		
Model E	BENĘDETTO II	13	Model VINCENZO I	40		
Model E	BENIAMINO	14	Model VINCENZO II	40	lation, L	
Model E	BENIAMINO II	14				2000
Model E	BIAGIO I	15				
Model E	BIAGIO II	15	IV Walk-in walls	42		
Model (	CARLO I	16				996. 4
Model (	CARLO II	16	Model ACHILLE I	43		, nex
Model	CESARO I	19	Model ACHILLE II	43	>>	
Model (	CESARO II	19	Model ADAMO I	44		
Model (	CRISTIANO	20	Model ADAMO II	44		
Model (	CRISTIANO II	20	Model ADRIANO I	45		
Model I	LORENZO I	21	Model ADRIANO II	45 46		
Model L	LORENZO II	21	Model ALLESANDRO I	46		
Model I	MARCO I	22	Model ALLESANDRO II	46		
Model I	MARCO II	22	Model ANTONIO	49		
Model I	MASSIMO I	25	Model ANTONIO II	49		
Model I	MASSIMO II	25	Model APOLLO	50		
Model F		26	Model APOLLO II	50		
	RICARDO II	27	Model ARTURO I	51		
	WITTORIO I	28	Model ARTURO II	51		
Model \	WITTORIO II	28				
				<		
				<b>/</b>		
				V		

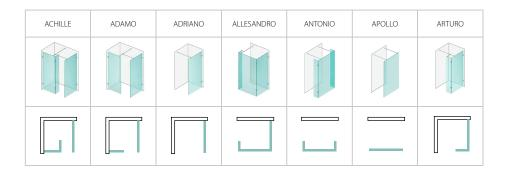
#### **SHOWER CABINS**



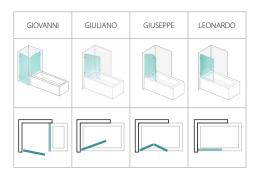
#### **RECESS SHOWER DOORS**



#### **WALK-IN WALLS**



#### **SHOWER SCREENS**



### **Timeless Glass 8mm**





Timeless glass is called self-cleaning glass due to its properties. Limescale and dirt do not stick to the glass. Water flows down faster, which also prevents the formation of streaks, making it easier to clean.

The glass is permanently protected against corrosion and as a result it does not change its colour and retains its attractive appearance. Water vapour evaporates much faster compared to standard glass.



## Safety glass



Thermal-toughening increases its resistance to impacts and strength not only to mechanical factors but also to stresses related to surface temperature changes. The mechanical strength of toughened glass is 5 - 7 times higher than ordinary glass.

## Configuration



Authorised software Glasimo Configurator makes it possible to adjust the cabin to the interior of every bathroom. The personalised cabin creates a non-standard dimension, 11 glass variants, a wide range of accessories. The online configurator is available at the premises of Glasimo Partner Showrooms. The list of Partners is available from www.glasimo.pl





## **Flush fittings**

New in the glass industry

Flush fittings constitute a high quality group of fittings for glass shower cabins. Thanks to their unique design, they take on very attractive shapes while maintaining practical applications such as resistance to water and moisture.









Flush hinges are perfectly complemented by the double-sided grip proposed by the Glasimo brand. The modern style of the fittings set is a proposal for those who appreciate good design in every details and extraordinary ideas in decorating a stylish bathroom.



**Shape** Keeping it clean



**Quality**Premium Product



**Strength**Resistance to water and moisture



**Appearance** Modern design



## **Digital Print**

Digital ceramic printing on glass

Innovative technology of multi-colour digital ceramic printing on glass. The printed area with a resolution of up to 720 dpi extremely precise, and after the hardening process, it is durable and resistant to damage. The maximum size of the printed template is 2800 x 6000 mm.

You will find many different printing proposals in our project database. We are open to your printing designs, because this technology allows you to produce a glass element with a custom designed pattern.

Digital printing on glass is used in products such as glass facade finish of buildings, glass balustrades, doors, glazing and shower cabins.

Technical requirements for the image: File types: .jpg, .pdf, .AI, .EPS, TIFF Resolution: min. 300 dpi





**Printing patterns**200 patterns + custom designs



**Maximum dimension** 2800 x 6000 mm



**Printing durability** Ceramic Ink



**Safety**Toughened glass





## **Screen printing**

Screen printing with ceramic inks

The Glasimo brand has appropriate facilities for making modern screen printed decorations. Glass decorated by the screen printing method enriches the interior design and adds originality. It also works very well as a shower cabin ornament giving it individual character.

Our permanent offer includes a few basic designs that can be used for painting cabins, walls or glass bathroom doors. In addition to standard designs, we make decorations according to our clients' designs. The screen printing process requires the application of ink on smooth glass and permanent penetration of ink during toughening.





**Printing patterns**200 patterns + custom designs



**Maximum dimension** 2800 x 3000 mm



**Printing durability**Ceramic Ink



**Safety**Toughened glass





## **Engraved patterns**

Glass decoration

Glass engraving brings in almost unlimited possibilities of glass decoration. The variety of motifs and forms as well as the shapes of engraving tools in combination with float glass, satinised glass or ornaments makes it possible to give shower cabins a very interesting appearance.

The combination of a matte and polished engraving imparts a threedimensional appearance to the patterns made, and the cabins, in addition to their useful function, become a decorative element of the bathroom.





**Patterns of engravings** 6 patterns + custom designs



**Durability**Warranted design quality



**Engraving finish** Polished / matt



**Safety** Toughened glass



### **Enclosure installation methods**

The shower cabin is the most important element of bathroom equipment. Depending on the desire to obtain aesthetic vision of the interior, it is worth considering the various variants of the cab's assembly, thanks to which the room will acquire a unique and modern character.

## Installing the cabin on the shower tray

If the 90 cabin is installed on a shower tray, please remember that in reality the external dimension of the shower cabin will be smaller. It is conditioned by the installation method

A' - external dimension of the cabin

B'- external dimension of the cabin

A - external dimension of the shower tray

B - external dimension of the shower tray

## Installation of the shower cabin without a shower tray

If the 90 cabin is installed without a shower tray, please remember that the external dimension is the dimension of the outer glass edge.

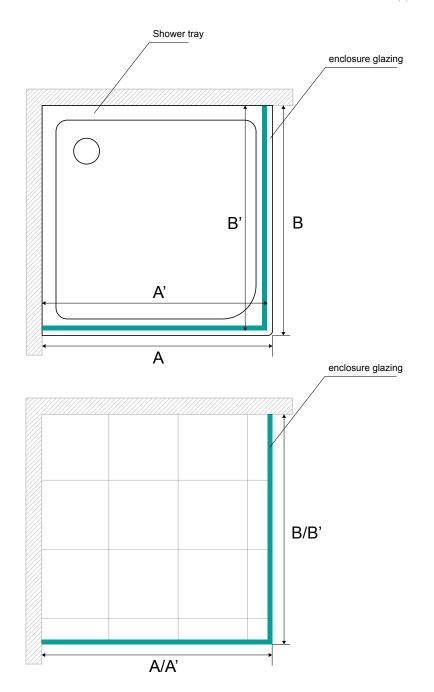
A / A' - external dimension of the cabin
B / B'- external dimension of the cabin



Profile system
allowing levelling of
the wall curvature up
to 5 mm



The cabin is additionally with the use of double-sided tape.



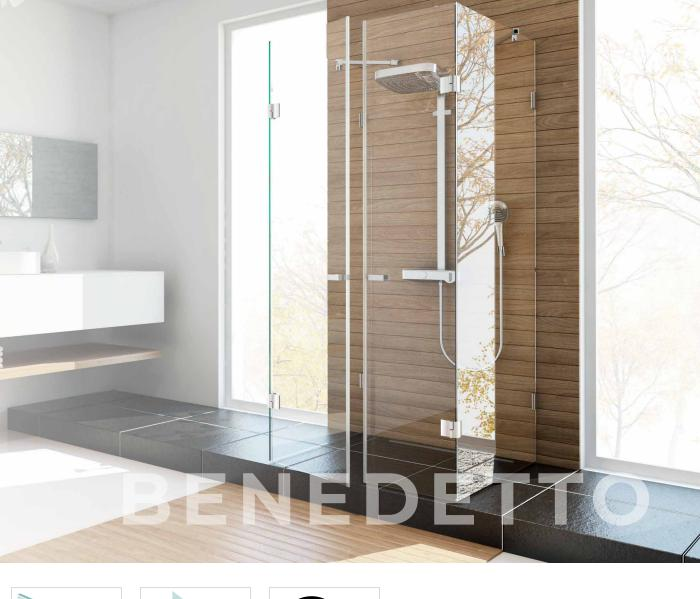
## **GLASIMO®**

SHOWER CABINS

Glass shower cabins are a solution for discriminating customers. This is an interesting proposal that gives the room a sublime taste and transparency. During the installation process we are able to limit the fittings to the necessary minimum.

Sliding doors fixed on a fixed panel. Depending on the layout of walls, we can offer installation using a wall-glass hinge or a railing for the glass-glass installation.

When choosing a wall layout, remember to appreciate the practical aspect, thanks to which the glass cabin allows for tight protection of the wet bathroom part.







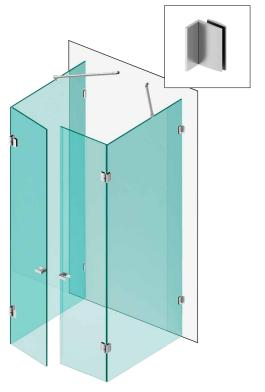




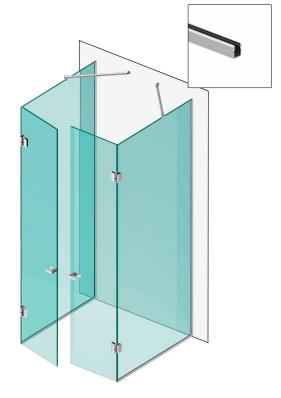


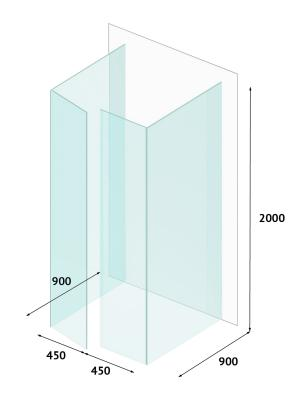


#### **BENEDETTO I**



#### **BENEDETTO II**















bracket



1 set



4 pcs (2L+2R)



2 set



2 sets

		A Company	
fastening profile	90° glass-glass hinge	wall-glass stabiliser	bracket



4 pcs

wall-glass fixing fitting

4 pcs (2L+2R)

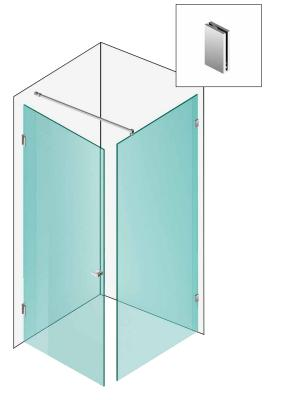
90° glass-glass hinge

2 set

wall-glass stabiliser

2 sets

#### **BENIAMINO I**

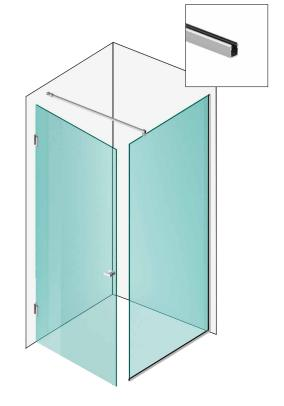


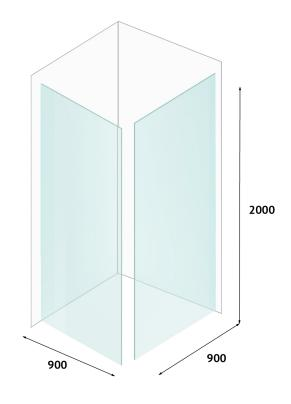
bracket

1 set

1 set

#### **BENIAMINO II**



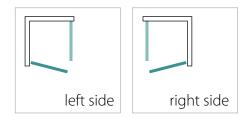




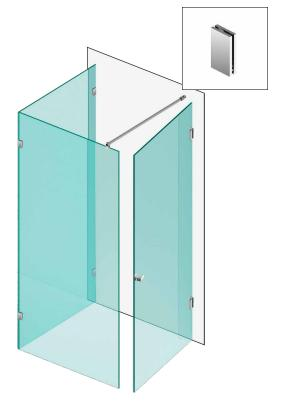
2 pcs

2 pcs

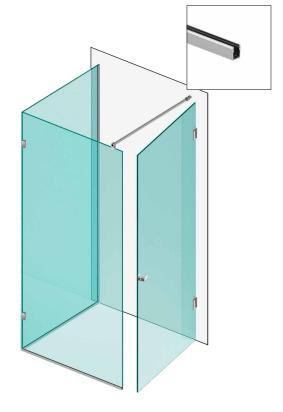


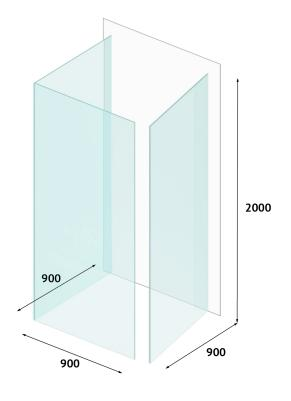


#### **BIAGIO I**



#### **BIAGIO II**



























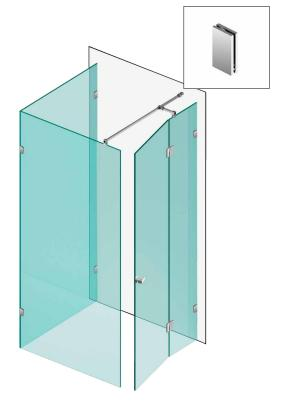




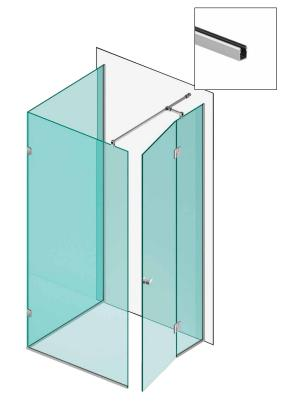
			M	
wall-glass fixing fitting	90° glass-glass fitting	90° wall-glass hinge	wall-glass stabiliser	bracket
2 pcs	2 pcs	2 pcs	1 set	1 set

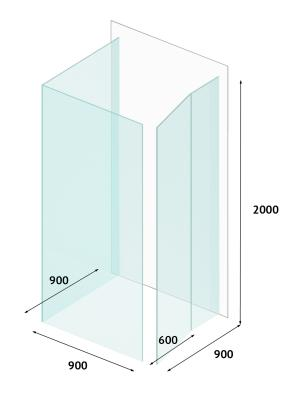


#### **CARLO I**



#### **CARLO II**















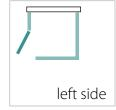














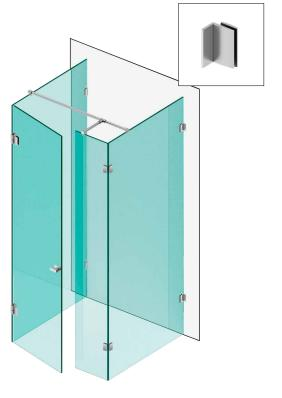
wall-glass fixing fitting	90° glass-glass fitting	180° glass-glass hinge	wall-glass-glass stabiliser	bracket
4 pcs	2 pcs	2 pcs	1 set	1 set



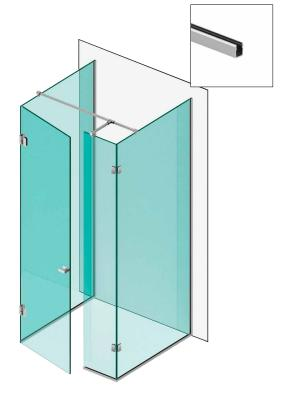


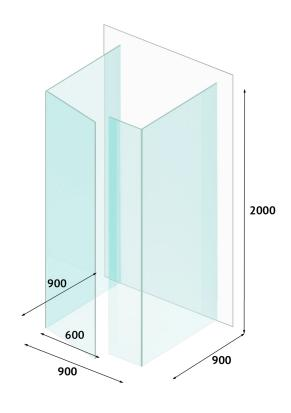


#### **CESARO I**



#### **CESARO II**















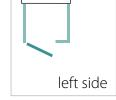










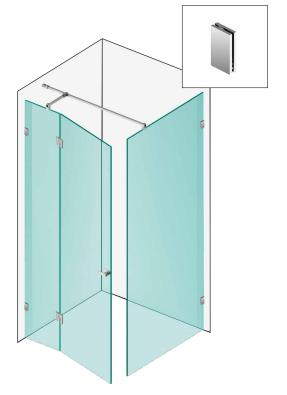




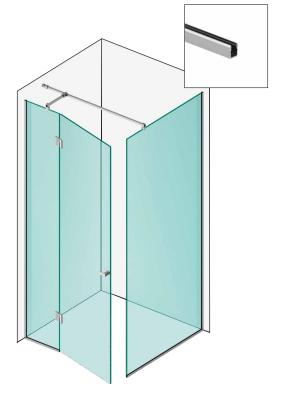
wall-glass fixing fitting	90° glass-glass fitting	90° glass-glass hinge	glass-glass stabiliser	bracket
4 pcs	2 pcs	4 pcs (2L+2R)	1 set	1 set

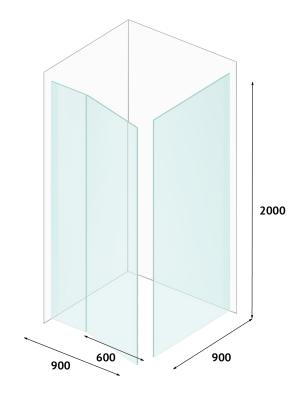


#### **CRISTIANO I**



#### **CRISTIANO II**







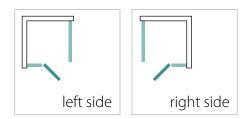
1 set

1 set

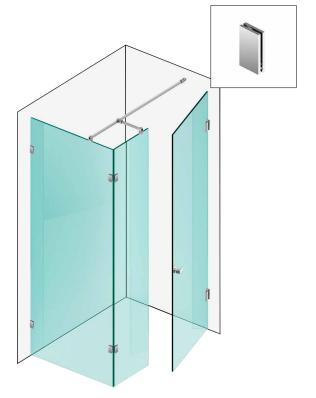
2 pcs

4 pcs

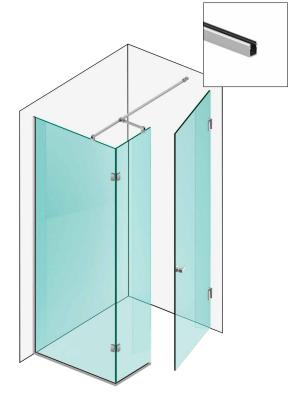


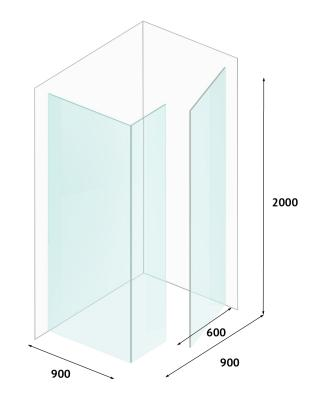


#### **LORENZO I**



#### **LORENZO II**













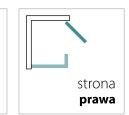












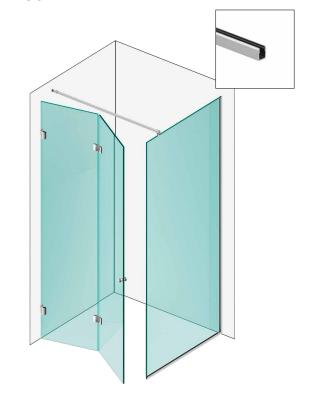
wall-glass fixing fitting	90° glass-glass fitting	90° wall-glass hinge	wall-glass-glass stabiliser	bracket
2 pcs	2 pcs	2 pcs	1 set	1 set

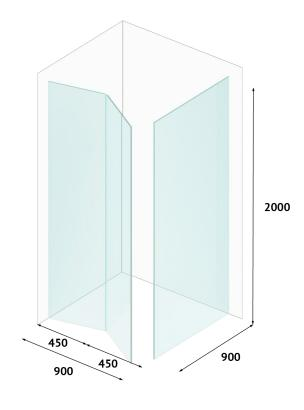


#### **MARCO I**



#### **MARCO II**



























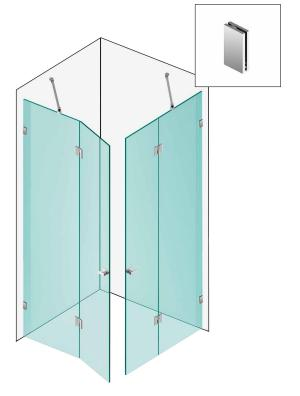
wall-glass fixing fitting	180° glass-glass hinge	90° wall-glass hinge	wall-glass stabiliser	knob
2 pcs	2 pcs	2 pcs	1 set	1 pcs

			TIP.	
fastening profile	180° glass-glass hinge	90° wall-glass hinge	wall-glass stabiliser	knob
1 set	2 pcs	2 pcs	1 set	1 pcs

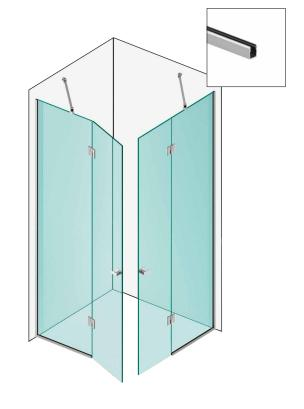


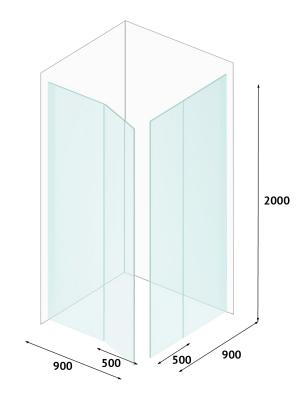


#### **MASSIMO I**



#### **MASSIMO II**















fastening profile

1 set







bracket
2 sets



4 pcs

180° glass-glass hinge

4 pcs

wall-glass stabiliser

2 sets

bracket

2 sets




180° glass-glass hinge

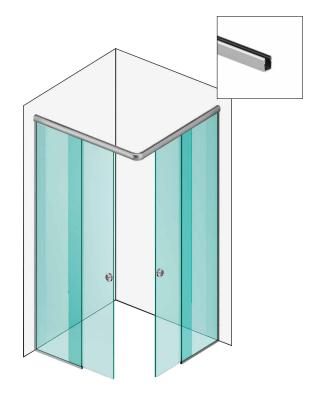
4 pcs

wall-glass stabiliser

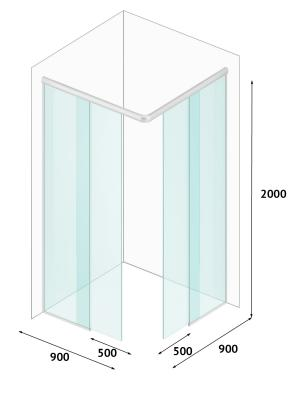
2 sets



#### **PABLO II**
















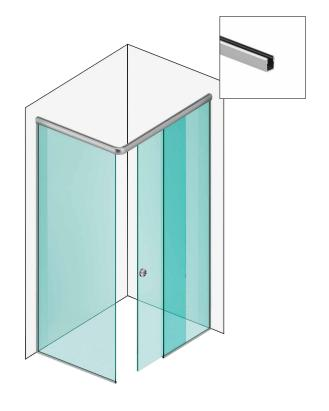
fastening profile	corner	sliding system	ring
1 set	1 pcs	1 set	2 sets

## Sliding system **Technical data**

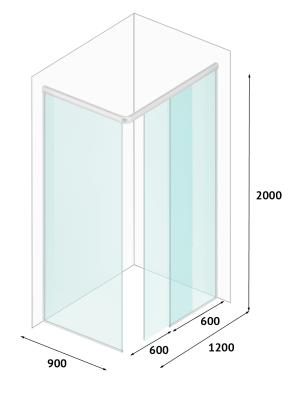
colour:	chrome gloss
material:	aluminium
maximum glass weight (kg):	60



#### **RICARDO II**















fastening profile	corner	sliding system	ring
1 set	1 pcs	1 set	1 set

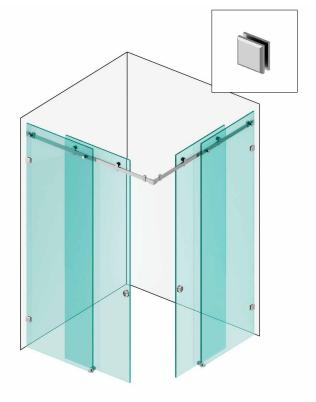
## Sliding system **Technical data**

colour:	chrome gloss
material:	aluminium
maximum glass weight (kg):	60



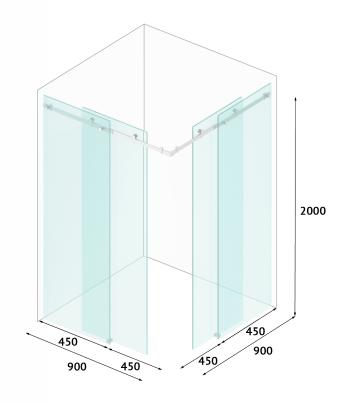


#### **WITTORIO I**





#### WITTORIO II














## $\mathsf{GLASIM}\,\bigcirc^{\!\!\circ}$

RECESS SHOWER DOORS

The recess door is an exclusive variant of the shower cabin recess. It provides a solution for a practical shower space.

The shower door can be divided into: hinged - single- or double-leaf, sliding - the door is mounted on a sliding system, accordion door - folds into sections.







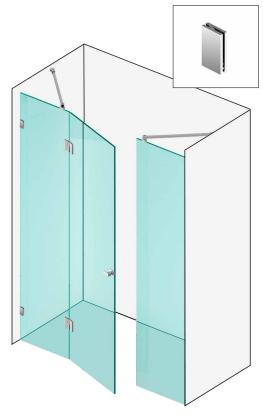








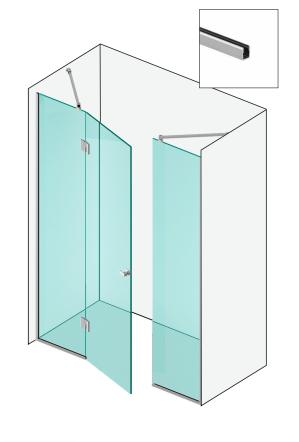
#### **EMANUEL I**



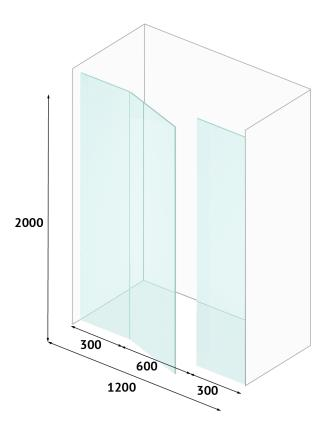


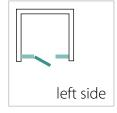
wall-glass fixing fitting	glass-glass hinge	wall-glass stabiliser	bracket
4 pcs	2 pcs	2 sets	1 set

#### **EMANUEL II**



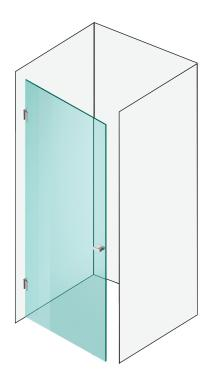


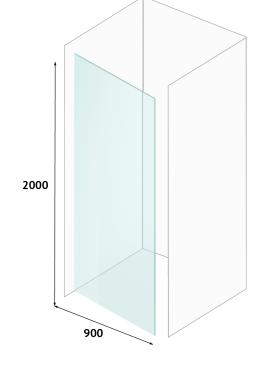




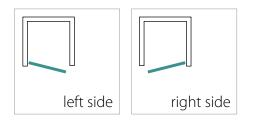


#### **EMILIO**

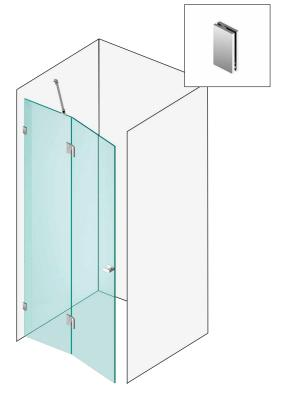




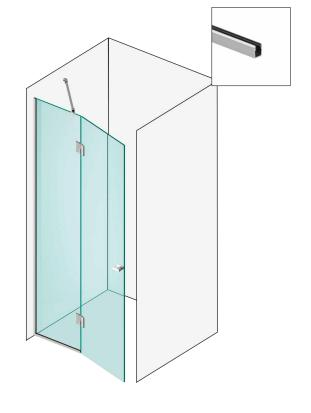


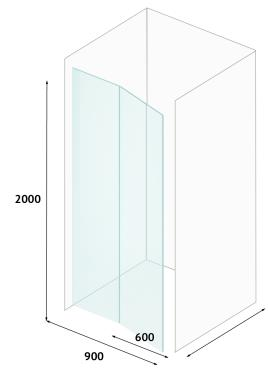


#### **FABIANO I**



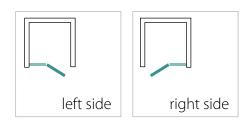
#### **FABIANO II**



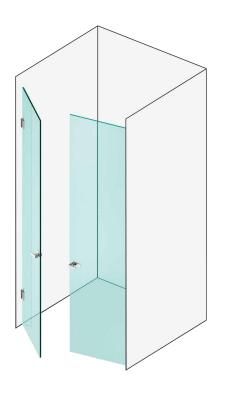


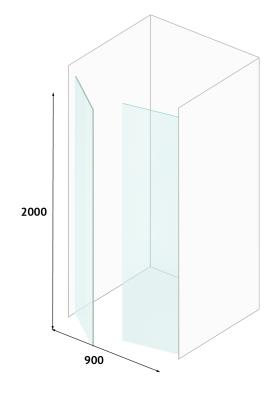







#### **FILIPPO**





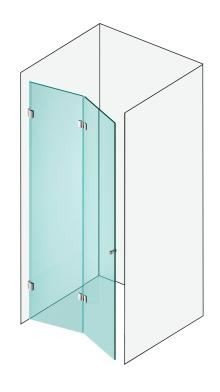




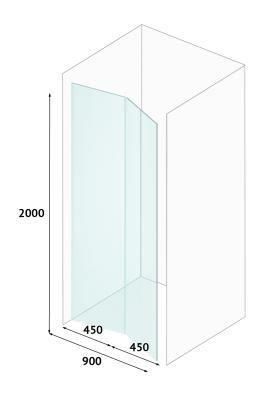


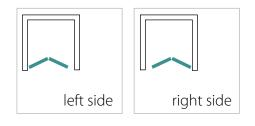


### **RAFFAELLO**

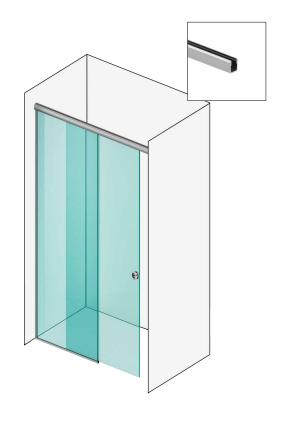








#### **TOMASSO II**



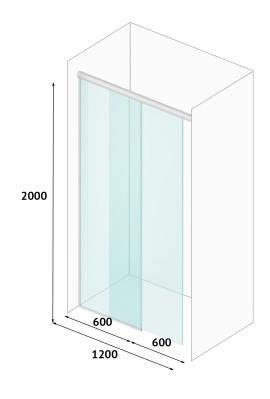






## Sliding system **Technical data**

colour:	chrome gloss
material:	aluminium
maximum glass weight (kg):	60



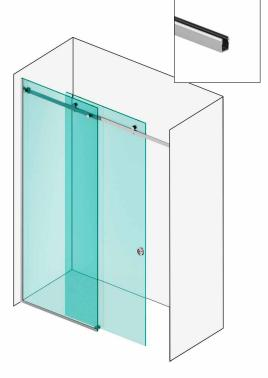





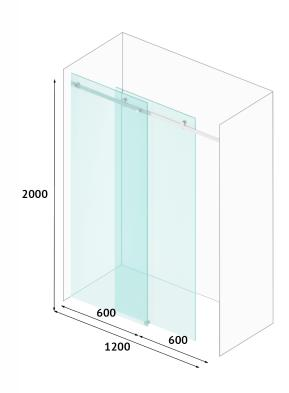
#### **VALENTINO I**

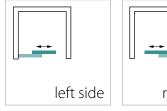


#### **VALENTINO II**












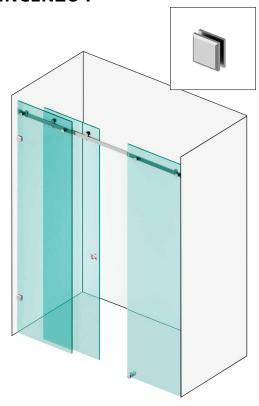


1 set

1 pcs

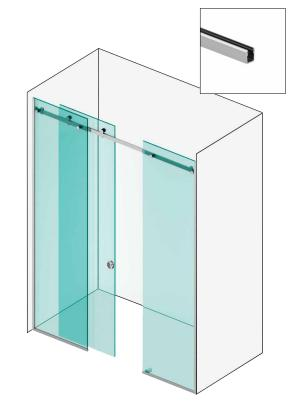
2 pcs

#### **VINCENZO I**

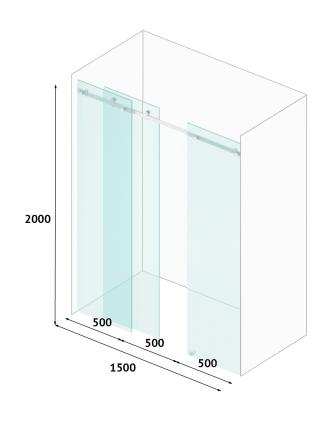




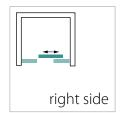
#### **VINCENZO II**

















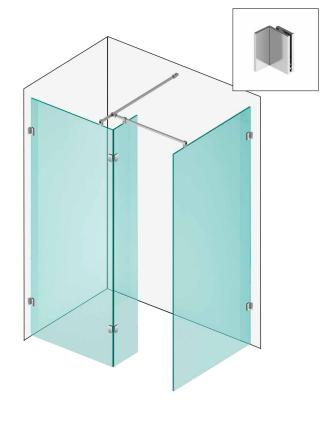




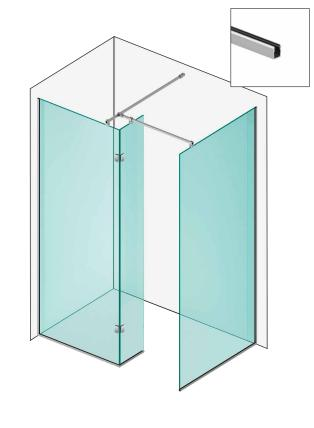


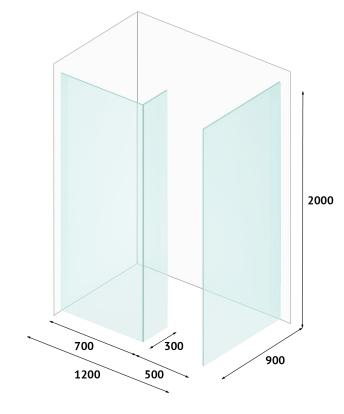


### **ACHILLE I**



### **ACHILLE II**





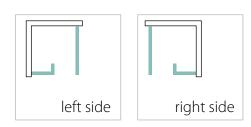


2 pcs

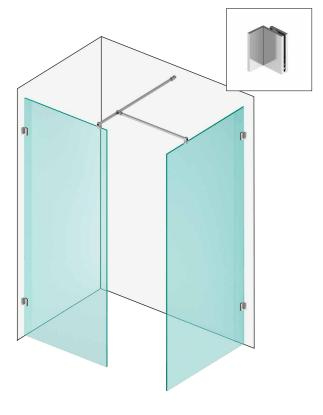
4 pcs

1 set

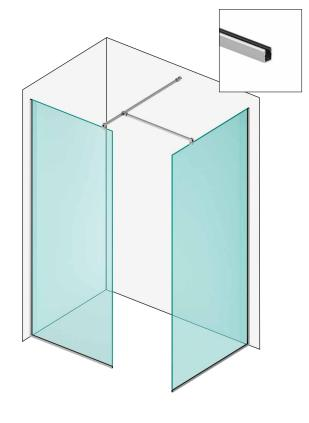


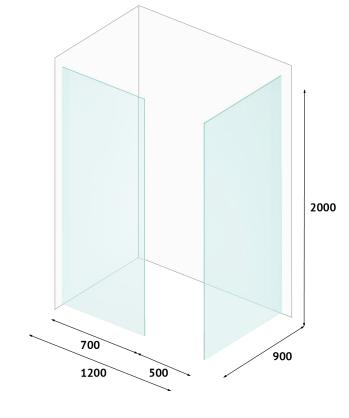


### **ADAMO I**



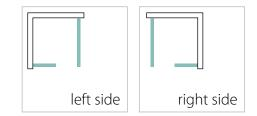
### **ADAMO II**



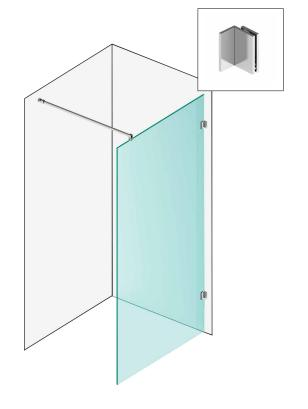




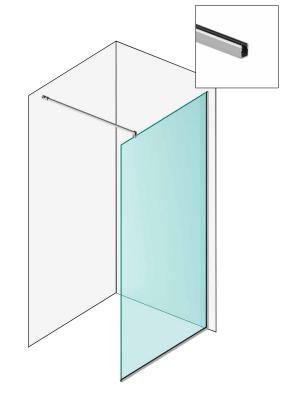


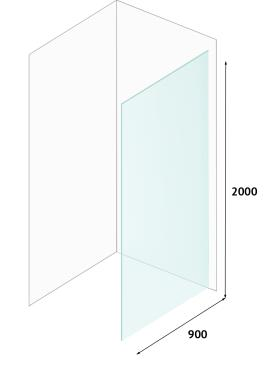


### **ADRIANO I**



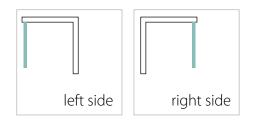
### **ADRIANO II**



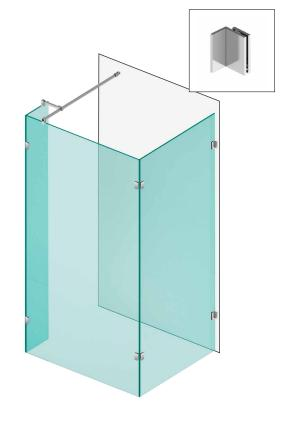




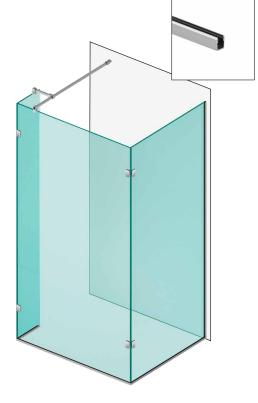




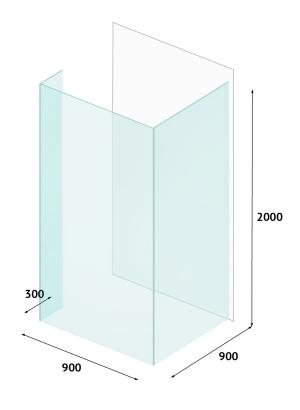
#### **ALLESANDRO I**



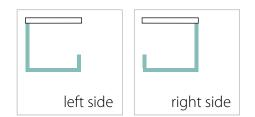












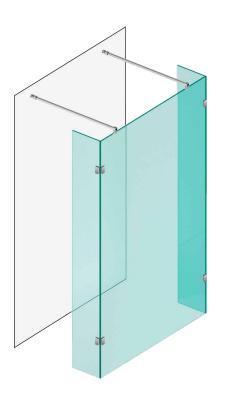


90°



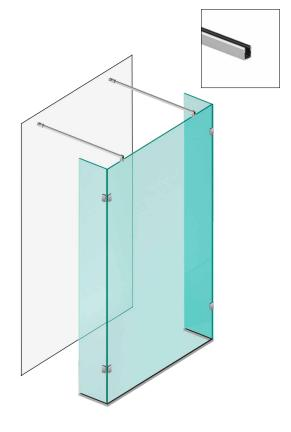


### **ANTONIO**

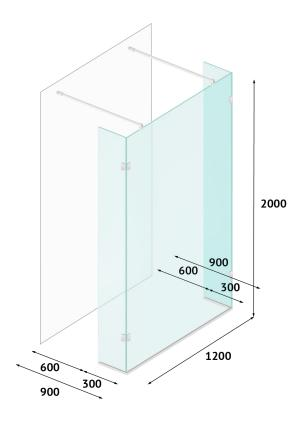




### **ANTONIO II**

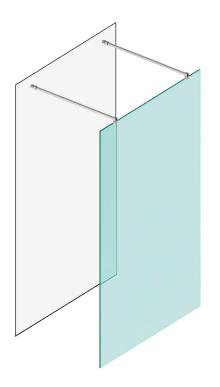








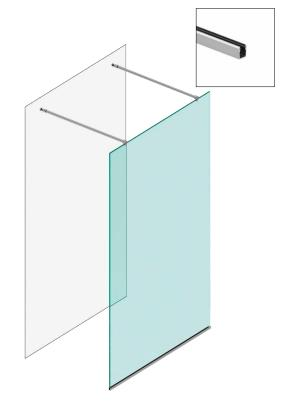
### **APOLLO**



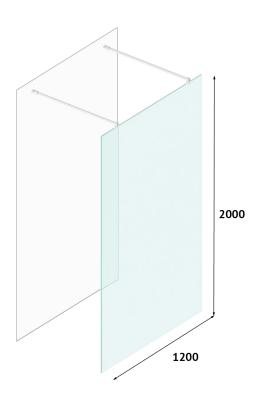


2 sets

### **APOLLO II**

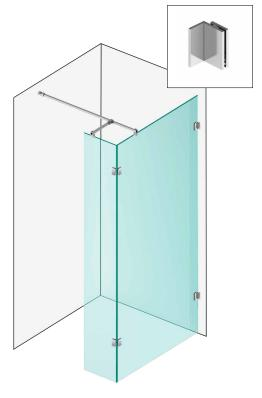




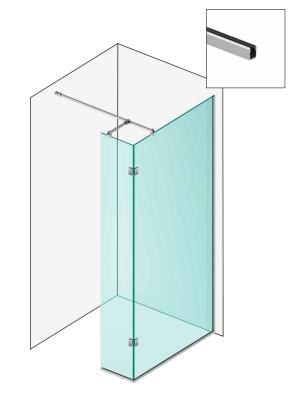


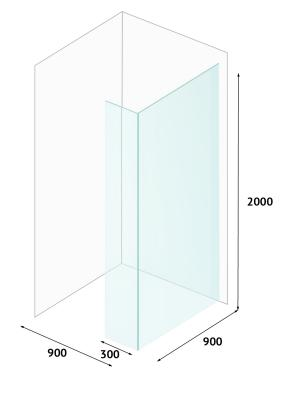



### **ARTURO I**



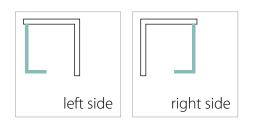
### **ARTURO II**

















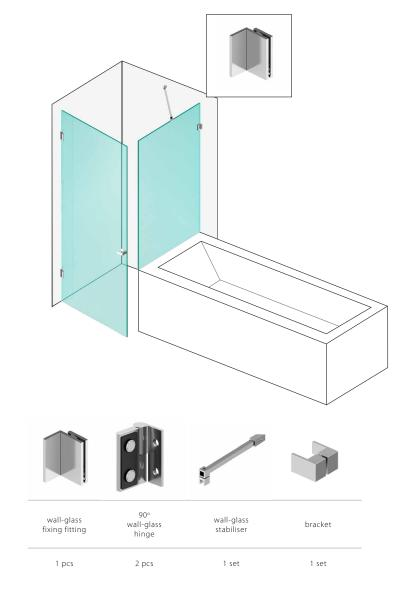


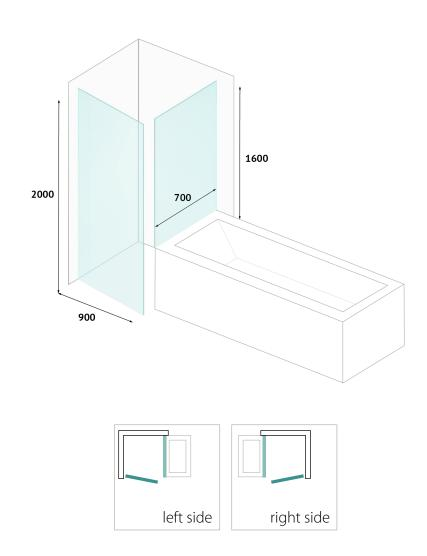




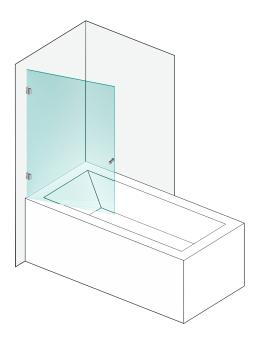


### **GIOVANNI I**

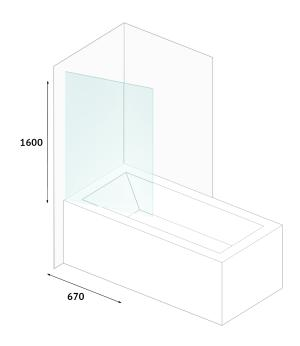


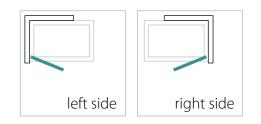


### **GIULIANO**





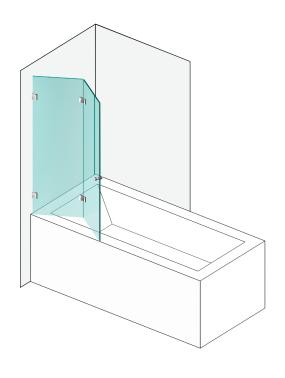




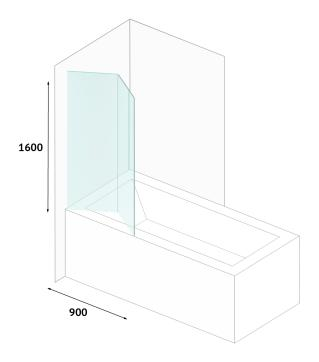


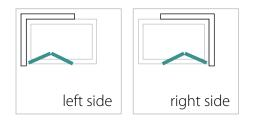


### **GIUSEPPE**

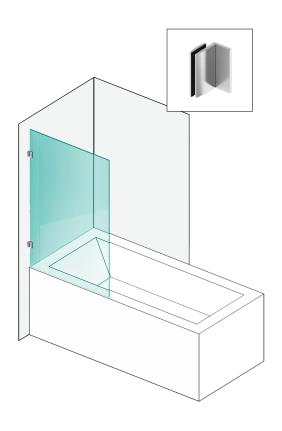








### **LEONARDO I**

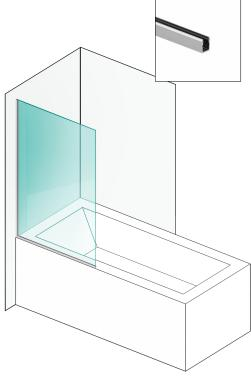




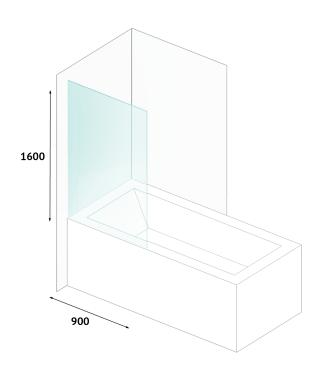
wall-glass fixing fitting

2 pcs

### **LEONARDO II**







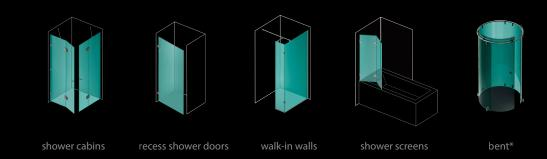


1 set





Authorised software **Glasimo Configurator** makes it possible to adjust the cabin to the interior of every bathroom. The personalised cabin creates a non-standard dimension, 11 glass variants, a wide range of accessories. The online configurator is available at the premises of Glasimo Partner Showrooms. The list of Partners is available from **www.glasimo.pl**.





**Digital printing** 200 patterns + custom designs



Timeless coating
Makes cleaning the glass easier



Height above the standard height > 2000 mm



Implementation time 2 weeks

# GLASIMO®

www.glasimo.co.uk

Glasimo 45-125 Opole ul. Składowa 6 t: +48 42 32 807 e: office@glasimo.co.uk

Release date: September 2020