Intel[®] Server Board S5000PSL,
Intel[®] Server Board S5000XSL,
Intel[®] Workstation board S5000XVN,
Intel[®] Server Chassis SC5400, and
Intel[®] Entry Server Chassis SC5299-E

Spares Parts List and Configuration Guide

A reference guide to help customers order the necessary components to configure the Intel[®] Server Board S5000PSL and Intel[®] Workstation Board S5000XVN with the appropriate Intel chassis.



Rev 2.0

April, 2010

~ Subject to Change ~

.

Change History:

5/10/06 Rev 1.0: Deleted pre-production information.

5/10/06 Rev 1.1: Updated RAID MM#'s and MOQ. ROMB descriptions for RAK product codes.

5/22/06 Rev 1.11: Updated AXX6DRV3G and AXX4DRV3G descriptions.

5/23/06 Rev 1.12: Updated errors in RAID descriptions.

6/26/06 Rev 1.13: Corrected description for ASLIO, BB5000PSLSATA MM#, slides for 5100 series processors.

6/28/06 Rev 1.14: New MM# for ARIGRACK and ASLPWRCABLE.

9/1/06 Rev 1.20: New MM# for MCH ECO.

9/12/06 Rev 1.21: New MM# for AXX6FDSCSIFAN.

9/31/06 Rev 1.22: Updated Configuration presentation for AXXUSBFLOPPY.

11/13/06 Rev 1.3: Updated Configuration presentation for 5300 Series processors and ROMB / backplane support.

2/27/07 Rev 1.31: Added SC5400LXi information and SCSI HSBP and SCSI RAID cards to Configuration.

3/06/07 Rev 1.4: Added RMM2 Information.

3/06/07 Rev 1.41: Added AXX04HSBPYCBL.

8/07/07 Rev 1.5: Added Refresh SKUs.

11/09/07 Rev 1.6: New MM# for OEM 10-pack SKUs, corrected boxed board content, and removed MM# of Non-Refresh SKUs.

1/02/08 Rev 1.7: Updated boxed processor content and production RAID products.

1/15/09 Rev 1.8: Removed 4-pin power cable ASLPWRCABLE from the boxed board SKUs.

11/11/09 Rev 1.9: Added AXX04HSBPYCBL, updated the MM# of production board SKUs, added VMware vSphere* Virtualization Software

04/01/10 Rev 2.0: Removed AXXRMM and AXXUSBFLOPPY, updated MM# of AXXSCD.

Disclaimer

Information in this document is provided in connection with Intel® products. No license, express or implied, by estoppel or otherwise, to any intellectual property rights is granted by this document. Except as provided in Intel's Terms and Conditions of Sale for such products, Intel assumes no liability whatsoever, and Intel disclaims any express or implied warranty, relating to sale and/or use of Intel products including liability or warranties relating to fitness for a particular purpose, merchantability, or infringement of any patent, copyright or other intellectual property right. Intel products are not intended for use in medical, life saving, or life sustaining applications. Intel may make changes to specifications and product descriptions at any time, without notice.

*Other brands and names may be claimed as the property of others. Intel, Pentium, Itanium, and Xeon are trademarks or registered trademarks of Intel Corporation.

All products, dates, and figures are preliminary and are subject to change without any notice.

Copyright © Intel Corporation 2007-2010.

Contents

| Contents3 | |
|---|---|
| Production SKU Details and Contents4 | |
| Production Configuration and Ordering Steps (Intel® Server Board S5000PSL / Intel® Server Board S5000XSL) | 4 |
| Production Configuration and Ordering Steps (S5000XVN)8 | |
| Production Configuration12 | |
| Production Board SKUs15 | |
| Production Chassis16 | |
| Production Spares and Accessories18 | |
| Production RAID Products23 | |
| VMware vSphere* Virtualization Software Configuration Guide for vSphere* SKUs 25 | |

Production SKU Details and Contents

Production Configuration and Ordering Steps (Intel® Server Board S5000PSL / Intel® Server Board S5000XSL)

This section highlights the ordering steps and configurations for the Intel® Server Board S5000PSL and Intel® Server Board S5000XSL server board families. More detailed information is in the following sections.

Step 1 - Select a Server Board

Server Board S5000PSLSATA

- 6 SATA 3Gb/s ports
 S5000P Chipset (Boxed or OEM 10-pack)
 Optional Remote Management Module Upgrade

Server Board S5000XSLSATA

- 0 SATA Sours polis S5000X Chipset (OEM 10-pack) Optional Remote Management Module Upgrade

Server Board S5000PSLSAS

- 4 SAS ports S5000P Chipset (Boxed or OEM 10-pack) Optional Remote Management Module Upgrade

Server Board S5000PSLROMB

- 6 SATA 3Gb/s ports
 Integrated Server RAID (8-port SAS with optional upgrade to hardware RAID
 S5000P Chipset (Boxed or OEM 5-pack)
 Optional Remote Management Module Upgrade

Step 2 - Select an Intel Server Chassis

SC5400LX

- Support for hot-swap power supplies (2nd power supply is optional) Supports hot-swap fans
- Optional supports for one 4-drive bay and/or one 6-drive bay Supports S5000PSL and S5000XSL server boards

SC5400Base

- Fixed 670W power supply and fans Optional support for one 6-drive bay

SC5299DP

- Fixed 550W power supply and fans
 Optional support for one hot-swap 6-drive bay
 Consult the Power Budget spreadsheet to verify configuration support on Support Intel.com

- Includes FXX830WPSU redundant power supply module.
 Includes AXX6DRV3G 6-drive hot-swap, non-expanded, SATA/SAS supported backplane assembly
 Supports S5000PSL and S5000XSL server boards
 Includes AXX6DRV3G PSL reduced by the supports S5000PSL and S5000XSL server boards
 Includes FXX830WPSL redundant power supports S5000PSL reduced by the support S5000PSL reduced by t

SC5299BRP

- Support for hot-swap 650W power supply and fixed fans
- Optional support for one hot-swap 6-drive bay

SC5400BRP

- Support for hot-swap power supplies (2^{nd} power supply is optional) Fixed fans

- 4 drive hot-swap SAS backplane kit SC5400BRP and SC5400LX only Requires 2 SAS ports for SAS or SATA drive support

Step 3 - Select Optional Intel Drive Bays

AXX6DRV3GEXP

- 6 drive hot-swap SAS backplane kit
- Supported in SC5400 and SC5299 families Requires 2 SAS ports for SAS or SATA drive support

- AAADRVSUE

 6 drive hot-swap SAS/SATA backplane kit

 Supported in SC5400 and SC5299 families

 Requires 6 SAS ports for SAS and/or SATA drive support or 6

 SATA ports for SATA drive support. Not supported with

 S5000PSLROMB or the SRCSAS144E RAID card.

AXX4DRV3GEXP

- ANALITY SU

 4 drive hot-swap SAS/SATA backplane kit

 5 C5400BRP and SC5400LX only

 Requires 4 SAS ports for SAS and/or SATA drive support or 4

 SATA ports for SATA drive support. Not supported with

 S5000PSLROMB or the SRCSAS144E RAID card.

- 4 drive tool-less fixed kit SC5400BRP and SC5400LX only

AXX4SCSIDB

4 drive hot-swap SCSI backplane kit
 SC5400BRP and SC5400LX only

AXX6SCSIDB

- 6 drive hot-swap SCSI backplane kit - SC5299 requires optional APP3HSDBKIT

Step 4: Choose an optional Intel® Remote Management Module

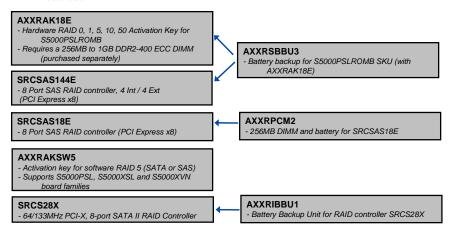
AXXRMM

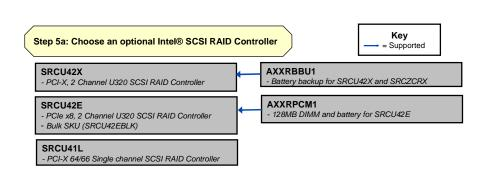
- Intel® Remote Management Module Enables KVM and advanced, remote manageability functionality

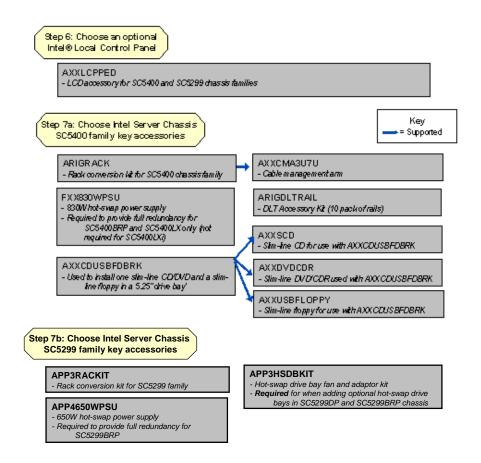
Step 5: Choose an optional Intel® SAS/SATA RAID Controller

Key ► = Supported

The Intel Server Board S5000PSLROMB comes with Intel Integrated Server RAID. This ROMB Card consumes a PCI Express slot and provides 8 SAS ports. With the optional Activation Key (AXXRAK18E), hardware 0, 1, 5, 10, 50 RAID is activated.



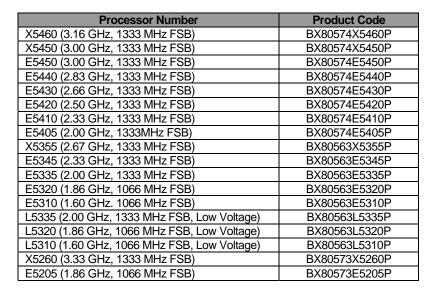




Boxed Dual-Core Intel® Xeon® Processor 5000 Sequence

(includes passive heatsink for 2U+ rack mount and ducted chassis)

Step 8a: Choose Intel® Xeon® Processor 5000 Sequence for Intel Server Chassis SC5400



| Processor Number | Product Code |
|--|--------------|
| 5160 (3.00 GHz, 1333 MHz FSB) | BX805565160P |
| 5150 (2.66 GHz, 1333 MHz FSB) | BX805566150P |
| 5148 (2.33 GHz, 1333 MHz FSB, Low Voltage) | BX805565148P |
| 5140 (2.33 GHz, 1333 MHz FSB) | BX805565140P |
| 5138 (2.13 GHz, 1066 MHz FSB, Low Voltage) | BX805565138P |
| 5130 (2.00 GHz, 1333 MHz FSB) | BX805565130P |
| 5128 (1.86 GHz, 1066 MHz FSB, Low Voltage) | BX805565128P |
| 5120 (1.86 GHz, 1066 MHz FSB) | BX805565120P |
| 5110 (1.60 GHz, 1066 MHz FSB) | BX805565110P |
| 5080 (3.73 GHz, 1066 MHz FSB) | BX805555080P |
| 5063 (3.20 GHz, 1066 MHz FSB) | BX805555063P |
| 5060 (3.20 GHz, 1066 MHz FSB) | BX805555060P |
| 5050 (3.00 GHz, 667 MHz FSB) | BX805555050P |
| 5030 (2.67 GHz, 667 MHz FSB) | BX805555030P |

Boxed Dual-Core Intel® Xeon® Processor 5000 Sequence (includes active heatsink)



Step 8b: Choose Intel® Xeon® Processor 5000 Sequence for Intel Entry Server Chassis SC5299 Family

| Processor Number | Product Code |
|---|---------------|
| X5460 (3.16 GHz, 1333 MHz FSB) | BX80574X5460A |
| X5450 (3.00 GHz, 1333 MHz FSB) | BX80574X5450A |
| E5450 (3.00 GHz, 1333 MHz FSB) | BX80574E5450A |
| E5440 (2.83 GHz, 1333 MHz FSB) | BX80574E5440A |
| E5430 (2.66 GHz, 1333 MHz FSB) | BX80574E5430A |
| E5420 (2.50 GHz, 1333 MHz FSB) | BX80574E5420A |
| E5410 (2.33 GHz, 1333 MHz FSB) | BX80574E5410A |
| E5405 (2.00 GHz, 1333MHz FSB) | BX80574E5405A |
| X5355 (2.67 GHz, 1333 MHz FSB) | BX80563X5355A |
| E5345 (2.33 GHz, 1333 MHz FSB) | BX80563E5345A |
| E5335 (2.00 GHz, 1333 MHz FSB) | BX80563E5335A |
| E5320 (1.86 GHz, 1066 MHz FSB) | BX80563E5320A |
| E5310 (1.60 GHz. 1066 MHz FSB) | BX80563E5310A |
| L5335 (2.00 GHz, 1333 MHz FSB, Low Voltage) | BX80563L5335A |
| L5320 (1.86 GHz, 1066 MHz FSB, Low Voltage) | BX80563L5320A |
| L5310 (1.60 GHz, 1066 MHz FSB, Low Voltage) | BX80563L5310A |
| X5260 (3.33 GHz, 1333 MHz FSB) | BX80573X5260A |
| E5205 (1.86 GHz, 1066 MHz FSB) | BX80573E5205A |
| 5160 (3.00 GHz, 1333 MHz FSB) | BX805565160A |
| 5150 (2.66 GHz, 1333 MHz FSB) | BX805566150A |
| 5148 (2.33 GHz, 1333 MHz FSB, Low Voltage) | BX805565148A |
| 5140 (2.33 GHz, 1333 MHz FSB) | BX805565140A |
| 5138 (2.13 GHz, 1066 MHz FSB, Low Voltage) | BX805565138A |
| 5130 (2.00 GHz, 1333 MHz FSB) | BX805565130A |
| 5128 (1.86 GHz, 1066 MHz FSB, Low Voltage) | BX805565128A |
| 5120 (1.86 GHz, 1066 MHz FSB) | BX805565120A |
| 5110 (1.60 GHz, 1066 MHz FSB) | BX805565110A |
| 5080 (3.73 GHz, 1066 MHz FSB) | BX805555080A |
| 5063 (3.20 GHz, 1066 MHz FSB) | BX805555063A |
| 5060 (3.20 GHz, 1066 MHz FSB) | BX805555060A |
| 5050 (3.00 GHz, 667 MHz FSB) | BX805555050A |
| 5030 (2.67 GHz, 667 MHz FSB) | BX805555030A |

Step 9: Accessories that will or may have to be purchased separately to create a complete system

Memory

- > 533 MHz or 667MHz DDR2 Fully-Buffered DIMMs with a full-DIMM heat
- > For SL5000PSLROMB, a 256MB (or up to 1GB) ECC DDR2-400 DIMM is required and must be purchased separately

- 1-2 power cables (unless using a SC5400BASENA, SC5400BRPNA, SC5400LXNA, SC5299DPNA and SC5299BRPNA chassis in North America)
- Ethernet cables
- Hard disk drives, keyboard, monitor and mouse
- CD/DVD
 - Unless using AXXCDUSBFDBRK, AXXUSBFLOPPY and AXXSCD or AXXDVDCDR (Step 7) in the SC5400 family of chassis

Production Configuration and Ordering Steps (S5000XVN)

This section highlights the ordering steps and configurations for the Intel® S5000XVN Workstation boards. More detailed information is in the following sections.

Step 1 – Select a Workstation Board

Workstation Board S5000XVNSATA

· 6 SATA 3Gb/s ports · S5000X Chipset (Boxed or OEM 10-pack)

Workstation Board S5000XVNSAS

- 4 SAS ports - S5000X Chipset (Boxed or OEM 10-pack)

Step 2 - Select an Intel Server Chassis

SC5299WS

- Fixed 670W power supply and fans- Optional support for one hot-swap 6-drive bay

SC5400Base

- Fixed 670W power supply and fansOptional support for one 6-drive bay

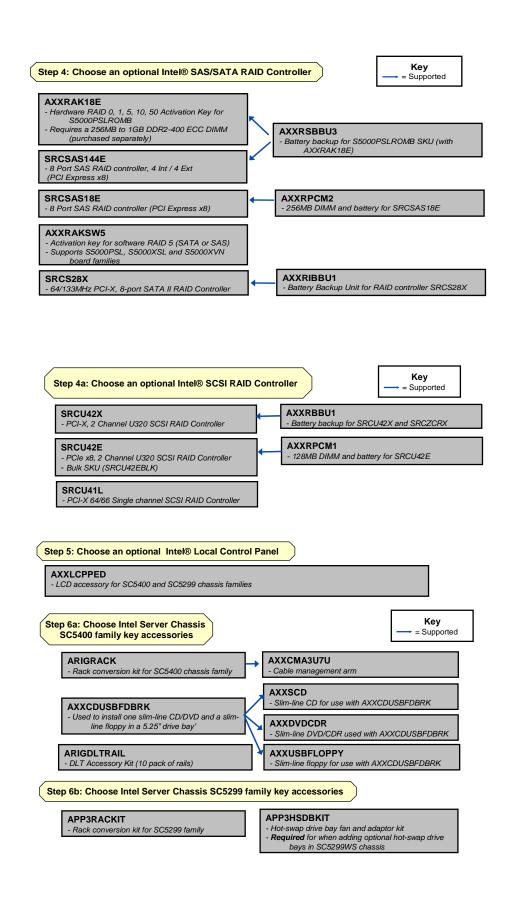
Step 3 - Select Optional Intel Drive Bays

AXX6DRV3GEXP

- 6 drive hot-swap SAS backplane kit Supported in SC5400 and SC5299 families Requires 2 SAS ports for SAS or SATA drive support

AXX6DRV3G

- 6 drive hot-swap SAS/SATA backplane kit
 Supported in SC5400 and SC5299 families
 Requires 6 SAS ports for SAS and/or SATA drive support or 6 SATA ports for SATA drive support. Not supported with Intel RAID controller SRCSAS144E.



Step 7b: Choose Intel Server Chassis SC5299 family key accessories

APP3RACKIT

- Rack conversion kit for SC5299 family

APP4650WPSU

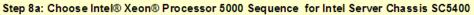
- 650W hot-swap power supply - Required to provide full redundancy for SC5299BRP

APP3HSDBKIT

- Hot-swap drive bay fan and adaptor kit
- Required for when adding optional hot-swap drive bays in SC5299DP and SC5299BRP chassis

Boxed Dual-Core Intel® Xeon® Processor 5000 Sequence

(includes passive heatsink for 2U+ rack mount and ducted chassis)



| Processor Number | Product Code |
|---|---------------|
| X5460 (3.16 GHz, 1333 MHz FSB) | BX80574X5460P |
| X5450 (3.00 GHz, 1333 MHz FSB) | BX80574X5450P |
| E5450 (3.00 GHz, 1333 MHz FSB) | BX80574E5450P |
| E5440 (2.83 GHz, 1333 MHz FSB) | BX80574E5440P |
| E5430 (2.66 GHz, 1333 MHz FSB) | BX80574E5430P |
| E5420 (2.50 GHz, 1333 MHz FSB) | BX80574E5420P |
| E5410 (2.33 GHz, 1333 MHz FSB) | BX80574E5410P |
| E5405 (2.00 GHz, 1333MHz FSB) | BX80574E5405P |
| X5355 (2.67 GHz, 1333 MHz FSB) | BX80563X5355P |
| E5345 (2.33 GHz, 1333 MHz FSB) | BX80563E5345P |
| E5335 (2.00 GHz, 1333 MHz FSB) | BX80563E5335P |
| E5320 (1.86 GHz, 1066 MHz FSB) | BX80563E5320P |
| E5310 (1.60 GHz. 1066 MHz FSB) | BX80563E5310P |
| L5335 (2.00 GHz, 1333 MHz FSB, Low Voltage) | BX80563L5335P |
| L5320 (1.86 GHz, 1066 MHz FSB, Low Voltage) | BX80563L5320P |
| L5310 (1.60 GHz, 1066 MHz FSB, Low Voltage) | BX80563L5310P |
| X5260 (3.33 GHz, 1333 MHz FSB) | BX80573X5260P |
| E5205 (1.86 GHz, 1066 MHz FSB) | BX80573E5205P |
| 5160 (3.00 GHz, 1333 MHz FSB) | BX805565160P |
| 5150 (2.66 GHz, 1333 MHz FSB) | BX805566150P |
| 5148 (2.33 GHz, 1333 MHz FSB, Low Voltage) | BX805565148P |
| 5140 (2.33 GHz, 1333 MHz FSB) | BX805565140P |
| 5138 (2.13 GHz, 1066 MHz FSB, Low Voltage) | BX805565138P |
| 5130 (2.00 GHz, 1333 MHz FSB) | BX805565130P |
| 5128 (1.86 GHz, 1066 MHz FSB, Low Voltage) | BX805565128P |
| 5120 (1.86 GHz, 1066 MHz FSB) | BX805565120P |
| 5110 (1.60 GHz, 1066 MHz FSB) | BX805565110P |
| 5080 (3.73 GHz, 1066 MHz FSB) | BX805555080P |
| 5063 (3.20 GHz, 1066 MHz FSB) | BX805555063P |
| 5060 (3.20 GHz, 1066 MHz FSB) | BX805555060P |
| 5050 (3.00 GHz, 667 MHz FSB) | BX805555050P |
| 5030 (2.67 GHz, 667 MHz FSB) | BX805555030P |



Boxed Dual-Core Intel® Xeon® Processor 5000 Sequence (includes active heatsink)



Step 8b: Choose Intel® Xeon® Processor 5000 Sequence for Intel Entry Server Chassis SC5299 Family

| Processor Number | Product Code |
|---|---------------|
| X5460 (3.16 GHz, 1333 MHz FSB) | BX80574X5460A |
| X5450 (3.00 GHz, 1333 MHz FSB) | BX80574X5450A |
| E5450 (3.00 GHz, 1333 MHz FSB) | BX80574E5450A |
| E5440 (2.83 GHz, 1333 MHz FSB) | BX80574E5440A |
| E5430 (2.66 GHz, 1333 MHz FSB) | BX80574E5430A |
| E5420 (2.50 GHz, 1333 MHz FSB) | BX80574E5420A |
| E5410 (2.33 GHz, 1333 MHz FSB) | BX80574E5410A |
| E5405 (2.00 GHz, 1333MHz FSB) | BX80574E5405A |
| X5355 (2.67 GHz, 1333 MHz FSB) | BX80563X5355A |
| E5345 (2.33 GHz, 1333 MHz FSB) | BX80563E5345A |
| E5335 (2.00 GHz, 1333 MHz FSB) | BX80563E5335A |
| E5320 (1.86 GHz, 1066 MHz FSB) | BX80563E5320A |
| E5310 (1.60 GHz. 1066 MHz FSB) | BX80563E5310A |
| L5335 (2.00 GHz, 1333 MHz FSB, Low Voltage) | BX80563L5335A |
| L5320 (1.86 GHz, 1066 MHz FSB, Low Voltage) | BX80563L5320A |
| L5310 (1.60 GHz, 1066 MHz FSB, Low Voltage) | BX80563L5310A |
| X5260 (3.33 GHz, 1333 MHz FSB) | BX80573X5260A |
| E5205 (1.86 GHz, 1066 MHz FSB) | BX80573E5205A |
| 5160 (3.00 GHz, 1333 MHz FSB) | BX805565160A |
| 5150 (2.66 GHz, 1333 MHz FSB) | BX805566150A |
| 5148 (2.33 GHz, 1333 MHz FSB, Low Voltage) | BX805565148A |
| 5140 (2.33 GHz, 1333 MHz FSB) | BX805565140A |
| 5138 (2.13 GHz, 1066 MHz FSB, Low Voltage) | BX805565138A |
| 5130 (2.00 GHz, 1333 MHz FSB) | BX805565130A |
| 5128 (1.86 GHz, 1066 MHz FSB, Low Voltage) | BX805565128A |
| 5120 (1.86 GHz, 1066 MHz FSB) | BX805565120A |
| 5110 (1.60 GHz, 1066 MHz FSB) | BX805565110A |
| 5080 (3.73 GHz, 1066 MHz FSB) | BX805555080A |
| 5063 (3.20 GHz, 1066 MHz FSB) | BX805555063A |
| 5060 (3.20 GHz, 1066 MHz FSB) | BX805555060A |
| 5050 (3.00 GHz, 667 MHz FSB) | BX805555050A |
| 5030 (2.67 GHz, 667 MHz FSB) | BX805555030A |

Continue with Steps 8 and 9 in section above to order processors and non-Intel accessories

Production Configuration

This section contains information needed to order and configure the Intel[®] Server Chassis SC5400 and Intel[®] Server Chassis SC5299 KDKs with Intel[®] Server Board families S5000PSL, S5000XSL, and S5000XVN.

- 1) Production-boxed Intel Server Boards contain the following:
 - One baseboard with Common Enabling Kit (CEK) spring clips
 - ATX I/O shield, bumper, and label
 - Cables:
 - One IDE cable
 - One Serial B (COM2) cable
 - Six (6) SAS/SATA cables for "SATA" SKU
 - Two (2) SAS/SATA cables for "SAS" SKU
 - Two (2) SAS/SATA cables
 - One 4-port SAS/SATA "octopus" cable for other SKUs
 - Resource CD-ROM with utilities, drivers, documentation, and technical information
 - Compatible with Intel® Xeon® processor 5000 sequence
- 2) Production OEM 10-packs of Intel Server Boards contain the following:
 - One baseboard with Common Enabling Kit (CEK) spring clips
 - Compatible with Intel® Xeon® processor 5000 sequence
- 3) The production SC5400LXi KDK includes the same as features as the SC5400LX below as well as:
 - Redundant (1+0) 830W PFC power supply with dual-line cord support and includes an additional 830-W module for redundancy
 - Includes a 6-drive hot-swap, non-expanded, SATA/SAS supported backplane assembly.
 - One AC power cord is included only in SC5400LXINA
- 4) The production SC5400LX KDK includes:
 - Redundant (1+0) 830-W PFC power supply with dual-line cord support (full redundancy requires an additional 830-W module, which you must purchase separately)
 - Four redundant, hot-swap fans and ducting
 - Support for six, tool-free non-hot-swap hard drives. Upgradeable to ten cabled or ten (6+4 configuration) hot-swap SAS or SATA drives.
 - Cables (one each):
 - Front Panel Cable (baseboard header to front panel)
 - USB Cable (USB header to chassis front panel)
 - Pre-routed IDE cable
 - COM2 Cable
 - AC power cord is included only in SC5400LXNA

The Intel[®] Server Chassis SC5400 is designed to work with boxed Intel[®] Xeon[®] processor 5000 sequence using a 2U passive heat-sink.

5) The production SC5400BRP KDK includes:

- Redundant (1+0) 830-W PFC power supply with dual-line cord support (full redundancy requires an additional 830-W module, which you must purchase separately)
- Two non-redundant cooling fans
- Support for six tool-free non hot-swap hard drives. Upgradeable to ten cabled or ten (6+4 configuration) hot-swap SAS or SATA drives.
- Cables (one each):
 - Front Panel Cable (baseboard header to front panel)
 - USB Cable (USB header to chassis front panel)
 - Pre-routed IDE cable
 - COM2 Cable
 - AC power cord is included only in SC5400BRPNA

The Intel[®] Server Chassis SC5400 is designed to work with the boxed Intel[®] Xeon[®] processor 5000 sequence using a 2U passive heat sink.

6) The production SC5400 Base KDK includes:

- Non-redundant 670-W PFC power supply
- Two non-redundant cooling fans
- Support for six tool free non hot-swap hard drives. Upgradeable to six hot-swap SAS or SATA.
- Quick start guide
- Cables (one each):
 - Front Panel Cable (baseboard header to front panel)
 - USB Cable (USB header to chassis front panel)
 - Pre-routed IDE cables
 - COM2 Cable
 - AC power cord is included only with SC5400BASENA

The Intel® Server Chassis SC5400BASE is designed to work with the boxed Intel® Xeon® processor 5000 sequence using a 2U passive heat sink.

7) The production SC5299WS SKU includes:

- Non-redundant 670-W PFC power supply
- Two non-redundant cooling fans with ducting
- Support for six tool-free non hot-swap hard drives. Upgradeable to hot swap SAS/SATA 6-drive bay.
- Cables (one each):
 - Front Panel Cable (USB header t chassis front panel)
 - USB Cable (USB header to chassis front panel)
 - AC power cord is included in SC5299WSNA

- Chassis intrusion switch assembly
- The chassis is designed to work with the boxed Intel[®] Xeon[®] processor 5000 sequence using an active heat sink.

8) The production SC5299DP SKU includes:

- Non-redundant 550-W PFC power supply
- One non-redundant cooling fan
- Support for six, tool-free non-hot-swap hard drives. Upgradeable to hot swap SAS/SATA 6-drive bay.
 Note: Check the Power budget spreadsheet for supportable hard drive, memory, and PCI configurations.
- Cables (one each):
 - Front Panel Cable (USB header t chassis front panel)
 - USB Cable (USB header to chassis front panel)
 - AC power cord is included in SC5299DPNA
- Chassis intrusion switch assembly
- The chassis is designed to work with the boxed Intel[®] Xeon[®] processor 5000 sequence using an active heat-sink.

9) The production SC5299BRP SKU includes:

- Redundant (1+0) 650-W PFC power supply with dual-line cord support (full redundancy requires an additional 650-W module, which you must purchase separately)
- One non-redundant cooling fan
- Support for six, tool-free non-hot-swap hard drives. Upgradeable to hot swap SAS/SATA 6-drive bay.
- Cables (one each):
 - Front Panel Cable (USB header t chassis front panel)
 - USB Cable (USB header to chassis front panel)
 - AC power cord is included in SC5299BRPNA
- Chassis intrusion switch assembly
- The chassis is designed to work with the boxed Intel[®] Xeon[®] processor 5000 sequence using an active heat sink.

10) Common accessories include:

Hot Swap Drive Bays:

- AXX6DRV3GEXP: Expander-based 6-drive bay that supports SAS/SATA drives. Requires two free SAS ports from the integrated SAS controller, ROMB Card, or SAS RAID card.
- AXX4DRV3GEXP: Expander-based 4-drive bay that supports SAS/SATA drives. Requires two free SAS ports from the integrated SAS controller, ROMB Card, or SAS RAID card. Only supported in the Intel® Server Chassis SC5400 chassis family.
- AXX6DRV3G: 6-drive bay that supports SAS/SATA drives. Requires six free SAS or SATA ports. SAS
 hard drive support requires SAS connectors from a SAS enabled board SKU or SAS RAID Card. Not
 supported with S5000PSLROMB or the SRCSAS144E RAID card.
- AXX4DRV3G: 4-drive bay that supports SAS/SATA drives. Requires four free SAS or SATA ports. SAS
 hard drive support requires SAS connectors from a SAS enabled board SKU or SAS RAID Card. Only
 supported in SC5400 chassis family and not supported with S5000PSLROMB or the SRCSAS144E
 RAID card.

- AXX6SCSIDB: SCSI 6 Bay with hot docking SCSI back plane, and SAF-TE support.
- AXX4SCSIDB: SCSI 4 Bay with hot docking SCSI back plane, and SAF-TE support.

FXX830WPSU: Additional 830-W power supply module- required for full redundancy (for Intel[®] Server SC5400LX and SC5400BRP only)

ARIGRACK: Rack conversion kit (Intel® Server SC5400BASE, SC5400BRP and SC5400LX)

APP3RACKIT: Rack conversion kit (Intel® Entry Server Chassis SC5299-E chassis family).

AXXRAK18E: RAID activation key for the S500PSLROMB SKU that enables SAS hardware RAID. Requires a 256MB-1GB DDR2-400 ECC DIMM, which you must purchase separately.

AXXRAKSW5: Intel[®] RAID Activation Key AXXRAKSW5 to enable Intel[®] Embedded RAID technology for SAS and/or SATA Software RAID 5 on Intel[®] S5000PSL, S5000XSL, and S5000XVN board families.

APP4650WPSU: Additional 650-W power supply module- required for full redundancy for SC5299BRP only.

APP3HSDBKIT: Cooling and mounting kit required for 6-drive hot-swap backplanes installed in the Intel[®] Entry Server Chassis SC5299 chassis family.

AXX04HSBPYCBL: SCSI "Y Cable" with unique lengths for 4 drive and 6 drive bay. Permits cabling two backplanes to one SCSI/RAID channel for SC5400 chassis.

Production Board SKUs

| Product Code | MM # | UPC | MOQ | Description |
|----------------|--------|----------------|-----|---|
| S5000XVNSATAR | 901766 | 00735858196086 | 5 | Workstation boxed board with S5000X chipset, six SATA ports and audio. Includes I/O shield, cables, and reference CD. (Refresh SKU) |
| S5000XVNSASR | 901765 | 00735858196079 | 5 | Workstation boxed board with S5000X, four SAS and two SATA ports. Includes I/O shield, cables, and reference CD. (Refresh SKU) |
| S5000PSLSATAR | 901762 | 00735858196062 | 5 | Boxed board with S5000P chipset and six SATA ports. Includes I/O shield, cables, and reference CD. (Refresh SKU) |
| S5000PSLSASR | 901764 | 00735858196055 | 5 | Boxed board with S5000P chipset, four SAS and two SATA ports. Includes I/O shield, cables, and reference CD. (Refresh SKU) |
| S5000PSLROMBR | 901763 | 00735858196048 | 5 | Boxed board with S5000P chipset, six SATA ports and Intel® Integrated RAID via 8-port SAS ROMB card (RAID activation requires optional key, Product code: AXXRAK18E and a 256MB-1GB DDR2-400 ECC DIMM purchased separately.) Includes I/O shield, cables, and reference CD. (Refresh SKU) |
| BB5000XVNSATAR | 901726 | 00735858196192 | 10 | OEM 10-pack of workstation board with S5000X chipset, six SATA ports, and audio. (Refresh SKU) |

| Product Code | MM# | UPC | MOQ | Description |
|----------------|--------|----------------|-----|---|
| BB5000XVNSASR | 901725 | 00735858196185 | 10 | OEM 10-pack of workstation board with S5000X chipset, four SAS ports, and two SATA ports. (Refresh SKU) |
| BB5000PSLSATAR | 901721 | 00735858196161 | 10 | OEM 10-pack of server board with S5000P chipset and six SATA ports. (Refresh SKU) |
| BB5000PSLSASR | 901720 | 00735858196154 | 10 | OEM 10-pack of server board with S5000P chipset, four SAS and two SATA ports. (Refresh SKU) |
| BB5000PSLROMBR | 901719 | 00735858196147 | 5 | OEM 5-pack of server board with S5000P chipset, six SATA ports and Intel [®] Integrated RAID via 8-port SAS ROMB card (RAID activation requires optional key, Product code: AXXRAK18E and a 256MB-1GB DDR2-400 ECC DIMM purchased separately.) (Refresh SKU) |
| BB5000XSLSATAR | 901723 | 00735858196178 | 10 | OEM 10-pack of server board with S5000X chipset and six SATA ports. (Refresh SKU) |

Production Chassis

| Product Code | MM# | UPC | MOQ | Description |
|--------------|--------|----------------|-----|---|
| SC5400BASE | 877757 | 00735858180139 | 1 | SC5400 Base Chassis with 670-W fixed PSU, 2 fixed chassis fans, 1 PSU fan. Supports up to six tool-free cabled drives, upgradeable to six hot-swap drives (SAS or SATA). Supports Intel [®] Server Board S5000PSL, Intel [®] Server Board S5000XSL, and Intel [®] Workstation Board S5000XVN board families. No power cord included. |
| SC5400BASENA | 881189 | 00735858180153 | 1 | Same as SC5400BASE with North American power cord included. |
| SC5400BRP | 877804 | 00735858180146 | 1 | SC5400 Base Redundant Power (BRP) Chassis with 830-W redundant PSU (optional, second PSU module is required for redundancy), two chassis fans, one PSU fan per module, includes fixed drive cage to support six tool-free cabled drives, upgradeable to ten fixed, cabled drives or ten (6+4 configuration) hot-swap SAS or SATA drives. Supports Intel® Server Board S5000PSL and Intel® Server Board S5000XSL board families. No power cord included. |
| SC5400BRPNA | 880615 | 00735858180160 | 1 | Same as SC5400BRP with North American power cord included. |

| Product Code | MM# | UPC | MOQ | Description |
|--------------|--------|----------------|-----|---|
| SC5400LX | 877844 | 00735858180177 | 1 | SC5400 LX Chassis with 830-W redundant PSU (optional, second PSU module is required for redundancy), four hot-swap redundant fans, one PSU fan per module, includes fixed drive cage to support six tool-free cabled drives, upgradeable to ten fixed, cabled drives or ten (6+4 configuration) hot-swap SAS or SATA drives. Supports Intel® Server Board S5000PSL and Intel® Server Board S5000XSL board families. No power cord included. |
| SC5400LXNA | 880322 | 00735858180184 | 1 | Same as SC5400LX with North American power cord included. |
| SC5400LXi | 889156 | 00735858192491 | 1 | SC5400 LX Chassis with two 830-W redundant PSU, four hot-swap redundant fans, one PSU fan per module, includes six drive HSBP, upgradeable to ten hot-swap SAS or SATA drives. Supports Intel® Server Board S5000PSL and Intel® Server Board S5000XSL board families. No power cord included. |
| SC5400LXiNA | 889228 | 00735858192507 | 1 | Same as SC5400LXi with North American power cord included. |
| SC5299WS | 877873 | 00735858180337 | 1 | SC5299WS with 670-W fixed PSU, supports up to 150-W workstation graphics card, two chassis fans, rackable with optional rack kit, supports up to six fixed drives, upgradeable to six Hot-Swap drives (SAS or SATA). Supports Intel® Workstation Board S5000XVN board family. No power cord included. |
| SC5299WSNA | 880891 | 00735858182966 | 1 | Same as SC5299WS with North American power cord. |
| SC5299DP | 877875 | 00735858180320 | 1 | SC5299DP with 550-W fixed PSU, one chassis fan, rackable with optional rack kit, supports up to six fixed drives, upgradeable to six Hot-Swap drives (SAS or SATA). Check the Power budget spreadsheet for supportable hard drive, memory, and PCI configurations. Supports Intel® Server Board S5000PSL and Intel® Server Board S5000XSL families post-launch. No power cord included. |
| SC5299DPNA | 880985 | 00735858182959 | 1 | Same as SC5299DP with North American power cord. |
| SC5299BRP | 877864 | 00735858180344 | 1 | SC5299BRP Base Redundant Power 650-W (optional, second PSU module is required for redundancy), one chassis fan, rackable with optional rack kit. Supports up to six fixed drives, upgradeable to six Hot-Swap drives (SAS or SATA). Supports Intel® Server Board S5000PSL and Intel® Server Board S5000XSL board families. No power cord included. |
| SC5299BRPNA | 881190 | 00735858182942 | 1 | Same as SC5299BRP with North American power cord. |

Production Spares and Accessories

| Product Code | MM# | UPC | Qty. | Description |
|--------------|--------|--------------------|----------|--|
| | | | Included | |
| AXX6DRV3GEXP | 877235 | 00735858180283 | 1 | SC5400/SC5299 6-drive hot-swap, expander, SATA/SAS backplane assembly. Requires two SAS ports from baseboard, ROMB card, or RAID card and is compatible with SAS or SATA 3.5-inch hard drives. Includes: backplane board, six drive carriers, two Data cables, 6-drive bay, IPMB cable, common installation guide, and SATA/SAS configuration label. |
| AXX4DRV3GEXP | 877236 | 00735858180290 | 1 | SC5400 4-drive hot-swap, expander, SATA/SAS backplane assembly. Requires two SAS ports from baseboard, ROMB card, or RAID card and is compatible with SAS or SATA 3.5-inch hard drives. Includes: Backplane board, four drive carriers, two data cables, 4-drive bay, IPMB cable, common installation guide, and SATA/SAS configuration label. Not supported in Intel® Server Chassis SC5400BASE. |
| AXX6DRV3G | 877237 | 00735858180306 | 1 | Intel® Server Chassis SC5400 / SC5299-E 6-drive hotswap, non-expanded, SATA/SAS supported backplane assembly. Requires six SAS ports from RAID card for SAS (or SATA) 3.5-inch hard drive support or six SATA ports from baseboard or RAID card for SATA 3.5-inch hard drive support. Includes: Backplane board, six drive carriers, six data cables, 6-drive bay, IPMB cable, SES cable and SGPIO cable, common installation guide, and SATA/SAS configuration label. Not supported with S5000PSLROMB or the SRCSAS144E RAID card. |
| AXX4DRV3G | 877238 | 00735858180313 | 1 | Intel® Server Chassis SC5400 4-drive hot-swap, non-expanded, SATA/SAS supported backplane assembly. Requires four SAS ports from RAID card for SAS (or SATA) 3.5-inch hard drive support or four SATA ports from baseboard or RAID card for SATA 3.5-inch hard drive support. Includes: Backplane board, four drive carriers, four data cables, 4-drive bay, IPMB cable, SES cable and SGPIO cable, common installation guide, and SATA/SAS configuration label. Not supported with Intel® Server Chassis SC5400BASE, S5000PSLROMB, or the SRCSAS144E RAID card. |
| AXXRMM2 | 888501 | 0073585819240 8 | 1 | Intel® Remote Management Module 2 for Intel® SC5000PSL server board family. Not supported in Intel® S5000XVN workstation board family. |
| FXX830WPSU | 877872 | 00735858180269 | 1 | SC5400LX and SC5400BRP 830-W optional, redundant power supply module. |

| Product Code | MM # | UPC | Qty. Included | Description |
|---------------|------------------|--------------------|------------------|--|
| AXXLCPPED | 879579 | 00735858167956 | 1 | Intel® Local Control Panel (LCD) for SC5400, SC5300, and SC5299 pedestal chassis. Fits in unused 5.25-inch peripheral bay. |
| ARIGRACK | 880511 885459 | 00735858164603 | 1 | SC5400/SC5300 pedestal to rack conversion kit. Includes: hinge cover, rack handles, intrusion switch jumper, new rail kit assembly, rack hardware kit, icon label, and installation guide. |
| ARIGRACKCVR | 880720 | 00735858168496 | 1 | SC5400/SC5300 optional unpainted removable side (top) cover. Can be used in rack conversion mode if unpainted top cover is needed. |
| AXXCMA3U7U | 862119 | 00735858168533 | 1 | Universal 3U though 7U Rack Mode Cable Management Arm (CMA). Requires ARIGRACK. |
| AXXCDUSBFDBRK | 879232 | 0073585818062 7 | 1 | Intel® Server Chassis SC5400 and Intel® Entry Server Chassis SC5299 family: 5.25-inch slim-line CD/DVD/Floppy bracket, hardware kit, interface board, and installation guide. Permits installation of a slim-line floppy (via USB) and slim-line optical drive in one 5.25-inch peripheral bay. (Slim-line optical and floppy drives are not included.) |
| AXXSCD | 885100 | 00735858169271 | 1 | Slim line CD for use with Intel [®] Server Chassis SC5400 adapter AXXCDUSBFDBRK. |
| AXXDVDCDR | 880559 | 00735858164962 | 1 | DVD/CDR slim line drive for SC5300. Supports DVD/CD and CD write. Works with Intel® Server Chassis SC5400 adapter AXXCDUSBFDBRK. |
| ARIG2HSFANKIT | 877868 | 00735858180191 | 1 | Intel® Server Chassis SC5400 hot-swap fan upgrade kittwo pairs of each fan, hot-swap fan cables (four each), installation guide, and label. Adds hot-swap, redundant cooling to Intel® SC5400BRP chassis. |
| ARIG2PMKIT | 878328 | 00735858180207 | 1 | Intel® Server Chassis SC5400 chassis preventive maintenance kit. Includes; front panel board, front panel cable, serial cable, USB cable, (1) 92mm hot-swap fan and plastic housing, (1) 120mm hot-swap fan and plastic housing, four each HS fan wires, (1) fixed 92 mm fan, (1) fixed 120mm fan, bezel intrusion switch, power supply filler panel, two sets (4) 5.25-inch tool-less bay rails, two sets (4) of fixed hard drive bay rails, and (1) IDE cable. |
| APP3HSDBKIT | 882456 | 00735858177450 | 1 | Hot-swap adapter bracket for use with all Intel® Entry Server Chassis SC5299-E and SC5295 chassis. This accessory is required when using the 6 drive SATA/SAS hot-swap drive bays. |

| Product Code | MM # | UPC | Qty. Included | Description |
|---------------|--------|----------------|------------------|--|
| | | | | |
| AXX4SCSIDB | 880536 | 00735858164757 | 1 | 4-drive hot swap SCSI backplane assembly. Includes: Board, 4 drive carriers, SCSI cable, 4-drive bay, I ² C Cable, and common installation guide. |
| AXX6SCSIDB | 856604 | 00735858164764 | 1 | SC5400/SC5299-E 6-drive hot swap SCSI backplane assembly. Includes: Board, six (each) drive carriers, SCSI cable, 6-drive bay, I ² C Cable, and common installation guide (also compatible with SC5299). Note: Requires APP3HSDBKITPP bracket kit when |
| | | | | installing in Intel [®] SC5299 chassis. |
| AXX04HSBPYCBL | 880717 | 00735858169882 | 10 | SC5400 SCSI "Y Cable" with unique lengths for 4 drive and 6 drive bay. Permits cabling two backplanes to one SCSI/RAID channel. |
| APP3RACKIT | 882457 | 00735858177375 | 1 | Rack conversion kit for Intel® SC5295/SC5299-E chassis family. Includes rack rails and hardware for rack installation |
| APP4650WPSU | 878018 | 00735858180375 | 1 | Second redundant 650-W PSU for Intel® SC5299BRP chassis. Optional, second module is required to enable full, hot-swap power redundancy. |
| FXXRIGPKG | 879286 | 00735858180610 | 1 | Packaging spare for Intel® SC5400 chassis family. |
| AXX4FIXDB | 857882 | 00735858164702 | 1 | SC5400/SC5300 cabled 4 drive tool-less drive bay assembly. Includes hardware to mount four additional non-hot-swap drives (for a total of up to 10). |
| ASLIO | 877948 | 00735858180733 | 50 | 50 Pack: I/O Shield for Intel® S5000PSLSATA, S5000 PSLSAS, S5000XSLROMB, SC5400RA, S5000XVNSATA, S5000XVNSAS, BB5000XVNSATA, BB5000XVNSAS, BB5000PSLSATA, BB5000XSLSATA, BB5000PSLSAS and BB5000XSLROMB. (MOQ = 50) |
| FRIG2PDB | 877879 | 00735858180214 | 1 | Intel® SC5400BRP/SC5400LX Power Distribution board, power supply cage, power supply filler panel. You can use this accessory to upgrade the Intel® Server Chassis SC5400BASE to the Intel® Server Chassis SC5400BRP with the purchase of the power supply module FXX830WPSU (two required for hot-swap, redundancy). |

| Product Code | MM # | UPC | Qty. | Description |
|--------------|--------|----------------|----------|---|
| | | | Included | |
| FRIG2HSFANS | 877882 | 00735858180238 | 1 | Intel® SC5400LX hot swap fan spare kit. Includes one 92 mm and one 120 mm hot swap fan. |
| FRIG2FIXFANS | 877885 | 00735858180245 | 1 | Intel® Server Chassis SC5400 fixed fan spare kit. Includes one 92 mm and one 120 mm standalone fans (fixed fans for Intel® Server Chassis SC5400BASE and Intel® Server Chassis SC5400BRP). |
| FXXLPSASCBL | 877903 | 00735858180252 | 1 | Spare SAS "Octopus" cable for use with SAS ROMB card included with S5000PSLROMB and BB5000PSLROMB boards. |
| FXX670WPSU | 877876 | 00735858180276 | 1 | Intel® Server Chassis SC5400BASE and SC5299WS 670-W Power Supply Spare. |
| APP3STDBEZEL | 871862 | 00735858177474 | 1 | Spare bezel with door for SC5295DP/WS/BRP and SC5299-E chassis. |
| FPP4550WPSU | 878012 | 00735858180351 | 1 | Spare 550-W PSU for SC5299DP chassis. |
| FPP4BRPCAGE | 878014 | 00735858180368 | 1 | Spare SC5299BRP redundant power supply cage. Also used to upgrade SC5299DP/WS to redundant power configuration. Requires one (or two) APP4650WPSU to complete the upgrade. Includes power distribution board and filler (for empty module when only one module is installed). See Technical Product Specifications for instructions. |
| FPP4FANKIT4W | 877984 | 00735858180405 | 1 | SC5299-E 4 wire fan kit. Includes (1) 92mm for SC5299WS and (1) 120mm fan for SC5299-E. |
| FPP4PMKIT | 878019 | 00735858180382 | 1 | SC5299-E Preventive maintenance kit includes: (2) Plastic slides from Fixed drive bay (1) CPU Duct (1) Intrusion Switch Assembly (1) USB Cable (1) Plastic fan bracket (1) Front Panel board (new for PP4) (1) Front panel cable (24-pin for PP4) (1) Front Panel Board (New for PP4) (1) Front Panel Board (New for PP4) (1) Power supply adapter Plate (For fixed power supply) (1) Power supply tool-less power supply lock (4) chassis feet (1) Memory PP4 duct (1) 120 MM Fan (4-wire PP4 new fan) (1) 92 MM Fan (4-wire) |

| Product Code | MM # | UPC | Qty. Included | Description |
|-----------------|------------------|----------------|------------------|--|
| | | | | (4) 5; UIDD 5 D1 (|
| | | | | (1) Fixed HDD Fan Plate(1) 92 MM plastic Fan Bracket |
| FXXPP4FPBRD | 877393 | 00735858180399 | 1 | Spare front panel for Intel® SC5299-E chassis. |
| ASLPWRCABLE | 882601 879352 | 00735858182973 | 10 | Converter cable to connect hard drive power connectors to the 2x2 pin Intel [®] Server Chassis S5000PSL and Intel [®] Workstation board S5000XVN connectors. Required for reference chassis that do not provide 2x2 connectors standard. MOQ = 10. |
| FXXIPMBCBL | 878135 | 00735858180085 | 10 | Pack of ten spare IPMB cables. |
| FXXSESCBL | 877945 | 00735858180092 | 10 | Pack of ten spare SES cables used for the Intel® Server Chassis S5000PSL ROMB solution. |
| FXXSGPIOCBL | 877944 | 00735858180108 | 10 | Spare SGPIO cable used for ESB2 RAID to backplane communications. |
| FXX4DRV3GBRD | 879635 | 00735858180917 | 1 | Spare board for AXX4DRV3G (4-drive backplane without an expander). |
| FXX4DRV3GEXPBRD | 879633 | 00735858180931 | 1 | Spare board for AXX4DRV3GEXP (4-drive backplane with an expander). |
| FXX6DRV3GBRD | 879634 | 00735858180924 | 1 | Spare board for AXX6DRV3G (6-drive backplane without an expander). |
| FXX4SCSIBRD | 880547 | 00735858164740 | 1 | Intel® Server Chassis SC5400 4-Drive SCSI Backplane Board only. |
| FXX6SCSIBRD | 880512 | 00735858164733 | 1 | Intel® Server Chassis SC5400 / SC5299 6 Drive SCSI Backplane Board only. |
| FXX6DRV3GEXPBRD | 879632 | 00735858180948 | 1 | Spare board for AXX6DRV3GEXP (6-drive backplane with an expander). |
| AXXFHDDBRK | 868171 | 00735858172462 | 1 | Intel® Server Chassis SC5400/SC5300 (Base, BRP, or LX) accessory bracket for hard drive. |
| ARIGDLTRAIL | 856600 | 00735858164610 | 1 | Intel® Server Chassis SC5400/SC5300 DLT Accessory Kit - left and right rails (ten Pack) Permits mounting a full-height 5.25-inch peripheral (for example, DLT tape drive) in two half-height bays. |

| Product Code | MM # | UPC | Qty. Included | Description |
|---------------|--------|----------------|------------------|--|
| ARIGBEZPNL | 860750 | 00735858168489 | 10 | Intel® Server Chassis SC5400/SC5300 bezel branding panels- (1) upper and (1) lower bezel customization panel (10 sets) |
| FXX10DVCARBLK | 880265 | 00735858181938 | 10 | Hot swap drive carrier spare with black baffle. MOQ = 10 |
| FPWRCABLENA | 879287 | 00735858180740 | 1 | North America Power cable for Intel® SC5400 family of chassis. Note: This power cable is NOT the same cable as Intel® SC5300 or Intel® SC5295/5299 chassis families. |
| PWRCABLEUS | 816324 | 00735858162883 | 1 | Spare North American power cable for Intel® SC5300, SC5295, and SC5299 chassis families. Intel® SC5400 Chassis families must use PPWRCABLENA. |
| AXX6FDSCSIFAN | 886578 | 00735858189644 | 1 | Intel® Server Chassis SC5299-E fixed drive bay SCSI cooling fan. Required for proper cooling of SCSI drives in the standard fixed drive bay of the SC5299DP/WS/BRP chassis. Not required for hotswap drive bays. |

Production RAID Products

| Product Code | MM # | UPC | MOQ | Description |
|----------------|--------|----------------|-----|--|
| FXXSROMBSAS18E | 878959 | 00735858180450 | 5 | Spare ROMB Card for S5000PSLROMB SKU only. Not supported in S5000PSLSAS, S5000PSLSATA, S5000XVNSATA or S5000XVNSAS. |
| AXXRAKSW5 | 878958 | 00735858181860 | 5 | Intel® RAID Activation Key AXXRAKSW5 to enable SAS and/or SATA Software RAID 5 on S5000PSL, S5000XSL, S5000XVN, and S5000VSA board families. |
| AXXRAK18E | 877661 | 00735858180443 | 5 | Intel® RAID Activation Key - Enables full intelligent RAID on Motherboard (ROMB) solution on selected Intel® Server boards engineered around the Intel® 80333 IP at 500 MHz. |
| | | | | Requires a 256MB-1GB DDR2-400 ECC DIMM purchased separately. |
| | | | | For use with the S5000PSLROMB and BB5000PSLROMB SKUs. Not supported in S5000PSLSAS, S5000PSLSATA, S5000XVNSATA, or S5000XVNSAS. |

| Product Code | MM # | UPC | MOQ | Description |
|--------------|--------|----------------|-----|---|
| SRCSAS18E | 879066 | 00735858178143 | 5 | Intel® RAID Controller SRCSAS18E (Parowan) – PCIe x8, 8P SAS RAID Controller - Intel® 80333 IOP at 500 MHz, 256 MB DDR2 ECC DIMM. |
| SRCSATAWB | 892456 | 00735858196420 | 5 | Intel® RAID Controller SRCSATAWB (Willapa Bay) = PCIe x4, 8 port SATA RAID Controller, 128MB embedded memory, 16 physical devices, >8 requires expander backplane. Includes two internal cables, Quick Start User's Guide, |
| | | | | and CD-ROM with technical documentation and software. RoHS Compliant. |
| SRCSASRB | 892598 | 00735858196437 | 5 | Intel® RAID Controller SRCSASRB (Rocky Butte) - PCle x4, 8P SAS RAID Controller, and 256MB embedded memory. RoHS Compliant. |
| SRCSASJV | 892602 | 00735858196444 | 5 | Intel® RAID Controller SRCSASJV (Jordan Valley) - PCIe x8, 8P SAS RAID Controller with Mux (ports can be configured as internal or external), ships with 51 2MB DIMM, and supports up to 1 GB DDR2 DIMM. RoHS Compliant. |
| | | | | Note: SRCSASJV supports either the RAID Smart Battery (AXXRSBBU3) or RAID Portable Cache Module (AXXRPCM3). Using both the AXXRSBBU3 and AXXRPCM3 is not supported. |
| SRCSAS144E | 883470 | 00735858182621 | 5 | Intel® RAID controller SRCSAS144E – PCIe x4, 8P (4 int/4 ext) SAS RAID Controller – Intel® 80333 IOP at 500 MHz, and 128 MB embedded memory. RoHS Compliant. |
| SRCS28X | 879072 | 00735858171625 | 5 | PCI-X 64/133MHz, eight port SATA II RAID controller. |
| AXXRPCM2 | 879067 | 00735858178150 | 5 | Intel® Portable Cache Module AXXRPCM2 for use with SRCSAS18E – Combines 256 MB memory DIMM and battery; up to 72 hours retention. |
| AXXRPCM3 | 891156 | 00735858197854 | 5 | Intel® Portable Cache Module AXXRPCM3 for use with SRCSASJV – Combines 256 MB DDR2 memory DIMM and battery; up to 72 hours retention. RoHS Compliant. |
| AXXRSBBU3 | 883471 | 00735858181853 | 5 | Intelligent Battery Backup module for use with the Intel® RAID controller SRCSAS144E, |
| | | | | S5000PSLROMB/S5000PSLROMBR SKUs, and SRCSASJV. Provides up to 72 hours of cache memory retention (depending on memory capacity and the number of memory components on the DIMM to support the capacity). |

| Product Code | MM # | UPC | MOQ | Description |
|--------------|--------|----------------|-----|--|
| AXXRSBBU4 | 891157 | 00735858194518 | 5 | Intelligent Battery Backup module for use with the Intel® RAID controller SRCSATAWB and SRCSASRB. Provides up to 72 hours of cache memory retention. RoHS Compliant. |
| AXXRIBBU1 | 879073 | 00735858171649 | 5 | Battery Backup Unit for use with SRCS28X. RoHS compliant. |

MOQ = Minimum Order Quantity.

VMware vSphere* Virtualization Software Configuration Guide for vSphere* SKUs

Product Descriptions – Overview

VMware vSphere* software is now available when ordering an Intel® Server Board or Intel® Server System. Customers can only order these SKUs at the time they are ordering an Intel® Server Board or Intel® Server System. These SKUs cannot be ordered individually. The number of VMware vSphere SKU purchase has to coincide with number of system or boards purchased. Example: Order 10 boards – you can order 10 VMware SKUs. Customers will need to join VMware System Builder Program to get sales support from VMware. For support information please visit: <a href="http://www.vmware.com/partners

VMware vSphere* and vCenter* Server SKUs

The following VMware vSphere SKUs are offered when purchasing a qualifying Intel® Server Board or Intel® Server System. Each SKU contains a software product activation code for user to enter to download software and install. As directed on the certificate, the end user must register the product activation code with VMware at http://www.vmware.com/code/intel within 30 days to access VMware Software, Support and Subscription Services.

VMware vSphere* and vCenter* Server SKUs

Essentials

This license activation code gives the user VMware vSphere* 4 Essentials Bundle for 3 hosts (Max 2 processors per host and 6 cores per processor), with 1 year VMware Subscription.

Essentials Plus

This license activation code gives the user VMware vSphere* 4 Essentials Plus Bundle for 3 hosts (Max 2 processors per host and 6 cores per processor), with 1 year VMware Gold Support and Subscription.

Standard

This license activation code gives the user VMware vSphere* 4 Standard for 1 Processor (Max 6 cores per CPU), with 1 year VMware Gold Support and Subscription.

Advanced

This license activation code gives the user VMware vSphere* 4 Advanced for 1 Processor (Max 12 cores per CPU), with 1 year VMware Gold Support and Subscription.

• Enterprise Plus

This license activation code gives the user VMware vSphere* 4 Enterprise Plus for 1 Processor (Max 12 cores per CPU), with 1 year VMware Gold Support and Subscription.

VMware vCenter* Server Standard for vSphere*

This license activation code gives the user VMware vCenter* Server 4 Standard for vSphere* (Includes Orchestrator and Linked Mode), with 1 year VMware Gold Support and Subscription.

VMware vSphere* and VMware vCenter* Standard – Order Codes:

| Product Code | ММ | UPC | MOQ | Description |
|--------------|--------|--------------|-----|---|
| VMW4ESS | 904791 | 735858212724 | 1 | Software license activation code certificate for VMware vSphere* 4 Essentials Bundle for 3 hosts (Max 2 CPUs per host and 6 cores per CPU) with 1 year VMware Subscription. |
| VMW4ESSPLUS | 904792 | 735858212731 | 1 | Software license activation code certificate for VMware vSphere* 4 Essentials Plus Bundle for 3 hosts (Max 2 CPUs per host and 6 cores per CPU) with 1 year VMware Gold Support and Subscription. |
| VMW4STD | 904793 | 735858212748 | 1 | Software license activation code certificate for VMware vSphere* 4 Standard for 1 Processor (Max 6 cores per CPU) with 1 year VMware Gold Support and Subscription. |
| VMW4ADV | 904797 | 735858212755 | 1 | Software license activation code certificate for VMware vSphere* 4 Advanced for 1 Processor (Max 12 cores per CPU) with 1 year VMware Gold Support and Subscription. |
| VMW4ENTPLUS | 904800 | 735858212762 | 1 | Software license activation code certificate for VMware vSphere* 4 Enterprise Plus for 1 Processor (Max 12 cores per CPU) with 1 year VMware Gold Support and Subscription. |
| VMWVCSTD | 904801 | 735858212779 | 1 | Software license activation code certificate for VMware vCenter* Server 4 Standard (includes Orchestrator and Linked Mode) with 1 year VMware Gold Support and Subscription. |

End of Configuration Guide