# Indigenous uses of medicinal plants in North Garo Hills, Meghalaya, NE India

Sharma M.\*, Sharma C.L. and Marak, P.N.

Wood Science and Forest Products Laboratory, Department of Forestry, North Eastern Regional Institute of Science and Technology, Nirjuli-791 109, Arunachal Pradesh, INDIA

Available online at: www.isca.in, www.isca.me

Received 23<sup>rd</sup> October 2013, revised 10<sup>th</sup> January 2014, accepted 10<sup>th</sup> March 2014

## **Abstract**

The present study was conducted to highlight the indigenous uses of medicinal plants by Garo tribe in North Garo Hills, Meghalaya. Villagers and traditional healers (Ojhas) were consulted to gather information on medicinal plants. In the present study a total of 66 medicinal plants belonging to 61 genera and 40 families were documented and information on local names, scientific names, family, habit, plant parts used and medicinal uses of these plants were also given. Trees were the main sources of medicinal plants followed by shrubs, climbers and herbs. The recorded plant species were used for common ailments like headache, stomach problems, cold, cough and fever, jaundice, skin diseases, blood pressure and epilepsy etc. Bark and leaves were mostly used plant parts, followed by roots, fruits and seeds for curing diseases. The recorded plants were consumed orally in the form of juice or decoction. It was also observed that knowledge of medicinal plants was confined only to elder people and traditional healers (ojhas) and source of extraction of these valuable resources were nearby forests.

**Keywords:** Garo tribe, medicinal plants, indigenous uses, bark, trees.

### Introduction

India is rich in its biological resources and considered as one of 17 mega biodiversity countries of the world. The Eastern Himalayas, Western Ghats and Indo-Burma Region are the concentrated hotspots of India. Presently, it has rich vegetation of more than 45,000 plant species of which 15,000-20,000 plants have medicinal values. Out of these only 7000-7500 plants are used for medicinal purpose by traditional communities<sup>1,2</sup>. The report of World Health Organization shows that 80% of world population still depend on traditional medicines as they are efficient, safe, cost effective, affordable and easily accessible by the poor.

North-East India is comprised of eight states namely Arunachal Pradesh, Assam, Manipur, Meghalaya, Mizoram, Nagaland, Tripura and Sikkim and supports 50% of India's biodiversity<sup>1</sup>. In addition, this region is also a home of 130 major tribal communities<sup>3</sup>. Meghalaya, the abode of clouds, is one of eight sister states of NE India. It is bounded by Assam on north and north-east and Bangladesh on south and south-west. It has geographical area of 22,429 km<sup>2</sup> with 9,496 km<sup>2</sup> as recorded forest area<sup>4</sup>. In terms of tribal composition, Garo Hills, Khasi Hills and Jaintia Hills are three main regions of Meghalaya. Garo tribe comprises the second largest population of tribes after khasi and belongs to Tibeto-Burman sub family of Tibet Chinese linguistic group. While, Khasi and Jaintia tribe belong to Monkhemer culture of Austoic dialect<sup>3</sup>. Meghalaya is rich in its floral diversity and contributes about 18% of total flora of country. There are about 3128 species of flowering plants in the state of which 40% of total flora of state is endemic<sup>5</sup>. As per the report of state level Planning Commission, Meghalaya is endowed with 850 medicinal plants, of which 377 species are used by majority of people for their primary health care needs<sup>6</sup>. The indigenous people have vast knowledge of their plant resources as medicines and have been using over the years. The available literature reveals that a very few studies have been conducted on medicinal uses of plants from Garo Hills<sup>7</sup>. Therefore, the present work is an attempt to document the information on indigenous medicinal uses of plants by Garo tribe of North Garo hills.

#### **Material and Methods**

**Study site:** The present study was carried out in Block Bajengdoba of North Garo Hills district of Meghalaya. The geographical co-ordinates of this district are 25°55′0″ North and 90°31′0″ East. It is bounded by Assam on north, East Garo Hills on south, West Khasi Hills on east and West Garo Hills on west side (Figure-1). Three villages namely Omorful, Torikha and Upper Bajengdoba dominated by Garo tribes were selected for the present study.

**Survey and data analysis:** The survey was conducted in selected villages with suitable questionnaires. Information on local names of plants, uses of plants and plant parts used were collected through personal interviews among villagers of all age group (except below 18 years) without any gender distinction. Special attention was paid to record information from elder people and traditional healers (Ojhas) having immense knowledge of plants in local dialect and well versed with their use.



Figure -1 Location Map of Bajengdoba Block showing study area in North Garo Hills District of Meghalaya

The plants were observed in natural habitat with the help of villagers and their photographs were taken. Plant parts were also collected and pressed for herbarium preparation. These were identified by authors, faculty, Department of Forestry, NERIST and by consulting existing literature<sup>8,9</sup>. A random sampling technique was used and a total of 60 questionnaires were distributed among men and women.

# **Results and Discussion**

A total of 66 medicinal plants having 61 genera and 40 families are recorded in the present work. The information on scientific names, local names, families, habits, plant parts used and therapeutic uses of recorded plants are given alphabetically in table 1 and the photographs of some plants are given in figure 2-28.

Res. J. Recent. Sci.

Table-1 List of medicinal plants used against various ailments by villagers and traditional healers of North Garo Hills, Meghalaya

| Scientific Name                            | Local Name    | Family           | Habit   | Part Used   | Ailments                                       |
|--|---------------|------------------|---------|---|--|
| Aegle marmelos (Linn.) Corr                | Sempri        | Rutaceae         | Tree    | Leaves, Bark                                      | Gastric problem, dysentery                     |
| Allbizia odoratissima (Linn. f.) Benth     | Siso          | Fabaceae         | Tree    | Bark  | Headache, dizziness                            |
| Alstonia scholaris (Linn.) R. Br.          | Sokson        | Apocynaceae      | Tree    | Leaves, Bark                                      | Fever, epilepsy and respiratory diseases       |
| Anacardium occidentale Linn.               | Cashewnut     | Anacardiaceae    | Tree    | Bark, Fruit and<br>Leaves                         | Inflammation, urinary disorder                 |
| Annona squamosa L.                         | Ata bol       | Anonacaeae       | Tree    | Bark, Leaves,<br>Roots, Unripe<br>fruits and Seed | Indigestion                                    |
| Antidesma acidum Retz.                     | Arobakh       | Euphorbiaceae    | Tree    | Leaves  | Blood pressure                                 |
| Aristolochia clematitis L.                 | Esamul        | Aristolochiaceae | Climber | Leaves, Roots                                     | Snakebite                                      |
| Artocarpus gomezianus Wall. Ex.Trecul      | Armu          | Moraceae         | Tree    | Bark  | Headache, dizziness                            |
| Bauhinia variegata L.                      | Megong        | Fabaceae         | Tree    | Leaves  | Blood pressure                                 |
| Bombax ceiba L.                            | Bolchu        | Bombaceae        | Tree    | Leaves  | Diarrhoea                                      |
| Bridelia retusa Spreng.                    | Khasi         | Euphorbiaceae    | Tree    | Bark and Fruit juice                              | Wound healing and earache                      |
| Calotropis procera (Linn.) R. Br.          | Memangtebrong | Apocyanaceae     | Shrub   | Bark, Leaves,<br>Roots, Latexand<br>Flower        | Paralysis, leprosy, skin<br>diseases and cough |
| Carica papaya L.                           | Modipol       | Caricaceae       | Tree    | Root, Latex and<br>Seed                           | Dogbite, earache                               |
| Cassia fistula L.                          | Snaru         | Fabaceae         | Tree    | Bark  | Stomach pain                                   |
| Cestrum nocturnum L.                       | Gamini        | Solanaceae       | Shrub   | Bark , Leaves                                     | Toothache and headache                         |
| Cinnamomum tamala Fr. Nees                 | Tejpatta      | Lauraceae        | Tree    | Bark  | Urinary disorder                               |
| Cissus quadrangularis L.                   | Haljora       | Vitaceae         | Climber | Whole plant                                       | Sprain and piles                               |
| Clerodendrum glandulosum Coleb.            | Dongam        | Verbanaceae      | Shrub   | Leaves  | Blood pressure                                 |
| Crataeva nurvala Buch. Ham.                | Jongchia      | Oleaceae         | Tree    | Bark, Leaves                                      | Skin disease and toothache                     |
| Crecentia cujete L.                        | Rutdibol      | Bignoniaceae     | Tree    | Bark  | Headache                                       |
| Cuscuta reflexa Roxb,                      | Dodimit       | Convolvulaceae   | Climber | Leafless stem                                     | Jaundice and headache                          |
| Crypteronia paniculata Blume.              | Mosuginsep    | Crypteroniaceae  | Tree    | Bark, Leaves                                      | Snake bite and wound healing                   |
| Derris robusta (Roxb. Ex DC.) Benth.       | Kakharu       | Fabaceae         | Tree    | Leaves  | Headache                                       |
| Dillenia indica Linn.                      | Tedike        | Dilleniaceae     | Tree    | Bark, Leaves                                      | Diarrhoea                                      |
| DIllenia scabrella Roxb.                   | Agatchi       | Dilleniaceae     | Tree    | Bark  | Snake bite                                     |
| Drimycarpus racemosus (Roxb.) Hk. f.       | Babari        | Anacardiaceae    | Tree    | Bark, Leaves                                      | Skin diseases                                  |
| Duabanga grandiflora (Roxb.ex DC)<br>Walp. | Bolchim       | Lythraceae       | Tree    | Bark, Leaves,<br>Root and Flower                  | Headache, epilepsy                             |
| Erythrina stricta Linn.                    | Mandal        | Fabaceae         | Tree    | Leaves, Root                                      | Asthama, epilepsy                              |
| Ficus hispida L.                           | Thiwek        | Moraceae         | Tree    | Root  | Dysentary                                      |
| Firminia colorata (Roxb.)R. Br.            | Walgem        | Sterculiaceae    | Tree    | Bark, Leaves                                      | Wound healing                                  |
| Gmelina arborea Roxb.                      | Gambal        | Verbanaceae      | Tree    | Bark, Leaves                                      | Cough, snakebite                               |
| Grevillea robusta A. Cunn,                 | Silver oak    | Proteaceae       | Tree    | Bark, Leaves                                      | Headache, dizziness                            |
| Hibiscus rosa-sinensis word L              | Jova          | Malvaceae        | Shrub   | Flower  | Headache, abortion                             |

| Jatropha curcas L.                            | Banglagash     | Euphorbiaceae  | Shrub   | Stem                                      | Burn                                       |
|---|----------------|----------------|---------|---|--|
| Jatropha gossypiifolia L.                     | Banglagash     | Euphorbiaceae  | Shrub   | Latex                                     | Dysentary                                  |
| Justicia gendarussa Linn.                     | Dojagipe       | Acanthaceae    | Shrub   | Whole Plant                               | Cough,throat infection and sprain          |
| Lagerstroemia parviflora Roxb.                | Sidai          | Lythraceae     | Tree    | Bark, Leaves                              | Skin diseases                              |
| Lagerstroemia speciosa L. Pers.               | Asari          | Lythraceae     | Tree    | Bark, Root                                | Dysentary, Jaundice                        |
| Litchi chinensis Sonn.                        | Letchu         | Sapindaceae    | Tree    | Bark, Root, Seed                          | Stomach and throat pain                    |
| Lygodium japonium Thunb. Ex Murr.             | Ruatip         | Lygodiaceae    | Fern    | Whole Plant                               | Wound healing                              |
| Mangifera indica L.                           | Tekatchu       | Anacardiaceae  | Tree    | Bark, Seed                                | Jaundice and itching                       |
| Macropanax undulatus (Wall ex D. Don)<br>Seem | Sambrong       | Araliaceae     | Tree    | Leaves                                    | Headache                                   |
| Melia azedarach L.                            | Neem           | Meliaceae      | Tree    | Leaves                                    | Fever and stomach pain                     |
| Mikania micrantha H. B. K.                    | Sampangguri    | Asteraceae     | Climber | Leaves                                    | Wound healing                              |
| Mussaenda glabraVahl.                         | Sonarupa       | Rubiaceae      | Shrub   | Flower, Leaves,<br>Root                   | Jaundice, leprosy and fever                |
| Oryza sativa L.                               | Minil          | Poaceae        | Grass   | Stem                                      | Gall bladder stone and urinary disorder    |
| Oroxylum indicum (Linn.) Vent.                | Khiring        | Bignoniaceae   | Tree    | Bark, Flower,<br>Leaves, Root and<br>Seed | Fever and jaundice                         |
| Phlogacanthus thyrsiflorus (Roxb.)Nees        | Ellot          | Acanthaceae    | Shrub   | Bark and Leaves                           | Cough, fever, jaundice and gastric problem |
| Piper betel Linn.                             | Pan            | Piperaceae     | Climber | Leaves                                    | Dysentary                                  |
| Piper longum L.                               | Golmoris       | Piperaceae     | Climber | Fruit                                     | Fever and cough                            |
| Plumbago indica L.                            | Achitragitchak | Plumbaginaceae | Shrub   | Leaves, Root                              | Headache                                   |
| Premna latifolia Roxb.                        | Dukhemi        | Vrebanaceae    | Tree    | Leaves Bark                               | Diabetes                                   |
| Prunus persica Linn.                          | Bispol         | Rosaceae       | Tree    | Leaves                                    | Skin diseases                              |
| Sabia lanceolata Colebr.                      | Madri          | Sabiaceae      | Tree    | Bark, Leaves,<br>Root                     | Epilepsy                                   |
| Sida acuta Burm.                              | Chirotha       | Malvaceae      | Herb    | Bark, Leaves                              | Malaria                                    |
| Spilanthes acmella Murr.                      | Sonapul        | Asteraceae     | Herb    | Stem, Leaves,<br>Flower                   | Toothache                                  |
| Spondias pinnata (L.F.) Kurz                  | Ambarerongtong | Anacardiaceae  | Tree    | Bark                                      | Nasal bleeding                             |
| Sterculia villosa Roxb.                       | Olmak          | Sterculiaceae  | Tree    | Bark                                      | Throat pain                                |
| Tamarindus indica L.                          | Cheeng         | Fabaceae       | Tree    | Leaves, Roots                             | Skin diseases                              |
| Thevetia peruviana (Pers.) K. Schum.          | Ceiling bol    | Apocynaceae    | Tree    | Latex                                     | Cough                                      |
| Terminalia bellerica (Gaerth.) Roxb.          | Chirore        | Combretaceae   | Tree    | Bark, Fruit, Root,<br>Seed                | Headache, Jaundice and gastric problem     |
| Terminalia chebula Retz.                      | Arithak        | Combretaceae   | Tree    | Bark, Fruit                               | Dysentary,                                 |
| Terminalia myriocarpa Heurck. And Muell.      | Rakseng        | Combretaceae   | Tree    | Bark, Root                                | Urinary disorder, heart problem            |
| Tinospora cordifolia (Willd.) Miers           | Dumandal       | Menispermaceae | Climber | Stem                                      | Urinary disorder                           |
| Vitex glabrata R. Br.                         | Bandi-kuri     | Verbanaceae    | Tree    | Bark, Leaves                              | Inflammation                               |
| Ziziphus jujuba Lam.                          | Kangkil        | Rhamanaceae    | Tree    | Bark                                      | Cough, tuberculosis                        |






Figure-11 Cuscuta reflexaRoxb,



Figure-12 Dillenia indica Linn.



Figure-13 Derris robusta (Roxb. Ex DC.) Benth



Figure-14 Drimycarpus racemosus (Roxb.) Hk.



Figure-15 Lagerstroemia speciosaL. Pers.



Figure-16 Lygodium japonium Thunb. Ex Murr.



Figure-17 Melia azedarach L.



Figure-18 Mikania micrantha H. B. K.



Figure-19 Oroxylum indicum (Linn.) Vent.





Figure-21
Sabia lanceolata Colebr.

Figure-22

Sida acuta Burm







Figure-23
Spilanthes acmellaMurr.

Spondias pinnata (L. F.) Kurz

Figure-25

Thevetia peruviana (Pers.) K.
Schum.







Figure-26

Terminalia myriocarpa (Heurck.)

And Muell.

Figure-27

Tinospora cordifolia (Willd.) Miers

Figure-28

Ziziphus jujuba Lam

Vol. 3(ISC-2013), 137-146 (2014)

Trees are the main sources of medicines followed by shrubs, climbers, herbs, grasses and ferns (figure-29). The present study shows that almost all plant parts are used as medicine. The most used plant parts for curing diseases are bark followed by leaves, roots, fruits, seeds, latex, flowers and stems (figure-30). The maximum utilization of bark and leaves may be due to presence of more active chemical compounds in them. These plants are used to cure number of diseases ranging from stomach problem to dog bite. Even the plants are used to cure epilepsy, jaundice, diabetes, gall bladder stones etc. Maximum number of plants are used for curing ailments like stomach problem (dysentery, diarrhoea and gastric problem), headache and dizziness while minimum number of plants are used to cure diabetes, epilepsy and gall bladder stone which are included together in 'others' category (figure-31). It is observed that a single plant may be used to cure many diseases such as Carica papaya and Calotropis procera. Similarly, different plants can be used to cure one ailment. The bark of Artocarpus gomezianus is boiled together with the barks of Shorea robusta, Ziziphus jujuba and Cassia fistula to cure headache and dizziness.

The frequent use of *Mikania micrantha* for wound healing, *Cuscuta reflexa* for headache, jaundice and *Spilanthes acmella* for toothache reflects the long conserved indigenous knowledge of Garo tribe for weeds. Majority of medicinal plants are consumed in the form of juice or decoction by boiling with

water and rarely in paste or powder form. It was observed that sometimes the honey, seeds of *Amomum eletaria* and leaves of *Cinnamomum tamala* are added in decoction which shows their innovative ideas to improve the taste and aroma of bitter and tasteless decoction for consumption.

During survey, it is also observed that younger generation does not have any knowledge about medicinal plants due to their inclination towards allopathic system of medicine. The old people above 55 years of age are quite familiar with these plants and use them for curing common diseases like cold, cough, fever, headache etc. Traditional healers are consulted in case of serious ailments like gall bladder stone, epilepsy, heart problem etc. They maintain secrecy in preparation of medicine and prefer to collect the desired plant parts from wild. Butdue to over exploitation of these valuable resources, there is tremendous pressure on some of the plant species which is resulting in reduction of their population. It is, therefore extremely essential to cultivate and conserve these plant species in their environment and to conserve the indigenous knowledge of Garo tribe for curing various diseases. In addition, there is an urgent need to take up phytochemical studies for analysis of active ingredients present in documented plants which may justify scientifically the indigenous knowledge for the welfare of local people.

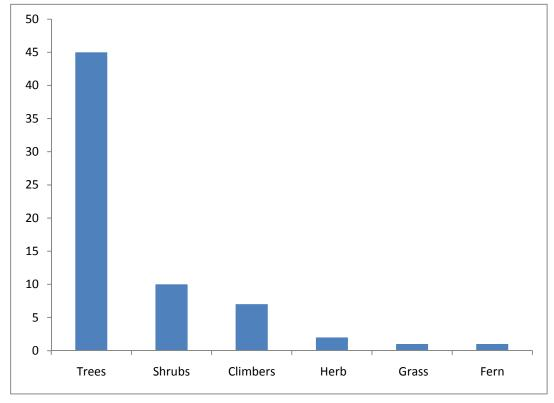


Figure-29
Bar diagram showing number of plant species habit wise used for medicinal purposes

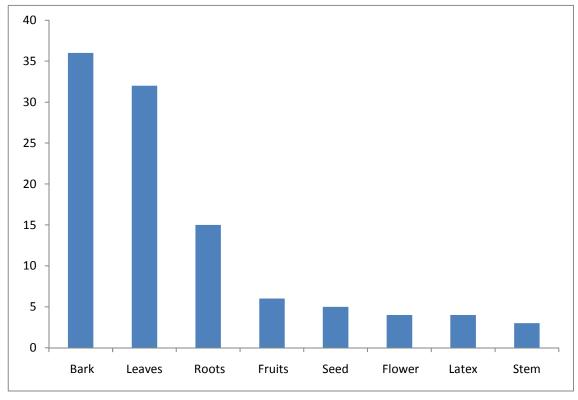


Figure-30 Bar diagram showing plant parts used for medicines

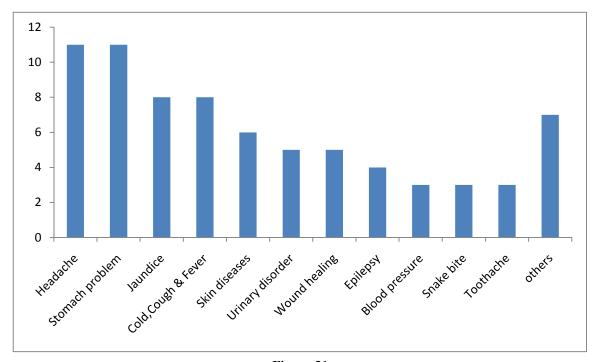


Figure-31
Bar diagram showing number of plant species used for various ailments

Res. J. Recent. Sci.

# Conclusion

The present study reveals that people of North Garo Hills, Meghalaya have immense knowledge of medicinal plants and rely on them for treatment of common diseases. Trees are the main source of medicinal plants as compared to shrubs and herbs. Relevant information on medicinal plants is held by traditional healers. Younger generation is least concerned about their uses because of their inclination towards allopathic medicines. Hence, there is need to motivate younger generation to acquire the knowledge on medicinal uses of plants otherwise it will vanish with time.

#### References

- 1. Mao A.A., Hyniewta T.M. and Sanjappa M., Plant wealth of Northeast India with reference to ethnobotany, *Ind. J. Trad. Know.*, **8** (1), 96-103 (2009)
- **2.** Joy P.P., Thomas J., Mathew S. and Skaria B.P., Medicinal Plants, *KAU*, 211 (**1998**)

- **3.** Dutta B.K. and Dutta P.K., Potential of ethnobotanical studies in North East India: an overview, *Ind. J. Trad. Know.*, **4(1)**,7-14 (**2005**)
- 4. Anonymous, India State of Forest Report, FSI, 286 (2011)
- **5.** Anonymous, State of Environment Report, *Deptt. Env. and For.*, Meghalaya, 75 (2005)
- **6.** www.megforest.gov.in retrieved on 02/10/2013 (2013)
- 7. Dolui A.K., Sharma H.K., Marein T.B. and Lalhriatpuli T.C., Folk herbal remedies from Meghalaya, *Ind. J. Trad. Know.*, 3(3), 358-364 (2004)
- **8.** Bhutani K.K., Herbal wealth of North East India: A pictorial and herbal guide, *Deptt. of Nat. Prod.* S.A.S. Nagar, 400 (2008)
- 9. Haridasan K. and Rao R.R., Forest flora of Meghalaya. Vols. I-II, *Bishen Singh and Mahinder Pal Singh*, Dehradun, 937 (1987)