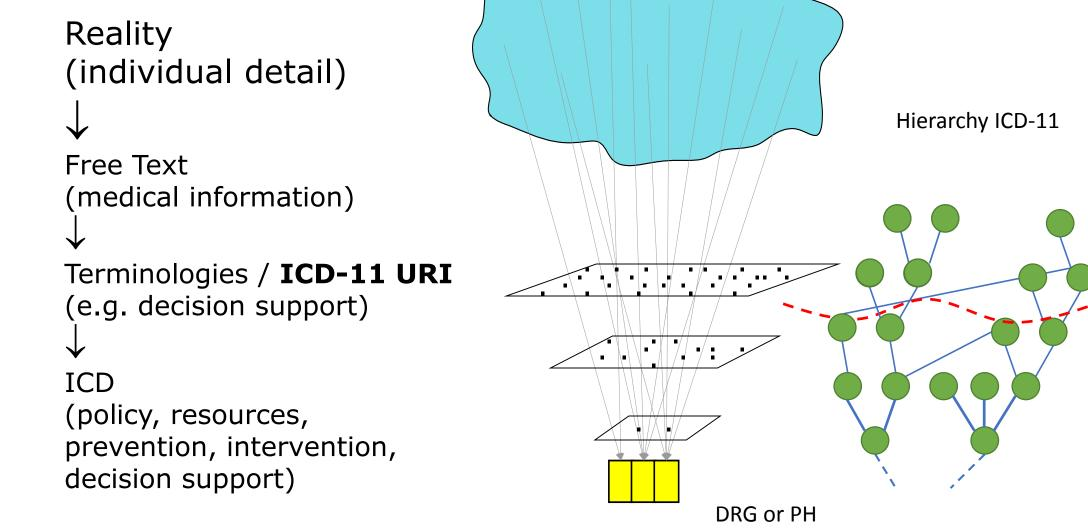
Clinical terms and ICD 11

Family of Classifications

Robert Jakob, WHO

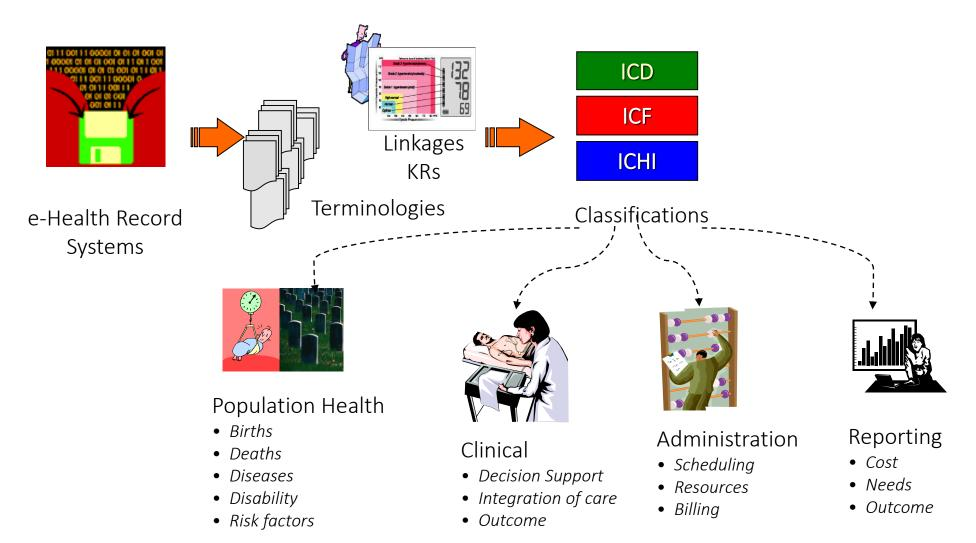
Detail of health information -> Classification



intervention packages

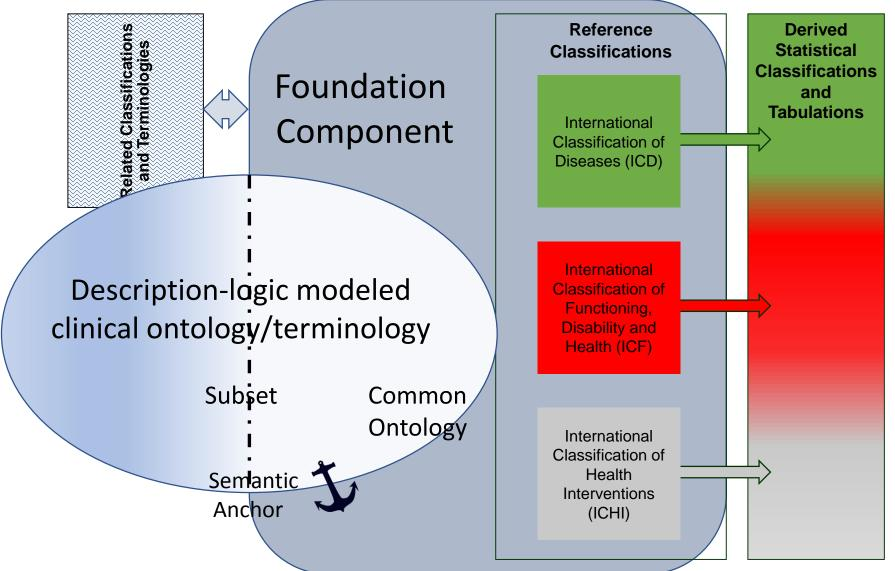


WHO Classifications in HIS & IT





ICD-11 - linked with other information standards



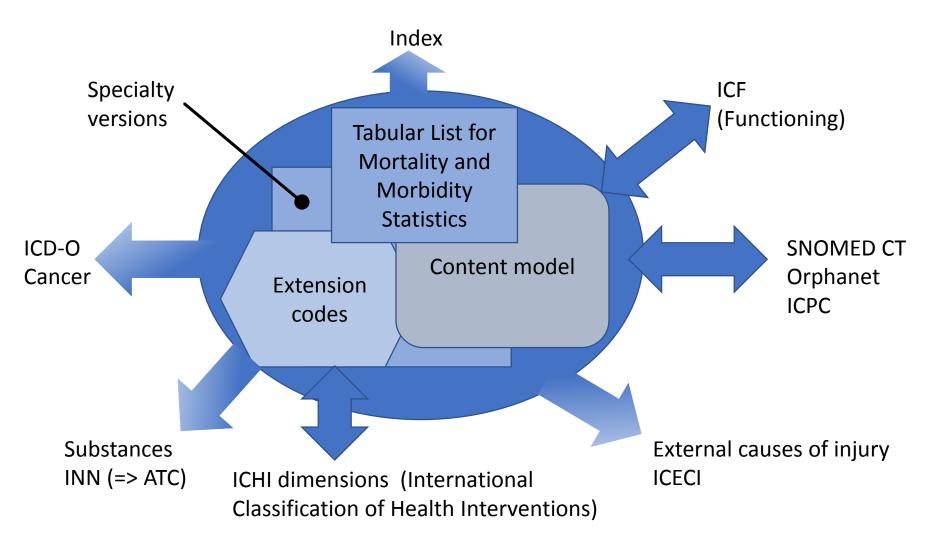


ICD-11

- Foundation shared with other classifications
 - Index
 - Classification ('Volume 1' MMS) categories with ICD codes
 - Relationships
 - Content model
 - Instructions to build linearizations
 - All entities (diseases, external causes ...)
 - Coding with URI
- Reference Guide
 - Explanations
 - Rules
 - Forms



ICD-11 Foundation





Extension codes

Type 1

- Severity
- Temporality (course of the condition)
- Temporality (Time in life)
- Aetiology
- Anatomic detail Topology Anatomic location
- Histopathology
- Biological Indicators
- Consciousness
- External Causes detail
- Injury Specific detail

Type 2

- Main Condition
 - Reason for encounter
 - Reason for admission
 - Main Resource Condition
- Present on Admission
 - Developed after admission
 - Uncertain timing relative to admission
- Provisional diagnosis
- Diagnosis confirmed by...
 - Lab
 - Serology
 - Histology
 - Genetics
 - Imaging –
 - Unspecified means
- Differential Diagnosis



Chapters

- 01 Infectious diseases
- 02 Neoplasms
- 03 Diseases of the blood or blood-forming organs
- 04 Disorders of the immune system
- 05 Endocrine, nutritional and metabolic diseases
- 06 Mental, behavioural or neurodevelopmental disorders
- 07 Sleep-wake disorders
- 08 Diseases of the nervous system
- 09 Diseases of the visual system
- 10 Diseases of the ear or mastoid process
- 11 Diseases of the circulatory system
- 12 Diseases of the respiratory system
- 13 Diseases of the digestive system
- 14 Diseases of the skin
- ... 26



Definition of Disease

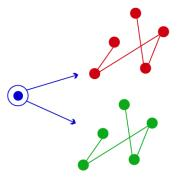
a set of dysfunction(s) in any of the body systems including:

- with a known pattern of signs, symptoms & findings
 - symptomatology manifestations
- probably with an underlying explanatory mechanism
 - etiology

- a distinct pattern of development over time
 - course and outcome
- a known pattern of response to interventions
 - treatment response
- with linkage to underlying genetic factors
 - genotypes, phenotypes and endophenotypes
- with linkage to interacting environmental factors



Classifications 3rd generation Content Model



A structured framework

- Captures the knowledge that underpins the definition of an ICD entity
- Represents ICD entities in a standard way
- Allows computerization
- "parameters" representing different dimensions
- A parameter is expressed using standard terminologies "value set"



Classifications 3rd Generation Content model

1. ICD Concept Title

2. Hierarchy, Type and Use

a)Parents

b)Type

c)Use

3. Textual Definition(s)

a)Description (short) b)Definition (long)

4. Terms

- a) Index Terms
 - 1. Synonyms
 - 2. Inclusion Terms
- b) Exclusion Terms

5.Postcoordination – logical definition

6. Clinical Description

- 1. Body System(s)
- 2. Body Part(s)[Anatomical Site(s)]
- 3. Manifestation Properties
 - 1. Signs & Symptoms
 - 2. Findings
- 4. Causal Properties
- 5. Etiology Type
 - 1. Infection (agents)
 - 2. Injury (mechanisms)
- 6. Risk Factors
- 7. Genomic Characteristics
- 8. Temporal Properties
- 9. Severity Properties
- 10. Functional Properties
- 11. Specific Condition Properties
- 12. Treatment Properties
- 13. Diagnostic Criteria



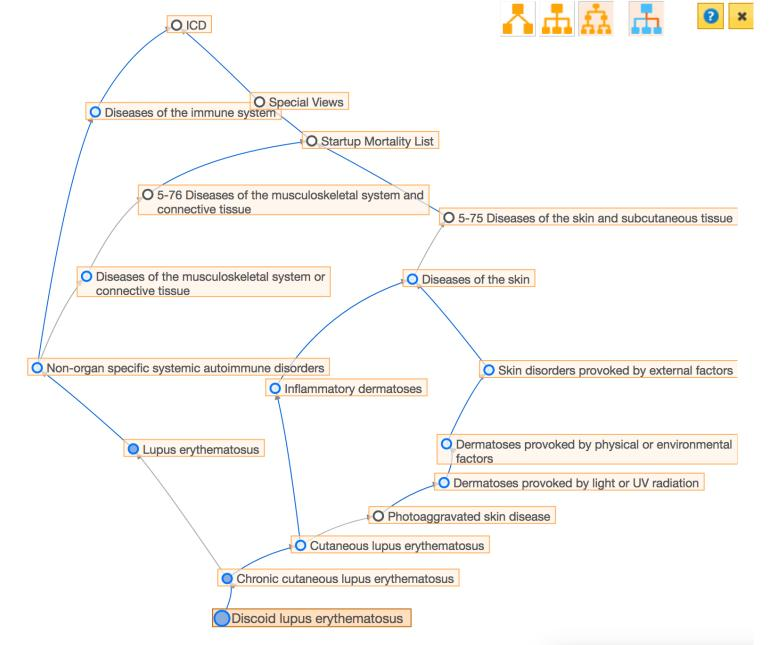
Multiple parenting

ICD-11

- Certain infectious or parasitic diseases
- Neoplasms
- Diseases of the blood or blood-forming organs
- Diseases of the immune system
 - Immunodeficiencies
 - Non-organ specific systemic autoimmune disorders

📕 🔁 🔆

- Lupus erythematosus
 - Systemic lupus erythematosus
 Subacute cutaneous lupus erythematosus
 Drug-induced lupus erythematosus
 - Chronic cutaneous lupus erythematosus
 Discoid lupus erythematosus
 Verrucous lupus erythematosus





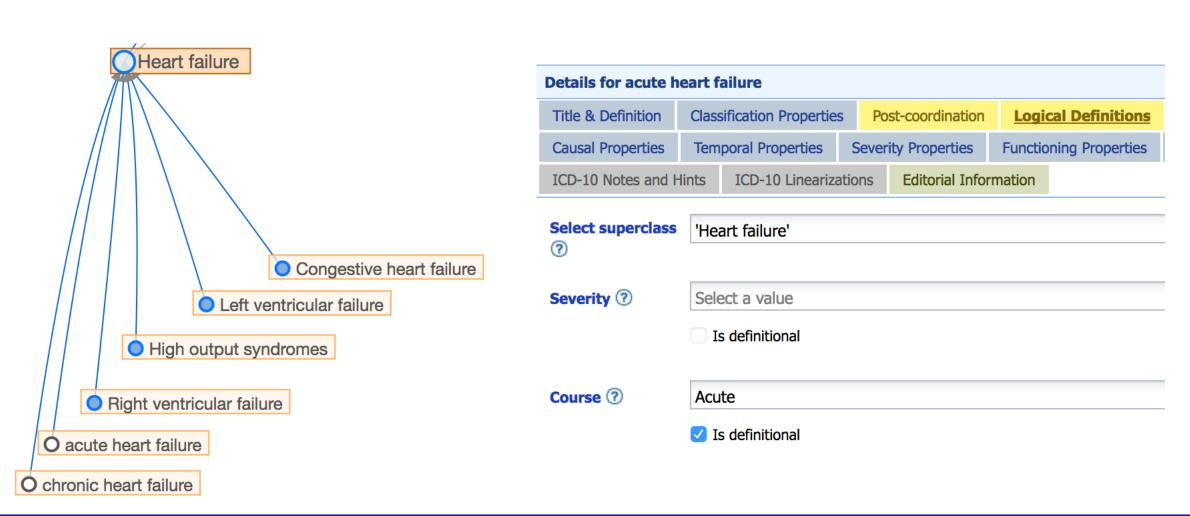
acute heart failure

BD1Z&XT5Racute heart failure 🗮 🕑

BD1Y &X... Other specified heart failure [Acute]

Logical definitions

Related words...





Postcoordination information

Linearization / Use	Severity	Course	Causing Condition
0 Extension Codes			
01 Morbidity	V	V	R

Postcoordination (?)

Add detail to Other specified heart failure

Has causing condition (code also)

Search

Has severity (use additional code, if desired)

XS7A	Stage 1	No limitation of physical act (shortness of breath).	
XS5S	Stage 2	Slight limitation of physical a dyspnoea (shortness of brea	
XS00	Stage 3	Marked limitation of physica dyspnoea.	
XS6G	Stage 4	Unable to carry on any physi undertaken, discomfort incre	
XS99	Unspec	Unspecified Clinical Stage	

Course (use additional code, if desired)

XT5R Acute XT8W Chronic

Has causing condition ✓ Has causing condition Sepsis Heart valve diseases Diseases of the myocardium or cardiac chambers BA01 Hypertensive heart disease BA02 Hypertensive renal disease

- BA80 Coronary atherosclerosis
- 12 Diseases of the respiratory system ►
- Diabetes mellitus
- Overweight, obesity or specific nutrient excesses ►

Post-

axes 🕐

coordination



Classifications – terminologies

- Defined entities (definition of disease)
 - Synonyms
- Relationships
 - Set-subset
 - Cause-manifestation
- Descriptions
 - Postcoordination instructions
 - Information about site etc.
 - Child = parent + x
 - Definition (human formal)



Next

- Use in Al?
- Input from AI?
 - Formal description for clinical criteria
 - Parsing clinical diagnostic elements versus defining diagnostic criteria a priori (e.g. mental health)
 - Formalization

