J. Mater. Environ. Sci., 2023, Volume 14, Issue 03, Page 277-292

Journal of Materials and Environmental Science ISSN: 2028-2508 e-ISSN: 2737-890X CODEN: JMESCN Copyright © 2023, University of Mohammed Premier Oujda Morocco

http://www.jmaterenvironsci.com



First Report on Distribution of Polychaetes (Annelida: Polychaeta) Along the Makran Coast of Pakistan, Northern Arabian Sea

Qadeer Mohammad Ali¹, Quratulan Ahmed^{1,*}, Güley Kurt², Levent Bat³, Shumaila Mubarak¹, Hafsa Qazi¹, Ateeqa Baloch¹, Iqra Shaikh¹, Azizullah Baloch¹, Nosheen Aziz¹, Sudheer Ahmed¹, Abid Ali¹, Iftikhar Ahmed⁴, Asadullah Ghalib⁴

¹ The Marine Reference Collection and Resources Centre, 75270, Karachi, Pakistan
²Sinop University, Faculty of Arts and Sciences, Department of Biology, 57000 Sinop, Türkiye
³Sinop University, Fisheries Faculty, Department of Hydrobiology, 57000, Sinop, Türkiye
⁴Balochistan Fisheries Department, Pakistan
*Corresponding author, Email address: <u>quratulanahmed_ku@yahoo.com</u>

Received 17 Feb 2023, **Revised** 03 Mar 2023, **Accepted** 04 Mar 2023

Keywords:

✓ Polychaetes distribution
 ✓ Makran coast

Citation: Ali Q.M., Ahmed Q., Kurt G., Bat L., Mubarak S., Qazi H., Baloch A., Shaikh I., Baloch A., Aziz N., Ahmed S., Ali A., Ahmed I., Ghalib A. (2023) First Report on Distribution of Polychaetes (Annelida: Polychaeta) Along the Makran Coast of Pakistan, Northern Arabian Sea, J. Mater. Environ. Sci., 14(3), 277-292. Abstract: Polychaetes are one of the most important macro-invertebrate groups in marine benthic communities. These worms play a crucial role in the food web of the trophic system and serve as the primary link between sediment and higher predators. They are demonstrating a wide range of functional diversity as well as apprehension of various environmental conditions also they are one of the best indicators of environmental disturbance among benthic groups. Studies on polychaetes from Pakistan were date back almost over a century but this studies only conducted in coastal areas of Sind specially Karachi coast. Due to the fact of scarcity of polychaete data from Makran coast, the current study is aimed to identify the diversity and their distribution from 7 different designated stations. A total of 15 species have been identified, belonging to the families Amphinomidae, Eunicidae, Lumbrineridae, Nereididae and Polynoidae. The species are described briefly and presented with their microscopic illustrations. The present study is first to describe the diversity of polychaetes from the Makran coast. The speciemens are deposited in the repository of the Marine Reference Collection and Resource Centre, University of Karachi.

1. Introduction

Polychaetas are the most diversified class of segmented worms under the phylum Annelida found in marine ecosystem. They are a major group within the soft bottom macro-invertebrates (Gray and Elliott., 2009) and comprise an abundant and ecologically significant functional component of the coastal ecosystem by constituting 80% to the total macro benthic community (Misra, 1999; Shou et al., 2009). To date, more than 12,000 polychaete species have been recorded (Read and Fauchald, 2020) in which the greatest number of taxa belongs, live in protected habitats such as mud, sand, and rock crevices. Their colors are often bright, and some species are iridescent with a range in length from less than 2 mm (1/8 in.) to 5–10 cm (2 to 4 in.) in length.

In the trophic system, these worms are having a pivotal role in food web and form the central link between the sediment systems and higher predators. They are showing a wide functional diversity and

[✓] Pakistan

adaptation to different environmental conditions (Knox., 1977; Musco., 2012), especially in areas of anthropogenic stress (Gray and Elliott., 2009). Thus, they are often used as surrogates to estimate the state and dynamics of benthic communities (Pocklington and Wells., 1992; Dauvin et al. 2007; Giangrande et al., 2005; Aguado-Giménez et al., 2015; Musco et al., 2009; Soares-Gomes et al., 2012; Attish, 2022; Martins and Barros, 2022). Recent studies have shown polychaetas are used as bioindicator organisms most valuable for the detection of pollution and its status (Mendez and Paez-Osna, 1998; Harlan, 2008; Khan et al., 2017a,b; Bat and Kurt, 2020). Such applications are most effective when knowledge of species diversity is comprehensive (e.g., for the Arabian Seas; Wehe and Fiege, 2002; Dauvin et al., 2003; 2006). Studies on polychaetes from Pakistan were date back almost over a century. Aggarwala (1924), Bindra (1923, 1927), Fauvel (1932, 1953), Aziz (1938), Bhatti and Sufi (1949), Hasan (1960), Ashraf (1968), Ahmad (1969), Ahmad and Ashraf (1973), Ahmad et al., (1982), Habib and Mustaquim (1988), Siddiqui and Mustaquim (1988), Rehana and Mustaquim (1989), Mustaquim (1990, 1991a, 1991b, 1995, 1997, 2000), Swaleh and Mustaquim (1993), Ishaq and Mustaquim (1996), Wehe and Fiege (2002), Rasheed and Mustaquim (2003, 2005), Mushtaq and Mustaquim (2006a; 2006b), Kazmi and Naushaba (2010; 2013), Khanum and Mustaquim (2012), Reuscher and Fiege (2016), Kazmi et al. (2019), Arshad et al. (2019), Moazzam and Moazzam (2019), Khatoon et al. (2020) and Khan et al. (2019, 2022) studied on different aspects of polychaete fauna from Pakistan especially Sind Coast. There are still new species records are being reported frequently from Pakistan. The present study was conducted to understand the polychaete diversity along the Makran coast and deals with 15 species of benthic polychaetes belonging to 5 families under 9 genera along with the systematic account of each species, their distribution and diagnostic characters from 7 stations of Makran coast.

2. Methodology

Specimens were collected during low tide from intertidal zone of 7 designated stations (Figure 1, Table 1) of Makran coast i.e. Taak Beach, Jiwani (25°03'06''N 61°44'35''E); Bandari Beach, Jiwani (25°03'09''N 61°44'36''E); Shamal Bandar, Pasni (25°14'01''N 63°04'32''E); Ras Juddi, Pasni (25°13'25''N 63°30'15''E); Sikhoni, Ormara (25°17'53''N 64°14'40''E); Maadi, Ormara (25°14'51''N 64°22'36''E); Taak, Ormara (25°16'11''N 64°30'21''E) during December 2021 to February 2022. Samples were preserved in 5% formaldehyde and were brought to MRC&RC laboratory. Physico-chemical parameters (water temperature, salinity, and pH) were recorded simultaneously. In the laboratory, benthic materials were sorted and transferred tubes with 70% ethanol. Polychaetas were dissected and examined under the stereo zoom microscope (SMZ 10) for identification. Temporary mounts of parapodia were prepared from III, middle and last tail segments and observed under upright microscope. The specimens are deposited in the repository of the Marine Reference Collection and Resource Centre, University of Karachi.

3. Results

Faunistic analysis of polychaetas collected at seven stations on the coast of the Makran yielded a total of 15 species belonging to 5 families. Among these, familyNereididae consists of 8 species. Amphinonidae, Eunicidae, Polynoidae have 2 species in their families and Lumbrineridae comprises with only one specie. All species are discussed with their distinct features. Parapodia and prostomium illustrations were also given for aid in identification.

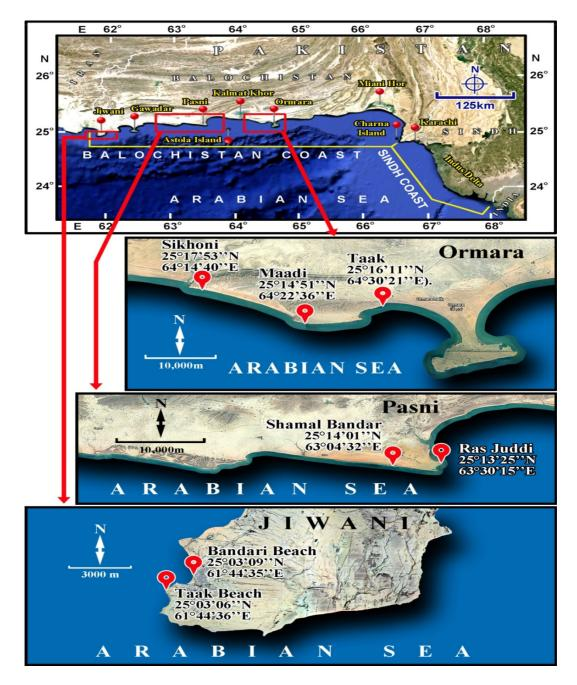


Figure 1. Map of study area

Table 1. Specimens with locality and habitat.

Specimens (Code)	Date	Location/ Coordinates	Habitat
<i>Eurythoe complanata</i> (Pallas, 1766)	04-12-2021;	Ras Juddi(25°13'25''N	Rocky cum
POL-22-MRCC	30-01-2022	63°30'15''E)	sandy
<i>Eurythoe matthaii</i> (Bindra, 1927)	05-12-2021	Sikhoni (25°17'53''N	Rocky cum
POL-10-MRCC		64°14'40''E)	sandy
<i>Lysidice natalensis</i> (Kinberg, 1865) POL-41-MRCC	05-12-2021	1.Sikhoni (25°17'53''N 64°14'40''E); 2.Taak (25°16'11''N 64°30'21''E)	1.Rocky 2.Rocky cum sandy

<i>Marphysa depressa</i> (Schmarda, 1861)	31-01- 2022	Shamal Bandar	Rocky cum
POL-08-MRCC		(25°14'01''N 63°04'32''E)	Sandy
<i>Lumbrineris latreilli (</i> Audouin & Milne Edwards, 1833)	31-01- 2022	Shamal Bandar (25°14'01''N	Rocky cum
POL-29-MRCC		63°04'32''E)	Sandy
Neanthes willeyi (Day, 1934)	05-12-2021	Sikhoni (25°17'53''N	Rocky cum
POL-38-MRCC		64°14'40''E)	sandy
<i>Nereis coutieri</i> (Gravier, 1899)	05-12-2021	Taak	Rocky cum
POL-36-MRCC		(25°16'11''N 64°30'21''E)	Sandy
<i>Nereis persica (</i> Fauvel, 1911)	30-01-2022	Taak Beach, Jiwani	Rocky cum
POL-37-MRCC		(25°03'06''N 61°44'35''E)	Sandy
<i>Perinereis cultrifera</i> (Grube, 1840)	2-02-2022	Taak, Ormara (25°16'11''N	Rocky cum
POL-28-MRCC		64°30'21''E)	Sandy
<i>Perinereis nigropunctata</i> (Horst, 1889)	31-01-2022	Shamal Bandar (25°14'01''N	Rocky cum
POL-03-MRCC		63°04'32''E)	Sandy
<i>Perinereis nuntia (</i> Lamarck, 1818) POL-06-MRCC	31-01-2022	Shamal Bandar (25°14'01''N 63°04'32''E)	Rocky & Sandy
<i>Pseudonereis anomala (</i> Gravier, 1899) POL-39-MRCC	02-12-2021	Bandari Beach (25°03'09''N 61°44'36''E)	Rocky & Sandy
Pseudonereis variegata (Grube, 1857) POL-11-MRCC	02-02-2022	Maadi (25°14'51''N 64°22'36''E)	Rocky cum Sandy
<i>Lepidonotus purpureus</i> (Potts, 1910)	05-12-2021	Sikhoni (25°17'53''N	Rocky cum
POL-24-MRCC;		64°14'40''E)	Sandy
<i>Lepidonotus jacksoni (</i> Kinberg, 1855)	31-01-2022	Shamal Bandar	Rocky cum
POL-40-MRCC		(25°14'01''N 63°04'32''E)	Sandy

Systematic Account

Class POLYCHAETA (Grube, 1850) Subclass ERRANTIA (Audouin& Milne-Edwards,1832) Order AMPHINOMIDA Family AMPHINOMIDAE (Lamarck, 1818) Genus *Eurythoe* (Kinberg, 1857)

1. Eurythoe complanata (Pallas, 1766)

Material Examined:

Catalogued no: POL-22-MRCC; 2 specimens; Length: 5.5 cm; 85 segments; Locality: Ras Juddi, Pasni; Taak, Jiwani.

Diagnostic characteristics:

Body dark orangish, elongated and dorsoventrally flattened. Prostomium with pair of eyes having three antennae. One pair of palps is color pale red with light brown branchia and white chaeta and branchia

commencing on the second segment. Four very conspicuous eyes and caruncle terminating on third or fourth segment, lateral lobes hidden in grooves under the smooth lobe. The caruncle terminates on the anterior part of the fourth setiger. The parapodia are small, notochaeta vary greatly and are long and white with a slender, elongated tip and a few serrations along the cutting edge together with a spur below the serrations (Figure 2; A-D).

Distribution:

Australia and Tropical Indo-Pacific

2. Eurythoe matthaii (Bindra, 1927)

Material Examined:

Catalogued no: POL-10-MRCC; 1 specimen; Length: 12.7 cm; 130 segments; Locality: Sikhoni, Ormara.

Diagnostic characteristics:

Body coloration having light brown. Body Elongated, somewhat rectangular in cross section, becoming enlarged in middle region, then gradually shortened towards posterior end. Dorsal and ventral surfaces of body somewhat flattened. Prostomium subtriangular, rounded anteriorly with two lateral antennae and one median antenna, lateral antennae conical, emerging on anteriodorsal sides of prostomium, Median antenna slender, tapering, with rounded tip, situated between posterior eyes. Parapodia biramous; notopodia and neuropodia distinctly separated, with a dorsal and ventral cirrus; with distinct, irregular annulations; dorsal cirri slender tapering; ventral cirri conical; dorsal cirri longer than ventral cirri on all chaetigers. Harpoon shaped chaetae well developed, reaching the length of the bifid chaetae. Length: 65—110 mm, by 5—8 mm (Figure2; E-H).

Distribution:

Indian Ocean, Tropical West Africa. Order EUNICIDA Family EUNICIDAE (Berthold, 1827) Genus *Lysidice* (Lamarck, 1818)

3. Lysidice natalensis (Kinberg, 1865)

Material Examined:

Catalogued no: POL-41-MRCC; 1 Specimen; Length: 8cm; 138 segments; Locality: Sikhoni;Taak, Ormara.

Diagnostic characteristics:

Body elongated, having light brown coloration. Three antennae. Tentacular cirri absent. Dorsal and ventral cirri. Palps absent. Reniform eyes present, close to the lateral antennae. Anterior margin prostomium bilobed, antennae tapered, as long as the prostomium. Dorsal cirrus is conical. Ventral cirrus rounded in the anterior segments. Acicula black with blunt tips, acicular chaetae are brown, bidentate with small guards (Figure 2; I-K).

Distribution:

South Africa: Western Cape Province, west and south coast to KwaZulu Natal (Type locality Durban), Namibia, and Pakistan.

Genus Marphysa (Quatrefages, 1866)

4. Marphysa depressa (Schmarda, 1861)

Material Examined:

Catalogued no: POL-08-MRCC; 1 specimen, Length: 7.5cm; 96 segments; Locality: Shamal Bandar, Pasni.

Diagnostic characteristics:

Body cylindrical and rounded with dark brown. Two bulbous palps. Five antennae. Two eyes. Tentacular cirri absent. Dorsal cirri elongated, and ventral cirri is short. Prostomium bilobed. Branchia start from tenth to twentieth parapodia as single filament, their number reaches to three to four filaments per parapodium and then decreases gradually to posterior end. Acicula three anteriorly, but reduced to two posteriorly, with pale tips and dark brown to black shafts. Acicular chaetae are bidentate with small guards (Figure 2; L-O).

Distribution:

Indian Ocean, Auckland, New Zealand. Family LUMBRINERIDAE (Schmarda, 1861) Genus *Lumbrineris* (Blainville, 1828)

5. Lumbrineris latreilli (Audouin & Milne Edwards, 1833)

Material Examined:

Catalogued no: POL-29-MRCC; 1 Specimens; Length: 5.5 cm; 123 segments; Locality: Shamal Bandar, Pasni.

Diagnostic Characteristics:

Body coloration having dark brown. Body narrowed anteriorly, long, and thin with numerous segments. Prostomium conical, slightly longer than wide. Parapodium with a short, rounded prechaetal lobe; postchaetal lobe longer, tongue-shaped, projecting obliquely upward in posterior segments (Figure 2; P-S).

Distribution:

Indo-Pacific, Atlantic, Arctic and the Mediterranean Sea. Order PHYLLODOCIDA Family NEREIDIDAE (Blainville, 1818)

Genus Neanthes (Kinberg, 1865)

6. Neanthes willeyi (Day, 1934)

Material Examined:

Catalogued no: POL-38-MRCC; 01 specimen; Length: 4.5 cm; 43 segments; Locality: Sikhoni, Ormara.

Diagnostic characteristics:

Body coloration having dark brown. Prostomium anterior marginentire. One pair of antennae present, paired biarticulated palps with conical palpostyles. Four pairs of longer tentacular cirri reaching backwards to the 7th with distinct cirrophores. Conical paragnaths present on both maxillary and oral rings of pharynx. Anterior parapodia with pointed lobes. Dorsal notopodial ligule present, Neuropodial postchaetal lobe absent or present (Figure 3; A-C).

Distribution:

Australia, New Zealand, Pakistan, Persian Gulf, Suez Canal and Cape of Good Hope. Genus *Nereis* (Linnaeus, 1758)

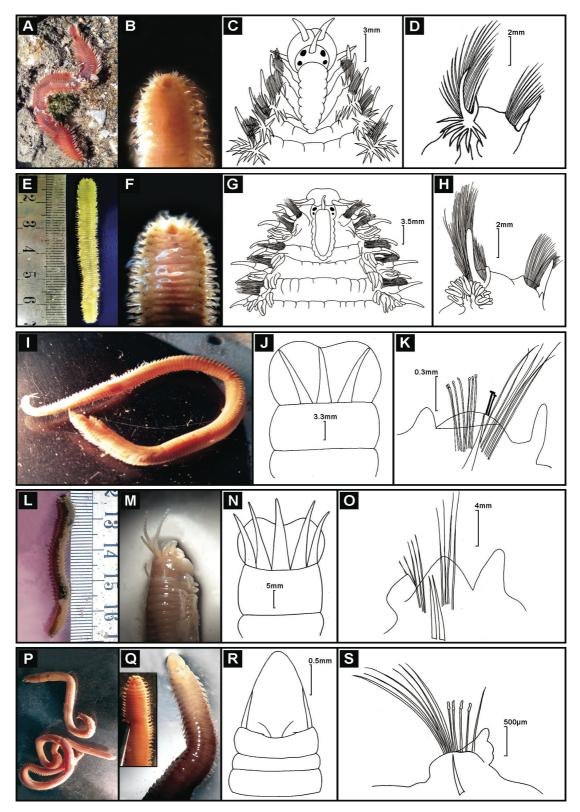


Figure 2. Eurythoe complanata (A-D); Eurthoe mathaii (E-H); Lysidice natalensis (I-K); Marphysa depressa (L-O); Lumbrinereis latreilli (P-S).

7. *Nereis coutieri* (Gravier, 1899) Material Examined: Catalogued no: POL-36-MRCC; 01 specimen; Length: 6.2 cm; 118 segments; Locality: Taak, Ormara

Diagnostic characteristics:

Body coloration having light brown with dark brown pigment on chaetiger. Longest tentacular cirri extending back to chaetiger. All paragnaths are conical. Brown paragnaths in one row. Anterior and mid-body notopodia have two equal, conical pointed ligules, dorsal cirrus longer than dorsal ligule. In posterior notopodia dorsal ligule is expanded into a rounded crest, dorsal cirrus is longer than dorsal ligule. Notochaetae are homogomph spinigers anteriorly and two homogomph falcigers with smooth blades posteriorly (Figure 3; D-F).

Distribution:

Indo-China, Persian Gulf, Red Sea, Suez, Pakistan.

8. Nereis persica (Fauvel, 1911)

Material Examined:

Catalogued no: POL-37-MRCC. 01 specimen, Length: 5.5 cm; 93segemnets; Locality: Taak Beach, Jiwani.

Diagnostic characteristics:

Body coloration having dark brown. Body rounded. Prostomium with entire anterior margin, one pair of antennae, one pair of biarticulated palps with conical palpostyles, and four pairs of tentacular cirri with distinct cirrophores. Paragnaths groups as in posterior notochaetae included one to two dark homogomph falcigers, their blades with two to three blunt teeth (Figure 3; G-I).

Distribution:

Persian Gulf, Arabian Sea, Gulf of Aden, Suez Canal, Red Sea, India, Indo-China, Madagascar and New Caledonia.

Genus Perinereis (Kinberg, 1865)

9. Perinereis cultrifera (Grube, 1840)

Material Examined:

Catalogued no: POL-28-MRCC; 01 specimens; Length: 6 cm; 108segemnets; Locality: Taak, Ormara.

Diagnostic characteristics:

Body coloration having light brown. Prostomium is broadly triangular. Eyes black, antennae one-third if prostomium, longest tentacular cirri extend back to fifth setiger. Tentacular cirri are rather long and slender. Faint transverse pigmented bands on several anterior setigers, otherwise lacking pigmentation patterns. Jaws about five distinct teeth. Notopodia with 2 equal lobes anteriorly. Dorsal cirrus as long as dorsal notopodial ligule anteriorly, anal cirri extend back to about seven setigers. Falcigerschaetae with short blades just like sickle-shaped terminal pieces and posterior feet not modified (Figure 3; J-M).

Distribution:

Indian Ocean, N.E. Atlantic, Mediterranean, N.W. Pacific.

10. *Perinereis nigropunctata* (Horst, 1889) Material Examined: Catalogued no: POL-03-MRCC; 01 specimen; Length: 5 cm; 87segemnets; Locality: Shamal Bandar, Pasni.

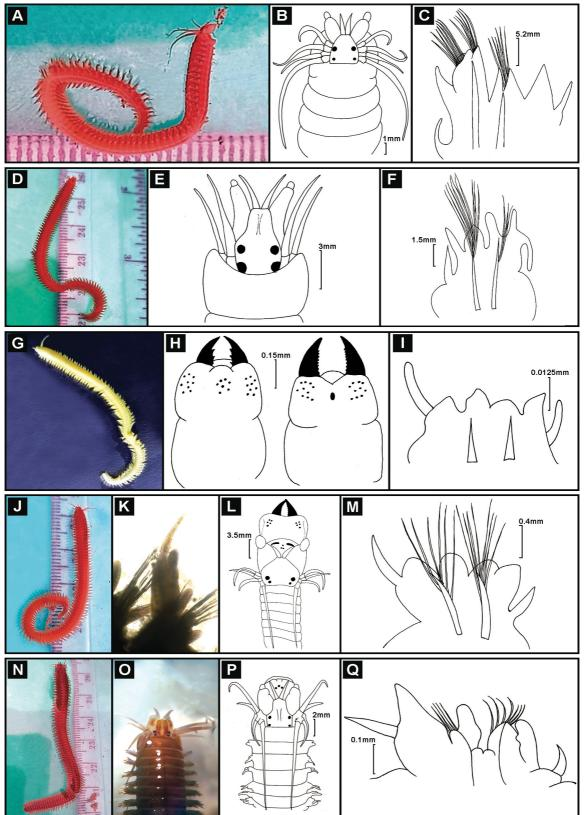


Figure 3. Neanthes willeyi (A-C); Nereis couteri (D-F); Nereis persica (G-I); Perinereis cultrifera (J-M); Perinereis nigropunctata (N-Q).

Diagnostic characteristics:

Body coloration having light brown, streaky pigmentation on dorsal surface. Prostomium with three rows of dark pigments and a V- shaped spot. Tentacular cirri are short. Antennae two short, triangular longest tentacular cirri usually extend to third setiger. Paragnaths conical and transverse. Epitokes with similar body pigmentation and natatory region extending to pygidium but differ in number of prenatatory chaetigers and number modified dorsal and ventral cirri. 1 to 5 ventral cirri on chaetigers (Figure 3; N-Q).

Distribution:

Malayan Peninsula, Nicobar Island, India, Persian Gulf, Madagascar, Mombasa, and Red Sea. 11. *Perinereis nuntia* (Lamarck, 1818)

Material Examined:

Catalogued no: POL-06-MRCC; 01 specimen; Length: 3 cm; 86 segments; Locality: Shamal Bandar, Pasni.

Diagnostic characteristics:

Body coloration having light brown. Prostomium with entire anterior margin.2 pairs of eyes, anterior pair more widely spaced than posterior r pair with 1 pair of antennae. Four pairs of tentacular cirri, each with distinct cirrophores. Tentacles are short and small and distally slender. Dorsal cirri of variable length. Parapodia with dorsal ligules blunt, conical, or tapering. In the posterior feet, the dorsal ligule is enlarged. Parapodia 1 and 2 lacking notochaetae and notoaciculae, Notopodia bilobed from chaetiger 3, dorsal cirrus basally attached. Neuropodia bilobed throughout with ventral cirrus (Figure 4; A-D).

Distribution:

Red Sea and Gulf of Aden. The species is widely recorded throughout the tropical Indo-Pacific, from Thailand, China and Hong Kong to Australia (north of 27°S), and Fiji, but many of these records need critical re-appraisal.

Genus Pseudonereis (Kinberg, 1865)

12. Pseudonereis anomala (Gravier, 1899)

Material Examined:

Catalogued no: POL-39-MRCC; 01 specimens; Length: 6.5 cm; 121segemnets; Locality: Bandari Beach, Jiwani

Diagnostic characteristics:

Dark brown pigmentation on prostomium and body, forming a band at each segment, becoming lighter posteriorly. Prostomium with two antennae and four pairs of tentacular cirri. Two pair of eyes present. Body with up to 30 chaetigers. Anterior parapodia with two equal notopodial lobes and a long dorsal cirrus. Posterior parapodia with the notopodial lobe flattened and elongate with the dorsal cirrus at its obliquely truncate tip. Posterior dorsal falcigerous bristles, with rather short, faintly curved, terminal piece. Aciculae black, two per parapodium, pygidium with two anal cirri, two per parapodium (Figure 4; E-H).

Distribution:

Australia, Malay Archepelago, Indochina, China, Pakistan, Persian Gulf, Madagascar, Red Sea, Suez Canal.

13. Pseudonereis variegata (Grube, 1857)

Material Examined:

Catalogued no: POL-11-MRCC; 01 specimens; Length: 4.5 cm; 50segemnets; Locality: Maadi,Ormara.

Diagnostic characteristics:

Body coloration having light brown. Prostomium broad inverted T with large bulbous palps. Proboscis with a single conical, transverse and pectinate paragnath of group VI. Notochaeta arehomogomph spinigers throughout parapodia with longer dorsal cirrus. Posterior dorsal cirri are larger, flattened, and lamellate, carrying the small dorsal cirrus at its truncate end. Neuropodial falcigers with short, faintly hooked blades (Figure 4; I-L).

Distribution:

Pacific, Atlantic and Indian Ocean Family POLYNOIDAE Kinberg, 1856 Genus *Lepidonotus* Leach, 1816

14. *Lepidonotus purpureus* (Potts, 1910) Material Examined:

Catalogued no: POL-24-MRCC; 01 specimen; Length: 1.3 cm; 13 segments; Locality: Sikhoni, Ormara.

Diagnostic characteristics:

Body coloration having purplish, elongated, twelve pairs of soft elytra, covering the dorsum completely. Prostomium bilobed, as long as broad and partly covered by occipital fold, often hides the second pair of eyes. All antennae with subterminal swelling and dark bands. Palps stout tapered and smooth. Parapodia biramous. Notochaeta finely spinous and of two different sizes: short and curved notochaeta with blunt tip (Figure 4; M-P).

Distribution:

Tropical Indian Ocean (Zanzibar, Mozambique, Madagascar, Pakistan), Australia and New Zealand.

15. Lepidonotus jacksoni (Kinberg, 1855)

Material Examined:

Catalogued no: POL-40-MRCC; 01 specimens; Length: 1.5 cm;14 segments; Locality: Shamal Bandar, Pasni.

Diagnostic characteristics:

Body coloration having pale fawn with deep blue border, Body short covered with elytra oval to auriculated with long lateral fringe of cylindrical papillae. Dorsal chaetae slender; ventral chaetae bidentate. Elytra more conspicuously echinate or stellate. Prostomium bilobed, longer than wide. Median antenna ceratophore stout bearing long, smooth style with bulbous subterminal swelling and dark band. Lateral antennae inserted terminally, shorter than the median antenna. Parapodia biramous (Figure 4; Q-S).

Distribution:

Indo-west Pacific: From New Zealand and Australia to India and Tropical East Africa and from Pakistan.

4. Discussion

The present study indicated that the diversity ofpolychaetes from seven (07) different shores of Makran coast, Pakistan. A total of 15 species were identified, belonging to the families Amphinomidae, Eunicidae, Lumbrineridae, Nereididae and Polynoidae. *Eurythoe complanata* has previously been recorded from Karachi coast by Bindra, (1927) and found similarity with the description of Fauvel (1953) on the basis of its four prominent eyes and a caruncle terminating on the third or fourth segment.

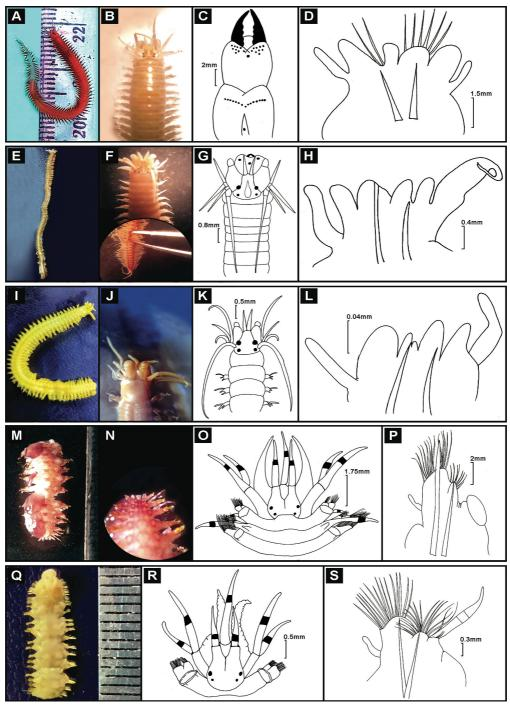


Figure 4. Perinereis nuntia (A-D); Pseudonereis anomala (E-H); Pseudonereis variegata (I-L); Lepidonotus purpureus (M-P); Lepidonotus jacksoni (Q-S).

Bindra, (1927) reported *Eurythoematthaii* from Karachi coast also the present taxonomic description agrees with the Fauvel (1953). Mustaquim, (2000) has reported *Lysidice natalensis* from Karachi coast, the examined specimens are similar based on their coloration, reniform eyes with bilobed prostomium. Taxonomicdescription of *Marphysadepressa* was similar to the precious the description of Mustaquim,

Ali et al., J. Mater. Environ. Sci., 2023, 14(3), pp. 277-292

(2000). *Lumbrineris latreilli* resembles with the reported specimen of Mushtaq and Mustaquim (2006b) due to its elongated body with conical prostomium. *Neanthes willeyi* previously reported as *Neanthes capensis* from the Karachi coast, similar diagnostic characters found with a longer tentacular cirri reaching backwards to the 7th with distinct cirrophores, conical paragnaths, anterior parapodia with pointed lobes, as mentioned by Siddiqui and Mustaquim (1988)and Fauvel (1953). Present studies on *Nereis coutieri* agreed with the description of Fauvel (1953) and Mustaquim (1997) with the resemblance of anterior feet, dorsal ramus with two conical equal ligules and a long dorsal cirrus. A present taxonomic study on *Nereis persica* follows the description of (Fauvel, 1953; Abdelnaby, 2020; Mustaquim, 1997).

Perinereis cultrifera previously reported from Karachi coast by (Aziz,1938) specifically characterized by the anal cirrus extends back to about seven setigers. Falciger chaetae with short blades and sickle-shaped terminal pieces, as well as unmodified posterior feet, thus taxonomic descriptions on present study weresimilar to the Aziz, (1938).

Our examined specimen of *Perinereis nigropunctata* have similar characters such as prostomium with three rows of dark pigments and a V-shaped spot as previously described by (Siddiqui and Mustaquim, 1988 and Sekar et al., 2019). *Perinereis nuntia* previously reported from Karachi coast by Aziz (1938) and similar taxonomic characters were observed with present study. The same diagnostic characteristics of *Pseudonereis anomala* found in the literature of Fauvel (1953), and Abdelna, (2020). Siddiqui and Mustaquim (1988) have been reported *Pseudonereis variegata* for the first time from Karachi coast. Broad prostomium with inverted T and large bulbous palps, proboscis with a single conical, transverse, and pectinate paragnath of group VI are the distinguishing features found in our specimen and agrees with the description presented by Mustaquim (1988) and Abdelnab, (2020). Morphological features and taxonomic characters were examined in *Lepidonotus purpureus* were similar to the specimen of Rasheed and Mustaquim, (2003) those first time recorded from the Buleji coast, Karachi. Present specimen of *Lepidonotus jacksoni* has closely resemblance with the descriptions of Rasheed and Mustaquim, (2003) and Fauvel (1953).

The purpose of this study was to record polychaete fauna from unexplored sites of Makran coast, thus this document provides the information on the distribution of polychaete fauna first time from Makran coast for future biologist.

Acknowledgement:

We would like to acknowledge to the Marine Reference Collection and Resource Centre, university of Karachi for providing facility of field trips, also we would like to acknowledge to the field assistance of Mr. Kashif Jameel, who assist in the whole field trips and sample collection. We would like to special thanks to Mr. Abrar Ali, he guided and helped in illustrations and photography of specimens.

Disclosure statement: *Conflict of Interest:* The authors declare that there are no conflicts of interest. *Compliance with Ethical Standards:* This article does not contain any studies involving human subjects.

References

Abdelnaby F. (2020). On some Nereididae (Polychaeta) with new records for the Egyptian waters. *Egyptian Journal of Aquatic Biology and Fisheries*, 24(2), 47 68. <u>https://doi.org/10.21608/ejabf.2020.85043</u>

Ahmad S. A. (1969). On a collection of Polychaetes in the Zoological Survey Museum Karachi. *Records of Zoological Survey of Pakistan*, 1, 17-26.

Ahmad S. A. & Ashraf S. A. (1973). Marine fauna supplement, Annelida. *Records of Zoological Survey of Pakistan*, 4, 1-65.

- Ahmed M., Rizvi S. H. N., & Moazzam M. (1982). Distribution and abundance of intertidal organisms on some beaches of Mekran coast in Pakistan (Northern Arabian Sea). *Pakistan Journal of Zoology*, 14(2), 175-184.
- Aggarwala A. C. (1924). Polychaeta and Gephyrea from Karachi. *Proceedings of Lahore Philosophical Society*, 3, 69-75.
- Aguado-Giménez F., Gairín J. I., Martinez-Garcia E., Fernandez-Gonzalez V., Moltó M. B., Cerezo-Valverde J., & Sanchez-Jerez P. (2015). Application of "taxocene surrogation" and "taxonomic sufficiency" concepts to fish farming environmental monitoring. Comparison of BOPA index versus polychaete assemblage structure. *Marine Environmental Research*, 103, 27-35. <u>https://doi.org/10.1016/j.marenvres.2014.10.006</u>
- Arshad N., Farooq S., Ara M., & Batool A. (2019). Seasonal distribution of six newly recorded marine polychaetes from Karachi Coast. Sindh Univ. Res. Jour. (Sci. Ser.) 51(2), 175-181. <u>https://doi.org/10.26692/sujo/2019.06.31</u>
- Ashraf S. A. (1968). Occurrence of Arenicola brasiliensis, Polychaete from Karachi. *Pakistan Journal of Science*, 20, 285-286.
- Attish Kanhai (2022) Spatial and seasonal variation in polychaete communities according to their trophic categories in Southwest Tobago, West Indies, *Neotropical Biodiversity*, 8:1, 8-20, DOI: 10.1080/23766808.2021.2021051
- Aziz N. D. (1938). Fauna of Karachi, 2 Polychaetes. Memoirs of Department of Zoology, Punjab University, Lahore, 1, 19-52.
- Bat L. & Kurt G. (2020). Use of Polychaeta species as bioindicator for heavy metal pollution in marine environments. (In): Bayram T, Zayachuk Y, Gupta DK. (Eds.) Environmental radioactivity in Turkish environment. Sivas Cumhuriyet ÜniversitesiMatbaası, ISBN 978-605-7902-40-5, pp. 259-281
- Bindra S. S. (1923). Notes on the anatomy of a probable new species of polychaete worm from Karachi. In Proceedings of 10th Indian Science Congress (Vol. 163).
- Bindra S. S. (1927). Fauna of Karachi: a study of the genus Eurythoe. Memoirs of Department of Zoology, Punjab University, Lahore, 1, 1-18.
- Bhatti H. K., & Sufi, M. (1949). Arenicola -a polychaete from Karachi. *Pakistan Journal Scientific Research*, 1, 76-77.
- Crisp D. J. (1971). Energy flow measurements. In: Holme N.A. and Mcintyre A.D. (Eds) methods for the study of marine benthos. IBP Handbook 16, Blackwell Scientific Publications Oxford: 197-279.
- Day J. H. (1967). A monograph on the Polychaeta of Southern Africa. Pts. I and II. *British Museum Natural History*. 656, 1-878.
- Dauvin J. C., Dewarumez J. M., & Gentil F. (2003). Listeactualisée des espècesd'Annélides Polychètes présentesen Manche. *Cahiers de Biologie Marine*, 44(1), 67-95.
- Dauvin J. C., Bachelet G., & Bellan G. (2006). Biodiversity and biogeographic relationships of the polychaete fauna in French Atlantic and Mediterranean waters. *Scientia Marina*, 70(S3), 259-267. https://doi.org/10.3989/scimar.2006.70s3259
- Dauvin J. C., Ruellet T., Desroy N., & Janson A. L. (2007). The ecological quality status of the Bay of Seine and the Seine estuary: use of biotic indices. *Marine Pollution Bulletin*, 55(1-6), 241-257. https://doi.org/10.1016/j.marpolbul.2006.04.010
- Dean H. K. (2008). The use of polychaetes (Annelida) as indicator species of marine pollution: a review. *Revista de Biología Tropical*, 56(4), 11-38.
- Fauvel P. (1932). Annelida Polychaeta of the Indian Museum, Calcutta. *Memoires of Museum, Calcutta, 12*: 1-262.
- Fauvel P. (1953). Annelida Polychaeta. The fauna of India, including Pakistan, *Ceylon, Burma and Malaya*, 1-507.
- Fauchald K., & Jumars PA. (1979) The diet of worms: A study of polychaete feeding guilds. *Oceanography and marine Biology annual review* 17, 193–284.
- Giangrande, A., Licciano M., &Musco L. (2005). Polychaetes as environmental indicators revisited. *Mar. Pollut Bull.*, 50, 1153–1162. <u>https://doi.org/10.1016/j.marpolbul.2005.08.003</u>
- Gray JS, Elliott M. (2009). Ecology of Marine Sediments: Science to Management. Second Edition. Oxford University Press, Oxford, 240 pp.
- Habib F., & Mustaquim J. (1988). New records of polychaete annelids from coastal waters of Pakistan. *Pakistan Journal of Zoology*, 20(3), 304-306.
- Hasan S. A. (1960). Some polychaetes from the Karachi coast. *Annals and Magazine of Natural History, 3*(26), 103-112. <u>https://doi.org/10.1080/00222936008650901</u>

- Hutchings P. (1998). Biodiversity and functioning of polychaetes in benthic sediments. Biodiversity & Conservation, 7, 1133-1145.<u>https://doi.org/10.1023/a:1008871430178</u>
- Ishaq S., and Mustaquim J. (1996). Polychaetous annelids (Order Sabellida) from the Karachi coast Pakistan. Pakistan Journal of Marine Sciences, 5, 161-195.
- Kazmi Q. B. and Naushaba, R. (2010). Two new records of polychaetes from Pakistani waters. 30th Pakistan Congress of Zoology, Zoological Society of Pakistan (Abstract).
- Kazmi Q. B., & Naushaba R. (2013). Checklist of marine worms reported from Pakistani marine waters. *Pakistan Journal of Nematology*, 31(2), 187-280.
- Kazmi Q. B., Naushaba R., Moazzam, M., & Kazmi, M. A. (2019). Pakistani Marine Faunal Biodiversity Inventory and Taxonomic Resources. (In press).
- Khanum S., & Mustaquim J. (2012). New records of *Harmothoe* and *Parahalosydnopsis* (Polychaeta: Annelida) from the coast of Karachi. 32nd Congress of Zoology, Zoological Society of Pakistan (Abstract).
- Khan M. U., Moinuddin A., & Kanwal N. (2017a). Heavy metal accumulation in fire worm Eurythoecomplanata(pallas, 1766) under the influence of industrial waste. *Fuuast J. Biol.*, 7(1): 9-12.
- Khan M.U., Nazim, K., & Ahmed, M. (2017b). Metal bioavailability; toxicity in sediments and accumulation in fire worm *Eurythoecomplanata* (pallas, 1766) (Polychaeta: Amphinomidae) from Buleji Karachi, Pakistan. *Fuuast J. Biol.*, 7(2), 171-176.
- Khan M. U., Mustaquim, J., Khanam, S., & Nazim, K. (2019). A new record of the polychaete*Dorvilleagardineri* (Crossland, 1924) (Family Dorvilleidae) from Pakistan. *Fuuast Journal of Biology*, 9(1), 127-129.
- Khan M. U., Cai, L., Nazim, K., Ahmed, M., Zhao, X., & Yang, D. (2022). Effects of the summer monsoon on the polychaete assemblages and benthic environment of three mangrove swamps along the Sindh coast, Pakistan. *Regional Studies in Marine Science*, 56, 102613. <u>https://doi.org/10.1016/j.rsma.2022.102613</u>
- Khatoon S., Siddiqui G., Mustaquim J., & Khanam S. (2020). Schistomeringos japonica (Family Dorvilleidae)– A new record of polychaete from Pakistani coast.*Indian Journal of Geo Marine Sciences*, 49 (03), 485-487.
- Knox G. A. (1977). The role of Polychaetes in benthic soft-bottoms communities. Essays on Polychaetous Annelids in memory of Olga Hartmann. A special publication of the Allan Hancock Foundation, 507-604.
- Martins A.D and Barros, F. (2022). Ecological Functions of Polychaetes Along Estuarine Gradients, *Front. Mar. Sci.* 9:780318. doi: 10.3389/fmars.2022.780318.
- Misra A., Chakraborty, R. K., & Soota, T. D. (1999). Polychaete. Fauna of West Bengal, 10, 125-225.
- Moazzam M., & Moazzam, N. (2019). Occurrence and abundance of commensal polychaete HIPPONOE Gaudichaudi (Audouin&Milne Edwards, 1830) (FAMILY: Amphinomidae): An associate of goose barnacle Lepas (Anatifa) anserifera along Pakistan coast. *Int. J. Biol. Biotech*, 16 (3), 755-759, 2019.
- Mustaquim J. (1990). The occurrence of the fan worm *Amphiglenamediterranea* in Pakistan. *Pakistan Journal* of Zoology, 22(4), 402-403.
- Mustaquim J. (1991a). *Polyodontesmelononotus* (Grube) (Polychaeta: Polyodontidae) a new distributional records for Pakistan. *Pakistan Journal of Scientific and Industrial Research*, 34, 40 41.
- Mustaquim J. (1991b). *Harmothoedictyophora* (Grube) (Polychaeta: Polyodontidae) a new record for Pakistan. *Pakistan Journal of Zoology*, 23, 362-363.
- Mustaquim J. (1995). Marine worms (Annelida: Polychaeta) of Pakistan. In: Biodiversity of Pakistan (Mufti, S., S. A. Wood, S. A. Hasan eds.). Pp. 221-227.Pakistan Museum of Natural History and Florida Museum of Natural History.
- Mustaquim J. (1997). Systematics and ecology of polychaete worms of the Pakistan coastal waters. Final Research Report, Pakistan Science Foundation, Grant No. S-KU/Bio-260. 205p.
- Mustaquim J. (2000). Six new records of intertidal polychaetes from Pakistan. *Pakistan Journal of Marine Sciences*, 9, 97-106.
- Mushtaq S., & Mustaquim J. (2006a). Diversity of the segmented worms along the Karachi coast. Conference "Arabian Sea as a Source of Biological Diversity". Karachi.
- Mushtaq S., & Mustaquim J. (2006b). New records of Polychaetous annelid (Order: Eunicida) from the coastal waters of Karachi. 26th Pakistan Congress Zoology, Zoological Society of Pakistan.
- Musco L., Terlizzi A., Licciano M., & Giangrande A. (2009). Taxonomic structure and the effectiveness of surrogates in environmental monitoring: a lesson from polychaetes. *Marine Ecology Progress Series*, 383, 199-210. <u>https://doi.org/10.3354/meps07989</u>
- Musco L. (2012). Ecology and diversity of Mediterranean hard-bottom Syllidae (Annelida): a community-level approach. Marine Ecology Progress Series, 461, 107-119. <u>https://doi.org/10.3354/meps09753</u>

- Olsgard F., Brattegard T., & Holthe T. (2003). Polychaetes as surrogates for marine biodiversity: lower taxonomic resolution and indicator groups. *Biodiversity & Conservation*, 12, 1033-1049.
- Pocklington P., & Wells P. G. (1992). Polychaetes key taxa for marine environmental quality monitoring. *Marine Pollution Bulletin*, 24(12), 593-598. <u>https://doi.org/10.1016/0025-326x(92)90278-e</u>
- Rasheed S., & Mustaquim, J. (2003). Scale bearing worms (Annelida: Polychaeta) of the family Polynoidae from the coastal waters of Pakistan. *Pakistan Journal of Marine Sciences*, 12, 49-82.
- Rasheed S., & Mustaquim J. (2005). Two new records of scale worms (Annelida: Polychaeta: Sigalionidae) from Pakistan. *Pakistan Journal of Marine Sciences*, 14, 23-32.
- Rehana K., & Mustaquim J. (1989). New additions to polychaete fauna of Pakistan. *Pakistan Journal of Zoology*, 21(4), 393-394.
- Reuscher M. G., &Fiege D. (2016). Ampharetidae (Annelida: Polychaeta) from cold seeps off Pakistan and hydrothermal vents off Taiwan, with the description of three new species. *Zootaxa*, 4139(2), 197-208. https://doi.org/10.11646/zootaxa.4139.2.4
- Read G., Fauchald K. (Ed.) (2023). World Polychaeta Database. https://www.marinespecies.org/polychaetaversion (02/2013).
- Sekar V., Rajasekaran R., Balakrishnan S., &Raguraman R. (2019). Taxonomical Keys for Morphological Identification of Coral-Associated Polychaetes from Great Nicobar Islands. *In Natural Resources* Management and Biological Sciences. 1-33. <u>https://doi.org/10.5772/intechopen.88668</u>
- Siddiqui N., &Mustaquim J. (1988). Four new records of nereid worms (Polychaeta: Annelida) from Karachi. *Pakistan Journal of Zoology*, 20, 306-309.
- Shou L., Huang Y., Zeng J., Gao A., Liao Y., & Chen Q. (2009). Seasonal changes of macrobenthos distribution and diversity in Zhoushan sea area. *Aquatic Ecosystem Health & Management*. 12(1), 110–115. https://doi.org/10.1080/14634980802697902
- Soares-Gomes A., Mendes C.L.T., Tavares M., & Santi L. (2012). Taxonomic sufficiency of polychaetetaxocenes for estuary monitoring. *Ecological Indicators*, 15(1), 149-156. <u>https://doi.org/10.1016/j.ecolind.2011.09.030</u>
- Swale R., &Mustaquim J. (1993). New records of *Pseudopolydora* species (Polychaeta, Spionidae) from Pakistan. *Pakistan Journal of Scientific and Industrial Research*, 36, 203-203.
- Wehe T., & Fiege D. (2002). Annotated checklist of the polychaete species of the seas surrounding the Arabian Peninsula: Red Sea, Gulf of Aden, Arabian Sea, Gulf of Oman, Arabian Gulf. *Fauna of Arabia*, 19, 7-238.

(2023); <u>http://www.jmaterenvironsci.com</u>