"WHEN YOU SEE FAMILY WRITTEN ON THIS STADIUM, PLEASE KNOW THAT IT INCLUDES YOU.

BECAUSE YOU ARE ALL PART OF THIS FAMILY."



Seo Snyler







AMERICA'S MODEL INTERCOLLEGIATE ATHLETICS PROGRAM



CARNEGIE TIER 1 RESEARCH UNIVERSITY



#1 PREGAME TRADITION IN THE BIG 12 -THE WABASH CANNONBALL



BIG 12-BEST 23 STRAIGHT YEARS WITH A NFL DRAFT PICK





#1 COLLEGE TOWN IN AMERICA



HALL OF FAME COACHES




PASSIONATE NATIONAL FAN BASE -27 STRAIGHT SELLOUTS AT BSFS HEADING INTO 2016



. 1896

.509-631-41 (120)



INIS IS K-STATE FOOTBALL	
Quick Facts/Table of Contents	1
Winning Tradition	
16 Goals for Success	4-5
Bowl Tradition	
Big 12 Success	8-9
National Exposure	10-11
Wildcat All-Americans	12-13
Ring of Honor	14-15
Community-College Success	16-17
Home-Grown Heroes	
Walk-On Success	
Next Level Wildcats	
Exceptional Coaching	
Powercat Strength	
Academic Support	
Academic Excellence	
Special Special Teams	32-33
Vanier Family Football Complex	34-35
Bill Snyder Family Stadium	
Gameday in Manhattan	
Cats in the Community	40-41
America's No. 1 College Town	42-43
CEACON DDEVIEW	
SEASON PREVIEW Preview Story: Taking Goals to Heart	44 47
Preview Story: laking Goals to Heart	44-4/
Numerical and Alphabetical Rosters	48-49
Personnel Picture	
Series Records	
2016 Series Results	
2016 Opponents	54-55
COACHING STAFF	
Head Coach Bill Snyder	56-59
Associate Head Coach Sean Snyder	60
Co-Offensive Coordinator Dana Dimel	
Defensive Coordinator Tom Hayes	62
Co-Offensive Coordinator Del Miller	63
Pass Game Coordinator Andre Coleman	64
Assistant Coach Mike Cox	65
Run Game Coordinator Charlie Dickey	66
Assistant Coach Mo Latimore	67
Assistant Coach Blake Seiler	68
Graduate Assistants	
Dir. of Strength and Conditioning Chris Dawson	70
Football Administration/Support Staff	71_7/
1 ootball Namillionation/ oupport otali	/1-/4
PLAYER PROFILES	
PLAYER PROFILES	

Wildcat Newcomes98-99

2015 REVIEW

Final Results and Statistics	100-105
Scoring Drives	106
Drive Superlatives	107
Long Plays	108
Season Superlatives	109
Game-by-Game Recaps	
Big 12 Recap	123-127

RECORDS

KEGGKEG	
Rushing	128-131
Passing	
Receiving	136-138
Total Offense/All-Purpose	139-140
Scoring/Kicking	141-143
Punting	144
Defense	145-149
Punt/Kickoff Return	150-152
Miscellaneous	152-153

HISTORY ear-by-Year Statistics.

HISTORI	
Year-by-Year Statistics	154-155
Year-by-Year Records	156-157
Year-by-Year Results	158-163
Bowl History	164-173
Homecoming/TV Appearances	174
Postseason All-Star Games/Bowl Honors	175
Consencus All-Americans	176
All-Americans	177
Award Winners and Candidates	178
All-Conference	179-180
Academic Honors	181
College Football Hall of Fame	182
Retired No. 11	183
Pro History	184-185
NFL Draft History	186
All-Time Lettermen	187-192
All-Time Coaches	193
Bill Snyder Family Stadium	194-195
Traditions	196-197

KANSAS STATE UNIVERSITY

	•
This is K-State	198-203
Interim University President Gen. Richard Myers	204
Athletics Director John Currie	205
Athletics Administration	206
Head Coaches	207
Department Directory	208
Big 12 Conference	209
K-State Athletics Communications	210
Traveling to Manhattan	211
Media Information	212-213
Media Directory	
K-State Sports Network	215
Big 12 Composite Schedule	216

QUICK FACTS

UNIVERSITY INFORMAT	ION
Location	Manhattan, KS (66502)
Founded	
Enrollment	24,146
Interim President	Gen. Richard B. Myers (Kansas State '65)
Atheltics Director	John Currie (Wake Forest '93)
Faculty Athletics Rep	Dr. Be Stoney
Conference	Big 12
Nickname	Wildcats
Colors	Purple (PMS 268) and White
Band	Pride of Wildcat Land
School Fight Song	Wildcat Victor
0 0	· ·

FOOTBALL INFORMATION

First Year of Football

Overall Record (Years)

Bowl Record	7-12
Last Bowl	2016 AutoZone Liberty Bowl
01 1: (0 :1)	D:11 0 1 E :1 01 1: (F0 000)
	Bill Snyder Family Stadium (50,000)
	Wagner Field (Astroturf Gameday Grass 3D, 2011)

2015 Record	6-7
Big 12 Record (Finish)	
Final College Football Playoff Poll Ranking	NR
Final Associated Press Poll Ranking	NR
Final Amway Coaches Poll Ranking	NR

Lettermen Returning (O/D/S)	37 (14/20/3)
Lettermen Lost (O/D/S)	24 (13/8/3)
Starters Returning (O/D/S)	
Starters Lost (O/D/S)	
Ottartoro 2001 (0/ 5/ 0/	

FOOTBALL STAFF

Head Coach	Bill Snyder
Alma Mater	William Jewell '63
Career/K-State Record	193-101-1
Conference Record	112-77-1
Associate Head Coach/Special Teams Coord	
Co-Offensive Coordinator/RB/TE	Dana Dimel
Defensive Coordinator/DB	,
Co-Offensive Coordinator/QB	Del Miller
Pass Game Coordinator/WR	Andre Coleman
Linebackers	Mike Cox
Run Game Coordinator/OL	
Interior Defensive Line	Mo Latimore
Defensive Ends	
Offensive GA	
Defensive GAs	
Strength and Conditioning Coach	
Assistant Director of Football Operations	
Head Athletic Trainer	
Head Football Equipment Manager	
Director of Video Services	
Director of Recruiting Operations/Spec. Team	
Asst. Director of Recruiting/Off. QC	•
Asst. Director of Recruiting	Kelli Krier

CREDITS

The 2016 K-State Football Media Guide is a production of the Athletics Communications Office, published by K-State Athletics, Inc.

MANAGING EDITOR AND PRINCIPLE DESIGN

Ryan Lackey, Assistant Director/Athletics Communications Kenny Lannou, Associate A.D./Communications

RESEARCH/EDITORIAL ASSISTANCE

Tom Gilbert, Associate Director; Ron Cook, Graphics Designer; Mary Gorman, Athletics Communications Office Manager; K-State Athletics Communications Student Assistants; Beth Bohn, K-State Division of Communications and Marketing.

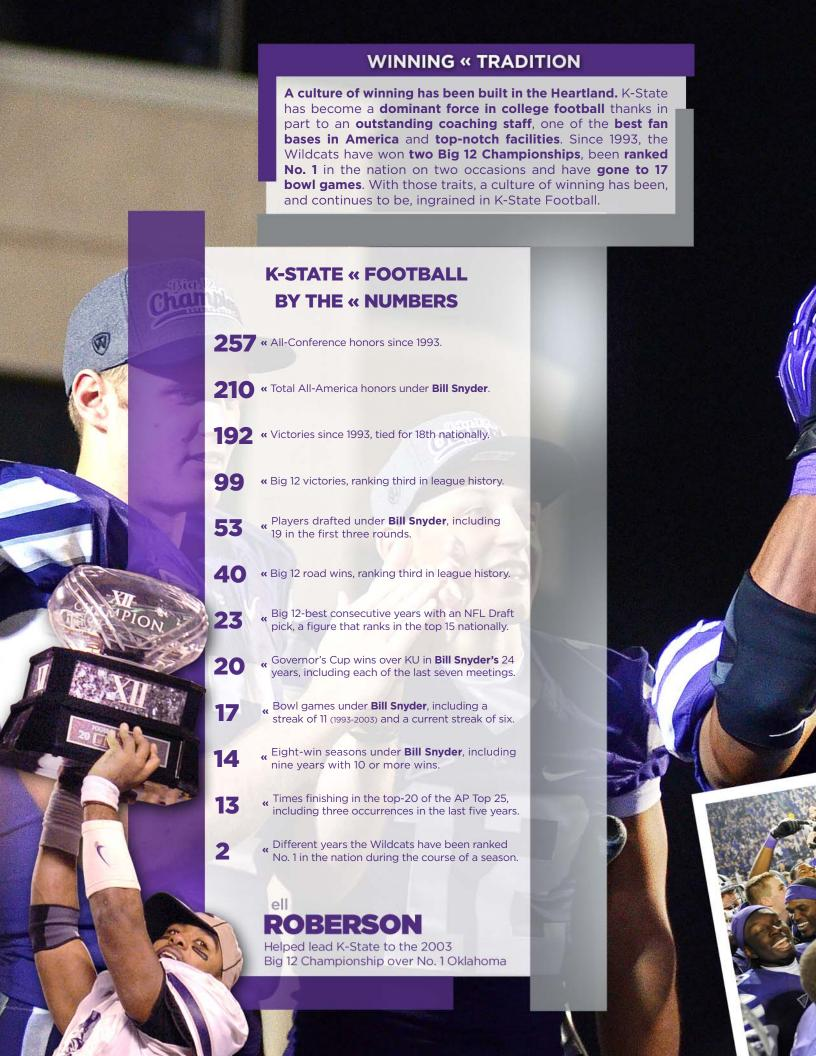
COVER DESIGN

Ron Cook, K-State Athletics Graphics Designer

PHOTOGRAPHY

Primary Photographers: Scott Weaver, Pete Aiken, David Mayes, Jackie Nemec, Zach Bland; NFL Teams: Baltimore Ravens, Buffalo Bills, Chicago Bears, Green Bay Packers, Philadelphia Eagles, Pittsburgh Steelers, Seattle Seahawks; ESPN; Baylor Athletics; MG's Helmets

Sun Graphics – Parsons, Kansas; Special thanks to John Hohenshell.







16 GOALS « FOR SUCCESS

The K-State Football program has been built on the foundation of 16 principles that pertain on and off the field, as well as life beyond those years of eligibility. The **16 Goals for Success** form the **foundation for success**, and create the **work ethic and discipline** that go with them. With players and coaches from all backgrounds, having a **single set of core values** unifies them under one vision. If **each adheres to the goals** as individuals, then **team success will follow**.

1 « COMMITMENT

To the common goals and to being successful.

2 « UNSELFISHNESS

There is no I in Team.

3 « UNITY

Come together as never before.

4 « IMPROVE

Everyday... as a player, person and student.

5 « BE TOUGH

Mentally and physically.

6 « SELF-DISCIPLINE

Do it right, don't accept less.

7 « GREAT EFFORT

8 « ENTHUSIASM

9 « ELIMINATE MISTAKES

Don't beat yourself.

10 « NEVER GIVE UP

Never, never, never.

11 « DON'T ACCEPT LOSING

If you do it one time, it will be easy for the rest of your life.

12 « NO SELF-LIMITATIONS

Expect more of yourself.

13 « EXPECT TO WIN

And truly believe we will.

14 « CONSISTENCY

Your very, very best every time.

15 « LEADERSHIP

Everyone can set the example.

16 « RESPONSIBILITY

You are responsible for your performance



BOWL « TRADITION

K-State's bowl history is virtually unmatched in the ranks of college football. The Wildcats have earned a postseason bowl berth in 18 of the last 23 years, including a current streak of six-straight bowl trips. Due to the Wildcats' affiliation with the Big 12 Conference, K-State has the ability to compete for National Championships every year in addition to gaining access to some of the best bowl experiences in the country in Texas, Arizona, Florida and many other great destinations.



« 2016 LIBERTY BOWL



« 2015 ALAMO BOWL (25,000)



« 2013 BUFFALO WILD WINGS BOWL*



TOSHIO « 2013 FIESTA BOWL (40,000)



« 2012 COTTON BOWL (40,000)



2010 PINSTRIPE BOWL PINSTRIPE (10,000)



Tosflox « 2004 FIESTA BOWL (37,000)



« 2002 HOLIDAY BOWL* (10,000)



" 2001 INSIGHT.COM BOWL



COTTON BOWL* (35,000)



« 1999 HOLIDAY BOWL* (12,000)



« 1998 ALAMO BOWL (12.000)



** 1997 FIESTA BOWL** (45,000)



COTTON BOWL (40,000)



« 1995 HOLIDAY BOWL* (12,000)



"1994 ALOHA BOWL



« 1993 COPPER BOWL* (15,000)

Champions

Bill Snyder Era (Number of K-State fans in attendance)





#WORLD SERIES

DID YOU KNOW?

K-State has 37 Big 12 player of the week accolades since 2011, which ranks second among all conference schools.

tyler LOCKETT

2013-14 Big 12 Special Teams Player of the Year 2014 Big 12 Scholar-Athlete of the Year 2011 Big 12 Offensive Freshman of the Year



collin

2012 Big 12 Offensive Player of the Year

20






BIG 12 CHAMPI

FOOTBALL

BIG 12 « SUCCESS

In the highly competitive Big 12 Conference, K-State's success has few peers. The Wildcats are one league win away from becoming the third program with 100 Big 12 wins, while they are also in the top three in road Big 12 victories. Additionally, K-State leads the conference with 13 specialty awards since 2011 – including three-straight Big 12 Special Teams Player of the Year honores – as well as the top offensive, defensive and coach honors during the 2012 Big 12 Championship run.



ALL TIME « BIG 12 WINS

1996-2015

1. 🥡	Oklahoma	120
2.	Texas	115
3.	K-STATE	99
4. 🌉	🧰 Oklahoma State	86
5. 📆	Texas Tech	85
6. Ę	B aylor	50
7. 🐲	lowa State	44
8.	Kansas	38
9. TC	TCU*	21
10.	West Virginia*	15

ALL TIME « BIG 12 ROAD WINS

1996-2015

1.	Q	Oklahoma	51
2.	Y	Texas	49
3.	7	K-STATE	40
4.	<u>oş</u> v	Oklahoma State	36
5.	T	Texas Tech	35
6.	퇀	Baylor	15
	STATE	Iowa State	15
8.	\$	Kansas	11
9.	TCU	TCU*	11
10.	W	West Virginia*	7
		Vest Virginia joined the to the 2012 season.	

ZIMMERMAN

First Four-Time All-Conference Honoree in School History



NATIONAL « EXPOSURE

K-State student-athletes have regularly been among the most **decorated** and **publicized** in all of college football with multiple national award winners and **nationally televised games** on a weekly basis. In fact, K-State has had all 65 games over the last five years shown to a **national or global audience**, including 11 on ESPN and seven on FOX.

Over the past four seasons, K-State players and coaches have traveled the United States to be recognized on a **national level**:

COLLIN « KLEIN

2012: Heisman Trophy Finalist, Johnny Unitas Golden Arm Award Winner, Maxwell and Davey O'Brien Award Finalist

ARTHUR « BROWN

2012: Lott IMPACT Trophy Finalist

MARK « SIMONEAU

2012: College Football Hall of Fame Inductee

TYLER « LOCKETT

2011: Walter Camp All-American **2014:** NFF National Scholar-Athlete

BILL « SNYDER

2015: College Football Hall of Fame Inductee








WILDCAT « ALL-AMERICANS

Kansas State has **churned out All-Americans** throughout its history, most notably under head coach **Bill Snyder**. Under Snyder, Wildcats have accumulated a total of **210 All-America honors** – including **81 first-team designations** – while eight players have been chosen **Consensus All-Americans** under his watch. In the last five seasons alone, K-State has totaled 46 All-America designations, with 20 of those coming from the **first four-year All-American in school history, Tyler Lockett**.







« OFFENSE

OFFENSIVE LINE

Ray Hahn, 1922 Zerlindon Pearson, 1925 George Maddox, 1934 Barrett Brooks, 1994 Todd Weiner, 1997 Nick Leckey, 2002-03 B.J. Finney, 2014

QUARTERBACKS

Chad May, 1994 Michael Bishop, 1998 Collin Klein, 2012

RUNNING BACKS

Ralph Graham, 1933 Veryl Switzer, 1951-52 Darren Sproles, 2003

WIDE RECEIVERS

Henry Cronkite, 1931 H. Randeles, 1925 Quincy Morgan, 2000 Jordy Nelson, 2007* Tyler Lockett, 2013-14

« DEFENSE

DEFENSIVE LINE

Tim Colston, 1995 Mario Fatafehi, 2000 Ryan Mueller, 2013

LINEBACKERS

Gary Spani, 1976-77* Percell Gaskins, 1995 Jeff Kelly, 1998 Mark Simoneau, 1998-99* Josh Buhl, 2003 Arthur Brown, 2012

DEFENSIVE BACKS

Clarence Scott, 1970 Jamie Mendez, 1993* Thomas Randolph, 1993 Chris Canty, 1995-96* Jarrod Cooper, 1998 Lamar Chapman, 1999 Terence Newman, 2002* Nigel Malone, 2011

SPECIAL « TEAMS

PLACE KICKERS

Martin Gramatica, 1997-98* Jamie Rheem, 2000

PUNTERS

Sean Snyder, 1992*

LONG SNAPPERS

Corey Adams, 2010

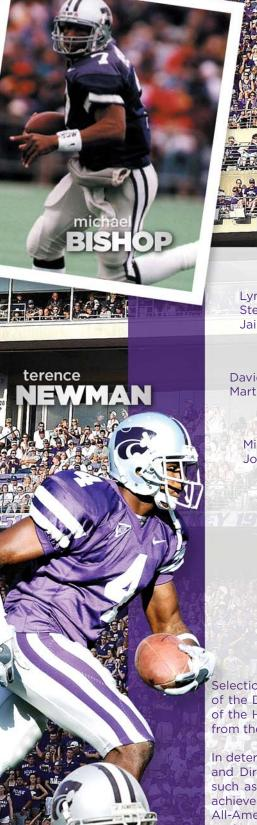
RETURNERS

Andre Coleman, 1993 David Allen, 1998-99* Aaron Lockett, 2000 William Powell, 2010 Tyler Lockett, 2011 Tyler Lockett, 2014* Morgan Burns, 2015



1977 Consensus All-American

FIRST AND SECOND TEAM ONLY



RING OF « HONOR

A new tradition was born in 2002 as the football program announced the inaugural Ring of Honor class. The honor was developed to recognize those who have distinguished themselves on and off the football field at the highest level. The inaugural class in 2002 consisted of six players, while four more were inducted in both 2008 and 2015. The exclusive 14-member fraternity have their names displayed on the east side upper deck and on a unique ring display in the West Stadium Center concourse.

CLASS OF « 2002

Lvnn Dickev, QB Steve Grogan, QB Jaime Mendez, DB Sean Snyder, P Gary Spani, LB* Veryl Switzer, RB

CLASS OF « 2008

David Allen, RB/PR Martin Gramatica, PK

Terence Newman, DB Mark Simoneau, LB*

CLASS OF « 2015

Michael Bishop, QB Clarence Scott, DB Jordy Nelson, WR

Darren Sproles, RB




« SELECTION

Selection into the Ring of Honor is at the discretion of the Director of Athletics upon recommendations of the Head Football Coach and with final approval from the K-State Athletics, Inc. Board.

In determining candidates, the Head Football Coach and Director of Athletics shall consider categories such as qualify of character, whether a person has achieved performance that warrants Consensus All-America level status at Kansas State University or performed at a program-transformational level that warrants consideration. The student-athlete also has to be at least five years out of school.

> darren **SPROLES**








COMMUNITY-COLLEGE « SUCCESS

There is perhaps no program in the country that has done a better job of developing community-college talent than K-State. Since the mid-1990s, former community-college players have totaled 52 All-Big 12 honors at Kansas State, including 15 first-team selections. Additionally, former community-college players have gone on to claim All-America honors at K-State 12 times in the last 17 seasons, while 36 have gone on to play on some level in the professional ranks.



SUCCESSFUL « PLAYERS IN THE « BIG 12 ERA

Michael Bishop « QB « Blinn College 1997 Big 12 Offensive Newcomer of the Year 1998 First Team All-American 1998 Heisman Trophy Runner-Up 1998 Davey O'Brien Award Winner 1999 NFL Draft Pick - New England Patriots

Jeff Kelly « LB « Garden City CC 1997 Big 12 Defensive Newcomer of the Year 1998 First Team All-American 1998 Nagurski Trophy Runner-Up 1998 Butkus Award Semifinalist 1998 Big 12 Defensive Player of the Year 1999 NFL Draft Pick - Atlanta Falcons

Mario Fatafehi « DT « Snow College 1999 Big 12 Defensive Newcomer of the Year 2000 First Team All-American 2001 NFL Draft Pick - Arizona Cardinals

Derrick Yates « DB « Coffeyville CC 2000 Big 12 Defensive Newcomer of the Year

Quincy Morgan « WR « Blinn College 2000 First Team All-American 2000 Biletnikoff Award Semifinalist 2001 NFL Draft Pick - Cleveland Browns

Tank Reese « DT « Hutchinson CC 2001 Big 12 Defensive Newcomer of the Year

Brandon Banks « WR « Bakersfield College 2008 Big 12 Offensive Newcomer of the Year 2009 Third Team All-American (PR)

Daniel Thomas « RB « NW Mississippi JC 2009 Big 12 Offensive Newcomer of the Year 2010 Second Team All-American 2010 Doak Walker Award Semifinalist 2011 NFL Draft Pick - Miami Dolphins

Nigel Malone « DB « City College of San Francisco 2011 Second Team All-American

2012 Honorable Mention All-American Two-Time Jim Thorpe Award Semifinalist

Meshak Williams « DE « Hutchinson CC 2012 Big 12 Defensive Lineman of the Year

Tavon Rooks « OL « Navarro JC 2012-13 All-Big 12 2014 NFL Draft Pick - New Orleans Saints

Jake Waters « QB « Iowa Western CC 2014 Maxwell Award Semifinalist 2014 All-Big 12

iake **NATERS**












DID YOU KNOW?

Over the last six seasons, five former Wildcat walk-ons have either played in the NFL, been drafted or signed NFL contracts.



WALK-ON « SUCCESS

K-State has always maintained a **strong reputation** for evaluating and developing talent, and K-State's **rich walk-on tradition** solidifies that claim. Over the years, K-State has seen a large number of student-athletes enter the program as walk-ons, later **flourish in purple** and go on to play in the NFL. In 2014, three defensive starters – **Randall Evans**, **Ryan Mueller** and **Jonathan Truman** – each walked on at K-State and earned All-Big 12 honors, while **Will Geary** continued that trend in 2015.



jonathan TRUMAN 2014 All-Big 12

FROM « WALK-ON TO « STARTER

Ian Campbell, DE

- « Three-time All-Big 12
- « 2006 All-American

Jack Cantele, PK

« 2015 First Team All-Big 12

Rock Cartwright, RB

« 11-year NFL veteran

Joe Bob Clements, DE

Kody Cook, WR/QB

Daniel Gonzalez, WR

Andrew Erker, DB

Randall Evans, DB

- « 2014 All-Big 12
- « Three-year starter
- « Current Philadelphia Eagle

B.J. Finney, OL

- « 2014 All-American
- « 2014 Big 12 OL of the Year
- « Four-time All-Big 12
- « 2011 FR All-American
- « Current Pittsburgh Steeler

D.J. Fulhage, P

Will Geary, DL

« 2015 First Team All-Big 12

Rashad Harrell, DB

Stephen Harrison, DB

« 2010 All-Big 12

Alex Hrebec, LB

« 2008 FR All-American

Joe Hubener, QB

Matt Kleinsorge, OL

Jon McGraw, DB

- « 2001 All-Big 12
- « 12-year NFL veteran

Jarard Milo, DB

Ryan Mueller, DE

- « 2013 All-American
- « 2013 Big 12 DL of the Year
- « Two-time All-Big 12

Jordy Nelson, WR

- « 2007 All-American
- « Current Green Bay Packer

Sean Newlan, DB

Marcus Perry, LB

« 2004-05, 2007 Academic All-Big 12

William Powell, KR

- « 2010 All-American
- « 2010 Academic All-Big 12

Tim Reyer, P

- « 2007 All-Big 12
- « 2007 Ray Guy Semifinalist

Logan Robinson, OL

« 2005-07 Academic All-Big 12

Dylan Schellenberg, DB

Blake Seiler, DE

- « 2004-06 Academic
- All-Big 12
- « Current Wildcat DE Coach

Jeff Snodgrass, PK

« 2006 All-Big 12

Sean Snyder, P

- « Consensus All-American
- « Current Assoc. HC

Jonathan Truman, LB

« 2014 All-Big 12

Marcus Watts, DB

« Two-time All-Big 12

Keithen Valentine, RB

Reithen Valentine, RL

Jordan Voelker, DE

« Two-time Academic All-Big 12

> kody COOK



iordy

Green Bay Packers

Super Bowl XLV Champion

NEXT LEVEL « WILDCATS

Turn on virtually any NFL game and you're likely to find a former Wildcat competing at the highest level of the game. As evidenced by the longest active draft streak in the Big 12, K-State annually produces top NFL prospects. Since the formation of the Big 12 in 1996, 52 different Wildcats have heard their names called on draft day. Under the direction of Bill Snyder, K-State has sent a total of 128 players to the NFL as either draft picks or free agents.

CURRENT « WILDCATS ON NFL « ROSTERS

Travis Britz, DT Tampa Bay Buccaneers Green Bay Packers

K-State: 2012-15

Arthur Brown, LB **Baltimore Ravens**

K-State: 2011-12

Randall Evans, DB **Philadelphia Eagles**

K-State: 2011-14

B.J. Finney, OL **Pittsburgh Steelers**

K-State: 2011-14

Glenn Gronkowski, FB **Buffalo Bills**

K-State: 2013-15

Emmanuel Lamur, LB Minnesota Vikings K-State: 2009-11

Tyler Lockett, WR/KR **Seattle Seahawks**

K-State: 2011-14

Cornelius Lucas, OL **Detroit Lions**

K-State: 2010-13

Jordy Nelson, WR

K-State: 2004-07

Terence Newman, DB **Minnesota Vikings** K-State: 1999-2002

Darren Sproles, RB Philadelphia Eagles

K-State: 2001-04

Boston Stiverson, OL Dallas Cowboys

K-State: 2012-15

Daniel Thomas, RB Miami Dolphins

K-State: 2009-10

Justin Tuggle, LB **Cleveland Browns**

K-State: 2011-12

Cody Whitehair, OL **Chicago Bears**


K-State: 2012-15

Listed players on NFL rosters as of June 27, 2016.

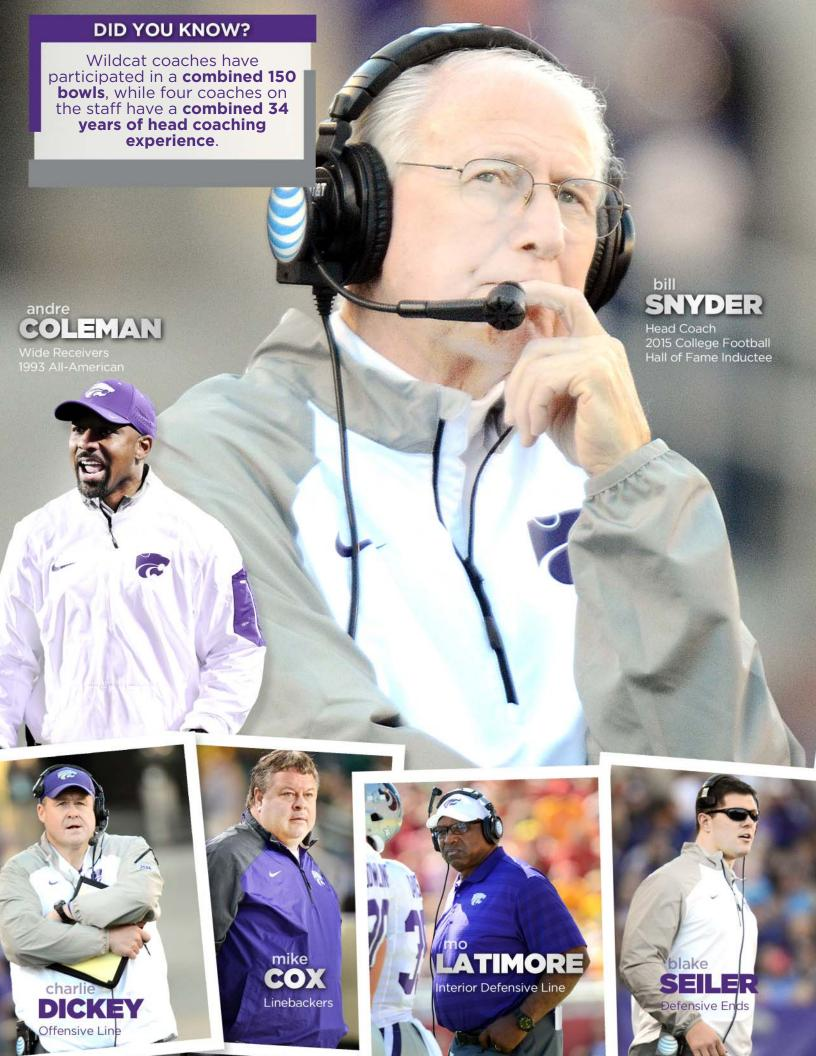


Seattle Seahawks 2015 Pro Bowler










EXCEPTIONAL « COACHING

At K-State, players are coached and taught life lessons by people that are not just there for the job - it's a place they call home. Half of K-State's 10 full-time coaches played at and graduated from Kansas State, a figure that is tops among Power 5 programs. A span of 30 years of graduates, from Mo Latimore in 1976 to Blake Seiler in 2006 with Dana Dimel, Sean Snyder and Andre Coleman in between, these five coaches take extra pride in the success of K-State Football.





Defensive Coordinator

Defensive Back

MOST « FULL-TIME COACHES AT THEIR « ALMA MATER

Among Power 5 Schools

_			
1.	6	K-STATE	5
2.	200	Clemson	4
3.	A	Auburn	3
	180	lowa	3
		Missouri	3
	W*	Utah	3
	W.	Wisconsin	3

MOST « FULL-TIME COACHES AT THEIR « ALMA MATER

Among Big 12 Schools

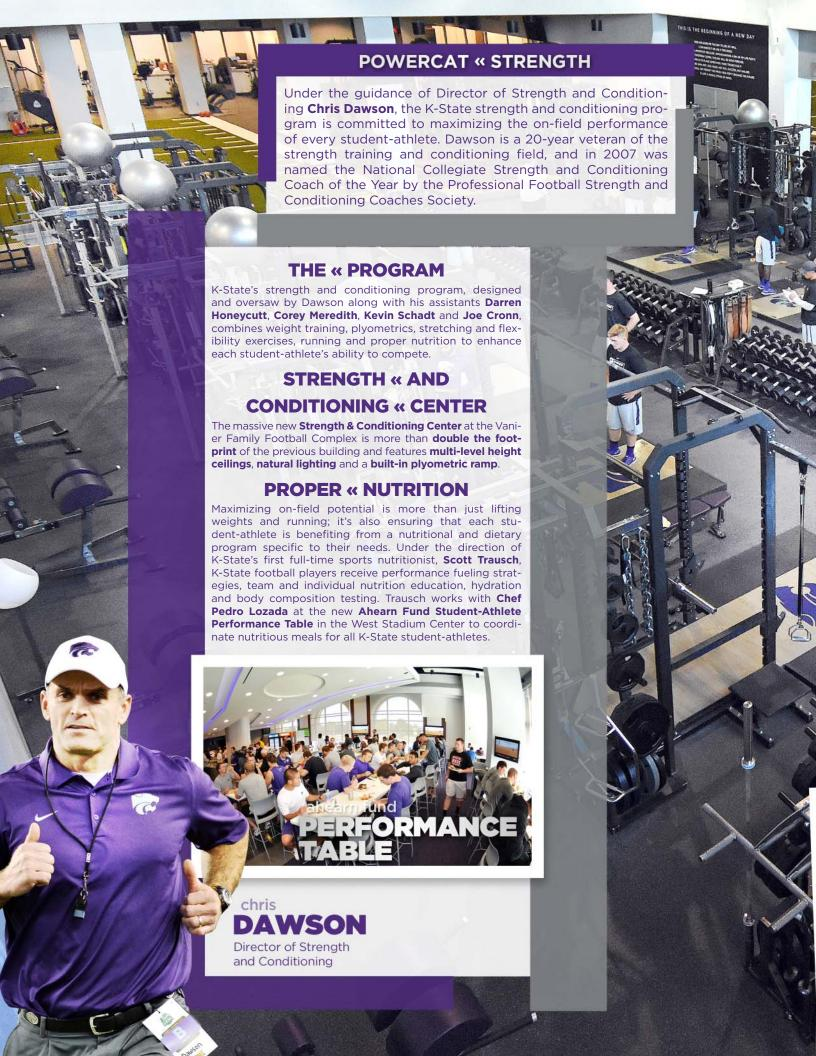
1.	7	K-STATE	5
2.	Ð	Oklahoma	2
	TCU	TCU	2
	*	Texas	2
	T	Texas Tech	2


In addition to the five full-time coahces that are K-State, two graduates assistants - Taylor Godinet and Drew Liddle - in addition to Director of Recruiting Taylor Braet also graduated from K-State.

SNYDER

Associate Head Coach Special Teams Coordinator 1992 Consensus All-American









ACADEMIC « SUPPORT

At Kansas State, **being a champion** is more than winning trophies on the field – it's about providing student-athletes a **world-class experience**, which includes being a **champion in the classroom** and, most importantly, becoming a **champion in life**. K-State's program of **Academic Student Services for Athletics** assists, directs supports and promotes student development, academic achievement, academic athletic eligibility and progress toward graduation.

STUDENT « ATHLETE ENHANCEMENT « CENTER toff of the Student Athlete Enhancement

The staff of the Student-Athlete Enhancement Center provides valuable services to help all 450-plus student-athletes at K-State:


- « Student Orientation Program
- « Academic Counseling Skills Training
- « Develop Class Schedules
- « Develop Graduation Timelines
- « Tracks Academic Progress
- « Tutoring and Mentoring Services

EMPHASIS ON « GRADUATION


Thanks to the diligent work of the Academic Student Services for Athletics as well as the emphasis placed on graduation from Head Coach Bill Snyder, K-State has had tremendous success graduating football players.

	SENIORS	
YEAR	GRADUATING	PERCENT
1993	16 of 19	84%
1994	12 of 15	80%
1995	13 of 15	87%
1996	12 of 16	75%
1997	16 of 17	94%
1998	12 of 14	86%
1999	19 of 24	63%
2000	4 of 9	44%
2001	17 of 22	77%
2002	15 of 21	71%
2003	19 of 22	86%
2004	20 of 27	74%
2005	16 of 20	80%
2006	8 of 13	61%
2007	19 of 21	90%
2010	21 of 24	87%
2011	20 of 22	88%
2012	21 of 21	100%
2013	18 of 22	82%
2014	14 of 16	88%
2015	19 of 20	95%
2016	19 of 20	95%
TOTAL	350 of 420	83%





andy



Kansas State's **success on the field** is well documented, but the Cats have had a long history of **success in the class-room** as well. Most recently, the Wildcats have totaled a conference-leading **54 Academic All-Big 12 citations** over the last two seasons, **10 more than the next closest program**. K-State set a school record with 29 academic all-conference accolades in 2014. Additionally, there have been **12 Academic All-America selections** under head coach **Bill Snyder**.

ACADEMIC « ALL-AMERICANS

Brooks Barta « LB (1992)
Jason Johnson « OL (1995-96)
Kevin Lockett « WR (1995-96)
Jon McGraw « DB (2000-01)
Andy Eby « OL (2001)

Ryan Lilja « OL (2003) Jeron Mastrud « TE (2009) Tysyn Hartman « DB (2011) Curry Sexton « WR (2014)

NFF « SCHOLAR-ATHLETES

Russ Campbell « TE (1991) Brooks Barta « LB (1992) Jason Johnson « OL (1996) Tysyn Hartman « DB (2011) Tyler Lockett « WR (2014)

CFA « SCHOLAR-ATHLETES

Brooks Barta « LB (1992)
Quentin Neujahr « OL (1993)
Laird Veatch « LB (1994)
Matt McEwen « DE

Kevin Lockett « WR (1995-96) Dirk Ochs « DE (1995) Jason Johnson « OL (1996)

NFF « HAMPSHIRE HONOR « SOCIETY*

2009

(1994)

Darrin Seiwert « TE **2010**

Jeron Mastrud « TE Adrian Stryker « DB **2011**

Corey Adams « LS Kevin Rohleder « LB **2012**

Tysyn Hartman « DB Alex Hrebec « LB Payton Kirk « DE Jordan Voelker « DE **2014**

Jonathan Coleman « DB Jared Loomis « WR 2015

Weston Hiebert « DB Tyler Lockett « WR Zach Nemechek « FB Curry Sexton « WR Jake Waters « QB

<u>2016</u>

Jack Cantele « PK Glenn Gronkowski « FB Luke Hayes « OL Stanton Weber « WR

tysyn

HARTMAN













tyler LOCKETT 2015 Big 12 Special Teams Player of the Year







DID YOU KNOW?

PUNT/KICKOFF RETURN TOUCHDOWNS

1.	C	K-STATE	40
2.	<u> P</u>	Oklahoma State	28
3.	O	Oregon	26
4.		Florida	24
	(N)	North Carolina	24

Since 2011

SPECIAL « SPECIAL TEAMS

K-State has always been known to have excellent specialty units, which has helped fuel **17 bowl seasons** under head coach **Bill Snyder**. Since 1991, **14** Wildcats have earned All-America recognition for their work on special teams, including **every year since Snyder's second stint began in 2009**. Additionally, K-State picked up each of the last three Big 12 Special Teams Player of the Year awards in **Tyler Lockett** (2013-14) and **Morgan Burns** (2015).



SPECIAL « TEAMS ALL-AMERICANS UNDER « SNYDER

Sean Snyder « P (1991-92)

Andre Coleman « KR (1993)

Martin Gramatica « PK (1997-98)

David Allen « PR (1998-99)

Jamie Rheem « PK (1999-2000)

Aaron Lockett « KR (2001)

Terence Newman « PR (2002)

Brandon Banks « KR (2009)

Corey Adams « LS (2010)

William Powell « KR (2010)

Tyler Lockett « KR (2011-14)

Anthony Cantele « PK (2012)

Matthew McCrane « PK (2014)

Morgan Burns « KR (2015)

MCCRANE 2014 All-American and

nation's active career leader in field goal percentage entering 2016 BURNS

2015 Big 12 Special Teams Player of the Year



VANIER FAMILY « FOOTBALL COMPLEX

K-State Football is housed in an all-in-one facility known as the Vanier Family Football Complex, which was demolished and rebuilt prior to the 2015 season. The new facility – Phase III of the Bill Snyder Family Stadium Master Plan – is more than double the amount of space for student-athletes and coaches providing access to world-class resources, equipment and facilities, creating a more efficient experience to train, study and compete.

TOP FEATURES « OF THE VANIER « FOOTBALL COMPLEX

NELSON FAMILY LOCKER ROOM

« A state-of-the-art locker room for gameday and practices that is designed in a unique football shape. « Includes 140 lockers and access to three team lounges. « More than double the size of the previous locker room.

SHAMROCK TRADING CORP. FUELING STATION

« Conveniently located outside the Nelson Family Locker Room and Strength & Conditioning Center. « Stocked with Gatorade products and other nutrition options for both before and after workouts.

STEEL & PIPE SUPPLY TEAM THEATRE

« A 4,700 ft² space that includes 140 customized chairs. « Used for team and recruiting meetings, departmental meetings and press conferences.

SAUNDERS SPORTS MEDICINE CENTER

« An expansive space located off the locker room with direct field access via the gameday tunnel. « Equipped with an exam room, x-ray room and physician's office.

AHEARN FUND PERFORMANCE TABLE [West Stadium Center]

« Offers a world-class dining facility that serves the daily dietary needs of all student-athletes.

« Two levels of seating with a view of the field, plus a private entranceway offering student-athletes a quiet place to study or relax with friends.

INDOOR PRACTICE FACILITY [South End of Stadium]

« A 94,000 ft² facility, which recently received a complete upgrade with the installation of new FieldTurf. « Believed to be one of the largest in the nation, with enough space for full-squad practices and high enough to allow for full kickoffs and punts.











BILL SNYDER « FAMILY STADIUM

Picturesque **Bill Snyder Family Stadium** has been the home of K-State's football team since 1968. Originally named KSU Stadium, it was renamed in honor of legendary head football coach **Bill Snyder** by a proclamation of the Kansas Board of Regents on Nov. 16, 2005. The stadium opened its doors Sept. 21, 1968, with a **21-0 shutout of Colorado State**. The original seating capacity was set at 35,000, while **today's capacity sits at 50,000**.

WEST « STADIUM CENTER

One of the biggest transformational projects in K-State Football and K-State Athletics history was the building of the **West Stadium Center at Bill Snyder Family Stadium**.

The first-class 250,00 $\rm ft^2$ facility opened in Fall 2013 and impacts the daily experience of 450 student-athletes in addition to enhancing the gameday experience for all 50,000 K-State fans.

The West Stadium Center features amenities for all fans at Bill Snyder Family Stadium:

CONCOURSE LEVEL

- « New concessions, restrooms and ticket offices replaced the previous west side facilities, which were originally built in 1968
- « A Fan Store and Hall of Honor is included on this level.

TERRACE LEVEL

- « Features the Ahearn Fund Student-Athlete Performance Table (more on previous page).
- « Tailgate Terrace is a great place to enjoy the unique tailgating atmosphere of a K-State gameday.

THEEDE CLUB/EDGERLEY FAMILY LOGE LEVEL

- « Features the best sight lines in college football and is the premier seating area for Wildcat Fans.
- « All club and loge season-ticket holders enjoy an all-inclusive food and beverage experience in the spacious lounges.

CARL & MARY ICE SUITE LEVEL

« Two levels of private suites that also offer numerous seating areas for relaxation.

DEV NELSON PRESS LEVEL

« Designated for media and coaches on game days and is the permanent home for the K-State Athletics Communications and K-StateHD.TV offices.









GAMEDAY « IN MANHATTAN

An electric atmosphere. Gamedays in Manhattan at Bill Snyder Family Stadium provides every fan, young and old, with non-stop excitement, while the players that produce the blood, sweat and tears every Saturday, are provided with a lifetime of memories. From the play on the field to the attractions in and around Bill Snyder Family Stadium, there's **no other place** to be on an Autumn Saturday than Manhattan, Kansas, with 50,000 of your closest friends.

HIGHEST « PERCENTAGE OF CAPACITY FILLED « IN 2015

1.	0	Oregon	106.72
2.	7	K-STATE	106.20
3.	<u>"</u>	Cincinnati	105.99
4.		Ohio State	104.80
5.	Q	Oklahoma	103.95

SELLOUT « STREAK

Each of Kansas State's six home games in 2016 are expected to sell out, which will push K-State's sellout streak to 33-straight games dating back to 2013. Of the largest 20 crowds in stadium history, 17 have come over the last three seasons, while the Wildcats are averaging 52,572 fans during the sellout streak.

OPPONENT « REACTION

"I talked to people from Auburn at the Senior Bowl, and they were like, 'Man, your fans are crazy!' The fans make it one of the craziest places to play in."

- Former K-State wide receiver **Tyler Lockett**



pride of

WILDCAT LAND

The Kansas State University Marching Band won the 2014 Sudler Trophy as the top marching band in the nation









Below are just a few of the numerous community-service activities players participate in on an annual basis.

SENIOR « KATS

Through the Senior Kats program, players visit the assisted living facilities in Manhattan, introducing themselves and spending time with every resident in the facility.

JUNIOR « KATS

In Junior Kats, K-State Football players travel to various middle schools in the Manhattan area and speak to kids about staying in school, the importance of remaining drug free, as well as talking about working together as a team.

SPECIAL « OLYMPICS

Each spring, K-State student-athletes host an annual sports clinic for the athletes who are a part of the Kansas Special Olympics. Olympians travel from surrounding areas to participate in sports stations involving each of K-State Athletics' teams.

ADOPT « A FAMILY

K-State student-athletes partner with the Junior League of the Flint Hills each holiday season to help out the community by participating in the annual Adopt-a Family program. Students provide holiday gifts to families who would otherwise be without during the holiday season.

A WINNING « TEAM



Since 2006, K-State Football has partnered with units at nearby Fort Riley, located just 20 minutes away from Bill Snyder Family Stadium. K-State is currently partnered with the 1-16 Infantry Division of the U.S. Army, known as the Iron Rangers.

The Wildcats have made several trips to Fort Riley, including trips each of the last two summers to go through Physical Training (PT).

Many Fort Riley soldiers travel to Manhattan each year for the annual Fort Riley Day game. In 2016, the contest against Oklahoma State on November 5 will serve as Fort Riley Day.





AMERICA'S NO. 1 « COLLEGE TOWN

When it comes to classic college towns, the **Little Apple ranks** as the nation's best. Although considerably smaller than its New York namesake, Manhattan has blossomed into a **diversified city** with **urban amenities** while retaining its **small-town appeal**. Manhattan also has many appealing paces to shop, eat and socialize. **Aggieville**, an area that features over 35 restaurants and shops, continues to be particularly **popular with students** and is located on the southeast edge of campus.

#1

MSN.com ranked the city of Manhattan No. 1 on its list of 10 Best College Towns To Live In, Even If You're Not a Student.

#1

Manhattan was ranked #1 in **Quality of Life** among American small cities by **CNN**, while **Business Insider** ranked Manhattan as the **No. 6 Most Exciting Small City in the United States**.

FASTEST GROWING

Manhattan is the fastest growing metro area in the state of Kansas, and one of the top 15 fastest growing cities in the country. It also ranked in the top one-percent nationally in personal income growth.

TOP 50 PLACE TO LIVE Men's Journal named Manhattan one of the Top 50 Places to Live in America, while Money Magazine named Manhattan one of the Top 10 Places to Retire Young in the USA.



A popular area across from campus that is home to over 35 restaurants and shops







manhattan regional AIRPORT

Features five daily American Airlines flights with service to Dallas-Fort Worth Airport and Chicago O'Hare Airport



Manhattan Regional Airport is in the process of a \$15.8 million expansion which will expand the facility to 42,000 ft².







TAKING GOALS TO HEART

Looking back at 2015 and ahead to the upcoming season, K-State can point to the Wildcats' 16 Goals for Success for guidance

Goal No. 10: Never Give Up.

This trait, one of **Bill Snyder's** 16 Goals for Success, could easily sum up Kansas State's 2015 season. After going 3-0 in non-conference play, the Wildcats were backed into a corner as they dropped their first six Big 12 contests. Facing the possibility of seeing its five-year bowl streak come to a screeching halt, K-State promptly won its final three games – including two with miraculous fourth-quarter comebacks – to reach the postseason yet again.

What made the feat even more impressive is the fact that K-State used four different quarterbacks throughout the season due to multiple injuries, while the unquestioned leader of the defense and perhaps the entire team – safety **Dante Barnett** – suffered a season-ending injury in the second guarter of the season opener.

Despite the late season run that shined light on a year that looked destined for disappointment, a final 6-7 record has not settled well with Kansas State – from players to assistants and ultimately its Hall of Fame head coach. K-State suffered its first losing season since 2008 and the first under Snyder since 2005, while the six-game skid to open league play was the longest by the Wildcats since a seven-game losing streak to close out Snyder's first season at the helm in 1989.

Looking to bounce back, K-State will lean on its 37 returning letterwinners and 17 returning starters, nine of which reside on the defensive side which should give K-State time to decipher a three-man quarterback race, let new playmakers and a reshaped offensive line gel together early in the season before hitting the ultra-competitive Big 12 slate on the first day of October.

With the motivation to improve - Goal No. 4 on Snyder's list - from a sub-par season, coupled with the return of injured players and others ready to step up at vital positions, K-State is focusing on another of Snyder's 16 Goals for Success entering the 2016 season:

Goal No. 13: Expect to Win.

OFFENSIVE STARTERS RETURNING/LOST

Returning (5)

WR Deante Burton

Sr.-3L 6-2, 209

· Started every game last year, leading the team in catches, yards and touchdowns... Big 12 Offensive Player of the Week following West Virginia game.

FB Winston Dimel So.-1L 6-1, 235

· A 13-game starter at fullback who earned First Team All-Big 12 honors... Had six rushing touchdowns and two on the receiving end.

QB Joe Hubener Sr.-2L 6-5, 212

· A former walk-on who started 11 games in 2015, finishing in the top 30 nationally in passing yards per completion and rushing touchdowns.

OL Dalton Risner So.-1L 6-5, 300

 A Freshman All-American in 2015 who started every game at center... A 2016 Preseason All-Big 12 pick by Athlon.

TE **Dayton Valentine** So.-1L 6-4. 264

• Played in 11 games as a redshirt freshman with starts against Texas, Texas Tech and Iowa State.

Lost (6)

WR Kody Cook 6-1, 200

· A versatile player who played both wide receiver and quarterback, including a start under center in the 2016 Liberty Bowl... Also played quarterback against West Virginia, leading K-State to a come-from-behind win as the Cats obtained bowl eligibility.

FB Glenn Gronkowski 6-3. 234

· The primary fullback all three seasons of his career, earning three-straight All-Big 12 honors... Averaged 24.6 yards on 15 career receptions, the highest average in school history among players with 15 or more catches.

2L 6-6, 295 Luke Hayes

 Played in all 26 career games with starts at right guard over the final 25.

Matt Kleinsorge 6-5.310

· A former walk-on who worked his way into a starting role... Started every game over his final two years at right tackle.

Boston Stiverson 6-4, 316

• A tough, physical lineman who played in 38 career games including 28 starts — as he earned All-Big 12 honors as both a junior and senior.

QB Cody Whitehair 6-4, 305

· A four-time All-Big 12 honoree who started 51 of his 52 career games, including a streak of 41-straight to end his career... Also earned Freshman All-America honors in 2012 and was a candidate for the Outland Trophy and Lombardi Award in 2014 and 2015... Was selected in the second round of the 2016 NFL Draft by the Chicago Bears.

OFFENSE

A three-man race at quarterback headlined preseason camp in 2015 and the same can be said again a year later. Whoever wins the quarterback spot will be surrounded by a handful of playmakers, including two returning starters in the backfield and one at wide receiver, while multiple new dynamic playmakers should help boast competition at all skill positions.

Filling those key positions, which at times felt absent at year ago, should help the transition of virtually a new offensive line early the season. Four of last year's five starters along the front graduated, but a Freshman All-American at center returns and will aid in the development on both the left and right sides.

QUARTERBACK

If the 2016 quarterback battle seems eerily familiar to 2015, that's because it is exactly the same. All three competitors - Jesse Ertz (6-3, 212, Jr.-1L), Joe Hubener (6-5, 212, Sr.-2L) and Alex Delton (6-0, 201, Fr.-RS) - are a year older, but only one gained significant experience last year.

Ertz earned the nod coming out of fall camp last season, starting his first-career game in the 2015 season opener. However, just as quickly as he assumed the starting quarterback role, his season was over when he sustained a season-ending injury on the first offensive snap of the year. He was able to bounce back in time for spring practices as the junior is ready to show why he was the lowa Gatorade Player of the Year and a high school All-American in 2012.

Although it wasn't the circumstances in which he wanted to become the starting quarterback, Hubener was the beneficiary of Ertz's injury as he started 11 games and helped lead the Wildcats to their sixth-straight bowl game. The senior will look to build off a season in which he finished in the top 30 nationally in three categories.

Delton earned playing time as true freshman as he saw action in each of the first two games, but an injury in the second contest of the year ended his season. One of the top dual-threat quarterbacks in the Class of 2015, Delton earned a medical hardship and is classified as a redshirt freshman this season.

Another quarterback to keep an eye on is true freshman Skylar Thompson (6-2, 203, Fr.-HS) who graduated high school early. He was regarded as one of the top 250 players overall in the Class of 2016, including the seventh best dual-threat quarterback in the nation

BACKFIELD

A strong running game has usually been a staple of K-State under **Bill Snyder**, and the Wildcats have the backfield in 2016 to back that claim. Three capable running backs with distinctive skill sets, headlined by Charles Jones (5-10, 208, Sr.-2L), are back to elevate K-State's rushing attack this season. That trio, along with All-Big 12 fullback Winston Dimel (6-1, 235, So.-1L), should help K-State be effective in the running game.

Jones, a senior, led the team with 696 yards and five touchdowns a year ago, but he stepped up big when the team needed him most as he averaged 73.7 yards over the final seven games as opposed to just a 30-yard average in the first six contests

Jones will be joined by a pair of sophomores in **Justin Silmon** (5-10, 198, So.-1L) — a powerful back who has also showcased quickness and Dalvin Warmack (5-8, 187, So.-1L) – a speedy runner who came on strong at the end of the year. Silmon totaled 355 rushing yards last season as he finished second in school history among freshmen. Warmack, who came to K-State after being named the Missouri Class 6 Offensive Player of the Year in 2013, had a career-high 40 yards early in the year at UTSA and was also a factor in the passing game during the Liberty Bowl with two catches for 27 yards.

Paving the way for the running backs will be Dimel, who became the first Wildcat freshman to ever earn First Team All-Big 12 honors in addition to being the lone freshman on last year's All-Big 12 First Team. A skilled blocker, Dimel was also a major factor with the ball in his hands as he recorded six rushing touchdowns to rank third in school history among freshmen, while

he finished his initial campaign ranked fifth in school history in receiving yards (261) and scoring (48 points) among freshmen

In addition to Jones, Silmon and Warmack at the running back position, tough-minded Alex Barnes (6-1, 221, Fr.-RS) will look to make his mark as a redshirt freshman, while another player looking to make an impact is Tyler Burns (5-11, 209, Fr.-HS), the speedy younger brother of former K-State All-American kick returner and cornerback Morgan Burns.

At fullback, Dimel will be backed by Austin Katsorelos (6-1, 230, Sr.-SQ) Kade True (6-3, 233, Jr.-SQ) and Konnor Cook (6-0, 241, Jr.-TR).

WIDE RECEIVERS/TIGHT ENDS

The offense's biggest step forward could be made by the wide receiver corps, led by senior Deante Burton (6-2, 209, Sr.-3L) sophomores Dominique Heath (5-9, 175, So.-1L) and Zach Reuter (6-3, 194, So.-1L) and the addition of community-college transfer Byron Pringle. (6-2, 205, Jr.-TR). Along with younger players who look primed for a breakout, the receiver position has increased depth and the ability to open the offense to a greater extent.

Burton, a Manhattan product entering his final year in purple, led the team in catches, yards and touchdown receptions in 2015. He saved his best career game for K-State's bowl-eligibility clinching victory over West Virginia when he hauled in five passes for a career-high 125 yards

Heath is looking to elevate his game offensively after finishing second on the team in catches and touchdowns. Reuter contributed as a true freshman and improved each week, so much so that he earned his first-career start in the Liberty Bowl.

The X-Factor could be Pringle, who came to K-State after one season at nearby Butler Community College. Rated the ninth-best community college wide receiver in the Class of 2016, Pringle averaged 15.4 yards per catch for the Grizzlies last season with nine scores, the 11th-best mark in the community-college ranks a year ago.

Joining Burton as someone looking to finish his career on a high note in 2016 is Steven West (6-1, 202, Sr.-2L) who has played in 10 career games. Young players looking to make their mark are redshirt freshmen Isaiah Zuber (6-0, 180, Fr.-RS) and Denzel Goolsby (5-11, 192, Fr.-RS) in addition to Corev Sutton (6-2, 200, Fr.-HS) who graduated early from Mallard Creek High School in Charlotte to participate in spring practices. Additionally, **Colby Moore** (6-1, 198, So.-1L) is a converted defensive back and will look for playing time as a sophomore.

K-State will rely heavily on sophomore Dayton Valentine (6-4, 264, So.-1L) at tight end, the only player at the position with experience. Valentine played in 11 games last year with three starts, but he did not record a catch. The in-state product will be backed up by redshirt freshman Blaise Gammon (6-7, 263, Fr.-RS) and true freshman Brett Bell (6-6, 247, Fr.-HS).

OFFENSIVE LINE

The biggest question on offense heading into 2016 is along the line as four of the primary starters from last year graduated, including a pair of All-Big 12 players in Cody Whitehair and Boston Stiverson. However, the unit will be built around Freshman All-American Dalton Risner (6-5, 300, So.-1L) at center and two other linemen who earned extensive playing time in 2015 in Will Ash (6-3, 314, Sr.-3L) and Terrale Johnson (6-1, 312, Sr.-1L) mainly on the interior. Although Risner is penciled in at center with question marks looming around him, this much is for certain: K-State will figure out who its five best offensive linemen are and sort specific positions later.

Risner, a team captain for the 2016 season, started all 13 games at center. Poised for starting spots, most likely residing right next to Risner are Ash and Johnson. Ash has played in 36 career game games, while Johnson, a former community-college transfer, played in 10 games in 2015 with four starts.

Other players who could push for playing time on the interior are juniors Reid Najvar (6-4, 295, Jr.-SQ) and Ajahne Brager (6-3, 303, Jr.-2L) as well as redshirt freshmen Adam Holtorf (6-4, 291, Fr.-RS) and Tyler Mitchell (6-4, 301, Fr.-RS).

A group of four linemen are vying for playing time on the outside start with community-college transfer Breontae Matthews (6-5, 340, Jr.-TR) and redshirt freshman Scott Frantz (6-5, 293, Fr.-RS). Matthews was one of the most sought after community-college linemen in the Class of 2016 after earning First Team All-America at Fullerton College. Frantz, a product of Lawrence, pushed for playing time as a true freshman after being named one of the top-50 offensive tackles in the Class of 2015.

Additionally, Abdul Beecham (6-3, 304, So -TR) came to K-State in January from Blinn College where he earned all-conference honors in 2015. Bryce Fitzner (6-7, 292, So.-SQ) has used each of the last two seasons to develop and get stronger as he pushes for playing time.

Other linemen who are sure to add depth and elevate the internal competition are sophomore Alec Ruth (6-7, 300, So.-SQ), redshirt freshman Evan Curl (6-5, 280, Fr.-RS) and senior Jason Lierz (6-4, 284, Sr.-SQ) while K-State added Western Illinois transfer Nicholas Kaltmayer (6-7, 280, So.-TR) in May.

DEFENSE

Returning experience litters all three levels of the defense, including virtually the entire secondary and linebacking corps in addition to a pair of vital players on the defensive front. The Wildcats bring back nine starters on the defensive side of the ball – the most in Snyder's second stint as head coach - which include two defensive line spots, three linebackers and four of the Wildcats' five secondary positions.

Two of those players, defensive end Jordan Willis and nickelback Donnie Starks, started 13 games last year, while safety Dante Barnett saw his 27-game starting streak end early in 2015.

To fill two of the defensive line spots, K-State will have a fierce competition from returning candidates in addition to newcomers, while the open cornerback spot could be claimed by a graduate transfer.

DEFENSIVE LINE

All-Big 12 defensive tackle Will Geary (6-0, 298, Jr.-2L) returns for his junior campaign, while defensive end Jordan Willis (6-5, 258, Sr.-3L) - who played at an All-Big 12 level a year ago - will wrap up his K-State career in 2016. The duo has combined for 43 career starts, including 26 from Willis, which is tied for third among active Big 12 players. Each was impressive in 2015 as Geary totaled 45 tackles from the inside, the most by a K-State interior defensive lineman since 2005. Willis was snubbed from All-Big 12 consideration last year despite ranking second in the Big 12 in sacks and fourth in

Looking to fill the open defensive tackle spot vacated by departed three-time All-Big 12 performer Travis Britz are senior Craig Settles (6-3, 313, Sr.-SQ) juniors Matt Seiwert (6-3, 285, Jr.-1L) and Ray Price (6-2, 290, Jr.-TR), as well as redshirt freshman Trey Dishon (6-2, 300, Fr.-RS). Settles played in two games last year, while Seiwert played in all 13 games with a start in the Liberty Bowl. Price comes to K-State after being named the conference defensive player of the year at Cerritos College. All three will be pushed by Dishon, a powerful young player who redshirted 2015.

At defensive end opposite of Willis, veteran Tanner Wood (6-5, 263, Jr.-2L) looks poised to take a step forward after serving in a reserve role in all 26 career games the last two seasons. including last year when he recorded 34 tackles, 4.0 tackles for loss and 2.0 sacks. Wood will be pushed by junior Davis Clark (6-2, 260, Jr.-1L) in addition to redshirt freshman Reggie Walker (6-2, 235, Fr.-RS) a promising young player who was rated in the top 40 among outside linebackers in the Class of 2015.

LINEBACKERS

One of the most interesting position battles on will be at linebacker as plenty of proven players return for generally two starting spots in K-State's 4-2-5 defense. Three of the returners — junior **Elijah Lee** (6-3, 228, Jr.-2L) and seniors **Will Davis** (6-0, 227, Sr.-3L) and Charmeachealle Moore (6-0, 228, Sr.-3L) -



2016 **SCHEDULE**

Date	Opponent	Site	Time (ct)/TV	Series	Notes
(F) 9/2	Stanford	Palo Alto, Calif.	8 p.m./FS1	0-0	Cats' first trip to West Coast since UCLA in '09
9/17	Florida Atlantic	Manhattan, Kan.	1:30 p.m./FSN	1-0	Fourth game vs. CUSA member in last three yrs
9/24	Missouri State	Manhattan, Kan.	6:10 p.m./KSHD.TV	3-0	Average margin of victory in series is 39 pts
10/1	West Virginia	Morgantown, W.Va.		5-1	Late comback in '15 to extend 4-game win streak
10/8	Texas Tech	Manhattan, Kan.		8-8	K-State has won four of last five games
10/15	Oklahoma	Norman, Okla.		19-73-4	Road team has won each of last five games
10/22	Texas	Manhattan, Kan.		9-7	Home team victorious in last four years
10/29	Iowa State	Ames, Iowa		46-49-4	Last two in Ames decided by avg. of 5 points
11/5	Oklahoma State	Manhattan, Kan.		24-38	Cats by double digits in last two home games
11/19	Baylor	Waco, Texas		7-6	K-State trying to break four-game skid
11/26	Kansas	Manhattan, Kan.		43-64-5	K-State has won last seven, 20 of last 25
12/3	TCU	Fort Worth, Texas		4-5	Series tied 2-2 since TCU joined league in 2012

were among K-State's top four tacklers a year ago and combined for all 26 available starts at the two linebacker positions.

Lee seeks to elevate his game further after leading the team in tackles last year with 80 en route to Second Team All-Big 12 honors. In fact, he was K-State's first underclassman linebacker to earn First or Second Team All-Big 12 honors since 1998 while he became the first Wildcat underclassman to lead the team in tackles in seven years.

Davis started the first 10 games of 2015, setting a new career high with 54 tackles. Moore seemingly came out of nowhere toward the end of 2015 by averaging 10.8 tackles over the final four games, including a career-best 17 in the regular-season finale against West Virginia on his way to Big 12 Defensive Player of the Week

A strong group of players are looking to push the trio of veterans in senior Colborn Couchman (6-2, 223, Sr.-3L), juniors Jayd Kirby (6-2, 220, Jr.-1L) and Trent Tanking (6-2, 224, Jr.-2L) sophomore Sam Sizelove (6-3, 223, So.-1L) and redshirt freshmen Chase Johnston (6-3. 226, Fr.-RS), Justin Hughes (6-1, 223, Fr.-RS) and Elijah Sullivan (6-0, 220, Fr.-HS).

SECONDARY

With open arms, K-State will welcome the return of veteran safety Dante Barnett (6-1, 194, Sr.-4L) who saw his initial senior season end in the 2015 opener due to injury, while his running mate at safety, Kendall Adams (6-1, 217, So.-1L) cornerback Duke Shelley (5-9, 175, So.-1L) and nickelback Donnie Starks (6-0, 180, Sr.-2L) also return. And although there is one vacated spot by All-Big 12 cornerback **Morgan Burns**, K-State brings in experience to fill that role as graduate transfer **Cedric Dozier** (5-10, 180, Sr.-TR) joins the Wildcats after three years at California.

Barnett, the Big 12 leader with 29 career starts, was voted a team captain for a thirdstraight season, his second go-around as a senior after getting the 2015 season back. He leads the team with 181 career tackles and seven interceptions as he is just three picks shy of entering K-State's career top-10 list. His season-ending injury was especially disappointing considering he was coming off a career-best season in 2014 when he totaled 77 tackles, 4.0 tackles for loss and 11 total passes defended.

Trying to fill the void left by Barnett, Adams earned five starts, including each of the final four games when he racked up 30 tackles. Joining Adams in competition for the safety spot opposite Barnett is junior Sean Newlan (6-2, 204, Jr.-2L) while junior Brogan Barry (6-2, 198, Jr.-1L) will add depth to the position a year after adding support on special teams.

At cornerback, K-State pulled the redshirt off Shelley in game five last year, and he went on to record 28 tackles - all solo stops - with seven pass breakups. His seven knockdowns were the most by a Wildcat freshman since 1998, while he had four against West Virginia to represent the most nationally by a freshman during the 2015 season. Gaining that experience last year should be invaluable to his growth in 2016.

K-State has several younger players ready to fill the other cornerback spot, but the Wildcats were fortunate enough to have Dozier decide to end his career in purple. During his three years at California, he played in 34 career games with 16 starts, accumulating 80 tackles and nine passes defended.

Others looking to earn playing time at cornerback include senior Jesse Mack (6-0, 180, Sr.-1L) sophomore transfer Jordan Noil (6-2. 175 So.-TR) and redshirt freshman Johnathan Durham (6-0 181 Fr-RS)

Starks anchors the nickelback spot for a second-straight season a year after ranking third on the team with 55 stops with 13 starts, including the first 12 at nickel. He will be backed by junior Cre Moore (6-0, 184, Jr.-1L) who has played in nine career games.

SPECIALISTS

Boasting three-straight Big 12 Special Teams Player of the Year performers, K-State's solid special teams will always be a trademark under Bill Snyder, and having the nation's top special teams coordinator in 2015, Sean Snyder, leading the charge will allow the Wildcats to continue their dominance in the third phase. Having an experienced punter and kicker back for 2016 only makes those units better, but the Wildcats must replace All-American kick returner Morgan Burns.

One of the nation's top kickers, Matthew Mc-Crane (5-10, 165, Jr.-2L) split place kicking duties during in 2015 due to injury, and despite the

SPECIALISTS RETURNING/LOST

Returning (3)

PK Matthew McCrane Jr.-2L 5-10, 165

Currently ranks first in school history and tops nationally among active players by making 96.2-percent (25-of-26) of his career field goals... A 2016 Preseason All-Big 12 pick by Athlon.

Sr.-3L 6-0, 210 KO Jan Patterson

Served as the primary kickoff man the past three years, totaling 58 touchbacks.

Nick Walsh Jr.-2L 5-11, 202

A two-year starter with a career average of 41.48 yards to rank sixth in school history... Earned All-Big 12 honors in 2015.

Lost (3)

KR Morgan Burns 4L 5-11, 201

A First Team All-American in 2015 who tied the school record for career kickoff-return touchdowns, ranks second in career average and third in yards.

PK Jack Cantele 3L 6-0, 175

First Team All-Big 12 honoree in 2015 who left with four top-10 career marks.

LS Dalton Converse 3L 5-11, 215

Full-time long snapper the last two years.

limited playing time still impressed enough to earn All-Big 12 honors a year after being named a Freshman All-American. McCrane enters 2016 ranked first nationally among active players by connecting on 96.2-percent (25-of-26) of his career field goals, while he is three field goals shy of entering the school's career top-10 list.

Nick Walsh (5-11, 202, Jr.-2L) was an All-Big 12 punter a year ago thanks to a 41.6-yard average that ranked third in the league. His career punting average of 41.48 yards also ranks sixth in school history.

In addition to McCrane and Walsh, lan Patterson (6-0, 210, Sr.-3L) is back for his senior season as the primary kickoff man, a role he has served in each of the last three years with 58 career touchbacks.

Burns, the 2015 Big 12 Special Teams Player of the Year, is gone. However, blocking on that unit has always been the recipe to K-State's success, and the selflessness of the players in the program has lent plenty of individuals who are willing continue to the success of the unit with little recognition. Looking to take over where Burns left off is Dominique Heath, who served as the primary punt returner in 2015, community-college transfer Byron Pringle, sophomore Duke Shelley and redshirt freshman Isaiah Zuber.

SCHEDULE

The 2016 schedule is truly unique and gets started with a bang with a Friday-night, nationally-televised game at Stanford on Sept. 2, the first meeting with the Cardinal and the sixth regular-season game against a Power 5 school since 2009.

Following a bye week in which Bill Snyder Family Stadium will host the Wildcat Kickoff music festival featuring Zac Brown Band and Train on Sept. 10, K-State will host back-to-back non-conference games against Florida Atlantic (Sept. 17) and Missouri State (Sept. 24).

The Wildcats open Big 12 play on Oct. 1, at West Virginia, the 15th time in 21 seasons of the Big 12 K-State will open conference play on the road. The uniqueness of the 2016 slate shines through again as the conference schedule alternates between road and home games for all nine contests, a first for K-State since 1951.

Following a home game against Texas Tech (Oct. 8) and a road game at Oklahoma (Oct. 15) - a place the Wildcats have won the last two meetings - K-State opens the second half of 2016 with a home game against **Texas**.

K-State follows the Texas home game with a date at lowa State (Oct. 29). A home game against Oklahoma State (Nov. 5) and, following a second bye week, a date at Baylor (Nov. 19) prelude the Dillons Sunflower Showdown with Kansas (Nov. 26), which serves as K-State's home finale. The Wildcats have won each of the last seven meetings with their in-state rival by an average score of 45-13.

The 2016 regular season closes with a critical conference game at TCU (Dec. 3), a matchup that, in its short Big 12 lifetime, has provided plenty of entertainment. The series between the Wildcats and Horned Frogs is tied, 2-2, with each team winning a game by double digits and a contest by one score or less

DEFENSIVE STARTERS RETURNING/LOST

Returning (9)

DB Kendall Adams 6-1, 217

· Appeared in 12 games as a redshirt freshman in 2015 with five total starts, including each of the last four games.

DB Dante Barnett Sr.-4L

· A third-year team captain who is tied for fourth among active Big 12 players with 29 career starts... Saw a 27-game starting streak come to an end in the 2015 opener, but earned a medical hardship... A 2016 Preseason All-Big 12 pick by Athlon and Sporting News.

LB Will Davis Sr.-3L 6-0. 227

• Played in every game last year with 10 starts, ranking fourth on the team with 54 tackles... Has made 16 career starts.

DT Will Geary Ir -21 6-0, 298

• Started 12 games en route to All-Big 12 honors... Had 45 tackles, most by K-State interior lineman since 2005... Preseason All-Big 12 pick by every major preseason magazine.

LB Elijah Lee Jr.-2L 6-3, 228

· Started all 13 games, earning All-Big 12 honors after leading the team with 80 tackles... First K-State underclassman LB to earn All-Big 12 honors since 1998... A Preseason All-Big 12 pick by every major preseason magazine.

LB Charmeachealle Moore Sr.-3L 6-0. 228

 Recorded 10.8 tackles per game over final four contests of 2015 after just a 1.5 average in first eight games... Earned Big 12 Defensive Player of the Week honors following a 17-tackle effort against West Virginia.

DB Duke Shelley So.-1L 5-9.175

· Started each of final eight games, becoming K-State's first true freshman starter at corner since 2006... Had four pass breakups vs. WVU, the most nationally by a freshman in 2015.

DB Donnie Starks Sr.-2L 6-0, 180

• Started all 13 games - including 12 at nickelback - ranking third on the team with 55 tackles.

DE Jordan Willis Sr -31 6-5. 258

• Played at an All-Big 12 level in 2015, ranking fourth in the league with 15.5 tackles for loss... A Preseason All-Big 12 pick by every major preseason magazine, including Lindy's, which named him the 12th-best defensive end in the nation.

Lost (4)

DT Travis Britz 6-4.293

· Claimed three All-Big 12 honors in his career, which spanned 47 games with 36 starts.

DE Marquel Bryant 6-3, 254

• Set career highs in tackles (32), TFLs (6.5) and sacks (5.5) in 2015.

Morgan Burns 5-11, 201

 Made 24 career starts at corner, including the 2015 season when he earned Honorable Mention All-Big 12 honors.

Nate Jackson 5-11, 185

· Started 12 games during his career, which came at four different secondary positions.

AL DI	IADETICAL DOC	TED	NO		NAME	POS	HT	WT	YR-EX	HOMETOWN (LAST SCHOOL)
_	HABETICAL ROS			#	Denzel Goolsby	WR	5-11	192	FrRS	Wichita, Kan. (Bishop Carroll)
NO	NAME	POS	2		D.J. Reed	DB	5-9	188	SoTR	Bakersfield, Calif. (Cerritos College)
21	Kendall Adams	DB		#	Elijah Sullivan	LB	6-0	220	FrRS	Tucker, Ga. (Tucker)
70	Will Ash	0L	4	#	Dalvin Warmack Dominique Heath	RB WR	5-8 5-9	187 175	So1L So1L	Blue Springs, Mo. (Blue Springs) Huntersville, N.C. (Hopewell)
44	Kyle Ball	DE	4	#	Jordan Noil	DB	6-2	175	SoTR	Duluth, Ga. (Hutchinson CC)
34	Alex Barnes	RB	5	#	Alex Delton	QB	6-0	201	FrRS	Hays, Kan. (Hays)
22	Dante Barnett	DB	5	#	Jesse Mack	DB	6-0	180	Sr1L	Spartanburg, S.C. (Highland CC)
18	Brogan Barry	DB	6	#	Deante Burton	WR	6-2	209	Sr3L	Manhattan, Kan. (Manhattan)
61	Abdul Beecham	0L	6	#	Johnathan Durham	DB	6-0	181	FrRS	Aledo, Texas (Aledo)
82	Brett Bell	TE	7	#	Cedric Dozier	DB	5-10	180	SrTR	Roanoke, Ala. (Univ. of California)
76	Ajahne Brager	0L	7	#	Isaiah Zuber	WR	6-0	180	FrRS	Stone Mountain, Ga. (Stephenson)
33	Tyler Burns	RB	8	#	Joe Hubener	QB	6-5	212	Sr2L	Cheney, Kan. (Cheney)
49	Wesley Burris	LS	8	#	Duke Shelley	DB	5-9	175	So1L	Tucker, Ga. (Tucker)
6	Deante Burton	WR	9	#	Elijah Lee Mitch Lochbihler	LB P	6-3 6-7	228 240	Jr2L JrSQ	Blue Springs, Mo. (Blue Springs) Charlotte, N.C. (Charlotte Catholic)
93	Davis Clark	DE	9	#	Byron Pringle	WR	6-2	205	SoTR	Tampa, Fla. (Butler CC)
48	Konnor Cook	FB	10	#	Blake Lynch	PK	5-5	141	FrHS	Goddard, Kan. (Eisenhower)
91	Mitch Copeland	DT	10	#	Lucas Munds	WR	6-3	200	SrSQ	Hutchinson, Kan. (Hutchinson)
54	Dylan Couch	0L	10	#	Donnie Starks	DB	6-0	180	Sr2L	Crosby, Texas (Crosby)
57	Colborn Couchman	LB	10	#	Skylar Thompson	QB	6-2	203	FrHS	Independence, Mo. (Fort Osage)
20	Javier Craft	DB	12	#	AJ Parker	DB	5-11	163	FrHS	Bartlesville, Okla. (Bartlesville)
72	Evan Curl	0L	12		Corey Sutton	WR	6-2	200	FrHS	Charlotte, N.C. (Mallard Creek)
35	Will Davis	LB	13		Ryan Mack	DB	5-9	184	Jr1L	Buford, Ga. (Buford)
5	Alex Delton	QB	13	#	Steven West	WR	6-1	202	Sr2L	Keller, Texas (Fossil Ridge)
38	Winston Dimel	FB	14	#	Hunter Hall Nick Walsh	QB P	6-3 5-11	224 202	FrRS Jr2L	Clearwater, Kan. (Clearwater) Lyndon, Kan. (Lyndon)
99	Trey Dishon	DT	14 15	#		DB	5-11 5-9	159	FrHS	Lawton, Okla. (MacArthur)
7	Cedric Dozier	DB	15	#	Zach Reuter	WR	6-3	194	So1L	Columbia, Mo. (Rock Bridge)
6	Johnathan Durham	DB	16	#	Jesse Ertz	QB	6-3	212	Jr1L	Burlington, Iowa (Mediapolis)
16	Jesse Ertz	QB	16		Matthew McCrane	PK	5-10	165	Jr2L	Brownwood, Texas (Brownwood)
78	Bryce Fitzner	0L	17	#	Isaiah Harris	WR	5-8	160	FrHS	Fort Worth, Texas (All Saints Episcopal)
74	Scott Frantz	0L	17	#	Aulelio Olomua	DE	6-5	245	SrSQ	Mesa, Ariz. (Mesa CC)
89	Blaise Gammon	TE	18		Brogan Barry	DB	6-2	198	Jr1L	Topeka, Kan. (Hayden)
60	Will Geary	DT		#		WR	5-10	165	FrHS	Kennesaw, Ga. (North Cobb)
36	Tevin Geddis	DB	19		Colby Moore	WR	6-1	198	So1L	Argyle, Texas (Liberty Christian)
2	Denzel Goolsby	WR	20 21		Javier Craft Kendall Adams	DB DB	5-10 6-1	170 217	FrHS So1L	Greenwood Village, Colo. (Cherry Creek) Fort Worth, Texas (All Saints Episcopal)
28	Nate Guidry	DB	22	#	Dante Barnett	DB	6-1	194	Sr4L	Tulsa, Okla. (Booker T. Washington)
14	Hunter Hall	QB	22	#	Nick McLellan	P	6-2	175	FrRS	West Des Moines, Iowa (Dowling Catholic)
38	Dalton Harman	LS	23		Mike McCoy	RB	6-2	218	FrHS	Topeka, Kan. (Topeka)
17	Isaiah Harris	WR	23		Cre Moore	DB	6-0	184	Jr1L	Broken Arrow, Okla. (Broken Arrow)
69	Jacob Harshberger	DE	24	#	Charles Jones	RB	5-10	208	Sr2L	Mandeville, La. (Mandeville)
4	Dominique Heath	WR	24	#	Brock Monty	LB	6-1	198	FrHS	Wichita, Kan. (Kapaun Mt. Carmel)
79	Adam Holtorf	0L	25		Terrance Richards	RB	5-9	214	FrRS	Rochester, N.Y. (Aquinas Institute)
8	Joe Hubener	QB	26		Cameron Morgan	DB	5-10	194	SrSQ	Omaha, Neb. (Westside)
32	Justin Hughes	LB	27		Tanner Langvardt	WR	6-2	192	SoSQ	Council Grove, Kan. (Council Grove)
31	Da'Marrio Jackson-Smith	DB	28 29		Nate Guidry Sean Newlan	DB DB	6-0 6-2	189 204	JrSQ Jr2L	Fort Worth, Texas (Arlington Heights) Prairie View, Kan. (Phillipsburg)
56	Terrale Johnson	0L	30		Duson Sproles	RB	5-11	200	FrHS	Arlington, Texas (Arlington)
55	Chase Johnston	LB	31		Da'Marrio Jackson-Smith	DB	5-11	184	FrRS	Miami, Fla. (Monsignor Pace)
24	Charles Jones	RB	32	#	Justin Hughes	LB	6-1	223	FrRS	Tucker, Ga. (Tucker)
85	Larry Jones III	WR	32	#	Justin Silmon	RB	5-10	198	So1L	Tulsa, Okla. (Union)
47	Osvelt Joseph	DE	33		Tyler Burns	RB	5-11	209	FrHS	Wichita, Kan. (Trinity Academy)
63	Nicholas Kaltmayer	OL	34	#	Alex Barnes	RB	6-1	221	FrRS	Pittsburg, Kan. (Pittsburg)
39	Austin Katsorelos	FB	34	#	Tanner Wood	DE	6-5	263	Jr2L	Conway Springs, Kan. (Conway Springs)
96	Kaelin Key	DT	35		Will Davis	LB	6-0 5.11	227	Sr3L	Southlake, Texas (Carroll)
65	Tom Killilea	OL	36 37		Tevin Geddis Tyler White	DB LB	5-11 6-1	180 221	SrTR SoSQ	Wichita, Kan. (Washburn) Lawrenceville, Ga. (Central Gwinnett)
			38	#	Winston Dimel	FB	6-1	235	505U So1L	Manhattan, Kan. (Manhattan)
46	Jayd Kirby	LB			Dalton Harman	LS	6-2	243	SoSQ	Salina, Kan. (Salina South)
27 0	Tanner Langvardt	WR	39	.,	Austin Katsorelos	FB	6-1	230	SrSQ	Leawood, Kan. (Blue Valley)
9	Elijah Lee	LB	40	#	Jimmy McKinney	LB	5-11	220	FrHS	Oologah, Okla. (Oologah)
87 E0	Nick Lenners	TE	40	#	Ian Patterson	PK	6-0	210	Sr3L	Columbia, Mo. (Rock Bridge)
59	Jason Lierz	0L	41		Sam Sizelove	LB	6-3	223	So1L	Argyle, Texas (Argyle)
53	Gavin Lively	LB	42		Kade True	FB	6-3	233	JrSQ	Salina, Kan. (Salina Central)
9	Mitch Lochbihler	P	43		Drew Scott	LS	6-2	210	JrSQ	Cedar Rapids, Iowa (Xavier)
10	Blake Lynch	PK	44		Kyle Ball	DE	6-2 5.11	241	FrHS	Prairie Village, Kan. (Shawnee Mission East)
5	Jesse Mack	DB	45 46		David Tullis Jayd Kirby	LS LB	5-11 6-2	196 220	JrTR Jr1L	Derby, Kan. (Butler CC) Blooming Grove, Texas (Navarro College)
			40		Jayu Milby	LD	0-2	44 U	JI1L	DIOUTHING GLOVE, TEXAS (NAVAITO CONEGE)

NO	NAME	POS	HT	WT	YR-EX	HOMETOWN (LAST SCHOOL)
47	Osvelt Joseph	DE	6-2	235	SoTR	Miami, Fla. (Garden City CC)
48	Konnor Cook	FB	6-0	241	JrTR	Louisburg, Kan. (Hutchinson CC)
49	Wesley Burris	LS	6-0	195	FrHS	Olathe, Kan. (Olathe East)
50	Jordon Robertson	DT	6-3	245	FrHS	Dallas, Texas (Bishop Dunne)
51	Reggie Walker	DE	6-2	235	FrRS	Ponchatoula, La. (Ponchatoula)
52	Charmeachealle Moore	LB	6-0	228	Sr3L	Dallas, Texas (Skyline)
53	Gavin Lively	LB	6-0	191	FrHS	Norton, Kan. (Norton)
54	Dylan Couch	0L	6-1	284	FrHS	Pryor, Okla. (Pryor)
55	Chase Johnston	LB	6-3	226	FrRS	Carl Junction, Mo. (Carl Junction)
56	Terrale Johnson	0L	6-1	312	Sr1L	Manhattan, Kan. (Hutchinson CC)
57	Colborn Couchman	LB	6-2	223	Sr3L	Scott City, Kan. (Scott Community)
58 7	⊭ Breontae Matthews	0L	6-5	340	JrTR	Washington, D.C. (Fullerton College)
58 7	≠ Trent Tanking	LB	6-2	224	Jr2L	Holton, Kan. (Holton)
59	Jason Lierz	0L	6-4	284	SrSQ	Manhattan, Kan. (Hutchinson CC)
60	Will Geary	DT	6-0	298	Jr2L	Topeka, Kan. (Topeka)
61	Abdul Beecham	0L	6-3	304	SoTR	Judson, Texas (Blinn College)
62	Tyler Mitchell	0L	6-4	301	FrRS	Mathews, Ala. (Montgomery Academy)
63	Nicholas Kaltmayer	0L	6-7	280	SoTR	Edwarsville, III. (Western Illinois)
64	Glenn Williams	0L	6-6	320	FrRS	Coppell, Texas (Coppell)
65	Tom Killilea	0L	6-5	250	FrHS	Overland Park, Kan. (St. Thomas Aquinas)
66	Logan O'Dea	DT	5-11	270	SrSQ	Wellsville, Kan. (Wellsville)
67	Reid Najvar	0L	6-4	295	JrSQ	Spring, Texas (Klein Oak)
69	Jacob Harshberger	DE	6-1	240	JrTR	Dodge City, Kan. (Dodge City CC)
70	Will Ash	0L	6-3	314	Sr3L	Indianapolis, Ind. (Cathedral)
71	Dalton Risner	0L	6-5	300	So1L	Wiggins, Colo. (Wiggins)
72	Evan Curl	0L	6-5	280	FrRS	Flower Mound, Texas (Flower Mound)
73	Alec Ruth	0L	6-7	300	SoSQ	Highlands Ranch, Colo. (Valor Christian)
74	Scott Frantz	0L	6-5	293	FrRS	Lawrence, Kan. (Free State)
75	Jordan Willis	DE	6-5	258	Sr3L	Kansas City, Mo. (Rockhurst)
76	Ajahne Brager	0L	6-3	303	Jr2L	Magnolia, Texas (Magnolia)
77	Aidan Murray	DT	6-1	255	FrRS	Salina, Kan. (Southeast Saline)
78	Bryce Fitzner	0L	6-7	292	SoSQ	Poway, Calif. (Francis Parker)
79	Adam Holtorf	0L	6-4	291	FrRS	Seward, Neb. (Seward)
81	Kaeson Risner	TE	6-4	235	FrHS	Wiggins, Colo. (Wiggins)
82	Brett Bell	TE	6-6	247	FrHS	Wichita, Kan. (Bishop Carroll)
83	Dalton Schoen	WR	6-1	202	FrRS	Overland Park, Kan. (Blue Valley Northwest)
84	Cody Savage	WR	6-4	188	JrTR	Canton, Kan. (Hutchinson CC)
85	Larry Jones III	WR	5-8	179	FrHS	Mansfield, Texas (Timberview)
87	Nick Lenners	TE	6-4	244	FrHS	Lincoln, Neb. (Lincoln Southwest)
88	Dayton Valentine	TE	6-4	264	So1L	Baldwin City, Kan. (Baldwin)
89	Blaise Gammon	TE	6-7	263	FrRS	Overland Park, Kan. (Blue Valley West)
90	Bronson Massie	DE	6-4	220	FrHS	Lufkin, Texas (Lufkin)
91	Mitch Copeland	DT	6-0	263	SoSQ	Wichita, Kan. (Collegiate)
92	Matt Seiwert	DT	6-3	285	Jr1L	Conway Springs, Kan. (Conway Springs)
93	Davis Clark	DE	6-2	260	Jr1L	Overland Park, Kan. (Blue Valley West)
94	C.J. Reese	DE	6-1	260	SoSQ	San Antonio, Texas (James Madison)
95	Ray Price	DT	6-2	290	JrTR	Long Beach, Calif. (Cerritos College)
96	Kaelin Key	DT	6-0	282	FrHS	Shawnee Mission, Kan. (Bishop Miege)
98	Craig Settles, Jr.	DT	6-3	313	SrSQ	Glendale, Calif. (Pasadena City College)
99	Trey Dishon	DT	6-2	300	FrRS	Horton, Kan. (Horton)
33	no, bishon	υ,	0 2	000	71. 110	notion, nam. (notion)

Duplicate Number

Rosters as of June 27, 2016

PRONUNCIATION GUIDE

Reid NAJVAR.

PLAYERS	
AJHANE BRAGER	uh-ZHAWN-ee BRAY-gur
DEANTE Burton	DEE-on-tay
Winston DIMEL	DIM-ul
Scott FRANTZ	FRANCE
Jacob HARSHBERGER	HARSH-bur-gur
Joe HUBENER	HUEB-ner
Tom KILLILEA	kill-uh-LEE-uh
CHARMEACHEALLE Moore	sure-MIKE-you-well

AULELIO OLOMUA	ah-LAY-lee-oh oh-low-MOO-ah
Zach REUTER	R0Y-ter
Dalton/Kaeson RISNER	RISE-nur
	D00-son
COACHES	
******	DIM-ul
Riake SFII FR	SVF_lur

ALPHABETICAL ROSTER

ALP	HABEIICAL KUS	IEK
NO	NAME	POS
13	Ryan Mack	DB
90	Bronson Massie	DE
58	Breontae Matthews	0L
23	Mike McCoy	RB
16	Matthew McCrane	PK
40	Jimmy McKinney	LB
22	Nick McLellan	Р
62	Tyler Mitchell	0L
24	Brock Monty	LB
52	Charmeachealle Moore	LB
19	Colby Moore	WR
23	Cre Moore	DB
26	Cameron Morgan	DB
10	Lucas Munds	WR
77	Aidan Murray	DT
67	Reid Najvar	0L
15	Walter Neil	DB
29	Sean Newlan	DB
4	Jordan Noil	DB
66	Logan O'Dea	DT
17	Aulelio Olomua	DE
12	AJ Parker	DB
40	Ian Patterson	DB
95	Ray Price	DT
9	Byron Pringle	WR
2	D.J. Reed	DB
94	C.J. Reese	DE
18	D.J. Render	WR
15	Zach Reuter	WR
25	Terrance Richards	RB
71	Dalton Risner	0L
81	Kaeson Risner	TE
50	Jordon Robertson	DT
73	Alec Ruth	0L
84	Cody Savage	WR
83	Dalton Schoen	WR
43	Drew Scott	LS
92	Matt Seiwert	DT
98	Craig Settles, Jr.	DT
8	Duke Shelley	DB
32	Justin Silmon	RB
41	Sam Sizelove	LB
30	Duson Sproles	RB
10	Donnie Starks	DB
3	Elijah Sullivan	LB
12	Corey Sutton	WR
58	Trent Tanking	LB
10	Skylar Thompson	QB
42	Kade True	FB
45	Davis Tullis	LS
88	Dayton Valentine	TE
51	Reggie Walker	DE
14	Nick Walsh	Р
3	Dalvin Warmack	RB
13	Steven West	WR
37	Tyler White	LB
64	Glenn Williams	0L
75	Jordan Willis	DE
34	Tanner Wood	DE
7	Isaiah Zuber	WR

..NYE-vuhr

SQUAD BREAKDOWN	THE REAL PROPERTY.	SPECIALISTS (3)	
True Freshmen	25	Matthew McCrane	
Redshirt Freshmen	22	Ian Patterson	
Sophomores	24	Nick Walsh	P
Juniors			
Seniors	23	LETTERMEN LOST (24)	
		OFFENSE (13)	
LETTERMEN RETURNING (37)		Aaron Bennett	01
OFFENSE (14)		Reed Bergstrom	
Will Ash	OL	Kody Cook	
Ajahne Brager		Andre Davis	
Deante Burton		Glenn Gronkowski	
Winston Dimel		Luke Hayes	0L
Dominique Heath		Kyle Klein	WR
Joe Hubener		Matt Kleinsorge	0L
Terrale Johnson	0L	Collin Sexton	WR
Charles Jones	RB	Cody Small	
Zach Reuter	WR	Boston Stiverson	0L
Dalton Risner	0L	Stanton Weber	
Justin Silmon		Cody Whitehair	0L
Dayton Valentine	TE		
Dalvin Warmack		DEFENSE (8)	
Steven West	WR	Travis Britz	
		Marquel Bryant	DE
DEFENSE (20)		Morgan Burns	DB
Kendall Adams		Demonte Hood	DT
Dante Barnett	DB	Nate Jackson	
Brogan Barry	DB	Jordan Kupersmith	
Davis Clark		Kaleb Prewett	
Colborn Couchman		Logan Thompson	LB
Will Davis			
Will Geary		SPECIALISTS (3)	
Jayd Kirby		Jack Cantele	PK
Elijah Lee		Dalton Converse	LS
Jesse Mack		Dillon Wilson	PK
Ryan Mack			
Charmeachealle Moore		STARTERS LOST (12)	
Matt Seiwert			
Duke Shelley		OFFENSE (6)	WD
Sam Sizelove		Kody CookGlenn Gronkowski	
Donnie Starks		Luke Hayes	
Trent Tanking		Matt Kleinsorge	
Jordan Willis		Boston Stiverson	
Tanner Wood		Cody Whitehair	
		Cody William	UL
SPECIALISTS (3)		DEEENCE (A)	
Matthew McCrane	PK	DEFENSE (4)	DT
lan Patterson		Travis Britz	
Nick Walsh		Marquel Bryant	
THON THUST		Morgan BurnsNate Jackson	
CTARTERS RETURNING (17)		Nate Jackson	
STARTERS RETURNING (17)		CDECIALISTS (2)	
OFFENSE (5)		SPECIALISTS (2) Jack Cantele	DI
Deante Burton	WR		
Winston Dimel	FB	Dalton Converse	L3
Joe Hubener			
Dalton Risner		REDSHIRT RETURNERS (21)	
Dayton Valentine	TE	OFFENSE (13)	
		Alex Barnes	RB
DEFENSE (9)		Evan Curl	
Kendall Adams		Alex Delton	
Dante Barnett	DB	Scott Frantz	
Will Davis		Blaise Gammon	
Will Geary		Denzel Goolsby	
Elijah Lee		Hunter Hall	
Charmeachealle Moore		Adam Holtorf	0L
Duke Shelley		Tyler Mitchell	
Donnie Starks		Terrance Richards	
Jordan Willis	DE	Dalton Schoen	
		Glenn Williams	01

DEFENSE (7) Trey Dishon	
Frey Dishon	DT
ohnathan Durham	DB
ustin Hughes	
Da'Marrio Jackson-Smith	DB
Chase Johnston	LB
Elijah Sullivan	LB
Reggie Walker	
SPECIALISTS (1)	
Nick McLellan	PK
SIGNEES (23)	
OFFENSE (14)	
Mason Barta	FB
Abdul Beecham	
Brett Bell	TE
Tyler Burns	
saiah Harris	WR
Trace Kochevar	TE
Nick Lenners	TE
Breontae Matthews	0L
Mike McCoy	RB
Byron Pringle	WR
O.J. Render	
an Rudzik	
Corey Sutton	
Skylar Thompson	QB
DEFENSE (9)	
(yle Ball	
Cedric Dozier	
Bronson Massie	
immy McKinney	
ordan Noil	
U Parker	
Ray Price	
O.J. Reed	
ordon Robertson	DI

.....0L

Isaiah Zuber.....

A	OPPONENT	Total	Н	A	N	Last	OPPONENT	Total	Н	A	N	Last
Section 1-5	Air Force	3-0	1-0	1-0	1-0	1979	Miami	2-0	1-0	1-0	0-0	2012
All Contents												
Manuses 3-3 1-0 1-3												
Amenes Sible 2 0 0 0 0 0 0 0 0 0 0 0 0 0 0 0 0 0 0												
New												
Manum.												
Author												
Base from 6-1 6-0 0-1 0-0 1950 Membra State 1-0 1-0 0-0 0-0 2018 1815 1-0 0-0 0-1 2016 1815 1-0 0-1 2016 1815 1-0 0-1 2016 1815 1-0 0-1 2016 1815 1-0 0-1 2016 1815 1-0 0-1 2016 1815 1815 1-0 0-1 2016 1815 1815 1-0 0-1 2016 1815 1815 1-0 0-1 2016 1815 1815 1-0 0-1 2016 1815												
Seminary Components	•		6-0	0-1	0-0		Montana State	1-0	1-0	0-0	0-0	
Selbany (Ros)	Ball State	1-0	1-0	0-0	0-0	2000	Nebraska	15-78-2	7-35-2	8-42	0-1	2010
Bento Cologies			4-2	3-4	0-0	2015	Nevada-Las Vegas	2-0	1-0	1-0	0-0	1994
Banking Free 1-0 1-0 3-0 0-1 1952 North Banks State 1-1 1-1 1-0 0-0 2012												
Brigham Nova, 4-4 4-4 6-0 8-3 6-1 1997 Morth Issue 6-1 5-1 1-0 6-0 2012 Collafora. 1-0 0-0 0-1 0-0 1989 Collafora. 1-0 1-0 0-0 0-1 0-0 1989 Collafora. 1-0 1-0 0-0 0-0 0-0 0-0 1989 Collafora. 1-0 1-0 0-0 0-0 0-0 0-0 0-0 0-0 0-0 0-0	-											
California												
Camp Instanta												
Central Fronting												
Carter College (Ny)												
Chapman RS												
Comment	0 . , .											
Cycle Pis. 1-0	•											
Decimand												
Dollared State S-1 3-0 1-1 1-9 1995 Ottown Oran) 3-3 3-3 0-0 0-0 1997 Conglatin (Neth.) 3-1 3-0 1-1 1-0 1997 Conglatin (Neth.) 3-1 3-0 1-2 1-1 0-0 1987 Profile (Path) 1-0 1-0 0-1 1-0 0-1 1-1 1			15-17-1	5-28	0-0					0-0	0-1	
Desighten (Nebb) 8.1 3.3 5.1 5.1 0.0 1937 Pacific Caladii 1.0-0.1 1.0 0.0 1934 Pacific Caladii 1.0-0.1 1.0 0.0 1934 Pacific Caladii 1.0-0.1 1.0 0.0 1934 Pacific Caladii 1.0-0.1 1.0 0.0 1938 Pacific Caladii 1.0-0.1 1.0 0.0 1938 Pacific Caladii 1.0 1.0 0.0 1.0 0.1 1942 Pacific Caladii 1.0 1.0 0.0 1938 Pacific Caladii 1.0 1.0 0.0 1.0 0.1 1942 Pacific Caladii 1.0 1.0 0.0 1.0 0.1 1942 Pacific Caladii 1.0 1.0 0.0 1.0 0.1 1942 Pacific Caladii 1.0 1.0 0.0 1.0 0.1 1945 Pacific Caladii 1.0 1.0 0.0 1.0 0.0 1945 Pacific Caladii 1.0 1.0 1.0 0.0 0.0 0.0 1.0 0.0 1945 Pacific Caladii 1.0 1.0 1.0 0.0 0.0 0.0 1.0 0.0 1945 Pacific Caladii 1.0 1.0 1.0 0.0 0.0 0.0 1.0 0.0 1945 Pacific Caladii 1.0 1.0 1.0 0.0 0.0 0.0 1.0 0.0 1946 Pacific Caladii 1.0 0.0 0.0 0.0 0.0 0.0 1.0 0.0 1946 Pacific Caladii 1.0 0.0 0.0 0.0 0.0 0.0 0.0 1946 Pacific Caladii 1.0 0.0 0.0 0.0 0.0 0.0 0.0 0.0 0.0 0.0	Colorado College	0-1	0-0	0-1	0-0	1910	Oregon State	1-0	1-0	0-0	0-0	1979
Direct Ports 1-1 1-1 1-0 1-1 1-0 1-1 1-0 1-1 1-0 1-1 1-0 1-1 1-0 1-1 1-0 1-1 1-0 1-1 1-0 1-1 1-0 1-1	Colorado State	5-1	3-0	1-1	1-0	1995	Ottawa (Kan.)	3-3	3-3	0-0	0-0	1907
Damy Min	Creighton (Neb.)	8-1	3-0	5-1	0-0	1937	Pacific (Calif.)	1-0-1	1-0	0-0-1	0-0	1974
Dupusame (Pa)	Drake (lowa)	2-3	1-2	1-1	0-0	1981	Penn State	0-2	0-1	0-1	0-0	1969
Eachern Mentinos	•						Purdue					
Eastern Kenthorky	•											
Emporis College (Non.) 6-2 5-1 0-1 0-0 1921 Sam Francisco. 0-1 0-0 0-1 0-0 1946												
Florida Graph Gr	•											
FLORIDA ATLANTIC 1-0 1-0 0-0 0-0 2006 South Carolina 1-2 1-0 0-2 0-0 1934 Florida International 1-0 1-0 0-0 0-0 2015 Florida State 0-3 0-1 0-2 0-0 0-0 1967 Florida State 2-0 1-0 1-0 0-0 2015 Florida State 0-3 0-1 0-2 0-0 1960 1960 1960 1-0 0-0 1960 19	•											
Florids International												
Florida State												
For Hayer (Kan)												
Fort Riley (Man.) 3.3-1 3.2-1 0-1 0-1 1942 Southwestern (Man.) 6-1-1 6-1-1 0-0 0-0 1915 First MEETING First Nation												
Fresto State 0.2 0.1 0.1 0.0 2007 STANFORD 1.0 1.0 0.0 0.0 2014 Cfriends (Man.) 1.0 1.0 0.0 0.0 0.0 1.0 2014												
Friends (SMAn)	•			0-1			STANFORD					
Hardin-Simmons (Bexas) .0-1 .0-0 .0-1 .0-0 .0-1 .0-0 .0-1 .0-0 .0-1 .0-0 .0-1 .0-0 .0-1 .0-0 .0-1 .0-0 .0-1 .0-0 .0-1 .0-0 .0-1 .0-0 .0-1 .0-0 .0-1 .0-0 .0-1 .0-0 .0-1 .0-0 .0-1 .0-0 .0-	Friends (Kan.)	1-0	1-0	0-0	0-0	1915			1-0	0-0	0-0	2014
Haskell Institute (Kan.) 6-3 6-3 0-0 0-0 1991 TCU 4-5 3-2 1-3 0-0 2015 Idaho State 1-0 1-0 1-0 0-0 0-0 1991 Temple 3-0 3-0 0-0 0-0 0-0 1991 Illinois State 1-0 0-1 0-0 0-1 0-0 1948 Temple 3-0 3-0 0-0 0-0 0-0 1-0 2001 Illinois State 1-0 1-0 1-0 0-0 0-0 1-0 1948 Temple 1-0 1-0 0-0 0-0 0-0 1-0 2001 Illinois State 1-0 1-0 1-0 0-0 0-0 0-0 1998 Texas Erch 2-0 2-0 0-0 0-0 0-0 2003 Illinois State 1-0 1-0 1-0 0-0 1-0 1988 Texas KAM 7-8 4-3 3-3 0-2 2011 Illinois State 1-0 1-0 1-0 1-4 1-0 1998 Texas KAM 7-8 4-3 3-3 0-2 2011 Illinois State 1-0 1-1 1-1 17-28-3 2-0 2015 Texas TECH 7-9 4-2 3-7 0-0 2015 Illinois STATE 46-49-4 27-21-1 17-28-3 2-0 2015 Texas TECH 7-9 4-2 3-7 0-0 2003 Illinois STATE 1-0 1-0 1-0 0-0 1-0 1898 Texas KAM 1-0 1-0 1-0 1-0 1-0 1-0 1-0 1-0 1-0 1-0	Grinnell (lowa)	2-0	1-0	1-0	0-0	1923	Syracuse	1-1	0-0	0-0	1-1	2001
Idaho State			0-0	0-1	0-0	1946			1-0	1-0	0-0	1973
Illinois State												
Illinois State.							•					
Indiana												
Indiana State 3-0 3-0 3-0 0-0 0-0 1998 Texas A&M 7-8 4-3 3-3 3-2 2011 10wa 1-5 0-1 0-4 1-0 2000 TEXAS TECH 7-9 4-2 3-7 0-0 2015 10WA STATE 1-0 1-0 0-0 0-0 2015 10wa STATE 1-0 1-0 0-0 0-0 2015 10wa STATE 1-0 1-0 0-0 0-0 1988 10wa STATE 1-0 0-1 0-0 0-1 1988 10wa STATE 1-0 0-1 0-0 0-1 1988 10wa STATE 1-0 0-1 0-0 0-1 1988 10wa STATE 1-0 0-1 0-0 0-0 1988 10wa STATE 1-0 0-1 0-1 0-0 0-1 1988 10wa STATE 1-0 0-1 0-1 0-1 0-1 0-1 10wa STATE 1-0 0-1 0-1 0-1 10wa STATE 1-0 0-1 0-1 0-1 10wa STATE 1-0 0-1												
lowa 1-5 0-1 0-4 1-0 2000 TEXAS TECH 7-9 4-2 3-7 0-0 2015 IOWA STATE 46-49-4 27-21-1 17-28-3 2-0 2015 Troy State (Ala.) 1-0 1-0 0-0 0-0 2003 MANSAS 44-64-5 25-27-3 19-37-2 0-0 2015 Tiulsa 6-11-1 3-2 3-9-1 0-0 1988 Kansas City Medical 0-1 0-1 0-1 0-0 0-0 1901 UCLA 1-2 1-0 0-1 0-1 0-1 2014 Kansas City Medical 1-0 1-0 0-0 0-0 1901 UCLA 1-2 1-0 0-1 0-0 2014 Kansas City West 1-0 1-0 0-0 0-0 1901 UCLA 1-2 1-0 0-1 0-0 2014 Kansas City Medical 1-0 1-0 0-0 0-0 1914 UTSA 1-0 0-0 0-1 0-0												
New State 1-0												
Function City HS. 1-0 1-0 0-0 0-0 1898 Tulane												
KANSAS 44-64-5 25-27-3 19-37-2 0-0 2015 Tulsa 6-11-1 3-2 3-9-1 0-0 1988 Kansas City Medical 0-1 0-1 0-0 0-0 1901 UCLA 1-2 1-0 0-1 0-1 2014 Kansas City Wets 1-0 1-0 0-0 0-0 1907 UTFP 2-1 2-0 0-1 0-0 2015 KSTC-Emptoria State 13-8-3 10-2-3 3-6 0-0 1940 UTSA 1-0 0-0 0-1 0-0 2015 KSTC-Pittsburg 1-0 1-0 0-0 0-0 1931 Utah State 2-3 2-2 0-1 0-0 1999 Kansas Wesleyan 7-0 4-0 0-0 0-0 2011 Virginia Tech 1-1 0-1 0-0 1984 Kent Usky 1-3 1-0 0-0 0-0 1983 Washburn (Kan) 18-10-2 8-4-1 10-6-1 0-0 1968												
Kansas City Medical 0-1 0-1 0-0 0-0 1901 UCLA 1-2 1-0 0-1 0-1 2014 Kansas City Vets 1-0 1-0 0-0 0-0 1907 UTEP 2-1 2-0 0-1 0-0 2014 KSTC-Pittsburg 1-0 1-0 1-0 0-0 0-0 1907 UTSA 1-0 0-0 0-0 2015 KSTC-Pittsburg 1-0 1-0 0-0 0-0 1931 Utlah State 2-3 2-2 0-1 0-0 1999 Kansas Wesleyan 7-0 4-0 0-0 0-0 2011 Virginia Tech 1-1 0-1 0-0 0-0 1998 Kentucky 1-3 1-0 0-3 0-0 1983 Wake Forest 1-1 0-1 1-0 0-0 1968 Kentucky 1-3 1-0 0-0 0-0 1983 Wake Forest 1-1 0-1 0-0 0-0 1976 Lo												
KSTC-Emporia State 13-8-3 10-2-3 3-6 0-0 1940 UTSA 1-0 0-0 0-0 1-0 0-0 1-0 0-0 2015 KSTC-Pittsburg 1-0 1-0 0-0 0-0 0-0 1931 Utah State 2-3 2-2 0-1 0-0 1999 Kansas Wesleyan 7-0 4-0 0-0 3-0 1942 Vanderbilt 0-1 0-0 0-1 0-0 0-1 0-0 1984 Kent State 1-0 1-0 0-0 0-1 0-0 1984 Kent State 1-0 1-0 0-0 0-0 1983 Wake Forest 1-1 0-1 1-0 0-0 1968 Kentucky 1-3 1-0 0-3 0-0 1983 Wake Forest 1-1 0-1 1-0 0-0 1976 Louis sina Albert 1-1 0-1 0-0 0-0 1983 Wake Forest 1-1 0-1 1-0 0-0 1943 Louis in Albert 1-1 0-1 1-0 0-0 1943 Louis in Albert 1-1 0-1 1-0 0-0 1943 Washington 1-4 0-0 0-4 1-0 1999 Louis in Albert 1-1 0-1 0-0 0-0 1983 Washington 1-4 0-0 0-4 1-0 1999 Louis in Albert 1-1 0-1 0-0 0-0 1993 Washington 1-4 0-0 0-4 1-0 1999 Louis in Albert 1-1 0-1 0-0 0-0 1993 Washington 1-4 0-0 0-4 1-0 1999 Louis in Albert 1-1 0-1 0-0 0-0 1993 Washington 1-4 0-0 0-4 1-0 1999 Louis in Albert 1-1 0-1 0-0 0-0 1993 Washington 1-4 0-0 0-0 0-1 1993 Washington 1-4 0-0 0-0 0-0 1-1 0-0 1993 Washington 1-4 0-0 0-0 0-0 1-1 0-0 1993 Washington 1-4 0-0 0-0 1-1 0-0 0-0 0-0 1993 Washington 1-4 0-0 0-0 1-1 0-0 0-0 0-0 1993 Washington 1-1 0-0 0-0 0-0 0-0 0-0 1993 Washington 1-1 0-0 0-0 0-0 0-0 0-0 0-0 0-0 0-0 0-0			0-1	0-0	0-0	1901				0-1	0-1	2014
KSTC-Pittsburg 1-0 1-0 0-0 0-0 1931 Utah State 2-3 2-2 0-1 0-0 1999 Kansas Wesleyan .7-0 4-0 0-0 3-0 1942 Vanderbilt .0-1 0-0 0-1 0-0 1984 Kent State 1-0 1-0 0-0 0-0 2011 Virginia Tech 1-1 0-1 1-0 0-0 1968 Kentucky 1-3 1-0 0-3 0-0 1983 Wash Forest 1-1 0-1 1-0 0-0 1976 Long Beach State 0-1 0-1 0-0 0-0 1983 Washburn (Kan) 18-10-2 8-4-1 10-6-1 0-0 1976 Louisiana 4-1 4-0 0-1 0-0 2013 Washington (Mon) 1-4 0-0 0-4 1-0 1999 Louisiana State 0-1 0-0 0-1 0-0 1980 Washington HS 0-0-1 0-0 0-0 1991	Kansas City Vets	1-0	1-0	0-0	0-0	1907	UTEP	2-1	2-0	0-1	0-0	2014
Kansas Wesleyan 7-0 4-0 0-0 3-0 1942 Vanderbilt 0-1 0-0 0-1 0-0 1984 Kent State 1-0 1-0 0-0 0-0 2011 Virginia Tech 1-1 0-1 1-0 0-0 1968 Kentucky 1-3 1-0 0-3 0-0 1983 Wake Forest 1-1 0-1 1-0 0-0 1976 Long Beach State 0-1 0-1 0-0 0-0 1983 Washburn (Kan.) 18-10-2 8-4-1 10-6-1 0-0 1943 Louisiana 4-1 4-0 0-1 0-0 2013 Washington 1-4 0-0 0-4 1-0 1993 Louisiana State 0-1 0-0 0-0 2002 Washington (Mo.) 4-1 2-1 2-0 0-0 1933 Louisiana State 0-1 0-0 0-0 1980 Washington (Mo.) 4-1 2-1 2-0 0-0 1901 Louisian	KSTC-Emporia State	13-8-3	10-2-3	3-6	0-0	1940	UTSA	1-0	0-0	1-0	0-0	2015
Kent State 1-0 1-0 0-0 0-0 2011 Virginia Tech 1-1 0-1 1-0 0-0 1988 Kentucky 1-3 1-0 0-3 0-0 1983 Wake Forest 1-1 0-1 1-0 0-0 1976 Long Beach State 0-1 0-1 0-0 0-0 1983 Washburn (Kan.) 18-10-2 8-4-1 10-6-1 0-0 1943 Louisiana 4-1 4-0 0-1 0-0 2013 Washington 1-4 0-0 0-4 1-0 1999 Louisiana-Monroe 2-0 2-0 0-0 0-0 2002 Washington (Mo.) 4-1 2-1 2-0 0-0 1993 Louisiana State 0-1 0-0 0-1 0-0 1980 Washington HS 0-0-1 0-0 0-0-1 1901 Louisiana Tech 3-1 3-1 0-0 0-0 2015 WEST VIRGINIA 5-1 2-0 3-1 0-0 2015	KSTC-Pittsburg	1-0	1-0	0-0	0-0	1931			2-2	0-1	0-0	1999
Kentucky. 1-3 1-0 0-3 0-0 1983 Wake Forest 1-1 0-1 1-0 0-0 1976 Long Beach State 0-1 0-1 0-0 0-0 1983 Washburn (Kan.) 18-10-2 8-4-1 10-6-1 0-0 1943 Louisiana 4-1 4-0 0-1 0-0 2013 Washington 1-4 0-0 0-4 1-0 1999 Louisiana-Monroe 2-0 2-0 0-0 0-0 2002 Washington (Mo.) 4-1 2-1 2-0 0-0 1933 Louisiana State 0-1 0-0 0-1 0-0 1980 Washington (Mo.) 4-1 2-1 2-0 0-0 1903 Louisiana State 0-1 0-0 0-0 1980 Washington HS 0-0-1 0-0 0-0-1 1901 Louisiana Tech 3-1 3-1 0-0 0-0 2015 WEST VIRGINIA 5-1 2-0 3-1 0-0 2015			4-0	0-0	3-0	1942			0-0	0-1	0-0	1984
Long Beach State 0-1 0-1 0-0 0-0 1983 Washburn (Kan.) 18-10-2 8-4-1 10-6-1 0-0 1943 Louisiana 4-1 4-0 0-1 0-0 2013 Washington 1-4 0-0 0-4 1-0 1999 Louisiana-Monroe 2-0 2-0 0-0 0-0 2002 Washington (Mo.) 4-1 2-1 2-0 0-0 1933 Louisiana State 0-1 0-0 0-1 0-0 1980 Washington HS 0-0-1 0-0 0-0-1 1901 Louisiana Tech 3-1 3-1 0-0 0-0 2015 WEST VIRGINIA 5-1 2-0 3-1 0-0 2015 Louisville 0-2 0-1 0-1 0-0 2008 Western Illinois 2-0 2-0 0-0 0-0 1990 Manhattan HS 1-0 1-0 0-0 1934 Wichita State 17-4-2 12-3-1 5-1-1 0-0 1985							•					
Louisiana 4-1 4-0 0-1 0-0 2013 Washington 1-4 0-0 0-4 1-0 1999 Louisiana-Monroe 2-0 2-0 0-0 0-0 2002 Washington (Mo.) 4-1 2-1 2-0 0-0 1933 Louisiana State 0-1 0-0 0-1 0-0 1980 Washington HS 0-0-1 0-0 0-0-1 1901 Louisiana Tech 3-1 3-1 0-0 0-0 2015 WEST VIRGINIA 5-1 2-0 3-1 0-0 2015 Louisville 0-2 0-1 0-1 0-0 2008 Western Illinois 2-0 2-0 0-0 0-0 1990 Manhattan HS 1-0 1-0 0-0 1901 Western Kentucky 3-0 3-0 0-0 0-0 2004 Manhattan (N.Y) 0-0-1 0-0 1934 Wichita State 17-4-2 12-3-1 5-1-1 0-0 1985 Marquette (Wis.) 6-												
Louisiana-Monroe 2-0 2-0 0-0 0-0 2002 Washington (Mo.) 4-1 2-1 2-0 0-0 1933 Louisiana State 0-1 0-0 0-1 0-0 1980 Washington HS 0-0-1 0-0 0-0-1 0-0 1901 Louisiana Tech 3-1 3-1 0-0 0-0 2015 WEST VIRGINIA 5-1 2-0 3-1 0-0 2015 Louisville 0-2 0-1 0-1 0-0 2008 Western Klentucky 3-0 3-0 0-0 0-0 1990 Manhattan HS 1-0 1-0 0-0 1901 Western Kentucky 3-0 3-0 0-0 0-0 2004 Manhattan (N.Y) 0-0-1 0-0 1934 Wichita State 17-4-2 12-31 5-1-1 0-0 1985 Marquette (Wis.) 6-7 1-0 5-7 0-0 1956 William Jewell (Mo.) 1-1 1-1 0-0 0-0 1943 <t< td=""><td></td><td></td><td></td><td></td><td></td><td></td><td></td><td></td><td></td><td></td><td></td><td></td></t<>												
Louisiana State 0-1 0-0 0-1 0-0 1980 Washington HS 0-0-1 0-0 0-0-1 0-0 1901 Louisiana Tech 3-1 3-1 0-0 0-0 2015 WEST VIRGINIA 5-1 2-0 3-1 0-0 2015 Louisville 0-2 0-1 0-1 0-0 2008 Western Illinois 2-0 2-0 0-0 0-0 1990 Manhattan HS 1-0 1-0 0-0 1901 Western Kentucky 3-0 3-0 0-0 0-0 2004 Manhattan (N.Y) 0-0-1 0-0 1934 Wichita State 17-4-2 12-3-1 5-1-1 0-0 1985 Marquette (Wis.) 6-7 1-0 5-7 0-0 1956 William Jewell (Mo.) 1-1 1-1 0-0 0-0 1943 Massachusetts 3-0 3-0 0-0 0-0 2006 Wisconsin 0-2 0-0 0-1 1-1 192 McNeese S												
Louisiana Tech. 3-1 3-1 0-0 0-0 2015 WEST VIRGINIA 5-1 2-0 3-1 0-0 2015 Louisville 0-2 0-1 0-1 0-0 2008 Western Illinois 2-0 2-0 0-0 0-0 1990 Manhattan HS 1-0 1-0 0-0 0-0 1901 Western Kentucky 3-0 3-0 0-0 0-0 2004 Manhattan (N.Y) 0-0-1 0-0 1934 Wichita State 17-4-2 12-3-1 5-1-1 0-0 1985 Marquette (Wis.) 6-7 1-0 5-7 0-0 1956 William Jewell (Mo.) 1-1 1-1 0-0 0-0 1943 Marshall (W.Va.) 2-1 1-1 1-0 0-0 2006 Wisconsin 0-2 0-0 0-1 1982 Massachusetts 3-0 3-0 0-0 0-0 2013 Wyoming 4-4 2-2 1-2 1-0 1993 McNeese State (L							-					
Louisville 0-2 0-1 0-1 0-0 2008 Western Illinois 2-0 2-0 0-0 0-0 1990 Manhattan HS 1-0 1-0 0-0 0-0 1901 Western Kentucky 3-0 3-0 0-0 0-0 2004 Manhattan (N.Y) 0-0-1 0-0 1934 Wichita State 17-4-2 12-3-1 5-1-1 0-0 1985 Marquette (Wis.) 6-7 1-0 5-7 0-0 1956 William Jewell (Mo.) 1-1 1-1 0-0 0-0 1943 Marshall (W.Va.) 2-1 1-1 1-0 0-0 2006 Wisconsin 0-2 0-0 0-1 0-1 1982 Massachusetts 3-0 3-0 0-0 0-0 2013 Wyoming 4-4 2-2 1-2 1-0 1993 McNeese State (La.) 1-0 0-0 0-0 2003 8 9 4-4 2-2 1-2 1-0 1993												
Manhattan HS 1-0 1-0 0-0 0-0 1901 Western Kentucky 3-0 3-0 0-0 0-0 0-0 2004 Manhattan (N.Y) .0-0-1 0-0 0-0 1934 Wichita State .17-4-2 12-3-1 5-1-1 0-0 1985 Marquette (Wis.) 6-7 1-0 5-7 0-0 1956 William Jewell (Mo.) 1-1 1-1 0-0 0-0 1943 Marshall (W.Va.) 2-1 1-1 1-0 0-0 2006 Wisconsin 0-2 0-0 0-1 0-1 1982 Massachusetts 3-0 3-0 0-0 0-0 2013 Wyoming 4-4 2-2 1-2 1-0 1993 McNeese State (La.) 1-0 0-0 0-0 2003 2003 1-0 1-0 1-0 1-0 1-0 1-0 1-0 1-0 1-0 1-0 1-0 1-0 1-0 1-0 1-0 1-0 1-0 1-0 1-0												
Manhattan (N.Y.) 0-0-1 0-0 0-0-1 0-0 1934 Wichita State 17-4-2 12-3-1 5-1-1 0-0 1985 Marquette (Wis.) 6-7 1-0 5-7 0-0 1956 William Jewell (Mo.) 1-1 1-1 0-0 0-0 1943 Marshall (W.Va.) 2-1 1-1 1-0 0-0 2006 Wisconsin 0-2 0-0 0-1 0-1 1982 Massachusetts 3-0 3-0 0-0 0-0 2013 Wyoming 4-4 2-2 1-2 1-0 1993 McNeese State (La.) 1-0 0-0 0-0 2003 2003 2003 2003 2003												
Marquette (Wis.) 6-7 1-0 5-7 0-0 1956 William Jewell (Mo.) 1-1 1-1 0-0 0-0 1943 Marshall (W.Va.) 2-1 1-1 1-0 0-0 2006 Wisconsin 0-2 0-0 0-1 0-1 1982 Massachusetts 3-0 3-0 0-0 0-0 2013 Wyoming 4-4 2-2 1-2 1-0 1993 McNeese State (La.) 1-0 0-0 0-0 2003 2003 2003 2003 2004 <td></td> <td></td> <td></td> <td></td> <td></td> <td></td> <td>•</td> <td></td> <td></td> <td></td> <td></td> <td></td>							•					
Marshall (W.Va.) 2-1 1-1 1-0 0-0 2006 Wisconsin 0-2 0-0 0-1 0-1 1982 Massachusetts 3-0 3-0 0-0 0-0 2013 Wyoming 4-4 2-2 1-2 1-0 1993 McNesee State (La.) 1-0 1-0 0-0 0-0 2003												
Massachusetts 3-0 3-0 0-0 0-0 2013 Wyoming 4-4 2-2 1-2 1-0 1993 McNeese State (La.) 1-0 1-0 0-0 0-0 2003 2003 4-4 2-2 1-2 1-0 </td <td></td>												
McNeese State (La.)												
Memphis2-1 1-0 1-1 0-0 1973 2016 opponents in BOLD CAPS	McNeese State (La.)	1-0	1-0	0-0	0-0	2003						
	Memphis	2-1	1-0	1-1	0-0	1973	2016 opponents in BOLD CAPS					

		7		
BAYLOR [7-6-0]	11/13/54W	12-0 H	KANSAS [44-64-5]	11/7/87 T 17-17 H
9/20/69W 45-15 A	10/22/55W	9-7 A	10/7/02 L 0-16	A 11/5/88 L 12-30 A
11/7/98W 49-6 A	11/17/56W	32-6 H	10/3/03 L 0-10	A 10/28/89 L 16-21 H
10/30/99W 48-7 H	10/26/57W	14-10 A	11/18/04 L 4-41	H 10/27/90 L 24-27 A
10/26/2002W 44-10 A	11/15/58W	14-6 H	11/16/04 L 4-41 11/25/05 L 0-28	10/12/91W 16-12 H
11/1/2003W 38-10 H	10/24/59L	0-26 A	11/23/06W 6-4	H 10/10/92 L 7-31 A
9/30/2006 L 3-17 A	11/12/60L	7-20 H	10/26/07 L 10-29	A 10/9/93W 10-9 H
10/27/2007W 51-13 H		7-31 A	10/10/08 L 6-12	10/6/94W 21-13 A
10/23/2010 L 42-47 A	11/17/62 L	14-28 H	10/16/09 L 3-5	10/28/95W 41-7 H
10/1/2011W 36-35 H		21-10 A	10/21/11 L 0-6	ii 11/9/96W 38-12 A
11/17/2012 L 24-52 A	11/14/64W	7-6 H	10/26/12 L 6-19	11/8/97W 48-16 H
10/12/2013 L 25-35 H		6-38 A	10/25/13 L 0-26	н 10/31/98W 54-6 A
12/6/2014 L 27-38 A		13-30 H	10/24/14 L 0-28	Λ 10/9/99W 50-9 H
11/5/2015 L 24-31 H		0-17 A	10/27/15 L 7-19	10/7/2000 W 52-13 A
11/3/2013 L 24-31 II		14-23 H	10/28/16 T 0-0	10/2//2001W 40-6 H
Baylor Series Notes	10/18/69W	34-7 H	11/3/17 L 0-9	н 11/2/2002W 64-0 A
K-State Points456	10/17/70W	17-0 A	11/28/18 L 7-13	Δ 10/25/2003W 42-6 H
Baylor Points		0-24 H	11/1/19 L 3-16	_Λ 10/9/2004 L 28-31 A
Record at Home4-2-0		22-55 A	10/30/20 L 0-14	10/8/2005W 12-3 H
Record at Hollie		21-19 H	10/29/21 L 7-21	Λ 11/18/2006 L 20-39 A
Games Decided by 3 Points or Less1-0-0	10/19/74 L	18-23 A	10/28/22 T 7-7	H 10/6/2007 L 24-30 H
Games Decided by 7 Points of Less1-0-0	10/11/75 L	7-17 H	10/26/22 T 7-7 10/27/23 T 0-0	Λ 11/1/2008 L 21-52 A
Longest Winning Streak 5 (1969, 1998-99, 2002-03)		14-45 A	10/18/24W 6-0	ц 11///2009W 1/-10 H
Current Streak 5 (1505, 1556-55, 2602-65)	11/12/77 L	15-22 H	10/17/25W 14-7	A 10/14/2010W 59-7 A
Last 10 Games		0-24 A	10/11/23W 14-7 10/16/26W 27-0	H 10/22/2011W 59-21 A
Biggest Win	10/13/79 L	3-7 H	10/15/27W 13-2	A 10/6/2012W 56-16 H
Biggest Loss	10/11/80L	7-31 A	10/13/27	H 11/30/2013W 31-10 A
Diggest Luss24-32 (2012)	10/31/81W	0-7 H	10/19/29W 6-0	A 11/29/2014W 51-13 H
		9-3 A		H 11/28/2015W 45-14 A
	11/12/83L	27-49 H		*KII forfaited its 20_18 win over K_State in 1980
	11/10/84 T	7-7 A		A No foreces its 20-10 with over 11-state in 1500.
FLORIDA ATLANTIC [1-0-0]	11/16/85 L	14-21 H	11/19/32 L 0-19	Kansas Series Notes
9/9/2006W 45-0 H	11/15/86 L	19-48 A	10/28/33W 6-0	A K-State Points
0,0,2000	11/14/87 L	14-16 A	10/20/34W 13-0	H Kansas Points 2,037
Florida Atlantic Series Notes		7-16 H	10/26/35 L 2-9	A Record at Home
K-State Points45	11/4/89 L	11-36 A	10/24/36W 26-6	Record at Kaneae IU_3/_7
Florida Atlantic Points0	11/3/90W	28-14 H	11/13/37W 7-0	A Campa Dacidad by 3 Paints or Lace 4.5.5
Record at Home1-0-0	11/9/91W	37-7 A	10/29/38 L 7-27	Games Decided by 7 Points of Less14-19-5
Record at Florida Atlantic0-0-0		22-13 H	11/4/39W 27-6	A Languet Winning Street 11 (1003 2003)
Games Decided by 3 Points or Less0-0-0		23-27 A	10/26/40W 20-0	Innest Losing Streak 10 (1956-65)
Games Decided by 7 Points or Less0-0-0		38-20 H	11/15/41 L 16-20	A Current Streek Won 7
Longest Winning Streak		49-7 A	10/24/42 L 7-19	I Last 10 Games 7-3
Current Streak		35-20 H	10/30/43 L 2-25	A Riggest Win 64.0 (2002)
Biggest Win		28-3 A	11/11/44W 18-14	n Riggest Loss 0-55 (1947)
DIGG031 1111		52-7 H	11/17/45 L 0-27	A ···
		35-28 A	11/16/46 L 0-34	H
		56-10 H	11/1/47 L 0-55	A
A 101111 07177		42-3 A	11/2/48 L 14-20	MICCOUDI CTATE 10 0 01
IOWA STATE [46-49-4]	11/9/2002W	58-7 H	10/29/49 L 0-38	MISSOURI STATE [3-0-0]
11/10/17 L 7-10 A		45-0 A	11/18/50 L 7-47	H 9/15/2007W 61-10 H
11/23/18W 11-0 H		23-37 H	10/27/51 L 14-33	A 9/11/2010W 48-24 H
11/15/19 L 0-46 A		17-45 A	11/1/52 L 6-26	H 9/1/2012W 51-9 H
11/12/20 L 0-17 H	10/28/2006W	31-10 H	11/7/53W 7-0	A
11/11/21 L 0-7 A		20-31 A	10/30/54W 28-6	H Missouri State Series Notes
11/11/22W 12-2 H		38-30 H	11/5/55W 46-0	A K-State Points160
10/20/23 T 7-7 A		24-23 1	11/3/56 L 15-20	H Missouri State Points43
11/1/24 L 0-21 H		27-20 1	11/9/57 L 7-13	A Record at Home3-0-0
11/19/25W 12-7 A		30-23 H	11/1/58 L 12-21	H Record at Missouri State0-0-0
11/20/26 L 2-3 H		27-21 A	10/17/59 L 14-33	A Games Decided by 3 Points or Less0-0-0
10/29/27 L 7-12 A		41-7 H	9/24/60 L 0-41	H Games Decided by 7 Points or Less0-0-0
11/17/28 L 0-7 A		32-28 A	11/11/61 L 0-34	A Longest Winning Streak
11/9/29W 3-2 H		38-35 H	11/3/62 L 0-38	H Current Streak
11/15/30W 13-0 A	1- Arrowhead Stadium; Kansas City, Mo.	00 00 11	11/2/63 L 0-34	A Last 10 Games
11/7/31 L 6-7 A	. , , , ,		10/31/64 L 0-7	H Biggest Win61-10 (2007)
11/5/32W 31-0 H	Iowa State Series Notes		10/30/65 L 0-34	A
11/11/33W 7-0 A	K-State Points	1.636	10/29/66 T 3-3	H
11/24/34W 20-0 H	lowa State Points		11/4/67 L 16-17	A
11/9/35W 6-0 A	Record at Home		11/16/68 L 29-38	H ON OKLAHOMA (10.72.4)
11/14/36W 47-7 H	Record at Iowa State		10/11/69W 26-22	OKLAHOMA [19-73-4]
11/20/37 L 7-13 A	Record at Neutral		10/3/70 L 15-21	H 10/20/08 L 4-33 H
11/12/38 T 13-13 H	Games Decided by 3 Points or Less		10/9/71 L 13-39	A 11/13/14 L 10-52 H
11/18/39 L 0-10 A	Games Decided by 7 Points or Less		10/14/72W 20-19	H 11/19/15 L 7-21 H
11/16/40 L 0-12 H	Longest Winning Streak		10/13/73 L 18-25	A 11/17/16W 14-13 A
11/10/40 L 0-12 II 11/22/41 T 12-12 A	Longest Losing Streak		10/12/74 L 13-20	H 11/26/19 L 3-14 H
11/22/41W 7-6 H	Current Streak		11/1/75 L 0-28	A 11/19/20 T 7-7 H
11/20/43 L 0-48 A	Last 10 Games		10/23/76 L 14-24	H 11/19/21W 14-7 H
11/20/70 L U-40 A		J-1	11/5/77 I 21_20	Δ 10/21/22 T 7-7 A

...0-48 (1943)

11/5/77

11/18/78.....W

11/3/79.....

11/1/80.....W

10/24/81.....

10/19/85.....

10/18/86.....W

.....W

..W

10/23/82.....

10/15/83......

10/13/84..

21-29

36-20

28-36

18-20*

14-17

36-7

3-31

24-7

7-38

29-12

A H

Н

Α

Н

A H

A H

10/21/22.....

11/23/23.....W

10/3/25W

10/23/26.....W

11/22/27.....W

10/27/28.....

10/25/30.....

10/24/31.....W

11/26/24...

10/26/29...

7-7

7-7

16-0

15-12

20-14

21-33

13-14

0-7

14-0

L

21-20

A H A H A

A H

A H

10/28/44.....

11/3/45.....

11/2/46.....

11/15/47

10/15/49.....

11/4/50.....

10/13/51.....

11/22/52.....

10/10/53.....W

10/2/48....

0-14

7-13

0-14

0-20

21-25

7-13

6-32

0-27

20-12

13-40

Н

Н

Α

Α

Biggest Loss

Biggest Win.....58-7 (2002)

10/22/32	L	13-20	A	Oklahoma Series Notes	1 000
11/18/33W		14-0	H	K-State Points	
11/17/34W		8-7	A	Oklahoma Points	,
11/16/35 11/7/36	L	0-3 6-6	H A	Record at Home Record at Oklahoma	
10/30/37	L	0-19	H	Record at Neutral	
11/5/38	Ĺ	0-13	A	Games Decided by 3 Points or	
11/11/39	ī	10-13	H	Games Decided by 7 Points or	
10/19/40	L	0-14	A	Longest Winning Streak	
10/18/41	L	0-16	Н	Longest Losing Streak	
11/7/42	L	0-76	Α	Current Streak	Lost 1
10/23/43	L	0-37	Н	Last 10 Games	3-7
10/21/44	L	0-68	Α	Biggest Win	
10/27/45	L	13-41	Н	Biggest Loss	0-76 (1942)
10/19/46	L	7-28	A		
11/8/47	L L	13-27	H		
10/16/48 11/5/49	Ĺ	0-42 0-39	A H	<u> </u>	
10/21/50	Ĺ	0-58	A		A ST. [24-38-0]
11/3/51	Ĺ	0-33	H	11/14/08W	40-10 H
10/25/52	L	6-49	Α	11/13/09W	9-0 H
10/31/53	L	0-34	Н	11/24/11W	11-0 H
10/23/54	L	0-21	Α	10/6/17W	23-0 H
10/29/55	L	7-40	Н	11/24/27 L	18-25 H 13-6 A
10/6/56	L	0-66	Α	10/6/28W 10/3/36W	13-6 A 31-0 A
11/2/57	L	0-13	H	9/20/47 L	0-12 H
10/25/58	L	6-40	A	11/20/48 L	6-42 A
11/7/59 10/22/60	L L	0-36 7-49	H A	11/12/49 L	14-26 H
11/4/61	Ĺ	6-17	H	11/25/50L	0-41 A
10/27/62	Ĺ	0-47	A	11/19/55L	0-28 A
10/26/63	Ĺ	9-34	H	9/22/56L	7-27 H
10/24/64	L	0-44	Α	11/8/58 L	7-14 A
10/23/65	L	0-27	Н	10/3/59 L	21-27 H
11/5/66	L	6-37	Α	11/5/60 L	7-28 H
10/21/67	L	7-46	Н	11/25/61 L 11/24/62 L	0-45 A 6-30 H
11/2/68	L	20-35	A	11/21/64W	17-14 H
10/25/69W		59-21	H	11/20/65 L	7-31 A
10/24/70W 10/23/71W	L	19-14 28-75	A H	11/19/66 L	6-21 H
10/28/72	Ĺ	0-52	A	11/25/67L	14-49 A
10/27/73	Ĺ	14-56	Ĥ	11/23/68W	21-14 H
10/26/74	Ĺ	0-63	A	11/8/69L	19-28 A
10/18/75	Ĺ	3-25	H	11/7/70W	28-15 H
11/6/76	L	20-49	Α	11/6/71W	35-23 A
10/29/77	L	7-42	Н	11/11/72 L	14-45 H
10/28/78	L	19-56	Α	11/10/73 L 11/9/74 L	9-28 A 5-29 H
10/20/79	L	6-38	Н	11/9/74 L 11/15/75 L	3-56 A
10/18/80	L	21-35	A	11/13/76 L	21-45 H
11/7/81 11/6/82	L L	21-28 10-24	H A	10/15/77 L	14-21 A
10/1/83	Ĺ	10-24	H	10/7/78W	18-7 H
9/29/84	Ĺ	6-24	A	11/17/79L	15-42 A
10/5/85	Ĺ	6-41	H	11/15/80L	0-10 H
10/4/86	L	10-56	Α	11/14/81L	10-31 A
10/17/87	L	10-59	Н	11/13/82 L	16-24 H
10/15/88	L	24-70	Α	11/5/83W	21-20 A
11/11/89	L	19-42	A	11/3/84 L 11/9/85 L	6-34 H 3-35 A
11/10/90	L	7-34	A	11/8/86 L	3-23 H
11/2/91	L	7-28	A	10/31/87 L	7-56 A
10/31/92 10/30/93W	L	14-16 21-7	A H	10/29/88L	27-45 H
10/29/94W		37-20	A	10/14/89L	13-17 A
11/4/95W		49-10	H	10/13/90W	23-17 H
10/26/96W		42-35	H	11/23/91W	36-26 A
10/25/97W		26-7	Α	11/21/92W	10-0 H
10/14/2000	L	31-41	Н	11/20/93W	21-17 A
12/2/2000	L	24-27	1	11/19/94W	23-6 H
9/29/2001	L	37-38	A	10/14/95W 10/17/98W	23-17 A 52-20 H
12/6/2003W		35-7	2	10/23/99W	44-21 A
10/16/2004	L L	21-31 21-43	H A	10/12/2002W	44-9 H
10/1/2005 10/25/2008	L	35-58	H	10/11/2003 L	34-38 A
10/31/2009	Ĺ	30-42	A	10/7/2006W	31-27 H
10/29/2011	Ĺ	17-58	Ĥ	10/20/2007 L	39-41 A
9/22/2012W		24-19	Α	10/30/2010 L	14-24 H
11/23/2013	L	31-41	Н	11/5/2011 L	45-52 A
10/18/2014W		31-30	Α	11/3/2012W	44-30 H
10/17/2015	L ia 12 Chamai	0-55	Н	10/5/2013 L 11/1/2014W	29-33 A 48-14 H
1- Kansas City, Mo. (2000 B 2- Kansas City, Mo. (2003 B				10/3/2015 L	34-36 A
		· ··/-/		, .,	

Oklahoma State Series Notes	
K-State Points	1,159
Oklahoma State Points	1,552
Record at Home	16-17
Record at Oklahoma State	8-21
Games Decided by 3 Points or Less	2-3-0
Games Decided by 7 Points or Less	8-10-0
Longest Winning Streak 9 (1990-95, 1990-95)	998-99, 2002)
Longest Losing Streak11 (1947-50, 195	5-56, 1958-62)
Current Streak	Lost 1
Last 10 Games	4-6
Biggest Win	44-9 (2002)
Biggest Loss	3-56 (1975)

STANFORD [0-0-0] First Meeting

TCU [4-5	i-0]		
11/30/22W		45-0	Н
9/17/83W		20-3	Н
9/22/84	L	10-42	Α
9/21/85	L	22-24	Н
9/20/86	L	22-35	Α
11/10/2012W		23-10	Α
11/16/2013W		33-31	Н
11/8/2014	L	20-41	Α
10/10/2015	L	45-52	Н

TCU Series Notes
K-State Points240
TCU Points238
Record at Home3-2-0
Record at TCU1-3-0
Games Decided by 3 Points or Less1-1-0
Games Decided by 7 Points or Less1-2-0
Longest Winning Streak 2 (1922, 1983 & 2012-13)
Current StreakLost 2
Biggest Win45-0 (1922)
Biggest Loss10-42 (1984)

TEXAS [<u>9-7-0</u>]	
11/18/13	L	0-46	1
10/2/26W		13-3	ŀ
11/11/27	L	7-41	1
9/26/42	L	0-64	1
9/19/98W		48-7	ŀ
10/2/99W		35-17	
10/19/2002	L	14-17	ŀ
10/4/2003	L	20-24	1
11/11/2006W		45-42	ŀ
9/29/2007W		41-21	1
11/6/2010W		39-14	ŀ
11/19/2011W		17-13	1
12/1/2012W		42-24	ŀ
9/21/2013	L	21-31	
10/25/2014W		23-0	ŀ
10/24/2015	L	9-23	1

Texas Series Notes	
K-State Points	374
Texas Points	387
Record at Home	6-1-0
Record at Texas	3-6-0
Games Decided by 3 Points or Less	1-1-0
Games Decided by 7 Points or Less	2-2-0
Longest Winning Streak 5 (2006-07	, 2010-12)
Longest Losing Streak 2 (1927, 1942 &	& 2002-03)
Current Streak	Lost 1
Last 10 Games	6-4
Biggest Win4	8-7 (1998)
Biggest Loss0	-64 (1942)

TEXAS	TECH	[7-9-0]	
11/30/33	L	0-6	Α
11/9/63	1	13-51	Α
9/6/86	L	7-41	Α
8/31/96W	1	21-14	Н
11/1/97W	1	13-2	Α
10/21/2000 W	I	28-23	Н
10/13/2001	L	19-38	Α
10/30/2004	L	25-35	Н
10/15/2005	L	20-59	Α
10/4/2008	L	28-58	Н
10/10/2009	L	14-66	Α
10/15/2011 W	I	41-34	Α
10/27/2012W	I	55-24	Н
11/9/2013 W	I	49-26	Α
10/4/2014W	I	45-13	Н
11/14/2015	L	44-59	Α

Texas Tech Series Notes	
K-State Points	422
Texas Tech Points	549
Record at Home	4-2-0
Record at Texas Tech	3-7-0
Games Decided by 3 Points or Less	0-0-0
Games Decided by 7 Points or Less	3-1-0
Longest Winning Streak	4 (2011-14)
Longest Losing Streak 5 (2001, 20	04-05, 2008-09)
Current Streak	Lost 1
Last 10 Games	4-6
Biggest Win	45-13 (2014)
Biggest Loss	14-66 (2009)

WEST V	IRGI	NIA [5-1-0)]
11/8/30	L	7-23	Α
10/31/31W		19-0	Α
10/20/2012W		55-14	Α
10/26/2013W		35-12	Н
11/20/2014W		26-20	Α
12/5/2015W		24-23	Н

West Viigilia series Notes	
K-State Points	166
West Virginia Points	92
Record at Home	2-0-0
Record at West Virginia	3-1-0
Games Decided by 3 Points or Less	1-0-0
Games Decided by 7 Points or Less	2-0-0
Longest Winning Streak5	(1931, 2012-15)
Longest Losing Streak	1 (1930)
Current streak	Won 5
Biggest win	55-14 (2012)
Biggest loss	23-7 (1930)



	20HEDOFE
09.02	KANSAS STATE
09.17	USC*
09.24	at UCLA*
09.30	at Washington*
10.08	WASHINGTON STATE*
10.15	at Notre Dame
10.22	COLORADO*
10.29	at Arizona*
11.05	OREGON STATE*
11.12	at Oregon*
11.19	at California*
11.26	RICE
* Pac-	-12 Conference Game

at Stanford

September 2 • 8 p.m. (CT) Stanford Stadium Palo Alto, Calif. FS1

QUICK FACTS

Location	Palo Alto, Calif
Enrollment	16,770
Nickname	Cardina
Colors	Cardinal and White
Conference	Pac-12
Stadium Stanfo	rd Stadium (50,424)
Athletics Directo	rBernard Mui
2015 Overall Red	ord 12-2
2015 Conf. Recor	rd/Finish 8-1/1s
PostseasonR	ose Bowl Champions
Head Coach	David Shaw
Overall Record	(Yrs) 54-14 (5)
Record at Scho	ool (Yrs) Same
Record vs. K-S	tate0-0

MEDIA INFORMATION

Football SID	Alan George
Office Phone	(574) 340-3977
Email	alan.george@stanford.edu
Website	GoStanford.com
Twitter Handles	@GoStanford, @StanfordFball



DAVID SHAW



ALAN GEORGE

FLORIDA ATLANTIC

September 17 • 1:30 p.m. Bill Snyder Family Stadium Manhattan, Kan. FSN

QUICK FACTS

Location	Boca Raton, Fla.
Enrollment	30,364
Nickname	Owls
Colors	Blue and Red
Conference C	Conference USA [East]
Stadium	AU Stadium (29,495)
Athletics Direct	or Patrick Chun
2015 Overall Re	cord 3-9
2015 Conf. Rec./	Finish 3-5/t4th (East)
Postseason	None
Head Coach	Charlie Partridge
Overall Recor	d (Yrs) 6-18 (2)
	ool (Yrs) Same
Record vs. K-S	State0-0

MEDIA INFORMATION

SCHEDULE

09.03 SOUTHERN ILLINOIS

09.17 at Kansas State 09.24 BALL STATE 10.01 at FIU* 10.08 CHARLOTTE* 10.15 at Marshall* 10.29 WESTERN KENTUCKY* 11.05 at Rice* 11.11 UTEP* 11.19 OLD DOMINION* 11.26 at Middle Tennessee * Conference USA Game

09.10 at Miami

Football SID	Katrina McCormack
Office Phone	(561) 297-3163
Email	kmccormi@fau.edu
Website	FAUSports.com
	@FAUOwlAthletics, @FAU football



CHARLIE PARTRIDGE



KATRINA McCORMACK Media Contact

	OCHEDULE
09.01	SOUTHWESTERN (KS) COL
09.10	at Murray State
09.24	at Kansas State
10.01	at Indiana State*
10.08	NORTH DAKOTA STATE*
10.15	WESTERN ILLINOIS*
10.22	at Northern Iowa*
10.29	SOUTHERN ILLINOIS*
11.05	at South Dakota State*
11.12	at Illinois State*
11.19	YOUNGSTOWN STATE*
* Misse	ouri Valley Conference Gam

MISSOURI STATE

September 24 • 6:10 p.m. Bill Snyder Family Stadium Manhattan, Kan. K-StateHD.TV

QUICK FACTS

~~.~.	
LocationSpi	ringfield, Mo.
Enrollment	24,489
Nickname	Bears
ColorsMaroo	on and White
ConferenceMi	ssouri Valley
StadiumPlaster Stadi	um (17,500)
Athletics Director	Kyle Moats
2015 Overall Record	1-10
2015 Conf. Rec./Finish	0-8/10th
Postseason	None
Head Coach	Dave Steckel
Overall Record (Yrs)	1-10 (1)
Record at School (Yrs)	Same
Record vs. K-State	0-0

MEDIA INFORMATION

Football SID	Eric Doennig
Office Phone	(417) 836-4586
Email	EricDoennig@missouristate.edu
Website	MissouriStateBears.com
Twitter Handles	@MissouriStBears, @MOStateFootbal



DAVE STECKEL



ERIC DOENNIG

SCHEDIII F

	POUEDOFE
09.03	MISSOURI
09.10	YOUNGSTOWN STATE
09.24	vs. BYU
Fed	ExField; Landover, Md.
10.01	KANSAS STATE*
10.15	at Texas Tech*
10.22	TCU*
10.29	at Oklahoma State*
11.05	KANSAS*
11.12	at Texas*
11.19	OKLAHOMA*
11.26	at Iowa State*
12.03	BAYLOR*
* Big i	12 Conference Game

at West Virginia
October 1
Milan Puskar Stadium Morgantown, W.Va.

QUICK FACTS

40.01.17.010	
LocationMorga	ntown, W.Va.
Enrollment	32,348
Nickname	Mountaineers
Colors Old G	old and Blue
Conference	Big 12
StadiumMilan Puskar Sta	dium (60,000)
Athletics Director	Shane Lyons
2015 Overall Record	8-5
2015 Conf. Rec./Finish	4-5/t5th
PostseasonCactus Bow	l Champions
Head CoachDai	na Holgorsen
Overall Record (Yrs)	36-28 (5)
Record at School (Yrs)	Same
Record vs. K-State	0-4

MEDIA INFORMATION

Football SID	Mike Montoro
Office Phone	(304) 293-2821
Email	mike.montoro@mail.wvu.edu
Website	WVUSports.com
Twitter Handles	@WVUSports, @WVUfootball



DANA HOLGORSEN Head Coach



MIKE MONTORO Media Contact



	SCHEDULE
09.03	STEPHEN F. AUSTIN
09.10	at Arizona State
09.17	LOUISIANA TECH
09.29	KANSAS*
10.08	at Kansas State*
10.15	WEST VIRGINIA*
10.22	OKLAHOMA*
10.29	at TCU*
11.05	TEXAS*
11.12	at Oklahoma State*
11.19	at Iowa State*
11.25	vs. Baylor*
AT&T	Stadium; Arlington, Te.
* Big 1	2 Conference Game
	09.10 09.17 09.29 10.08 10.15 10.22 10.29 11.05 11.12 11.19 11.25 AT&T.

TEXAS TECH

October 8 Bill Snyder Family Stadium Manhattan, Kan.

QUICK FACTS

Location Lubbock, Texa: Enrollment 35,893 Nickname Red Raider: Colors Scarlet and Black Conference Big 12 Stadium Jones AT&T Stadium (60,454 Athletics Director Kirby Hocut 2015 Overall Record 7-6 2015 Conf. Rec./Finish 4-5/t5tl Postseason Texas Bow Head Coach Kliff Kingsburg Overall Record (Yrs) 19-19 (3 Record at School (Yrs) Same Record vs. K-State 1-2		
Nickname	Location	Lubbock, Texas
Colors	Enrollment	35,893
Conference Big 12 StadiumJones AT&T Stadium (60,454 Athletics Director	Nickname	Red Raiders
StadiumJones AT&T Stadium (60,454 Athletics Director	Colors	.Scarlet and Blacl
Athletics Director	Conference	Big 12
2015 Overall Record 7-6 2015 Conf. Rec./Finish 4-5/t5tt Postseason Texas Bow Head Coach Kliff Kingsbur Overall Record (Yrs) 19-19 (3 Record at School (Yrs) Same	StadiumJones AT&	T Stadium (60,454
2015 Conf. Rec./Finish4-5/t5tl Postseason	Athletics Director	Kirby Hocut
Postseason Texas Bow Head Coach Kliff Kingsbur Overall Record (Yrs) 19-19 (3 Record at School (Yrs) Same	2015 Overall Recor	' d 7-6
Head CoachKliff Kingsburg Overall Record (Yrs)19-19 (3 Record at School (Yrs)Same	2015 Conf. Rec./Fir	ıish 4-5/t5tl
Overall Record (Yrs) 19-19 (3 Record at School (Yrs) Same		
Record at School (Yrs) Same		
Record vs. K-State 1-2		
	Record vs. K-Stat	te 1-2

MEDIA INFORMATION

Football SID	Blake Zimmerman
Office Phone	(806) 742-2770
Email	blake.zimmerman@ttu.edu
Website	TexasTech.com
Twitter Handles	@TechAthletics, @TTU_WreckEm



KLIFF KINGSBURY



BLAKE ZIMMERMAN Media Contact



	SCHEDULE
09.03	vs. Houston*
NRG .	Stadium; Houston, Tex
09.10	LOUISIANA-MONROE
09.17	OHIO STATE
10.01	at TCU*
10.08	vs. Texas*
Cot	ton Bowl; Dallas, Texa
10.15	KANSAS STATE*
	at Texas Tech*
10.22	
10.22	at Texas Tech*
10.22 10.29 11.03	at Texas Tech* KANSAS*
10.22 10.29 11.03	at Texas Tech* KANSAS* at Iowa State* BAYLOR*
10.22 10.29 11.03 11.12 11.19 12.03	at Texas Tech* KANSAS* at lowa State* BAYLOR* at West Virginia OKLAHOMA STATE*
10.22 10.29 11.03 11.12 11.19 12.03	at Texas Tech* KANSAS* at Iowa State* BAYLOR* at West Virginia

OKLAHOMA

October 17 Memorial Stadium Norman, Okla.

QUICK FACTS

QUIUN I NOIO
LocationNorman, Okla
Enrollment30,813
NicknameSooners
Colors Crimson and Crean
ConferenceBig 12
Stadium Memorial Stadium (82,112
Athletics Director Joe Castiglione
2015 Overall Record 11-2
2015 Conf. Rec./Finish 8-1/1s
PostseasonCFP Semis at Orange Bow
Head CoachBob Stoops
Overall Record (Yrs) 179-46 (16
Record at School (Yrs) Same
Record vs. K-State10-3

MEDIA INFORMATION

Football SID	Mike Houck
Office Phone	(405) 325-8227
Email	mhouck@ou.edu
Website	SoonerSports.com
Twitter Handles	@0U Athletics, @0U Footbal



BOB STOOPS Head Coach



MIKE HOUCK Media Contact



SCHEDIII F

	20HEDOFE
09.04	NOTRE DAME
09.10	UTEP
09.17	at California
10.01	at Oklahoma State*
10.08	vs. Oklahoma
Cot	ton Bowl; Dallas, Texas
10.15	IOWA STATE*
10.22	at Kansas State*
	at Kansas State* BAYLOR*
10.29	
10.29 11.05	BAYLOR*
10.29 11.05	BAYLOR* at Texas Tech* WEST VIRGINIA*
10.29 11.05 11.12	BAYLOR* at Texas Tech* WEST VIRGINIA* at Kansas*
10.29 11.05 11.12 11.19 11.25	BAYLOR* at Texas Tech* WEST VIRGINIA* at Kansas*

QUICK FACTS

Location	Austin, Texas
Enrollment	52,076
Nickname	Longhorns
Colors	Burnt Orange and White
Conference	Big 12
StadiumTexa	s Memorial Stadium (100,119)
Athletics Dire	ctorMike Perrin
2015 Overall	Record 5-7
2015 Conf. Re	ecord/Finish4-5/t5th
	ecord/Finish4-5/t5th None
Postseason	
Postseason Head Coach	None
Postseason Head Coach Overall Rec	None Charlie Strong
Postseason Head Coach Overall Rec Record at S	

TEXAS

October 22

Bill Snyder Family Stadium

Manhattan, Kan.

MEDIA INFORMATION

Football SID	John Bianco
Office Phone	(512) 471-1346
Email	john.bianco@athletics.utexas.edu
Website	TexasSports.com
Twitter Handles	@TexasSports, @Longhorn_FB



CHARLIE STRONG



JOHN BIANCO Media Contact

at Baylor

November 19 McLane Stadium

Waco, Texas

at Iowa State

October 29 Jack Trice Stadium Ames, Iowa

QUICK FACTS

	Location Ames, lowa
SCHEDULE	Enrollment
09.03 NORTHERN IOWA	NicknameCyclones
09.10 at lowa	Colors Cardinal and Gold
09.17 at TCU*	ConferenceBig 12
09.24 SAN JOSE STATE	Stadium Jack Trice Stadium (56,800)
10.01 BAYLOR*	Athletics DirectorJamie Pollard
10.08 at Oklahoma State*	
10.15 at Texas*	2015 Overall Record
10.29 KANSAS STATE*	2015 Conf. Rec./Finish 2-7/9th
11.03 OKLAHOMA*	PostseasonNone
11.12 at Kansas*	Head Coach Matt Campbell
11.19 TEXAS TECH*	Overall Record (Yrs) 35-15 (5)
11.26 WEST VIRGINIA*	Record at School (Yrs)First Year
* Big 12 Conference Game	Record vs. K-State0-0

MEDIA INFORMATION

Football SID	Mike Green
Office Phone	(515) 294-3372
Email	mgreen@iastate.edu
Website	Cyclones.com
	@CycloneATH, @CycloneFB



MATT CAMPBELL



MIKE GREEN Media Contact

OKLAHOMA STATE

QUICK FACTS

	Location Stillwater, Okla.
SCHEDULE	Enrollment
09.03 SOUTHEASTERN LA.	Nickname Cowboys
09.10 CENTRAL MICHIGAN	ColorsOrange and Black
09.17 PITTSBURGH	ConferenceBig 12
09.24 at Baylor*	Stadium Boone Pickens Stadium (60,218)
10.01 TEXAS*	
10.08 IOWA STATE*	Athletics DirectorMike Holder
10.22 at Kansas*	2015 Overall Record
10.29 WEST VIRGINIA*	2015 Conf. Rec./Finish 7-2/t2nd
11.05 at Kansas State*	PostseasonSugar Bowl
11.12 TEXAS TECH*	Head CoachMike Gundy
11.19 at TCU*	Overall Record (Yrs) 94-47 (11)
12.03 at Oklahoma*	Record at School (Yrs) Same
* Big 12 Conference Game	Record vs. K-State5-3

November 5

Bill Snyder Family Stadium

Manhattan, Kan.

MEDIA INFORMATION

Football SID	Gavin Lang
Office Phone	(405) 744-3875
	gavin.lang@okstate.edu
	OKState.com
Twitter Handles	@OSIJAthletics @CowhovER



MIKE GUNDY Head Coach



GAVIN LANG Media Contact

QUICK FACTS

	Location Waco, Te
SCHEDULE	Enrollment
9.03 NORTHWESTERN STATE	NicknameBe
9.10 SMU	Colors Green and G
9.17 at Rice	
9.24 OKLAHOMA STATE*	ConferenceBig
0.01 at Iowa State*	Stadium McLane Stadium (45,0
0.15 KANSAS*	Athletics Director
0.29 at Texas*	2015 Overall Record 1
.1.05 TCU*	2015 Conf. Rec./Finish 6-3/
1.12 at Oklahoma*	
1.19 KANSAS STATE*	Postseason Russell Athletic Bowl Cha
1.25 vs. Texas Tech*	Acting Head CoachJim Gr
AT&T Stadium; Arlington, Texas	Overall Record (Yrs)110-115-1
2.03 at West Virginia*	Record at School (Yrs) First \
* Big 12 Conference Game	Record vs. K-State

MEDIA INFORMATION

Football SID	Heath Nielsen
	(254) 710-3538
Email	heath nielsen@baylor.edu
Website	BaylorBears.com
Twitter Handles	@BaylorAthletics, @BUFootball



JIM GROBE Acting Head Coach



HEATH NIELSEN Media Contact



LE

Waco, Texas	
16,787	SCHEDU
Bears	09.03 RHODE ISLANI
Green and Gold	09.10 OHIO
Big 12	09.17 at Memphis
AcLane Stadium (45,000)	09.29 at Texas Tech*
. , .	10.08 TCU*
ectorTBA	10.15 at Baylor*
Record 10-3	10.22 OKLAHOMA ST
ec./Finish 6-3/4th	10.29 at Oklahoma*
Russell Athletic Bowl Champ.	11.05 at West Virgini
CoachJim Grobe	11.12 IOWA STATE*
cord (Yrs)110-115-1 (19)	11.19 TEXAS*
School (Yrs)First Year	11.26 at Kansas Sta
K-State 0-1	* Big 12 Conference C
0 1	

KANSAS

November 26 Bill Snyder Family Stadium Manhattan, Kan.

QUICK FACTS

	Location La	wrence, Kan.
	Enrollment	27,983
	Nickname	Jayhawks
	ColorsCrims	son and Blue
	Conference	Big 12
	StadiumMemorial Stadi	um (50,071)
	Athletics DirectorDr. Sh	eahon Zenger
•		0-12
•	2015 Conf. Rec./Finish	0-9/10th
	Postseason	None
	Head Coach	David Beaty
		0-12 (1)
	Record at School (Yrs)	Same
	Record vs. K-State	0-1

MEDIA INFORMATION

Football SID	Katy Lonergar
	(785) 864-7314
Email	katyl@ku.edu
	KUAthletics.com
Twitter Handles	@KUAthletics, @KU_Footbal



DAVID BEATY Head Coach



Media Contact

	SCHEDULE
09.03	SOUTH DAKOTA STAT
09.10	ARKANSAS
09.17	IOWA STATE*
09.23	at SMU*
10.01	OKLAHOMA*
10.08	at Kansas*
10.22	at West Virginia*
10.29	TEXAS TECH*
11.05	at Baylor*
11.19	OKLAHOMA STATE*
11.25	at Texas*
12.03	KANSAS STATE
* Big 1	2 Conference Game
	09.10 09.17 09.23 10.01 10.08 10.22 10.29 11.05 11.19 11.25 12.03

at TCU

December 3 Amon G. Carter Stadium Fort Worth, Texas

QUICK FACTS

LocationFort Worth, Texas
Enrollment10,033
NicknameHorned Frog
ColorsPurple and White
ConferenceBig 12
Stadium Amon G. Carter Stadium (45,000
Athletics Director Chris Del Cont
2015 Overall Record 11-2
2015 Conf. Rec./Finish 7-2/t2nd
Postseason Alamo Bowl Champion:
Head Coach Gary Patterson
Overall Record (Yrs) 143-47 (15
Record at School (Yrs) Same
Record vs. K-State 2-1

MEDIA INFORMATION

Football SID	Mark Coher
Office Phone	(817) 257-5394
Email	m.cohen@tcu.edu
Website	GoFrogs.com
Twitter Handles@	TCU Athletics, @TCUFootbal



GARY PATTERSON Head Coach



MARK COHEN Media Contact

HEAD COACH

25TH YEAR

BILL SNYDER

17 BOWL GAMES TWO BIG 12 CHAMPIONSHIPS

the **fourth** person in the history of college football to be inducted into the Hall of Fame as an active coach



Five-Time National Coach of the Year

Precise. Intense. Tireless. Accomplished. Dedicated. Caring. Hall of Famer. Kansas State head coach Bill Snyder is all of these and much more.

To understand the full picture of Snyder, it is necessary to acknowledge his values, sincerity and warmth, along with the concern he shows for the people around him - all qualities that solidify his reputation as an innovator and mentor in college

The architect of the "greatest turnaround in college football history" returned to the sidelines in 2009 with hopes of revitalizing a program that he once built, piece by piece, into a national force. And, after seven seasons back in charge, he has done just that - and then some.

Over the past seven years under Snyder, K-State has totaled 57 victories - an average of 8.1 wins per year - advanced to six-straight bowl games, won a conference championship in 2012 and finished third or better in the ultra-competitive Big 12 Conference in three of the last five seasons.

However, the recent success should come as no surprise as Snyder took over a program in 1989 that was in the midst of a 27-game winless streak and turned it into a national contender that advanced to 11-straight bowl games and tallied six 11-win seasons over a seven-year stretch.

Turning around a program not only once, but twice, is one of the biggest reasons why Snyder became just the fourth person all-time to be elected to the College Football Hall of Fame as an active coach. The man who said, 'No,' to those who said it couldn't be done in Manhattan, Kansas, was enshrined in the hall in December 2015.

Snyder's squad was put to the ultimate test in 2015 as virtually everyone outside of the new Vanier Family Football Complex had concluded the season to be a failure in the middle of November. The difficulty of withstanding a large personnel turnover from the previous season was compounded by injuries at multiple positions early in the season, namely at quarterback and in the secondary. Following yet another rally that fell short at Texas Tech, the Wildcats were reeling, standing a 3-6 and suffering through a six-game losing streak.

With their backs firmly against the wall, the Wildcats trailed to Iowa State, 35-14, at halftime and saw a five-year bowl streak slipping away. However, Snyder's resilient group fought back and scored 10 points over the final 42 seconds of the contest to earn a 38-35 win and kick start a stretch of threestraight wins to end the season and become bowl eligible for a sixth-straight campaign.

Following the win against Iowa State, K-State routed its in-state rival, Kansas, for seventh-straight season and made another fourth-quarter comeback, this time against West Virginia, for a 24-23 win to earn another bowl berth. The in-season turnaround in 2015 was one of the best in school history. rivaled only by Snyder's 2002 and 2013 squads. With the feat, K-State became just the sixth Power 5 team in the 12-game schedule era (2006) to stave off bowl elimination in at least three-straight games (2-6 or 3-6 record). Additionally, the Wildcats became just the third team since 1980 (joining 2011 Illinois and 2015 Indiana) to have a six-game losing streak yet finish the season with bowl eligibility.

Throughout his entire coaching career, Snyder has emphasized an importance in special teams, and it was the specialty units that spearheaded the in-season turn around in 2015 as kick returner Morgan Burns was named the Big 12 Special Teams Player of the Year and an All-American by numerous outlets. In all, 10 Wildcats earned All-Big 12 honors, led by first teamers Burns, offensive lineman Cody Whitehair, place kicker Jack Cantele and fullback Winston Dimel.

Act Two of the renowned career started in 2009 when the Wildcats went 6-6 prior to a 7-5 campaign in 2010 and a berth in the inaugural Pinstripe Bowl.

K-State's climb back into the nation picture continued in 2011 as the Cats went 10-3, finished No. 8 in the BCS standings and earned their first Cotton Bowl invitation since 2001.

The bar was raised again in 2012 as Snyder led the Cats to their third conference championship in school history and first since 2003. Kansas State, which won its first 10 games of the season and finished the regular season at 11-1 with an 8-1 mark in Big 12 play, tied the school record for overall wins and conference victories while also ascending to No. 1 in the BCS rankings following its 10-0 start. Snyder went on to win the Bobby Dodd Coach of the Year Award as well as top Big 12 coach honors for the second straight season following the Cats' memorable 2012 campaign that culminated with a berth in the Tostitos Fiesta Bowl

Quarterback Collin Klein became just the second player in school history to be named a Heisman Trophy finalist, while a school-record 20 Wildcats earned All-Big 12 honors in 2012, including Klein (Big 12 Offensive Player of the Year), Arthur Brown (Big 12 Defensive Player of the Year) and Meshak Williams (Big 12 Defensive Lineman of the Year).

SNYDER AT K-STATE (1989-2015)

Year	Overall	Big 8/12	Finish
1989	1-10	0-7	8th
1990	5-6	2-5	T6th
1991	7-4	4-3	4th
1992	5-6	2-5	T6th
1993	9-2-1	4-2-1	3rd
1994	9-3	5-2	3rd
1995	10-2	5-2	T2nd
1996	9-3	6-2	3rd-N
1997	11-1	7-1	2nd-N
1998	11-2	8-0	1st-N
1999	11-1	7-1	T1st-N
2000	11-3	6-2	1st-N
2001	6-6	3-5	T4th-N
2002	11-2	6-2	2nd-N
2003	11-4	6-2	1st
2004	4-7	2-6	T5th-N
2005	5-6	2-6	6th-N
2009	6-6	4-4	T2nd-N
2010	7-6	3-5	3rd-N
2011	10-3	7-2	2nd
2012	11-2	8-1	1st
2013	8-5	5-4	5th
2014	9-3	7-2	3rd
2015	6-7	3-6	8th
Totals	193-101-1	112-77-1	

In 2013, K-State opened the year 2-4 with all four defeats being by 10 points or less. But Snyder's charges continued to improve each week and went on to become just the fourth team in Big 12 history to bounce back from the slow start to become bowl eligible. And, with a victory over Michigan in the Buffalo Wild Wings Bowl, the 2013 Wildcats became just the eighth FBS team in the BCS era to earn eight wins after starting a season 2-4 or worse.

The 2014 Wildcats collected their 13th season with nine or more wins and top-20 finish in the Associated Press poll. The Cats reached the top 10 during the season with a 7-1 start as K-State's lone early-season loss come at the hands of No. 5 Auburn. Led by Consensus All-American wide receiver **Tyler Lockett**, who became the school's first four-time All-American and school record holder for career catches, receiving yards and receiving touchdowns, the Cats played for a Big 12 Championship in the final weekend of the regular season.

A total of 14 players earned All-Big 12 honors in 2014 while Lockett was named Big 12 Special Teams Player of the Year for the second straight season and four-year starter **B.J. Finney** was Big 12 Offensive Lineman of the Year. Finney joined Lockett by earning All-America honors at center, while redshirt freshman place kicker **Matthew McCrane** was an honorable mention All-American.

In 2011, Snyder's Wildcats jumped out to a 7-0 start — the best in 12 years — which included big wins at Miami, against 15th-ranked Baylor and at Texas Tech. Following a two-game skid to a pair of nationally-ranked teams, the Wildcats got back into the win column with a thrilling four-overtime victory over Texas A&M — the longest conference game in Big 12 history — before ending the year with wins at Texas and against lowa State.

For his efforts in 2011, Snyder was named the Woody Hayes National Coach of the Year, as well as picking up national coaching honors from *Sporting News*, Rivals.com and CBSSports.com, and the Big 12 Coach of the Year by the AP and league's coaches. He also tutored 11 players to All-Big 12 honors, including the Defensive Newcomer of the Year in Brown and the Offensive Freshman of the Year in Lockett, who, along with **Nigel Malone**, was named a Walter Camp All-American.

In 2010, Śnyder's Wildcats jumped out to a 5-1 start, which included big wins over UCLA, Conference USA Champion UCF and lowa State, behind All-Big 12 running back **Daniel Thomas**, who became the fastest Wildcat in school history (in terms of games) to rush for 1,000 yards.

In his first season back as the head man of the Wildcat program, Snyder led the Wildcats to a 6-6 record in 2009 and a second-place finish in the Big 12 North. In fact, K-State was just one win away from advancing to the Big 12 Championship game as the Wildcats played at Nebraska in the regular-season finale with a championship game berth on the line.

K-State claimed more First Team All-Big 12 selections on offense than any other school with four. Thomas, the Big 12 Newcomer of the Year, led the league in rushing, while **Nick Stringer**, **Jeron Mastrud** and **Brandon Banks** also garnered first team honors.

Named the 32nd head football coach at K-State on Nov. 30, 1988, and again as the 34th on Nov. 24, 2008, Snyder has amassed a 193-101-1 (.656) record during his tenure with the Wildcats, including a 111-77-1 (.590) mark in Big 8/12 games. His 193 victories are nearly five times the man in second place on K-State's all-time coaching victories list and rank 29th in FBs history, including a No. 1 ranking among active coaches at their current schools. Additionally, he will become the 14th person in FBS history to be a head coach for at least 25 years at one school and never coach at another, while he is seven victories shy of becoming the 16th coach ever with 200 FBS victories.

But to fully understand the turnaround ushered in by Snyder at Kansas State one must only consider that the Wildcats had not won a game in the two previous seasons prior to his arrival. It also took K-State 51 seasons (1938-1988) to total just 130 wins, while the 12 head coaches prior to Snyder's arrival in Manhattan combined to win just 116 games from 1945-1988.

Snyder led Kansas State to 11-straight bowl berths between the 1993 and 2003 seasons, making K-State one of only seven programs in the nation to appear in the postseason every year during that stretch. During that span, Snyder's Wildcats won nearly 80 percent of their games, chalking up 109 victories — a staggering average of nearly 10 wins per season — and making Kansas State the nation's second-winningest program over that period.

And Snyder continued to break new ground with the Wildcats. Kansas State's 35-7 victory over top-ranked Oklahoma in the 2003 Big 12 Championship game lifted K-State to its first conference championship since Pappy **Waldorf**'s 1934 squad and secured the school's first BCS bowl berth in the Tostitos Fiesta Bowl.

With an 11-4 record in 2003, K-State was the only team in the country to win 11 games in six of the previous seven years and just the second program in the history of college football to win 11 games six times in a seven-year stretch.

Snyder's unprecedented success in 24 years at Kansas State has not gone unnoticed. He has been named the National Coach of the Year on five occasions (1991, 1994, 1998, 2011 and 2012). He has been a finalist for the prestigious Bear Bryant/FWAA National Coach of the Year Award in 1993, 1995, 2011 and 2012, while winning the award in 1998; a finalist for the Football News National Coach of the Year Award in 1995 and 1998; and a finalist for the AFCA National Coach of the Year Award in 1993 and 1998.

In 1993, he joined legendary Nebraska head coach **Bob Devaney** as the only head coaches in Big Eight history to be named Associated Press Big Eight Coach of the Year three times in a four-year period (1990, 1991 and 1993).

Since the inception of the Big 12 Conference, Snyder's Wildcats truly have been a dominant force in the league, ranking in the top three in overall Big 12 wins. Kansas State also won more Big 12 road games than any team in the league during Snyder's first tenure and advanced to the championship game three times.

Those facts alone demonstrate the continuing evolution of a power in the Big 12 and with it the recognition that Snyder is truly one of the finest coaches ever in college football.

The list of accomplishments Snyder has amassed in his 24 years is as endless as the time most people thought it would take for the Wildcats to be a consistent threat in the Big Eight, and now, Big 12 Conference.

Like so many in recent history, the 2003 campaign was a dramatically successful one for K-State, which ended the regular season with seven-straight wins, a fourth Big 12 North title, its first Big 12 Championship and another top-20 finish.

But the 2003 season was not without its bumps in the road as the Wildcats overcame their share of adversity to produce perhaps the greatest season in school history. Ranked as high as No. 6 nationally in the early going, a key injury to quarterback **EII Roberson** precipitated a three-game slide that threatened to wipe out a promising season.

The three losses all but erased K-State from the national consciousness, as the Wildcats slipped out of the both polls for the first time since the second game of the 2002 season. But Snyder was not about to allow the year to spiral out of control. He constantly reminded his players that they still controlled their own destiny, and if they could just go 1-0 each week, the season would take care of itself and the team would ultimately achieve its goals.

And like everything Snyder seems to touch, this strategy too worked, as the Wildcats rode their 1-0 mantra week after week all the way to a berth in the Tostitos Fiesta Bowl.

Along the way, five different Wildcats were lauded for their efforts with All-America honors, including K-State's first Associated Press first team All-American running back, **Darren Sproles**, who finished fifth in voting for the Heisman Trophy, was the Doak Walker Award runner-up and finished third on the AP's Player of the Year ballot.

But Sproles was the lone player with star power that returned for 2004. And though the little tank produced yet another record-breaking season capped by his third straight All-Big 12 selection, the lack of experience was one reason K-State struggled through a 4-7 rebuilding campaign.


The 2002 season was one of the best in Kansas State history, witnessed by the Wildcats' five-victory turnaround from the previous year's 6-6 team to a win in the Pacific Life Holiday Bowl and an 11-2 overall record.

In addition, the 2002 Wildcats set or tied 45 school records, including tying the mark for wins in a season.

Snyder's Wildcats finished the season with six consecutive victories, including the biggest wins in the history of the series in each of a three-week span against Kansas, lowa State and Nebraska.

The Wildcats' dominant play down the stretch of the 2002 season earned Snyder the recognition of his peers as the Big 12 Conference Coach of the Year.

In 2001, Snyder directed one of the best in-season turnarounds in school history. Despite losing four straight in the middle of the year and facing the fourth-toughest schedule in the nation, the Wildcats recovered to win four of their last five games to end the regular season with a 6-5 record and a berth in the Insight.com Bowl.





Despite the record, the quality of players produced by the Snyder-led coaching staff continued to attract national attention from those who best know the game.

Six K-State players were selected in the 2002 NFL Draft, the most of any team in the Big 12 Conference, with only six schools in the country having more players picked in the draft. Thanks to that draft, and many others before and after it, the Wildcats currently lead the Big 12 Conference by having a player selected in the NFL Draft each of the last 23 seasons.

The Wildcats started the 2000 season ranked in the top 10 for just the second time in school history and made a four-week run into the top five that saw K-State climb as high as No. 2. K-State won the Big 12 North Division for the second time in three years and earned at least a share of the title for the third consecutive season. K-State had six players named First Team All-Big 12 by the coaches, and Jamie Rheem, Mario Fatafehi and Quincy Morgan were All-Americans.

The 1999 season saw the Wildcats climb from No. 20 in the preseason poll to finish at No. 6 after starting the season with nine straight victories, and win 11 games for the third straight year. K-State tied Nebraska for the Wildcats' second consecutive Big 12 North Division Championship. All this came in what many thought would be a rebuilding season. K-State led the conference in first-team picks with seven.

In 1998, Snyder led K-State to its second straight 11-win season and a No. 4 ranking in the final polls. In November, K-State occupied a No. 1 ranking in a national poll for the first time in school history. The Wildcats won the Big 12 North and advanced to a bowl game for the sixth year in a row. K-State won its first 11 games of the season and ran its winning streak to a school-record 20 games before falling to Texas A&M in the Big 12 Championship game. Quarterback **Michael Bishop** became the first Wildcat to be a finalist for the Heisman Trophy, and a total of six players earned All-America honors.

Snyder earned National Coach of the Year honors from the Walter Camp Foundation, the Bobby Dodd Coach of the Year Foundation, the Associated Press, the Paul "Bear" Bryant Award and the Schutt Sports Group.

In 1997, Snyder led the Wildcats to their first 11-win season in school history, a No. 7 final ranking and the first 10-win regular season since 1910. It was just the third 10-win season in 102 years of K-State football. Kansas State won a school-record seven conference games, finishing second in the North to undefeated and eventual national champion Nebraska.

The Wildcats defeated South Division champion Texas A&M, 36-17. The season ended with a 35-18 win over Big East Conference champion Syracuse in the Tostitos Fiesta Bowl, with an estimated 50,000 K-State fans attending K-State's first-ever Alliance Bowl.

The 1996 season saw K-State finish with a 9-3 record, while more than 45,000 Wildcat fans painted Dallas purple for the Cotton Bowl, K-State's first-ever New Year's Day Bowl. Despite a 19-15 loss to No. 5 BYU, the support and respect for the K-State program grew to unprecedented heights.

In 1995, Snyder guided K-State to a 10-2 record, including a 5-2 Big Eight mark to tie for second behind national champion Nebraska. Following a 54-21 blitzing of WAC champion Colorado State in the Holiday Bowl, the Wildcats finished the season ranked sixth in the *USA Today*/CNN coaches' poll and seventh in the AP poll. Both rankings were the highest ever attained by a Kansas State football team to that point.

In 1993, Snyder guided K-State to its first bowl win in school history and, in 1994, the Wildcats cracked the top 10 for the first time in school history. In 1998, the K-State achieved a No. 1 national ranking in one of the major polls for the first time in the program's history.

Individually, Snyder has produced 55 different All-Americans during his 24 years as head coach, including eight consensus All-Americans: punter Sean Snyder (1992), free safety Jaime Mendez (1993), cornerback Chris Canty (1995 and 1996), place kicker Martin Gramatica (1997), punt returner David Allen (1998), linebacker Mark Simoneau (1999), cornerback Terence Newman (2002) and all-purpose player Tyler Lockett (2014).

Newman became the third Wildcat to win a national award when he was voted the 2002 Thorpe Award, given to the top collegiate defensive back. Gramatica was the 1997 Lou Groza Award winner, the first major award winner in Kansas State history. Bishop became the first K-State player to be named a finalist for the Heisman Trophy (finishing as runner-up) while winning the 1998 Davey O'Brien Award.

The foundation for K-State's turnaround was laid in 1989 during Snyder's first season in Manhattan. Although the season yielded just a 1-10 record, it became evident to everyone involved in the program that something special was happening. Most important, Snyder instilled a winning attitude and a healthy dose of self-respect and enthusiasm to a program that had been given up

In 1990, K-State was one of just four teams in the country to improve its record by four games with a 5-6 mark, including its first Big Eight Conference wins in four seasons with victories over Oklahoma State and Iowa State. Snyder again beat those two schools in 1991, while adding Kansas and Missouri to the list of his Big Eight victims to finish at 7-4 for K-State's first winning season since the Independence Bowl season of 1982. Heavy graduation losses on the offensive side of the ball resulted in a 5-6 mark in 1992, but the Cats were still able to hang their hats on their first perfect home season since 1934.

Of course, it should come as no surprise that Snyder would be this kind of architect for a building program. At lowa, he played a key role in the renaissance of a Hawkeye program that went from 17 consecutive losing seasons to eight straight bowls. Snyder was the mind behind lowa's potent offensive attack. The Hawkeye offense ranked first in passing efficiency and third in passing yardage nationally in Snyder's last five years of direction. In his final lowa season, the Peach Bowl team led the Big Ten, and ranked seventh nationally, with 277 passing yards per game. Snyder also served as quarterback coach at lowa and helped develop some of the best quarterbacks in NCAA history, including NFL players Chuck Long (second in Heisman voting), Mark Vlasic and Chuck Hartlieb, who wrapped up his career as the first Hawkeye to throw for 3,000 yards in back-to-back seasons.

Snyder began his full-time coaching career in 1964 as an assistant at Indio High School in California. In 1966 he served as

a GA at USC under **John McKay** before becoming head coach at Indio High in 1967. He accepted the same position at Santa Ana Foothill High School in 1969, where he stayed until 1973.

In 1974, Snyder became the offensive coordinator and swimming coach at Austin College in Sherman, Texas. He joined the North Texas staff in 1976 and helped author an impressive turnaround with a three-year record of 26-7.

During his three-year hiatus, Snyder remained involved with the university and is currently a member of several halls of fame that are listed below. The long-time mentor also involved in many organizations, which are listed below.

Snyder was awarded the 2015 Excellence in Mentoring Award by MENTOR: The National Mentoring Partnership in recognition of his longstanding commitment to meeting the mentoring needs of young people in Kansas.

Snyder, 76, received his B.A. from William Jewell in 1963. He earned his M.A. from Eastern New Mexico in 1965. As a player, he was a three-year letterwinner as a defensive back at William Jewell. Snyder and his wife, **Sharon**, have two sons — **Sean** nad **Ross** — and three daughters — **Shannon**, **Meredith** and **Whitney**. They also have eight grandchildren — **Sydney**, **Katherine**, **Tate**, **Matthew**, **Alexis**, **Gavin**, **Kadin** and **Tylin** — and one great-grandson, **D.J.**

IN THE HALL OF FAME

- · College Football Hall of Fame
- Kansas Sports Hall of Fame
- Missouri Sports Hall of Fame
- K-State Athletics Hall of Fame
- Austin College Athletics Hall of Fame
- . Holiday Bowl Hall of Fame
- · William Jewell College Hall of Fame
- Lafayette High School Hall of Fame

COMMUNITY INVOLVEMENT

- Chairman of the Kansas Mentors Council and the Kansas Leadership Council
- · Board of Directors for Kansas Leadership Center
- Board of Directors of Prairiefire Museum of Natural History (K.C.)
- Board of Trustees for the Kansas Sports Hall of Fame
- KSU Leadership Studies Advancement Council
- Terry C. Johnson Cancer Research Center Advisory Council
- Manhattan Community Foundation Board of Trustees
- KSU Foundation Board of Trustees
- Honorary Co-Chairman of the Kansas Masonic Partnership for Life



Career Highlights

- · 2012 Big 12 Champions
- · 2016 Alamo Bowl Participants
- 2015 Alamo Bowl Participants
- 2013 Buffalo Wild Wings Bowl Champions
- · 2013 Tostitos Fiesta Bowl Participants
- · 2012 Cotton Bowl Participants
- · 2010 Pinstripe Bowl Participants
- 2004 Tostitos Fiesta Bowl Participants
- · 2003 Big 12 Champions
- 2002 Holiday Bowl Champions
- 2001 Insight.com Bowl Participants
- 2001 Cotton Bowl Champions
- 1999 Holiday Bowl Champions
- 1998 Alamo Bowl Participants
- 1997 Tostitos Fiesta Bowl Champions
- 1997 Cotton Bowl Participants
- 1995 Holiday Bowl Champions
- 1994 Aloha Bowl Participants
- 1993 Copper Bowl Champions
- · 2012 Bobby Dodd National Coach of the Year
- 2012 Bear Bryant National Coach of the Year Finalist
- · 2012 Bobby Bowden National Coach of the Year Finalist
- 2012 Liberty Mutual National Coach of the Year Finalist
- · 2012 FWAA Eddie Robinson National Coach of the Year Finalist
- · 2012, 2014 Maxwell National Coach of the Year Semifinalist
- · 2011 Woody Hayes National Coach of the Year
- 2011 National Coach of the Year by Rivals.com/CBSSports.com/Sporting News
- · 2011 Liberty Mutual National Coach of the Year Finalist
- 2011 FWAA Eddie Robinson National Coach of the Year Finalist
- · 1998 Associated Press National Coach of the Year
- 1998 Walter Camp National Coach of the Year
- . 1998 Bear Bryant National Coach of the Year
- . 1998 Bobby Dodd National Coach of the Year
- . 1994 CNN National Coach of the Year
- · 1991 ESPN National Coach of the Year
- Finalist for ESPN's Coach of the Decade for the 1990s
- . Five-time Bear Bryant National Coach of the Year finalist
- Three-time Big Eight Coach of the Year (1990-91-93)
- Four-Time Big 12 Coach of the Year (1998, 2002, 2011, 2012)
- · 2009 Honorable Mention Big 12 Coach of the Year
- 2003 Big 12 Coach of the Year by Fort Worth Star-Telegram/ESPN.com
- 206 All-America honors
- Eight Consensus All-America honors
- 253 All-Conference honors since 1993, including a school-record 20 in 2012
- 12 Academic All-America honors
- 10 CFA National Scholar-Athletes
- 4 National Football Foundation Postgraduate Scholars
- 235 Academic All-Big Eight/Big 12 selections, including a school-record 29 in 2014
- School-record 193 wins... Adding all the victories from 1937-88 and 2006-08 totals 148 wins at K-State
- School-record 11 wins in 1997, 1998, 1999, 2000, 2002, 2003, 2012
- Guided K-State to its first Big 12 Championship in 2003, the school's first league title since 1934
- One of two schools in college football history to win 11 games in six of seven years from 1997-2003
- Owns a 112-77-1 record in Big 8/12 play
- K-State ranks third in number of Big 12 wins since the league began in 1996
- Big 12 Conference-record 22 straight league wins from 1997 to 1999
- Fifth-winningest home record in college football during the 1990s
- After posting a 1-36-1 record in 1980s, Kansas State tallied a 135-58-1 mark from 1990 through 2005
- K-State completed its first-ever undefeated regular season with an 11-0 mark in 1998
- · Ranked first nationally in wins among active FBS head coaches at their current schools





The **SNYDER** File

PERSONAL

Year at K-State: 22nd
Date of Birth: September 21, 1969
Hometown: Greenville, Texas
Spouse: Wanda
Children: Katherine, Tate, Matthew
Grandchildren: D.J.

EDUCATION

Kansas State (1994) B.A. Money and Banking

PLAYING EXPERIENCE

Iowa, Punter (1988-89) K-State, Punter (1991-92)

PROFESSIONAL EXPERIENCE

K-State

1994-96Part-time assistant coach 1996-99 Director of Football Operations 1999-2001 Asst. A.D./Dir. of Football Ops. 2001-08 Assoc. A.D./Dir. of Football Ops. 2009-10Sr. Assoc. A.D./Dir. of Football Ops. 2011-16 ... Assoc. H.C./Special Teams Coord.

BOWL EXPERIENCE

1988	Peach Bowl	lowa
1995	Holiday Bowl	K-State
1997	Cotton Bowl	K-State
1997	Fiesta Bowl	K-State
1998	Alamo Bowl	K-State
1999	Holiday Bowl	K-State
	Cotton Bowl	
2001	Insight.com Bowl	K-State
2002	Holiday Bowl	K-State
2004	Fiesta Bowl	K-State
2006	Texas Bowl	K-State
2010	Pinstripe Bowl	K-State
2012	Cotton Bowl	K-State
2013	Fiesta Bowl	K-State
2013	Buffalo Wild Wings Bowl	K-State
2015	Alamo Bowl	K-State
2016	Liberty Bowl	K-State

SEAN SNYDER

Associate Head Coach/Special Teams Coordinator Director of Football Operations Kansas State, 1994 16 BOWL GAMES
TWO BIG 12 CHAMPIONSHIPS

22ND YEAR

Former All-American punter and long-time staff member **Sean Snyder** is in his sixth season as the Wildcats' Associate Head Coach/Special Teams Coordinator and Director of Football Operations.

The former Consensus All-American enters his 22nd overall year as a member of the Kansas State staff as he continues his role as Director of Football Operations, a position he has held the past 20 years.

Snyder's special teams units have continued to raise the bar each and every year, which culminated with the Wildcats' collective units being ranked No. 1 in the nation in 2015 by Phil Steele. Additionally, Snyder was named the 2015 FootballScoop Special Teams Coordinator of the Year after being a finalist for the award each of the previous three seasons.

Snyder tutored a 2015 group that finished in the top 15 nationally in five categories, including blocked kicks allowed (t1st; 0), blocked kicks (7th; 4), blocked punts (11th; 2), kickoff return defense (12th; 18.05) and kickoff returns (13th; 37.45).

Kickoff returner **Morgan Burns** led the charge as he was named the Big 12 Special Teams Player of the Year — the third-straight year the award was won by a Wildcat — and First Team All-American by numerous outlets. Burns led the nation in kickoff-return touchdowns (4) and ranked third nationally and first in the Big 12 in kickoff-returnaverage, while he also set conference record by being named the Big 12 Special Teams Player of the Week each of the final four weeks of the regular season. Burns also broke the school record for single-season kickoff-returns yards (1,138).

Thanks in large part to Snyder's scheming and coaching, K-State has totaled a combined 40 kickoff- and punt-return touchdowns since 2005, the most in the nation and an astonishing 12 more than the team in second place. Additionally, the kickoff-return unit also pushed the nation's longest kickoff-return touchdown streak to 11 years when Burns took the 2015 season-opening kickoff against South Dakota 100 yards for a touchdown.

Burns wasn't the only special teamer to earn All-Big 12 honors under Snyder as two place kickers — **Jack Cantele** (first team) and **Matthew Mc-Crane** (honorable mention) — and punter **Nick Walsh** (honorable mention) also earned accolades from the league's coaches. It was just the second time in Big 12 history that a team produced two all-conference kickers in the same season (2001 Colorado).

The 2014 season was another banner year for the Wildcat special teams as the Snyder-led units ranked third nationally and tops in the Big 12 in punt-return average (18.0) and 16th in the country in kickoff-return defense (17.97). Individually, **Tyler Lockett** earned Big 12 Special Teams Player of the Year honors for a second-straight season as he led the nation with a 19.1-yard punt return average in addition to ranking third nationally in all-purpose yards (176.62 per game) and punt-return touchdowns (2). Lockett was also a Consensus All-American as an all-purpose player, earning numerous First Team All-America honors as a kick returner.

Thanks to Snyder's scheming in the return game, Lockett left K-State holding the school record for kickoff-return yards (2,196) and set the Big 12 record for career kickoff-return average (28.5).

In the kicking game, McCrane was an honorable mention All-American in addition to earning Freshman All-America honors after leading the nation with a 94.7-percent field goal conversion rate. Due in part to McCrane, Snyder's kickers broke the school record with 23 made field goals during the 2014 season. McCrane became the first freshman in school history to connect on two field goals of 50 yards or greater, while he shattered the K-State freshman record for points scored (95), nearly 40 more than former Lou Groza Award winner **Martin Gramatica**.

The 2014 season was a continuation of a three-year run of unprecedented success for K-State's specialty units. The 2012 Wildcats led the nation in kickoff-return average at 29.24 yards per return as they shattered both the school and Big 12 records. Additionally, the average was the best mark in NCAA history among teams with 35 or more returns in a season. K-State also ranked second in the NCAA with an 18.95 punt-return average, while its punt return defense average of two yards tied for fourth.

Individually, Lockett, who earned All-America honors, ranked third nationally in kickoff-return average at 32.76 yards per return. **Tramaine Thompson** claimed the top spot in punt-return average at 19.75, which ranked third in school and Big 12 history.

In 2013, Snyder's units ranked fifth nationally with five blocked kicks, including four from national leader **Travis Britz**. The punt-return unit averaged 12.5 yards per return to rank 17th in the nation, while the Wildcats ranked 26th nationally with a 23.4-yard average per kickoff return.

Snyder tutored Lockett to Big 12 Special Teams Player of the Year accolades, while he was also named a First Team All-Big 12 kick returner. Thompson left Kansas State ranked fourth in school history in career punt-return yards (718) as he was named an Honorable Mention All-Big 12 performer as a kick returner in 2013.

In his first year as a full-time coach in 2011, K-State was among the nation's best in kickoff returns as Lockett, a true freshman, earned Walter Camp All-America honors after leading the nation with his 35.2-yard average. Punter **Ryan Doerr** was also a candidate for the Ray Guy Award, while place-kicker **Anthony Cantele** was a semifinalist for the Lou Groza Award in 2012 and was an Honorable Mention All-Big 12 pick in 2011.

Snyder received his start as a part-time assistant coach with the Wildcats in 1994 and served in that capacity until 1996 when he began focusing his efforts on the administrative side of the program as the Director of Football Operations.

In 1999, Snyder was promoted to Assistant Athletics Director for Football Operations. He was named Associate Athletics Director in 2001 and Senior Associate Athletics Director in 2010.

A member of Kansas State's inaugural Ring of Honor Class in 2002, Snyder was one of the program's most prolific punters during his playing days at K-State from 1991-92. As a senior, Snyder earned First Team All-America honors from the Associated Press, Kodak and Athlon after averaging a school-record 44.7-yards per punt. In 1991 he was tabbed as the Big Eight Defensive Newcomer of the Year after averaging 40.5 yards in his junior season.

A First Team All-Big Eight selection in 1992 after earning honorable-mention honors in 1991, Snyder was selected to play in the 1992 Blue-Gray Game.

Snyder, K-State's Special Teams MVP in 1991 and 1992, held the school record for career punting average (43.0) before having it broken by **James Garcia** in 1998, while his 3,572 punting yardage in 1992 still remains a school record.

Following his collegiate career, Snyder signed a free agent contract with the Phoenix Cardinals in 1993 and the San Diego Chargers in 1994.

Snyder earned his bachelor's degree from K-State in money and banking in 1994. Married to the former **Wanda Boyett**, the couple has three children, daughter **Katherine**, and sons **Tate** and **Matthew**, and one grandchild, **D.J.**



The **DIMEL** File

PERSONAL

Year at K-State: 19th Date of Birth: October 9, 1962 Hometown: Columbus, Ohio

Spouse: Julie Children: Winston, Josey

EDUCATION

Kansas State (1986) B.A. Marketing

K-State

PLAYING EXPERIENCE

Hutchinson CC, Offensive Line (1983-84) K-State, Offensive Line (1985-86)

PROFESSIONAL EXPERIENCE

it otato	
1987-88	Graduate Assistant
1989-92	Assistant Coach (OL)
1993-94	Run Game Coordinator (OL)
1995-96	Offensive Coordinator (OL)
2009-10	Co-Offensive Coordinator (RB)
2011-16	Co-Offensive Coordinator (RB/TE)
Wyoming	
1997-99	Head Coach
<u>Houston</u>	
2000-02	Head Coach
<u>Arizona</u>	
2006	Assistant Coach (TE)
2007-08	Associate Head Coach (TE/RB)

FXPFR	

DOWE EXICITIOE	
1993 Copper Bowl	K-State
1994 Aloha Bowl	K-State
1995 Holiday Bowl	K-State
1997 Cotton Bowl	K-State
2008 Las Vegas Bowl	Arizona
2010 Pinstripe Bowl	K-State
2012 Cotton Bowl	K-State
2013 Fiesta Bowl	K-State
2013 Buffalo Wild Wings Bowl	K-State
2015 Alamo Bowl	K-State
2016 Liberty Bowl	K-State

DANA DIMEL

Co-Offensive Coordinator Running Backs/Tight Ends Kansas State, 1986 11 BOWL GAMES 2012 BIG 12 CHAMPIONSHIP

19TH YEAR

Dana Dimel, a 1986 Kansas State graduate, serves as the co-offensive coordinator and running backs/tight ends coach for head coach **Bill Snyder**. Dimel began his third tour of duty with the Wildcats in 2009 after serving three seasons at Arizona.

Dimel has co-coordinated an offense that has been a major reason why the Wildcats have advanced to six-straight bowl games, the longest stretch by K-State since advancing to 11-straight bowl games from 1993 to 2003. One of the key factors during that streak has been red-zone offense, as Dimel's emphasis on play calling in the end zone has resulted in K-State being one of two teams nationally to finish in the top 27 nationally in red zone effectiveness each of the last six seasons.

One of those seasons was the 2014 campaign, which produced one of the greatest offensive outputs in school history. Dimel helped direct an offense that led the nation in scoring efficiency (scoring drives/total drives), while the Wildcats ranked 11th nationally in team passing efficiency, 14th in red zone offense, 16th in passing offense and 24th in scoring offense. K-State was also 25th in third-down conversions and 12th in fourth-down conversions. Thanks to the direction of Dimel, K-State broke the school record for total passing yards (3,736) and completion percentage (65.30) in 2014, while the Wildcats totaled 5,481 offensive yards to rank fourth and scored 465 total points to rank sixth.

Dimel's play calling helped wide receiver **Tyler Lockett** leave K-State with the school's career receptions, receiving yards and receiving touchdown records, while quarterback **Jake Waters** broke the school marks for single-season passing yards (3,501) and total offensive yards (3,985).

Despite those dynamic playmakers graduating following the 2014 season and enduring injuries throughout the year, particularly at the quarterback position, Dimel was still able to co-direct an offense in 2015 that helped the Wildcats climb out of hole in terms of a 3-6 record to win the final three games of the regular season to become bowl eligible. The Wildcats finished in the top 25 nationally in several categories, including a second-place mark in in red zone offense at 94.5 percent. Thanks to Dimel's guidance, the Wildcats went a perfect 25-for-25 in red zone chance over the final seven games, which included 17 touchdowns.

Playing with a two-fullback look throughout the year, Dimel tutored his son, **Winston**, to First Team All-Big 12 honors from the league's coaches, while fellow fullback **Glenn Gronkowski** picked up second-team honors from the Associated Press. Additionally, Dimel has helped guide running back **Charles Jones** to become the 27th player in school history with 1,000 career rushing yards.

The 2012 season was another banner year on offense as Dimel co-coordinated an offense that finished in the top 25 nationally in nearly 10 categories, including a ninth-place ranking in yards per attempt, 11th in scoring offense and 13th in yards per completion. K-State was led on the ground by running back and All-Big 12 selection John Hubert as the second-year starter finished fourth in the Big 12 at 72.8 yards per game and placed second in the league with 15 rushing touchdowns. Quarterback Collin Klein, a Heisman Trophy finalist, also placed in the top 10 as he finished sixth at 70.88 yards per game.

Dimel's units found success again in 2013 as the K-State offense ranked eighth nationally in yards per completion, 13th in passing efficiency, while the Wildcats ranked fifth and third in school history in those categories, respectively. One of the best offenses in the nation on third downs (No. 13) and inside the red zone (No. 27), K-State ranked in the top 10 in school history in yards per play (second), total yards (fifth), passing yards (fifth) and points (eighth).

Under Dimel's tutelage, Hubert broke through after 900-plus yard seasons in 2011 and 2012 as he produced the 14th 1,000-yard rushing season in school history in 2013. Hubert earned Honorable Mention All-Big 12 honors, while he was also a candidate for the Doak Walker, Maxwell and Walter Camp Player of the Year awards. Dimel guided Hubert to the No. 2 spot on K-State's career rushing yardage list, while Hubert's main blocking back, Gronkowski, also garnered All-Big 12 accolades and repeated the feat again in both 2014 and 2015.

In 2011, Dimel led a rushing offense that saw Klein set a new Big 12 record and NCAA record by a quarterback with 27 rushing touchdowns while surpassing the 1,000-yard rushing mark on the season. K-State maintained one of the top rushing offenses in the Big 12 in 2011 en route to a 10-3 record and a berth in the 2012 AT&T Cotton Bowl.

In 2010, the Wildcat offense ranked third in the Big 12 and among the top 25 nationally at 33.6 points per game. K-State was also ranked among the top 10 teams in the country in total red zone efficiency and No. 1 nationally in touchdown percentage in the red zone. The Cats' 47-percent conversion rating on third down ranked second in the league, while they were the least penalized offense in the Big 12.

In 2009 and 2010, Dimel had the charge of grooming a former community-college quarterback and molding him into a physical running back in the always tough Big 12 Conference. That player was **Daniel Thomas**, and 2,850 yards and 30 touchdowns later, Thomas left Kansas State as a two-time Big 12 rushing champion, an All-American and one of the most decorated running backs in school history. Thomas ranks third in K-State history for career rushing yards, a feat he accomplished in just two seasons with 1,585 rushing touchdowns and also second in single-season school history with 1,585 rushing yards in 2010. Thomas burst onto the scene in 2009 as he eclipsed the 100-yard mark five times in a game and finished the year with 1,265 rushing yards and 11 touchdowns en route to Big 12 Newcomer of the Year honors.


A K-State alumnus who lettered for the Wildcats in 1985 and 1986 as an offensive lineman, Dimel spent 10 years on the K-State staff from 1987 to 1996. Kansas State's offensive line coach for much of his tenure, Dimel also served as offensive coordinator during the 1995 and 1996 campaigns. In 1995, his first at the controls of the Wildcat offense, Kansas State set school records for both touchdowns and total points as well as total offense. He mentored 11 offensive linemen who went on to sign NFL contracts, while he was also instrumental in developing All-Americans Barrett Brooks, Jim Hmielewski and Quentin Neujahr along with all-conference selections Jason Johnson, Todd Weiner and Ryan Young.

In 1997, Dimel became the youngest head coach in NCAA Division I when he took the reins at the University of Wyoming at the age of 34. Dimel spent three years at Wyoming, guiding the Cowboys to an impressive 23-12 overall record, and left Laramie as one of only 10 head coaches at the time to win no fewer than seven games in every year as a head coach. Dimel led the Cowboys to eight-win seasons in both 1997 and 1998 before being named head coach at the University of Houston, where he guided the Cougars' football program from 2000-02.

During his career as a head or assistant coach, Dimel has coached 36 players who have gone on to play in the NFL. A native of Columbus, Ohio, Dimel and his wife, **Julie**, have a son, **Winston**, and a daughter, **Josey**.

For a complete bio on Dimel, please visit www.k-statesports.com





Defensive Coordinator

SIXTH YEAR

18 BOWL GAMES **FIVE CONFERENCE CHAMPIONSHIPS**

TOM HAYES Secondary Iowa, 1971

Tom Hayes, who is entering his 40th season in coaching in 2016 with previous coordinator experience at six different institutions, enters his fifth season as the Wildcats' defensive coordinator in 2016 and his sixth year overall at Kansas State. Hayes was instrumental in the Wildcats' resurgence on defense in 2011, while he directed a defense that helped the Wildcats produce a Big 12 Championship in 2012 and six-straight bowl berths.

A University of Iowa graduate with extensive Big Eight and Big 12 coaching ties, Hayes completed his 27th year of coaching experience at the collegiate level in 2015 and participated in his 18th career bowl game when the Wildcats earned a spot in the 2016 Liberty Bowl.

Focusing his positional work on defensive backs, Hayes teaches a distinct ballhawking mindset as the Wildcats have combined for 73 interceptions over the last five years, including the 2014 season when the Wildcats picked off 15 passes to rank 23rd nationally and second in the Big 12. The 2014 Wildcat defense also ranked second in the conference in scoring defense and third in both total and red zone defense.

Hayes tutored hybrid defensive back **Randall Evans** to 2014 First Team All-Big 12 honors from the league's coaches, while Danzel Mc-Daniel and safety Dante Barnett were named to the second team. In all, six Wildcat defenders pulled in All-Big 12 accolades.

The K-State secondary looked primed for a repeat season in 2015, but injuries early in the year hampered the unit as both Barnett and McDaniel were lost for the season over the first five games. However, Hayes' unit was able to rebound thanks to the guick growth of a pair young players in true freshman cornerback Duke Shelley and redshirt freshman safety Kendall Adams. Shelley, who started the final eight regular-season games, had seven breakups - the most by a Wildcat true freshman since 1998 – while Adams started the final three regular-season games and came away with eight tackles per game, including 2.5 tackles for loss, as the Wildcats were able to become bowl eligible after a 3-6 start to the season.

Seeing the need to relieve pressure on his young secondary, Hayes coordinated an aggressive front seven as K-State ranked ninth nationally and eighth in school history in sacks (38). It was the first time the Wildcats were in the top 10 nationally in sacks since 2006.

With help from Hayes, defensive back Morgan Burns earned Honorable Mention All-Big 12 honors from the league's coaches in 2015, while defensive tackle Will Geary was a First Team All-Big 12 pick by the Associated Press.

The defense was a major reason for another historic in-season turnaround in 2013 when the Wildcats went from 2-4 to an eight-win team. The defense surrendered only 20.1 points per game in the final seven contests, six of which were victories, and over that seven-game stretch, Hayes' unit intercepted 13 passes and totaled 17 on the year

to rank 23rd nationally. The Wildcats were efficient with their interceptions as well as they set the school record for return yards (401) and ranked fifth in school history with three returns for touchdowns.

Individually, Hayes helped guide four defenders to All-Big 12 honors, including Big 12 Defensive Lineman of the Year Ryan Mueller and Ty Zimmerman, who became the first four-year all-conference player in school history. The safety also earned numerous All-America honors, was an honorable mention pick for the Big 12 Defensive Player of the Year award, a semifinalist for the Jim Thorpe Award and a candidate for the Bednarik Award and Nagurski Trophy. Thanks to Hayes' coaching, Zimmerman left K-State third in career interceptions, second in career interception-return yards and fourth in career interception-return touchdowns.

In his first season as defensive coordinator in 2012, Hayes directed the Wildcats to the top mark in the Big 12 in scoring defense as Kansas State yielded only 22.1 points per game – a six-point improvement from the year before - thanks to a stout rush defense that placed second in the league by yielding only 128.0 rushing yards per game. The Wildcats also pulled in 18 interceptions for a second-straight year to tie for 10th in school history, while Kansas State's plus-19 mark in turnover differential ranked third nationally.

Hayes helped tutor a pair of All-Americans in linebacker Arthur **Brown** and Zimmerman, while Brown was the Big 12 Defensive Player of the Year by the league's coaches and Meshak Williams picked up Big 12 Defensive Lineman of the Year honors. The Wildcat defenders totaled 11 All-Big 12 selections under Hayes' guidance.

Tutoring the K-State secondary and serving as the pass game coordinator in 2011, Hayes helped Nigel Malone become an instant playmaker at cornerback as the junior was named a Walter Camp All-American after leading the Big 12 with seven interceptions. David **Garrett**, **Tysyn Hartman** and Zimmerman all earned All-Big 12 honors in 2011 from their positions in the defensive backfield, while the Wildcat defense overall ranked fifth in the Big 12 in total defense, second in interceptions (18) and second in turnover margin (+12) in 2011.

Prior to arriving at K-State, Hayes spent the 2010 season on Bob Toledo's staff at Tulane where he coached the defensive secondary and tutored First Team All-Conference USA cornerback **Phillip Davis**. Davis, who became Tulane's first all-conference first team selection on defense since 2005, ranked eighth nationally in 2010 and tops in Conference USA with 15 passes defended.

Hayes also served on the New Orleans Saints staff as a defensive backs coach for two seasons in 2006 and 2007. He molded a group of young players and veterans into key contributors in New Orleans as the Saints possessed the NFC's top-ranked pass defense in 2006.

During his career, Hayes has served as defensive coordinator at Power 5 institutions Stanford, UCLA, Oklahoma and Kansas and also coached the defensive backs for the Washington Redskins for five years. He has been a part of teams that have compiled an 11-7 record in bowl games throughout his career - including three Rose Bowl victories - and has coached 31 defensive backs who moved on to NFL rosters, including five first-round draft picks.

Hayes was a three-year letterwinner as a defensive back for the Hawkeyes from 1967-71, and earned his degree from lowa in Finance/ Insurance in 1971. Born in Keokuk, Iowa, he and his wife Cindy have three children, Andy, Lindsay and Sarah.

For a complete bio on Hayes, please visit www.k-statesports.com





PERSONAL

Year at K-State: Sixth Date of Birth: March 26, 1949 Hometown: Keokuk, Iowa Spouse: Cindy Children: Andy, Lindsay, Sarah

EDUCATION

lowa (1971) B.A. Finance/Insurance

PLAYING EXPERIENCE

Iowa, Defensive Back (1967-71)

PROFESSIONAL EXPERIENCE

N-State	
2011	Defensive Pass Game Coord. (DB)
2012-16	Defensive Coordinator (DB)

1977-78 Iowa, Assistant Coach (DB)
1979 Cal State Fullerton, Def. Coord.
1980-81 UCLA, Assistant Coach (DB)
1982-88 UCLA, Defensive Coord. (DB)
1989-90 Texas A&M, Asst. HC (DB)
1991-94 Oklahoma, Defensive Coord. (DB)
1995-99 Washington Redskins, Asst. Coach (DB)
2001 Kansas, Defensive Coordinator (DB)
2001Kansas, Interim Head Coach
2005Stanford, Defensive Coordinator
2006-07 New Orleans Saints, Asst. Coach (DB)
2010 Tulane, Assistant Coach (DB)

BOWL EXPERIENCE

DOWL EXILE	IUL
1981 Bluebonnet Bowl	UCLA
1982 Rose Bowl	UCLA
1983 Rose Bowl	UCLA
1984 Fiesta Bowl	UCLA
1985 Rose Bowl	UCLA
1986 Freedom Bowl	UCLA
1987 Aloha Bowl	UCLA
1988 Cotton Bowl	UCLA
1989 Hancock Bowl	Texas A&M
1990 Holiday Bowl	Texas A&M
1991 Gator Bowl	
1993 Hancock Bowl	
1994 Copper Bowl	Oklahoma
2012 Cotton Bowl	
2013 Fiesta Bowl	K-State
2013 Buffalo Wild Wings Bowl .	K-State
2015 Alamo Bowl	K-State
2016 Liberty Bowl	K-State

The **MILLER** File

PERSONAL

Year at K-State: 20th Date of Birth: November 6, 1950 Hometown: Marengo, Iowa

Spouse: Jan Children: Todd, Tad, Troy

EDUCATION

Central College (1972) B.A. Physical Education Northern Iowa (1976) M.A. Physical Education

PLAYING EXPERIENCE

Central College (1969-71)

PROFESSIONAL EXPERIENCE K-State

1989-90	Offensive Coordinator (QB)
1991-94	Asst. HC, Offensive Coord. (QB)
1999	Graduate Assistant
2001	Asst. Director of Football Operations
2002	Assistant Coach (DE)
2003-05	Co-Offensive Coordinator (QB)
2009-16	Co-Offensive Coordinator (QB)

1972-75	Plainfield HS, Head Coach
1977-78	Eagle Grove HS, Head Coach
1978-88	lowa, Assistant Coach
1995-98	Missouri State, Head Coach
2000Oklaho	ma St., Offensive Coord. (QB)
2006-08 San	Diego St, Offensive Coord. (QB)

BOWL EXPERIENCE

1982 Rose Bowl	lowa
1982 Peach Bowl	lowa
1983 Gator Bowl	lowa
1984 Freedom Bowl	
1986 Rose Bowl	lowa
1986 Holiday Bowl	lowa
1987 Holiday Bowl	lowa
1988 Peach Bowl	lowa
1993 Copper Bowl	K-State
1994 Aloha Bowl	K-State
2001 Insight.com Bowl	K-State
2002 Holiday Bowl	K-State
2004 Fiesta Bowl	K-State
2010 Pinstripe Bowl	K-State
2012 Cotton Bowl	K-State
2013 Fiesta Bowl	K-State
2013 Buffalo Wild Wings Bowl	K-State
2015 Alamo Bowl	K-State
2016 Liberty Bowl	K-State

DEL MILLER

Co-Offensive Coordinator Quarterbacks Central College, 1972

19 BOWL GAMES

20TH YEAR

FOUR CONFERENCE CHAMPIONSHIPS

Del Miller, who has worked with some of the most prolific offenses in K-State history, is entering his 20th season overall at Kansas State in 2016, which includes four different tours of duty in Manhattan under head coach Bill Snyder. Miller, who returned with Snyder in 2009, serves as the Wildcats' co-offensive coordinator while also tutoring the quarterbacks.

Due in part to Miller's co-directing of an offense and tutelage of quarterbacks, K-State has earned six-consecutive bowl berths, the longest stretch by K-State since advancing to 11-straight bowl games from 1993 to 2003.

One of the latest Miller protégés at K-State was Jake Waters, a community-college transfer prior to the 2013 season that turned into one of the best quarterbacks in program history. The 2014 season saw Waters break the school records for total offense (3,985) and passing yards (3,501) as he ranked 13th and 15th nationally in those categories, respectively. Waters went on to earn All-Big 12 honors while being named a semifinalist for the Maxwell and Davey O'Brien awards.

Waters also set the K-State records for season (65.99) and career (64.08) completion percentage, career yards per attempt (9.09) and career passing efficiency (155.6). He also ranks second in school history in career passing touchdowns (40) and yards (5,970) despite playing in just 26 games over his two-year career.

Thanks to Miller's guidance of Waters. K-State ranked in the top 25 nationally in several categories during the 2014 season including passing efficiency (11th), completion percentage (12th), red zone offense (14th) and passing offense (16th).

In 2012, Miller tutored Heisman Trophy finalist Collin Klein as the signal caller guided K-State to an 11-2 record and the school's second BCS Bowl berth. Klein was also the 2012 Johnny Unitas Golden Arm Award winner, a finalist for the Maxwell and Manning awards and Walter Camp Player of the Year, while he was named an All-American by numerous organizations. Under Miller's guidance, Klein improved upon or established 34 career, season or single-game top-10 marks in K-State history, including eight school records. He also became the only quarterback from a Power 5 school in the BCS era (since 1998) to rush for at least 20 touchdowns and pass for at least 10 scores in multiple seasons, while he broke the FBS record for rushing touchdowns by a quarterback in consecutive seasons.

Miller co-directed a 2012 offense that saw Klein set a new Big 12 record and NCAA record by a quarterback with 27 rushing touchdowns. Klein surpassed the 1,000-yard rushing mark on the season as well, and became one of the nation's top players in 2011 under Miller's guidance. K-State maintained one of the top offenses in the Big 12 in 2011 en route to a 10-3 record and a berth in the 2012 Cotton Bowl.

With K-State needing to break in a new starting quarterback for the 2013 season, the transition was seamless due to Miller's guidance of K-State's 1-2 punch of Waters and Daniel Sams, which combined to rank eighth nationally in yards per completion (14.83) and 13th in passing efficiency (155.72). Additionally, K-State was fine-tuned on third downs by leading the Big 12 and ranking 13th nationally at 48.8 percent.

Waters started all 13 games and played especially well when K-State won six of its final seven games as he went 83-of-138 for 1,433 yards and 14 touchdowns while only throwing four interceptions down the stretch. His 2,469 yards on the year ranked 10th in school history, and he ranked sixth in K-State history with 18 touchdown passes. Waters, who was a Second Team All-Big 12 selection by Phil Steele, was also one of the most efficient quarterbacks in the country as his 15.53 yards per completion ranked fourth in the NCAA and his 156.84 quarterback rating was 14th. Sams earned Honorable Mention All-Big 12 honors as he rushed for 807 yards and a team-high 11 touchdowns.

Quarterback uncertainty crept up again in 2015 when season-opening starter Jesse Ertz went down with an injury on the first offensive play of the season. Miller was able to coach up a pair of players in Joe Hubener and wide receiver/quarterback Kody Cook as the duo helped guide the Wildcats to three wins in the final three regular-season games to become bowl eligible. K-State's quarterbacks combined to finish 18th nationally in yards per completion (14.12), including a 14.02 mark by Hubener to finish 17th individually.

Hubener was also effective in the running game, finishing third nationally among quarterbacks with 13 rushing touchdowns. Thanks in large part to the running abilities of Hubener and Cook, K-State ranked second nationally in red zone offense by converting on 94.5 percent of its opportunities, including a 25-for-25 mark over the final seven games of the season.

In 2010, Miller helped the Wildcat offense average 33.6 points per game en route to the program's first bowl appearance since 2006. K-State was also ranked among the top 10 teams in the country in total red zone efficiency and No. 1 nationally in touchdown percentage in the red zone. The Cats' 47-percent conversion rating on third down ranked second in the league, while they were also the least penalized offense in the Big 12. Quarterback Carson Coffman recorded the fifth-highest efficiency rating in school history in 2010 after completing 65-percent of his passes for a passing efficiency rating of 143.1.

In 2009, Miller ushered in a new quarterback as Grant Gregory took over the offense and led the Cats to a 6-6 mark and a second-place finish in the Big 12 North, Behind Gregory's leadership, K-State was one win away in the final game from advancing to the Big 12 Championship.


One of the first hires made by Snyder when he first came to K-State in 1989, Miller returned to Manhattan in 2001 as offensive coordinator for his third stint on the staff after serving as offensive coordinator and quarterbacks coach at Oklahoma State for the 2000 season.

Miller has played a major role in the building of two major college programs, first at lowa under the legendary Hayden Fry from 1978-88 before becoming a member of Snyder's original Kansas State coaching staff. He has coached in 19 bowl games, including 11 at Kansas State.

With the opportunity to run his own program, Miller left Kansas State in 1995 to take over as head coach at Southwest Missouri State. He guided the Bears to a 21-23 record in four seasons, including their first winning mark in three years in 1996 at 7-4.

A native of Marengo, Iowa, Miller played and graduated from Central College in Pella, Iowa. He earned his bachelor's degree in physical education in 1972 and received his master's degree in physical education in 1976. Miller is married to the former Jan Schafbuch. The couple has three sons, Troy, Todd and Tad, a daughter-in-law, Maria (Tad's wife), and two grandsons, Gabriel and Benjamin.

> For a complete bio on Miller, please visit www.k-statesports.com





The **COLEMAN** File

PERSONAL

Year at K-State: Fourth Date of Birth: September 19, 1972 Hometown: Hermitage, Pa. Spouse: Brandi

Children: Shyla, Kyla, Brielle

EDUCATION

Kansas State (2011) B.S. Social Science

PLAYING EXPERIENCE

K-State, Wide Receiver (1990-93) San Diego Chargers, Wide Receiver (1994-96) Seattle Seahawks, Wide Receiver (1997) Pittsburgh Steelers. Wide Receiver (1997-98)

PROFESSIONAL EXPERIENCE

n-State	

..... Assistant Coach (WR) 2016......Pass Game Coordinator (WR)

Youngstown State

2010 ..Assistant Coach (TE) 2011-12 Assistant Coach (WR)

BOWL EXPERIENCE

1993 Copper Bowl	K-State
1994 Super Bowl XXIX	San Diego
2013 Buffalo Wild Wings Bowl	K-State
2015 Alamo Bowl	K-State
2016 Liberty Bowl	K-State

ANDRE COLEMAN

Pass Game Coordinator Wide Receivers Kansas State, 2011

FOUR BOWL GAMES PLAYED IN SUPER BOWL XXIX

FOURTH YEAR

Former Kansas State standout Andre Coleman has served as the Wildcats' wide receivers coach since 2013 and was named the pass game coordinator prior to the 2016 season. A dynamic receiver and kick returner during his playing days, Coleman hasn't wasted any time making an impact as a coach.

A four-year letterwinner at wide receiver under Bill Snyder from 1990-93, Coleman coached a position group that recorded the most receptions and yards ever by a Snyder-coached team in 2013 before shattering both those marks in 2014 with 230 receptions for 3,097 yards.

The effort in 2014 was buoyed by a 1-2 punch of All-American Tyler Lockett and All-Big 12 performer Curry Sexton, the first duo in school history to go over 1,000 yards in the same season and the top receiving duo nationally during the 2014 campaign. Lockett, a semifinalist for the Biletnikoff Award, finished third in the country and tops in the Big 12 with 1,515 receiving yards to go along with 11 touchdowns, another top mark in the league. Lockett also hauled in the second-most receptions in a season in school history with 106.

Thanks in large part to Coleman's tutelage, Lockett left K-State as the all-time leader in career receptions (249), yards (3,710) and touchdowns (29), just three of the 17 school records he set in his fouryear career. Lockett, who went on to become an NFL Pro Bowler and finalist for NFL Rookie of the Year in his first season with the Seattle Seahawks, also earned Big 12 Special Teams Player of the Year honors for a second-straight season and was a Consensus All-American as a returner due to the coaching of Coleman, an All-American returner at K-State by his own right. A mastered kickoff returner. Lockett excelled in punt-return duties as a senior by leading the nation with a 19.1-yard average, while he returned two for touchdowns.

Sexton ranked 25th nationally and fourth in the conference with 1,059 yards. He recorded the two best seasons of his career under Coleman as he had a three-year total of just 564 yards entering his senior season, 446 of which came as a junior, Coleman's first season on staff. Sexton teamed with Lockett to record five of the school's double 100-yard games while he finished fourth in school history in single-season receptions (79) and seventh in yards.

The 2013 group was paced by Lockett, who ranked 11th nationally with 105.2 receiving yards per game and 19th in the NCAA with 11 touchdown receptions en route to All-America honors. Lockett, who was a candidate for the Biletnikoff Award, set the school's single-game receiving yardage record at Texas (237) before smashing his own mark later in the season against Oklahoma (278). He also tied the single-game school record with three receiving touchdowns on three occasions. The 2013 Big 12 Special Teams Player of the Year thanks in part to Coleman, Lockett obliterated the school's single-game all-purpose yardage record with 440 against Oklahoma, a mark that ranked as the fifth-most in FBS history.

Although Lockett was the driving force behind Coleman's successful receiving corps in 2013, he was hardly the lone threat as Sexton and senior Tramaine Thompson gave the Wildcats solid No. 2 and 3 options for Coleman. Thompson, who left K-State No. 12 on the all-time receiving list, was an Honorable Mention All-Big 12 kick returner thanks to Coleman's tutelage.

With heavy positional losses from a historic unit the year prior and helping break in a new quarterback, the overall wide receiver production was unable to be matched by the 2015 squad. However, the group came through in the clutch as they combined for 10 catches and 138 yards per game over the final three regular-season contests — all wins to help the Wildcats climb out of a 3-6 hole and earn their sixthstraight bowl trip. The stretch was headlined by Deante Burton, who hauled in five receptions for 135 yards - including a 77-yard touchdown strike — in K-State's 24-23 victory over West Virginia in the final game of the year en route to Big 12 Offensive Player of the Week honors.

Coleman was also instrumental in helping coach a third-straight Big 12 Special Teams Player of the Year honoree in kick returner Morgan Burns, who also went on to earn First Team All-America honors. The latest in a long line of dynamic kick returners — which, for all intents and purposes, began with Coleman himself in the early 1990s – Burns ranked first in the nation with four kickoff-return touchdowns and third with a 33.5-yard average.

Prior to returning to K-State, Coleman spent the previous three seasons on head coach and former K-State offensive lineman Eric Wolford's staff at Youngstown State. In 2011 and 2012 at Youngstown State. Coleman worked with no seniors and only one junior as he coached multiple freshmen and sophomores who were called into action early in their careers to the tune of 109 total receptions by underclassmen. He helped YSU post a 7-4 record, including a 31-17 victory at Pittsburgh, which served as the school's first-ever victory over a BCS opponent.

During his first season as the receivers coach in 2011, Coleman guided a group that caught 22 of a school-record 27 touchdown passes, while the Penguins' 227.5 passing yards per game were the second most in school history and the highest since 1972. Christian Bryan set school freshman records in receptions (46) and yards (722) under Coleman's watch, while his yardage total was the most by a freshman at the FCS level that season. Coaching the tight ends in his first season on the staff in 2010, Coleman's group hauled in 17 receptions and two touchdowns, helping YSU's offense set a then-school record at 412.0 vards per game.


A 1993 All-America and All-Big Eight performer, Coleman left his mark at K-State during his four years by accumulating 3,443 all-purpose yards, including 1,556 receiving yards and 12 touchdowns on 95 receptions and 1,458 kickoff-return yards on 60 returns. He still sits in

K-State's top 10 in 13 offensive or return categories, including top marks in both single-game all-purpose yards per play (27.0 vs. Missouri in 1993) and career all-purpose yards per play (18.2), a third-place ranking in career kickoff-return attempts and a fourth-place mark in kickoff-return yards.

The Hermitage, Pennsylvania, product was drafted in the third round of the 1994 NFL Draft by San Diego and put together a solid five-year professional career playing for the Chargers, Seattle Seahawks and Pittsburgh Steelers. A two-time Pro Bowler and 1994 NFL All-Rookie squad honoree, Coleman helped the

> Chargers win the 1994 AFC Championship and earn a trip to Super Bowl XXIX in which he established eight Super Bowl records at the time, including a then-record 98-yard kickoff return touchdown as he became the first Wildcat football player to score a touchdown in a Super Bowl.

> Coleman completed his degree in social sciences from Kansas State in the summer of 2011. He and his wife, Brandi, have three daughters, Shyla, Kyla and Brielle.





The COX File

PERSONAL

Year at K-State: Fifth Date of Birth: March 12, 1965 Hometown: Coeur d'Alene, Idaho

Spouse: Jill

Children: Zac, Jake, Addison

EDUCATION

Idaho (1989) B.A. General Studies

PLAYING EXPERIENCE

Idaho, Linebacker (1983-86)

PROFESSIONAL EXPERIENCE

K-State
2012-16 Assistant Coach (LB)
<u>Idaho</u>
1987-94 Assistant Coach (LB)
<u>Utah State</u>
1995-97 Assistant Coach (LB)
Louisville
1998-2002 Assistant Coach (LB)
Michigan State
2003-06 Assistant Coach (LB)

St. Louis Rams Defensive Assistant (DB/LB) 2007-08..

Washington

2009-11.. Assistant Coach (LB)

BUMI EADEDIENCE

BUWL EXPERIE	NUL
1997 Humanitarian Bowl	Utah State
1998 Motor City Bowl	Louisville
1999 Humanitarian Bowl	Louisville
2000 Liberty Bowl	Louisville
2001 Liberty Bowl	Louisville
2002 GMAC Bowl	Louisville
2003 Alamo Bowl	Michigan State
2010 Holiday Bowl	Washington
2011 Alamo Bowl	Washington
2013 Fiesta Bowl	K-State
2013 Buffalo Wild Wings Bow	I K-State
2015 Alamo Bowl	K-State
2016 Liberty Bowl	K-State

MIKE COX

Assistant Coach Linebackers Idaho, 1989

FIFTH YEAR 13 BOWL GAMES

10 CONFERENCE CHAMPIONSHIPS

A 29-year coaching veteran who has been influential in preparing many players for the NFL, Mike Cox is entering his fifth season as K-State's linebackers coach under Hall of Fame head coach Bill Snyder.

In just four seasons in Manhattan, Cox has tutored five linebackers that have earned All-Big 12 honors, headlined by 2012 Big 12 Defensive Player of the Year Arthur Brown, who went on to become a second-round draft pick by Baltimore in 2013.


The latest All-Big 12 linebacker was Elijah Lee, who earned second-team honors from the league's coaches in 2015. K-State's leading tackler as a sophomore, Lee totaled 80 stops to become the first Wildcat underclassman to pace the squad in tackles since 2008. He was also K-State's first underclassman linebacker to earn first or second team all-conference honors since College Football Hall of Fame inductee Mark Simoneau in 1998. Lee, who also had a team-leading three interceptions, led Cox's group with 5.5 sacks, helping the Wildcats finish ninth nationally and eighth in school history with 38 sacks on the year.

In addition to Lee, Cox also tutored Charmeachealle Moore, who played to an All-Big 12 level toward the end of the year. Moore averaging 10.8 tackles per game over the final four contests, including three-straight wins to close out the regular season and help K-State become bowl eligible for a sixth-straight year. Moore, who averaged only 1.5 tackles in the first eight games of the season, came away with 17 tackles – including 16 solo stops – in the regular-season finale against West Virginia on his way to Big 12 Defensive Player of the Week honors. Moore's 16 solo stops were tied for the most nationally during the 2015 season and were the most by a Wildcat since at least 1990.

The impressive performances by Lee and Moore came on the heels of another All-Big 12 linebacker in **Jonathan Truman** the year prior. A 13-game starter in 2014, Truman carded 128 tackles to finish season third in the Big 12 and 18th in school history. He tallied the most stops by a Wildcat since 2003, while his total was carried by 79 unassisted tackles, the third most in school history and 14th most nationally during the season. Thanks to Cox's guidance, Truman, a former walk-on, carded seven double-digit tackle games, including a career high 17 in a win at No. 11 Oklahoma, which were the most by a K-State defender in 11 years. Truman was also a semifinalist for the Burlsworth Trophy, presented to the nation's top walk-on.

With the coaching of Cox and leadership of Truman, the K-State defense ranked second in the Big 12 in scoring defense and third in both total and red zone defense.

Cox made an instant impact on the Wildcat linebackers in 2012 as he tutored two All-Big 12 performers and an All-American in Brown. Under Cox's tutelage, Brown was named a finalist for the Lott IM-PACT Trophy and a semifinalist for the Bednarik Award. He also helped



K-State finish first in the Big 12 in scoring defense as the Wildcats yielded 22.1 points per game. The Wildcat defense also finished second in the conference and 10th in school history in fewest rushing yards allowed per game. In addition, Kansas State's 376.5 yards allowed per game were the third-fewest in the conference.

In 2013, All-Big 12 linebacker Blake Slaughter led a Wildcat defense that ranked third in the Big 12 in rushing, scoring and total defense. Slaughter's 110 tackles on the season ranked sixth in the Big 12, including third among linebackers. Truman, in his first year as a starter, also had 89 tackles.

A 1989 graduate of the University of Idaho, Cox came to K-State from Washington where he served as linebackers coach for three seasons. Prior to joining the Huskies, Cox worked two seasons (2007-08) for the St. Louis Rams, coaching the secondary and linebackers.

Cox was vital to the success at Washington in his three years as he tutored **Cort Dennison** to All-Pac-12 honors in 2011 before coaching one of the conference's top linebacker groups in 2010. Senior Mason Foster led the league and finished second in the nation with 163 total tackles, the most by a Pac-10 player since 1989. Foster went on to earn First Team All-Pac-10 and First Team All-America honors. Meanwhile, Victor Aiyewa finished first in the conference and seventh in the nation in tackles for loss, while Dennison was seventh in the league in total tackles.

In his first season as the UW linebackers coach in 2009, Cox helped oversee one of the Huskies' strongest units. Washington's 2009 linebacker corps was led by a pair of veterans in Foster and Donald Butler. Those two combined for 193 tackles, including 94 from Butler, who was a Second Team All-Pac-10 selection. Cox also helped coach a defense that made vast improvements over the previous season as opponents' total offense was reduced by an average of 62 yards per game and opponents scored 12 fewer points per game than in 2008.

A native of Coeur d'Alene, Idaho, Cox joined the UW staff from the St. Louis Rams where he worked for two seasons. In 2007, he was a defensive quality control/defensive line coach before moving to assistant secondary coach in 2008. After a mid-season coaching change, he became linebackers coach for the Rams. Before his time in the NFL, Cox spent four seasons as linebackers coach at Michigan State, where he was also the recruiting coordinator in 2006.

Much of Cox's coaching career has been spent on the various coaching staffs of John L. Smith. In all, Cox served 17 seasons for Smith at Michigan State, Louisville, Utah State and Idaho.

Cox coached the linebackers for five seasons at Louisville (1998-2002), helping the Cardinals to consecutive Conference USA championships in 2000 and 2001. He coached three All-CUSA selections and, in 2000, was part of a defense that forced an NCAA-best 37 turnovers. The 2002 Louisville team was 17th in the nation in rushing defense and 22nd in total defense.

From 1995-97, he was on the staff at Utah State where he coached a pair of All-Big West linebackers, David Gill and Tony D'Amato. In 1995, Gill broke Utah State's season record for tackles with 168. Utah State won back-to-back Big West Conference championships in 1996 and 1997.

As an assistant at Idaho from 1987-94 coaching linebackers and defensive line, Cox helped his alma mater to a combined record of 73-26 (.733) during that time, capturing four Big Sky Conference championships and finishing in the top 10 five times. In 1994, the Vandals led the Big Sky in rushing defense, allowing only 65.3 yards per game.

Cox was a four-year letterwinner at linebacker for Idaho from 1983-86, starting for three seasons. He played for head coaches Dennis Erickson and Keith Gilbertson. He still ranks among the Vandals' all-time leaders with 252 career tackles. For his efforts in both high school and college, Cox was inducted into the Idaho Athletic Hall of Fame in 2014.

Cox earned a bachelor's degree in general studies from Idaho in 1989. He and his wife, Jill, have three children, Zac, Jake and Addison.

The **DICKEY** File

PERSONAL

Year at K-State: Eighth
Date of Birth: December 31, 1962
Hometown: Scottsdale, Ariz.

Spouse: Lisa

Children: Jazmin, Tasha, Shyanne, Charles, Jr., Chanel (deceased)

EDUCATION

Arizona (1987)
Bachelor's in Business Administration

PLAYING EXPERIENCE

Scottsdale CC, Offensive Line (1981-82) Arizona, Offensive Line (1983-84)

PROFESSIONAL EXPERIENCE

	V
K-State	
2009-15	Assistant Coach (OL)
2016	. Run Game Coordinator (OL)
<u>Arizona</u>	
1988	Graduate Assistant
1992-2002	Assistant Coach (OL)
2003	Assistant Coach (TE)
Scottsdale CC	
1989	Assistant Coach (OL)
Northern Arizon	18
1990-91	Assistant Coach (OL)
<u>Washington</u>	
2004	Assistant Coach (OL)
Utah	
2005-08	Assistant Coach (OL)

DAM	/L EXI	DEDI	

BUWL EXPERIENCE	
1992 John Hancock Bowl	Arizona
1994 Fiesta Bowl	Arizona
1994 Freedom Bowl	Arizona
1997 Insight.com Bowl	Arizona
1998 Holiday Bowl	
2005 Emerald Bowl	Utah
2006 Armed Forces Bowl	Utah
2007 Poinsettia Bowl	Utah
2009 Sugar Bowl	Utah
2010 Pinstripe Bowl	K-State
2012 Cotton Bowl	K-State
2013 Fiesta Bowl	K-State
2013 Buffalo Wild Wings Bowl	K-State
2015 Alamo Bowl	K-State
2016 Alamo Bowl	K-State

CHARLIE DICKEY

Run Game Coordinator Offensive Line Arizona, 1987

EIGHTH YEAR

15 BOWL GAMES
THREE CONFERENCE CHAMPIONSHIPS

Charlie Dickey enters his eighth season at Kansas State tutoring the Wildcat offensive line as he joined Bill Snyder's staff upon his return in 2009. Prior to the 2016 season, Dickey was promoted to run game coordinator.

Since his first season in Manhattan, Dickey has tutored offensive linemen to 18 All-Big 12 honors, including eight first-team accolades. His offensive lines have been an integral part in the Wildcats advancing to six-straight bowl games, the longest stretch by K-State since advancing to 11-straight bowl games from 1993 to 2003.

The latest first team all-conference honoree was **Cody Whitehair** in 2015. The senior, who played his first two seasons at guard, was able to make the successful transition to left tackle over the final two seasons of his career thanks to the tutelage of Dickey. An honorable mention pick as the conference's offensive lineman of the year, Whitehair took on the tough-minded persona of Dickey during his playing days as the protégé started 51 of his 52 career games, including a streak of 41 straight to end his career.

Whitehair was joined by fellow senior and Honorable Mention All-Big 12 pick **Boston Stiverson** as leaders of a unit that helped K-State rank second nationally in red zone offense (94.5-percent) and 18th in passing yards per completion (14.12) during the 2015 campaign. The group also blocked for 29 rushing touchdowns, including six against No. 2 TCU to tie for the fourth most in school history.

One of the best offensive linemen in school history was coached by Dickey in center **B.J. Finney**, who finished his illustrious career in 2014. Under the watchful eye of Dickey, Finney became one of just three four-year all-conference players in school history, was the 2014 Big 12 co-Offensive Lineman of the Year and earned All-America honors as a senior. Finney was a three-time candidate for the Rimington Trophy, including a finalist as a senior, while he started all 52 games during his four-year career. Finney was also a two-time candidate for the Lombardi Award and Outland Trophy.

Aside from Finney, Dickey tutored two other All-Big 12 linemen in 2014, Whitehair (second team) and Stiverson (honorable mention), as the trio helped K-State rank in the top 25 nationally in nine offensive categories, including second-place marks in the Big 12 in third-down conversions and red zone offense. K-State also led the conference and ranked 13th nationally in time of possession, while the Wildcat offensive line paved the way for 30 rushing touchdowns, the fourth most in the conference and 10th most in school history.

Four of Dickey's five starters in 2013 earned All-Big 12 honors, including senior tackle **Cornelius Lucas**, who was an undrafted free agent signee by the Detroit Lions and ended up the starter at right tackle by the end of his rookie year, which ended in the playoffs. The veteran unit — led by Lucas, Finney and 2014 NFL Draftee **Tavon Rooks** — helped K-State earn its first bowl victory in 11 years and did so by helping the Wildcats be one of the most effective offenses down the stretch During the final seven games of the year when K-State went 6-1, the Wildcats averaged 35.9 points and 404.7 yards per game, including an average of 172.7 yards on the ground.

The Cats finished the year ranked 13th nationally and first in the Big

12 in third-down conversions, which was due in large part to the offensive line helping Kansas State convert 61.5-percent of its third downs when needing six or fewer yards. Additionally, the 2013 Wildcats ranked 10th in school history in average yards per rush (4.5) and rushing touchdowns (29).

In 2012, Dickey guided an offensive line that helped Kansas State win a Big 12 Championship thanks to finishing fourth in the conference in rushing offense and yielding the second-fewest sacks in the league with 14. Dickey's linemen helped K-State place in the top 10 of school history in yards per carry (third; 4.79), rushing touchdowns (fourth; 41), yards per game (fifth; 411.2) and total offense (sixth; 4,935). He saw four of his five regular starters earn all-conference

accolades, including Finney, who was a semifinalist for the Burlsworth Trophy, given to the nation's top walk-on player. The group paved the way for **Collin Klein** in both the running and passing game as they helped the quarterback become an All-American and Heisman Trophy finalist.

In 2011, K-State remained one of the most physical offenses in the Big 12, led by an offensive line that blocked for Klein. Three Wildcat linemen led the group as seniors **Clyde Aufner** and **Zach Hanson** earned All-Big 12 honors from their tackle positions, while Finney came on strong in his first year on the field and earned both Freshman All-Big 12 and All-America honors. The Wildcats were again the least penalized team in the league, while the offensive line helped the Cats average 31 points a game and total 34 rushing touchdowns on the year.

In 2010, Dickey tutored an experienced K-State line that included three seniors in the middle, headlined by All-Big 12 guard **Zach Kendall** and Rimington Award candidate **Wade Weibert** at center. The group blocked for **Daniel Thomas**, who paced the Big 12 in rushing in both 2009 and 2010. K-State averaged 33.6 points per game in 2010 en route to the program's first bowl appearance since 2006. Additionally, the Cats' 47-percent conversion rating on third down ranked second in the league, while they were also the least penalized offense in the Big 12.

The 2009 group, led by senior All-Big 12 tackle **Nick Stringer**, proved to be one of the most improved units on the team as the Wildcats' averaged 180 yards rushing per game, a figure that ranked 36th nationally and fourth in the Big 12 Conference.

Dickey came to K-State after capping a fourth year at Utah with an undefeated 13-0 campaign and a win over No. 4 Alabama in the Sugar Bowl. He coached in the Pac-10 for 13 years before heading to Utah, spending 12 years at Arizona and one year at Washington.

Dickey began his coaching career after playing one season for the Pittsburgh Steelers during the 1987 NFL strike. In 1988, he worked at Arizona as a graduate assistant coach before tutoring the offensive line at Scottsdale Community College in 1989 and at Northern Arizona from 1990-91.

In his playing days, Dickey started at offensive guard at Arizona from 1983-84 — compiling a streak of 1,230 consecutive offensive plays, including all 840 offensive plays of the 1983 season. He was named a Second Team All-Pac-10 performer in 1984 and was Arizona's Offensive Most Valuable Player. Before going to Arizona, he completed an all-conference community-college career at Scottsdale Community College.

Dickey, who earned his bachelor's degree in business administration from Arizona in 1987, is married to the former **Lisa Bradshaw**, a native of Jetmore, Kansas, and a member of the Arizona women's basketball team from 1983-85. The couple has five children, daughters **Jazmin Wagner**, **Tasha** and **Shyanne**, son **Charles Jr.**, and son-in-law **Alan Wagner**. The Dickeys also have two grandchildren, **Alanya** and **Alan Wagner**, **Jr.** Their daughter, **Chanel**, passed away at the age of three. Tasha played basketball at K-State during the 2011-12 season and is the current Director of Video Services for the women's basketball program.

For a complete bio on Dickey, please visit www.k-statesports.com





The **LATIMORE** File

PERSONAL

Year at K-State: 33rd Date of Birth: July 29, 1949 Hometown: Byron, Ga. Spouse: D'Anne Children: M.L., Mallory Grandhildren: Talor and Camden

EDUCATION

Kansas State (1976) B.A. Physical Education

PLAYING EXPERIENCE

Hutchinson CC, Guard (1968-69) K-State, Guard (1970-71)

PROFESSIONAL EXPERIENCE

K-State	
1976-77	Graduate Assistant (Off)
1978-79	Assistant Coach (OL)
1980	Assistant Coach (DE)
1981	Assistant Coach (OLB)
1982	Assistant Coach (DE)
1983-85	. Assistant Head Coach (DE)
1994-2016	Assistant Coach (DL)
UTEP	
1986-88	Assistant Coach (DL)
<u>Missouri</u>	
1989-93	Assistant Coach (DL)

ROWI FXPFRIFNCE

DOWL LAI LIVILIVOL	
1982 Independence Bowl	K-State
1988 Independence Bowl	UTEP
1994 Aloha Bowl	K-State
1995 Holiday Bowl	K-State
1997 Cotton Bowl	
1997 Fiesta Bowl	K-State
1998 Alamo Bowl	K-State
1999 Holiday Bowl	K-State
2001 Cotton Bowl	K-State
2001 Insight.com Bowl	K-State
2002 Holiday Bowl	K-State
2004 Fiesta Bowl	
2006 Texas Bowl	K-State
2010 Pinstripe Bowl	K-State
2012 Cotton Bowl	K-State
2013 Fiesta Bowl	K-State
2013 Buffalo Wild Wings Bowl	K-State
2015 Alamo Bowl	
2016 Liberty Bowl	K-State

MO LATIMORE

Assistant Coach Interior Defensive Line Kansas State, 1976

19 BOWL GAMES

TWO CONFERENCE CHAMPIONSHIPS

A former All-American lineman for the Wildcats in the 1970s, interior defensive line coach **Mo Latimore** is the longest tenured assistant coach in the Big 12 Conference and second-longest tenured assistant in the country as he enters his 33rd season at Kansas State in 2016.

Latimore has been a fixture at Kansas State since returning to his alma mater in 1994 following a five-year stint at Missouri. He has played an integral role in Kansas State's ascent to one of the nation's elite programs, helping the Wildcats to 12 seasons of nine or more wins and 17 bowl games. He has also been a big reason for K-State's strong presence on defense and has mentored lines that helped the Wildcats rank among the nation's top 10 in total defense several times, including seven top-five rankings (1995, 1997-2002).

During the last 20 seasons, Latimore has helped coach four All-Americans, including first-team honorees Tim Colston (1995) and Mario Fatafehi (2000), two conference Defensive Newcomers of the Year (Fatafehi in 1999 and Tank Reese in 2001) and one conference Defensive Player of the Year (Colston; 1995).

Latimore has tutored an All-Big 12 defensive tackle each of the last five seasons, including the duo of Will Geary and three-time selection Travis Britz in 2015 as they combined for 86 tackles on the year, the most by two Wildcat interior defensive linemen since 2003. Geary earned First Team All-Big 12 honors from the Associated Press after totaling 45 tackles, the most by a K-State defensive tackle since 2005. Britz went on to earn second-team honors from the league's coaches thanks to a banner year under Latimore as he posted career highs in tackles (41), tackles for loss (11.0) and sacks (4.0). He finished 17th in the Big 12 overall but third among defensive tackles in TFLs.

Britz's outstanding senior campaign came after he started 10 games as a junior in 2014 before an injury sidelined him the rest of the year, but he still managed to come away with 27 tackles, including a career-high tying three sacks. Needing to replace Britz, Latimore tutored and plugged in the former walk-on in Geary, and the line didn't skip a beat as it helped the Wildcat defense rank second in the conference in scoring defense and third in both total and red zone defense.

In addition to Britz and Geary, six other Wildcat defenders have earned all-conference honors under Latimore in the last seven seasons, including Vai Lutui, Ray Kibble, Jeffrey Fitzgerald, Ian Campbell, Eric Childs and Brandon Harold.

Britz was a 13-game starter in 2013 that made 37 tackles, and he was the national leader with four blocked kicks. Britz followed in Lutui's footsteps, who was also a 13-game starter the year prior that helped K-State rank first in the Big 12 in scoring defense, second in rushing defense and win the Big 12 title for the second time in school history.

Kibble was a mainstay in the middle in 2011 and a big part of K-State's 10-win season and berth in the Cotton Bowl. Defensive tackle Raphael Guidry also made a lasting impact on special teams that season by setting a new K-State record with five blocked kicks.

Campbell earned three straight all-conference awards and left Kansas State as one of the program's best defensive ends. Harold was one of the top freshmen defenders in the country in 2008 and led the nation in sacks and tackles for loss among freshmen defensive linemen.

In 2005, protégé **Alphonso Moran** received Big 12 All-Freshman honors as well as Honorable Mention Freshman All-America accolades from Sporting News, and, in 2006, Campbell was selected as a consensus First Team All-Big 12 performer as well as the Big 12 Defensive Player of the Year by the Houston Chronicle. Campbell again added first-team honors in 2007, while defensive end Rob Jackson also garnered all-league accolades in 2008.

In his first season back at his alma mater, Latimore helped guide the Wildcats to the nation's top ranking in total defense, while also coaching Colston to Third Team All-America honors from the Associated Press. In 1995, Latimore helped Colston become the first defensive lineman in school history to earn First Team All-America accolades and Big Eight Defensive Player of the Year honors.


Beginning in 1997, Latimore coached at least one all-conference lineman for six consecutive seasons, including three first-team honorees. Fatafehi became the first of two Latimore protégés to earn Big 12 Newcomer of the Year honors. In 2000, he coached a defensive line that saw three of its four starters (Monty Beisel, Chris Johnson and Fatafehi) earn All-Big 12 honors, while Fatafehi was Latimore's second First Team All-American in six seasons. Also, the line recorded 39 sacks and helped the Cats finish fourth nationally in total defense. Latimore saw his second player, Reese, earn Big 12 Defensive Newcomer of the Year honors in 2001, as well as first team all-league recognition in both 2001 and 2002

The 2006 campaign brought even more success as Latimore's unit was at the forefront of a defense that led the Big 12 in sacks and ranked sixth nationally with 40, including a school-record 11.5 by Campbell. The 2007 line ranked second in the Big 12 in sacks, again led by Campbell.

Latimore began his coaching career at K-State in 1976 under Ellis Rainsberger as a graduate assistant. After 10 years in various roles on the Kansas State staff, Latimore moved to UTEP in 1986 under Bob Stull, where he coached the defensive line for three seasons. He helped the Miners to the school's first 10-win season in 1988, which culminated in the school's first bowl game in 21 years - the 1988 Independence Bowl. In 1989, Latimore moved with Stull to Missouri, where he coached until 1993.

One of the top linemen in K-State history, Latimore earned Third Team All-America honors and First Team All-Big Eight accolades while also serving as team captain in 1971. Following his collegiate career, he played in the Senior Bowl and North-South Bowl before being drafted in the seventh round by the New York Jets. He went on to play four years in the Canadian Football League with Calgary, Saskatchewan and Hamilton, Latimore transferred to K-State prior to the 1970 season after two years at Hutchinson Junior College. In 2013, Latimore was inducted into the Hutchinson Quarterback Club Hall of Fame.

A native of Byron, Georgia, Latimore, earned his bachelor's degree in physical education in 1976. He is married to the former D'Anne Mitchell. The couple has two children, M.L. and Mallory, a daughterin-law Christy and grandsons Talor and Camden.





The **SEILER** File



PERSONAL

Year at K-State: Eighth Date of Birth: March 31, 1984 Hometown: Goddard, Kan. Spouse: Inge

EDUCATION

Kansas State (2007) B.S. Mechanical Engineering Wichita State (2010) M.B.A.

PLAYING EXPERIENCE

K-State, Defensive End (2003-06)

PROFESSIONAL EXPERIENCE

K	-	5	ta	te)	
2	0	0	9-	1	0	
_	_				_	

2009-10	Quality Control Coach
2011-12	. Graduate Assistant (Defense)
2013-16	Assistant Coach (DE)

BOWL EXPERIENCE

2004 Fiesta Bowl	K-State
2006 Texas Bowl	K-State
2010 Pinstripe Bowl	K-State
2012 Cotton Bowl	K-State
2013 Fiesta Bowl	K-State
2013 Buffalo Wild Wings Bowl	K-State
2015 Alamo Bowl	K-State
2016 Liberty Bowl	K-State

BLAKE SEILER

Assistant Coach **Defensive Ends** Kansas State, 2007

EIGHTH YEAR **EIGHT BOWL GAMES** TWO CONFERENCE CHAMPIONSHIPS

A former defensive end for Kansas State under head coach Bill Snyder, Blake Seiler enters his eighth season on the K-State staff and his fourth as a full-time assistant coach tutoring the defensive ends.

It hasn't taken long for Seiler to make an impact, and one has to look no further than former walk-on Ryan Mueller. Seiler coached Mueller to two-straight First Team All-Big 12 honors as a junior and senior, while he was the Big 12 Defensive Lineman of the Year in 2013 and a Second Team All-American that season. Mueller carded 11.5 tackles for loss and 6.5 sacks as a senior in 2014, helping Seiler's group total over half of the team's sacks in 2014.


Mueller was also a two-time candidate for the Ted Hendricks Award, while, in 2014, he was a candidate for the Bednarik, Nagurski and Lombardi awards. Thanks to the teachings of Seiler, Mueller tied the school record with 11.5 sacks in 2013, a mark that ranked eighth nationally, and he left K-State tied for fifth in school history with 20.5 in his career.

With the loss of Mueller, Seiler tutored **Jordan Willis** to anchor the defensive end position in 2015. Playing at an All-Big 12 level, Willis recorded 15.5 tackles for loss and 9.5 sacks, including 3.5 sacks against Louisiana Tech to finish a half sack shy of the single-game school record. Thanks in part to Willis, Seiler tutored a position group that totaled 17.5 sacks on the year, nearly half of the Wildcats' 38 sacks in 2015, which ranked ninth in the nation and eighth in school history.

A letterman at K-State form 2004-06, Seiler returned to his alma mater in 2009 as a quality control assistant for defense for two years. He then spent two seasons as a defensive graduate assistant coach where he assisted with the secondary, ran the scout team offense and broke down film. Prior to coaching, Seiler spent two years working as a structural engineer at Cessna Aircraft Company in Wichita, Kansas.

Prior to the 2003 football season, Seiler transferred to K-State from Oklahoma State where he was a member of the Cowboys 2003 National Championship wrestling team. The Goddard, Kansas, product earned First Team Academic All-Big 12 honors during his final three years in Manhattan while becoming one of the biggest contributors on defense.





As a senior in 2006, Seiler was voted team captain and named the Kansas State Male Scholar-Athlete of the Year. He made 21 tackles that season, including four sacks, as he registered at least one tackle in 11-of-13 games. He had multiple stops in six games as he helped the Wildcats earn a trip to the 2006 Texas Bowl.

During an 11-game 2005 season, Seiler carded a career-best 34 tackles, including a season-high seven against Texas A&M. That season, Seiler was honored with the program's Nancy Bennett Award, representing fight, spirit and a positive nature. Seiler saw action in all 11 games in 2004 as a sophomore, being credited with six tackles, including 1.5 for loss. He earned the Kansas State Purple Pride Award as the walk-on that displayed quality play, leadership and work ethic.

Seiler graduated from Kansas State in 2007 with a degree in mechanical engineering. He also holds a master's degree in Business Administration from Wichita State University. He is married to the former Inge Jorgensen.



TAYLOR GODINET

SECOND YEAR

Defensive Graduate Assistant Kansas State, 2014

A five-year member of the football team during one of the greatest eras in program history, **Taylor Godinet** joined the K-State staff in the spring of 2015 as an Assistant Director of Recruiting/Defensive Quality Control and shifted to the role of Defensive Graduate Assistant for 2016.

Godinet, a former walk-on, played in 14 career games, helping the 2014 season class finish with a combined 38-14 record, including a Big 12-best 27-9 conference mark and a 2012 Big 12 Championship. He served on field goal protection in all 13 games as a senior in 2014, while also seeing time as a defensive end.

For his efforts as a senior, he was given the program's Nancy Bennett Memorial Award, which represents fight, spirit and positive nature. A product of Wamego (Kan.) High School and native of Oceanside, California, Godinet graduated from K-State with a degree in sociology in December 2014.

The **GODINET** File

PERSONAL

Year at K-State: Second Date of Birth: February 1, 1991 Hometown: Wamego, Kan.,

EDUCATION

Kansas State (2014) Bachelor's in Sociology

PLAYING EXPERIENCE

K-State, Defensive End (2010-14)



DREW LIDDLE

Offensive Graduate Assistant

Kansas State, 2014

SECOND YEAR

Drew Liddle, who spent five years as an offensive lineman under head coach Bill Snyder, is in his second year on the staff and his first as an offensive graduate assistant. In his role, Liddle assists offensive line coach Charlie Dickey in addition to running the defensive scout team.

Liddle played in 26 games throughout his four-year career, including his senior season in 2014 when he saw action in all 13 games with a start in the season opener against Stephen F. Austin. A 2014 Second Team Academic All-Big 12 performer, he also played in five games during K-State's Big 12 Championship season

of 2012, recovering a fumbled punt in the championship-clinching game against Texas.

A native of Oak Grove, Missouri, Liddle lettered three years at Grain Valley High School, earning first team all-state honors, before arriving in Manhattan. He earned his bachelor's degree in political science from Kansas State in 2014.

The **LIDDLE** File

PERSONAL

Year at K-State: Second Date of Birth: January 30, 1992 Hometown: Oak Grove, Mo.

EDUCATION

Kansas State (2014) Bachelor's in Political Science

PLAYING EXPERIENCE

K-State, Offensive Line (2010-14)



ROSS METHENY

SECOND YEAR

Defensive Graduate Assistant Virginia, 2012

A two-year starting quarterback at South Alabama, Ross Metheny enters his second season as a Defensive Graduate Assistant at K-State.

Upon completing his eligibility with USA in 2013, Metheny was a graduate assistant for the Jaguars in 2014 as he helped the program earn its first ever bowl trip. He was a Second Team All-Sun Belt performer as a senior after leading the conference in total yards per game at 269.0 yards. For his efforts on and off the field, Metheny was named to the SBC All-Leadership team in 2013-14 in addition to being named a team captain in 2013.

A native of Stephens City, Virginia, Metheny transferred to South Alabama after spending three years on the team at the University of Virginia and graduating in 2012 with a degree in sociology. He earned his master's degree in educational leadership from USA in 2014.

The **METHENY** File

PERSONAL

Year at K-State: Second Date of Birth: September 20, 1990 Hometown: Stephens City, Va.

EDUCATION

Virginia (2012) B.A. Sociology South Alabama (2014) Master's in Educational Leadership

PLAYING EXPERIENCE

Virginia, Quarterback (2009-11) South Alabama, Quarterback (2012-13)

The **DAWSON** File

PERSONAL

Year at K-State: Seventh Hometown: Houston, Texas Spouse: Dawn

Children: Macey, Madison, Meyer

EDUCATION

Oklahoma (1995) **Business Management** Oklahoma (1999) Master's in Business Administration

PLAYING EXPERIENCE

Oklahoma, Linebacker (1992-94)

PROFESSIONAL EXPERIENCE

<u>N-31416</u>		
2010-16 Dir. of S	trength & Conditioning	
<u>Oklahoma</u>		
1995	Graduate Assistant	
1996-2000	Asst. Strength Coach	
Las Vegas Outlaws (XFL)		
2000	Toom Administrator	

Minnesota 2001-02.. . Head Strength Coach

Kansas

..... Head Strength Coach

2003-09

BOWL EXPERIENC	<u>E</u>
1993 John Hancock Bowl	Oklahoma
1994 Copper Bowl	Oklahoma
1999 Independence Bowl	Oklahoma
2002 Music City Bowl	Minnesota
2003 Tangerine Bowl	Kansas
2005 Fort Worth Bowl	Kansas
2008 Orange Bowl	Kansas
2008 Insight Bowl	Kansas
2010 Pinstripe Bowl	K-State
2012 Cotton Bowl	K-State
2013 Fiesta Bowl	K-State
2013 Buffalo Wild Wings Bowl	K-State
2015 Alamo Bowl	K-State

CHRIS DAWSON

Director of Strength and Conditioning

SEVENTH YEAR

13 BOWL GAMES

TWO CONFERENCE CHAMPIONSHIPS

Chris Dawson, a veteran of more than 15 years in the field of strength training, is in his seventh season as Kansas State's Director

of Strength and Conditioning.

Oklahoma, 1995

Dawson manages the department's total strength program, overseeing six full-time assistant coaches, while providing daily leadership for the Wildcats' football strength and conditioning program. The Houston, Texas, native spent the previous seven seasons as the head strength and conditioning coach at the University of Kansas before coming to Manhattan. Under Dawson's tutelage, 37 players have been drafted by NFL teams including 10 that were taken in the first two rounds of the NFL Draft.

Prior to his tenure at K-State - which has included six bowl appearances — Dawson was a part of four bowl teams from 2003-2008 at Kansas, including a 2008 BCS appearance in the Orange Bowl. Following the successful 2007 campaign, Dawson was awarded the National Collegiate Strength and Conditioning Coach of the Year Award by the Professional Football Strength and Conditioning Coaches Society.

Dawson worked the 2001 and 2002 football seasons as the head strength and conditioning coach for the University of Minnesota after serving five-year stint at Oklahoma, his alma mater. While with the Sooners, Dawson worked with the football and men's basketball teams.

Before taking the position at Minnesota, he spent three months with the Las Vegas Outlaws of the XFL and two months with the Dallas Cowboys as a strength and conditioning intern.

Dawson credits his success in the strength field to his mentors at Oklahoma. He learned under Joe Juraszek, who was the strength coach at OU during his playing days and was the head strength coach for the Dallas Cowboys for 14 years. He also received valuable guidance from Blair Prince, Pete Martinelli and Jerry Schmidt, the current strength coach at Oklahoma.

Dawson played linebacker for the Sooners from 1992-94 and participated in a pair of postseason contests - the 1993 John Hancock Bowl and the 1994 Copper Bowl. He received his bachelor's degree in business management in 1995 and his master's degree in business administration in 1999, both from Oklahoma.

Dawson and his wife, **Dawn**, have three children, **Macey**, and twins Madison and Meyer.





JERRY

Associate A.D. for Administration First Season

Cheney native Jerry Kill, whose 32-year football coaching career spanned 156 wins as a head coach



and included remarkable turnarounds and results, returned to his home state of Kansas as the former Minnesota head coach was named Associate Athletics Director for Administration in May.

In his new role, Kill will be a member of Athletic Director John Currie's senior departmental staff and serve as chief administrator for the football program.

A three-time national coach of the year honoree, Kill recorded winning seasons in 15 of his 22 years as a college head coach, which concluded last year as he retired from Minnesota and the coaching profession due to health reasons. Coaching the Gophers from 2011-2015, he took the program to heights not seen in recent years. In year four, Kill led Minnesota to a January 1 bowl game for the first time since 1962 and coached UM to wins against Michigan and lowa, which had previously not happened in the same season since 1967. Under Kill's direction, Minnesota also won eight games in both 2013 and 2014, which marked only the fifth time since 1906 that Minnesota won eight games in consecutive seasons.

Prior to his stint at Minnesota, Kill led Northern Illinois to 23 wins and three consecutive bowl games during his tenure and also coached NIU to a berth the MAC Championship game in 2010.

Before serving as the head coach at NIU, Kill was in charge of the football program at Southern Illinois. He spent seven years on the Saluki sideline and compiled a 55-32 record. Kill's record over his final five seasons with Southern Illinois was 50-14 and included five consecutive NCAA FCS Playoff appearances.

Kill was the head coach at Emporia State for two seasons in 1999-2000, going 11-11 with the Hornets. Prior to ESU, Kill was the head coach at Saginaw Valley State from 1994-1998 where compiled a 38-14 record.

Kill served as defensive coordinator and offensive coordinator in two different stops at Pittsburg State. He helped lead the Gorillas to three NAIA playoff appearances as the defensive coordinator from 1985-87. Kill returned to Pitt State as the offensive coordinator from 1990-93. In that four-year span, the Gorillas advanced to the NCAA Division II Playoffs four times, reaching the championship game twice and winning the 1991 national title.

Sandwiched between his stints at Pittsburg State, Kill was the head coach at Webb City (Mo.) High School. He was 25-1 in two seasons at Webb City and won a state championship in 1989.

Kill, a 1983 graduate of Southwestern (Kan.) College, and his wife Rebecca have two daughters, Krystal and Tasha.

KACEY HARPER

Assistant Director of Football Operations 12th Season

Kacey Harper is entering her 12th season at Kansas State and her fourth as the assistant director



of football operations. Harper assists with much of the daily operations of the football program including coordinating team travel, camps & clinics, and overseeing K-State's Golden Cats alumni program.

Harper began working with the football program in 2005, serving three years as a student assistant and one year as a graduate assistant before being hired on full time in 2009. Prior to her current position, Harper served as the Assistant Director of Recruiting

A native of Emporia, Kansas, Harper earned her bachelor's degree in Family Studies and Human Services from Kansas State University in 2008 and obtained a master's degree in Counseling and Student Development from Kansas State University in 2011.

BILL **BANKS**

Program Director for Football Academics Eighth Season

Bill Banks enters his eighth year at Kansas State and fourth as the Program Director for Football Aca-

demics. In his current role, Banks monitors student-athlete course work, degree progress and eligibility, while he is also responsible for study table supervision and tutorial development.

A former college football player himself, Banks came to K-State in 2009 to serve as a graduate assistant in football academics before earning a full-time job as an academic advisor for the College of Education in 2011. Banks was an academic counselor for football before being promoted.

Banks, a native of Houghton Lake, Michigan, played football at Alma College in Alma, Michigan, and earned his degree in exercise and health science in 2007. He obtained his master's degree in College Student Personnel from Kansas State in 2011.

TAYLOR BRAET

Dir. of Recruiting/Spec. **Teams Quality Control** 11th Season

Taylor Braet enters his 11th vear at Kansas State, his sixth as a quality control assistant for special

teams and his fourth as the Director of Recruiting Operations.

Braet came to K-State as a student assistant coach in 2006 working with the defense and special teams and continues to help in those areas as a quality control assistant.

Prior to his stint in Manhattan, Braet was a student assistant at Butler Community College under his father, associate head coach Steve Braet, and then-head coach Troy Morrell. Braet worked with the linebackers during the Grizzlies' 2003 National Championship run, while he helped with the defensive ends in 2004 and 2005 as Butler won conference championships all three seasons.

Born and raised in Wichita, Kansas, Braet graduated from Wichita Heights High School in 2003 and went through spring practices at Butler until an injury ended his career and he began his coaching career. He is married to the former Leah Ost, and the couple had their first daughter, Brittany, in March.

NORM BURGE

Senior Video Engineer 28th Season

Norm Burge is in his 28th year working with the K-State video department and his 32nd overall at Kansas State.

In his role, Burge provides technical and engineering support of all K-State video productions, including K-State video board and K-StateHD.TV live events. He serves as technical support for on-demand programming, including the Bill Snyder, Bruce Weber, and Jeff Mittie TV Shows. He also serves as the departmental liaison to on-campus departments and outside entities for technical and engineering support in all audio/video matters related to K-State Athletics.

A native of Medicine Lodge, Kansas, Burge is married to the former Cindy Cejda.



ERBE Head Football Equipment Manager 10th Season

Al Cerbe is in his 10th season at K-State and his sixth as the equipment manager for the Wildcat football program.



Cerbe, who received his accreditation from the Athletic Equipment Managers Association (AEMA) in the summer of 2011, oversees all aspects of equipment and apparel distribution and maintenance. He also helps oversee the operations of K-State's student equipment managers.

Cerbe came to K-State from the University of Memphis, where he served as a student equipment manager. In addition to his work at Memphis, Cerbe has also served equipment manager internships with the Baltimore Ravens, the Las Vegas Gladiators and the Memphis Xplorers before becoming the Head Equipment Manager for the Xplorers in 2006.

A product of Horn Lake, Mississippi, Cerbe began his career in 2004 as the head equipment manager at Northeast Mississippi Community College and graduated from Kansas State in 2010. He was married to the former Danielle Young in March 2015.

IAN CONNOLE

Director of Sport Psychology Fourth Season

lan Connole, Ph.D., serves as the Director of Sport Psychology for K-State Athletics, where he provides



comprehensive mental training services for student-athletes, coaches, and teams. He views sport psychology as the science of performance excellence and is committed to understanding and applying the mind in ways that maximize human potential. His mission is to help our Wildcats pursue excellence through optimizing mental skills, thought processes, and actions to live and compete at their best.

Dr. Connole is a Certified Consultant through the Association of Applied Sport Psychology and a member of the United States Olympic Committee's Sport Psychology and Mental Training Registry. He discovered his passion for sport psychology while studying and playing basketball at Skidmore College. He went on to earn a master's degree from Cal State Fullerton in Sport Psychology/ Performance Enhancement and both a master's degree in Community Counseling and a doctorate degree in Sport and Exercise Psychology from West Virginia University.

Since his arrival at K-State in 2014. Dr. Connole has established a state of the art Mental Training Lab that is equipped with a vision and reaction training board, biofeedback equipment, and a self-guided imagery station in a unique purple and black egg chair. He also co-founded the K-State Student-Athlete Leadership Academy to promote a culture of leadership within the student-athlete body by developing current and future leaders. This two-year program has representatives from all 16 varsity sports and graduated its inaugural class of 32 student-athletes in the spring of 2016, several of whom are still on the field today.

ARIN

Football Academic Counselor First Season

Arin Dunn came to K-State on January 1, 2016, to serve as a football academic counselor. In his role,



Dunn serves as a study table supervisor, projects high school eligibility and evaluates transcripts, while he also assists with various student-development programming, on-campus recruiting and the guest coach program.

A former basketball player at Colorado State, Dunn came to Manhattan from Fort Collins after serving as an academic counselor at CSU for over two years. He oversaw the Ram academic operations for football, men's basketball, as well as cross country and track and field. Prior to working in athletics, Dunn served in the student affairs office working in the Campus Recreation Department where oversaw facility operations and student-employees.

A Colorado native. Dunn played two seasons at Colorado State after stints at New Hampshire and Lamar Community College. He graduated with degrees in communications and business from Colorado State in 2010, while he obtained his master's in sport administration from Northern Colorado in 2016.

SCOTT **EILERT**

Director of Video Services 25th Season



Scott Eilert is in his 25th season overseeing the football program's state-of-the-art video editing system as Kansas State's senior video coordinator.

Eilert coordinates and implements the use of video technology for practices and games, while he manages statistical analysis tools for the coaching staff which are both used in preparing materials to create game strategies. Eilert also produces weekly highlights and manages all content for the annual K-State Football awards ceremony.

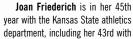
A founding member of the Collegiate Sports Video Association (CSVA) and former executive officer of CSVA, Eilert has been named Big 12 Video Coordinator of the Year four times by the organization - including in 2014-15 - and in 1998 was selected as the CSVA National Video Coordinator of the Year. In 2001 and again in 2003, Eilert won Savvy Awards for best motivational video. More recently, his 2010 submission in the "highlight" category placed second.

A 1991 K-State graduate, Eilert spent three years as K-State's assistant video director while an undergraduate student. He also spent one year as a video assistant with the Kansas City Chiefs as well as working for the Kansas City ABC affiliate, KMBC.

A native of Overland Park, Kansas, Eilert is married to the former Meggan Luke. The couple has two daughters, MaKenna and Hailey.

JOAN FRIEDERICH **Head Coaches**

Secretary 45th Season



the Wildcat football program. After working with the assistant coaches for more than eight years, she has been the secretary to the head football coach since 1980.

Following the 1998 football season, the Joan Friederich Award was established to honor the individual who, through his unselfishness, leadership and commitment to K-State football, best represents the team concept.

Friederich was presented with the Admiral U.S. Grant Sharp Trophy at the 1999 Culligan Holiday Bowl for the person who best exemplifies the spirit of unselfish dedication and teamwork which resulted in little recognition or acclaim for him or herself, but contributed significantly to an outstanding season for the team.

A native of Leonardville, Kansas, Friederich has three children - Rick, Nancy and Janet - three grandchildren, and three great

COLIN **GREASER**

Assistant Equipment Manager Second Season

Colin Greaser is entering his second season as the assistant equipment manager for the Kansas

State football program. Greaser helps oversees all aspects of equipment, apparel, and laundry along with helping manage the student mangers.

A K-State graduate, Greaser served as a student manager for the football program as an undergraduate while he was also the head student manager for the baseball team.

Before attending Kansas State, Greaser played baseball at Highland Community College for two years where he was a pitcher for the Scotties.

A product of Troy, Kansas, Greaser is a 2014 graduate from Kansas State where he earned a degree in social science.

LAUREN HENRICKS Football Operations

Assistant Second Season

Lauren Henricks is entering her second season at Kansas State as the Football Operations Assistant.

She assists with daily operations of the football program and oversees K-State's Golden Cats alumni program.

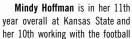
Henricks began working with the football program in 2010. serving as a student assistant before being hired on full time in

Born in Ames, Iowa, and raised in Manhattan, Kansas, Henricks earned her bachelor's degree in Communication Studies and a minor in Public Relations from Kansas State in December of 2014.



MINDY HOFFMAN

Associate Athletic Trainer 11th Season



program. The 2016 Big 12 Assistant Athletic Trainer of the Year. Hoffman was promoted to associate athletic trainer in 2013 and also serves as the athletic trainer for the men's and women's golf programs in addition to football.

Prior to her arrival at K-State, Hoffman spent two years at the Texas Tech University Health Sciences Center where she received her master's of athletic training in May 2006. While at Tech, she worked primarily with the football team for two years and the women's basketball team for one season. She also spent time assisting an orthopedic surgeon while working on her master's degree.


Hoffman received her bachelor's degree in physical education from Purdue University in May 1999. She spent four years as a teacher and coach before pursuing a career in athletic training.

Hoffman, a native of Royal Center, Indiana, is a certified athletic trainer, member of the National Athletic Trainers Association.

DARREN HONEYCUTT

Assistant Strength and Conditioning Coach 10th Season

Darren Honeycutt is in his 10th season at K-State as the assistant strength coach for football and as-



Honeycutt's background also includes plenty of Big 12 history. From 1994-96 he served as an assistant strength and conditioning coach at Texas Tech working with the Red Raiders' football program. Honeycutt also worked in a similar position at Baylor from 1996-2000 before eventually heading to Louisville, where he worked with the Cardinals from 2000-2003.

Honeycutt, who played collegiately at Lenoir-Rhyne College, earned his bachelor's degree in exercise science in 1991 and later added a master's degree from Appalachian State in 1994.



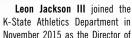




LEON JACKSON III

Director of **Ticket Services** Second Season

the 2012-13 school year.





football and men's basketball. Jackson III came to K-State from his alma mater, Utah State, where he last served as the Director of Ticketing & Customer Service for two years after being promoted from Assistant Ticket Manager. Prior to that, he was the Director of Event Operations for

Jackson III was a four-year letterwinner for Utah State from 2004-07 as a guarterback and punter. As a senior in 2007, he completed 65.4 percent of his passes (151-of-231) to rank second all-time at USU for a single-season, while he was a Second Team All-Western Athletic Conference honoree as punter.

Following his collegiate career, Jackson III completed a fivemonth internship in Washington, D.C., on Capitol Hill. He then spent two years playing professional football oversees, while he spent the 2010 season as an offensive administrative assistant for USU's football team and was a graduate assistant from 2011-12.

A native of South Central Los Angeles, California, Jackson III graduated from Utah State with a bachelor's degree in political science in 2007. He also received his masters of education from USU in 2012. He is married to the former Nicki Felley, a four-year letterwinner on USU's gymnastics team, and the couple has two children, Josiah and Kyndal.

PRESTON KOERNER

Video Producer Ninth Season

Preston Koerner is in his ninth season as a video producer for the K-State Athletic Department and works primarily with the football and baseball programs.

Koerner is the lead video editor/producer for K-State Athletics commercials and promotional campaigns, while he provides video productions and camera work for K-State video board, K-StateHD. TV, and K-StateHD.TV live events. He also provides video productions and camera work for various on-demand programming, such as the Bill Snyder, Suzie Fritz, Bruce Weber, Jeff Mittie and **Brad Hill TV Shows**

A native of Havs. Kansas. Koerner graduated from K-State in the spring of 2008 with a degree in electronic media.

KELLI KRIER

Assistant Director of **Recruiting Operations** Third Season

Kelli Krier is in her third season at Kansas State as the Assistant Director of Football Recruiting Op-

erations. Krier assists with the daily recruiting operations for the football program including organizing campus visits, game day recruiting efforts and coaching staff travel.

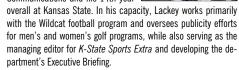
Krier graduated from K-State in May 2009 with a B.S. in Marketing and was a student intern in the Fan Experience and Sales department for the 2008-09 seasons.

A native of Claflin, Kansas, Krier worked at GTM Sportswear from 2009-2013 and in real estate until beginning her role with the football program.



Asst. Dir. of Athletics Communications 10th Season

Ryan Lackey is in his 10th year as Assistant Director of Athletics Communications and his 14th year



Lackey, who was the primary baseball contact from 2008-13, helped the K-State Athletics Communications office earn the 2015 "Super 11 Award" from the Football Writers Association (FWAA), which honors the best 11 SID departments in college football. He has also produced numerous publications that have earned national recognition, including the 2015 football media guide that was recognized as "Best in the Nation," while the 2013 Buffalo Wild Wings Bowl media guide placed second.

A member of CoSIDA and FWAA, Lackey is a native of Overland Park, Kansas, and a 2007 graduate of Kansas State. He is married to the former Natalie Robson and the couple has two daughters, Caroline and Brooke.

KENNY LANNOU

Assoc. A.D. for Athletics Communications 14th Season

Kenny Lannou is in his 14th year overall in the K-State Athletics Department and his ninth overseeing

the Athletics Communications Office. In 2011, Lannou was promoted to Assistant Athletics Director for Communications and then Associate Athletics Director in 2014. As a member of the senior staff, Lannou oversees all operations of the office and leads the overall public and media relations planning strategies of the athletics department and the Wildcat football program. He also oversees the department's Hall of Fame process and selection while also serving on various institutional and Big 12 PR committees.

A 2001 Baylor University graduate, Lannou began his professional career in 2001 as a Media Relations Assistant at Auburn University before being named the Assistant Sports Information Director at Northwestern State University in 2002. A member of CoSIDA and the Football Writers Association of America (FWAA), Lannou has earned numerous awards for his publications, including a "Best in the Nation" citation for the the 2015 football media guide, and the 2013 Buffalo Wild Wings Bowl media guide that placed second nationally. In 2016, his staff was honored by the FWAA with its "Super 11" distinction which honors the best 11 SID departments in college football. Lannou came to K-State as Assistant SID in 2003 before being promoted to director in 2007.

He is married to the former Susan Haug and the couple has a son, Easton, and daughter, Lauren.



COREY MEREDITH Assistant Strength and

Conditioning Coach Seventh Season

Corey Meredith joined the Kansas State staff in the fall of 2010 as an assistant strength and conditioning coach



Meredith played college football at Bethany College in Lindsborg, Kansas. He was a team captain and all-conference selection in 1999 as well as a academic all-conference pick in 1998-99, while he earned academic All-America honors in 1999. He graduated Cum Laude from Bethany College in 2000.


Meredith was a Strength Assistant for the Kansas City Chiefs for the 2001-04 seasons, including a playoff appearance in 2003. Following his work with the Chiefs, Meredith worked at the University of Kansas from 2005-09 as he worked with the football and women's tennis programs, while he earned his master's degree in exercise science from Kansas in 2008. He is married to the former Gina Gnatzig.

SCOTTY OHARA

Asst. Dir. of Recruiting/ Off. Quality Control Sixth Season

Scotty Ohara enters his sixth season at Kansas State and his second as an Assistant Director of





Following his time at U of A, Ohara was the wide receivers coach at Menlo College in Atherton, California, as he helped develop offense schemes and create game plans while making all personnel decisions associated with the wide receiver position.

A native of San Jose, California, Ohara prepped at Pioneer High School before playing one year collegiately at Chapman University in Orange, California, He obtained his Bachelor's Degree in Molecular and Cellular Biology from Arizona in 2008.



WILL RODECAP

Head Equipment Manager Sixth Season





Rodecap came back to K-State in August of 2011 from Kansas. where he served for three seasons. He started as a graduate assistant at K-State for two years before serving as head equipment manager at Tulsa (1995-98) and Colorado State (1998-2005). He spent three years in the private sector before joining KU in 2008.

Rodecap, who is a certified member of the Athletic Equipment Managers Association (AEMA), signed to play football at Highland Community College before injuries transitioned him into a support staff role in the equipment field. He graduated from K-State in 1993 with a degree in Economics and received his master's degree from Colorado State in 2010 in Adult Education - Human

KEVIN SCHADT

Assistant Strength and Conditioning Coach Fifth Season

Kevin Schadt is in his fifth year as assistant strength and conditioning coach at Kansas State working with the football program.

Schadt joined the K-State staff after working the previous three seasons at Army. Prior to his stint at West Point, he worked as a graduate assistant for the University of Delaware from 2008-09. Schadt worked primarily with the football, men's lacrosse, swimming and diving, track and field and golf teams.

A 2007 graduate of Delaware, Schadt earned his bachelor's degree in nutrition with a minor in strength and conditioning. He is a Certified Strength and Conditioning Specialist and is also a U.S.A. Weightlifting Certified Sports Performance Coach. Schadt and his wife, Michelle, reside in Manhattan.

SIMEON SEILER

Assistant Athletic Trainer Sixth Season

Simeon Seiler is heading into his sixth year overall at K-State and his fourth as the assistant athletic trainer for the football program.

Prior to his current post, Seiler spent two seasons as a graduate assistant working with the Wildcat football team. He also assisting with the Fort Hays State and Kansas Wesleyan football teams during his time as an undergraduate.

A 2011 graduate of Fort Hays State and native of Hanston, Kansas, Seiler is a member of the National Athletic Trainer's Association, College Athletic Trainer's Society and Kansas Athletic Trainer's Society. He is currently completing coursework at K-State for his Master's degree in Public Health.



MATT **THOMASON Director of Sports Medicine** 15th Season

Matt Thomason enters his 15th season working with the Kansas State football program and his 12th

as K-State's Director of Sports Medicine. Thomason works primarily with the Wildcat football team, but also oversees all administrative responsibilities of the sports medicine department.

Thomason, who received his master's in kinesiology at K-State, is a 2001 cum laude graduate of Texas Tech. While at Tech, he served as a student athletic trainer and worked closely with the football, baseball, women's soccer and track & field teams.

A certified member of the National Athletic Trainers' Association, he is also licensed in the state of Kansas and Texas as an athletic trainer. Thomason is married to the former Kelly Kurtz. The couple has three children, Hayden, Reagan and Braylen.

SCOTT TRAUSCH

Sport Dietitian/ **Nutritionist** Fourth Season

Scott Trausch joined the K-State in 2013 as the department's first full-time sports nutritionist. In his

role, Trausch oversees the development of all nutritional protocols for all 16 varsity teams, including performance-fueling strategies, team and individual nutrition education, hydration and body com-

Along with Executive Chef **Pedro Lozada**, Trausch coordinates and plans all meals served to student-athletes in the new Ahearn Fund Student-Athlete Performance Table.

Trausch spent the previous year and a half as the Coordinator of Football Sports Nutrition at the University of Nebraska, where he worked primarily with the football and baseball teams. Previously, Trausch served as the Interim Head of Football Sports Nutrition, and also served as a strength and conditioning intern and a sports nutrition intern for the Huskers from 2008 to 2012. He is a certified strength and conditioning specialist, and a member of the Collegiate & Professional Sports Dietitians Association.

A Nebraska alumnus, Trausch earned degrees in dietetics and nutrition and exercise health science in 2011. Trausch is currently working towards his Registered Dietitian Certification while completing his master's degree through Eastern Michigan University.

DUSTY WILLARD **Assistant Football**

Video Coordinator Sixth Season

Dusty Willard is in his sixth season at K-State and his second as the assistant video coordinator for the

football program. In his role, Willard assists with video technology for practices and games, as well as tools for the coaching staff used in preparing materials to create game strategies. The previous four seasons, Willard served as the graduate assistant.

A native of Girard, Kansas, Willard graduated from K-State with a degree in construction science and management in 2010 and a earned his M.B.A in 2013. He is married to the former Beth Holste.





Williams earned a degree in theater from St. Mary College in 1973. A native of Shelbina, Missouri, she has three children -**Molly**, **Kelly** and **T.K.** – two grandsons and three granddaughters.







An athletic player who earned a starting nod toward the end of his redshirt freshman campaign... Will battle to hold on to his starting spot while adding support on special teams.

2015: Appeared in 12 games with five starts, including starts in each of the final four games of the season... Recorded 41 tackles – including 30 in the final four games – with 3.5 tackles for loss and a sack... Carded a career-high 12 tackles against lowa State, which featured his first-career sack... Also had 1.5 TFLs at Kansas... Recovered an onside kick at Texas Tech, the first by a Wildcat since 2008.

ADAMS' 2015 GAME-BY-GAN	ИE	STATS
-------------------------	----	-------

Opponent	U-A-T	TFL	SACK	INT	PD	FF/FR
SOUTH DAKOTA	2-0-2	0.0-0	0.0-0	0	0	0/0
OKLAHOMA	1-1-2	0.0-0	0.0-0	0	0	0/0
at Texas	4-3-7	0.0-0	0.0-0	0	0	0/0
IOWA STATE	11-1-12	1.0-7	1.0-7	0	0	0/0
at Kansas	5-1-6	1.5-12	0.0-0	0	0	0/0
WEST VIRGINIA	6-0-6	0.0-0	0.0-0	0	0	0/0
vs. Arkansas	5-1-6	1.0-4	0.0-0	0	0	0/0

2014: Redshirted.

HIGH SCHOOL: Lettered three years at All Saints Episcopal under head coach Aaron Beck, including his senior year in which he earned All-Southwest Preparatory Conference (SPC) honors and helped All Saints win a state championship... Rated the nation's 67th-best safety by Scout.com... Also helped the Saints win a state championship as a junior... Registered 226 tackles and 10 interceptions in his prep career... Totaled 1,491 career receiving yards and 21 touchdowns on 86 receptions during his career, including his senior season in which he hauled in 47 receptions for 981 yards and 14 scores... Also lettered in basketball, earning First Team All-SPC honors two times... A strong student who was selected to the National Society of High School Scholars (NSHSS).

PERSONAL: Kendall Tyler-Jacob Adams was born August 28, 1995, in Gainesville, Texas... Son of Shon Adams... Majoring in business.

CAREE	R STAT	S - DEFENSE					
Year	G/S	UA-AT-TT	TFL-Yds	Sack	INT	PD	F/R
2015	12/5	34-7-41	3.5-23	1.0-7	0	0	0/0
TOTAL	12/5	37-7-41	3.5-23	1.0-7	0	0	0/0
CAREE	R HIGH	S - Tackles:	12, vs. low	a State (11/2	1/15)	; Solos:
11, vs. Iowa State (11/21/15); TFL: 1.5, at Kansas (11/28/15);							
Sacks: 1.0, vs. lowa State (11/21/15).							



A big offensive lineman who walked on in 2012 before being awarded a scholarship prior to the 2014 season... Has played in 36 career games on field goal protection and as a reserve lineman... Will compete for a starting spot in the interior offensive line in 2016.

2015: Saw action in 12 games, mainly on field goal protection.

2014: Saw time in all 13 games, mainly on field goal protection... Also played in five games as a reserve offensive lineman.

2013: Played in 11 games - including each of the final six - on field goal protection and as a reserve offensive lineman.

2012: Redshirted.

HIGH SCHOOL: Lettered three years at Cathedral under head coach Rick Strieff... Led teams to consecutive state titles as a junior and senior, winning 13 games each season... Earned honorable mention all-city honors as a junior and senior... Also lettered in wrestling as well as track and field.

PERSONAL: William Thomas Ash was born in Indianapolis, Indiana... Son of Alvin and Thomanisa Ash... Has one brother, Andrew... Participated in marching band, jazz band, gospel choir and guitar club in high school... Majoring in english.



A tough-minded linebacker who originally signed with K-State in 2015 but deferred his enrollment to the spring semester... Will compete for playing time as both a reserve linebacker and on special teams.

HIGH SCHOOL: A three-year letterwinner at Shawnee Mission East under head coach Dustin Delaney... Helped lead the Lancers to a perfect 13-0 record and the school's first-ever state championship in 2014... Recorded 118 tackles, including 37 for loss, and 10 sacks as a senior en route to being named one of the top 12 players in the state by the Kansas Football Coaches Association and to the organization's all-state 6A team... Also one of the top 11 players in the state and named to the All-Class 6A team by the Topeka Capital-Journal and Wichita Eagle... Earned the Ryan Lilja Award as the Top Kansas Big Class Lineman, while he was the Sunflower League Player of the Year... A finalist for the Buck Buchanan Award as the most outstanding lineman or linebacker in the Kansas City area... A first team all-metro selection by the Kansas City Star... Selected to play in the 2015 Kansas vs. Missouri All-Star Game... Named to the USA Today/American Family Insurance All-USA Kansas team as a junior after totaling 119 tackles, 28 TFLs and nine sacks... Also competed in basketball and track.

PERSONAL: Kyle Alan Ball was born July 27, 1996, in Kansas City, Missouri... Son of Kerby and Julie Ball... Has two siblings, Calvin and Caleb... An Eagle Scout who accumulated a 3.9 GPA during his high school career... Majoring in engineering.



A big, young running back who graduated high school early and participated in spring practices before redshirting the 2015 season... Will compete for playing time in 2016.

2015: Redshirted.

HIGH SCHOOL: Played at Pittsburg under head coach Tom Nickelson... Led the Purple Dragons to a 9-2 record and the quarterfinals of the state championship as a senior... Named one of the top 11 players in the state and to the All-Class 5A teams by the Topeka Capital-Journal and Wichita Eagle... Regarded as one of the top 12 players in the state by the Kansas Football Coaches Association and named to the organization's all-state 5A team... Totaled 4,835 rushing yards and 83 touchdowns during his career, including 2,361 yards and 38 touchdowns in 2014, breaking the Southeast Kansas League (SEK) single-season and career records for rushing yards and touchdowns... A two-time SEK Offensive Player of the Year honoree... Also earned all-state honors as a junior, while he was a four-time first team all-league and all-county performer.

PERSONAL: Brandon Alex Barnes was born October 27, 1996, in Coffeyville, Kansas... Son of William Barnes and Jaimi Dodson... Involved in Special Olympics and young mentoring... Majoring in kinesiology.



- 2015 Walter Camp Award Watch List
- 2015 Bronko Nagurski Trophy Watch List
- 2015 Bednarik Award Watch List
- 2015 Jim Thorpe Award Watch List
- 2015 Wuerffel Trophy Watch List
- 2014 Second Team All-Big 12
- 2014 Big 12 Defensive Player of the Week (Texas)
- 2013 Buffalo Wild Wings Bowl Defensive MVP

A dynamic player who is tied for first among active Big 12 players with 29 career starts... Saw a 27-game starting streak end due to an injury in the 2015 season opener... Earned a medical hardship and will be a senior again in 2016 season... Voted a team captain for the 2016... It is his third-straight season being named a captain, one of six three-time team captains in school history... Enters his final campaign as the team's top returning tackler with 181 career stops, while he is also tops with seven career interceptions... Sits three picks shy of entering K-State's career top-10 list.

2015: Started the season-opener against South Dakota and recorded five tackles before suffering a season-ending injury in the first half of the contest... Served as a team captain.

BARNETT'S 2015 GAME-BY-GAME STATS								
Opponent U-A-T TFL SACK INT PD FF/FR								
SOUTH DAKOTA	4-1-5	0.0-0	0.0-0	0	0	0/0		

2014: Started all 13 games, earning Second Team All-Big 12 honors from the league's coaches and being named an All-Big 12 performer by ESPN.com and Phil Steele... Finished second on the team in both tackles (77) and interceptions (3)... Tallied career highs in tackles, tackles for loss (4.0) and passes defended (11)... Carded a season-high 12 tackles and a career-best 3.0 TFLs against UTEP... Recorded another double-digit tackle game (11) in a win at No. 11 Oklahoma... Had four passes defended against Texas – tied for the 14th most in the nation and fourth most in the Big 12 during the season — en route to Big 12 Defensive Player of the Week honors... It was also the most passes broken up by a Wildcat since Rashad Washington also had four against Oklahoma in 2003... Had three interceptions in a four-game stretch, picking off passes against Oklahoma State, West Virginia and Kansas... Three of his seven career interceptions have come against the Jayhawks.

BARNETT'S 2014 GAME-BY-GAME STATS

DAINI	DARRETT O ZOTT GAINE DE GAINE OTATO									
Opponent	U-A-T	TFL	SACK	INT	PD	FF/FR				
STEPHEN F. AUSTIN	4-0-4	0.0-0	0.0-0	0	0	0/0				
at Iowa State	6-0-6	0.0-0	0.0-0	0	0	0/0				
AUBURN	4-0-4	0.0-0	0.0-0	0	1	0/0				
UTEP	8-4-12	3.0-5	0.0-0	0	0	0/0				
TEXAS TECH	5-0-5	1.0-1	0.0-0	0	1	0/0				
at Oklahoma	7-4-11	0.0-0	0.0-0	0	0	0/0				
TEXAS	2-5-7	0.0-0	0.0-0	0	4	0/0				
OKLAHOMA ST.	2-1-3	0.0-0	0.0-0	1	1	0/0				
at TCU	1-1-2	0.0-0	0.0-0	0	0	0/0				
at West Virginia	6-1-7	0.0-0	0.0-0	1	1	0/0				
KANSAS	2-2-4	0.0-0	0.0-0	1	2	0/0				
at Baylor	7-1-8	0.0-0	0.0-0	0	0	0/0				
vs. UCLA	2-2-4	0.0-0	0.0-0	0	0	0/0				



2013: Started all 13 games, ranking third on the team in tackles with 75 and leading the squad with four interceptions... Carded 109 interception-return yards to rank eighth in school history and second in the Big 12 during the 2013 campaign... Ended the year on fire, totaling 32 tackles, including one for a loss, three interceptions and a fumble recovery over his final four games... Was named the 2013 Buffalo Wild Wings Bowl Defensive MVP after carding eight tackles and returning an interception 51 yards to set up K-State's final touchdown... That performance followed a two-interception game at Kansas during the regular-season finale to tie a K-State season high and tie for the sixth most in a game in school history... Led the team in tackles against Louisiana in nine, while he registered a season-high 12 stops against Oklahoma.

BARNETT'S 2013 GAME-BY-GAME STATS

Opponent	U-A-T	TFL	SACK	INT	PD	FF/FR			
N. DAKOTA STATE	4-3-7	1.0-3	0.0-0	1	1	0/0			
LOUISIANA	5-4-9	0.0-0	0.0-0	0	2	0/0			
UMASS	2-0-2	0.0-0	0.0-0	0	0	0/0			
at Texas	5-2-7	0.0-0	0.0-0	0	0	0/0			
at Oklahoma St.	6-0-6	0.0-0	0.0-0	0	0	0/0			
BAYLOR	2-0-2	0.0-0	0.0-0	0	0	0/0			
WEST VIRGINIA	4-0-4	0.0-0	0.0-0	0	0	0/1			
IOWA STATE	1-1-2	0.0-0	0.0-0	0	1	0/0			
at Texas Tech	4-0-4	0.0-0	0.0-0	0	0	0/0			
TCU	8-1-9	0.0-0	0.0-0	0	0	0/0			
OKLAHOMA	9-3-12	1.0-4	0.0-0	0	0	0/0			
at Kansas	2-1-3	0.0-0	0.0-0	2	2	0/1			
vs. Michigan	5-3-8	0.0-0	0.0-0	1	1	0/0			

2012: Appeared in all 13 games, including starts against Baylor and Texas... Notched a career-best 14 tackles at Baylor, including one for a loss, and followed that up with four stops against the Longhorns in K-State's Big 12 Championship-clinching victory.

BARNETT'S 2012 GAME-BY-GAME STATS

Opponent	U-A-T	TFL	SACK	INT	PD	FF/FR	
MISSOURI STATE	1-0-1	0.0-0	0.0-0	0	0	0/0	_
at Oklahoma	0-1-1	0.0-0	0.0-0	0	0	0/0	
at Iowa State	0-1-1	0.0-0	0.0-0	0	0	0/0	
at West Virginia	0-0-0	0.0-0	0.0-0	0	1	0/0	
TEXAS TECH	1-1-2	0.0-0	0.0-0	0	0	0/0	_
OKLAHOMA STATI	E 1-0-1	0.0-0	0.0-0	0	0	0/0	
at Baylor	13-1-14	1.0-6	0.0-0	0	1	0/0	_
TEXAS	3-1-4	0.0-0	0.0-0	0	0	0/0	_

HIGH SCHOOL: Played at Booker T. Washington under head coach Antwain Jimmerson... Recorded 100 tackles and nine interceptions on his way to earning second team all-state honors as a senior in 2010... Also hauled in 10 touchdowns as a receiver... Recorded 101 tackles as a junior and also caught 32 passes for 775 yards and six touchdowns... Led the Hornets to a 13-1 record and a 2010 state championship... Also collected nine interceptions as a junior... High school teammates with former Wildcat wide receiver Tyler Lockett.

PERSONAL: Son of Larry Barnett and Tiah Pankey... Majoring in kinesiology.

CARE	ER STA	ITS - DEFENSE					
Year	G/S	UA-AT-TT	TFL-Yds	Sack	INT	PD	F/R
2012	13/2	19-5-24	1.0-6	0.0-0	0	2	0/0
2013	13/13	57-18-75	2.0-7	0.0-0	4	7	0/2
2014	13/13	56-21-77	4.0-6	0.0-0	3	11	0/0
2015	1/1	4-1-5	0.0-0	0.0-0	0	0	0/0
TOTAL	40/29	136-45-181	7.0-19	0.0-0	7	20	0/2
CARE	ER HIG	HS - Tackles:	14, at Bay	lor (11/1	7/12); S o	los: 13,
at Ba	ylor (1	1/17/12); TFL :	: 3.0, vs. U	TEP (9/2	27/14); I N	IT: 2, at
Kansa	as (11/3	30/13).					



One of the top contributors on special teams early in his sophomore season... Will continue to play a significant role on the specialty units while battling for playing time as a safety.

2015: Appeared in five games, including each of the first four... Totaled five tackles on the season... Set a career-high with two tackles against Louisiana Tech, both coming on kickoff coverage.

BARRY'S 2015 GAME-BY-GAME STATS

Opponent	KO TKLS	PUNT TKLS	ST TKLS
SOUTH DAKOTA	1	0	1
at UTSA	1	0	1
LOUISIANA TECH	2	0	2

2014: Did not see any game action.

2013: Redshirted.

HIGH SCHOOL: Played at Hayden under head coach Bill Arnold... Named to the Topeka Capital-Journal all-city first team as a senior... Also an all-league and all-state pick in 2012... Named team MVP following his senior season... Was an honorable mention all-city and all-league selection as a junior... Also participated in basketball and track and field for Hayden.

PERSONAL: Brogan Cole Barry was born December 22, 1994, in Topeka, Kansas... Son of Anthony and Jana Barry... Has one sibling. Addison... Majoring in biology.

CAREER	STATS	- SPECIAL TE	AMS TACKLES			
Year	G	KO TKLS	PUNT TKLS	ST TKLS		
2015	5	4	0	4		
TOTAL	5	4	0	4		
CAREER HIGHS - Total Tackles: 2, vs. Louisiana Tech (9/19/15);						
Solos: 2, vs. Louisiana Tech (9/19/15).						



A big offensive lineman who had a successful season at the community-college ranks before signing with K-State and enrolling in January... Will battle for a spot along the interior of the offensive line in 2016.

COMMUNITY COLLEGE: Played one season at Blinn College under head coach Keith Thomas... Helped the Buccaneers earn a 5-4 record... Voted an Honorable Mention All-Southwest Junior College Football Conference offensive lineman as a freshman in 2015 after not allowing a sack the entire season.

HIGH SCHOOL: Played for Judson under head coach Sean McAuliffe... A two-time first team all-district selection as a junior and senior, while he earned second team all-state (Class 5A) honors from the Texas Sports Writers Association honors as a junior and third-team (Class 6A) accolades as a senior... Also named to Dave Campbell's Texas Football's preseason Class 6A all-state team in 2014

PERSONAL: Abdul Najee Beecham was born March 5, 1997, in West Point, New York... Son of Samuel and Tina Beecham... Has three siblings... Majoring in kinesiology.



An athletic tight end from a football family who originally signed with K-State last year but deferred his enrollment to January and participated in spring practices.

HIGH SCHOOL: Played for Bishop Carroll under head coach Alan Shuckman... Helped the Eagles earn a perfect 13-0 record and a Class 5A state championship in 2014... An honorable mention All-Class 5A tight end by the Wichita Eagle as a senior in 2014... Earned first team all-league honors as a senior and second-team accolades as a junior... Hauled in 11 passes for 147 yards and two touchdowns as a senior in 2014, while he also caught 11 passes for 118 yards as a junior... High school teammates with current Wildcat Denzel Goolsby... Also played baseball and golf.

PERSONAL: Brett M. Bell was born January 28, 1997, in Wichita, Kansas... Son of Mike and Traci Bell... Has two siblings, Brittney and Beau... Father, Mike, was a two-time All-American defensive end at Colorado State and the second overall pick in the 1972 NFL Draft by the Kansas City Chiefs... Mike went on to play 12 seasons for the Chiefs... Uncle, Mark Bell, played at Colorado State and for the Seattle Seahawks... Older brother, Beau, played football at Hutchinson CC and Kansas... Cousin, Blake Bell, was a quarterback/tight end at Oklahoma from 2011-14, and just completed his rookie season for the San Francisco 49ers.



A young lineman who benefitted from a redshirt season in 2013 and has seen action as a reserve and on special teams each of the last two seasons... Will look to take another step forward and compete for a starting spot on the line as a junior.

2015: Played in six games, seeing time against South Dakota, UTSA, Texas, Texas Tech, Iowa State and Kansas.

2014: Played in four games, serving as a reserve offensive lineman against Stephen F. Austin, UTEP, Oklahoma State and Kansas.

2013: Redshirted.

HIGH SCHOOL: Prepped at Magnolia under head coach Andy Sexton... An all-district performer as a junior in 2011 and a second-team pick in 2012... Recorded 162 tackles, 14 sacks and 11 forced fumbles during his prep career.

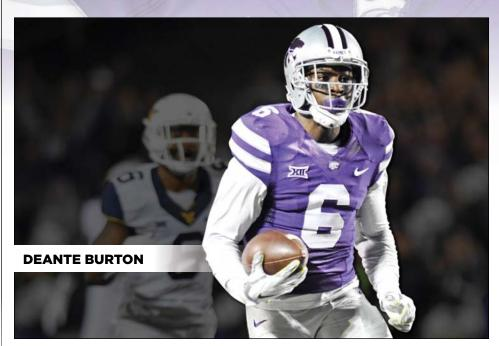
PERSONAL: Ajahne (uh-zhawn-ee) Deguan Brager (BRAY-gur) was born November 27, 1994, in Bryan, Texas... Son of Paul and Rashidra Brager... Has two siblings... Majoring in computer engineering.



A dynamic athlete who originally signed with K-State out of high school in 2015 but deferred his enrollment to January to take part in spring practices... Will compete to get on the field as a true freshman.

HIGH SCHOOL: Played for Trinity Academy under head coach Jared McDaniel... Rated the eighth-best prospect in the state of Kansas by ESPN.com in 2015... An All-Class 4A-II selection as both a running back and defensive back by the Wichita Eagle as a senior in 2014... Also earned all-state honors as a running back by the Topeka Capital-Journal... Picked up honorable mention all-state accolades in both 2012 and 2013... Rushed for 1,662 yards and scored 26 touchdowns as a senior... Named the Central Plains League MVP in 2013 and 2014, while he was a first team all-league running back as a sophomore, junior and senior... Also earned honorable mention all-league honors as a defensive back in 2013... Selected to play in the 2015 Kansas Shrine Bowl.

PERSONAL: Tyler Cole Burns was born September 9, 1996, in Olathe, Kansas... Son of Brad and Greta Burns... Has three siblings, Morgan, Chandler and Ashley... Older brother, Morgan, was a captain and 2015 All-American kick returner for the Wildcats.





- 2015 Big 12 Offensive Player of the Week (West Virginia)
- 2014 Second Team Academic All-Big 12

A local product who became K-State's top wide receiver during his junior campaign... Has played in 35 career games with 22 starts... Will look to take another step forward while offering leadership for a young receiver group.

2015: Started all 13 games, leading the team in catches (38), yards (510) and touchdown receptions (4)... Had his best career game in the regular-season finale against West Virginia by hauling in five passes for a career-high 135 yards and a touchdown en route to Big 12 Offensive Player of the Week accolades... His touchdown spanned 77 yards in the third quarter — K-State's longest play from scrimmage during the season — and gave the Wildcats their first lead of the game... The catch tied for the 12th-longest pass play in school history and was the longest since 2013... Set his initial career high with five catches against Louisiana Tech and tied that mark on three other occasions (TCU, Texas, West Virginia)... Caught his first-career touchdown in the season opener against South Dakota.

BURTON'S 2015 GAME-BY-GAME STATS

Opponent	Rec	Yards	TD	Long
SOUTH DAKOTA	2	35	1	24
at UTSA	1	31	0	31
LOUISIANA TECH	5	58	0	19
at Oklahoma State	2	33	1	17
TCU	5	65	0	17
at Texas	5	39	0	10
BAYLOR	2	17	1	10
at Texas Tech	2	17	0	11
IOWA STATE	4	31	0	26
at Kansas	3	16	0	9
WEST VIRGINIA	5	135	1	77
vs. Arkansas	4	33	0	14

2014: Appeared in all 13 games, making nine starts... Hauled in 17 passes for 171 yards, including a career long 25-yard catch against Stephen F. Austin... Set career highs in catches (4) and yards (55) against Texas... Also had three receptions against Stephen F. Austin and Oklahoma State... Blocked a punt against UTEP... Earned Second Team Academic All-Big 12 honors.

BURTON'S 2014 GAME-BY-GAME STATS

Opponent	Rec	Yards	TD	Long
STEPHEN F. AUSTIN	3	40	0	25
at Iowa State	2	19	0	12
AUBURN	2	16	0	10
TEXAS TECH	1	11	0	11
TEXAS	4	55	0	18
OKLAHOMA STATE	3	23	0	15
at TCU	1	0	0	0
at West Virginia	1	7	0	7

2013: Saw time in nine games, including the TCU game when he recorded a tackle on punt coverage.

2012: Redshirted.

HIGH SCHOOL: Played at Manhattan High under head coach Joe Schartz... Helped the Indians earn an 11-1 record in 2011... Named a First Team All-Centennial League pick as a senior... Captured all-state honors as a defensive back... Had 20 receptions for 327 yards and five touchdowns, while he recorded a pair of interceptions on defense... Also collected 216 rushing yards and three scores in 2011... Returned a punt 63 yards for a touchdown in the playoffs as a senior against Dodge City... Totaled two punt-return scores on the year... Had 244 receiving yards in 2010 with three touchdowns... A two-year starter at both wide receiver and defensive back... Lettered three seasons for the Indians, who compiled a 30-3 record during that time.

PERSONAL: Deante (DEE-on-tay) Wayne Burton was born July 12, 1994... Son of Morrison and Valentina Burton... Has two brothers and one sister... Majoring in journalism and mass communications.

CAREER STATS - RECEIVING											
Year	G/S	Rec	Yds	Avg.	TD	Long					
2013	9/0	0	0	0.0	0	0					
2014	13/9	17	171	10.1	0	25					
2015	13/13	38	510	13.4	4	77					
TOTAL	35/22	55	681	12.4	4	77					
CAREER-	HIGHS - (Catches	: 5, four t	imes; Ya	rds: 1	35, vs. V	√est				
Virginia (Virginia (12/5/15); TDs: 1, four times; Long Catch: 77, vs. West										
Virginia (12/5/15).			_							



A hard-working in-state product who showed signs as a sophomore... Will look to compete for more playing time in 2016 while contributing on special teams.

2015: Saw time in five games, totaling three tackles, 2.5 tackles for loss and a half sack... Recorded two tackles – both for loss – against South Dakota, while his half sack came at UTSA... Also played against Kansas, West Virginia and in the 2016 AutoZone Liberty Bowl against Arkansas.

CLARK'S 2015 GAME-BY-GAME STATS

Opponent	U-A-T	TFL	SACK	INT	PD	FF/FR
SOUTH DAKOTA	2-0-2	2.0-3	0.0-0	0	0	0/0
at UTSA	0-1-1	0.5-3	0.5-3	0	0	0/0

2014: Did not see any game action.

2013: Redshirted.

HIGH SCHOOL: Prepped at Blue Valley West under head coach Scott Wright... A three-year letterwinner who was named an all-state performer at defensive end by the *Topeka Capital-Journal* while he was an all-league honoree at both defensive end and tight end as a senior in 2012... Also earned honorable mention all-league accolades as a junior in 2011... Helped lead team to an 8-3 record and a district and regional championship as a senior... Qualified for the state wrestling championship in 2012 after winning the league championship.

PERSONAL: Davis Matthew Clark was born August 20, 1994, in Overland Park, Kansas... Son of Todd and Lisa Clark, both of whom attended K-State... Has two sisters, Kaley and Halli.

CAREE	r stat	<u>s - Defense</u>						
Year	G/S	UA-AT-TT	TFL-Yds	Sack	INT	PD	F/R	
2015	5/0	2-1-3	2.5-6	0.5-3	0	0	0/0	
TOTAL	5/0	2-1-3	2.5-6	0.5-3	0	0	0/0	
CAREE	R HIGH	S - Tackles:	2, vs. Sout	th Dakota	a (9/5	5/15)	; Solos:	
2, vs. South Dakota (9/5/15); TFL: 2.0, vs. South Dakota (9/5/15);								
Sacks:	0.5, at	UTSA (9/12/	15).					



• 2015 First Team Academic All-Big 12

An in-state walk-on who has turned into one of the top special teams players on the team... Leads all active Wildcats with 29 career special teams tackles... Will look to add more support on special teams and as a reserve linebacker during his final year.

2015: Played in 10 games and totaled 11 tackles, including 10 on special teams... Led the team in special teams tackles, which featured nine on kickoff coverage... Set a career high with four stops at UTSA, while he had three in the season opener against South Dakota... Picked up First Team Academic All-Big 12 accolades.

COUCHMAN'S 2015 GAME-BY-GAME STATS

Opponent	KO TKLS	PUNT TKLS	ST TKLS
SOUTH DAKOTA	1	0	1
at UTSA	3	1	4
at Oklahoma State	1	0	1
BAYLOR	1	0	1
at Texas Tech	1	0	1
IOWA STATE	2	0	2

2014: Played in 13 games, tying for third on the team with eight special teams tackles, six of which came on kickoff coverage... Had a season-high two tackles against both Iowa State and Texas Tech... Had a career-high tying two solo stops against the Red Raiders, the fourth time in his career he had two unassisted tackles... Recovered a fumbled punt at West Virginia that led to a K-State field goal.

COUCHMAN'S 2014 GAME-BY-GAME STATS

Opponent	KO TKLS	PUNT TKLS	ST TKLS
at Iowa State	1	1	2
TEXAS TECH	2	0	2
at Oklahoma	1	0	1
TEXAS	1	0	1
OKLAHOMA STATE	0	1	1
at West Virginia	1	0	1

2013: Saw time in the final 11 games of the year and came away with a team-best 11 special teams tackles, including 10 on kickoff coverage... Registered a career-high three tackles in K-State's Buffalo Wild Wings Bowl victory, while he also had two stops against UMass, Baylor, West Virginia and Kansas.

COUCHMAN'S 2013 GAME-BY-GAME STATS

000011	• = • = • •	,,,,,, D. G,,,,,,	
Opponent	KO TKLS	PUNT TKLS	ST TKLS
UMASS	2	0	2
BAYLOR	2	0	2
WEST VIRGINIA	1	1	2
at Kansas	2	0	2
vs. Michigan	3	0	3

2012: Redshirted.

HIGH SCHOOL: Lettered two years at Scott Community under head coach Glenn O'Neil... Led team to a combined 21-2 record, two league championships and one regional championship... Was a first team all-state defensive end in 2011 by the Kansas Football Coach Association, Topeka Capital-Journal and Wichita Eagle after totaling 87 tackles, including 24 for a loss of 102 yards... Was also named the Garden City Telegram Player of the Year and was a first team all-league pick on offense after totaling 1,242 rushing yards and 22 touchdowns... High school teammates with former K-State offensive lineman Luke Hayes... Also lettered in track where he won a state championship in the 4x100-meter relay.

PERSONAL: Colborn Levi Couchman was born November 4, 1993. in Garden City, Kansas... Son of Stan and Kateri Couchman... Has two siblings, Caleb and Cody... Majoring in finance.

CAREER STATS - SPECIAL TEAMS TACKLES											
Year	G	KO TKLS	PUNT TKLS	ST TKLS							
2013	11	10	1	11							
2014	13	6	2	8							
2015	10	9	1	10							
TOTAL	34	25	4	29							
CAREER	HIGH	IS - Total Tack	les: 4, at UTSA	(9/12/15); Solos:							
3. twice.											




A talented young offensive lineman who used a redshirt season in 2015... Will compete for playing time along the offensive line as a redshirt freshman.

2015: Redshirted.

HIGH SCHOOL: Lettered two years at Flower Mound under head coach Dane Johnson... A Second Team All-District 6-6A performer as both a junior and senior... A team captain as a senior... Earned second team academic all-state honors in 2014... Also wrestled, finishing third in district play in the heavyweight division.

PERSONAL: Evan William Curl was born March 20, 1997, in Austin, Texas... Son of Eddie Curl and Marissa Curl... Has three siblings, Eric, Erin and Emily... An Eagle Scout who is majoring in mechanical engineering.





CAREER HONORS

• 2013-15 First Team Academic All-Big 12

A hard-hitting linebacker who has made 16 starts and played in 39 career games... Will look to continue starting duties in 2016 while adding support on special teams.

2015: Played in all 13 games with starts in each of the first 10 contests... Set a new career high with 54 tackles on the year, which ranked fourth on the team... Also broke up two passes and recorded his first-career interception... Set a career high in tackles with nine at UTSA, while batting down a 4th-and-goal pass... Also batted down a goal-line pass against Louisiana Tech... Interception came at Oklahoma State deep in K-State's territory to halt a potential Cowboy scoring drive... Totaled eight tackles at Texas... Picked up First Team Academic All-Big 12 honors.

DAVIS' 2015 GAME-BY-GAME STATS

Opponent	U-A-T	TFL	SACK	INT	PD	FF/FR			
SOUTH DAKOTA	3-0-3	0.0-0	0.0-0	0	0	0/0			
at UTSA	4-5-9	0.0-0	0.0-0	0	1	0/0			
LOUISIANA TECH	6-0-6	0.0-0	0.0-0	0	1	0/0			
at Oklahoma State	2-1-3	0.0-0	0.0-0	1	1	0/0			
TCU	2-1-3	0.0-0	0.0-0	0	0	0/0			
OKLAHOMA	5-2-7	0.0-0	0.0-0	0	0	0/0			
at Texas	5-3-8	0.0-0	0.0-0	0	0	0/0			
BAYLOR	2-2-4	0.5-2	0.5-2	0	0	0/0			
at Texas Tech	3-1-4	0.0-0	0.0-0	0	0	0/0			
IOWA STATE	1-0-1	0.0-0	0.0-0	0	0	0/1			
at Kansas	2-0-2	0.0-0	0.0-0	0	0	0/0			
WEST VIRGINIA	1-0-1	0.0-0	0.0-0	0	0	0/0			
vs. Arkansas	3-0-3	0.0-0	0.0-0	0	0	0/0			
							_		

2014: Appeared in all 13 games, including six starts... Recorded 35 tackles on the year, including two for loss and a fumble recovery against Stephen F. Austin... Carded a career-high eight tackles at TCU, while he had six at both Iowa State and Baylor... Also had a TFL against Kansas... Earned First Team Academic All-Big 12

DAVIS' 2014 GAME-BY-GAME STATS

Opponent	U-A-T	TFL	SACK	INT	PD	FF/FR	
STEPHEN F. AUSTIN	1-1-2	0.0-0	0.0-0	0	0	0/1	_
at Iowa State	4-2-6	0.0-0	0.0-0	0	1	0/0	
UTEP	1-1-2	0.0-0	0.0-0	0	0	0/0	
TEXAS TECH	2-0-2	0.0-0	0.0-0	0	0	0/0	
TEXAS	3-1-4	0.0-0	0.0-0	0	0	0/0	
OKLAHOMA ST.	1-0-1	0.0-0	0.0-0	0	0	0/0	_
at TCU	2-6-8	1.0-2	0.0-0	0	0	0/0	
at West Virginia	1-0-1	0.0-0	0.0-0	0	0	0/0	
KANSAS	1-0-1	1.0-4	0.0-0	0	0	0/0	
at Baylor	5-1-6	0.0-0	0.0-0	0	0	0/0	
vs. UCLA	0-2-2	0.0-0	0.0-0	0	0	0/0	_

2013: Played in all 13 games, making 16 tackles... Tied for third on the team with six special teams stops... Carded a career-best five tackles in consecutive games against lowa State and Texas Tech... A First Team Academic All-Big 12 performer.

DAVIS' 2013 GAME-BY-GAME STATS

U-A-T	TFL	SACK	INT	PD	FF/FR
1-0-1	0.0-0	0.0-0	0	0	0/0
3-0-3	0.0-0	0.0-0	0	0	0/0
4-1-5	1.0-1	0.0-0	0	0	0/0
5-0-5	0.0-0	0.0-0	0	0	0/0
1-0-1	0.0-0	0.0-0	0	0	0/0
0-1-1	0.0-0	0.0-0	0	1	0/0
	1-0-1 3-0-3 4-1-5 5-0-5 1-0-1	1-0-1 0.0-0 3-0-3 0.0-0 4-1-5 1.0-1 5-0-5 0.0-0 1-0-1 0.0-0	1-0-1 0.0-0 0.0-0 3-0-3 0.0-0 0.0-0 4-1-5 1.0-1 0.0-0 5-0-5 0.0-0 0.0-0 1-0-1 0.0-0 0.0-0	1-0-1 0.0-0 0.0-0 0 3-0-3 0.0-0 0.0-0 0 4-1-5 1.0-1 0.0-0 0 5-0-5 0.0-0 0.0-0 0 1-0-1 0.0-0 0.0-0 0	1-0-1 0.0-0 0.0-0 0 0 3-0-3 0.0-0 0.0-0 0 0 4-1-5 1.0-1 0.0-0 0 0 5-0-5 0.0-0 0.0-0 0 0 1-0-1 0.0-0 0.0-0 0 0

2012: Redshirted.

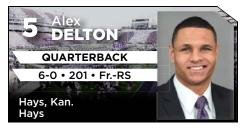
HIGH SCHOOL: Led Carroll to an undefeated state championship in 2011 under head coach Hal Wasson... Had 176 tackles, including 115 solos, 10 sacks, six knockdowns, two forced fumble and two fumble recoveries... Named the Texas Class 5A Defensive Player of the Year by the Texas Sports Writers Association and Padilla Poll... A team captain and Defensive MVP in 2011 and also was named the Defensive MVP of the 2011 state title game... Earned 2011 first team all-state honors from Fox Sports, Old Coach and 5A Texas Football... Named all-area by the Dallas Morning News and Old Coach... Regarded as one of the state's top recruits by the Fort Worth Star-Telegram, Dallas Morning News, Dave Campbell's Texas Football and Lemming... Totaled 308 tackles, 25 for a loss, and 14.0 sacks in his final two seasons... Led Carroll to a combined 37-6 record in three seasons... Also an academic all-state scholar and a member of the National Honor Society.

PERSONAL: William Tyler Davis was born November 4, 1993, in Dallas, Texas... Son of Barry and Leigh Davis... Has two siblings, Lindsay and Jackson... Majoring in accounting and finance.

CAREER STATS - DEFE	NSE
---------------------	-----

Year	G/S	UA-AT-TT	TFL-Yds	Sack	INT	PD	F/R		
2013	13/0	14-2-16	0.0-0	0.0-0	0	0	0/0		
2014	13/6	21-14-35	2.0-6	0.0-0	0	1	0/1		
2015	13/10	39-15-54	0.5-2	0.5-2	1	3	0/1		
TOTAL	39/16	74-31-105	2.5-8	0.5-2	1	4	0/2		
CAREER HIGHS - Tackles: 9, at UTSA (9/12/15); Solos: 6, vs.									
Louisi	Louisiana Tech (9/19/15); TFL: 1.0, twice; Sacks: 0.5, vs. Baylor								

(11/5/15); INT: 1, at Oklahoma State (10/3/15).



A highly-regarded quarterback who played as a true freshman but saw his season end after just two games... Earned a medical hardship and will be classified a redshirt freshman in 2016.

2015: Played in each of the first two games, rushing four times for 18 yards, including three times for 10 yards in the season opener against South Dakota.

DELTON'S 2015 GAME-BY-GAME RUSHING STATS

Opponent	Rush	Yards	TD	Long
SOUTH DAKOTA	3	10	0	5
at UTSA	1	8	0	8

HIGH SCHOOL: A four-year letterwinner at Hays, including the final year under head coach Bo Black... Rated the 23rd best dual-threat quarterback nationally by Rivals.com and 33rd by ESPN, while he was rated the fifth-best player in the state of Kansas by Rivals.com and the top quarterback in the state by ESPN... An honorable mention all-state selection by the Topeka Capital-Journal and Wichita Eagle in 2014 after rushing for 1,519 yards and 17 touchdowns in addition to throwing for 1,402 yards and 13 scores... Named the 2014 Area Player of the Year by the Hays Daily News while he was also the Western Athletic Conference Player of the Year... Earned first team all-conference honors as a sophomore, junior and senior

as he finished his career with over 6,700 total offensive yards and 75 touchdowns... Also lettered three years in track.

PERSONAL: Alex Christian Delton was born October 23, 1996, in Hays, Kansas... Son of Ricky Delton and Rhonda Dinkel... Has one brother, Alan... Majoring in journalism and mass communications.

CAREER STATS - RUSHING

Year	G/S	Rush	Yds	Avg.	TD	Long	
2015	2/0	4	18	4.5	0	8	
TOTAL	2/0	4	18	4.5	0	8	

CAREER-HIGHS - Rushes: 3, vs. South Dakota (9/5/15); **Yards:** 10, vs. South Dakota (9/5/15); **Long Rush:** 8, at UTSA (9/12/15).



CAREER HONORS

- 2015 First Team All-Big 12 (Coaches)
- 2015 First Team Academic All-Big 12

A local product who shined in his first season on the field as a blocker, receiver and rusher... Started every game during his rookie campaign and will look to continue starting duties as a sophomore in 2016

2015: A 13-game starter at fullback who went on to earn First Team All-Big 12 honors from the league's coaches... Became the first Wildcat freshman ever to earn First Team All-Big 12 honors (since 1996), while he was the only freshman on the 2015 All-Big 12 First Team... Recorded six rushing touchdowns to rank third in school history among freshmen, while he also finished his initial campaign ranked fifth in school history in receiving yards (261) and scoring (48) among freshmen... Had a pair of two-touchdown games, which came in the season opener against South Dakota and at Kansas... His 261 receiving yards came on only eight receptions, good for a 32.6-yard average, which is the highest average among all players in school history with eight or more receptions... Six of his catches went for 27 or more yards... Had a four-yard touchdown reception against Iowa State, which was thrown by fellow fullback Glenn Gronkowski, in addition to a 48-yard score in the 2016 AutoZone Liberty Bowl against Arkansas... Earned First Team Academic All-Big 12 honors.

DIMEL'S 2015 GAME-BY-GAME RUSHING STATS

Opponent	Rush	Yards	TD	Long
SOUTH DAKOTA	8	29	2	8
at UTSA	8	18	1	5
LOUISIANA TECH	3	1	0	3
OKLAHOMA	2	2	0	2
at Texas Tech	1	1	0	1
at Kansas	5	25	2	12
vs. Arkansas	1	10	1	10

DIMEL'S 2015 GAME-BY-GAME RECEIVING STATS

Opponent	Rec	Yards	TD	Long
at UTSA	2	80	0	53
BAYLOR	2	58	0	46
IOWA STATE	1	4	1	4
at Kansas	1	44	0	44
WEST VIRGINIA	1	27	0	27
vs. Arkansas	1	48	1	48

2014: Redshirted.

HIGH SCHOOL: A three-year letterwinner at Manhattan under head coach Joe Schartz... Helped the Indians earn an 8-3 record and a trip to the sectional round of the Kansas 6A playoffs in 2013 by catching 13 passes for 234 yards and two touchdowns... Was a two-time honorable mention all-state selection by the *Topeka Capital-Journal* and *Wichita Eagle*... Also named to the 2013 all-state team by HovpenSports.com... Named to the All-Centennial League as both a junior and senior... Rated the 14th-best fullback nationally by Scout.com, 22nd-best tight end/H-Back by ESPN and 10th-best player in the state by Rivals.com... Also lettered in basketball.

PERSONAL: Winston M. Dimel (DIM-ul) was born October 9, 1995, in Manhattan, Kansas... Son of Dana Dimel and Kim Iversen... A second-generation Wildcat as his father, Dana, was an offensive lineman for K-State from 1984-86 and is the current co-offensive coordinator/running backs/tight ends coach... Has three siblings, Josey Thompson, Lee Iversen and Cal Iversen... Majoring in business.

	STATS -						
Year	G/S	Rush	Yds	Avg.	TD	Long	
2015	13/13	28	86	3.1	6	12	
TOTAL	13/13	28	86	3.1	6	12	
CAREER	-HIGHS -	Rushes:	8, twice	; Yards: 2	29, vs.	South Da	kot
(9/5/15)	. TD- 2 tv	vice. I on	o Rush.	12 at Kai	1989 (11/28/15)	

CAREER STATS - RECEIVING

Year	G/S	Rec	Yds	Avg.	TD	Long	
2015	13/13	8	261	32.6	2	53	
TOTAL	13/13	8	261	32.6	2	53	
CAREER	-HIGHS -	Catche	es: 2, tw	vice; Ya	rds: 8	30, at U	TSA
(9/12/15): TD: 1. tw	rice: Lor	ng Catch:	53. at U	TSA (1	1/12/15)	






A powerful, young defensive tackle who redshirted the 2015 season... Will compete for playing time in 2016.

2015: Redshirted.

HIGH SCHOOL: A four-year letterwinner at Horton under head coach Nick Dowell... Helped lead the Chargers to a 7-2 record and an appearance in the state playoffs... An All-Kansas 3A selection by the Topeka Capital-Journal and Wichita Eagle... Also earned honorable mention all-state honors in 2013... Earned first team all-league honors as a defensive lineman, tight end and kicker... Selected to play in the 2015 Kansas Shrine Bowl... Also lettered in basketball, earning all-state honors, track and field, and powerlifting, winning the 2013 Class 3A Championship for the 242-pound weight class.

PERSONAL: Kenneth Greggory Dishon, III, was born May 18, 1997, in Atchison, Kansas... Son of Gregg and Kim Dishon... Has two sisters, Ashley and Kayla... Majoring in human ecology.



A highly-touted prospect out of high school who graduated from California and is immediately eligible for his senior season... Saw extentive action throughout his career as a Golden Bear and will compete for a starting spot at cornerback in 2016.

CALIFORNIA: Played in 34 career games for the Golden Bears with 16 starts, totaling 80 tackles, 1.5 tackles for loss, nine passes defended and a forced fumble... Enjoyed the best season of his career as a sophomore in 2014 when he started 12 contests, recording 52 tackles and five pass breakups, including a season-high eight tackles at Arizona and two pass breakups at Oregon State... Also had seven tackles at Washington State and vs. Oregon and two tackles against both Colorado and USC... Started each of the final four contests of his redshirt freshman season in 2013, recording a season-high five tackles in the first start of his career against Arizona... Earned Honorable Mention Pac-12 All-Academic honors in 2013... Originally went to Cal as a wide receiver.

HIGH SCHOOL: A three-year starter at Lakes High School in Lakewood. Washington, under head coach Dave Miller... Regarded as the best cornerback in the state of Washington and 24th-best nationally in the Class of 2012 by Scout.com... Rated the 12th-best athlete in the country and the fourth-best player in the state of Washington by Rivals.com... Participated in the U.S. Army All-American Bowl following his senior season... Led team to an 11-1 record as a senior... Played cornerback all three seasons while played primarily at wide receiver as a senior in 2011 after spending his sophomore (2009) and junior (2010) campaigns as a quarterback... Totaled 28 receptions for 479 yards and five touchdown catches, in addition to 34 rushes for 291 yards and three score as a senior... Had a huge campaign on the ground as a junior with 1,223 rushing yards and 17 touchdowns on 183 rushes, and was 91-of-142 for 1,181 yards with 13 scores through the air.

PERSONAL: Cedric D. Dozier was born February 5, 1993... Raised by his aunt, Barbara Thomas.



CARE	CAREER STATS* - DEFENSE								
Year	G/S	UA-AT-TT	TFL-Yds	Sack	INT	PD	F/R		
2013	12/4	12-5-17	0.0-0	0.0-0	0	2	0/0		
2014	12/12	31-21-52	1.0-2	0.0-0	0	5	0/1		
2015	11/0	6-5-11	0.5-0	0.0-0	0	2	0/0		
TOTAL	35/16	49-31-80	1.5-2	0.0-0	0	9	0/1		
CARE	ER HIGI	HS - Tackles	: 8, at Ariz	zona (9/	20/14	4); S	olos: 6,		
twice;	TFL: 1.0	O, at Oregon S	tate (11/1/	14); PD:	2, at	0reg	on State		
(11/1/14).									
* at 0	California	}							



An athletic young defensive back who utilized a redshirt season in 2015 to get bigger... Will compete for playing time on defense and special teams in 2016.

2015: Redshirted.

HIGH SCHOOL: A two-year letterwinner at Aledo under head coaches Tim Buchannan and Steve Woods... Helped lead the Bearcats to back-to-back state championships, claiming the Texas 4A D2 title as a junior with a 16-0 record and a Texas 5A D1 title as a senior with a 15-1 mark... Earned first team all-state honors from the Texas Associated Press Sports Editors as well as All-District 8-5A accolades as a senior... Also a first-team member on the Class 5A Padilla Poll Coaches all-state team... Tallied 31 tackles, five interceptions and 15 pass deflections in 2014... Earned honorable mention all-state honors as a junior in addition to first team all-district honors... Tallied seven interceptions as a junior... An academic all-district performer... Also competed in track... High school teammate of Jordan Mittie, the son of K-State women's basketball head coach Jeff Mittie.

PERSONAL: Johnathan Nelson Durham was born August 9, 1996, in Fort Worth, Texas... Son of William and Charlotte Durham and Christopher and Kelly Nichols... Has one sister, Lauren... Majoring in business



One of the top prep quarterbacks coming out of high school in 2013 who earned the starting nod for the 2015 season opener but suffered a season-ending injury on the first play from scrimmage... Will compete for the starting quarterback job again in 2016... Voted a team captain.

2015: Rushed once for five yards against South Dakota before suffering a season-ending injury.

ERTZ'S 2015 GAME-BY-GAME RUSHING STATS						
Opponent Rush Yards TD Long						
SOUTH DAKOTA	1	5	0	5		

2014: Saw action in four games, rushing for 46 yards on seven attempts, including 26 yards against Oklahoma State.

ERTZ'S 2014 GAME-BY-GAME RUSHING STATS

Opponent	Rush	Yards	TD	Long
STEPHEN F. AUSTIN	1	0	0	0
UTEP	1	6	0	6
OKLAHOMA STATE	3	26	0	20
KANSAS	2	14	0	12

2013: Redshirted... Earned Kansas State's Red Raider Award as the top contributor on the scout squad.

HIGH SCHOOL: Prepped at Mediapolis under head coach Brian Borrison... Named the Iowa Gatorade Player of the Year in 2012... An Honorable Mention All-American selection by Parade... Broke the lowa high school state record for career touchdowns (98) and ranked fifth in state history in career passing yardage (7,317)... Registered over 9,000 total yards and 130 touchdowns in his prep career... Named the 2012 Offensive Player of the Year as well as a first team all-state selection by Iowa Preps after leading Mediapolis to a state runner-up finish and a 13-1 record... Honored as the All-Hawkeye Player of the Year... A two-time Des Moines Register and Iowa Newspaper Association First Team All-State honoree... Twice named to the all-district first team as well as the district's 2012 MVP... Was named to the Iowa Sports Connection's First Team All-State squad in 2011... Named the All-Hawkeye Co-Offensive Player of the Year as a junior... An Iowa Preps Elite Second Team All-State selection as a junior... A three-year letterwinner in basketball... A first team all-conference selection and a second team all-state performer by the Iowa Newspaper Association in 2012... A first team all-conference and a third team all-state performer as a sophomore... Also a three-year letterwinner in track... Won a state championship in the 4x100 in 2012.

PERSONAL: Jesse Sisco Ertz was born December 7, 1994, in Burlington, Iowa... Son of David and Denice Ertz... Has three older sisters... Majoring in business management.

CAREER	STATS -	RUSHING	;				
Year	G/S	Rush	Yds	Avg.	TD	Long	
2014	4/0	7	46	6.6	0	20	
2015	1/1	1	5	5.0	0	5	
TOTAL	5/1	8	51	6.4	0	20	
CAREER-	-HIGHS	- Rushes	s: 3, vs.	Oklahom	ia Sta	ite (11/1/1	(4)
Yards: 2 Oklahoma	,		State (1	1/1/14); I	Long	Rush: 20,	VS.



An athletic offensive lineman who has continued to develop and get stronger... Will compete for playing time as a sophomore in 2016.

2015: Did not see any game action.

2014: Redshirted.

HIGH SCHOOL: Played at Francis Parker under head coach John Morrison... A second-team pick at tight end as both a junior and senior... Helped the Lancers earn California Interscholastic Federation (CIF) runner-up finishes in both 2011 and 2012, while he was a member of the 2009 CIF Championship squad... Also a three-year letterwinner in basketball and two-year letterwinner in volleyball.

PERSONAL: Bryce Fitzner was born on June 24, 1994... Son of Mark and Cheri Fitzner... A business major.



A highly-touted offensive lineman out of high school who made a push for playing time prior to redshirting the 2015 season... Will compete for a starting spot along the offensive front.

2015: Redshirted.

HIGH SCHOOL: A three-year letterwinner at Free State under head coach Bob Lisher... Led the Freebirds to an 8-4 record and an appearance in the state semifinals in 2014... Team went 10-2 and advanced to the semifinals in 2012... Rated the 48th-best offensive tackle nationally and the fourth-best player in the state of Kansas by Rivals.com... Ranked as the second-best offensive tackle in the state by Scout.com... Named one of the top 11 players in the state and to the All-Class 6A teams by the Topeka Capital-Journal and Wichita Eagle in 2014... A first team all-metro selection by the Kansas City Star in 2014... Named to the USA Today/American Family Insurance All-USA Kansas Team as a senior... Earned honorable mention all-state honors as a junior... Named a First Team All-Sunflower League selection as both a junior and senior... Selected to play in the 2015 Kansas Shrine Bowl... Also played basketball.

PERSONAL: Scott A. Frantz (FRANCE) was born June 7, 1996, in Lawrence, Kansas... Son of Stan and Kim Frantz... Has two brothers, Matt and Brett... Majoring in sociology/criminology with the hopes of becoming a police officer.





CAREER HONORS

- 2015 First Team All-Big 12 (AP)
- 2015 Honorable Mention All-Big 12 (Coaches)
- 2014 First Team Academic All-Big 12

A former walk-on who burst onto the scene as a redshirt freshman and was a 12-game starter as a sophomore... Will continue to progress as he enters his junior season.

2015: Started all 12 regular season games en route to First Team All-Big 12 honors from the Associated Press and honorable mention accolades from the league's coaches... Ranked eighth on the team with 45 tackles, while he was fourth in tackles for loss (6.5) and fifth in sacks (3.5)... His tackle total is the most by a K-State interior defensive lineman since 2005... Had a banner day against Oklahoma with career highs in tackles (8), TFLs (3.0) and sacks (2.0)... Also recorded six tackles against UTSA and Louisiana Tech, while he had five against Texas Tech and lowa State... Had a forced fumble and recovery at Texas Tech before forcing an lowa State fumble in the fourth quarter that led to the game-tying touchdown.

GEARY'S	2015	GAME.	BY-GAME	21412
UEARIS	7013	UAIVIE-	·DI-UAIVIE	SIAIS

Opponent	U-A-T	TFL	SACK	INT	PD	FF/FR
SOUTH DAKOTA	1-0-1	0.0-0	0.0-0	0	0	0/0
at UTSA	1-5-6	0.0-0	0.0-0	0	0	0/0
LOUISIANA TECH	5-1-6	1.5-5	0.5-4	0	0	0/0
at Oklahoma St.	4-0-4	1.0-2	1.0-2	0	0	0/0
TCU	2-0-2	0.0-0	0.0-0	0	0	0/0
OKLAHOMA	6-2-8	3.0-11	2.0-9	0	0	0/0
at Texas	1-1-2	0.0-0	0.0-0	0	0	0/0
BAYLOR	3-0-3	0.0-0	0.0-0	0	0	0/0
at Texas Tech	5-0-5	0.0-0	0.0-0	0	0	1/1
IOWA STATE	4-1-5	0.5-1	0.0-0	0	0	1/0
at Kansas	1-0-1	0.0-0	0.0-0	0	0	0/0
WEST VIRGINIA	1-1-2	0.5-1	0.0-0	0	0	0/0

2014: Played in all 13 games with five starts, including each of the last three games... Came away with 30 tackles, the most among all K-State defensive tackles... Also logged 2.5 tackles for loss, two sacks and a forced fumble at West Virginia... Tallied a career-best five tackles in K-State's win at No. 11 Oklahoma... Registered sacks in back-to-back games against West Virginia and Kansas... A First Team Academic All-Big 12 honoree.

GEARY'S 2014 GAME-BY-GAME STATS

Opponent	U-A-T	TFL	SACK	INT	PD	FF/FR	
STEPHEN F. AUSTIN	0-1-1	0.5-0	0.0-0	0	0	0/0	
at Iowa State	1-0-1	0.0-0	0.0-0	0	0	0/0	
AUBURN	0-1-1	0.0-0	0.0-0	0	0	0/0	
UTEP	2-0-2	0.0-0	0.0-0	0	0	0/0	
TEXAS TECH	1-0-1	0.0-0	0.0-0	0	0	0/0	
at Oklahoma	3-2-5	0.0-0	0.0-0	0	0	0/0	
TEXAS	0-1-1	0.0-0	0.0-0	0	0	0/0	
OKLAHOMA ST.	3-0-3	0.0-0	0.0-0	0	0	0/0	
at TCU	0-3-3	0.0-0	0.0-0	0	0	0/0	
at West Virginia	2-1-3	1.0-4	1.0-4	0	0	1/0	
KANSAS	2-2-4	1.0-2	1.0-2	0	0	0/0	
at Baylor	2-0-2	0.0-0	0.0-0	0	0	0/0	
vs. UCLA	1-2-3	0.0-0	0.0-0	0	0	0/0	
							Τ

2013: Redshirted... Earned the program's Overachiever Award as the top freshman in strength and conditioning.

HIGH SCHOOL: Played at Topeka High under head coach Walt Alexander... A 2012 first team all-city selection... Named to the *Topeka Capital-Journal* and *Wichita Eagle* 2012 Top-11 teams... A First Team All-Kansas 6A performer by the *Topeka Capital-Journal* and *Wichita eagle*... Named the Kansas 6A Defensive Player of the Year... Selected to play in the 2013 Kansas Shrine Bowl... Won back-to-back state wrestling championships in the 285-pound class, while he was the 2013 National High School Coaches Association (NHSCA) National Champion... Also won a state championship in powerlifting and participated in both baseball and track and field.

PERSONAL: Will Michael Geary was born January 12, 1995, in Topeka, Kansas... Son of Lee Geary and the late Mike Geary... Has one brother, Ty... Majoring in mechanical engineering.

CARE	CAREER STATS - DEFENSE											
Year	G/S	UA-AT-TT	TFL-Yds	Sack	INT	PD	F/R					
2014	13/5	17-13-30	2.5-6	2.0-6	0	0	1/0					
2015	12/12	34-11-45	6.5-20	3.5-15	0	0	2/1					
TOTAL	25/17	51-24-75	9.0-26	5.5-21	0	0	3/1					
CARE	ER HIGH	IS - Tackles:	8, vs. 0kl	ahoma (10/17	7/15)	; Solos:					
6, vs. Oklahoma (10/17/15); TFL: 3.0, vs. Oklahoma (10/17/15);												
Sacks	Sacks: 2.0, vs. Oklahoma (10/17/15).											



A young, athletic player who transitioned from running back to wide receiver during his redshirt season... Will compete for playing time at receiver and add support on special teams in 2016.

2015: Redshirted.

HIGH SCHOOL: A four-year starter at Bishop Carroll under head coach Alan Schuckman... Named the 2014 Gatorade Kansas Football Player of the Year and the USA Today/American Family Insurance All-USA Kansas Offensive Player of the Year... Rated the fourth-best player in the state by Scout.com... Rushed for 1.641 yards and 31 touchdowns to go along with 251 receiving yards and seven scores as a senior, helping the Eagles earn a perfect 13-0 record and a Class 5A state championship... Also dangerous in the return game in 2014 where he scored five touchdowns on 13 punt returns and a touchdown on his only kickoff return... Named one of the top 11 players in the state and to the All-Class 5A teams by the Topeka Capital-Journal and Wichita Eagle... A first team allmetro performer by the Wichita Eagle... Named as one of the top 12 players in the state by the Kansas Football Coaches Association and to the organization's all-state 5A team... Won the Barry Sanders High School Male Athlete of the Year award... Rushed for 495 yards and 12 touchdowns as a junior despite missing three games due to injury... Helped Bishop Carroll go 47-2 over his four-year career with two state championships (2012 and 2014)... Also ran track as he placed second in the state in 2012 in the 4x100 and third in the 4x400

PERSONAL: Denzel Christopher Goolsby was born January 25, 1997, in Wichita, Kansas... Son of Dinah Goolsby and the late Les Goolsby... Has one sibling, Banner... Had two cousins who played football at K-State, Jarard Milo, a defensive back who lettered from 2011-12, and Brian Goolsby, a fullback who lettered from 1995-98... Another cousin, DeAndre Goolsby, is a junior tight end at Florida... Majoring in journalism and mass communications.



A versatile and athletic player who was an integral part of the offense and special teams as a redshirt freshman in 2015... Will look to improve on both offense and special teams as a sophomore.

2015: Played in every game with four starts at wide receiver while also serving as the primary punt-returner... Finished second on the team in catches (28) and touchdowns (3), while he was third in yards (313)... Ranked third in school history in catches, receiving yards and touchdown receptions among freshmen... Returned 21 punts for a 7.2-yard average, which ranked second in the Big 12... Had his best receiving game right out of the gate with three receptions for 54 yards — including a long of 43 yards — against South Dakota... Recorded a season-high five catches against lowa State, while he had one touchdown apiece against Louisiana Tech, Texas and Texas Tech... His touchdown against Louisiana Tech was a 22-yarder in the first overtime, while he also had a season long 58-yard punt return against the Bulldogs.

HEATH'S 2015 GAME-BY-GAME RECEIVING STATS

Opponent	Rec	Yards	TD	Long
SOUTH DAKOTA	3	54	0	43
at UTSA	3	25	0	10
LOUISIANA TECH	2	42	1	22
at Oklahoma State	3	49	0	36
TCU	3	26	0	10
OKLAHOMA	1	-4	0	0
at Texas	2	23	1	16
BAYLOR	1	3	0	3
at Texas Tech	4	49	1	24
IOWA STATE	5	31	0	13
vs. Arkansas	1	15	0	15

HEATH'S 2015 GAME-BY-GAME PUNT RETURN STATS

Opponent	Ret	Yards	TD	Long
SOUTH DAKOTA	3	52	0	31
at UTSA	3	1	0	2
LOUISIANA TECH	2	25	0	58
TCU	2	18	0	18
OKLAHOMA	1	0	0	0
at Texas	1	11	0	11
BAYLOR	1	0	0	0
at Texas Tech	2	34	0	22
at Kansas	1	15	0	15
WEST VIRGINIA	4	-7	0	3
vs. Arkansas	1	3	0	3

2014: Redshirted.

HIGH SCHOOL: Played for Hopewell under head coach Matthew Jenkins... Named all-county and all-area by the *Charlotte Observer*, while he was the conference's special teams player of the year... Collected 830 yards and nine touchdowns as a senior through the air while rushing for 525 yards and five touchdowns... Also averaged 20.5 yards on punt returns and 18.7 yards on kick-off returns... Set school records for touchdowns, receiving yards and all-purpose yards... Selected to play in the Shrine Bowl of the Carolinas.

PERSONAL: Dominique Ali Heath was born February 22, 1996, in Cincinnati, Ohio... Son of Robert and Jewell Heath... Has one brother, Denzel, who played football at Hampton... Majoring in business.

CAREER STATS - RECEIVING										
Year	G/S	Rec	Yds	Avg.	TD	Long				
2015	13/4	28	313	11.2	3	43				
TOTAL	13/4	28	313	11.2	3	43				
CAREER-H	IIGHS - (Catches	: 5, vs. lov	va State	(11/21	/15); Yards:				
54, vs. Sou	uth Dako	ta (9/5/	15); TDs: 1	1, three t	imes;	Long Catch:				
43, vs. South Dakota (9/5/15).										

CAREER STATS - PUNT RETURNS

Year	G	Ret	Yds	Avg.	TD	Long	
2015	13	21	152	7.2	0	58	
TOTAL	13	21	152	7.2	0	58	
CAREER-I	HIGHS - F	Returns:	4, vs. We:	st Virginia	a (12/5	5/15); Ya ı	rds:
52, vs. Sc	outh Dako	ta (9/5/	15); Long	Return	: 58, v	s. Louisi	ana
Tech (9/19	9/15).						

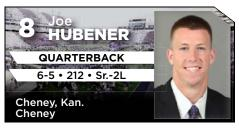


A talented young offensive lineman who projects to play in the interior of the offensive line... Will battle for playing time after redshirting the 2015 season.

2015: Redshirted.

HIGH SCHOOL: A four-year letterwinner for Seward, including the last two years under head coach Jamie Opfer... Helped the Bluejays earn an 8-3 record and a trip to the quarterfinals of the Nebraska Class B State Playoffs... Named to the USA Today/American Family Insurance All-USA Nebraska Team as a defensive lineman... A two-year First Team Class B all-state offensive lineman by the Lincoln Journal-Star and Omaha World-Herald... Named First Team Super State as a defensive lineman as a senior and Class B honorary captain by the Lincoln Journal-Star and Omaha World-Herald... Also earned First Team All-Nebraska honors as a defensive lineman and First Team Class B all-state honors as an offensive lineman by the Omaha World-Herald... Earned second team all-state honors as a junior and was an all-district performer as a sophomore... Tied the school career record with 37 games started... Registered 81 tackles, including 18.5 tackles for loss and 3.5 sacks as a senior... Anchored an offensive line that helped the Bluejays accumulate 3,822 yards... Also came away with 69 tackles, including 14 for loss and five sacks as a junior in 2013... Earned academic all-state honors... Also played basketball and qualified for state in the shot put.

PERSONAL: Adam Christian Holtorf was born May 10, 1997, in Lincoln, Nebraska... Son of Paul and Diane Holtorf... Has one brother, Derek... Majoring in agribusiness with the hopes of becoming an agriculture loan officer.



CAREER HONORS

• 2015 First Team Academic All-Big 12

A former walk-on who was thrust into the starting quarterback spot early in the season and led K-State to a bowl game in 2015... A tough, physical runner with a strong arm who was the primary backup in 2014... Will compete for starting duties again as a senior in 2016.

2015: Played in all 13 games with 11 starts under center, throwing for 1,837 yards and nine touchdowns on 131-of-275 aim (47.6 percent) while rushing for 613 yards and 13 touchdowns on 180 attempts... Finished in the top 30 nationally in passing yards per completion (17th; 14.02) and rushing touchdowns (27th; 13)... Also tied for third nationally in rushing touchdowns among quarterbacks... Finished sixth in the Big 12 in total offense per game (188.5)... Became the 28th player in school history to throw for 1,500 yards in a season and the 21st with 2,000 career passing yards... Set a career high with 289 passing yards at Texas Tech, a game in which he also set career highs in completions (19) and attempts (40)... Threw three touchdown passes in K-State's three-overtime victory over Louisiana Tech... Rushed for at least two touchdowns in four games, including a four-touchdown performance against TCU to tie for third in school history... Set career

highs for rushing yards (153) and rushing attempts (29) against Baylor, both marks that ranked fifth in a game by a quarterback in school history... Earned First Team Academic All-Big 12 honors.

HUBENER'S 2015 GAME-BY-GAME PASSING STATS										
Opponent	C-A-I	Yards	TD	Long						
SOUTH DAKOTA	9-18-0	147	1	43						
at UTSA	12-23-0	243	0	53						
LOUISIANA TECH	15-26-0	195	3	31						
at Oklahoma State	3-9-1	85	0	72						
TCU	13-33-1	157	0	25						
OKLAHOMA	4-14-2	39	0	31						
at Texas	10-22-1	97	1	16						
BAYLOR	12-21-1	151	1	46						
at Texas Tech	19-40-1	289	2	35						
IOWA STATE	18-31-0	216	1	42						
at Kansas	10-17-0	133	0	44						
WEST VIRGINIA	6-19-2	85	0	28						
vs. Arkansas	0-1-1	0	0	0						

HUBENER'S 2015 GAME-BY-GAME RUSHING STATS								
Opponent	Rush	Yards	TD	Long				
SOUTH DAKOTA	9	38	0	16				
at UTSA	17	58	1	15				
LOUISIANA TECH	8	9	0	6				
at Oklahoma State	4	8	1	11				
TCU	26	111	4	26				
OKLAHOMA	9	16	0	7				
at Texas	15	18	0	18				
BAYLOR	29	153	2	34				
at Texas Tech	14	9	3	7				
IOWA STATE	20	90	0	16				
at Kansas	17	88	2	29				
WEST VIRGINIA	12	15	0	6				

2014: Played in seven games, completing 9-of-17 passes for 235 yards and a touchdown... Also rushed for 142 yards and three scores... Did not lose yardage on any of his 27 rushing attempts... Threw his lone touchdown pass against Stephen F. Austin, a 15-yarder... Completed a career-best three passes for 54 yards against UTEP... Set a career high with 85 passing yards at TCU, including a 74-yarder... The pass was tied for the 14th longest in school history... Also tossed a 64-yard pass against Oklahoma State... Set a career high with 46 rushing yards against Texas, including a career best 20-yard rush... Tallied touchdown rushes against UTEP, Oklahoma State and TCU.

HUBENER'S 2014 GAME-BY-GAME PASSING STATS

Opponent	C-A-I	Yards	TD	Long
STEPHEN F. AUSTIN	1-2-0	15	1	15
UTEP	3-4-0	54	0	26
OKLAHOMA STATE	1-5-1	64	0	64
at TCU	2-3-0	85	0	74
KANSAS	2-3-0	17	0	9

HUBENER'S 2014 GAME-BY-GAME RUSHING STATS

Rush	Yards	TD	Long
6	32	0	11
4	9	1	5
5	46	0	20
2	14	1	13
2	12	1	6
8	29	0	8
	Rush 6 4 5 2 2 8	6 32 4 9 5 46 2 14 2 12	6 32 0 4 9 1 5 46 0 2 14 1 2 12 1

2013: Appeared in the lowa State game, rushing twice for five yards.

2012: Redshirted.

HIGH SCHOOL: A two-year letterwinner for Cheney under head coach Dustin McEwan... Played quarterback, wide receiver and defensive back... Also lettered in basketball, helping the Cardinals to two-straight league championships and a sub-state runner-up finish in 2011... Finished fifth at the state track meet in javelin... Was a member of the honor roll and president's education award.

PERSONAL: Joseph Kyle Hubener (HUEB-ner) was born in Columbus, Ohio... Son of Jerry and Kendra Hubener, both of whom attended K-State... Has three younger siblings, Justin, Jonathan and Jason... Majoring in secondary education.

CAREE	R STAT	S - P	ASSIN	G					
Year	G/S	Cpl	Att	Int	Pct.	Yds.	TD	Lg	Effic.
2013	1/0	0	0	0	0.0	0	0	0	0.0
2014	7/0	9	17	1	52.9	235	1	74	176.7
2015	13/11	131	275	10	47.6	1,837	9	72	107.3
TOTAL	21/11	140	292	11	47.9	2,072	10	74	111.3
CAREE	R-HIGH	IS - A	tt: 40,	at Tex	as Tecl	h (11/14	(15)	; Co	mp: 19, at
Texas T	ech (11	/14/1	5); Ya	rds: 2	.89, at	Texas Te	ch (11/1	4/15); TD:
3, vs. L	.ouisian	a Tecl	h (9/19	/15);	Long I	Pass: 74	l, at	TCU	(11/8/14).

CAREER	STATS - I	RUSHING	G					
Year	G/S	Rush	Yds	Avg.	TD	Long		
2013	1/0	2	5	2.5	0	4		
2014	7/0	27	142	5.3	3	20		
2015	13/11	180	613	3.4	13	34		
TOTAL	21/11	209	760	3.6	16	34		
CAREER-HIGHS - Rushes: 29, vs. Baylor (11/5/15); Yards: 153,								
vs. Baylor (11/5/15); TD: 4, vs. TCU (10/10/15); Long Rush: 34,								



An athletic linebacker who originally signed with K-State in 2014... Will compete for playing time at both linebacker and on special teams following a redshirt season.

2015: Redshirted

vs. Baylor (11/5/15).

HIGH SCHOOL: Played for Tucker High under head coach Bryan Lamar... Helped the Tigers earn a 14-1 record and a trip to the state championship game as a senior in 2013... Named a first team all-state honoree in 2013 by the Georgia Sportswriters, while he was an All-DeKalb County pick by the Atlanta Journal-Constitution... Was rated as the nation's 70th-best outside linebacker by ESPN in 2014... Selected to play in the Florida-Georgia All-Star Game... Totaled over 180 tackles over his junior and senior seasons... High school teammates with fellow Wildcat defenders Duke Shelley and Elijah Sullivan.

PERSONAL: Justin Lorenz Hughes was born January 3, 1996, in Tucker, Georgia... Son of Chris Hughes and Jerita Porter... Has one sister, Keara... Majoring in psychology with the hopes of becoming a therapist.



A former community-college transfer that was in the regular playing rotation at guard in 2015... Will battle for starting duties in the interior of the offensive line as a senior.

2015: Played in 10 games, including starts against South Dakota, UTSA, Louisiana Tech and Baylor... Helped K-State rank second nationally in red zone offense (94.5-percent) and 18th in passing yards per completion (14.12)... Also helped the Wildcats rush for 29 touchdowns, which was just one shy of entering the school's top-10 list.

2014: Redshirted.

COMMUNITY COLLEGE: Played two seasons at Hutchinson under head coach Rion Rhodes... Named an Honorable Mention All-Jayhawk Conference player in 2013 as he helped the Blue Dragons earn an 8-4 record and a No. 17 final ranking, while the team went 9-3 and finished No. 12 nationally in 2012... Also helped Hutchinson pick up back-to-back Salt City Bowl victories... Played with current Wildcat offensive lineman Jason Lierz and former wide receiver/quarterback Wildcats Kody Cook.

HIGH SCHOOL: A two-year starter at Manhattan High under head coach Joe Schartz... Helped the Indians earn an 11-1 record during his senior campaign and a trip to the quarterfinals of the Kansas 6A State Championship... A First Team All-Centennial League performer in 2011, while he was named a First Team Kansas Football Coaches Association All-6A selection... Prepped with current Wildcats Deante Burton, Winston Dimel and Jason Lierz.

PERSONAL: Terrale W. Johnson was born June 29, 1994, in Tulsa, Oklahoma... Has two siblings, Brian and Thomas... Majoring in social sciences.



An athletic and hard-hitting linebacker who used the 2015 season to develop... Will compete for playing time in the linebacker rotation as a redshirt freshman while adding support on special teams.

2015: Redshirted... Earned the program's Overachiever Award as the top freshman in strength and conditioning.

HIGH SCHOOL: A four-year letterwinner at Carl Junction under head coach Doug Buckmaster... Helped the Bulldogs earn an 11-1 record and reach the third round of the Missouri Class 4 playoffs in 2014... Regarded as the 39th-best inside linebacker nationally by ESPN and 47th-best by Scout.com, including the top middle linebacker in the state of Missouri... A First-Team All-Missouri Class 4 linebacker by the state's coaches as well as the Missouri media association... Named to the *USA Today*/American Family Insurance All-USA Missouri Team... Named the league defensive player of the year in addition to earning all-league and all-district honors... Carded 100 tackles, including 18 tackles for loss and seven sacks as a senior... Also a first team all-state honoree in the shot put and lettered three years in basketball.

PERSONAL: Andrew Chase Johnston was born September 30. 1996, in Joplin, Missouri... Son of Vince and Leigh Johnston... Has one sister, Jessica, and one brother, Kyle... Father, Vince, played wide receiver at Pittsburg State, while grandfather, Nelson Toburen, played linebacker at Wichita State and later for the 1961 and 1962 NFL Champion Green Bay Packers... Majoring in kinesiology.



CAREER HONORS

• 2014 Second Team Academic All-Big 12

A versatile athlete who has been the primary running back each of the last two seasons... Eclipsed the career 1,000-yard mark in 2015 as he currently ranks 21st in school history... Will continue to develop even more as a senior in 2016.

2015: Played in all 13 games, leading the team with 696 rushing yards on 142 carries while scoring five touchdowns... Averaged 73.7 yards over the final seven games of the year after just 30.0 yards per game over the first six contests... Rushed for 75 or more yards four times, including a career-high 122 yards at Texas... Became the school's 27th career 1,000-yard rusher during the Texas Tech game... Scored a season-high two touchdowns against both TCU and lowa State... Also caught 12 passes for 139 yards, including a career long 72-yard reception at Oklahoma State... His reception against the Cowboys was the longest by a K-State running back since 2000.

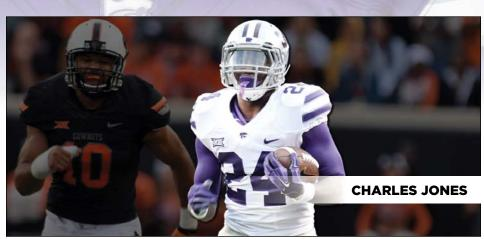
JONES' 2015 GAME-BY-GAME RUSHING STATS

Opponent	Rush	Yards	TD	Long
SOUTH DAKOTA	10	43	0	7
at UTSA	7	11	0	5
LOUISIANA TECH	7	33	1	13
TCU	13	75	2	28
OKLAHOMA	5	18	0	8
at Texas	18	122	0	22
BAYLOR	16	76	0	13
at Texas Tech	18	99	0	15
IOWA STATE	15	65	2	10
at Kansas	13	70	0	13
WEST VIRGINIA	14	44	0	9
vs. Arkansas	6	40	0	35

JONES' 2015 GAME-BY-GAME RECEIVING STATS

Opponent	Rec	Yards	TD	Long
LOUISIANA TECH	2	10	0	6
at Oklahoma State	1	72	0	72
BAYLOR	2	23	0	21
at Texas Tech	2	7	0	8
IOWA STATE	4	28	0	13
WEST VIRGINIA	1	-1	0	0

2014: Played in all 13 games, rushing for 540 yards and 13 touchdowns on 133 attempts... Also hauled in eight passes for 75 yards and a 13-yard touchdown catch against Kansas... Finished third in the Big 12 and 26th nationally in rushing touchdowns... Had 11 of his 13 rushing touchdowns come out of the "Wildcat" formation... Finished second in school history in points among sophomores with 84... Opened the season with eight touchdowns in the first four games, scoring a career-high three against UTEP and two apiece against Stephen F. Austin and Iowa State... Also had two rushing touchdowns against Oklahoma State... Carded a career high 76 yards against UTEP, one more than his previous career high at Iowa State... Registered a career-best 20 receiving yards against UCLA in the Alamo Bowl... Picked up Second Team Academic All-Big 12 honors.



JONES' 2014 GAME-BY-GAME RUSHING STATS

Opponent	Rush	Yards	TD	Long
STEPHEN F. AUSTIN	8	55	2	15
at Iowa State	13	75	2	18
AUBURN	11	22	1	13
UTEP	12	76	3	13
TEXAS TECH	13	65	0	12
at Oklahoma	12	46	0	13
TEXAS	13	49	1	14
OKLAHOMA STATE	10	43	2	9
at TCU	3	-1	0	2
at West Virginia	7	4	0	4
KANSAS	9	42	1	17
at Baylor	13	45	1	11
vs. UCLA	9	19	0	6

JONES' 2014 GAME-BY-GAME RECEIVING STATS

Opponent	Rec	Yards	TD	Long
STEPHEN F. AUSTIN	1	17	0	17
AUBURN	2	16	0	16
at TCU	2	9	0	10
KANSAS	1	13	1	13
vs. UCLA	2	20	0	12

2013: Did not see any game action.

2012: Redshirted.

HIGH SCHOOL: A three-year starter at Mandeville under head coach Guy Lecompte... Rushed for 1.767 yards and 22 touchdowns while hauling in 31 passes for 321 yards during his senior season... An honorable mention all-state pick by the Louisiana Sports Writers Association... Named the New Orleans Player of the Week following a 213-yard performance against Parkway... Accounted for nearly 700 yards from scrimmage and eight touchdowns as

PERSONAL: Charles Jones was born January 20, 1994... Son of Charles and Zondra Jones... Majoring in sociology/criminology.

CAREER :	STATS -	RUSHIN	3			
Year	G/S	Rush	Yds	Avg.	TD	Long
2014	13/0	133	540	4.1	13	18
2015	13/0	142	696	4.9	5	35
TOTAL	26/0	275	1,236	4.5	18	35
CAREER-	HIGHS	- Rushe	s: 18, tv	vice; Yaı	r ds : 1	.22, at Texas
(10/24/15 kansas (1		, vs. UT	EP (9/27/	14); Lon	g Rus	h: 35, vs. Ar-

CADEED STATE DECEIVING

CAREER STATS - RECEIVING									
Year	G/S	Rec	Yds	Avg.	TD	Long			
2014	13/0	8	75	9.4	1	17			
2015	13/0	12	139	11.6	0	72			
TOTAL	26/0	20	214	10.7	1	72			
CAREER-H	HIGHS - (Catches:	4, vs. lov	wa State	(11/21	/15); Yar	ds		
72, at 0kl	ahoma St	ate (10/	3/15); TD	: 1, vs. ł	Kansas	(11/29/1	4)		
Long Cato	Long Catch: 72, at Oklahoma State (10/3/15).								



A late community-college signee who was an impact on special teams during his first season at K-State... Will continue to add special teams support while battling for playing time at linebacker.

2015: Played in 11 games, totaling eight special teams tackles - all coming on kickoff coverage... Set a season high with three tackles at UTSA, while he recovered a fumble on a kickoff against Louisiana Tech... Also had tackles against TCU, Texas, Baylor, Kansas and in the 2016 AutoZone Liberty Bowl against Arkansas.

KIRBY'S 2015 GAME-BY-GAME STATS

Opponent	KO TKLS	PUNT TKLS	ST TKLS
at UTSA	3	0	3
TCU	1	0	1
at Texas	1	0	1
BAYLOR	1	0	1
at Kansas	1	0	1
vs. Arkansas	1	0	1

COMMUNITY COLLEGE: Played one season at Navarro College under head coach Brian Mayper... Helped lead the Bulldogs to a 7-3 record and a No. 14 national ranking in the final NJCAA Poll... Earned First Team All-Southwest Junior College Football Conference (SWJCFC) honors after finishing the year with 70 tackles, 10 sacks, two fumble recoveries, two pass breakups and one forced fumble... Recorded a season-best 11 tackles and three sacks against Cisco, while he had two sacks apiece against Kilgore and Blinn... Came away with nine tackles, one sack and a forced fumble against Arkansas Baptist.

HIGH SCHOOL: Played for Blooming Grove under head coach Gary Grubbs... Earned All-District 6-2A honors as both a quarterback and safety during his junior and senior seasons.

PERSONAL: Jayd T Kirby was born May 28, 1995, in Bowdle, South Dakota... Son of Kevin Kirby... A sociology/criminology major who wants to become a detective.

CAREER	STATS	S - SPECIAL TE	AMS TACKLES	
Year	G	KO TKLS	PUNT TKLS	ST TKLS
2015	11	8	0	8
TOTAL	11	8	0	8
CAREER	HIGH	S - Total Tack	les: 3, at UTSA	(9/12/15); Solos:
1, five ti	mes.			



- 2015 Second Team All-Big 12 (Coaches)
- 2015 Second Team Academic All-Big 12
- 2014 Honorable Mention Big 12 Def. Freshman of the Year

A high-motor player who has made the transition from high school defensive end to All-Big 12 linebacker... Will continue to remain a key part of the K-State defense as a junior in 2016.

2015: Started all 13 games, leading the team with 80 tackles en route to Second Team All-Big 12 honors from the league's coaches... Became K-State's first underclassman (Fr. or So.) linebacker to earn First or Second Team All-Big 12 honors since College Football Hall of Famer Mark Simoneau in 1998... Is the first Wildcat underclassman to lead the team in tackles since 2008... Also finished second on the team with 7.5 tackles for loss and third with 5.0 sacks... Recorded three interceptions, the most by a K-State linebacker since 2002... Two of his picks came against TCU, the most in a game by a Wildcat linebacker since 2002... Tied for eighth in the Big 12 in interceptions and 17th in sacks... Set career highs in tackles (12), TFLs (3.0) and sacks (2.0) against Louisiana Tech... Also reached double digits in tackles against Texas Tech with 11, including a 14-yard sack... Recorded eight tackles on three occasions - against Texas, Baylor and Kansas... Earned Second Team Academic All-Big 12 honors.

LEE'S 2015 GAME-BY-GAME STATS

Opponent	U-A-T	TFL	SACK	INT	PD	FF/FR
SOUTH DAKOTA	3-3-6	0.0-0	0.0-0	0	0	0/0
at UTSA	1-1-2	0.0-0	0.0-0	0	0	0/0
LOUISIANA TECH	10-2-12	3.0-12	2.0-8	0	0	1/0
at Oklahoma St.	2-5-7	0.0-0	0.0-0	0	0	0/0
TCU	3-0-3	1.0-2	0.0-0	2	2	0/0
OKLAHOMA	1-0-1	0.0-0	0.0-0	0	0	0/0
at Texas	8-0-8	1.0-5	1.0-5	0	0	0/0
BAYLOR	8-0-8	0.0-0	0.0-0	0	0	0/0
at Texas Tech	10-1-11	1.0-14	1.0-14	0	0	0/0
IOWA STATE	4-0-4	0.0-0	0.0-0	0	0	0/1
at Kansas	6-2-8	1.5-8	1.0-7	0	0	0/0
WEST VIRGINIA	5-0-5	0.0-0	0.0-0	0	1	0/1
vs. Arkansas	5-0-5	0.0-0	0.0-0	1	1	0/0

2014: Played in all 13 games and totaled 19 tackles, including 4.5 sacks, a forced fumble and a pass breakup... Recorded the most sacks by a true freshman in school history and the second most among all freshmen (true and redshirt)... His sack total was the most among all true freshmen in the Big 12 in 2014... Started the season off with two sacks against Stephen F. Austin, becoming the first true freshman under head coach Bill Snyder to record two sacks in a game... Also recorded sacks against Texas and Kansas, and a half sack at lowa State... Registered a career-high four tackles against UTEP.

LEE'S 2014 GAME-BY-GAME STATS

U-A-T	TFL	SACK	INT	PD	FF/FR
2-0-2	2.0-11	2.0-11	0	0	1/0
0-1-1	0.5-2	0.5-2	0	0	0/0
4-0-4	0.0-0	0.0-0	0	0	0/0
3-0-3	1.0-10	1.0-10	0	0	0/0
2-0-2	0.0-0	0.0-0	0	0	0/0
2-0-2	0.0-0	0.0-0	0	1	0/0
1-0-1	1.0-5	1.0-5	0	0	0/0
0-1-1	0.0-0	0.0-0	0	0	0/0
1-2-3	0.0-0	0.0-0	0	0	0/0
	2-0-2 0-1-1 4-0-4 3-0-3 2-0-2 2-0-2 1-0-1 0-1-1	2-0-2 2.0-11 0-1-1 0.5-2 4-0-4 0.0-0 3-0-3 1.0-10 2-0-2 0.0-0 1-0-1 1.0-5 0-1-1 0.0-0	2-0-2 2.0-11 2.0-11 0-1-1 0.5-2 0.5-2 4-0-4 0.0-0 0.0-0 3-0-3 1.0-10 1.0-10 2-0-2 0.0-0 0.0-0 2-0-2 0.0-0 0.0-0 1-0-1 1.0-5 1.0-5 0-1-1 0.0-0 0.0-0	2-0-2 2.0-11 2.0-11 0 0-1-1 0.5-2 0.5-2 0 4-0-4 0.0-0 0.0-0 0 3-0-3 1.0-10 1.0-10 0 2-0-2 0.0-0 0.0-0 0 2-0-2 0.0-0 0.0-0 0 1-0-1 1.0-5 1.0-5 0 0-1-1 0.0-0 0.0-0 0	$\begin{array}{cccccccccccccccccccccccccccccccccccc$

HIGH SCHOOL: Played for Blue Springs under head coach Kelly Donohoe... A two-time recipient of the Buck Buchanan Memorial Award, given to the best lineman or linebacker in the top two high school classes in Kansas or Missouri high school football in the Kansas City area... Is only the second two-time winner of the award... Selected as the Missouri Football Coaches' Association (MFCA) Class 6 Defensive Player of the Year, while he was a unanimous pick for the MFCA All-State squad in 2013... Named first team all-state by the Missouri media in 2013 and was selected to the USA Today/American Family Insurance All-USA Missouri Team... Named to the MaxPreps Junior All-American team in 2012... Also a first team all-state honoree by both the coaches and media as a junior... A two-time Kansas City Star All-Metro honoree... Rated the 39th-best outside linebacker nationally by Scout.com and 41st by Rivals.com... Recorded 85 tackles, including 36 for loss and 12 sacks as a senior after collecting 71 tackles, 33.5 TFLs and 18.5 sacks in 2012... Teammate of current K-State running back Dalvin Warmack... Also participated in basketball, earning all-conference and all-district honors.

PERSONAL: Elijah James Lee was born February 8, 1996, in St. Joseph, Missouri... Son of Kevin Ginn and Sharon Lee... Has four siblings... Majoring in business.

CARE	CAREER STATS - DEFENSE										
Year	G/S	UA-AT-TT	TFL-Yds	Sack	INT	PD	F/R				
2014	13/0	15-4-19	4.5-28	4.5-28	0	1	1/0				
2015	13/13	66-14-80	7.5-41	5.0-34	3	4	1/2				
TOTAL	26/13	81-18-99	12.0-69	9.5-62	3	5	2/2				
CARE	ER HIG	HS - Tackles	s: 12, vs. I	Louisiana	a Tec	h (9,	/19/15);				
Solos	Solos: 10, twice; TFL: 3.0, vs. Louisiana Tech (9/19/15); Sacks										
2.0, tv	vice; IN	T: 2, vs. TCU (10/10/15).								



A punter with a powerful leg who has seen limited action over the past two seasons... Will compete for more playing time as a junior in 2016.

2015: Played in three games, punting four times for a 44.5-yard average... Two of his punts landed inside the 20-yard line... Set career highs in punts (2), yards (97), average (48.5) and long punt (50) against Louisiana Tech.

LOCHBIHLER'S 2015 GAME-BY-GAME STATS

Opponent	Punts	Yards	Avg.	Lg	50 +	i20	
LOUISIANA TECH	2	97	48.5	50	1	2	_
OKLAHOMA	1	44	44.0	44	0	0	
at Kansas	1	37	37.0	37	0	0	

2014: Saw action in three games, punting twice for a 38.0-yard

2013: Redshirted.

CAREER CTATE PUNTING

HIGH SCHOOL: Punted and handled place-kicking duties at Charlotte Catholic under head coach Jim Oddo... Helped team obtain a 13-1 record as a senior, earning all-conference and all-county honors... Averaged 43.8 yards on 26 punt attempts during his career, while he booted kickoffs for a 68.3-yard average and 150 touchbacks.

PERSONAL: Mitchell Link Lochbihler was born January 6, 1995, in Charlotte, North Carolina... Son of Craig and Victoria Lochbihler... Has one sibling, Morgan... Majoring in construction science and management.

7 2 7 7 4		
		THE RESERVE
	Carrie	(5)
Company of the control of	ASSET TO SERVICE AND ADDRESS OF THE PERSON O	(43)
		TO SEE
		M E V
		PAR
P. The R. W.		75
Street, S. S. S.		4
ELIJAH LEE		
0.0		

CAREER 3	1 - CIAIC	UNTING				
Year	G	No.	Yds	Long	Avg.	In 20
2014	3	2	76	40	38.0	0
2015	3	4	178	50	44.5	2
TOTAL	6	6	254	50	42.3	2
CAREER-I	HIGHS -	Punts: 2	, vs. Lou	isiana Tec	h (9/19/	15); Aver

age: 48.5, vs. Louisiana Tech (9/19/15); Long: 50, vs. Louisiana Tech (9/19/15); **50-Plus:** 1, vs. Louisiana Tech (9/19/15); **Inside** 20: 2, vs. Louisiana Tech (9/19/15).



A community-college transfer who has seen limited action over the past two seasons... Will compete for more playing time in his final year at K-State.

2015: Played in five games, mainly as a reserve defensive back... Recorded five tackles, including a career-high two stops against both UTSA and TCU... Also recorded a tackle and a pass breakup against South Dakota.

MACK'S 2015 GAME-BY-GAME STATS

Opponent	U-A-T	TFL	SACK	INT	PD	FF/FR
SOUTH DAKOTA	1-0-1	0.0-0	0.0-0	0	1	0/0
at UTSA	2-0-2	0.0-0	0.0-0	0	0	0/0
TCU	2-0-2	0.0-0	0.0-0	0	0	0/0

2014: Saw action against UTEP but did not record any statistics.

COMMUNITY COLLEGE: Played one season for Highland under head coach Aaron Arnold, helping the team earn a 6-4 record... Ranked No. 12 among community-college cornerbacks by ESPN... Came away with 42 tackles, two interceptions and five pass breakups... Returned an interception 29 yards against Butler, a season-long return for the Scotties which helped Highland defeat the fourth-ranked Grizzlies, 23-21... Redshirted the 2012 season.

HIGH SCHOOL: Prepped at Spartanburg High under head coach Freddy Brown... Helped the Vikings earn a 5-3 record in 2011... Played quarterback throughout his prep career before switching to cornerback as a senior, a year in which he led the state with 17 pass breakups and recorded three interceptions.

PERSONAL: Jesse Dejuan Mack was born October 2, 1993, in Spartanburg, South Carolina... Son of the late Jesse Mack and Lisa Holbert... Has two siblings, Paul Wilson and Brazyah Lyles... Majoring in criminology with the hopes of become a FBI agent or work in the secret service.

CAREER STATS - DEFENSE

Year	G/S	UA-AT-TT	TFL-Yds	Sack	INT	PD	F/R
2014	1/0	0-0-0	0.0-0	0.0-0	0	0	0/0
2015	5/0	5-0-5	0.0-0	0.0-0	0	1	0/0
TOTAL	6/0	5-0-5	0.0-0	0.0-0	0	1	0/0
CAREER HIGHS - Tackles: 2, twice; Solos: 2, twice; PD: 1, vs.							
South D	Dakota	(9/5/15).					



CAREER HONORS

- 2015 Honorable Mention All-Big 12 (Coaches)
- 2015 Lou Groza Award Watch List
- 2014 Honorable Mention All-American (Sports Illustrated)
- 2014 Freshman All-American (FWAA, USA Today, Phil Steele)
- 2014 Honorable Mention All-Big 12
- 2014 Lou Groza Award Star of the Week (UT)
- 2014 Big 12 Special Teams Player of the Week (Kansas)
- 2014 Second Team Academic All-Big 12

A two-time All-Big 12 place kicker who has shared primary place kicking duties over the past two seasons... Will look to be take over the entirety of place kicking responsibilities as a junior... Currently ranks first in school history and tops nationally among active players by making 96.2-percent (25-of-26) of his career field goals... Needs to make his next field goal attempt to tie the school record for career consecutive field goals made, while he is three field goals shy of entering the school's career top-10 list.

2015: Connected on all seven field-goal attempts and 15 extra-point attempts en route to Honorable Mention All-Big 12 honors despite missing a portion of the year due to injury... Teamed with Jack Cantele to give K-State the second set of kickers in Big 12 history to earn All-Big 12 honors in the same season (2001 Colorado)... Connected on both field-goal attempts against South Dakota and one apiece against Kansas and West Virginia, including a season-long 40-yarder against the Mountaineers... Made all three field goal attempts in the 2016 AutoZone Liberty Bowl against Arkansas, breaking his own school record for field goals made in a bowl game... Was true on a season-high five extra-point attempts at Kansas, while he also made all four against South Dakota.

McCRANE'S 2015 GAME-BY-GAME STATS

Opponent	FGM-A	SEQUENCE	XPM-A
SOUTH DAKOTA	2-2	(23), (28)	4-4
at UTSA	0-0		1-1
at Kansas	1-1	(33)	5-5
WEST VIRGINIA	1-1	(40)	3-3
vs. Arkansas	3-3	(36), (21), (32)	2-2

() - Denotes field goal made

2014: Served as the primary place kicker over the final 10 games, connecting on 18-of-19 field goals - including all 11 from 30 yards or more — and 41-of-42 extra points en route to Honorable Mention All-America, Freshman All-America and All-Big 12 honors... Led the nation in field-goal percentage at 94.7 percent, while he was 20th nationally and fourth in the Big 12 in field goals per game (1.50)... Shattered the K-State freshman record for points with 94, nearly 40 more than the previous record held by Martin Gramatica (1994)... Season totals ranked second in school history for field goal percentage and tied for fifth in field goals made... Also tied for third in school history in single-season 50-yard field goals... Connected on a 53-yarder against Oklahoma State, the longest by a freshman in school history and the longest by a Wildcat since 2011... Also true on a 52-yard attempt against Kansas as he became the first freshman kicker in school history with two 50-yarders in a year... Made four field goals at West Virginia, which tied for the second most in school history, were the most in the Big 12 and tied for the sixth most nationally in 2014... Earned Lou Groza Star of the Week honors following the Texas game when he made all three field-goal attempts, tying for 10th in school history in single-game field goals made... Named the Big 12 Special Teams Player of the Week following the Kansas game by making both field-goal attempts and all five extra-point attempts... Also made five or more extra points against UTEP (7), Oklahoma State (6) and Texas Tech (5)... A Second Team Academic All-Big 12 honoree.



McCRANE'S 2014 GAME-RY-GAME STATS

MICCIN	AINE O ZUI	L4 GAME-DI-GAME STATS	
Opponent	FGM-A	SEQUENCE	XPM-A
STEPHEN F. AUSTIN	0-0		1-1
AUBURN	0-0		1-1
UTEP	1-1	(25)	7-7
TEXAS TECH	1-1	(27)	5-5
at Oklahoma	1-1	(27)	4-4
TEXAS	3-3	(19), (30), (38)	2-2
OKLAHOMA STATE	2-2	(37), (53)	6-6
at TCU	0-0		2-3
at West Virginia	4-5	(36), (44), (19), 22, (32)	2-2
KANSAS	2-2	(41), (52)	5-5
at Baylor	2-2	(24), (47)	3-3
vs. UCLA	2-2	(47), (29)	3-3
/\ D I C . I I	1		

() - Denotes field goal made

2013: Redshirted.

HIGH SCHOOL: Played at Brownwood under head coach Bob Shipley... Connected on 7-of-12 field goals as a senior, including a school-record 52-yarder... Selected to play on Team USA in the 2013 U19 International Bowl.

PERSONAL: Matthew McCrane was born September 8, 1994... Son of Steven and Lori McCrane... A marketing major.

CADEE	D CTATC	FIFE	D 004	10					
CAREER STATS - FIELD GOALS									
Year	FGM-A	Pct.	1-19	20-29	30-39	40-49	50 +		
2014	18-19	94.7	2-2	5-6	5-5	4-4	2-2		
2015	7-7	100.0	0-0	3-3	3-3	1-1	0-0		
TOTAL	25-26	96.2	2-2	8-9	8-8	5-5	2-2		
CAREE	R-HIGH:	S - Fie	ld Go	als: 4, a	t West '	Virginia (11/20/1	4);	
Long: 53, vs. Oklahoma State (11/1/14); Extra Points: 6, vs.									
Oklaho	ma State	(11/1,	/14).						



A physical offensive lineman who developed during his redshirt season... Will look to compete for playing time in 2016.

2015: Redshirted.

HIGH SCHOOL: Played at Montgomery Academy under head coach Anthony McCall... Helped lead the Eagles to a 12-1 record and a trip to the quarterfinals of the Alabama 3A playoffs in 2014... Team also reached the state quarterfinals and went 11-2 in 2013... Earned first team all-state honors from the Alabama Sports Writers Association as a senior... An all-area pick in 2013 and by AL.com... Earned the team's most improved offensive player and most valuable lineman awards... Also played baseball.

PERSONAL: Philip Tyler Mitchell was born January 21, 1997, in Mathews, Alabama... Son of Phil and Lauri Mitchell... Majoring in agribusiness.



CAREER HONORS

• 2015 Big 12 Defensive Player of the Week (West Virginia)

A high-motor linebacker who came on strong at the end of the 2015 season... Will battle for starting duties at one of the linebacker positions again as a senior.

2015: Played in 12 games, including starts in the final three contests... Totaled 55 tackles, 5.5 tackles for loss, 3.0 sacks, a forced fumble and a fumble recovery... Had a stellar final four games as he averaged 10.8 tackles per game after just a 1.5 average in the first eight games of the year... Recorded a career-best 17 tackles – including 16 solo stops — 4.0 TFLs and 2.0 sacks against West Virginia en route to Big 12 Defensive Player of the Week honors... His 16 solo stops were tied for the most nationally during the 2015 season and were the most by a Wildcat since at least 1990... He bettered his previous career-high of 10 tackles against lowa State, while he recovered a fumble that led to the game-winning field goal... Earned his first-career start at Kansas, coming away with six stops and a half TFL... Finished the year with 10 tackles in the 2016 AutoZone Liberty Bowl against Arkansas, which tied for seventh in K-State bowl history.

MOORE'S 2015 GAME-BY-GAME STATS

INIO	MOUNE 3 2013 GAME-DI-GAME STATS								
Opponent	U-A-T	TFL	SACK	INT	PD	FF/FR			
SOUTH DAKOTA	3-0-3	0.0-0	0.0-0	0	0	0/0	_		
OKLAHOMA	2-0-2	0.0-0	0.0-0	0	0	0/0			
at Texas	1-1-2	0.0-0	0.0-0	0	0	0/0	_		
BAYLOR	2-0-2	0.0-0	0.0-0	0	0	1/0	_		
at Texas Tech	1-2-3	0.0-0	0.0-0	0	0	0/0	_		
IOWA STATE	10-0-10	1.0-1	1.0-1	0	0	0/1	_		
at Kansas	4-2-6	0.5-0	0.0-0	0	0	0/0	_		
WEST VIRGINIA	16-1-17	4.0-18	2.0-14	0	0	0/0	_		
vs. Arkansas	8-2-10	0.0-0	0.0-0	0	0	0/0			

2014: Played against Stephen F. Austin, recording two tackles... Did not see any more action the rest of the season due to injury... Received a medical hardship to regain the year of eligibility.



MOORE'S 2014 GAME-BY-GAME STATS

Opponent	U-A-T	TFL	SACK	INT	PD	FF/FR	
STEPHEN F. AUSTIN	2-0-2	0.0-0	0.0-0	0	0	0/0	

2013: Played in every game and totaled seven tackles, including two sacks, and a pass breakup... Registered a season-high two tackles with a sack and a forced fumble against Michigan in the Buffalo Wild Wings Bowl.

MOORE'S 2013 GAME-BY-GAME STATS

Opponent	U-A-T	TFL	SACK	INT	PD	FF/FR
LOUISIANA	1-0-1	0.0-0	0.0-0	0	0	0/0
UMASS	1-0-1	1.0-1	1.0-1	0	0	0/0
at Texas	0-1-1	0.0-0	0.0-0	0	0	0/0
BAYLOR	1-0-1	0.0-0	0.0-0	0	0	0/0
at Texas Tech	1-0-1	0.0-0	0.0-0	0	1	0/0
vs. Michigan	1-1-2	1.0-2	1.0-2	0	0	1/0

2012: Played in 10 games... Had four tackles, including two against Kansas when he also forced a fumble on a Jayhawk kickoff return... Also had stops vs. North Texas and Oregon.

MOORE'S 2012 GAME-BY-GAME STATS

Opponent	U-A-T	TFL	SACK	INT	PD	FF/FR
NORTH TEXAS	1-0-1	0.0-0	0.0-0	0	0	0/0
KANSAS	2-0-2	0.0-0	0.0-0	0	0	1/0
vs. Oregon	1-0-1	0.0-0	0.0-0	0	0	0/0

HIGH SCHOOL: Played at Skyline under head coach Reginald Samples... Helped lead the Raiders to a 9-3 overall record (7-0 league) during the 2010 season... A two-time all-district pick... Named one of the top 100 players in the state of Texas prior to senior season... Teammate of former Wildcat defensive end Marquel Bryant.

PERSONAL: Charmeachealle (sure-MIKE-you-well) D Moore was born January 30, 1993, in Dallas, Texas... Son of Charmeachealle and Shannon Moore... Has one sibling... Father, Charmeachealle, lettered in football at Baylor in 1990... Majoring in family studies.

CAREER STATS - DEFENSE

Year	G/S	UA-AT-TT	TFL-Yds	Sack	INT	PD	F/R	
2012	10/0	4-0-4	0.0-0	0.0-0	0	0	1/0	
2013	13/0	5-2-7	2.0-3	2.0-3	0	1	1/0	
2014	1/0	2-0-2	0.0-0	0.0-0	0	0	0/0	
2015	12/3	47-8-55	5.5-19	3.0-15	0	0	1/1	
TOTAL	36/3	58-10-68	7.5-22	5.0-18	0	1	3/1	
CAREER HIGHS - Tackles: 17, vs. West Virginia (12/5/15);								
Solos:	Solos: 16, vs. West Virginia (12/5/15); TFL: 4.0, vs. West Virginia							

(12/5/15); **Sacks:** 2.0, vs. West Virginia (12/5/15).



An athletic player who was an integral part of the special teams units as a redshirt freshman... Switched from defensive back to wide receiver and will compete for more playing time in 2016.

2015: Played in nine games, tying for second on the team with eight special teams tackles... Tallied four tackles on kickoff coverage and four on punt coverage... Had a season-high three tackles on two occasions, at Texas and at Kansas... Also had tackles at Texas Tech and against West Virginia.

MOORE'S 2015 GAME-BY-GAME STATS

Opponent	KO TKLS	PUNT TKLS	ST TKLS
at Texas	1	2	3
at Texas Tech	1	0	1
at Kansas	2	1	3
WEST VIRGINIA	0	1	1

2014: Redshirted.

HIGH SCHOOL: A starter for Liberty Christian during his senior year under head coach Greg Price... Helped lead the Warriors to a 9-4 record and a trip to the state semifinals during the 2013 campaign as he earned all-district honors... Also prepped at Springtown High where he was named a Texas First Team 3A All-District 6 performer as a junior after leading the Porcupines to a 6-5 record and an appearance in state playoffs... Earned all-county honors as both a sophomore and junior... Also participated in wrestling and track and field.

PERSONAL: Colby Dean Moore was born February 1, 1996, in Hays, Kansas... Son of Mike and Pam Moore... Has one sister, Taylor... Father, Mike, played baseball at TCU.

CAREER	STATS	- SPECIAL TE	AMS TACKLES	
Year	G	KO TKLS	PUNT TKLS	ST TKLS
2015	9	4	4	8
TOTAL	9	4	4	8
CAREER	HIGHS	- Total Tack	les: 3, twice (10,	/24/15); Solos: 3
at Texas	(10/24)	/15).		



A young defensive back who saw limited action as a reserve in 2014 and 2015... Will compete for more playing time as a junior.

2015: Played in four games - against South Dakota, UTSA, Oklahoma State and Kansas – but did not record any statistics.

2014: Played in five games, seeing time against Stephen F. Austin, UTEP, Oklahoma State, TCU and Kansas, but did not record any statistics.

2013: Redshirted.

HIGH SCHOOL: A three-year starter at Broken Arrow High under head coach Steve Spauital... Named to the Oklahoma Top 11 allstate team as a senior... A 2012 All-Oklahoma 6A selection at cornerback by The Oklahoman... Recorded four interceptions and 100 tackles in his final two years... Helped the Tigers earn a runner-up finish in 2011... A standout in track who helped set a school record in the 4x100 relay.

PERSONAL: Cre Ahmani Moore was born June 10, 1995, in Tulsa, Oklahoma... Son of Steve and Mary Moore... Has four siblings... Majoring in computer science.



A physical player who has seen limited action in his first two seasons but could be primed to take over a starting spot along the offensive line as a junior in 2016.

2015: Played against South Dakota and Kansas.

2014: Saw action against UTEP and Oklahoma State.

2013: Redshirted.

HIGH SCHOOL: Played at Klein Oak under head coach David Smith... A first team all-district pick as a senior... Named one of the state's top 100 football recruits by the Houston Chronicle... Voted a team captain as a senior... A 2012 Preseason First Team All-Greater Houston selection.

PERSONAL: Reid August Najvar (NYE-vuhr) was born July 26, 1994, in Houston, Texas... Son of Don Najvar and LeeAnn Schultz... Has five siblings... Older brother, Jordan, played tight end at Baylor from 2010-13 after redshirting the 2009 season at Stanford... He is currently an Offensive Quality Control coach at Tulsa... Majoring in finance.



A former walk-on who has contributed on special teams over the last two seasons while seeing more action on defense as a sophomore... Will compete a starting spot in the defensive backfield again in 2016.

2015: Played in all 13 games, including starts at safety against Texas, Baylor, Texas Tech and in the 2016 AutoZone Liberty Bowl against Arkansas... Totaled 52 tackles, one tackle for loss and one forced fumble... Had 37 tackles over a four-game stretch against Oklahoma, Texas, Baylor and Texas Tech (9.3 per gm) after entering the Oklahoma contest with 16 total stops in his previous 18 career games (0.9 per gm)... Set a career high with 14 tackles against Oklahoma, which featured his first-career TFL... Also had nine tackles against Baylor and eight at Texas Tech... Forced his first career fumble against Arkansas.

NEWLAN'S 2015 GAME-BY-GAME STATS

Opponent	U-A-T	TFL	SACK	INT	PD	FF/FR
SOUTH DAKOTA	1-0-1	0.0-0	0.0-0	0	0	0/0
at UTSA	2-0-2	0.0-0	0.0-0	0	0	0/0
at Oklahoma St.	1-1-2	0.0-0	0.0-0	0	0	0/0
TCU	5-0-2	0.0-0	0.0-0	0	0	0/0
OKLAHOMA	14-0-14	1.0-1	0.0-0	0	0	0/0
at Texas	6-0-6	0.0-0	0.0-0	0	0	0/0
BAYLOR	9-0-9	0.0-0	0.0-0	0	0	0/0
at Texas Tech	6-2-8	0.0-0	0.0-0	0	0	0/0
at Kansas	0-1-1	0.0-0	0.0-0	0	0	0/0
vs. Arkansas	3-1-4	0.0-0	0.0-0	0	0	1/0

2014: Appeared in all 13 games and recorded six tackles, including five on kickoff coverage... Set a career high with three tackles against UTEP... Also had one stop against Stephen F. Austin, Kansas and Baylor

NEWLAN'S 2014 GAME-BY-GAME STATS

U-A-T	TFL	SACK	INT	PD	FF/FR	
0-1-1	0.0-0	0.0-0	0	0	0-0	
3-0-3	0.0-0	0.0-0	0	0	0-0	
1-0-1	0.0-0	0.0-0	0	0	0-0	
1-0-1	0.0-0	0.0-0	0	0	0-0	
	0-1-1 3-0-3 1-0-1	0-1-1 0.0-0 3-0-3 0.0-0 1-0-1 0.0-0	0-1-1 0.0-0 0.0-0 3-0-3 0.0-0 0.0-0 1-0-1 0.0-0 0.0-0	0-1-1 0.0-0 0.0-0 0 3-0-3 0.0-0 0.0-0 0 1-0-1 0.0-0 0.0-0 0	0-1-1 0.0-0 0.0-0 0 0 3-0-3 0.0-0 0.0-0 0 0 1-0-1 0.0-0 0.0-0 0 0	0-1-1 0.0-0 0.0-0 0 0 0-0 3-0-3 0.0-0 0.0-0 0 0 0-0 1-0-1 0.0-0 0.0-0 0 0 0-0

2013: Redshirted.

HIGH SCHOOL: A four-year letterwinner at Phillipsburg High under head coach J.B. Covington... Named an honorable mention all-state performer as a junior and senior by VarsityKansas.com and the Topeka Capital-Journal... An all-league selection at quarterback, defensive back and punter... Also lettered three years in basketball and track and field... Earned consecutive Kansas 3A State Championships in the 110-meter hurdles... Also won the Kansas 3A crown in the 300-meter hurdles and placed second in the discus in 2012.

PERSONAL: Sean Austin Thomas Newlan was born December 20. 1994, in Norton, Kansas... Son of George and Sue Newlan... Has three sisters, Beth, Emily and Hannah... Majoring in psychology.

CAREE	R STAT	S - DEFENSE					
Year	G/S	UA-AT-TT	TFL-Yds	Sack	INT	PD	F/R
2014	13/0	5-1-6	0.0-0	0.0-0	0	0	0/0
2015	13/4	47-5-52	1.0-1	0.0-0	0	0	1/0
TOTAL	26/4	52-6-58	1.0-1	0.0-0	0	0	1/0
CAREE	R HIGH	IS - Tackles:	14, vs. 0kl	ahoma (10/17	7/15)	; Solos:
14, vs.	Oklaho	ma (10/17/15	i); TFL: 1.0,	vs. Okla	homa	(10	/17/15).



A late community-college signee who arrived at K-State in time for spring drills... Will compete for a spot in the defensive backfield.

COMMUNITY COLLEGE: Played his redshirt freshman season for the Blue Dragons under head coach Rion Rhoades... Saw action in 11 games, recording 44 tackles, two tackles for loss, four interceptions and four pass breakups... Carded a season-high 10 tackles against Dodge City CC, while he had had seven stops the next week against Coffeyville... Returned one of his interceptions 13 yards at Highland... Also returned five punts on the year for 34 yards.

2014 (APPALACHIAN STATE): Signed with Appalachian State out of high school and redshirted the 2014 season for the Mountaineers as a wide receiver.

HIGH SCHOOL: Played for the Norcross under head coach Keith Maloof... Rated as one of the top 20 safeties in the state of Georgia in the Class of 2014 by Scout.com... Earned Second Team Georgia 7-AAAAAA All-Region accolades as a senior... Totaled 103 tackles, two tackles for loss, 10 interceptions, 20 passes defended and three fumble recoveries over his final two high school campaigns... Also recorded 267 interception-return vards... Returned an interception 26 yards for a touchdown as a senior... Helped lead Norcross to a 29-2 overall record and back-to-back Georgia Class AAAAAA state championships in 2012 and 2013... The Blue Devils finished ranked No. 16 nationally following his junior season in 2012, when he earned all-county accolades.

PERSONAL: Jordan Djvan Noil was born April 20, 1995... Son of Melissa Ivey and James Noil.



• 2014-15 First Team Academic All-Big 12

A former walk-on place kicker who has handled a majority of the kickoff duties over the last three years... Will look to continue to handle kickoffs while competing for placements in 2016.

2015: Saw action in all 13 games, averaging 60.4 yards on 65 kickoffs with 15 touchbacks... Set a season high with seven kickoffs against both South Dakota and UTSA, while he had a season-best three touchbacks against South Dakota and Texas Tech... Also made tackles on kickoff coverage against Oklahoma State, TCU and West Virginia.

PATTERSON'S 2015 GAME-BY-GAME STATS

Opponent	KO	Yards	Avg	TB
SOUTH DAKOTA	7	433	63.3	3
at UTSA	7	424	60.6	0
LOUISIANA TECH	6	368	61.3	2
at Oklahoma State	6	355	59.2	1
TCU	5	306	61.2	0
OKLAHOMA	1	65	65.0	1
at Texas	2	122	61.0	0
BAYLOR	4	249	62.2	2
at Texas Tech	5	316	63.2	3
IOWA STATE	6	338	56.3	0
at Kansas	6	365	60.8	1
WEST VIRGINIA	5	294	58.8	2
vs. Arkansas	5	283	56.6	0

2014: Appeared in all 13 games, serving as the primary kickoff man... Averaged 61.8 yards on his 83 kickoffs, including 25 touchbacks... Had a banner day against Kansas, setting new career highs in average (64.8) and touchbacks (7), while tying his career high in kickoffs with 10... Also kicked off 10 times against Stephen F. Austin... Had four touchbacks against Oklahoma State and three apiece against Stephen F. Austin and Texas... Earned First Team Academic All-Big 12 honors.

PATTERSON'S 2014 GAME-BY-GAME STATS

		- : W	G/1111E G1/	
Opponent	K0	Yards	Avg	TB
STEPHEN F. AUSTIN	10	615	61.5	3
at Iowa State	7	437	62.4	2
AUBURN	3	186	62.0	2
UTEP	9	537	59.7	2
TEXAS TECH	4	238	59.5	0
at Oklahoma	2	127	63.5	1
TEXAS	6	384	64.0	3
OKLAHOMA STATE	9	533	61.4	4
at TCU	4	247	61.8	0
at West Virginia	7	422	60.3	0
KANSAS	10	648	64.8	7
at Baylor	6	367	61.2	0
vs. UCLA	6	372	62.0	1

2013: Played in nine games, handling kickoff duties for a majority of the season while also connecting on 3-of-5 field goals and all 12 extra points... Made a field goal in each of the final three contests, while he was 4-of-4 on extra points during those games... Had five touchbacks on eight kickoffs against both Texas Tech and TCU.

PATTERSON'S 2013 GAME-BY-GAME FIELD GOAL STATS

Opponent	FGM-A	SEQUENCE	XPM-A
OKLAHOMA	1-1	(28)	4-4
at Kansas	1-2	43, (31)	4-4
vs. Michigan	1-2	40, (22)	4-4

() - Denotes field goal made

PATTERSON'S 2013 GAME-BY-GAME KICKOFF STATS

Opponent	KO	Yards	Avg	TB
UMASS	1	58	58.0	0
at Oklahoma State	2	123	61.5	1
BAYLOR	3	155	51.7	0
IOWA STATE	6	326	54.3	2
at Texas Tech	8	511	63.9	5
TCU	8	513	64.1	5
OKLAHOMA	6	349	58.2	2
at Kansas	6	378	63.0	2
vs. Michigan	6	369	61.5	1

2012: Redshirted

HIGH SCHOOL: Played three seasons at Rock Bridge under head coach A.J. Ofodile... Named an all-district and all-area kicker... Connected on all eight field goals during his senior season, including a long of 47 yards... Prepped with current K-State wide receiver Zach Reuter.

PERSONAL: lan Patterson was born January 17, 1994, in Lexington, Kentucky... Son of David Patterson and Mary Palffy... Father, David, is a professor of animal science at the University of Missouri and earned his Ph.D. from Kansas State... Has one sibling, Dolan... A business major.

CAREER ST	TATS - KICKOF	FS		
Year	No.	Yards	Avg.	TB
2013	46	2,782	60.5	18
2014	83	5,133	61.8	25
2015	65	3,928	60.4	15
TOTAL	194	11,843	61.0	58
CAREER H	GHS - Kickof	fs: 10, twice; A	verage: 64.8,	vs. Kansas

(11/29/14); Touchbacks: 7, vs. Kansas (11/29/14).



A dynamic wide receiver who will compete immediately for playing time after a solid season at the community-college ranks in 2015.

COMMUNITY COLLEGE: Played one season at Butler under head coach Tim Schaffner... Rated the 44th best community-college prospect - including the No. 9 wide receiver - by ESPN... Also regarded as one of the top 100 community-college prospects in the Class of 2016 by Rivals.com and Scout.com... Accumulated 28 receptions for 432 yards (15.4 yds/catch) and nine touchdowns en route to Second Team All-Kansas Jayhawk Community College Conference (KJCCC) honors... His touchdown total was tied for 11th nationally... Recorded a season-long 72-yard touchdown against Iowa Central, while he also had six receptions for 76 yards and two touchdowns two weeks later at Coffevville... Ended his Butler career on a high note by catching four passes - including three touchdown receptions - and totaling 100 yards at Ellsworth... Also excelled in kick returns, averaging 44.3 yards on three returns, featuring a 93-yard touchdown return against Iowa Central... Helped the Grizzlies win the KJCCC and finish fifth in the final National Junior College Athletic Association (NJCAA) poll with a 9-2 record.

HIGH SCHOOL: Played for Robinson under head coach Mike DePue... Was a Second Team Class 5A All-Florida selection while also earning First Team All-Hillsborough County honors after catching 25 passes for 391 yards and seven touchdowns... Also rushed for 162 yards on 13 carries and had two scores, while he recorded four interceptions and three fumble recoveries on defense... Returned 11 punts for 204 yards (18.5-yard average) and had 394 yards on 11 kickoff returns (35.8 yards per return) while scoring four touchdowns... His return total included a 99yard touchdown while he had a 95-yard interception return for a score in playoff loss to Tampa Jesuit in the regional semifinals... Voted the player of the game at the inaugural Blue-Gray National High School Classic as he had six catches for 104 yards, 75 kickoff-return yards and 10 rushing yards (189 all-purpose) in the game played at Raymond James Stadium... Also participated in Hillsborough County All-Star Game.

PERSONAL: Byron Pringle was born November 17, 1993, in Tampa, Florida... Son of Patty Freeman... Has one son, Bryson... Majoring in criminology.



A tough defender who has been in the program for two years and will compete for playing time along the defensive front in 2016.

2015: Did not see any game action.

2014: Redshirted.

HIGH SCHOOL: A three-year letterwinner at James Madison under head coach Jim Streety... Helped lead the Mavericks to a combined 31-13 record over his three-year prep career with state semifinal appearances during his sophomore and senior campaigns... Earned Second Team All-District 26-5A honors as both a junior and senior... Rated the nation's 44th-best defensive tackle by Scout. com... Selected to play in the San Antonio Sports All-Star Football Game held at the Alamodome.

PERSONAL: C.J. Reese was born May 26, 1996, in Bethesda, Maryland... Son of Charlotte Ramos... Has one brother, Caleb... Majoring in sociology/criminology.



A talented wide receiver who played as a true freshman in 2015 on both offense and special teams... Will compete for starting duties at one of the wide receiver positions in 2016.

2015: Played in 11 games, including a start in the 2016 AutoZone Liberty Bowl against Arkansas... Caught six passes for 47 yards... Had season highs in catches (3), yards (27) and long catch (12) against the Razorbacks... Also hauled in a nine-yard reception against TCU and a 10-yard catch at Texas Tech.

REUTER'S 2015 GAME-BY-GAME STATS

Opponent	Rec	Yards	TD	Long	
TCU	1	9	0	9	
at Texas Tech	1	10	0	10	
at Kansas	1	1	0	1	
vs. Arkansas	3	27	0	12	

HIGH SCHOOL: Played for Rock Bridge under head coach A.J. Ofodile... A unanimous first team all-state selection by the Missouri Football Coaches Association (MFCA), while the organization named him to the all-district team... Also selected to the USA Today/American Family Insurance All-USA Missouri Team... Named the Columbia Daily Tribune's Offensive Player of the Year after hauling in 81 catches for 1,545 yards and 24 touchdowns... His receiving yardage ranked sixth in state history while he finished two touchdowns shy of tying the state record... Totaled 140 receptions in his two-year varsity career and broke school career records for yards (2,317) and touchdowns (33)... Named all-district as a junior... Teammates with current Wildcat place kicker lan Patterson... Also competed in basketball.

PERSONAL: Zachary Cale Reuter (ROY-ter) was born March 14, 1996, in Columbia, Missouri... Son of Nate and Kathy Reuter... Has two siblings, Corey and Logan... Older brother, Corey, signed to play football at Missouri S&T (formerly Missouri-Rolla) in 2012.

D Long	TD	'ds	Rec	G/S	Year
) 12	0	47	6	11/1	2015
12	0	47	6	11/1	TOTAL
Į	1/2	••	6 Catches:	,-	TOTAL CAREER-



CAREER HONORS

- · 2015 First Team Freshman All-American (Campus Insiders)
- 2015 Second Team Freshman All-American (Athlon, Scout)
- 2015 Second Team Academic All-Big 12

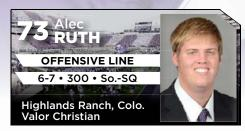
A hard-nosed player who started every game at center as a redshirt freshman... Will look to retain his starting spot at center while providing leadership along the offensive front.

2015: A 13-game starter at center who earned First Team Freshman All-America honors from Campus Insiders and second-team honors from Athlon and Scout... Helped K-State rank second nationally in red zone offense (94.5-percent) and 18th in passing yards per completion (14.12)... Also helped the Wildcats rush for 29 touchdowns, which was just one shy of entering the school's top-10 list... Blocked for six rushing touchdowns against TCU, which was tied for the fourth-most in school history... Picked up Second Team Academic All-Big 12 accolades.

2014: Redshirted.

HIGH SCHOOL: Played for Wiggins High under head coach and father Mitch Risner... Named one of the Denver Post's top-25 players in the state during the 2013 season and was an all-state selection by the organization in 2012... Also named an all-state player by Root Sports in 2012 and 2013... Rated the nation's sixthbest center and the fifth-best player in the state by Rivals.com, while he was the nation's seventh-best center according to ESPN... Selected to play in the Offense-Defense All-American Bowl and the U-19 International Bowl between Team USA and Canada Football... Also placed fifth in the state in shot put in 2012 and participated in baskethall

PERSONAL: Dalton William Risner was born July 13, 1995, in Branson, Missouri... Son of Mitch and Melinda Risner... Has four siblings, Austin, Taylor, Kaeson and Shelden... Kaeson is a freshman tight end for the Wildcats... Majoring in communication studies.



An athletic offensive lineman who has used the last two seasons to develop... Will compete for playing time along the offensive front as a sophomore.

2015: Did not see any game action.

2014: Redshirted.

HIGH SCHOOL: Lettered four years at Valor Christian, including his senior year under head coach Rod Sherman... Named one of the Denver Post's top-25 players in the state during the 2013 season and ranked 30th nationally among offensive tackles by ESPN... Helped Valor Christian win the Colorado 5A State Championship all four years... Also competed in basketball, wrestling and track and field, while he was an academic all-state student.

PERSONAL: Alec Phillip Ruth was born December 12, 1995, in Littleton, Colorado... Son of Larry and Anne Ruth... Has one sibling, Jace... Majoring in computer science.



A walk-on long snapper who has played in five career games... Will battle for primary long snapping responsibilities in 2016.

2015: Played in the season opener against South Dakota.

2014: Appeared in four games, serving as the primary long snapper for a majority of the first three contests... Also played against West Virginia.

2013: Redshirted.

HIGH SCHOOL: Prepped at Xavier High under head coach Duane Schulte... Successfully connected on all 67 snaps over the course of his junior and senior seasons... Received a five-star rating at Kohl's Longsnapping Camp prior to his senior year... Helped the Saints to a 14-1 record and a 4A runner-up finish in 2012... Also competed two years in basketball and four years in baseball.

PERSONAL: Andrew Patrick Scott was born March 12, 1995, in Cedar Rapids, Iowa... Son of Andrew and Sue Scott... Has three siblings, Shane, Jack and Abby... Majoring in entrepreneurship.





• 2015 First Team Academic All-Big 12

An athletic defensive lineman who played linebacker in high school... Saw limited action as a reserve in 2014 before playing in every game as a sophomore on both defense and special teams... Will compete for a starting spot in the interior of the defense line in 2016.

2015: Played in all 13 games, primarily on special teams, with a start at defensive tackle in the 2016 AutoZone Liberty Bowl against Arkansas... Totaled four tackles, including a career-high two at UTSA... Also batted away a Roadrunner pass, while he had another pass breakup at Kansas.

SEIWERT'S 2015 GAME-BY-GAME STATS

Opponent	U-A-T	TFL	SACK	INT	PD	FF/FR	
at UTSA	2-0-2	0.0-0	0.0-0	0	1	0/0	
at Texas Tech	0-1-1	0.0-0	0.0-0	0	0	0/0	_
at Kansas	0-0-0	0.0-0	0.0-0	0	1	0/0	_
vs. Arkansas	0-1-1	0.0-0	0.0-0	0	0	0/0	_

2014: Saw action in two games, including against Stephen F. Austin when he recorded two tackles.

SEIWERT'S 2014 GAME-BY-GAME STATS

Opponent	U-A-T	TFL	SACK	INT	PD	FF/FR	
STEPHEN F. AUSTIN	2-0-2	0.0-0	0.0-0	0	0	0/0	

2013: Redshirted.

HIGH SCHOOL: Played at Conway Springs under head coach Matt Biehler... Named to the *Topeka Capital-Journal* Top-11 team and was also an all class all-state pick... A 2011 MaxPreps All-American... A First Team All-Central Plains League selection on offense and defense... Named co-Defensive MVP for the Central Plains League... Helped Conway Springs win the 2011 Kansas 3A State Championship with four tackles, including one for a loss, and a fumble recovery... Led the Cardinals to a combined 38-4 record and two state titles in three seasons... Prepped with current Wildcat defensive end Tanner Wood... Also earned all-league and all-state honors in basketball and javelin (187 feet).

PERSONAL: Matt Patrick Seiwert was born September 5, 1993, in Wellington, Kansas... Son of David and Mary Seiwert... Has five siblings, including an older brother, Darin, who played football at K-State... Majoring in agribusiness.

CAREE	R STAT	S - DEFENSE					
Year	G/S	UA-AT-TT	TFL-Yds	Sack	INT	PD	F/R
2014	2/0	2-0-2	0.0-0	0.0-0	0	0	0/0
2015	13/1	2-2-4	0.0-0	0.0-0	0	2	0/0
TOTAL	15/1	4-2-6	0.0-0	0.0-0	0	2	0/0
CARE	D HICH	C - Tackles, 2	twice. Co	loc. 2 to	wica.	DN.	1 twice



A late community-college signee who saw limited action as a junior in 2015... Will compete for a starting spot at defensive tackle as a senior

2015: Played in two games, at Kansas and in the 2016 AutoZone Liberty Bowl against Arkansas... Saw action in a majority of the game against the Razorbacks, recording three tackle... Tallied his first-career sack at Kansas.

SETTLES' 2015 GAME-BY-GAME STATS

Opponent	U-A-T	TFL	SACK	INT	PD	FF/FR
at Kansas	1-0-1	1.0-6	1.0-6	0	0	0/0
vs. Arkansas	3-0-3	0.0-0	0.0-0	0	0	0/0

COMMUNITY COLLEGE: Played the 2012 and 2013 seasons at Pasadena City College under head coach Fred Fimbres... Totaled 38 tackles, 13 tackles for loss and five sacks in his two-year career, including 28 stops, 11 TFLs and four sacks as a sophomore in 2013 when he earned Southern California Football Association (SCFA) Second Team All-Northern Conference honors.

HIGH SCHOOL: Played two seasons at Hoover under head coach Chris Long... Selected to play in the Hall of Fame All-Star Game following his senior year of 2012.

PERSONAL: Craig Steven Settles, Jr., was born January 23, 1994, in Woodland Hills, California... Son of Craig Settles, Sr., and Alexis Settles... Has one sister, Kianna... Father, Craig Settles, Sr., was an All-American wrestler at San Francisco State... Majoring in social sciences.

CAREER STATS - DEFENSE

Year	G/S	UA-AT-TT	TFL-Yds	Sack	INT	PD	F/R		
2015	2/0	4-0-4	1.0-6	1.0-6	0	0	0/0		
TOTAL	2/0	4-0-4	1.0-6	1.0-6	0	0	0/0		
CAREE	CAREER HIGHS - Tackles: 3, vs. Arkansas (1/2/16); Solos: 3, vs.								
Arkansa	Arkansas (1/2/16); TFL: 1.0, at Kansas (11/28/15); Sacks: 1.0,								
at Kans	as (11)	/28/15).							



A dynamic, young defensive back who was expected to redshirt the 2015 season until pressed into starting duties... Will look to retain his starting spot as a sophomore in 2016.

2015: Played in each of the final eight regular-season games, starting each contest... Became the first K-State true freshman to start at cornerback since 2006... Totaled 28 tackles — all solo stops — with 1.0 tackle for loss, seven pass breakups and a forced fumble... His seven breakups were the most by a Wildcat freshman since Jerametrius Butler in 1998... Had four passes defended against West Virginia, the most nationally by a freshman during the 2015 season and the most by a Wildcat freshman since at least 1990... Set a career high with seven tackles at Texas Tech, while he had six tackles and his first two pass breakups against Oklahoma.

SHELLEY'S 2015 GAME-BY-GAME STATS

Opponent	U-A-T	TFL	SACK	INT	PD	FF/FR	
TCU	1-0-1	0.0-0	0.0-0	0	0	0/0	
OKLAHOMA	6-0-6	0.0-0	0.0-0	0	2	0/0	
at Texas	2-0-2	1.0-3	0.0-0	0	0	0/0	
BAYLOR	5-0-5	0.0-0	0.0-0	0	1	0/0	
at Texas Tech	7-0-7	0.0-0	0.0-0	0	0	0/0	
IOWA STATE	3-0-3	0.0-0	0.0-0	0	0	0/1	
at Kansas	3-0-3	0.0-0	0.0-0	0	0	0/0	
WEST VIRGINIA	1-0-1	0.0-0	0.0-0	0	4	0/0	

HIGH SCHOOL: A three-year letterwinner at Tucker under head coach Bryan Lamar... Helped lead the Tigers to a 10-3 record and an appearance in the state playoffs... Viewed as the 22nd-best cornerback nationally by Rivals.com and ranked 33rd by ESPN... Also named one of the top 250 recruits in the class of 2015 by Rivals... An honorable mention all-state selection by the *Atlanta Journal-Constitution* in 2014... Named to the Georgia High School Association (GHSA) All-Region 2-AAAAAA... Recorded two interceptions and scored three touchdowns on special teams returns as a senior... Also had six interceptions as a junior... Invited to play in the Florida vs. Georgia High School All-Star Game... Prepped with fellow Wildcat defenders Justin Hughes and Elijah Sullivan.

PERSONAL: YaQuis Bertron Shelley was born October 8, 1996, in DeKalb, Georgia... Son of YaQuis and Cameika Shelley... Has four siblings, Jeremiah, Blessings, Justin and Jessica... Majoring in psychology.

CAREER STATS - DEFENSE Year G/S UA-AT-TT TFL-Yds Sack INT PD F/R 2015 8/8 28-0-28 1.0-3 0.0-0 0 7 0/1 TOTAL 8/8 28-0-28 1.0-3 0.0-0 0 7 0/1

CAREER HIGHS - Tackles: 7, at Texas Tech (11/14/15); **Solos:** 7, at Texas Tech (11/14/15); **TFL:** 1.0, at Texas (10/24/15); **PD:** 4, vs. West Virginia (12/5/15).



A former walk-on running back who earned a scholarship after the 2015 season... Saw significant action at running back and will compete again for starting duties as a sophomore.

2015: Played in all 13 games, finishing third on the team with 355 yards on 78 carries with two touchdowns... His 355 rushing yards were the second most in school history among freshmen and featured a 119-yard game against Louisiana Tech, the fourth most in a game in school history by a freshman... His effort against the Bulldogs was the first 100-yard game by a K-State running back since the 2013 regular-season finale... Had 50-yard games against South Dakota (51) and at Oklahoma State (50)... Collected rushing touchdowns at UTSA and Oklahoma State.

SILMON'S 2015 GAME-BY-GAME RUSHING STATS

Opponent	Rush	Yards	TD	Long
SOUTH DAKOTA	6	51	0	18
at UTSA	6	40	1	14
LOUISIANA TECH	24	119	0	25
at Oklahoma State	15	50	1	8
TCU	6	22	0	10
OKLAHOMA	3	3	0	4
at Texas	2	-2	0	3
BAYLOR	2	28	0	19
at Texas Tech	1	14	0	14
IOWA STATE	3	5	0	3
at Kansas	6	18	0	17
WEST VIRGINIA	3	5	0	3
vs. Arkansas	1	2	0	2

SILMON'S 2015 GAME-BY-GAME RECEIVING STATS

Opponent	Rec	Yards	TD	Long
LOUISIANA TECH	1	3	0	3

2014: Redshirted.

HIGH SCHOOL: Prepped at Union under head coach Kirk Friedrich... Helped Redskins obtain a 12-2 record and a state runner-up finish in 2013 as he earned all-district honors... Had a great junior year when he rushed 156 times for 1,149 yards and 15 touchdowns... Also hauled in 13 receptions for 229 yards and another

PERSONAL: Justin Ja'Rel Silmon was born August 4, 1995, in Tulsa, Oklahoma... Son of Calvin Keith Silmon and Carol Jones... Has two full brothers, Chase and Calvin, and four half siblings, Brandon Keith, Retzel and Latoya... Majoring in journalism and mass communications.

CAREER	STATS -	RUSHING	ì					
Year	G/S	Rush	Yds	Avg.	TD	Long		
2015	13/0	78	355	4.6	2	25		
TOTAL	13/0	78	355	4.6	2	25		
CAREER-HIGHS - Rushes: 24, vs. Louisiana Tech (9/19/15);								
Yards: 1	19. vs. l	Louisiana	Tech (9	/19/15):	TD : 1	. twice: Long		



CAREER HONORS

• 2015 Second Team Academic All-Big 12

Rush: 25. vs. Louisiana Tech (9/19/15)

A hard-working player who saw action on both special teams and as a reserve linebacker during his redshirt freshman campaign... Will compete for more playing time at linebacker in 2016.

2015: Played in all 13 games, totaling 15 tackles, a half tackle for loss, a forced fumble and a fumble recovery... Recorded a season-high eight tackles against Oklahoma... Forced a fumble on kickoff coverage against Louisiana Tech... Blocked a punt at Kansas, which was recovered by the Wildcats in the end zone for a touchdown... Also recovered a fumble against the Jayhawks.

SIZELOVE'S 2015 GAME-BY-GAME STATS

Opponent	U-A-T	TFL	SACK	INT	PD	FF/FR
at UTSA	1-0-1	0.0-0	0.0-0	0	0	0/0
LOUISIANA TECH	2-0-2	0.0-0	0.0-0	0	0	1/0
at Oklahoma St.	1-2-3	0.0-0	0.0-0	0	0	0/0
TCU	1-0-1	0.0-0	0.0-0	0	0	0/0
OKLAHOMA	6-2-8	0.5-0	0.5-0	0	0	0/0
at Kansas	0-0-0	0.0-0	0.0-0	0	0	0/1

2014: Redshirted... Earned team's Overachiever Award as top freshman in strength and conditioning.

HIGH SCHOOL: Played for Argyle under head coach Todd Rodgers... Named the District 10-3A Defensive MVP, while he was a two-time honorable mention all-state pick by the Texas Associated Press Sports Editors... Viewed as the 25th-best inside linebacker in the nation by Scout.com and ranked No. 29 Rivals.com... Also ranked 88th on Rivals' Texas Top-100 list... Helped the Eagles win the 2013 Texas 3A State Championship.

PERSONAL - Samuel Creson Sizelove was born June 18, 1995, in Denton, Texas... Son of Mike and Denise Sizelove... Has four siblings... Older brother, Jake, was a four-year linebacker at Tulsa... Majoring in industrial engineering.

CAREER STATS - DEFENSE

Year	G/S	UA-AT-TT	TFL-Yds	Sack	INT	PD	F/R
2015	13/0	11-4-15	0.5-0	0.0-0	0	0	1/1
TOTAL	13/0	11-4-15	0.5-0	0.0-0	0	0	1/1
CAREE	R HIGH	S - Tackles:	8, vs. 0kla	ahoma (10/17	/15)	; Solos:
6, vs. (Oklahom	ia (10/17/15)	; TFL: 0.5,	vs. Oklal	homa	(10/	17/15).



A speedy defensive back who moved into the starting nickelback position in 2015... Will look to retain his starting spot as a senior while providing leadership in the defensive backfield.

2015: Started all 13 games - the first 12 at nickelback and the final one at cornerback – as he carded 55 tackles, 2.0 tackles for loss, 1.0 sack and four pass breakups... His tackle total ranked third on the team... Tallied a career-high 11 tackles at Oklahoma State, while he had seven at UTSA and five against TCU... Had his first-career sack and a career-high two pass breakups against

STARKS' 2015 GAME-BY-GAME STATS

Opponent	U-A-T	TFL	SACK	INT	PD	FF/FR
SOUTH DAKOTA	2-1-3	0.0-0	0.0-0	0	0	0/0
at UTSA	4-3-7	0.0-0	0.0-0	0	0	0/0
LOUISIANA TECH	3-1-4	0.0-0	0.0-0	0	0	0/0
at Oklahoma St.	6-5-11	0.0-0	0.0-0	0	0	0/0
TCU	5-0-5	0.0-0	0.0-0	0	1	0/0
OKLAHOMA	2-0-2	0.0-0	0.0-0	0	0	0/0
at Texas	4-0-4	0.0-0	0.0-0	0	0	0/0
BAYLOR	4-0-4	1.0-3	1.0-3	0	2	0/0
at Texas Tech	2-1-3	0.0-0	0.0-0	0	0	0/0
IOWA STATE	2-0-2	1.0-4	0.0-0	0	0	0/0
at Kansas	4-0-4	0.0-0	0.0-0	0	0	0/0
WEST VIRGINIA	4-0-4	0.0-0	0.0-0	0	0	0/0
vs. Arkansas	2-0-2	0.0-0	0.0-0	0	1	0/0

2014: Saw time in four games and came away with five tackles, including one for a loss... Recorded three tackles against UTEP, while his TFL was against Oklahoma State.

STARKS' 2014 GAME-BY-GAME STATS

Opponent	U-A-T	TFL	SACK	INT	PD	FF/FR
UTEP	3-0-3	0.0-0	0.0-0	0	0	0/0
OKLAHOMA ST.	1-0-1	1.0-3	0.0-0	0	0	0/0
KANSAS	1-0-1	0.0-0	0.0-0	0	0	0/0

2013: Played against Louisiana but did not record any statistics.

2012: Redshirted.

HIGH SCHOOL: Played at Crosby High under head coach Kevin Flanigan... Named the District 19-4A Newcomer of the Year during his sophomore season... An all-district cornerback during his senior year... Accumulated 189 solo tackles, 44 assisted tackles and six interceptions with a touchdown... Also ran track for two years.

PERSONAL: Donovan Starks was born June 20, 1994... Son of Henry and Ann Starks... Majoring in kinesiology.

CAREER STATS - DEFENSE UA-AT-TT TFL-Yds Sack INT PD F/R G/S 0 0/0 2013 0.0-0 0.0-0 U 1/0 0-0-00 2014 4/0 5-0-5 1.0-3 0.0 - 00 0/0 2015 13/13 44-11-55 2.0-7 1.0-3 0 4 0/0 TOTAL 18/13 49-11-60 3.0-10 1.0-3 0/0 0 CAREER HIGHS - Tackles: 11, at Oklahoma State (10/3/15);



Solos: 6, at Oklahoma State (10/3/15); TFL: 1.0, three times;

Sacks: 1.0, vs. Baylor (11/5/15); PD: 2, vs. Baylor (11/5/15).

An athletic and physical player who redshirted the 2015 season... Will be in the mix for playing time immediately at linebacker in

2015: Redshirted.

HIGH SCHOOL: Played at Tucker under head coach Bryan Lamar... Helped lead the Tigers to a 10-3 record and an appearance in the state playoffs... Viewed as the 26th-best outside linebacker nationally by Scout.com and ranked 28th by Rivals.com... Also regarded as the eighth-best outside linebacker in the southern region by Scout.com... An honorable mention all-state selection and All-DeKalb County pick by the Atlanta Journal-Constitution in 2014... Named to the Georgia High School Association (GHSA) All-Region 2-AAAAAA... Prepped with fellow Wildcat defenders Justin Hughes and Duke Shelley.

PERSONAL: Elijah Sullivan was born May 13, 1997... Majoring in business.



A tall and athletic receiver who graduated high school early and enrolled at K-State in January... Will compete for playing time as a true freshman.

HIGH SCHOOL: Played his senior season at Mallard Creek under head coach Michael Palmieri... Rated the 32nd-best player in the state of North Carolina by ESPN, while he was No. 38 by Rivals. com... Helped the Mavericks earn a 14-1 record, including a 49-6 win in the Class 4AA state championship game... Previously played at Hough High under Miles Aldridge, catching 41 passes for 584 yards and five touchdowns... Helped the Huskies earn a 10-4 record with a state semifinal finish in North Carolina's Class 4AA.

PERSONAL: Corey Xavier Sutton was born October 30, 1997, in Beaumont, Texas... Son of Clarence and Shannon Sutton... Has three siblings.



• 2015 First Team Academic All-Big 12

A former walk-on linebacker who has been a major factor on multiple special teams units over the last two seasons... Will continue to provide special teams support while competing for playing time at linebacker.

2015: Saw time in eight contests, totaling seven special teams tackles... Had five stops on kickoff coverage and two on punts... Tied his career high with two tackles against both West Virginia and in the 2016 AutoZone Liberty Bowl against Arkansas... Also had tackles against South Dakota, UTSA and Iowa State.

TANKING'S 2015 GAME-BY-GAME STATS

Opponent	KO TKLS	PUNT TKLS	ST TKLS
at UTSA	1	0	1
IOWA STATE	1	0	1
WEST VIRGINIA	1	1	2
vs. Arkansas	1	1	2

2014: Played in all 13 games, recording nine tackles... Ranked fifth on the team with seven special teams tackles, all coming on kickoff coverage... Carded a career-high two tackles — both coming behind the line of scrimmage — against Oklahoma State.

2013: Redshirted.

HIGH SCHOOL: Played at Holton High under head coach Brooks Barta, a former Kansas State linebacker... Named the Kansas 4A Defensive Player of the Year and to the *Topeka Capital-Journal* and *Wichita Eagle* Top-11 teams... Led the Wildcats to a 2012 Kansas 4A State Championship... A First Team All-Kansas 4A performer at linebacker as a senior by the *Topeka Capital-Journal* and *Wichita Eagle*... Chosen to play in the 2013 Kansas Shrine Bowl... Named an all-league performer at linebacker as a sophomore, junior and 2010.... An honorable-mention All-Kansas 4A pick at linebacker... Helped Holton earn three-consecutive league titles... Also a three-year letterman for the Wildcat basketball team... An all-league and all-county pick at guard as a junior... Earned a 4.0 GPA as he graduated Summa Cum Laude and was also a FBLA Regional Champion.

PERSONAL: Trenton Andrew Tanking was born November 19, 1994, in Topeka, Kansas... Son of Andrew and Karla Tanking... Has three siblings, Trey, Shay and Saydee... Majoring in industrial engineering.

CAREER STATS - DEFENSE									
Year	G/S	UA-AT-TT	TFL-Yds	Sack	INT	PD	F/R		
2014	13/0	7-2-9	2.0-3	0.0-0	0	0	0/0		
2015	8/0	5-2-7	0.0-0	0.0-0	0	0	0/0		
TOTAL	21/0	12-4-16	2.0-3	0.0-0	0	0	0/0		
CAREE	R HIGH	IS - Tackles:	2, three ti	mes; Sol	os: 2	, twi	ce; TFL:		
2.0, vs	. Oklaho	oma State (11	/1/14).						



One of the top dual-threat quarterbacks in the Class of 2016 who graduated early and enrolled at K-State in January... Will compete for playing time as a true freshman.

HIGH SCHOOL: A three-year starter at Fort Osage under head coach Ryan Schartz... Regarded as one of the top 250 players in the Class of 2016 by Rivals.com, while the website also rated him the seventh best dual-threat quarterback in the nation and the No. 2 prospect in the state of Missouri... Also ranked as the 32nd best dual-threat quarterback by ESPN and the 65th-best quarterback overall by Scout.com... Named the 2015 Missouri Gatorade Player of the Year and Simone Award winner as the most outstanding football player in the Kansas City metro area... Was a finalist for the award in 2014, while he is a two-time member of the All-Simone team... Also a two-time first team all-state selection by the Missouri Football Coaches Association... Selected to the USA Today Sports/American Family Insurance All-USA Missouri Team as a senior, while the organization selected him as the offensive player of the year... Led the Indians to a 13-1 record and the Missouri Class 5 state championship in 2015 as he threw for 2,112 yards and 25 touchdowns with just three interceptions on 138-of-204 passing (67.7 percent)... Also rushed for 1.092 vards and 19 touchdowns on 188 carries... Set a state championship game record in the Indians' 63-28 win over Chaminade as he accounted for 455 yards of total offense, completing 13-of-15 passes for 253 yards and four touchdowns while rushing for 202 yards and three scores... Threw for 2,385 yards and 24 touchdowns to just six interceptions as a junior in 2014 while rushing for 461 yards and nine touchdowns... Also played basketball, earning second team all-state honors as a sophomore.

PERSONAL: Skylar John Thompson was born June 4, 1997, in Palmyra, Missouri... Son of Brad, the late Tereasa Thompson and stepmother Kathy Thompson... Has two brothers, Anthony and Eric, and one sister, Ashley... Plans on majoring in business.



CAREER HONORS

• 2015 First Team Academic All-Big 12

A physical player who saw significant time at tight end as a redshirt freshman... Will continue to compete for the starting nod at tight end in 2016.

2015: Played 11 games with starts against Texas, Texas Tech and lowa State... Recorded a pair of tackles on punt coverage.

2014: Redshirted.

HIGH SCHOOL: Played at Baldwin High under head coach Mike Berg... Helped the Bulldogs earn a 7-4 record during his senior season of 2012 and advance to the second round of the state playoffs... Named a first team all-state defensive end by the *Topeka Capital-Journal*... Picked up honorable mention all-state accolades from *Wichita Eagle*... Selected to play in the 2013 Kansas Shrine Bowl... A star in track and field as he won the Kansas 4A State Championship in discus and shot put as a junior.

PERSONAL: Dayton Lee Valentine was born in March 25, 1995, in Lawrence, Kansas... Son of the late Jeff Valentine and Marilee Valentine... Has one sister, Corey... Majoring in kinesiology.



An athletic defensive end who pushed for playing time as a true freshman before redshirting the 2015 season... Will battle for time in the playing rotation in 2016.

2015: Redshirted.

HIGH SCHOOL: Played at Ponchatoula under head coach Hank Tierney... Helped the Green Wave earn an 11-2 record and a trip to the Louisiana Class 5A State playoffs... Rated the 35th-best outside line-backer nationally by Rivals.com and ranks 53rd by ESPN... Recorded 57 tackles, including 10 sacks, as a senior in 2014... An all-state player who was a two-time all-district performer and district MVP as a senior... Also competed in basketball and baseball.

PERSONAL: Reginald Ngozi Walker was born April 22, 1996, in Hammond, Louisiana... Son of Terry Walker and the late Robert Walker, Sr... Has two siblings, including a brother, Robert, who played football at Mississippi State... Plans on majoring in kinesiology.



- 2015 Honorable Mention All-Big 12 (Coaches)
- 2015 Ray Guy Award Candidate
- 2014 Second Team Academic All-Big 12

A former walk-on who has been the primary punter over the last two seasons... Will look to retain his duties as a junior... Enters the 2016 season with a career punting average of 41.48 yards, which currently ranks sixth in school history.

2015: Served as the primary punter throughout the entire season, averaging 41.6 yards per punt with 10 traveling 50 or more yards and 15 landing inside the 20-yard line on his way to Honorable Mention All-Big 12 accolades... Finished third in the Big 12 in average, which was given a boost over the final three games when he averaged 42.6 yards on 17 punts... Recorded a career long 63-yard punt against TCU, longest by a Wildcat in two years... Punted 11 times against West Virginia, one shy of the single-game school record... Had a season-high four punts land inside the 20-yard line at Texas Tech, while he had three apiece against TCU and Oklahoma... Had a season-best 47.5-yard average on six attempts against Oklahoma State... Also made touchdown-saving tackles against Louisiana Tech and lowa State... A preseason candidate for the Ray Guy Award as the nation's top punter.

WALSH'S 2015 GAME-BY-GAME STATS

WALSH 3 2013 GAME-DI-GAME STATS									
Opponent	Punts	Yards	Avg.	Lg	50 +	i20			
SOUTH DAKOTA	4	179	44.8	53	1	1			
at UTSA	4	147	36.8	40	0	0	_		
LOUISIANA TECH	4	151	37.8	55	1	0			
at Oklahoma State	6	285	47.5	53	1	0	_		
TCU	5	218	43.6	63	1	3	_		
OKLAHOMA	7	276	39.4	52	1	3	_		
at Texas	7	283	40.4	58	1	1	_		
BAYLOR	3	107	35.7	45	0	0			
at Texas Tech	7	302	43.1	51	1	4	_		
IOWA STATE	3	116	38.7	46	0	0	_		
at Kansas	2	85	42.5	43	0	0	_		
WEST VIRGINIA	11	466	42.4	62	2	2	_		
vs. Arkansas	4	173	43.2	52	1	1	_		
							_		

2014: Saw time in 12 games, becoming the primary punter during the second game of the year... Averaged 41.3 yards on 44 punts with nine traveling 50 yards or longer and 15 landing inside the 20-yard line... Recorded a career-best 49.2-yard average on four punts against UCLA in the Alamo Bowl, including two that traveled at least 50 yards... Also had two 50-yard punts at lowa State... Had five punts land inside the 20-yard line at TCU... Earned Second Team Academic All-Big 12 accolades.

WALSH'S 2014 GAME-BY-GAME STATS

Opponent	Punts	Yards	Avg.	Lg	50 +	i20
at Iowa State	4	186	46.5	52	2	0
AUBURN	3	136	45.3	56	1	2
UTEP	2	89	44.5	48	0	0
TEXAS TECH	2	70	35.0	43	0	1
at Oklahoma	5	194	38.8	51	1	2
TEXAS	4	164	41.0	52	1	1
OKLAHOMA STATE	3	110	36.7	40	0	1
at TCU	9	341	37.9	55	1	5
at West Virginia	4	167	41.8	45	0	1
KANSAS	1	32	32.0	32	0	0
at Baylor	3	130	43.3	59	1	1
vs. UCLA	4	197	49.2	54	2	1



2013: Redshirted.

HIGH SCHOOL: Lettered at Lyndon High under head coach Rod Stallbaumer... Led team to a league championship and a state playoff appearance... Picked up all-state honors from the Wichita Eagle and the Kansas Football Coaches Association (KFBCA) as a punter after averaging 42.6 yards in 2010 and 38.1 yards in 2011... Named an all-state running back by the Topeka Capital-Journal and KFBCA after rushing for 1,330 yards and 21 touchdowns... Participated in the 2012 Kansas Shrine Bowl... Also lettered in basketball, baseball and golf, earning first team all-state honors in basketball and baseball while placing in the top 20 at the state golf tournament as both a freshman and sophomore.

PERSONAL: Nickolas Kaden Walsh was born April 29, 1994, in Emporia, Kansas... Son of Patrick and Janet Walsh... Has three siblings, Alex, Joe and Sydney... Majoring in finance.

ATS - F	PUNTING				
G	No.	Yds	Long	Avg.	In 20
12	44	1,816	41.3	59	15
13	67	2,788	41.6	63	15
25	111	4,604	41.5	63	30
IGHS -	Punts: 1	l 1, vs. We	st Virgini	a (12/5/	15); Aver-
vs. UCL	A (1/2/1	5); Long:	63, vs. T0	CU (10/1	0/15); 50-
ee time	s; Insid e	20: 5, at	TCU (11/	8/14).	
	12 13 25 I GHS -	G No. 12 44 13 67 25 111 GHS - Punts: 1 vs. UCLA (1/2/1	12 44 1,816 13 67 2,788 25 111 4,604 I GHS - Punts : 11, vs. We vs. UCLA (1/2/15); Long :	G No. Yds Long 12 44 1,816 41.3 13 67 2,788 41.6 25 111 4,604 41.5 GHS - Punts: 11, vs. West Virginia vs. UCLA (1/2/15); Long: 63, vs. TO	G No. Yds Long Avg. 12 44 1,816 41.3 59 13 67 2,788 41.6 63



CAREER HONORS

• 2015 Second Team Academic All-Big 12

A shifty and elusive running back who showed flashes throughout the 2015 season... Will battle for starting duties at running back as a sophomore.

2015: Saw action in nine games, rushing for 64 yards on 12 carries, including a career-high 40 yards at UTSA that featured a career-long run of 22 yards... Also rushed for 16 yards on four attempts at Kansas and eight yards on two carries against Arkansas in the 2016 AutoZone Liberty Bowl... Caught two passes for 27 yards against the Razorbacks... Served some time on special teams, returning two kickoffs for a 17.0-yard average... Earned Second Team Academic All-Big 12 accolades.

WARMACK'S 2015 GAME-BY-GAME RUSHING STATS

Opponent	Rush	Yards	TD	Long
at UTSA	5	40	0	22
at Kansas	4	16	0	8
WEST VIRGINIA	1	0	0	0
vs. Arkansas	2	8	0	8

WARMACK'S 2015 GAME-BY-GAME RECEIVING STATS

Opponent	Rec	Yards	TD	Long
vs. Arkansas	2	27	0	16

2014: Redshirted... Earned Kansas State's Red Raider Award as the top contributor on the scout squad.

HIGH SCHOOL: Prepped at Blue Springs under head coach Kelly Donohoe... A two-time Simone Award winner as the top prep football player in the Kansas City metro area... Is the only two-time recipient of the award in its 32-year history, while he became only the second junior to win the award following the 2012 season... Earned Missouri Class 6 Offensive Player of the Year honors by the Missouri Football Coaches Association (MFCA) in 2013 and was the Missouri Gatorade Player of the Year as both a junior and senior... Named a first team all-state player by the MFCA and the Missouri media in both 2012 and 2013... Also selected to the USA Today/American Family Insurance All-USA Missouri Team as both a junior and a senior... A two-time Kansas City Star All-Metro team honoree... Rated the 11th-best all-purpose back nationally and the ninth-best player in the state by Rivals.com... Rushed for 2,223 yards and 29 touchdowns as a senior, while he also hauled in three touchdown receptions to help lead Blue Springs to the Missouri Class 6 State Championship for the second straight season... Totaled 2,300 yards and 45 total touchdowns, including 40 rushing scores, as a junior... Selected to play in the Blue-Grey North South All-American Bowl... Teammate of current K-State linebacker Elijah Lee.

PERSONAL: Dalvin Dashawn Warmack was born November 14, 1995, in Topeka, Kansas... Son of Tim Warmack and Amy Hales-Warmack... A business major.

CAREER	STATS -	RUSHING	ì				
Year	G/S	Rush	Yds	Avg.	TD	Long	
2015	9/0	12	64	5.3	0	22	
TOTAL	9/0	12	64	5.3	0	22	
CAREER-	HIGHS -	- Rushes	: 5, at U	TSA (9/12	2/15);	Yards:	40, at
UTSA (9/	12/15): I	Long Rus	h: 22. at	UTSA (9/	12/15).	



An athletic player who has seen limited action as a reserve wide receiver throughout his career... Will compete for more playing time as a senior.

2015: Played in six games, catching three passes for 42 yards... Set career highs for receptions (2), yards (36) and long catch (27) at Texas Tech... Also caught a six-yard pass at Oklahoma State.

WEST'S 2015 GAME-BY-GAME STATS

Opponent	Rec	Yards	TD	Long
at Oklahoma State	1	6	0	6
at Texas Tech	2	36	0	27

2014: Played in four games, including the Stephen F. Austin contest when he hauled in a 15-yard touchdown pass.

2013: Did not see any game action.

2012: Redshirted.

HIGH SCHOOL: Prepped at Fossil Ridge under head coach Tony Baccarini... Caught 52 passes for 1,003 yards and 12 touchdowns as a junior, while he had 52 catches for 852 yards and 10 touchdowns as a senior... A First Team All-District 7-5A selection in 2010... A First Team All-District 5-5A pick by TexasHSFootball.

PERSONAL: Steven West was born November 13, 1992... Son of Steven and Carolyn West... A marketing major.

CAREER S	STATS - R	ECEIVIN	G				
Year	G/S	Rec	Yds	Avg.	TD	Long	
2014	4/0	1	15	15.0	1	15	
2015	6/0	3	42	14.0	0	27	
TOTAL	10/0	4	57	14.2	1	27	
CAREER-	HIGHS - (Catches	: 2, at Tex	as Tech	(11/14	/15); Yards:	
36, at Texas Tech (11/14/15); TD: 1, vs. Stephen F. Austin							
(8/30/14)	: Long Ca	tch: 27.	at Texas	Tech (11/	14/15).	



A long defensive end who has started every game over the last two seasons, including a career-best season as a junior... Tied for third among active Big 12 players with 26 career starts... Will look to increase his production and add valuable leadership to the defensive line in 2016.

2015: Started all 13 games, recording 36 tackles, 15.5 tackles for loss, 9.5 sacks, three pass breakups, four forced fumbles and a fumble recovery... Also blocked a field goal at Oklahoma State... Ranked 13th nationally and tied for first in the Big 12 in forced fumbles, while he was 24th in the NCAA and second in the league in sacks... Also ranked fourth in the Big 12 in TFLs thanks to at least a half TFL in nine of the 13 games... Carded a season-high six tackles against Louisiana Tech, which featured 3.5 sacks... His sack total against the Bulldogs was the second-highest for a single game in school history, the highest by a Wildcat in Bill Snyder Family Stadium history and tied for the 10th highest nationally during the 2015 season... Also had 2.0 sacks against lowa State, Kansas and in the 2016 AutoZone Liberty Bowl against Arkansas, the later tying him for third in K-State history for a bowl game... Forced two fumbles against lowa State, which was tied for the highest mark in the nation during the season.

WILLIS' 2015 GAME-BY-GAME STATS

Opponent	U-A-T	TFL	SACK	INT	PD	FF/FR
SOUTH DAKOTA	1-1-2	0.0-0	0.0-0	0	0	0/0
at UTSA	2-1-3	2.0-5	0.0-0	0	0	0/0
LOUISIANA TECH	5-1-6	3.5-23	3.5-23	0	0	1/1
at Oklahoma St.	2-1-3	1.0-6	0.0-0	0	1	1/0
TCU	1-0-1	0.0-0	0.0-0	0	0	0/0
OKLAHOMA	1-1-2	1.0-2	0.0-0	0	0	0/0
at Texas	2-0-2	1.0-1	0.0-0	0	0	0/0
BAYLOR	2-0-2	0.0-0	0.0-0	0	0	0/0
at Texas Tech	1-0-1	0.0-0	0.0-0	0	0	0/0
IOWA STATE	3-1-4	2.5-5	2.0-5	0	1	2/0
at Kansas	4-0-4	2.0-11	2.0-11	0	0	0/0
WEST VIRGINIA	0-1-1	0.5-1	0.0-0	0	1	0/0
vs. Arkansas	5-0-5	2.0-9	2.0-9	0	0	0/0

2014: Started all 13 games, coming away with 25 tackles, 6.5 tackles for loss, four sacks and one pass breakup... Carded a career-best two sacks against Oklahoma State and came back with two more TFLs with a career-high seven tackles at TCU... Carded five tackles at Oklahoma... Recorded one sack against both Stephen F. Austin and West Virginia.

WILLIS' 2014 GAME-BY-GAME STATS

Opponent	U-A-T	TFL	SACK	INT	PD	FF/FR
STEPHEN F. AUSTIN	2-0-2	1.0-8	1.0-8	0	0	0/0
at Iowa State	2-0-2	0.0-0	0.0-0	0	0	0/0
AUBURN	0-1-1	0.0-0	0.0-0	0	0	0/0
UTEP	0-1-1	0.0-0	0.0-0	0	0	0/0
at Oklahoma	0-5-5	0.5-0	0.0-0	0	0	0/0
TEXAS	1-0-1	0.0-0	0.0-0	0	0	0/0
OKLAHOMA ST.	2-0-2	2.0-17	2.0-17	0	0	0/0
at TCU	1-6-7	2.0-6	0.0-0	0	0	0/0
at West Virginia	2-0-2	1.0-6	1.0-6	0	0	0/0
KANSAS	1-0-1	0.0-0	0.0-0	0	1	0/0
vs. UCLA	0-1-1	0.0-0	0.0-0	0	0	0/0

2013: Played in nine games, including the lowa State contest when he made a sack.

HIGH SCHOOL: A three-year letterwinner for Rockhurst under head coach Tony Severino, who lettered at K-State in 1968 and 1969... A 2012 Kansas City Star First Team All-Metro performer... Recorded 58 tackles and nine sacks during his senior season... Named to the MaxPreps 2012 Preseason All-Missouri team prior to his senior year... Amassed 60 total tackles and 13 sacks during his junior campaign... Helped the Hawklets finish with a 13-0 record and win a Missouri Class 6 State Championship as a sophomore in 2010.

PERSONAL: Jordan Johnathan Willis was born May 2, 1995, in San Diego, California... Son of Calvin and Demetrica Willis... Has four siblings... Majoring in sociology/criminology with the hopes of attending law school.

ER STA	rs - Defense					
G/S	UA-AT-TT	TFL-Yds	Sack	INT	PD	F/R
9/0	1-0-1	1.0-1	1.0-1	0	0	0/0
13/13	11-14-25	6.5-37	4.0-31	0	1	0/0
13/13	29-7-36	15.5-63	9.5-48	0	3	4/1
35/26	41-21-62	23.0-101	14.5-80	0	4	4/1
ER HIG	HS - Tackles	: 7, at TCl	J (11/8/1	14); \$	Solos	s: 5, vs.
ana Tec	h (9/19/15); T	FL: 3.5, vs	. Louisiar	na Teo	ch (9,	/19/15);
s: 3.5, v	s. Louisiana To	ech (9/19/1	5).			
	9/0 13/13 13/13 35/26 ER HIG ana Tec	G/S UA-AT-TT 9/0 1-0-1 13/13 11-14-25 13/13 29-7-36 35/26 41-21-62 ER HIGHS - Tackles ana Tech (9/19/15); 1	9/0 1-0-1 1.0-1 13/13 11-14-25 6.5-37 13/13 29-7-36 15.5-63 35/26 41-21-62 23.0-101 ER HIGHS - Tackles: 7, at TCl ana Tech (9/19/15); TFL: 3.5, vs	G/S UA-AT-TT TFL-Yds Sack 9/0 1-0-1 1.0-1 1.0-1 13/13 11-14-25 6.5-37 4.0-31 13/13 29-7-36 15.5-63 9.5-48 35/26 41-21-62 23.0-101 14.5-80 ER HIGHS - Tackles: 7, at TCU (11/8/1	G/S UA-AT-TT TFL-Yds Sack INT 9/0 1-0-1 1.0-1 1.0-1 0 13/13 11-14-25 6.5-37 4.0-31 0 13/13 29-7-36 15.5-63 9.5-48 0 35/26 41-21-62 23.0-101 14.5-80 0 ER HIGHS - Tackles: 7, at TCU (11/8/14); 3 ana Tech (9/19/15); TFL: 3.5, vs. Louisiana Technology	G/S UA-AT-TT TFL-Yds Sack INT PD 9/0 1-0-1 1.0-1 1.0-1 0 0 13/13 11-14-25 6.5-37 4.0-31 0 1 13/13 29-7-36 15.5-63 9.5-48 0 3 35/26 41-21-62 23.0-101 14.5-80 0 4 ER HIGHS - Tackles: 7, at TCU (11/8/14); Solo: ana Tech (9/19/15); TFL: 3.5, vs. Louisiana Tech (9)





• 2014-15 First Team Academic All-Big 12

A talented defensive end who saw increased action on defense as a sophomore in addition to resuming his special teams responsibilities... Will look to increase his production in 2016.

2015: Played in all 13 games as a reserve defensive end and on special teams... Recorded 34 tackles, 4.0 tackles for loss, 2.0 sacks and a pass breakup... Set a career high with six tackles against Oklahoma and backed that up with five stops at Texas... Also had five tackles at Texas Tech... Set a career high with 1.5 TFLs against Oklahoma... Recorded his first-career sack in the season opener against South Dakota... Earned First Team Academic All-Big 12 honors.

WOOD'S 2015 GAME-BY-GAME STATS

				• • • • • • • • • • • • • • • • • • • •		
Opponent	U-A-T	TFL	SACK	INT	PD	FF/FR
SOUTH DAKOTA	2-1-3	1.0-7	1.0-7	0	0	0/0
at UTSA	0-1-1	0.0-0	0.0-0	0	0	0/0
LOUISIANA TECH	2-0-2	0.0-0	0.0-0	0	0	0/0
TCU	2-0-2	0.0-0	0.0-0	0	0	0/0
OKLAHOMA	5-1-6	1.5-3	0.0-0	0	0	0/0
at Texas	4-1-5	0.0-0	0.0-0	0	0	0/0
BAYLOR	0-1-1	0.5-2	0.5-2	0	1	0/0
at Texas Tech	3-2-5	0.5-4	0.5-4	0	0	0/0
IOWA STATE	2-0-2	0.0-0	0.0-0	0	0	0/0
at Kansas	3-1-4	0.5-1	0.0-0	0	0	0/0
WEST VIRGINIA	2-1-3	0.0-0	0.0-0	0	0	0/0

2014: Played in all 13 games, mainly on special teams... Carded one tackle against Stephen F. Austin and UTEP, while he had a half tackle for loss against SFA.

2013: Redshirted.

HIGH SCHOOL: A four-year letterwinner at Conway Springs under head coach Matt Beihler... Named the Kansas Gatorade Player of the Year following his senior year... An honorable mention All-American by Parade... Helped lead the Cardinals to a combined 45-5 record during his prep career... Rated the second-best player in the state of Kansas by Rivals.com... Set a Kansas high school state record and the third best single-game rushing yardage total in national high school history with a 659-yard, nine-touchdown effort in Conway Springs' 84-56 win over Chaparral... Recorded 2,709 rushing yards, 43 total touchdowns and 110 tackles during his senior season... Named to the Topeka Capital-Journal and Wichita Eagle 2012 Top-11 team... A First Team All-Kansas 3A performer at running back by the Wichita Eagle and at linebacker by the Topeka Capital-Journal as a senior... Chosen to play in the 2013 Kansas Shrine Bowl... Named a First Team All-Central Plains League performer as a running back and linebacker in 2012... An all-state pick at linebacker as a junior... Led Conway Springs to a 13-1 record and a Kansas 3A State Championship in 2011... Tallied 88 tackles and three interceptions during his junior campaign... Prepped with current Wildcat defensive lineman Matt Seiwert... Also a standout in basketball and track and field.

PERSONAL: Tanner Joe Wood was born November 11, 1994, in Wichita, Kansas... Son of Tim and Michele Wood... Has one brother, Travis... An animal sciences and industry major.



Year	G/S	UA-AT-TT	TFL-Yds	Sack	INT	PD	F/R
2014	13/0	1-1-2	0.5-1	0.0-0	0	0	0/0
2015	13/0	25-9-34	4.0-17	2.0-13	0	1	0/0
TOTAL	26/0	26-10-36	4.5-18	2.0-13	0	1	0/0
CAREE	R HIGH	IS - Tackles:	6, vs. Okla	ahoma (10/17	7/15)	; Solos:
5, vs. (Oklahon	na (10/17/15)	; TFL: 1.5,	vs. Okla	homa	(10,	/17/15);
Sacks	: 1.0, vs	. South Dakot	a (9/5/15).				



An athletic wide receiver with a bright future... Will battle for playing time as a redshirt freshman after developing throughout the 2015 season.

2015: Redshirted.

HIGH SCHOOL: Played at Stephenson High under head coach Ron Gartrell... Helped lead the Jaguars to an 8-4 record and an appearance in the state playoffs... Earned all-region and all-county accolades for his work on special teams while he was named to the sub-region team as a wide receiver... Totaled 879 receiving yards and nine touchdowns during his prep career in addition to 470 yards and six touchdowns as a punt returner and 1,110 yards and nine touchdowns as a kickoff returner.

PERSONAL: Willie Isaiah Zuber was born April 15, 1997... Son of Willie Zuber and Monica Gray-Mays... Has three step brothers, Chris, Tim and Darius, and two sisters, Lia and Asia... Cousin, T.J. Stripling, was a linebacker at Georgia from 2011-13... Plans on majoring in kinesiology.



AT ALL SAINTS EPISCOPAL HIGH SCHOOL: Played for the Saints under head coach Aaron Beck... Rated as one of the top 100 athletes in the Class of 2016 by ESPN... Earned First Team Southwest Preparatory Conference (SPC) All-State honors as both a junior and senior... Helped All Saints earn a 10-1 record as a senior by leading the team with 68 receptions for 1,153 yards and 17 touchdowns... Also rushed 16 times for 105 yards and another score... Tallied 38 catches for 920 yards and 12 touchdowns on 19 junior, while also rushing for 133 yards and two touchdowns on 19 carries... Also participated in track and field where he was a first team all-state honoree... Attended the same high school as current Wildcat defensive back Kendall Adams.

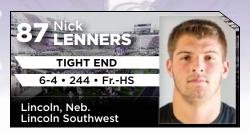
PERSONAL: Isaiah Harris was born May 14, 1997, in Fort Worth, Texas... Son of Derwin and Nancy Harris... Has five siblings... Plans on majoring in business.



AT WESTERN ILLINOIS: Played in six of the final seven games of the season as a true freshman, including a start at eventual national champion North Dakota State... Helped the Leathernecks earn wins at No. 10 Youngstown State, at South Dakota and vs. No. 18 Indiana State.

AT EDWARDSVILLE HIGH SCHOOL: Played for the Tigers under head coach Matt Martin... Earned First Team All-Southwestern Conference honors following his senior year, while he was a second-team honoree as a junior... Picked up First Team All-St. Louis Metro Area accolades and was an Academic All-State performer... Also lettered in basketball and track and field.

PERSONAL: Nicholas Kaltmayer was born June 13, 1997, in Maryville, Illinois... Son of David and Pamela Kaltmayer.



AT LINCOLN SOUTHWEST HIGH SCHOOL: A three-year letterwinner for the Silver Hawks under head coach Mark King... Rated the fourth-best player in the state of Nebraska by Rivals.com and ESPN, while the latter ranked him No. 26 nationally among all tight ends in the Class of 2016... Earned First Team Super State and First Team Class A All-State honors from the Lincoln Journal-Star, while he was named to the Omaha World Herald's Super Six team, recognizing him as one of the top six prep players in Nebraska, prior to the 2015 season... Caught 18 passes for 357 yards and three touchdowns as a senior while recording 40 tackles, including 13 for loss... Also caught six passes for 60 yards and a touchdown in addition to recording 71 tackles, 14.5 TFLs and eight sacks as a junior... Selected to the USA Today Sports/American Family Insurance All-USA Nebraska Team as a senior... A twoyear Lincoln-Journal Star All-City team member... Also a two-year academic all-state and three-year academic all-conference selection... A two-year letterwinner in track and field in addition to earning one letter in basketball.

PERSONAL: Nicholas Renken Lenners was born June 30, 1997, in Lincoln, Nebraska...Son of Casey and Michelle Lenners... Has one brother, Brett... Plans on majoring in engineering.



AT LUFKIN HIGH SCHOOL: A three-year letterwinner for the Panthers under head coach Todd Quick... Regarded as the 62nd-best outside linebacker in the Class of 2016 by ESPN, while Scout. com rated him the No. 16 defensive end in the state of Texas... Earned First Team All-District 16-5A honors as a defensive end in 2015, while he was an Honorable Mention Texas Associated Press Sports Editors (APSE) Class 5A All-State pick... Named to the East Texas Sports Network (ETSN) East Texas Football Super Team... Recorded 173 tackles and 26 sacks during his three-year career, including an 80-tackle, 10-sack campaign as a senior... Helped Lufkin earn a 7-4 record and a trip to the state playoffs in 2015.

PERSONAL: Bronson Massie was born November 4, 1997, in Lufkin, Texas... Son of Ron Massie and Barbara Jones... Plans on majoring in communications.



AT FULLERTON COLLEGE: Started every game for the Hornets over the last two seasons under head coach Tim Byrnes... Regarded as one of the top 100 community-college players in the Class of 2016 by both Rivals.com and Scout.com, while ESPN rated him the 16th-best community-college offensive tackle in the nation... Earned First Team All-America honors by the California Community College Football Coaches Association (CCCFA)... A unanimous First team All-Southern California Football Association (SCFA) Southern All-Conference selection... Did not allow a sack during his sophomore campaign of 2015.

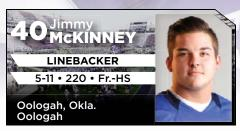
AT SUITLAND HIGH SCHOOL: A three-year starter for the Rams under head coach Ed Shields... Earned first team all-county honors, while he was invited to play in the Big 33 All-Star Game in addition to the Prince George's County vs. Southern Maryland Athletic Conference (SMAC) Challenge... Helped Suitland earn a 29-4 record over his three years in which he did not allow a sack.

PERSONAL: Breontae Matthews was born April 3, 1995, in Washington, D.C... Son of Marquis Blair and Topaz Matthews... Has four siblings, Markinda, Ahniya, Unique and Martz... First Washington, D.C. native to play for the Wildcats since Kevin Huntley in 2003 and 2004.



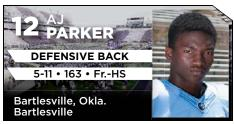
AT TOPEKA HIGH SCHOOL: Played for the Trojans under head coach Walt Alexander... Rated the fifth-best player in the state of Kansas in the Class of 2016 by Rivals.com, while he checks in at No. 6 according to ESPN... Also viewed as the 27th-best running back nationally by Rivals.com and the best in the state of Kansas by Scout.com... Named to the USA Today Sports/American Family Insurance All-USA Kansas team as a senior... A first team all-state selection by the Topeka Capital-Journal following his senior campaign in addition to earning honorable mention accolades from both publications as a junior... Rushed for nearly 1,500 yards and 24 touchdowns as a senior en route to All-City Offensive Player of the Year honors... Helped lead Topeka High to an 8-2 record in 2015 and a 7-3 mark in 2014, culminating with trips to the state playoffs both seasons.

PERSONAL: Mike Jerome McCoy was born June 4, 1998, in Muskogee, Oklahoma... Son of Michael Coleman and Shante McCoy... Has two siblings, Memphis and Phynix... Cousin of Stacy McGee, who played defensive line at Oklahoma and just finished his third NFL season with the Oakland Raiders... Plans on majoring in business.



AT OOLOGAH HIGH SCHOOL: A four-year letterwinner for the Mustangs under head coach Brandon Craig... Rated the 16th-best inside linebacker in the Class of 2016 by ESPN... Also viewed as the No. 5 prospect in the state of Oklahoma by ESPN and No. 11 by Rivals.com... Recorded 504 tackles and 12 sacks over his four-year career, including 181 tackles, five sacks and four interceptions during his senior campaign... Also rushed 175 times for 1,169 yards and 19 touchdowns as a senior... Named a First Team All-State performer by the Tulsa World, while the organization named him the second-best linebacker in the metro area... Also earned all-state honors from the Oklahoma Coaches Association (OCA), The Oklahoman and OKPreps.com... Selected to play in the Oklahoma Coaches Association All-State football game in July... Was a second team all-state pick as a junior... Helped Oologah earn an 11-3 record in 2015, which culminated in a one-point loss in the Oklahoma Class 4A state championship, a contest in which he recorded a game-high 15 tackles... Also participated in track as he was a state qualifier in the 4x100.

PERSONAL: James-Michael Ray McKinney was born August 17, 1997, in Oologah, Oklahoma... Son of John McKinney and Allison Fulton... Has one sister. Alexis Martin... Plans on majoring in business.



AT BARTLESVILLE HIGH SCHOOL: A three-year starter for the Bruins under head coach John McKee... Named to the USA Today Sports/American Family Insurance All-USA Oklahoma team as a defensive back following his senior campaign in addition to earning all-state honors from The Oklahoman, Tulsa World and Oklahoma Coaches Association (OCA)... Also picked honorable mention allstate accolades as a junior in 2014... Helped lead Bartlesville to a 10-2 record and a trip to the semifinals of the Oklahoma Class 6A-II state playoffs in 2015... Played wide receiver on offense as he hauled in 65 passes for 1,253 yards and 17 touchdowns over his junior and senior seasons... Selected to play in the Oklahoma Coaches Association All-State football game in July... Also a threeyear starter in basketball, earning all-area honors, and participated in track and field, placing third in the state meet in the high jump as a sophomore and junior.

PERSONAL: Arlando Dwayne Parker, Jr., was born February 15, 1998, in Bartlesville, Oklahoma... Son of Arlando and Teresa Parker... Has one sister, Trinity.



AT CERRITOS COLLEGE: Played two seasons for the Falcons under head coach Frank Mazzotta... Recorded 65 tackles, 19.5 tackles for loss and 13.5 sacks in his two-year career, spanning 20 games... Had an outstanding sophomore year as he was named the National Division Northern Conference Defensive Player of the Year and earned First Team All-California Region III honors after carding 49 tackles, 15.5 TFLs and 10.5 sacks... Had at least a half sack in a five-game stretch, culminating with a 3.5-sack performance against El Camino... Ended his season strong by recording at least six tackles in three of his last four games, including seven-tackle games against Moorpark and Long Beach City... Also forced three fumbles in 2015, including two against Moorpark... Helped lead the Falcons to a National Division Northern Conference championship and berth into the Southern California Regional Playoffs... Had a season-high three tackles as a freshman in 2014 against Fullerton, College of the Canyons and Santa Barbara, as the Falcons won the Golden State Bowl... Redshirted the 2013 season... Attended the same school as former Wildcat DE Alauna Finau, who was a member of K-State's 2012 Big 12 Championship team.

AT LONG BEACH POLY HIGH SCHOOL: Played for the Jackrabbits under head coach Raul Lara... Earned all-league honors as a junior as he helped Long Beach Poly earn a 10-2 record and a league championship... Played in the 605 All-Star Game following his senior year... Also participated in wrestling.

PERSONAL: Raymon Price was born September 13, 1994, in Los Angeles, California... Son of Shune Price and Monica Schlicht... Has a twin sister, Raquel, and three other siblings, Sabre, Dominic and Brendon... Cousin, Ejuan Price, is a defensive lineman at Pittsburgh... Majoring in kinesiology.



AT CERRITOS COLLEGE: Played in 11 games in 2015 for the Falcons under head coach Frank Mazzotta... Totaled 42 tackles, three pass breakups and two interceptions on the year... Carded a season-high eight tackles at Orange Coast and backed that up with seven stops against Fullerton... Recorded first interception against El Camino, while he finished his year with a 74-yard interception return touchdown against Long Beach City... Helped lead Cerritos to a National Division Northern Conference championship and berth into the Southern California Regional Playoffs.

AT FRESNO STATE: Redshirted the 2014 season at Fresno State under head coach Tim DeRuyter.

AT INDEPENDENCE HIGH SCHOOL: Played for the Falcons under head coach Sean McKeown... Earned all-league honors for twostraight years... Totaled six interceptions and five forced fumbles. while he amassed 1,150 total yards and 13 touchdowns on offense... Became first person in school history to earn team MVP honors in both football and basketball.

PERSONAL: D.J. Reed was born in Bakersfield. California... Son of Linda Reed... Has two siblings, Florence and Tyson.



AT NORTH COBB HIGH SCHOOL: Played for the Warriors under head coach Shane Queen... Recorded 52 receptions for 520 yards and seven touchdowns as a senior in 2015 en route to all-county honors and multiple offensive player of the week accolades... Helped lead team to consecutive state playoff appearances as a junior and senior... Also played basketball, leading team to the state playoffs, and competed in the long jump.

PERSONAL: Darrel Joseph Render was born March 25, 1998, in Riverdale, Georgia... Son of Darrel and Jolene Render... Plans on majoring in journalism with the hopes of becoming a sports com-



AT BISHOP DUNNE HIGH SCHOOL: Played for the Falcons under head coach Michael Johnson... Rated the 85th-best defensive tackle in the Class of 2016 by ESPN... Named a Second Team Texas Association of Private and Parochial Schools (TAPPS) All-State defensive lineman and first team all-district performer... Named to Dave Campbell's Texas Football Super Team as a senior... Helped Bishop Dunne earn a 12-1 record both his junior and senior seasons, including the 2014 campaign when Bishop Dunne won the state championship.

PERSONAL: Jordon Elijah Robertson was born August 4, 1998, in Houston, Texas... Son of Damion and Shondra Robertson... Plans on majoring in criminology with the plans of going into law enforcement.

2015 STATISTICS OVERALL: 6-7 (HOME: 4-3, ROAD: 2-3, NEUTRAL: 0-1) | BIG 12 CONFERENCE: 3-6 (HOME: 2-3, ROAD: 1-3, NEUTRAL: 0-0)

	 FA.	^ ¬	[3-6	

DATE	(CFP/AP/C) OPPONENT	RESULT	SCORE	TV	ATTEND	
Sept. 5	South Dakota	W	34-0	K-StateHD.TV	53,297	
Sept. 12	at UTSA	W	30-3	FS1	29,424	
Sept. 19	Louisiana Tech	W	39-33 (3 OT)	FSN	53,540	
Oct. 3	at 20/19 Oklahoma State*	L	34-36	FS1	57,618	
Oct. 10	2/2 TCU*	L	45-52	FOX	53,671	
Oct. 17	19/19 Oklahoma*	L	0-55	ABC	52,867	
Oct. 24	at Texas*	L	9-23	FS1	88,283	
Nov. 5	2/2/6 Baylor*	L	24-31	FS1	52,108	
Nov. 14	at Texas Tech*	L	44-59	FS1	53,833	
Nov. 21	Iowa State*	W	38-35	FS1	53,297	
Nov. 28	at Kansas*	W	45-14	FS1	23,842	
Dec. 5	nr/rv/rv West Virginia*	W	24-23	FS1	52,918	
Jan. 2	vs. nr/rv/nr Arkansas	L	23-45	ESPN	61,136	

^{*} Big 12 Conference Game

RUSHING

PLAYER	GP	ATT.	GAIN	LOSS	NET	AVG.	TD	LONG	YPG	
Jones, Charles	13	142	719	23	696	4.9	5	35	53.5	
Hubener, Joe	13	180	807	194	613	3.4	13	34	47.2	
Silmon, Justin	13	78	371	16	355	4.6	2	25	27.3	
Cook, Kody	13	67	248	90	158	2.4	2	32	12.2	
Dimel, Winston	13	28	90	4	86	3.1	6	12	6.6	
Warmack, Dalvin	9	12	64	0	64	5.3	0	22	7.1	
Gronkowski, Glenn	13	11	49	4	45	4.1	1	11	3.5	
Delton, Alex	2	4	18	0	18	4.5	0	8	9.0	
Heath, Dominique	13	3	17	0	17	5.7	0	8	1.3	
Ertz, Jesse	1	1	5	0	5	5.0	0	5	5.0	
TEAM	7	5	0	7	-7	-1.4	0	0	-1.0	
Total	13	531	2388	338	2050	3.9	29	35	157.7	
Opponents	13	491	2534	367	2167	4.4	25	86	166.7	

TFAM STATISTICS

IEAM STATISTICS	KANSAS STATE	OPPONENTS
SCORING	389	409
Points Per Game	29.9	31.5
Points Off Turnovers	58	70
FIRST DOWNS	240	293
Rushing	116	118
Passing	99	167
Penalty	25	8
RUSHING YARDAGE	2050	2167
Yards gained rushing	2388	2534
Yards lost rushing	338	367
Rushing Attempts	531	491
Average Per Rush	3.9	4.4
Average Per Game	157.7	166.7
TDs Rushing	29	25
PASSING YARDAGE	2288	3712
Comp-Att-Int	162-345-13	290-451-5
Average Per Pass	102-343-13	290-451-5
	14.1	12.8
Average Per Catch Average Per Game	176.0	285.5
	1/6.0	
TDs Passing		25
TOTAL OFFENSE	4338	5879
Total Plays	876	942
Average Per Play	5.0	6.2
Average Per Game	333.7	452.2
KICK RETURNS: #-Yards	50-1268	56-1011
PUNT RETURNS: #-Yards	24-167	19-127
INT RETURNS: #-Yards	5-2	13-162
KICK RETURN AVERAGE	25.4	18.1
PUNT RETURN AVERAGE	7.0	6.7
INT RETURN AVERAGE	0.4	12.5
FUMBLES-LOST	13-6	23-11
PENALTIES-Yards	66-505	76-696
Average Per Game	38.8	53.5
PUNTS-Yards	71-2966	62-2376
Average Per Punt	41.8	38.3
Net punt average	37.5	34.0
KICKOFFS-Yards	75-4365	76-4327
Average Per Kick	58.2	56.9
Net kick average	39.7	32.4
TIME OF POSSESSION/Game	32:08	27:52
3RD-DOWN Conversions	70/179	82/188
3rd-Down Pct	39%	44%
4TH-DOWN Conversions	8/15	9/22
4th-Down Pct	53%	41%
SACKS BY-Yards	38-214	35-222
TOUCHDOWNS SCORED	48	52
FIELD GOALS-ATTEMPTS	19-21	16-23
ON-SIDE KICKS	1-2	1-1
RED-ZONE SCORES	(52-55) 95%	(44-52) 85%
RED-ZONE TOUCHDOWNS	(35-55) 64%	(34-52) 65%
PAT-ATTEMPTS	(44-44) 100%	(47-48) 98%
ATTENDANCE	371698	253000
Games/Avg Per Game	7/53100	5/50600
Neutral Site Games	7,33100	1/61136
		1/01100
SCORE BY QUARTERS 1S	T 2ND 3RD	ATH (OT) TOTAL

SCORE BY QUARTERS	1ST	2ND	3RD	4TH (OT)	TOTAL
Kansas State	90	109	63	111 (16)	389
Opponents	114	122	67	96 (10)	409

PASSING

PLAYER	G	EFFIC.	CMP-ATT-INT	PCT.	YARDS	TD	LG	AVG/G	
Hubener, Joe	13	107.28	131-275-10	47.6	1837	9	72	141.3	
Cook, Kody	13	113.25	30-66-3	45.5	447	4	77	34.4	
Gronkowski, Glenn	13	231.80	1-2-0	50.0	4	1	4	0.3	
Davidson, Zach	1	0.00	0-1-0	0.0	0	0	0	0.0	
Total	13	108.52	162-345-13	47.0	2288	14	77	176.0	
Opponents	13	149.51	290-451-5	64.3	3712	25	81	285.5	

RECEIVING

IVEOFIA								
PLAYER	G	NO	YDS	AVG	TD	LONG	AVG/G	
Burton, Deante	13	38	510	13.4	4	77	39.2	
Heath, Dominique	13	28	313	11.2	3	43	24.1	
Cook, Kody	13	27	412	15.3	3	35	31.7	
Klein, Kyle	11	19	288	15.2	1	35	26.2	
Davis, Andre	9	12	166	13.8	0	42	18.4	
Jones, Charles	13	12	139	11.6	0	72	10.7	
Dimel, Winston	13	8	261	32.6	2	53	20.1	
Reuter, Zach	11	6	47	7.8	0	12	4.3	
Gronkowski, Glenn	13	5	76	15.2	1	31	5.8	
West, Steven	6	3	42	14.0	0	27	7.0	
Warmack, Dalvin	9	2	27	13.5	0	16	3.0	
Weber, Stanton	12	1	4	4.0	0	4	0.3	
Silmon, Justin	13	1	3	3.0	0	3	0.2	
Total	13	162	2288	14.1	14	77	176.0	
Opponents	13	290	3712	12.8	25	81	285.5	

TOTAL OFFENSE

PLAYER	G	PLAYS	RUSH	PASS	TOTAL	AVG/G	
Hubener, Joe	13	455	613	1837	2450	188.5	
Jones, Charles	13	142	696	0	696	53.5	
Cook, Kody	13	133	158	447	605	46.5	
Silmon, Justin	13	78	355	0	355	27.3	
Dimel, Winston	13	28	86	0	86	6.6	
Warmack, Dalvin	9	12	64	0	64	7.1	
Gronkowski, Glenn	13	13	45	4	49	3.8	
Delton, Alex	2	4	18	0	18	9.0	
Heath, Dominique	13	3	17	0	17	1.3	
Ertz, Jesse	1	1	5	0	5	5.0	
TEAM	7	6	-7	0	-7	-1.0	
Total	13	876	2050	2288	4338	333.7	
Opponents	13	942	2167	3712	5879	452.2	

2015 STATISTICSOVERALL: 6-7 (HOME: 4-3, ROAD: 2-3, NEUTRAL: 0-1) | BIG 12 CONFERENCE: 3-6 (HOME: 2-3, ROAD: 1-3, NEUTRAL: 0-0)

SCORING

••••										
					PATs					
PLAYER	TD	FGS	KICK	RUSH	RCV	PASS	DXP	SAF	PTS	
Hubener, Joe	13	0-0	0-0	0-0	0	0-3	0	0	78	
Cantele, Jack	0	12-14	29-29	0-0	0	0-0	0	0	65	
Dimel, Winston	8	0-0	0-0	0-0	0	0-0	0	0	48	
McCrane, Matthew	0	7-7	15-15	0-0	0	0-0	0	0	36	
Jones, Charles	5	0-0	0-0	0-1	0	0-0	0	0	30	
Cook, Kody	5	0-0	0-0	0-0	0	0-0	0	0	30	
Burns, Morgan	5	0-0	0-0	0-0	0	0-0	0	0	30	
Burton, Deante	4	0-0	0-0	0-0	0	0-0	0	0	24	
Heath, Dominique	3	0-0	0-0	0-0	0	0-0	0	0	18	
Gronkowski, Glenn	2	0-0	0-0	0-0	0	0-0	0	0	12	
Silmon, Justin	2	0-0	0-0	0-0	0	0-0	0	0	12	
Klein, Kyle	1	0-0	0-0	0-0	0	0-0	0	0	6	
Total	48	19-21	44-44	0-1	0	0-3	0	0	389	
Opponents	52	16-23	47-48	0-1	1	1-3	0	0	409	

PUNT RETURNS

PLAYER	NO NO	YDS	AVG	TD	LONG	
	NU		AVU	עו		
Heath, Dominique	21	152	7.2	0	58	
Davis, Andre	2	0	0.0	0	0	
Sizelove, Sam	1	15	15.0	0	0	
Burns, Morgan	0	0	0.0	1	0	
Total	24	167	7.0	1	58	
Opponents	19	127	6.7	0	46	

KICKOFF RETURNS

PLAYER	NO	YDS	AVG	TD	LONG	
Burns, Morgan	34	1138	33.5	4	100	
Heath, Dominique	4	46	11.5	0	18	
Couchman, Colborn	3	15	5.0	0	12	
Wood, Tanner	2	11	5.5	0	8	
Dimel, Winston	2	14	7.0	0	7	
Warmack, Dalvin	2	34	17.0	0	22	
Root, Landon	1	-1	-1.0	0	0	
Davis, Andre	1	6	6.0	0	6	
Davis, Will	1	5	5.0	0	5	
Total	50	1268	25.4	4	100	
Opponents	56	1011	18.1	0	68	

INTERCEPTIONS

	110110					
PLAYER	NO	YDS	AVG	TD	LONG	
Lee, Elijah	3	2	0.7	0	2	
Davis, Will	1	0	0.0	0	0	
Burns, Morgan	1	0	0.0	0	0	
Total	5	2	0.4	0	2	
Opponents	13	162	12.5	2	60	

FUMBLE RETURNS

IOMPLL		•				
PLAYER	NO	YDS	AVG	TD	LONG	
McDaniel, D.	1	9	9.0	0	9	
Total	1	9	9.0	0	9	
Opponents	1	1	1.0	0	2	

ALL-PURPOSE YARDAGE

/\ I U \\	00=	171111	/ LO =						
PLAYER	G	RUSH	REC	PR	KOR	IR	TOT	AVG/G	
Burns, Morgan	12	0	0	0	1138	0	1138	94.8	
Jones, Charles	13	696	139	0	0	0	835	64.2	
Hubener, Joe	13	613	0	0	0	0	613	47.2	
Cook, Kody	13	158	412	0	0	0	570	43.8	
Heath, Dominique	13	17	313	152	46	0	533	41.0	
Burton, Deante	13	0	510	0	0	0	510	39.2	
Dimel, Winston	13	86	261	0	14	0	361	27.8	
Silmon, Justin	13	355	3	0	0	0	358	27.5	
Klein, Kyle	11	0	288	0	0	0	288	26.2	
Davis, Andre	9	0	166	0	6	0	172	19.1	
Warmack, Dalvin	9	64	27	0	34	0	125	13.9	
Gronkowski, Glenn	13	45	76	0	0	0	121	9.3	
Reuter, Zach	11	0	47	0	0	0	47	4.3	
West, Steven	6	0	42	0	0	0	42	7.0	
Delton, Alex	2	18	0	0	0	0	18	9.0	
Sizelove, Sam	13	0	0	15	0	0	15	1.2	
Couchman, Colborn	10	0	0	0	15	0	15	1.5	
Wood, Tanner	13	0	0	0	11	0	11	0.8	
Davis, Will	13	0	0	0	5	0	5	0.4	
Ertz, Jesse	1	5	0	0	0	0	5	5.0	
Weber, Stanton	12	0	4	0	0	0	4	0.3	
Lee, Elijah	13	0	0	0	0	2	2	0.2	
Root, Landon	1	0	0	0	-1	0	-1	-1.0	
TEAM	7	-7	0	0	0	0	-7	-1.0	
Total	13	2050	2288	167	1268	2	5780	444.6	
Opponents	13	2167	3712	127	1011	162	7179	552.2	

PUNTING

PLAYER	NO	YDS	AVG	LONG	TB	FC	120	BLKD	
Walsh, Nick	67	2788	41.6	63	8	25	15	0	
Lochbihler, Mitch	4	178	44.5	50	1	2	2	0	
Total	71	2966	41.8	63	9	27	17	0	
Opponents	62	2376	38.3	62	5	7	17	2	

FIELD GOAL SEQUENCE

GAME	KANSAS STATE	OPPONENTS	
South Dakota	(23),(28)	55,42	
UTSA	(29),(27),(21)	(51)	
Louisiana Tech	(33),(38),(20),(44)	33,(25),(39),(45),(32)	
Oklahoma State	43	(37)	
TCU	(37)	(50)	
Oklahoma	32	(20),(19)	
Texas	(36)	(28)	
Baylor	(36)	(39),41	
Texas Tech	(43)	51,(48)	
Iowa State	(42)	_	
Kansas	(33)	_	
West Virginia	(40)	(45),44,(19),(28)	
Arkansas	(36),(21),(32)	(26),46	
() - Made			

KICKOFFS

PLAYER	NO	YDS	AVG	TB	OB	RETN	NET	YDLN
Patterson, Ian	65	3928	60.4	15	1			
Cantele, Jack	7	276	39.4	0	0			
Wilson, Dillon	2	116	58.0	0	0			
McCrane, Matthew	1	45	45.0	0	0			
Total	75	4365	58.2	15	1	1011	39.7	25
Opponents	76	4327	56.9	24	1	1268	32.4	32

2015 STATISTICSOVERALL: 6-7 (HOME: 4-3, ROAD: 2-3, NEUTRAL: 0-1) | BIG 12 CONFERENCE: 3-6 (HOME: 2-3, ROAD: 1-3, NEUTRAL: 0-0)

GAME-BY-GAME PASSING

JOE HUBENER	Comp	Att	Int	Pct	Yards	TD	Long	Sack	Yds	Effic.
South Dakota	9	18	0	50.0	147	1	43	0	0	136.93
UTSA	12	23	0	52.2	243	0	53	2	10	140.92
Louisiana Tech	15	26	0	57.7	195	3	31	1	8	158.77
Oklahoma State	3	9	1	33.3	85	0	72	1	14	90.44
TCU	13	33	1	39.4	157	0	25	2	15	73.30
Oklahoma	4	14	2	28.6	39	0	31	2	12	23.40
Texas	10	22	1	45.5	97	1	16	4	32	88.40
Baylor	12	21	1	57.1	151	1	46	1	15	123.73
Texas Tech	19	41	1	46.3	289	2	35	2	11	116.77
Iowa State	18	31	0	58.1	216	1	42	3	10	127.24
Kansas	10	17	0	58.8	133	0	44	2	13	124.54
West Virginia	6	19	2	31.6	85	0	28	1	7	48.11
Arkansas	0	1	1	0.0	0	0	0	0	0	-200.0
TOTALS	131	275	10	47.6	1,837	9	72	21	147	107.28



KODY COOK	Comp	Att	Int	Pct	Yards	TD	Long	Sack	Yds	Effic.
South Dakota	0	0	0	0.0	0	0	0	0	0	0.00
UTSA	0	0	0	0.0	0	0	0	0	0	0.00
Louisiana Tech	0	0	0	0.0	0	0	0	0	0	0.00
Oklahoma State	10	16	0	62.5	122	2	36	4	22	167.80
TCU	0	0	0	0.0	0	0	0	0	0	0.00
Oklahoma	1	8	1	12.5	6	0	6	4	19	-6.20
Texas	1	2	0	50.0	10	0	10	1	1	92.0
Baylor	1	2	1	50.0	21	0	21	0	0	38.20
Texas Tech	0	0	0	0.0	0	0	0	0	0	0.00
Iowa State	0	0	0	0.0	0	0	0	0	0	0.00
Kansas	1	2	1	50.0	4	0	4	0	0	-33.20
West Virginia	4	12	0	33.3	121	1	77	2	15	145.53
Arkansas	12	24	0	50.0	163	1	48	2	14	120.80
TOTALS	30	66	3	45.5	447	4	77	13	71	113.25



GAME-BY-GAME RUSHING (NO-YDS/TDs)

PLAYER	NO-YDS/TDs	USD	UTSA	LT	USO	TCU	0U	UT	BU	TTU	ISU	KU	WVU	AR
Jones, Charles	142-696/5	10-43/0	7-11/0	7-33/1	-	13-75/2	5-18/0	18-112/0	16-76/0	18-99/0	15-65/2	13-70/0	14-44/0	6-40/0
Hubener, Joe	180-613/13	9-38/0	17-58/1	8-9/0	4-8/1	26-111/4	9-16/0	15-18/0	29-153/2	14-9/3	20-90/0	17-88/2	12-15/0	
Simon, Justin	78-355/2	6-51/0	6-40/1	24-119/0	15-50/1	6-22/0	3-3/0	22/0	2-28/0	1-14/0	3-5/0	6-18/0	3-5/0	1-2/0
Cook, Kody	67-158/2	-	-	-	21-87/1	-	11-19/0	23/0	-	-	1-3/0	11/0	19-34/1	12-19/0
Dimel, Winston	28-86/6	8-29/2	8-18/1	3-1/0	-	-	2-2/0	-	-	1-1/0	-	5-25/2	-	1-10/1
Warmack, D.	12-64/0	-	5-40/0	DNP	-	-	-	-	DNP	DNP	DNP	4-16/0	1-0/0	2-8/0
Gronkowski, G.	11-45/1	2-16/0	_	2-4/0	14/0	1-6/0	1-7/0	_	1-1/0	_	1-5/0	2-10/1	_	_
Delton, Alex	4-18/0	3-10/0	1-8/0	2-4/0	DNP	DNP	DNP	DNP	DNP	DNP	DNP	DNP	DNP	DNP
Heath, D.	3-17/0	-	-	-	1-3/0	2-14/0	-	-	-	-	-	-	-	_
Ertz, Joe	1-5/0	1-5/0	DNP	DNP	DNP	DNP	DNP	DNP	DNP	DNP	DNP	DNP	DNP	DNP
TOTALS	531-2,050/29	41-189/2	44-175/3	45-165/1	42-144/3	48-228/6	31-65/0	37-135/0	48-258/0	34-123/3	41-165/2	49-226/5	49-98/1	22-79/1

$\sim \Lambda$	ME 0	OV C	ΛN	4 C I	DE	CEI	WIL	יתו	(NO-YDS/TDs)
L-Δ	IVI F - F	1 Y - L 7/	ΔИ	4F I	KF	L.FI	VII	117	(NO VDC/TDc)

PLAYER	NO-YDS/TDs	USD	UTSA	LT	OSU	TCU	OU	UT	BU	TTU	ISU	KU	WVU	AR
Burton, Deante	38-510/4	2-35/1	1-31/0	5-58/0	2-33/1	5-65/0	_	5-39/0	2-17/1	2-17/0	2-31/0	3-16/0	5-135/1	4-33/0
Cook, Kody	27-412/3	2-41/0	2-34/0	4-73/2	_	-	2-38/0	-	6-71/0	2-39/0	5-68/1	3-33/0	1-15/0	_
Heath, D.	28-313/3	3-54/0	3-25/0	2-42/1	3-49/0	3-26/0	14/0	2-23/1	1-3/0	4-49/1	5-31/0	_	_	1-15/0
Klein, Kyle	19-288/1	2-17/0	_	DNP	3-36/0	4-57/0	1-5/0	1-12/0	_	6-131/1	_	DNP	1-17/0	1-13/0
Dimel, Winston	8-261/2	-	2-80/0	_	_	-	_	-	2-58/0	_	1-4/1	1-44/0	1-27/0	1-48/1
Davis, Andre	12-166/0	DNP	4-73/0	_	2-7/0	DNP	1-6/0	2-17/0	DNP	DNP	1-42/0	1-8/0	1-13/0	_
Jones, Charles	12-139/0	-	-	2-10/0	1-72/0	-	_	-	2-23/0	2-7/0	4-28/0	_	11/0	_
Gronkowski, G.	5-76/1	_	-	1-9/0	1-4/1	-	_	1-16/0	_	_	1-16/0	1-31/0	_	-
Reuter, Zach	6-47/0	DNP	_	_	_	1-9/0	_	-	DNP	1-10/0	_	1-1/0	_	3-27/0
West, Steven	3-42/0	_	DNP	DNP	1-6/0	DNP	_	DNP	DNP	2-36/0	_	_	DNP	DNP
Warmack, D.	2-27/0	_	-	DNP	_	_	_	_	DNP	DNP	DNP	_	_	2-27/0
Weber, Stanton	1-7/0	-	DNP	_	_	-	_	-	_	_	_	1-4/0	_	_
Silmon, Justin	1-3/0	_	-	1-3/0	_	_	_	_	_	_	_	_	_	_
2 IATOT	162-2 288/14	9_147/1	12-243/0	15_195/3	13-207/2	13_157/0	5_45/0	11_107/1	13-172/1	19-289/2	19-220/2	11_137/0	10-206/1	12-163/1

2015 STATISTICS

OVERALL: 6-7 (HOME: 4-3, ROAD: 2-3, NEUTRAL: 0-1) | BIG 12 CONFERENCE: 3-6 (HOME: 2-3, ROAD: 1-3, NEUTRAL: 0-0)

DEFENSIVE ST PLAYER	GP	SOLO	AST	TOTAL	TFL-YDS	SACKS-YDS	INT-YDS	PBU	QBH	FR	FF	BLK	SA
Lee, Elijah	13	66	14	80	7.5-41	5.0-34	3-2	1	QDII	2-0	1	DEN	VA
Moore, Charmeachealle	12	47	8	55	5.5-19	3.0-15		1	•	1-0	1	•	•
Starks, Donnie	13	44	11	55	2.0-7	1.0-3	•	4	•			•	•
Davis, Will	13	39	15	54	0.5-2	0.5-2	1-0	2	•	1-0	•	•	•
Newlan, Sean	13	47	5	52	1.0-1	0.5-2	1-0		•		1	•	•
Prewett, Kaleb	8	42	7	49	1.0-7	1.0-7	•	1	•	•	1	•	•
Jackson, Nate	10	38	9	47	1.0-7	1.0-7	•	6	•	•	•	•	•
Geary, Will	12	34	11	45	6.5-20	3.5-15	•	- 0	•	1-0	2	•	•
Britz, Travis	13	32	9	41	11.0-40	4.0-24	•	2	•	1-0		•	•
Adams, Kendall	12	34	7	41	3.5-23	1.0-7	•		•	•	•	•	•
Burns, Morgan	12	33	5	38	1.0-13	1.0-/	1-0	10	•	•	1	1	•
Willis, Jordan	13	29	7	36	15.5-63	9.5-48	1-0	3	•	1-0	4	1	•
Wood, Tanner	13	25	9	34	4.0-17	2.0-13	•	1	•			1	
Bryant, Marguel	13	25	7	32	6.5-40	5.5-34	-	1	•	•	1	1	•
Shelley, Duke	8	28		28	1.0-3	J.J ⁻ J4	•	7	•	1-0	1	1	•
McDaniel, Danzel	4	16	2	18	1.0-3	•	•	1	•	1-9	•	•	•
Sizelove, Sam	13	11	4	15	0.5-0		•	1	•	1-9	1	1	•
Couchman, Colborn	10	9	2	11	0.5-0	•	•	•	•		1	1	•
Moore, Colby	9	7	1	8			•		•	•	•	•	•
Kirby, Jayd	11	6	2	8			<u> </u>		•	1-0	•	•	
Tanking, Trent	8	 5	2			•	•	•	•	1-0	•		
Weber, Stanton	12			7		•	•	•	•	1-0	1		
Mack, Jesse	5	5	•	5		•	•	1	•	1-0	1		
Mack, Jesse Barnett, Dante	1	4	1	5		•	•	1	•	•	•		
Seiwert, Matt	13	2	2	4			<u> </u>	2	•	•	•	•	
Sexton, Collin	13	4		4		•	•		•	•	•	•	
Barry, Brogan	5	3	1	4		•	•	•	•	•	•	•	
	2	4	1	4	1.0-6	1.0-6	•	•	•	•	•	•	•
Settles, Craig Patterson, Ian	13	2	1		1.0-0	1.0-0	•	•	•	•	•		
Patterson, ian Thompson, Logan	13 5	2	1	3			•		•			•	•
Reuter, Zach	11	3	1	3		•	•	•	•	•	•		
Reuter, Zacri Clark, Davis	5	2	<u> </u>	3	2.5-6	0.5-3	•	•	•	•	•	•	•
Mack, Ryan	12	1	2	3	2.0-0	0.0-0	•	•	•	•	•		
Cook, Kody	13	2		2		•	•	•	•	•	•		
Cook, Rody Converse, Dalton	13	1	1	2			<u> </u>		•	•	•	•	
Valentine, Dayton	11	2	1	2		•	•	•	•	•	•		
Hood, Demonte	9	1	1	2	0.5-3	0.5-3	•	•	•	•	•		
Burton, Deante	13	2	1	2	1.0-6	0.0-3	•	•	•	•	•	•	•
	13	2	•	2	1.0-6		•	•	•	•	•	•	•
Walsh, Nick	2	21		<u>Z</u>			•	•	•	•			
Copeland, Myles			•		•		•	•	•	•	•		
Kupersmith, Jordan	3	1		1			•		•	•	•		
Jones, Charles	13	1	•	1	•		•	•	•	•	•		
Total	13	669	148	817	72-317	38-214	5-2	42		11-9	13	4	
Total	13	009	148	911	12-311	30-214	J-Z	42	•	11-9	13	4	

SPECIAL TEAMS TACKLES

Opponents.....

610

136

746

86.0-330

PLAYER	TOTAL	КО	PUNT	PLAYER	TOTAL	КО	PUNT
Couchman, Colborn	10	9	1	Reuter, Zach	2	2	0
Kirby, Jayd	8	8	0	Sizelove, Same	2	2	0
Newlan, Sean	8	6	2	Valentine, Dayton	2	0	2
Moore, Colby	8	4	4	Converse, Dalton	2	0	2
Tanking, Trent	7	5	2	Lee, Elijah	2	0	2
Weber, Stanton	7	5	2	Walsh, Nick	2	0	2
Barry, Brogan	4	4	0	Barry, Brogan	1	1	0
Sexton, Collin	4	4	0	Cook, Kody	1	1	0
Davis, Will	3	3	0	Copeland, Myles	1	1	0
Patterson, Ian	3	3	0	Burns, Morgan	1	0	1
Thompson, Logan	3	3	0	TOTALS	84	62	22
Mack, Ryan	3	1	2				

35-222

13-162

GAME-BY	-GAME	TACKL	ES	The same										
PLAYER	UT-AT-TT	USD	UTSA	LT	OSU	TCU	OU	UT	BU	TTU	ISU	KU	WVU	AR
Lee, Elijah	66-14-80	3-3-6	1-1-2	10-2-12	2-5-7	3-0-3	1-0-1	8-0-8	8-0-8	10-1-11	4-0-4	6-2-8	5-0-5	5-0-5
Moore, C.	47-8-55	3-0-3		_	DNP	_	2-0-2	1-1-2	2-0-2	1-2-3	10-0-10	4-2-6	16-1-17	8-2-10
Starks, Donnie	44-11-55	2-1-3	4-3-7	3-1-4	6-5-11	5-0-5	2-0-2	4-0-4	4-0-4	2-1-3	2-0-2	4-0-4	4-0-4	2-0-2
Davis, Will	39-15-54	3-0-3	4-5-9	6-0-6	2-1-3	2-1-3	5-2-7	5-3-8	2-2-4	3-1-4	1-0-1	2-0-2	1-0-1	3-0-3
Newlan, Sean	47-5-52	1-0-1	2-0-2	-	1-1-2	5-0-5	14-0-14	6-0-6	9-0-9	6-2-8	-	0-1-1	_	3-1-4
Prewett, Kaleb	42-7-49	5-0-5	2-2-4	5-0-5	6-3-9	3-0-3	6-0-6	DNP	5-0-5	10-2-12	DNP	DNP	DNP	DNP
Jackson, Nate	38-9-47	1-0-1	3-4-7	5-1-6	2-2-4	3-0-3	3-0-3	DNP	DNP	DNP	1-0-1	4-0-4	9-0-9	6-2-8
Geary, Will	34-11-45	1-0-1	1-5-6	5-1-6	4-0-4	2-0-2	6-2-8	1-1-2	3-0-3	5-0-5	4-1-5	1-0-1	1-1-2	DNP
Britz, Travis	32-9-41	3-1-4	2-2-4	2-0-2	3-0-3	1-1-2	-	6-3-9	3-1-4	-	3-1-4	2-0-2	2-0-2	5-0-5
Adams, Kendall	34-7-41	2-0-2	-	-	-	DNP	1-1-2	4-3-7	-	-	11-1-12	5-1-6	6-0-6	5-1-6
Burns, Morgan	33-5-38	3-0-3	-	4-1-5	5-1-6	DNP	3-0-3	2-0-2	2-0-2	3-1-4	3-0-3	4-0-4	2-0-2	2-2-4
Willis, Jordan	29-7-36	1-1-2	2-1-3	5-1-6	2-1-3	1-0-1	1-1-2	2-0-2	2-0-2	1-0-1	3-1-4	4-0-4	_	5-0-5
Wood, Tanner	25-9-34	2-1-3	0-1-1	2-0-2	-	2-0-2	5-1-6	4-1-5	0-1-1	3-2-5	2-0-2	3-1-4	2-1-3	-
Bryant, Marquel	25-7-32	3-2-5	1-0-1	2-0-2	2-0-2	-	1-1-2	2-2-4	2-0-2	4-1-5	3-0-3	2-0-2	2-1-3	1-1-2
Shelley, Duke	28-0-28	DNP	DNP	DNP	DNP	1-0-1	6-0-6	2-0-2	5-0-5	7-0-7	3-0-3	3-0-3	1-0-1	DNP
McDaniel, Danze	16-2-18	DNP	6-0-6	3-1-4	6-1-7	1-0-1	DNP	DNP	DNP	DNP	DNP	DNP	DNP	DNP
Sizelove, Sam	11-4-15	_	1-0-1	2-0-2	1-2-3	1-0-1	6-2-8	-	-	-	-	-	_	-
Couchman, C.	9-2-11	3-0-3	3-1-4	-	0-1-1	-	-	-	1-0-1	1-0-1	1-0-1	DNP	DNP	DNP
Moore, Colby	7-1-8	DNP	DNP	DNP	DNP	-	-	3-0-3	-	1-0-1	-	2-1-3	1-0-1	-
Weber, Stanton	7-0-7	1-0-1	DNP	-	1-0-1	1-0-1	_	_	1-0-1	_	_	1-0-1	_	2-0-2
Kirby, Jayd	5-2-7	DNP	1-2-3	-	-	1-0-1	DNP	1-0-1	1-0-1	_	-	1-0-1	DNP	1-0-1
Tanking, Trent	5-2-7	1-0-1	0-1-1	-	DNP	DNP	DNP	DNP	DNP	-	1-0-1	-	2-0-2	1-1-2
Mack, Jesse	5-0-5	1-0-1	2-0-2	DNP	DNP	2-0-2	-	DNP	DNP	DNP	DNP	-	DNP	DNP
Barnett, Dante	4-1-5	4-1-5	DNP	DNP	DNP	DNP	DNP	DNP	DNP	DNP	DNP	DNP	DNP	DNP
Settles, Craig	4-0-4	DNP	DNP	DNP	DNP	DNP	DNP	DNP	DNP	DNP	DNP	1-0-1	DNP	3-0-3
Sexton, Collin	4-0-4	1-0-1	-	_	-	2-0-2	_	-	-	_	-	1-0-1	_	
Barry, Brogan	3-1-4	1-0-1	0-1-1	2-0-2	_	DNP	DNP	DNP	DNP	DNP	DNP	-	DNP	DNP
Seiwert, Matt	2-2-4	_	2-0-2	_	_	-	_	_	_	0-1-1	-	_	_	0-1-1

CAME	-BY-GA	MET	LVCKI	ЕC	ΕΛD	1000
GAIVIE-	-BY-GA		IAUNL	.E3	FUK	LU33

UAIVIL-DI	-UAIVIL	IAUNL	<u>LO I UN</u>	LUJJ										
PLAYER	TFL-YDS	USD	UTSA	LT	OSU	TCU	OU	UT	BU	TTU	ISU	KU	WVU	AR
Willis, Jordan	15.5-63	-	2.0-5	3.5-23	1.0-6	-	1.0-2	1.0-1	_	-	2.5-5	2.0-11	0.5-1	2.0-9
Britz, Travis	11.0-40	1.0-3	2.0-11	_	1.0-3	-	_	4.0-9	1.0-6	-	_	1.0-1	1.0-7	_
Lee, Elijah	7.5-41	-	_	3.0-12	_	1.0-2	_	1.0-5	-	1.0-14	_	1.5-8	_	-
Bryant, Marquel	6.5-40	1.0-10	1.0-7	-	1.0-7	-	_	1.0-6	_	0.5-4	1.0-5	_	1.0-1	_
Geary, Will	6.5-20	_	_	1.5-5	1.0-2	-	3.0-11	-	_	-	0.5-1	_	0.5-1	DNP
Moore, C.	5.5-19	_	_	-	DNP	-	_	-	_	-	1.0-1	0.5-0	4.0-18	_
Wood, Tanner	4.0-17	1.0-7	_	-	_	-	1.5-3	-	0.5-2	0.5-4	_	0.5-1	_	_
Adams, Kendall	3.5-23	-	_	-	_	DNP	_	-	-	-	1.0-7	1.5-12	_	1.0-4
Starks, Donnie	2.0-7	-	_	-	_	-	_	-	1.0-3	-	1.0-4	_	_	_
Clark, Davis	2.0-6	2.0-3	0.5-3	DNP	DNP	DNP	DNP	DNP	DNP	DNP	DNP	_	_	_
Burns, Morgan	1.0-13	-	_	-	_	DNP	-	-	_	-	_	1.0-13	_	-
Prewett, Kaleb	1.0-7	_	_	-	_	-	1.0-7	DNP	_	-	DNP	DNP	DNP	DNP
Settles, Craig	1.0-6	DNP	DNP	DNP	DNP	DNP	DNP	DNP	DNP	DNP	DNP	1.0-6	DNP	-
Burton, Deante	1.0-6	-	1.0-6	-	_	-	-	-	_	-	_	_	_	-
Shelley, Duke	1.0-3	DNP	DNP	DNP	DNP	_	_	1.0-3	_	-	_	_	_	DNP
Newlan, Sean	1.0-1	-	-	_	-	-	1.0-1	-	-	-	-	_	-	-
Hood, Demonte	0.5-3	-	0.5-3	-	_	DNP	-	-	_	-	_	DNP	DNP	DNP
Davis, Will	0.5-2	-	-	_	-	-	-	-	0.5-2	-	-	_	-	-
Sizelove, Sam	0.5-0	-	-	_	_	-	0.5-0	-	-	-	-	_	-	-
TOTALS	72 0-317	5 0-23	7 0-35	8 0-40	4 0-18	1 0-2	8 0-24	8 0-24	3 0-13	2 0-22	7 0-23	9 0-52	7 0-28	3 0-13

GAME-BY-GAME SACKS

PLAYER	SKS-YDS	USD	UTSA	LT	USO	TCU	OU	UT	BU	TTU	ISU	KU	WVU	AR
Willis, Jordan	9.5-48	-	_	3.5-23	-	-	-	-	_	_	2.0-5	2.0-11	-	2.0-9
Bryant, Marquel	5.5-34	1.0-10	1.0-7	-	1.0-7	-	_	-	_	0.5-4	1.0-5	-	1.0-1	-
Lee, Elijah	5.0-34	-	_	2.0-8	-	-	_	1.0-5	_	1.0-14	_	1.0-7	-	_
Britz, Travis	4.0-24	-	2.0-11	-	-	-	-	-	1.0-6	-	_	-	1.0-7	-
Geary, Will	3.5-15	-	_	0.5-4	1.0-2	-	2.0-9	-	_	-	_	-	-	DNP
Moore, C.	3.0-15	_	_	-	DNP	_	_	_	_	_	1.0-1	-	2.0-14	_
Wood, Tanner	2.0-13	1.0-7	_	-	-	-	-	-	0.5-2	0.5-4	_	-	-	_
Adams, Kendall	1.0-7	-	_	-	-	DNP	-	-	_	-	1.0-7	-	-	_
Prewett, Kaleb	1.0-7	-	_	-	-	-	1.0-7	DNP	-	-	DNP	DNP	DNP	DNP
Settles, Craig	1.0-6	DNP	DNP	DNP	DNP	DNP	DNP	DNP	DNP	DNP	DNP	1.0-6	DNP	_
Starks, Donnie	1.0-3	-	_	-	-	-	-	-	1.0-3	_	_	-	-	_
Clark, Davis	0.5-3	-	0.5-3	DNP	DNP	DNP	DNP	DNP	DNP	DNP	DNP	-	-	-
Hood, Demonte	0.5-3	-	0.5-3	-	-	DNP	-	-	_	-	_	DNP	DNP	DNP
Davis, Will	0.5-2	-	_	-	-	-	-	-	0.5-2	-	-	-	-	-
TOTALS	38.0-214	2.0-17	4.0-24	6.0-35	2.0-9	0.0-0	3.0-16	1.0-5	3.0-13	2.0-22	5.0-18	4.0-24	4.0-22	2.0-9

GAME-BY	-GAN	IE S	UN	IM.	ARIES																	
	Final	Sco	re By	Qua	rter	777	First I	Down	S	ı	Rushir	ıg	Pa	ssing		Total (Offense	Punting	Fumbles	Penalty	Third	Total
GAME	Score	1	2	3	4 (OT)	Ru	Pa	Pn	Tot	Att	Yds	TD	C-A-I	Yds	TD	Att	Yds	No-Avg	No-Lost	No-Yds	Downs	ToP
South Dakota	0	0	0	0	0	6	9	1	16	36	61	0	18-30-0	205	0	66	266	6-37.3	2-1	2-11	8-18	30:45
K-State	34	7	17	3	7	10	6	0	16	41	189	2	9-18-0	147	1	59	336	4-44.8	2-1	8-70	5-12	29:15
K-State	30	0	7	6	17	9	10	3	22	44	175	3	12-23-0	243	0	67	418	4-36.8	1-0	9-85	7-14	35:05
UTSA	3	3	0	0	0	3	9	2	14	25	37	0	23-37-0	192	0	62	229	8-39.6	0-0	12-92	3-14	24:55
Louisiana Tech	33	0	10	3	10 (10)	12	11	0	23	38	137	2	30-51-0	314	1	89	451	5-45.4	3-2	6-41	4-18	28:26
K-State	39	3	3	7	10 (16)	8	8	1	17	45	165	1	15-26-0	195	3	71	360	6-41.3	3-1	4-35	6-16	31:34
K-State	34	14	14	0	6	9	8	5	22	42	144	3	13-25-1	207	2	67	351	6-47.5	0-0	9-54	4-11	34:33
Oklahome State	e 36	7	13	6	10	2	23	1	26	27	49	1	35-56-1	441	4	83	490	4-37.5	1-1	8-95	9-15	25:27
TCU	52	14	3	14	21	7	13	2	22	23	242	4	20-30-2	301	2	53	543	3-33.0	1-0	11-81	5-9	20:15
K-State	45	7	28	0	10	14	8	6	28	48	228	6	13-33-1	157	0	81	385	5-43.6	1-1	3-35	8-14	39:45
Oklahoma	55	14	21	13	7	12	18	0	30	52	232	1	25-32-0	336	5	84	568	2-38.0	1-0	3-24	9-15	34:22
K-State	0	0	0	0	0	5	2	0	7	31	65	0	5-22-3	45	0	53	110	8-40.0	0-0	1-5	3-14	25:38
K-State	9	0	6	3	0	9	5	1	15	37	135	0	11-24-1	107	1	61	242	7-40.4	2-0	5-27	4-14	29:20
Texas	23	3	13	0	7	15	5	0	20	53	274	3	10-16-0	99	0	69	373	6-37.0	0-0	3-35	7-15	30:40
Baylor	31	14	7	7	3	5	14	1	20	34	103	1	23-33-0	419	3	67	522	4-27.8	1-0	11-119	5-14	21:59
K-State	24	7	0	3	14	15	6	1	22	48	258	2	13-23-2	172	1	71	430	3-35.7	2-1	7-39	4-11	38:01
K-State	44	7	14	7	16	6	11	2	19	34	123	3	19-42-1	289	2	76	412	7-43.1	1-1	7-55	7-17	30:44
Texas Tech	59	28	7	10	14	15	16	1	32	40	274	5	33-43-0	384	3	83	658	4-51.5	1-1	7-73	7-12	29:16
Iowa State	35	7	28	0	0	10	11	0	21	44	238	2	15-20-0	210	3	64	448	3-35.0	8-4	2-15	5-11	28:24
K-State	38	7	7	7	17	11	11	0	22	41	165	2	19-33-0	220	2	74	385	3-38.7	1-1	5-35	7-14	31:36
K-State	45	28	7	3	7	12	7	3	22	49	226	5	11-20-1	137	0	69	363	3-40.7	0-0	1-5	5-12	34:03
Kansas	14	7	0	0	7	7	10	0	17	35	100	0	19-35-1	215	2	70	315	6-26.2	3-1	6-50	8-17	25:57
West Virginia	23	3	10	7	3	8	14	0	22	42	166	1	19-42-0	281	1	84	447	10-45.4	1-1	3-40	6-20	24:16
K-State	24	0	3	14	7	6	7	2	15	49	98	1	10-31-2	206	1	80	304	11-42.4	0-0	3-35	7-20	35:44
K-State	23	10	3	10	0	2	10	1	13	22	79	1	12-25-1	163	1	47	242	4-43.2	0-0	4-25	3-10	22:30
Arkansas	45	14	10	7	14	16	14	0	30	42	254	5	20-26-1	315	1	68	569	1-39.0	1-0	2-20	6-10	37:30

GAME-BY-GAME OFFENSIVE STARTERS

WAITE DE	uniii Ci i	LINGIVE OIL	AIL I EILO								
Opponent	WR	LT	LG	С	RG	RT	TE	QB	WR	RB	FB
South Dakota	Burton	Whitehair	Johnson	Risner	Hayes	Kleinsorge	Small	Ertz	Cook	Dimel (fb)	Gronkowski
UTSA	Burton	Whitehair	Johnson	Risner	Hayes	Kleinsorge	Small	Hubener	Heath	Dimel (fb)	Gronkowski
Louisiana Tech	Burton	Whitehair	Johnson	Risner	Hayes	Kleinsorge	Davis (wr)	Hubener	Cook	Dimel (fb)	Gronkowski
Oklahoma State	Burton	Whitehair	Stiverson	Risner	Hayes	Kleinsorge	Cook (wr)	Hubener	Heath	Dimel (fb)	Gronkowski
TCU	Burton	Whitehair	Stiverson	Risner	Hayes	Kleinsroge	Klein (wr)	Hubener	Heath	Dimel (fb)	Gronkowski
Oklahoma	Burton	Whitehair	Stiverson	Risner	Hayes	Kleinsorge	Klein (wr)	Hubener	Cook	Dimel (fb)	Gronkowski
Texas	Burton	Whitehair	Stiverson	Risner	Hayes	Kleinsorge	Valentine	Hubener	Cook	Dimel (fb)	Gronkowski
Baylor	Burton	Whitehair	Johnson	Risner	Hayes	Kleinsorge	Klein (wr)	Hubener	Cook	Dimel (fb)	Gronkowski
Texas Tech	Burton	Whitehair	Stiverson	Risner	Hayes	Kleinsorge	Valentine	Hubener	Cook	Dimel (fb)	Gronkowski
Iowa State	Burton	Whitehair	Stiverson	Risner	Hayes	Kleinsorge	Valentine	Hubener	Heath	Dimel (fb)	Gronkowski
Kansas	Burton	Whitehair	Stiverson	Risner	Hayes	Kleinsorge	Small	Hubener	Cook	Dimel (fb)	Gronkowski
West Virginia	Burton	Whitehair	Stiverson	Risner	Hayes	Kleinsorge	Klein (wr)	Hubener	Cook	Dimel (fb)	Gronkowski
Arkansas	Burton	Whitehair	Stiverson	Risner	Hayes	Kleinsorge	Reuter (wr)	Cook	Klein	Dimel (fb)	Gronkowski

GAME-BY-GAME DEFENSIVE STARTERS

OPPONENT	DE	DT	DT	DE	LB	LB	LB	CB	SS	FS	CB
South Dakota	Willis	Britz	Geary	Bryant	Lee	Davis	Starks (db)	Burns	Barnett	Prewett	Jackson
UTSA	Willis	Britz	Geary	Bryant	Lee	Davis	Starks (db)	Burns	Jackson	Prewett	McDaniel
Louisiana Tech	Willis	Britz	Geary	Bryant	Lee	Davis	Starks (db)	Burns	Jackson	Prewett	McDaniel
Oklahoma State	Willis	Britz	Geary	Bryant	Lee	Davis	Starks (db)	Burns	Jackson	Prewett	McDaniel
TCU	Willis	Britz	Geary	Bryant	Lee	Davis	Starks (db)	Shelley	Jackson	Prewett	McDaniel
Oklahoma	Willis	Britz	Geary	Bryant	Lee	Davis	Starks (db)	Burns	Jackson	Prewett	Shelley
Texas	Willis	Britz	Geary	Bryant	Lee	Davis	Starks (db)	Burns	Adams	Newlan	Shelley
Baylor	Willis	Britz	Geary	Bryant	Lee	Davis	Starks (db)	Burns	Newlan	Prewett	Shelley
Texas Tech	Willis	Britz	Geary	Bryant	Lee	Davis	Starks (db)	Burns	Newlan	Prewett	Shelley
Iowa State	Willis	Britz	Geary	Bryant	Lee	Davis	Starks (db)	Burns	Jackson	Adams	Shelley
Kansas	Willis	Britz	Geary	Bryant	Lee	Moore, C.	Starks (db)	Burns	Jackson	Adams	Shelley
West Virginia	Willis	Britz	Geary	Bryant	Lee	Moore, C.	Starks (db)	Burns	Jackson	Adams	Shelley
Arkansas	Willis	Britz	Seiwert	Bryant	Lee	Moore, C.	Jackson (db)	Burns	Newlan	Adams	Starks

CAREER CONSECUTIVE AND TOTAL STARTS

OFFENSE		Consecutive	Total		Starts	y Year		DEFENSE		Consecutive	Total		Starts I	y Year	
Player, Pos.	Yr.	Starts	Starts	2015	2014	2013	2012	Player, Pos.	Yr.	Starts	Starts	2015	2014	2013	2012
Cody Whitehair, OL	Sr.	41	51	13	13	13	12	Jordan Willis, DE	Jr.	26	26	13	13	0	_
Matt Kleinsorge, OL	Sr.	26	26	13	13	0	0	Travis Britz, DT	Sr.	13	36	13	10	13	0
Luke Hayes, OL	Sr.	25	25	13	12	_	_	Marquel Bryant, DE	Sr.	13	15	13	0	2	0
Glenn Gronkowski, FB	Jr.	14	20	13	3	4	_	Elijah Lee, LB	So.	13	13	13	0	-	-
Deante Burton, WR	Jr.	13	22	13	9	0	_	Donnie Starks, DB	Jr.	13	13	13	0	0	_
Winston Dimel, FB	RFr.	13	13	13	_	_	_	Morgan Burns, DB	Sr.	8	24	12	12	0	0
Dalton Risner, OL	RFr.	13	13	13	_	_	_	Nate Jackson, DB	Sr.	4	12	10	2	-	-
Boston Stiverson, OL	Sr.	5	28	9	13	4	2	Kendall Adams, DB	RFr.	4	5	5	_	_	_
Kody Cook, WR/QB	Sr.	3	22	10	12	_	_	Charmeachealle Moore, LB	Jr.	3	3	3	0	0	0
Kyle Klein, WR	Sr.	2	8	5	0	3	0	Sean Newlan, DB	So.	1	4	4	0	_	_
Zach Reuter, WR	Fr.	1	1	1	_	_	_	Matt Seiwert, DT	So.	1	1	1	0	_	_
Joe Hubener, QB	Jr.	0	11	11	0	0	_	Dante Barnett, DB	Sr.	0	29	1	13	13	2
Dominique Heath, WR	RFr.	0	4	4	_	_	_	Will Geary, DL	So.	0	17	12	5	_	_
Terrale Johnson, OL	Jr.	0	4	4	_	_	_	Danzel McDaniel, DB	Sr.	0	17	4	13	_	_
Cody Small, TE	So.	0	3	3	0	_	_	Will Davis, LB	Jr.	0	16	10	6	0	_
Dayton Valentine, TE	RFr.	0	3	3	_	_	_	Duke Shelley, DB	Fr.	0	8	8	_	_	_
Andre Davis, WR	Sr.	0	1	1	0	_	_	Kaleb Prewett, DB	So.	0	8	8	0	_	_
Jesse Ertz, QB	So.	0	1	1	0	-	-	,							

	No. of			ANSA Type of	Scoring		
OPPONENT	Plays	Yards		Score	Score Qtr/Time	Drive Start	Play
South Dakota				TD	1st/14:48		Burns 100 yd kickoff return
South Dakota	7	19	2:16	FG	2nd/13:30	SD 25	McCrane 23 yd field goal
South Dakota	5	45	2:07	TD	2nd/9:18	SD 45	Dimel 2 yd run
South Dakota	1	24	0:06	TD	2nd/5:45	SD 24	Burton 24 yd pass from Hubener
South Dakota	11	46	5:56	FG	3rd/3:08	KS 43	McCrane 28 yd field goal
South Dakota	10	79	5:20	TD	4th/7:28	KS 21	Dimel 1 yd run
UTSA UTSA	9	88	4:32 4:13	TD FG	2nd/11:34	KS 12 KS 47	Hubener 1 yd run
UTSA	o 8	41 69	5:00	FG	3rd/10:47 3rd/4:34	KS 21	Cantele 29 yd field goal Cantele 27 yd field goal
UTSA	7	62	3:30	TD	4th/14:50	KS 38	Silmon 14 yd run
UTSA	6	32	2:58	FG	4th/10:49	SA 36	Cantele 21 yd field goal
UTSA	10	62	4:22	TD	4th/3:57	KS 38	Dimel 1 yd run
LA Tech	9	64	4:29	FG	1st/6:03	KS 20	Cantele 33 yd field goal
LA Tech	12	62	6:11	FG	2nd/11:06	KS 17	Cantele 38 yd field goal
LA Tech	9	75	4:59	TD	3rd/0:17	KS 25	Cook 4 yd pass from Hubener
LA Tech	2	7	0:48	TD	4th/7:04	LT 7	Jones 2 yd run
_A Tech	7	26	4:11	FG	4th/2:44	LT 29	Cantele 20 yd field goal
LA Tech	3	25		TD	OT	LT 25	Heath 22 yd pass from Hubener
_A Tech	4	-2		FG	20T	LT 25	Cantele 44 yd field goal
_A Tech	3	25		TD	30T	LT 25	Cook 31 yd pass from Hubener
Oklahoma St.	11	67	4:51	TD	1st/10:09	KS 33	Cook 3 yd run
Oklahoma St.	11	74	6:06	TD	1st/1:25	KS 26	Gronkowski 4 yd pass from Cook
Oklahoma St.	5	75	2:28	TD	2nd/10:46	KS 25	Burton 17 yd pass from Cook
Oklahoma St.	1	6	0:06	TD	2nd/4:37	0S 6	Silmon 6 yd run
Oklahoma St. FCU	<u>7</u> 9	94 64	3:05	TD TD	4th/3:01	KS 6 KS 36	Hubener 5 yd run Hubener 2 yd run
TCU	10	76	4:58 5:39	TD	1st/9:39 2nd/12:51	KS 24	
TCU	8	75	4:36	TD	2nd/6:56	KS 25	Hubener 17 yd run Jones 28 yd run
TCU	4	24	1:44	TD	2nd/4:56	TC 24	Jones 7 yd run
rcu rcu	7	40	3:40	TD	2nd/4:30 2nd/0:22	TC 40	Hubener 1 yd run
TCU	10	45	5:46	TD	4th/12:21	TC 45	Hubener 1 yd run
ГCU	8	55	4:20	FG	4th/1:47	KS 25	Cantele 37 yd field goal
Texas	10	78	4:43	TD	2nd/0:32	KS 22	Heath 7 yd pass from Hubener
Гехаѕ	9	44	4:16	FG	3rd/7:18	KS 37	Cantele 36 yd field goal
Baylor	17	88	9:17	TD	1st/3:53	KS 12	Hubener 1 yd run
Baylor	9	49	4:08	FG	3rd/10:47	KS 32	Cantele 36 yd field goal
Baylor	5	84	2:26	TD	4th/9:47	KS 16	Hubener 34 yd run
Baylor	7	77	4:21	TD	4th/4:07	KS 23	Burton 10 yd pass from Hubener
Texas Tech				TD	1st/11:56		Burns 93 yd kickoff return
Texas Tech	10	71	5:10	TD	2nd/6:02	KS 29	Hubener 1 yd run
Texas Tech	6	74	1:39	TD	2nd/2:04	KS 26	Hubener 1 yd run
Texas Tech	5	19	2:25		3rd/10:000	TT 19	Hubener 1 yd run
Texas Tech	10	60	4:05	TD	4th/7:25	KS 40	Heath 6 yd pass from Hubener
Texas Tech	1	33	0:07	TD	4th/5:04	TT 33	Klein 33 yd pass from Hubener
Texas Tech lowa State	<u>6</u> 9	26 65	1:26 4:45	FG TD	4th/3:38	KS 48 KS 35	Cantele 43 yd field goal Dimel 4 yd pass from Gronkowski
lowa State			4:45	TD	1st/4:50 2nd/7:59	NO 30	Burns 100 yd kickoff return
lowa State	12	67	6:06	TD	3rd/8:49	KS 33	Jones 8 yd run
lowa State	12	70	5:39	TD	4th/13:13	KS 30	Cook 7 yd pass from Hubener
owa State	4	55	0:40	TD	4th/0:42	KS 45	Jones 5 yd run
owa State	2	3	0:40	FG	4th/0:42	IS 22	Cantele 42 yd field goal
Kansas	1	12	0:06	TD	1st/13:09	KU 12	Dimel 12 yd run
Kansas	7	73	3:20	TD	1st/7:48	KS 27	Dimel 1 yd run
Kansas				TD	1st/6:30		Burns 0 yd blkd punt return
Kansas	3	37	1:17	TD	1st/1:30	KU 37	Gronkowski 8 yd run
Kansas	12	54	6:19	TD	2nd/9:17	KS 46	Hubener 2 yd run
Kansas	13	59	6:42	FG	3rd/8:18	KS 25	McCrane 33 yd field goal
Kansas	11	91	6:06	TD	4th/13:20	KS 9	Hubener 22 yd run
Vest Virginia	5	25	2:08	FG	2nd/11:10	WV 48	McCrane 40 yd field goal
West Virginia	5	33	2:21	TD	3rd/12:28	WV 33	Cook 1 yd run
West Virginia	1	77	0:12	TD	3rd/11:14	KS 23	Burton 77 yd pass from Cook
West Virginia				TD	4th/12:53		Burns 97 yd kickoff return
Arkansas	4	27	1:52	TD	1st/11:38	AR 27	Dimel 10 yd run
Arkansas	8	46	4:18	FG	1st/3:50	KS 35	McCrane 36 yd field goal
Arkansas	8	49	1:41	FG	2nd/0:21	KS 47	McCrane 21 yd field goal
Arkansas	4	74	2:10	TD	3rd/12:44	KS 26	Dimel 48 yd pass from Cook
	11	47		FG	3rd/1:46	KS 38	McCrane 32 yd field goal

2COKIN							
ODDONENT	No. of			Type of		Drive	Scoring
OPPONENT	Plays	Yards		Score	Qtr/Time	Start	Play
LA Tech	10 8	45 46	4:21 2:46	FG TD	1st/10:39 2nd/3:30	SA 21 KS 46	Portillo 51 yd field goal Driskel 1 yd run
LA Tech	9	59	2:40	FG	2nd/0:13	LT 33	Barnes 25 yd field goal
LA Tech	10	38	4:51	FG	3rd/5:16	LT 40	Barnes 39 yd field goal
LA Tech	5	79	1:57	TD	4th/13:16	LT 21	Driskel 8 yd run
LA Tech	11	60	1:16	FG	4th/0:00	LT 12	Barnes 45 yd field goal
LA Tech	6	25		TD	OT	KS 25	Taylor 6 yd pass from Driskel
LA Tech	7	10		FG	20T	KS 25	Barnes 32 yd field goal
Oklahoma St.	7	66	2:38	TD	1st/7:31	OS 34	Washington 32 yd pass from Rudolph
Oklahoma St.	13	64	3:11	TD	2nd/13:14	OS 36	McCleskey 4 yd pass from Walsh
Oklahoma St.	13	83	3:51	TD	2nd/0:46	OS 17	Ateman 11 yd pass from Rudolph
Oklahoma St.	8	71	2:47	TD	3rd/7:00	OS 29	Taylor 1 yd run
Oklahoma St.	5	80	1:53	TD	4th/6:06	0S 20	Sheperd 3 yd pass from Rudolph
Oklahoma St. TCU	10 1	45 86	2:29 0:18	FG TD	4th/0:32 1st/14:42	OS 35 TC 14	Grogan 37 yd field goal Green 86 yd run
TCU	6	59	1:42	TD	1st/7:46	TC 41	Doctson 32 yd pass from Boykin
TCU	5	42	1:14	FG	2nd/11:32	TC 25	Oberkrom 50 yd field goal
TCU				TD	3rd/13:16		Kindred 60 yd interception return
TCU	9	88	4:09	TD	3rd/7:14	TC 12	Green 8 yd run
TCU	11	70	4:22	TD	4th/7:55	TC 30	Boykin 14 yd run
TCU	2	75	0:44	TD	4th/6:07	TC 25	Boykin 69 yd run
TCU	2	64	0:30	TD	4th/1:10	TC 36	Doctson 55 yd pass from Boykin
Oklahoma	5	75	1:04	TD	1st/13:56	OU 25	Shepard 22 yd pass from Mayfield
Oklahoma	2	16	0:27	TD	1st/8:33	KS 16	Mixon 10 yd pass from Mayfield
Oklahoma	5	80	1:26	TD	2nd/12:00	OU 20	Shepard 28 yd pass from Mayfield
Oklahoma	8	58	2:51	TD	2nd/7:29	0U 42	Andrews 3 yd pass from Mayfield
Oklahoma	5	27	1:39	TD	2nd/4:59	KS 27	Westbrook 4 yd pass from Mayfield
Oklahoma		49	2 22	TD	3rd/14:38	 011.40	Sanchez 38 yd interception return
Oklahoma Oklahoma	9 12	55	3:33 4:20	FG FG	3rd/9:27 3rd/3:28	0U 48 0U 43	Seibert 20 yd field goal Seibert 19 yd field goal
Oklahoma	13	94	5:03	TD	4th/9:44	0U 6	Mixon 1 yd run
Texas	15	42	6:19	FG	1st/6:37	UT 48	Rose 28 yd field goal
Texas	13	80	5:18	TD	2nd/12:38	UT 20	Swoopes 1 yd run
Texas	8	80	3:32	TD	2nd/6:48	UT 20	Swoopes 2 yd run
Texas	3	52	1:15	TD	4th/1:47	UT 48	Swoopes 10 yd run
Baylor	7	81	1:46	TD	1st/13:14	BU 19	Stidham 1 yd run
Baylor	4	75	0:56	TD	1st/2:58	BU 25	Cannon 55 yd pass from Stidham
Baylor	1	81	0:10	TD	2nd/7:06	BU 19	Coleman 81 yd pass from Stidham
Baylor	8	68	2:39	TD	3rd/5:10	BU 32	Coleman 3 yd pass from Stidham
Baylor	15	58	4:19	FG	4th/12:20	BU 20	Callahan 39 yd field goal
Texas Tech	9	75	2:52	TD	1st/12:08	TT 25	Stockton 17 yd pass from Mahomes
Texas Tech Texas Tech	5 2	75	1:41 0:19	TD	1st/10:15	TT 25 TT 20	Washington 5 yd run
Texas Tech	4	80 63	1:32	TD TD	1st/7:51 1st/4:47	TT 37	Washington 80 yd run Stockton 7 yd run
Texas Tech	6	70	2:19	TD	2nd/3:43	TT 30	Lauderdale 19 yd pass from Mahomes
Texas Tech	8	81	2:23	TD	3rd/7:37	TT 19	Stockton 20 yd pass from Mahomes
Texas Tech	4	3	1:11	FG	3rd/5:14	KS 34	Hatfield 48 yd field goal
Texas Tech	16	87	6:32	TD	4th/11:30	TT 13	Mahomes 4 yd run
Texas Tech	7	43	2:36	TD	4th/1:02	KS 43	Washington 12 yd run
Iowa State	3	40	1:21	TD	1st/9:36	KS 40	Ryen 21 yd pass from Lanning
Iowa State	4	3	1:47	TD	2nd/12:21	KS 3	Lanning 1 yd run
Iowa State	5	71	2:26	TD	2nd/8:11	IS 29	Lazard 30 yd pass from Lanning
Iowa State	2	76	0:20	TD	2nd/7:34	IS 24	Warren 76 yd run
lowa State	7	67	2:12	TD	2nd/0:29	IS 33	Lazard 16 yd pass from Lanning
Kansas	6	79	1:47	TD	1st/11:15	KU 21	Parmalee 27 yd pass from Willis
Kansas West Virginia	16 8	93 35	6:23 2:48	TD FG	4th/3:28	KU 7 WV 37	Hartzog 26 yd pass from Willis Lambert 45 yd field goal
West Virginia	5	47	1:31	TD	1st/2:54 2nd/2:36	KS 47	Durante 24 yd pass from Howard
West Virginia	7	61	0:52	FG	2nd/2:30 2nd/0:00	WV 37	Lambert 19 yd field goal
West Virginia	8	61	2:31	TD	3rd/6:28	WV 39	Smallwood 14 yd run
West Virginia	8	69	2:13	FG	4th/13:07	WV 20	Lambert 28 yd field goal
Arkansas	6	72	3:16	TD	1st/8:15	AR 28	Collins 22 yd run
Arkansas	3	24	1:17	TD	1st/2:22	KS 24	Cornelius 13 yd run
Arkansas	8	64	3:04	TD	2nd/13:05	AR 36	Collins 13 yd run
Arkansas	9	55	4:59	FG	2nd/2:08	AR 36	Hedlund 26 yd field goal
Arkansas	9	82	4:42	TD	3rd/7:54	AR 18	Sprinkle 6 yd pass from Allen
Arkansas	8	78	4:34	TD	4th/12:04	AR 22	Collins 14 yd run
Arkansas	9	80	5:38	TD	4th/4:46	AR 20	Walker 10 yd run

DRIVES SUPERLATIVES

Most Plays/Result Most Yards/Result Most Time/Result KANSAS STATE 17/TD vs. Baylor 94/TD at Oklahoma State 9:17/TD vs. Baylor OPPONENT 16/TD by Texas Tech and Kansas 94/TD by Oklahoma 7:42/Downs by Oklahoma

AVERAGE STARTING FIELD POSITION

	Total	Total	Average	Started	Total								Total	
	Drives	Yd. Line	Field Pos.	in Opp.	Scores	TD	FG	MFG	Punts	Downs	To	Clock	Points	
K-State	164	5,221	0wn 32	24	61	43	19	2	71	6	19	10	345	
Opponents	168	4,966	Own 30	18	64	49	16	7	62	12	9	16	385	

Drive Start	1-9	10-19	20-29	30-39	40-49	50 +
Result	NO/TD/FG	NO/TD/FG	NO/TD/FG	NO/TD/FG	NO/TD/FG	NO/TD/FG
South Dakota	2/0/0	1/0/0	3/1/0	0/0/0	2/0/1	3/2/1
at UTSA	2/0/0	4/1/0	1/0/1	2/2/0	1/0/1	1/0/1
Louisiana Tech	1/0/0	1/0/1	4/1/1	4/0/0	0/0/0	3/1/1
at Oklahoma State	2/1/0	2/0/0	4/2/0	4/1/0	0/0/0	1/1/0
TCU	0/0/0	0/0/0	9/2/1	1/1/0	0/0/0	4/3/0
Oklahoma	0/0/0	1/0/0	9/0/0	1/0/0	2/0/0	0/0/0
at Texas	2/0/0	0/0/0	6/1/0	2/0/1	1/0/0	0/0/0
Baylor	0/0/0	3/2/0	4/1/0	2/0/1	2/0/0	0/0/0
at Texas Tech	1/0/0	1/0/0	8/2/0	1/0/0	2/1/1	2/2/0
Iowa State	1/0/0	1/0/0	2/0/0	4/3/0	3/1/0	2/0/1
at Kansas	1/1/0	1/0/0	4/1/1	0/0/0	3/1/0	3/2/0
West Virginia	1/0/0	4/0/0	7/1/0	2/0/0	0/0/0	3/1/1
Arkansas	0/0/0	1/0/0	1/1/0	5/0/2	1/0/1	2/1/0

3-AND-OUT		
	Kansas State 3-and-Out/Drives	Opponent 3-and-Out/Drives
South Dakota	3/11	2/11
at UTSA	1/11	3/11
Louisiana Tech	4/13	2/12
at Oklahoma State	3/13	1/14
TCU	3/14	1/14
Oklahoma	5/13	0/12
at Texas	4/11	3/13
Baylor	2/11	1/11
at Texas Tech	2/15	2/15
Iowa State	2/13	1/14
at Kansas	2/12	6/12
West Virginia	6/17	5/18
Arkansas	3/10	0/11

SCORING	SCORING DRIVE ANALYSIS			GAME-0	PEI	NING D	RIVE	S			SECOND HALF-OPENING DRIVES							
	KANSA	S STATE	OPP0	NENTS			KANSAS STA	TE		OPPONE	NTS			KANSAS STA	\TE		OPPONE	NTS
Yardage	TD	FG	TD	FG	Opponent	Pts.	1st Dns.	Yds.	Pts.	1st Dns.	Yds.	Opponent	Pts.	1st Dns.	Yds.	Pts.	1st Dns.	Yds.
No Drive	5	0	1	0	South Dakota	0	0	9	0	1	23	South Dakota	0	0	1	0	1	9
Minus Yds.	0	1	0	0	at UTSA	0	1	23	3	3	45	at UTSA	3	2	41	0	0	8
0-9	2	0	1	1	Louisiana Tecl	1 0	0	4	0	2	49	Louisiana Tech	1 0	1	1	0	0	4
10-19	2	1	0	0	at Okla. State	7	5	67	7	3	66	at Okla. State	0	0	-5	0	0	4
20-29	3	3	1	0	TCU	7	1	86	7	5	64	TCU	0	1	24	0	1	21
30-39	3	1	0	2	Oklahoma	0	0	1	7	3	75	Oklahoma	0	0	0	3	2	49
40-49	3	7	4	4	Texas	0	0	1	3	4	42	Texas	0	0	-8	0	0	1
50-59	2	2	2	3	Baylor	7	6	88	7	4	81	Baylor	3	2	49	0	1	19
60-69	7	3	8	3	at Texas Tech	0	1	22	7	6	75	at Texas Tech	0	1	16	0	0	15
70-79	14	0	13	0	Iowa State	0	0	0	0	0	-10	Iowa State	7	5	67	0	2	46
80-89	3	0	13	0	at Kansas	7	1	12	0	0	-11	at Kansas	3	4	59	0	2	77
90-99	2	0	1	0	West Virginia	0	2	41	0	2	29	West Virginia	7	2	33	0	0	-7
					Arkansas	7	1	27	0	0	6	Arkansas	7	3	74	7	4	82

BY QUARTER	<u>1</u>	<u>2</u>	<u>3</u>	<u>4</u>	<u>0T</u>	<u>total</u>
Kansas State	17-40	18-47	17-47	16-42	2-3	70-179
PCT.	.425	.383	.362	.381	.667	.391
Opponents	14-38	21-48	21-44	25-54	1-4	82-188
PCT.	.368	.438	.477	.463	.250	.436
BY YARDAGE	<u>1-3</u>	<u>4-6</u>	<u>7-10</u>	<u>11+</u>	<u>TOTAL</u>	
Kansas State	29-46	15-43	18-54	8-36	70-179	
PCT.	.630	.349	.333	.222	.391	
Opponents	31-55	20-47	24-52	7-34	82-188	
PCT.	.564	.426	.462	.206	.436	

WHO CONVERTS FOR K-STATE: Hubener 24, Burton 13, Cook 10, Heath 7, Klein 6, Jones 4, Davis 3, Dimel 2, Reuter 1.

RED ZON		

	Tir	mes Inside	Times	Total	Total	Rush	Pass	FGs	<	Fa	iled to score	e inside opp. 2	:0	>
Opponent	Score	Opp. 20	Scored	Pts	TDs	TDs	TDs	Made	FGA	Downs	Int	Fumb	Half	Game
South Dakota	34-0	5	4	20	2	2	0	2	0	0	0	1	0	0
at UTSA	30-3	6	6	30	3	3	0	3	0	0	0	0	0	0
Louisiana Tech	39-33 (3ot)	7	6	29	3	1	2	3	0	0	0	1	0	0
at Oklahoma State	34-36	5	5	34	5	3	2	0	0	0	0	0	0	0
TCU	45-52	6	6	38	5	5	0	1	0	0	0	0	0	0
Oklahoma	0-55	1	0	0	0	0	0	0	1	0	0	0	0	0
at Texas	9-23	2	2	9	1	0	1	1	0	0	0	0	0	0
Baylor	24-31	3	3	17	2	1	1	1	0	0	0	0	0	0
at Texas Tech	44-59	5	5	30	4	3	1	1	0	0	0	0	0	0
Iowa State	38-35	4	4	28	4	2	2	0	0	0	0	0	0	0
at Kansas	45-14	5	5	31	4	4	0	1	0	0	0	0	0	0
West Virginia	24-23	2	2	10	1	1	0	1	0	0	0	0	0	0
Arkansas	23-45	4	4	16	1	1	0	3	0	0	0	0	0	0
Totals	389-409	55	52	292	35	26	9	17	1	0	0	2	0	0
Opponents	409-389	52	44	264	34	20	14	10	2	4	0	0	2	0

Season Percentage - Overall: 52 of 55 (94.5%) Season Percentage - Touchdowns: 35 of 55 (63.6%) Season Percentage - Field Goals: 17 of 55 (30.9%)

LONGEST PLAYS (20-PLUS YARDS) - KANSAS STATE

		-PLUS TAKUS) - NANSAS STATE
Yards	Opponent	Play/Situation/Result
77	West Virginia	Burton 77 pass from Cook (TD)
72	Oklahoma State	Jones 72 pass from Hubener (1st and 10 at OSU 12)
53	UTSA	Dimel 53 pass from Hubener (1st and 10 at UTSA 17)
48	Arkansas	Dimel 48 pass from Cook (TD)
46	Baylor	Dimel 46 pass from Hubener (1st and 10 at BU 24)
44	Kansas	Dimel 44 pass from Hubener (1st and Goal at KU 1)
43	South Dakota	Heath 43 pass from Hubener (1st and 10 at SD 34)
42	Iowa State	Davis 42 pass from Hubener (1st and 10 at ISU 13)
36	Oklahoma State	Heath 36 pass from Cook (1st and 10 at OSU 39)
36	UTSA	Davis 36 pass from Hubener (1st and 10 at UTSA 23)
35	Arkansas	Jones 35 run (1st and 10 at AR 30)
35	Texas Tech	Klein 35 pass from Hubener (1st and 10 at TT 39)
35	South Dakota	Cook 35 pass from Hubener (1st and 10 at SD 35)
34	Texas Tech	Cook 34 pass from Hubener (1st and 10 at TT 45)
34	Baylor	Hubener 34 run (TD)
33	Texas Tech	Klein 33 pass from Hubener (TD)
32	Oklahoma State	Cook 32 run (1st and 10 at KS 43)
31	Kansas	Gronkowski 31 pass from Hubener (1st and 10 at KU 23)
31	Baylor	Cook 31 pass from Hubener (1st and 10 at BU 37)
31	Oklahoma	Cook 31 pass from Hubener (1st and 10 at OU 28)
31	Louisiana Tech	Cook 31 pass from Hubener (TD)
31	UTSA	Burton 31 pass from Hubener (1st and 10 at UTSA 48)
30	Texas Tech	Klein 30 pass from Hubener (1st and 10 at TT 28)
29	Kansas	Hubener 29 run (1st and Goal at KU 8)
28	West Virginia	Burton 28 pass from Hubener (1st and 10 at KS 26)
28	TCU	Jones 28 run (TD)
28	Louisiana Tech	Cook 28 pass Hubener (1st and 10 at KS 48)
27	West Virginia	Dimel 27 pass from Hubener (1st and 10 at WV 21)
27	Texas Tech	West 27 pass from Hubener (1st and 10 at TT 12)
27	Oklahoma State	Cook 27 run (1st and Goal at OS 3)
27	UTSA	Cook 27 pass from Hubener (1st and 10 at KS 41)
27	UTSA	Dimel 27 pass from Hubener (1st and 10 at UTSA 11)
26	Iowa State	Burton 26 pass from Hubener (1st and 10 at IS 48)
26	TCU	Hubener 26 run (1st and 10 at TCU 14)
25	Iowa State	Cook 25 pass from Hubener (1st and 10 at IS 44)
25	TCU	Klein 25 pass from Hubener (1st and 10 at TCU 39)
25	Louisiana Tech	Simon 25 run (1st and 10 at LT 20)
24	Texas Tech	Heath 24 pass from Hubener (1st and 10 at TT 28)
24	South Dakota	Burton 24 pass from Hubener (TD)
23	Kansas	Cook 23 pass from Hubener (1st and 10 at KS 46)
23	TCU	Hubener 23 run (1st and 10 at KS 48)
22	Kansas	Hubener 22 run (TD)
22	Texas	Jones 22 run (1st and 10 at UT 36)
22	Louisiana Tech	Heath 22 pass from Hubener (TD)
22	UTSA	Warmack 22 run (1st and Goal at UTSA 6)
21	Baylor	Hubener 21 run (1st and 10 at BU 35)
21	Baylor	Jones 21 pass from Hubener (1st and 10 at BU 35)
20	Louisiana Tech	Heath 20 pass from Hubener (1st and 10 at LT 27)
	Louisiana rooll	House to pass nomi Habonor (1st and 10 at El 27)

No. of plays from scrimmage, 20+ yards: 48~(13~run/35~pass) No. of plays from scrimmage, 40+ yards: 8~(0~run/8~pass)

Returns	Opponent	Player				
Kickoff	USD/ISU	Burns 100 yards				
Punt	Louisiana Tech	Heath 58 yards				
Interception	None					
Fumble	None					
No. of returns 20 + yards: 25 (22 KR/3 PR/0 Int/0 Fum)						
No. of returns	40 + yards: 9 (8 KF	R/1 PR/0 Int/0 Fum)				

LONGEST PLAYS (20-PLUS YARDS) - OPPONENTS

Vorde	Onnement	Play/Citystian/Dacylt
Yards	Opponent	Play/Situation/Result
86	TCU	Green 86 run (TD)
81	Baylor	Coleman 81 pass from Stidham (TD)
80	Texas Tech	Washington 80 run (TD)
76	Iowa State	Warren 76 run (TD)
69	TCU	Boykin 69 run (TD)
55		Cannon 55 pass from Stidham (TD)
	Baylor	
55	TCU	Doctson 55 pass from Boykin (TD)
53	Kansas	Sims 53 pass from Willis (1st and 10 at KS 18)
53	Texas Tech	Grant 53 pass from Mahomes (1st and Goal at KS 5)
51	West Virginia	Thompson 51 pass from Howard (1st and 10 at KS 29)
47	Oklahoma State	Sheperd 47 pass from Rudolph (1st and 10 at KS 31)
46	Texas	Gray 46 run (1st and Goal at KS 2)
43	Arkansas	Henry 43 pass from Allen (1st and 10 at KS 14)
41	Arkansas	Sprinkle 41 pass from Allen (1st and 10 at KS 49)
40	Baylor	Cannon 40 pass from Stidham (1st and 10 at KS 35)
40	Oklahoma State	Seales 40 pass from Seales (1st and 10 at KS 30)
38	Baylor	Coleman 38 pass from Stidham (1st and Goal at KS 3)
36	Arkansas	Collins 36 run (1st and 10 at KS 12)
36	West Virginia	Thompson 36 pass from Howard (1st and 10 at KS 35)
	-	
36	Baylor	Coleman 36 pass from Stidham (1st and 10 at KS 45)
36	Oklahoma	Westbrook 36 pass from Mayfield (1st and Goal at KS 2)
36	Louisiana Tech	Dixon 36 run (1st and 10 at KS 38)
35	Texas Tech	Lauderdale 35 pass from Mahomes (1st and 10 at KS 23)
34	Oklahoma	Brooks 34 pass from Knight (1st and 10 at KS 22)
33	Louisiana Tech	Taylor 33 pass from Driskel (1st and 10 at KS 14)
32	TCU	Doctson 32 pass from Boykin (TD)
32	Oklahoma State	Washington 32 pass from Rudolph (TD)
30	Arkansas	Morgan 30 pass from Allen (1st and 10 at KS 27)
30	Iowa State	Lazard 30 pass from Lanning (TD)
29	Texas	Swoopes run (1st and Goal at KS 10)
29	TCU	Nixon 29 pass from Boykin (1st and 10 at KS 46)
28	Iowa State	Warren 28 run (1st and 10 at KS 43)
		Bluiett 28 pass from Heard (1st and 10 at UT 43)
28	Texas	
28	Oklahoma	Mayfield 28 run (1st and Goal at KS 3)
28	Oklahoma	Shepard 28 pass from Mayfield (TD)
27	Kansas	Parmalee 27 pass from Willis (TD)
27	Oklahoma State	Ateman 27 pass from Rudolph (1st and Goal at KS 3)
26	Arkansas	Cornelius 26 pass from Allen (1st and 10 at KS 29)
26	Kansas	Cox 26 run (1st and 10 at KS 42)
26	Kansas	Hartzog 26 pass from Willis (TD)
26	South Dakota	Van Roekel 26 pass from Saeger (1st and 10 at KS 34)
25	Oklahoma State	Washington 25 pass from Rudolph (1st and 10 at KS 14)
25	Louisiana Tech	Taylor 25 pass from Driskel (1st and 10 at KS 30)
24	West Virginia	Durante 24 pass from Howard (TD)
24	Texas Tech	Davis 24 pass from Mahomes (1st and 10 at KS 44)
24	TCU	Docton 24 pass from Boykin (1st and 10 at KS 14)
23	South Dakota	Shufford 23 pass from Saeger (1st and 10 at KS 38)
23	South Dakota	Fenchel 23 pass from Saeger (1st and 10 at SD 39)
22	Arkansas	Collins 22 run (TD)
22	Iowa State	Bundrage 22 pass from Lanning (1st and 10 at KS 41)
22	Oklahoma	Shepard 22 pass from Mayfield (TD)
22	Oklahoma	Shepard 22 pass from Mayfield (1st and 10 at KS 49)
22	Oklahoma State	Glidden 22 pass from Rudolph (1st and 10 at 0S 42)
22	Louisiana Tech	Henderson 22 pass from Driskel (1st and 10 at LT 31)
21	Arkansas	Collins 21 run (1st and 10 at AR 45)
21	Kansas	Willis 21 run (1st and 10 at KS 29)
21	Iowa State	Ryen 21 pass from Lanning (TD)
21	Baylor	Linwood 21 pass from Stidham (1st and 10 at KS 12)
21	Baylor	Lee 21 pass from Stidham (1st and 10 at BU 45)
21	Baylor	Lee 21 pass from Stidham (1st and 10 at BU 36)
20	Arkansas	Morgan 20 pass from Allen (1st and 10 at AR 46)
20	Arkansas	Sprinkle 20 pass from Allen (1st and 10 at KS 13)
20	Texas Tech	Stockton 20 pass from Mahomes (TD)
20	Texas	Burton 20 pass from Heard (1st and 10 at KS 32)
20	Oklahoma	Brooks 20 run (1st and 10 at KS 37)
20	Oklahoma	Westbrook 20 pass from Mayfield (1st and 10 at KS 22)
20	Oklahoma	Neal 20 pass from Mayfield (1st and 10 at KS 28)
20	TCU	Turpin 20 pass from Boykin (1st and 10 at KS 45)
20	South Dakota	Shufford 20 pass from Saeger (1st and 10 at KS 43)
20	Louisiana Tech	Taylor 20 pass from Driskel (1st and 10 at KS 45)

No. of plays from scrimmage, 20+ yards: 70 (15 run/55 pass) No. of plays from scrimmage, 40+ yards: 16 (5 run/11 pass)

Returns	Opponent	Player	
Kickoff	Arkansas	Collins 68 yards	
Punt	Iowa State	Lazard 46 yards	
Interception	TCU	Kindred 60 yards	
Fumble	None		
No. of returns	s 20 + yards: 22 (16 KR/3 PR/3 Int/0 Fum)	
No. of returns	s 40 + vards: 4 (2	KR/1 PR/1 Int/0 Fum)	

KANSAS STATE SUPERLATIVES

INDIVIDUAL

Longest Rush: 35, Charles Jones vs. Arkansas Longest Touchdown Run: 34, Joe Hubener vs. Baylor Longest Pass: 77, Kody Cook vs. West Virginia Longest TD Pass: 77, Kody Cook vs. West Virginia Longest Punt Return: 58, Dominique Heath vs. Louisiana Tech

Longest Kickoff Return: 100, Morgan Burns vs. South Dakota and Iowa State

Longest Interception Return: 2, Elijah Lee vs. TCU Most Punts: 11, Nick Walsh vs. West Virginia Longest Punt: 63, Nick Walsh vs. TCU

Highest Punt Average: 48.5, Mitch Lochbihler vs. Louisiana Tech

Longest Field Goal: 44, Jack Cantele vs. Louisiana Tech Most Field Goals: 4, Jack Cantele vs. Louisiana Tech

Most TDs Rushing: 4, Joe Hubener vs. TCU

Most TDs Receiving: 2, Kody Cook vs. Louisiana Tech

Most TDs Passing: 3, Joe Hubener vs. Louisiana Tech

Most Rushing Attempts: 29, Joe Hubener vs. Baylor Most Yards Rushing: 153, Joe Hubener vs. Baylor

Most Pass Attempts: 41, Joe Hubener at Texas Tech Most Pass Completions: 19, Joe Hubener at Texas Tech

Most Yards Passing: 289, Joe Hubener at Texas Tech

Most Receptions: 6, Kody Cook vs. Baylor and Kyle Klein at Texas Tech

Most Yards Receiving: 135, Deante Burton vs. West Virginia Most Total Offense: 306, Joe Hubener vs. Iowa State Most All-Purpose Yards: 221, Morgan Burns at Texas Tech

Most Interceptions: 2, Elijah Lee vs. TCU

Most Tackles: 17, Charmeachealle Moore vs. West Virginia Most Solo Tackles: 16, Charmeachealle Moore vs. West Virginia Most Quarterback Sacks: 3.5, Jordan Willis vs. Louisiana Tech

Most Tackles for Loss: 4.0, Travis Britz at Texas and Charmeachealle Moore vs. West Virginia

Most Passes Broken Up: 4, Duke Shelley vs. West Virginia

* School Record

TEAM

	High		Low	
Rushes	49	(Kansas/West Virginia)	22	(Arkansas)
Yards Rushing	258	(Baylor)	65	(Oklahoma)
TD Rushes	6	(TCU)	0	(Oklahoma/Texas)
Pass Attempts	42	(Texas Tech)	18	(USD)
Pass Completions	19	(Texas Tech/Iowa State)	5	(Oklahoma)
Yards Passing	289	(Texas Tech)	45	(Oklahoma)
TD Passes	3	(LA Tech)	0	(UTSA/TCU/OU/KU)
Total Plays	81	(TCU)	47	(Arkansas)
Total Offense	430	(Baylor)	110	(Oklahoma)
Points	45	(TCU/Kansas)	0	(Oklahoma)
Sacks By	6	(LA Tech)	0	(TCU)
First Downs	28	(TCU)	7	(Oklahoma)
Penalties	9	(UTSA/OSU)	1	(Oklahoma/Kansas)
Penalty Yards	85	(UTSA)	5	(Oklahoma/Kansas)
Turnovers	3	(Oklahoma/Baylor)	0	(UTSA)
Interceptions By	2	(TCU)	0	(Seven Games)

OPPONENT SUPERLATIVES

Longest Rush: 86, Aaron Green, TCU

Longest Touchdown Run: 86, Aaron Green, TCU Longest Pass: 81, Jarrett Stidham, Baylor

Longest TD Pass: 81, Jarrett Stidham, Baylor Longest Punt Return: 46, Allen Lazard, Iowa State Longest Kickoff Return: 68, Alex Collins, Arkansas

Longest Interception Return: 60, Derrick Kindred, TCU

Most Punts: 9, Nick O'Toole, West Virginia Longest Punt: 62, Michael Barden, Texas Tech Highest Punt Average: 51.5, Micharl Barden, Texas Tech

Longest Field Goal: 51, Daniel Portillo, UTSA

Most Field Goals: 4, Jonathan Barnes, Louisiana Tech

Most TDs Rushing: 3, Tyrone Swoopes, Texas; DeAndre Washington, Texas Tech; Alex Collins, Arkansas

Most TDs Receiving: 2, five times

Most TDs Passing: 5, Baker Mayfield, Oklahoma

Most Rushing Attempts: 27, DeAndre Washington, Texas Tech Most Yards Rushing: 248, DeAndre Washington, Texas Tech

Most Pass Attempts: 55, Mason Rudolph, Oklahoma State Most Pass Completions: 34, Mason Rudolph, Oklahoma State

Most Yards Passing: 437, Mason Rudolph, Oklahoma State

Most Receptions: 12, Trent Taylor, Louisiana Tech

Most Yards Receiving: 216, Corey Coleman, Baylor Most Total Offense: 425, Trevone Boykin, TCU

Most All-Purpose Yards: 284, DeAndre Washington, Texas Tech

Most Interceptions: 2, Zach Sanchez, Oklahoma Most Tackles: 13, J.J. Gaines, Texas Tech Most Solo Tackles: 10, Michael Awe, Texas Tech

Most Quarterback Sacks: 2.0, Davante Averette, Oklahoma State

Most Tackles for Loss: 3.0, three players Most Passes Broken Up: 3, three players

* School Record

TEAM

	High		Low	
Rushes	53	(Texas)	23	(TCU)
Yards Rushing	274	(Texas/Texas Tech)	37	(UTSA)
TD Rushes	5	(Texas Tech/Arkansas)	0	(USD/UTSA/KU)
Pass Attempts	56	(Oklahoma State)	16	(Texas)
Pass Completions	35	(Oklahoma State)	10	(Texas)
Yards Passing	441	(Oklahoma State)	99	(Texas)
TD Passes	5	(Oklahoma)	0	(UTSA/USD/Texas)
Total Plays	89	(LA Tech)	53	(TCU)
Total Offense	658	(Texas Tech)	229	(UTSA)
Points	59	(Texas Tech)	0	(USD)
Sacks By	6	(OSU/OU)	0	(USD)
First Downs	32	(Texas Tech)	14	(UTSA)
Penalties	12	(UTSA)	2	(USD/lowa State/Arkansas)
Penalty Yards	119	(Baylor)	11	(USD)
Turnovers	4	(Iowa State)	0	(UTSA/Texas/Baylor)
Interceptions By	3	(Oklahoma)	0	(USD/UTSA/LA Tech/ISU)

THRNOVERS

Takeaways (Fum/Int): 16 (11/5)	
Giveaways (Fum/Int): 19 (6/13)	
Difference: -3	
Points Off Turnovers	
Kansas State 51	
Opponents 63	
Points Off Turnovers Per Game	
Kansas State 3.9	
Opponents 4.8	

KICKOFFS

MONOTIO	
Kickoffs: 75	
Touchbacks (pct.): 15 (20.0)	
Fair Catches: 1	
Downed Kicks: 2	
Out of Bounds: 1	
On-Side Kicks (No./Recovered by KS): 4/1	
Opponent Returns (NoYds./Avg): 56-1,011/18.1	
Opponent Touchdowns: 0	

KICKOFF RETURNS

Kickoffs: 76	
Touchbacks (pct.): 24 (31.6)	
Fair Catches: 1	
Downed Kicks: 0	
Out of Bounds: 1	
On-Side Kicks (No./Recovered by Opp): 0/0	
Returns (NoYds./Avg): 50-1,268/25.4	
Touchdowns: 4	

GAME ONE

SOUTH DAKOTA 0 0 0 0 - 0 RV/RV K-STATE 7 17 3 7 - 34

Sept. 5 | Bill Snyder Family Stadium | Manhattan, Kan. | 6:10 p.m. | Att: 53,297



TEAM STATISTICS

TEAM STATISTICS		
	USD	K-STATE
FIRST DOWNS	16	16
Rushing	6	10
Passing	9	6
Penalty	1	0
NET YARDS RUSHING	61	189
Rushing Attempts	36	41
Average Per Rush	1.7	4.6
Rushing Touchdowns	0	2
Yards Gained Rushing	85	193
Yards Lost Rushing	24	4
NET YARDS PASSING	205	147
Completions-Attempts-Int	18-30-0	9-18-0
Average Per Attempt	6.8	8.2
Average Per Completion	11.4	16.3
Passing Touchdowns	0	1
TOTAL OFFENSE YARDS	266	336
Total offense plays	66	59
Average Gain Per Play	4.0	5.7
Fumbles: Number-Lost	2-1	2-1
Penalties: Number-Yards	2-11	8-70
PUNTS-YARDS	6-224	4-179
Average Yards Per Punt	37.3	44.8
Net Yards Per Punt	28.7	43.8
Inside 20	2	1
50+ Yards	1	1
Touchbacks	0	0
Fair catch	0	2
KICKOFFS-YARDS	1-65	7-443
Average Yards Per Kickoff	65.0	63.3
Net Yards Per Kickoff	-35.0	44.3
Touchbacks	0	3
Punt ret: Number-Yards-TD	2-4-0	3-52-0
Average Per Return	2.0	17.3
Kickoff ret: Number-Yds-TD	4-58-0	1-100-1
Average Per Return	14.5	100.0
Interceptions: Number-Yds-TD	0-0-0	0-0-0
Fumble Returns: Number-Yds-TD	0-0-0	0-0-0
Possession Time	30:45	29:15
1st Quarter	6:43	8:17
2nd Quarter	8:30	6:30
3rd Quarter	8:05	6:55
4th Quarter	7:27	7:33
Third-Down Conversions	8 of 18	5 of 12
Fourth-Down Conversions	0 of 2	0 of 0
Red-Zone Scores-Chances	0-0	4-5
Touchdowns	0-0	2-5
Field goals	0-0	2-5
Sacks By: Number-Yards	0-0	2-17
PAT Kicks	0-0	4-4
Field Goals	0-2	2-2
-		

▶ Game Notes

- K-State extended its scoring streak to 230 consecutive games on a 100-yard kickoff return by **Morgan Burns...** It is the ninth-longest active streak in the Big 12 and the 20th longest all-time... The Wildcats have not been held off the scoreboard since a 12-0 loss at Colorado in 1996... The Wildcats have also scored in 156 consecutive home games dating back to 1991.
- · Burns' kickoff return touchdown extended K-State's streak with a kickoff return to a nation-leading 11-straight years... It was the first time K-State has started a game with a kickoff-return touchdown since Justin McKinney went 88 yards against Florida Atlantic on Sept. 9, 2006... It is also the first kickoff return touchdown to start a season since at least 1936... It was also K-State's 97th non-offensive touchdown since 1997. which also leads the nation.
- K-State earned its first shutout since blanking Texas, 23-0, last season... It was the first in a season opener since backto-back shutouts to open the 1998 (66-0 over Indiana State) and 1999 (40-0 over Temple) seasons... South Dakota ended the game with 61 rushing yards... It was the 21st time in he last 53 games the Wildcats have held their opponents to less than 100 yards rushing.
- Eight players made their first career starts, including six underclassmen.
- A capacity crowd of 53,297 attended tonight's game... The sellout crowd was the sixth-straight for a season opener, and the 21st consecutive sellout dating back to 2012.

K-STATE SHUTS OUT SOUTH DAKOTA, 34-0

MANHATTAN, Kan. — Senior **Morgan Burns** set the tone for the night by returning the opening kickoff 100 yards for a touchdown and the defense posted its first shutout in a season opener in 16 seasons, as Kansas State rolled to a 34-0 win before a sellout crowd at Bill Snyder Family Stadium.

The Wildcats (1-0) held the Coyotes (0-1) to 266 total yards, including just 61 on the ground, to record its first shutout in a season opener since back-to-back shutouts to open the 1998 (66-0 over Indiana State) and 1999 (40-0 over Temple) seasons. It marked the 21st time in the last 53 games that the squad has held their opponent to less than 100 yards rushing. Overall, it was the first shutout since blanking Texas, 23-0, in 2014.

On the offensive side, K-State accumulated 332 yards of total offense, including 185 yards on the ground. Redshirt freshman **Justin Silmon** led the way with 51 yards on just six carries, including a jaunt of 18 yards, while fellow freshman **Winston Dimel** added a pair of touchdowns on eight carries for 29 yards.

Wuarterback **Joe Huebner**, who replaced starter **Jesse Ertz** on the second play of the game due to injury, finished 9-of-18 through the air for 147 yards and a touchdown to go with 38 rushing yards

The day was highlighted by the induction of the four newest Ring of Honor members, as former Wildcats Clarence Scott, Michael Bishop, Darren Sproles and Jordy Nelson watched their names be forever etched into K-State history. In addition, head coach Bill Snyder was recognized before the game for his induction into the College Football Hall of Fame this December.

HOW IT HAPPENED | First Half

- The Wildcats wasted no time scoring its first touchdown of the 2015 season, Burns returned the opening kickoff 100 yards to start the game to give the Wildcats a 7-0 lead.
- Burns' kickoff return extend K-State's streak with a kickoff return to 11-straight years.
- K-State would extend the lead to 10, thanks to the leg of **Matthew McCrane**, who converted on a 23-yard field goal with 13:30 left in the second quarter.
- The offense then found its rhythm in the second quarter, beginning with a 2-yard touchdown run by Dimel with 9:18 remaining in the second quarter. It marked Dimel's first touchdown of his career.
- The Wildcats added to their lead just four minutes later, as Hubener connected with wide receiver Deante Burton for a 24-yard touchdown reception with 5:45 before halftime.
- The defense forced one fumble and allowed just 23 rushing yards on 16 attempts.

HOW IT HAPPENED | Second Half

- McCrane would score the only points of the third quarter, connecting on a 28-yard field goal to give the Wildcats a 27-0 lead at the 3:08 mark.
- Dimel would punch in his second touchdown of the night with 7:28 remaining in the game, scoring from one yard out to complete the scoring at 34-0.
- The defense forced two turnover-on-downs in the second half, along with another forced fumble.

SCORING SUMMARY

Team	Qtr/Time	Scoring Play	Conversion	Plays-Yds-TOP	Score
KS	1st/14:48	Burns 100 yd kickoff return	McCrane kick		0-7
KS	2nd/13:30	McCrane 23 yd field goal		7-19-2:16	0-10
KS	2nd/9:18	Dimel 2 yd run	McCrane kick	5-45-2:07	0-17
KS	2nd/5:45	Burton 24 yd pass from Hubener	McCrane kick	1-24-0:06	0-24
KS	3rd/3:08	McCrane 28 yd field goal		11-46-5:56	0-27
KS	4th/7:28	Dimel 1 yd run	McCrane kick	10-79-5:20	0-34

STATISTICAL LEADERS

▶ Kansas State

Rushing	Att	Yds	TD	Lg	Avg
Silmon	6	51	0	18	8.5
Jones	10	43	0	7	4.3
Hubener	9	38	0	16	4.2
Dimel	8	29	2	8	3.6
Gronkowski	2	16	0	11	8.0
Delton	3	10	0	5	3.3
Ertz	1	5	0	5	5.0

Passing	C-A-I	Yds	TD	Lg	Sack
Hubener	9-18-0	147	1	43	0
Receiving	Rec	Yds	TD	Lσ	

Heath 3 54 0 43 Cook 2 41 0 33 Burton 2 35 1 24	Receiving	Rec	Yds	TD	۱«
Cook 2 41 0 35 Burton 2 35 1 24		3		0	Lg
		2	41	0	35
Kloin 2 17 0 1	Burton	2	35	1	24
Melli Z 1/ U 1/	Klein	2	17	0	17

▶ South Dakota

Rushing	Att	Yds	עו	Lg	Avg
Fredrick	8	19	0	6	2.4
Bouma	9	17	0	6	1.9
Saeger	12	15	0	10	1.2
Gunn	6	11	0	5	1.8

Passing	C-A-I	Yds	TD	Lg	Sack
Saeger	18-30-0	205	0	26	2

Receiving	Rec	ius	עו	Lg	
Shufford	6	79	0	23	
Van Roekel	4	56	0	26	
Potter	2	15	0	10	
Fenchel	1	23	0	23	
Kramer	1	11	0	11	
Bouma	1	7	0	7	
Donovan	1	5	0	5	
Ramsey	1	5	0	5	
Hale	1	4	0	4	

GAME TWO

RV/RV K-STATE UTSA

0 7 6 17 - 30 3 0 0 0 - 3

Sept. 12 | Alamodone | San Antonio, Texas | 11:05 a.m. | Att: 29,424



TEAM STATISTICS

K-STATE	UTSA
22	14
9	3
10	9
3	2
175	37
44	25
4.0	1.5
3	0
190	72
15	35
243	192
12-23-0	23-37-0
10.6	5.2
20.2	8.3
0	C
418	229
	62
	3.7
	0-0
	12-92
	8-317
	39.6
	39.5
	(
	Č
	(
	2-129
	64.5
	28.5
	(
	2-5-0
	2.5
	7-117-0
	16.7
	0-0-0
	0-0-0
	24:55
	7:40
	7:38
	2:27
	7:10
	3 of 14
	0 of 2
	0-1
3-6	0-1 0-1
	0-1
3-6	
4-24 3-3	2-10 0-0
	22 9 10 3 175 44 4.0 3 190 15 243 12-23-0 10.6 20.2 0 418 67 6.2 1-0 9-85 4-147 36.8 35.5 0 0 1 7-424 60.6 43.9 0 3-1-0 0.3 2-72-0 36.0 0-0-0 0-0-0 35:05 7:20 7:22 12:33 7:50 7 of 14 0 of 0

▶ Game Notes

- K-State has now started 2-0 for a second-straight season and for the fifth time in the last six years... Each of the previous five times K-State started 2-0, the Wildcats won at least seven games and advanced to a bowl... K-State earned its first double-digit victory in a non-conference road game since a 47-7 win at Northern Illinois on September 6, 1997.
- K-State broke a seven-game losing streak when playing in a domed stadium... The last win in an enclosed stadium prior to Saturday was a 30-25 triumph at Minnesota (Metrodome) on September 19, 1993.
- Kansas State has allowed three points in the first two games of the season, the fewest amount since also allowing three against Western Kentucky (3) and Louisiana-Monroe (0) in 2002... The K-State defense held UTSA to only 72 yards in the second half.
- The Wildcats took a 7-3 lead into the locker room at halftime as they pushed their nation-leading streak of consecutive games won when leading at the half to 49 games... Since 1990, the Cats have protected a halftime lead in 175 of their last 180 games when leading at the half.
- Joe Hubener made his first-career start, while it was his first start at quarterback since doing so for the junior varsity squad at Cheney High School... He was the first Wildcat to make his first-career start in a non-conference road game since Ell Roberson at USC in 2001 (10-6 W).
- Jack Cantele came off the bench to make 3-of-3 field goals... He has now made 19 career field goals, one shy of tying for 10th in school history.

HUBENER STRONG IN K-STATE'S 30-3 WIN

SAN ANTONIO, Texas – Kansas State scored 30 unanswered points behind a solid performance from junior quarterback **Joe Hubener**, as the Wildcats topped the UTSA Roadrunners, 30-3, before 29,424 fans at the Alamodome.

Overcoming a slow start in the first quarter, K-State (2-0) had no trouble moving the ball, posting 418 yards of total offense on its way to a 27-point win. Holding a narrow 7-3 lead at the half, the Wildcats exploded for 23 points and 254 yards of total offense, including 111 on the ground, in the second half. It marked the second-straight game that the Wildcats scored at least 30 points.

Hubener finished the day with a career-high 243 yards passing on 12-of-23 attempts to go with a team-high 58 yards rushing and a touchdown. Hubener was one of six players that helped the Wildcats total 175 yards on the ground on 44 attempts and three touchdowns. Redshirt freshmen **Winston Dimel** and **Justin Silmon** each recorded touchdowns, as Silmon picked up his first career score to start the fourth quarter.

Dimel led all receivers with 80 yards on two catches, including a 53-yard reception in the second quarter, while senior **Andre Davis** had 73 yards on a team-high four catches.

On the defensive side, K-State allowed just three points on 229 total yards to UTSA (0-2), which had 32 points and 525 yards of total offense in its loss to No. 22 Arizona in the season opener. The Wildcats held the Roadrunners to just 37 rushing yards, the second-straight week that the defense has held an opponent to under 100 yards rushing.

The three points allowed through the first two games are the fewest since 2002.

Junior linebacker **Will Davis** led the defense with nine tackles on the day, while senior defensive tackle **Travis Britz** added four tackles of his own, including two sacks.

K-State got a strong performance from back-up kicker **Jack Cantele**, who replaced **Matthew McCrane** early in the game after he went out with an injury. Cantele went a perfect 3-of-3 on the day, converting from 29, 27, and 21 yards.

UTSA would jump on the scoreboard first, as place-kicker **Daniel Portillo** converted on a 51-yard field goal to cap a 10-play, 45-yard drive on the Roadrunners' first possession. The teams would trade possessions throughout the first quarter until Hubener scored from one-yard out with 11:34 left in the second quarter. The score capped a 9-play, 88-yard drive by the Wildcats, which was highlighted by Dimel's 53-yard catch.

Leading 7-3 at halftime, K-State responded with an 8-play, 41-yard drive to open the third quarter that was capped by a 29-yard field goal by Cantele at the 10:47 mark that gave the Wildcats a 10-3 lead. All but four yards of the drive came on a 36-yard reception by Davis from Hubener. After forcing a three-and-out, the team added a second Cantele field goal of the quarter — a 27-yarder at the 4:34 mark — to extend the lead to 13-3.

The Wildcats pushed their advantage to 20-3 just 10 seconds into the fourth quarter with a 14-yard touchdown run by Silmon, who had 38 of the drive's 62 yards on five carries.

K-State took advantage of terrific field position on its next possession, as the defense stopped the Roadrunners on 4th and 6 from its own 36 with 13:47 left in the fourth quarter. The team drove all the way to the UTSA 2 before a penalty stalled the drive, forcing Cantele's third field goal of the day — a 21-yarder — to give the Wildcats a 23-3 lead with 10:49 to play.

Dimel capped the game off with the team's third rushing touchdown of the game, punching it in from one yard out for his third score of the year. He finished the game with 98 total yards, including 80 yards receiving. The 10-play, 62-yard drive was highlighted by redshirt freshman **Dalvin Warmack**'s 22-yard scamper.

SCORING SUMMARY

Team	Qtr/Time	Scoring Play	Conversion	Plays-Yds-TOP	Score
UTSA	1st/10:39	Portillo 51 yd field goal		10-45-4:21	0-3
KS	2nd/11:34	Hubener 1 yd run	McCrane kick	9-88-4:32	7-3
KS	3rd/10:47	Cantele 29 yd field goal		8-41-4:13	10-3
KS	3rd/4:34	Cantele 27 yd field goal		8-69-5:00	13-3
KS	4th/14:50	Silmon 14 yd run	Cantele kick	7-62/3:30	20-3
KS	4th/10:49	Cantele 21 yd field goal		6-32-2:58	23-3
KS	4th/3:57	Dimel 1 yd run	Cantele kick	10-62-4:22	30-3

STATISTICAL LEADERS

Kansas State

Cook

Burton

Kusiiiig	ALL	tus	עו	Lg	AVg
Hubener	17	58	1	15	3.4
Warmack	5	40	0	22	8.0
Silmon	6	40	1	14	6.7
Dimel	8	18	1	5	2.2
Jones	7	11	0	5	1.6
Delton	1	8	0	8	8.0

Passing	C-A-I	Yds	TD	Lg	Sack
Hubener 12	2-23-0	243	0	53	2
Receiving	Rec	Yds	TD	Lg	
Davis	4	73	0	36	
Heath	3	25	0	10	

▶ UTSA

Rushing	Att	Yds	TD	Lg	Avg
Williams	10	31	0	10	3.1
Bias	1	11	0	11	11.0
Bellomy	4	4	0	8	1.0
Rhodes	2	2	0	1	1.0
Bogenschutz	7	-5	0	6	-0.7
Routese	1	-6	Λ	Λ	-6 N

Passing	C-A-I	Yds	TD	Lg	Sack
Bogenschutz 2	20-33-0	156	0	17	3
Bellomy	3-4-0	36	0	16	1

Receiving	Rec	Yds	TD	Lg	
Grubb	9	48	0	8	
Morgan II	4	45	0	14	
Thomas Jr.	3	30	0	13	
Taylor	2	27	0	17	
Taylor,A	2	20	0	10	
Jones	1	16	0	16	

GAME THREE LA TECH RV/RV K-STATE

0 10 3 10₍₁₀₎ - 33 3 7 10₍₁₆₎ - 39

Sept. 19 | Bill Snyder Family Stadium | Manhattan, Kan. | 2:05 p.m. | Att: 53,540



TEAM STATISTICS

TEAM STATISTICS	LA TECH	K-STATE
FIRST DOWNS	23	17
Rushing	12	8
Passing	11	8
Penalty	0	1
NET YARDS RUSHING	137	165
Rushing Attempts	38	45
Average Per Rush	3.6	3.7
Rushing Touchdowns	2	1
Yards Gained Rushing	175	186
Yards Lost Rushing	38	21
NET YARDS PASSING	314	195
Completions-Attempts-Int	30-51-0	15-26-0
Average Per Attempt	6.2	7.5
Average Per Completion	10.5	13.0
Passing Touchdowns	1	3
TOTAL OFFENSE YARDS	451	360
Total offense plays	89	71
Average Gain Per Play	5.1	5.1
Fumbles: Number-Lost	3-2	3-1
Penalties: Number-Yards	6-41	4-35
PUNTS-YARDS	5-216	6-248
Average Yards Per Punt	43.2	41.3
Net Yards Per Punt	38.2	37.0
Inside 20	2	2
50+ Yards	0	2
Touchbacks	0	0
Fair catch	1	4
KICKOFFS-YARDS	5-290	6-368
Average Yards Per Kickoff	58.0	61.3
Net Yards Per Kickoff	38.6	43.7
Touchbacks	1	2
Punt ret: Number-Yards-TD	1-26-0	2-25-0
Average Per Return	26.0	12.5
Kickoff ret: Number-Yds-TD	4-56-0	4-72-0
Average Per Return	14.0	18.0
Interceptions: Number-Yds-TD	0-0-0	0-0-0
Fumble Returns: Number-Yds-TD	0-0-0	0-0-0
Possession Time	28:26	31:34
1st Quarter	5:26	9:34
2nd Quarter	8:43	6:17
3rd Quarter	6:41	8:19
4th Quarter	7:36	7:24
Third-Down Conversions	4 of 18	6 of 16
Fourth-Down Conversions	3 of 4	0 of 0
Red-Zone Scores-Chances	5-6	6-7
Touchdowns	3-6	3-7
Field goals	2-6	3-7
Sacks By: Number-Yards	1-8	6-35
PAT Kicks	3-3	3-3
Field Goals	4-5	4-4

▶ Game Notes

- K-State started 3-0 for the first time since 2012 and the 17th time in Bill Snyder's 24 years... Each of the previous 17 times K-State started 3-0 under Snyder, the Wildcats won at least seven games and advanced to a bowl.
- It was the third overtime game in program history and the second-ever at Bill Snyder Family Stadium... It was K-State's first overtime game since defeating Texas A&M on Nov. 12, 2011, 53-50, in four overtimes... K-State is 2-1 in overtime games, including a 2-0 record at home.
- K-State went nine quarters to start the season without allowing a TD, surrendering its first touchdown with 3:30 left in the second quarter... It was the longest streak to start a season in school history in the post-World War II era (1945).
- Justin Silmon rushed a career-high and game-high 24 times for a career-high 119 yards... It was the fourth-most rushing yards by a freshman in school history, while it was the first 100-yard game by a K-State running back since John Hubert had 220 yards at Kansas in the 2013 regular-season finale.
- Defensive end Jordan Willis carded six tackles, including 3.5 sacks... His sack total ranks second in school history for a single game, just a half sack shy of tying the school record held by Chris Johnson (4.0) at Missouri in 2000.
- Linebacker Elijah Lee finished the game with a career-high 12 tackles... His previous career best was six in the season opener against South Dakota, while his season high during his freshman year of 2014 was four against UTEP.

K-STATE OUTLASTS LOUISIANA TECH IN 3 OTS

MANHATTAN, Kan. — Junior quarterback **Joe Hubener** connected on a 31-yard scoring strike to senior wide out **Kody Cook** in the third overtime to help propel Kansas State past Louisiana Tech, 39-33, on Saturday in front of 53,540 fans at Bill Snyder Family Stadium.

It was just the third time Kansas State (3-0) went into overtime in school history, and the second at Bill Snyder Family Stadium after the Wildcats topped Texas A&M in four overtimes in 2011

After **Charles Jones**' 2-point conversion failed leaving the score at 39-33, the Bulldogs (1-2, 0-1 C-USA) still had an opportunity to tie or win the game in the third overtime. However, the Wildcat defense forced quarterback **Jeff Driskel** to throw four-straight incomplete passes to preserve the victory.

Hubener led the K-State attack on offense in just his second-career start, going 15-of-26 for 195 yards and three touchdowns, including the game-winner to Cook. The pivotal play came with the Wildcats backed up to the Louisiana Tech 31 after an illegal block penalty and facing 3rd-and-16.

Cook recorded a standout day, catching a career-high four passes for a career-high 73 yards and a career-best two touchdowns, while sophomore linebacker **Elijah Lee** posted a career-high 12 tackles to go with two sacks and a forced fumble. Junior defense end **Jordan Willis** added six tackles, along with 3.5 sacks and a fumble recovery.

Senior place-kicker **Jack Cantele** went perfect on the day, hitting from 33, 38, 20, 44 yards to tie his career high of four field goals made in a game. Cantele now has made 23 career field goals, ranking him 10th in school history.

K-State opened the scoring as Cantele hit a 33-yard field goal to give the 'Cats a 3-0 lead with 6:03 remaining in the first quarter. Cantele would extend the lead four minutes into the second quarter, connecting on a 38-yard field goal to make it 6-0 at the 11:06 mark.

Louisiana Tech took the lead on the game's first touchdown on a 1-yard run by Driskel, giving the Bulldogs a 7-6 lead at the 3:30 mark.

The Bulldogs would strike again 13 seconds before halftime as kicker **Jonathan Barnes** hit on the first of four field goals on the day, this one from 25 yards out, to push the lead to 10-6. Driskel's arm again played a major factor in the drive, accounting for 50 of the 59 yards on the drive.

Louisiana Tech extended its lead to 13-6 in the third quarter, as Barnes connected on a 39-yard field goal to cap a 10-play, 38-yard drive at the 5:16 mark.

K-State scored its first touchdown of the game with just 17 seconds remaining in the third quarter, as Hubener connected with Cook for a 4-yard score to knot the game at 13-all. Driskel gave the Bulldogs the lead again at 20-13 with his second rushing touchdown of the game — an 8-yard scamper — just a few minutes into the fourth quarter.

Dominique Heath jump started the offense later in the quarter by returning a punt 58 yards to the Louisiana Tech 7. Jones would score two plays later to tie the game up at 20 with 7:04 to play.

K-State then retook the lead with less than three minutes remaining in the game, as Cantele hit on his third field goal of the day — a 21-yarder — to put the Cats ahead 23-20, but Barnes hit a game-tying field goal from 45 yards left with no time left on the clock to send the game to overtime.

SCORING SUMMARY

Team	Qtr/Time	Scoring Play	Conversion	Plays-Yds-TOP	Score
KS	1st/6:03	Cantele 33 yd field goal		9-64-4:29	0-3
KS	2nd/11:06	Cantele 38 yd field goal		12-62-6:11	0-6
LT	2nd/3:30	Driskel 1 yd run	Barnes kick	8-46-2:46	7-6
LT	2nd/0:13	Barnes 25 yd field goal		9-59-2:00	10-6
LT	3rd/5:16	Barnes 39 yd field goal		10-38-4:51	13-6
KS	3rd/0:17	Cook 4 yd pass from Hubener	Cantele kick	9-75-4:59	13-13
LT	4th/13:16	Driskel 8 yd run	Barnes kick	5-79-1:57	20-13
KS	4th/7:04	Jones 2 yd run	Cantele kick	2-7-0:48	20-20
KS	4th/2:44	Cantele 20 yd field goal		7-26-4:11	20-23
LT	4th/0:00	Barnes 45 yd field goal		11-60-1:16	23-23
KS	OT TO	Heath 22 yd pass from Hubener	Cantele kick	3-25	23-30
LT	OT TO	Taylor 6 yd pass from Driskel	Barnes kick	6-25	30-30
LT	20T	Barnes 32 yd field goal		7-10	33-30
KS	20T	Cantele 44 yd field goal		42	33-33
KS	30T	Cook 31 yd pass from Hubener	Jones rush failed	3-25	33-39

Passing

C-A-I

STATISTICAL LEADERS

► Kansas State							
Rushing	Att	Yds	TD	Lg	Avg		
Silmon	24	119	0	25	5.0		
Jones	7	33	1	13	4.7		
Hubener	8	9	0	6	1.1		
Gronkowski	2	4	0	3	2.0		
Discord.	1	1	0	1	0.0		

Passing	C-A-I	Yds	TD	Lg	Sack
Hubener 15	-26-0	195	3	31	1
Receiving	Rec	Yds	TD	Lg	
Burton	5	58	0	19	
Cook	4	73	2	31	
Heath	2	42	1	22	
Jones	2	10	0	6	
Gronkowski	1	9	0	9	
Cilman	1	2	۸	2	

▶ Lou	IISIa	na	reci	1	
Rushing	Att	Yds	TD	Lg	Avg
Dixon	17	81	0	36	4.8
Driskel	19	42	2	17	2.2
Henderson	1	12	0	12	12.0
McKnight	1	2	0	2	2.0

Vds TD

DII2KGI 20-31-0		314	1	აა	Ü
Receiving	Rec	Yds	TD	Lg	
Trent	12	148	1	33	
Henderson	6	81	0	22	
Dixon	5	25	0	9	
McKnight	4	39	0	17	
Watts	3	21	0	8	

GAME FOUR

RV/RV K-STATE 14 14 0 6 - 34 20/19 OKLA. STATE 7 13 6 10 - 36

Oct. 3 | Boone Pickens Stadium | Stillwater, Okla. | 3:05 p.m. | Att: 57,618



TEAM STATISTICS

	K-STATE	OSU
FIRST DOWNS	22	26
Rushing	9	2
Passing	8	23
Penalty	5	1
NET YARDS RUSHING	144	49
Rushing Attempts	42	27
Average Per Rush	3.4	1.8
Rushing Touchdowns	3	1
Yards Gained Rushing	196	83
Yards Lost Rushing	52	34
NET YARDS PASSING	207	441
Completions-Attempts-Int	13-25-1	35-56-1
Average Per Attempt	8.3	7.9
Average Per Completion	15.9	12.6
Passing Touchdowns	2	4
TOTAL OFFENSE YARDS	351	490
Total offense plays	67	83
Average Gain Per Play	5.2	5.9
Fumbles: Number-Lost	0-0	1-1
Penalties: Number-Yards	9-54	8-95
PUNTS-YARDS	6-285	4-150
Average Yards Per Punt	47.5	37.5
Net Yards Per Punt	42.2	37.5
Inside 20	0	2
50+ Yards	1	0
Touchbacks	1	0
Fair catch	3	2
KICKOFFS-YARDS	6-355	7-420
Average Yards Per Kickoff	59.2	60.0
Net Yards Per Kickoff	40.3	39.3
Touchbacks	1	2
Punt ret: Number-Yards-TD	2-0-0	2-12-0
Average Per Return	0.0	6.0
Kickoff ret: Number-Yds-TD	5-95-0	4-88-0
Average Per Return	19.0	22.0
Interceptions: Number-Yds-TD	1-0-0	1-0-0
Fumble Returns: Number-Yds-TD	1-9-0	0-0-0
Possession Time	34:33	25:27
1st Quarter	10:57	4:03
2nd Quarter	7:52	7:08
3rd Quarter	7:51	7:09
4th Quarter	7:53	7:07
Third-Down Conversions	4 of 11	9 of 15
Fourth-Down Conversions	1 of 1	1 of 1
Red-Zone Scores-Chances	5-5	5-5
	5-5	4-5
Touchdowns	Λ.Γ.	1-5
Field goals	0-5	
	0-5 2-9	6-40
Field goals		

▶ Game Notes

- K-State has now lost fivestraight games in Stillwater as the Wildcats' last win at OSU came in 1999 with an average margin of defeat being four points.
- Kansas State took a 28-20 lead into halftime, seeing a nation-leading 49-game winning streak snapped when leading at the half... The last time K-State lost when leading at halftime was a 41-39 setback at Oklahoma State in 2007 (led 21-17 at half)
- The Wildcats were 5-for-5 in the red zone on Saturday with all five scores being touchdowns... K-State only had eight touchdowns in 18 red zone trips over the first three games.
- . Senior Kody Cook made his 15th career start at wide receiver, but ended up playing a majority of the game at quarterback, completing 10-of-16 passes for 122 yards and two touchdown while rushing 21 times for 87 vards and another score... He became the first Wildcat since 2007 to rush, pass and catch a touchdown in the same season (Leon Patton) while he is the first Wildcat since at least 1988 to throw multiple touchdown passes in a season while also scoring touchdowns via a run and catch
- Redshirt freshman running back Justin Silmon rushed 15 times for 50 yards and one touchdown... He moved into fourth place in school history rushing yards among freshmen at 260, passing Darren Sproles (210, 2001) and Daniel Sams (235, 2012).
- Sophomore punter **Nick Walsh** recorded a season-high 47.5-yard average... It was just shy of his career high of 49.2 yards vs. UCLA in 2014.

LATE FIELD GOAL LIFTS OSU PAST K-STATE

STILLWATER, **Okla**. — Oklahoma State place-kicker **Ben Grogan** converted on a 37-yard field goal with 32 seconds left, as the Cowboys rallied past Kansas State, 36-34, at Boone Pickens Stadium.

After the Wildcats (3-1, 0-1 Big 12) took the lead 34-33 on a 5-yard touchdown run by junior quarterback **Joe Hubener** with 3:01 to play, the Cowboys (5-0, 2-0 Big 12) drove 45 yards over 10 plays to set up the game-winning score. K-State has now lost five-straight games at Boone Pickens Stadium by an average margin of just four points. The last Wildcat win in Stillwater came in 1999.

K-State led 28-13 after redshirt freshman running **Justin Silmon**'s 6-yard touchdown run with 4:37 left in the second quarter and held a 28-20 edge at halftime. The Cowboys outscored the Wildcats, 16-6, in the second half to snap K-State's nation-best 49-game winning streak when leading at halftime.

The Wildcats' offense posted 351 yards in the game, the fourth-straight game with at least 300 yards of total offense. The passing attack was led by senior **Kody Cook**, who replaced Hubener at quarterback midway through the first quarter. Cook went 10-for-16 for 122 yards and two touchdowns, while adding a team-high 87 yard rushing on 21 carries.

Cook also became the first Wildcat since 2007 to rush, pass and catch a touchdown pass in the same season and the first since at least 1988 to throw multiple touchdown passes while scoring touchdowns via a run and a catch.

Silmon rushed for 50 yards on 15 carries and one score. The effort moved him into fourth place in school history in rushing yards by a freshman with 260 yards.

On the defensive end, junior defensive back **Donnie Starks** posted a career-high 11 tackles in the game, while sophomore defensive back **Kaleb Prewett** also set a career high with nine tackles of his own. Senior defensive end **Marquel Bryant** recorded a sack in the game, tying a career high with three sacks this season. Defensive tackle **Will Geary** also tied a career high with his sack in the game.

K-State scored on its opening drive of the game with a 3-yard touchdown scamper by Cook, but Oklahoma State answered with a touchdown of their own on the next possession as quarterback **Mason Rudolph** connected with wide receiver James Washington for a 32-yard strike.

Cook would give the Wildcats a 14-7 lead with a 1:25 left in the first quarter, connecting with **Glenn Gronkowski** for a 4-yard touchdown pass. The score was Gronkowski's first of the season and the fifth touchdown of his career.

The Cowboys opened the scoring in the second half on a 4-yard touchdown pass from reserve quarterback **J.W. Walsh** to wideout **Jalen McCleskey**. However, the Wildcats would block the extra point, preserving a 14-13 lead. K-State then pushed the lead back to eight points just three minutes later as Cook threw his second touchdown pass of the day — a 17-yard completion to Burton to give the Wildcats a 21-13 lead.

The 'Cats would then take advantage of a Cowboy turnover, scoring in one play on a Silmon run from the 6-yard line to give the Wildcats a 28-13 lead with 4:37 remaining in the second quarter.

The lead was cut to eight with 46 seconds remaining in the half, as Oklahoma State took the ball 83 yards in 13 plays to set up a **Marcel Ateman** touchdown reception. Rudolph converted a pass to Ateman on 3rd-and-18 to keep the drive alive.

OSU scored the only points of the third quarter, pulling within two points at the 7-minute mark off of a **Raymond Taylor** 1-yard touchdown run. **Brandon Sheperd**'s 3-yard touchdown reception gave Oklahoma State its first lead of the game at 33-28 with 6:06 remaining in the game.

SCORING SUMMARY

Team	Qtr/Time	Scoring Play	Conversion	Plays-Yds-TOP	Score
KS	1st/10:09	Cook 3 yd run	Cantele kick	11-67-4:51	7-0
0SU	1st/7:31	Washington 32 yd pass from Rudolp	hGrogan kick	7-66-2:38	7-7
KS	1st/1:25	Gronkowski 4 yd pass from Cook	Cantele kick	11-74-6:06	14-7
OSU	2nd/13:14	McCleskey 4 yd pass from Walsh	Grogan kick blkd	13-64-3:11	14-13
KS	2nd/10:46	Burton 17 yd pass from Cook	Cantele kick	5-75-2:28	21-13
KS	2nd/4:37	Silmon 6 yd run	Cantele kick	1-6-0:06	28-13
0SU	2nd/0:46	Ateman 11 yd pass from Rudolph	Grogan kick	13-83-3:51	28-20
OSU	3rd/7:00	Taylor 1 yd run	Hays pass failed	8-71-2:47	28-26
0SU	4th/6:06	Sheperd 3 yd pass from Rudolph	Grogan kick	5-80-1:53	28-33
KS	4th/3:01	Hubener 5 yd run	Hubener pass failed	7-94-3:05	34-33
OSU	4th/0:32	Grogan 37 yd field goal		10-45-2:29	34-36

STATISTICAL LEADERS

► Kansas State Rushing Att Yds TD

Gronkowsk

COOK	41	0/	1	32	4.1
Silmon	15	50	1	8	3.3
Hubener	4	8	1	11	2.0
Passing	C-A-I	Yds	TD	Lg	Sack
Cook	10-16-0	122	2	36	4
Hubener	3-9-1	85	0	72	1
Receivin	g Rec	Yds	TD	Lg	
Receivin Heath	g Rec	Yds 49	TD 0	Lg 36	
Heath	3	49	0	36	
Heath Klein	3	49 36	0	36 17	
Heath Klein Burton	3 3 2	49 36	0 0 1	36 17 17	

▶ Oklahoma State

Att	Yds	TD	Lg	Avg
9	35	1	8	3.9
2	19	0	12	9.5
6	15	0	6	2.5
1	10	0	10	10.0
C-A-I	Yds	TD	Lg	Sack
1-55-1	437	3	47	2
1-1-0	4	1	4	0
Rec	Yds	TD	Lg	
8	83	0	22	
7	100	1	32	
6	101	1	27	
5	32	0	9	
3	56	1	47	
3	12	1	4	
1	40	0	40	
1	15	0	15	
	9 2 6 1 1 C-A-I 1-55-1 1-1-0 Rec 8 1 7 6 5 3	9 35 2 19 6 15 1 1 10 C-A-I Yds 1-55-1 437 1-1-0 4 Rec Yds 8 83 7 100 6 101 5 32 3 56 3 12 1 40	9 35 1 2 19 0 6 15 0 1 1 10 0 C-A-I Yds TD 1-55-1 437 3 1-1-0 4 1 Rec Yds TD 8 8 83 0 1 7 100 1 6 101 1 5 32 0 3 56 1 3 12 1 1 40 0	9 35 1 8 2 19 0 12 6 15 0 6 1 10 0 10 C-A-I Yds TD Lg I-55-1 437 3 47 I-10 4 1 4 Rec Yds TD Lg 8 83 0 22 7 100 1 32 6 101 1 27 5 32 0 9 3 56 1 47 3 12 1 4 1 40 0 40

GAME FIVE 2/2 TCU RV/RV K-STATE

52 7 28 10 45 0

Oct. 10 | Bill Snyder Family Stadium | Manhattan, Kan. | 6:35 p.m. | Att: 53,671



TEAM STATISTICS

	TCU	K-STATE
FIRST DOWNS	22	28
Rushing	7	14
Passing	13	8
Penalty	2	6
NET YARDS RUSHING	242	228
Rushing Attempts	23	48
Average Per Rush	10.5	4.8
Rushing Touchdowns	4	6
Yards Gained Rushing	247	261
Yards Lost Rushing	5	33
NET YARDS PASSING	301	157
Completions-Attempts-Int	20-30-2	13-33-1
Average Per Attempt	10.0	4.8
Average Per Completion	15.1	12.1
Passing Touchdowns	2	0
TOTAL OFFENSE YARDS	543	385
Total offense plays	53	81
Average Gain Per Play	10.2	4.8
Fumbles: Number-Lost	1-0	1-1
Penalties: Number-Yards	11-81	3-35
PUNTS-YARDS	3-99	5-218
Average Yards Per Punt	33.0	43.6
Net Yards Per Punt	27.0	43.6
Inside 20	0	3
50 + Yards	0	1
Touchbacks	0	0
Fair catch	0	4
KICKOFFS-YARDS	9-563	8-429
Average Yards Per Kickoff	62.6	53.6
Net Yards Per Kickoff	39.8	35.6
Touchbacks	7	0
Punt returns: Number-Yards-TD	0-0-0	2-18-0
Average Per Return	0.0	9.0
Kickoff returns: Number-Yds-TD	7-144-0	2-30-0
Average Per Return	20.6	15.0
Interceptions: Number-Yds-TD	1-60-1	2-2-0
Fumble Returns: Number-Yds-TD	0-0-0	0-0-0
Possession Time	20:15	39:45
1st Quarter	4:22	10:38
2nd Quarter	2:51	12:09
3rd Quarter	6:22	8:38
4th Quarter	6:40	8:20
Third-Down Conversions	5 of 9	8 of 14
Fourth-Down Conversions	0 of 0	0 of 0
Red-Zone Scores-Chances	2-3	6-6
Touchdowns	2-3	5-6
Field goals	0-3	1-6
Sacks By: Number-Yards	2-15	0-0
PAT Kicks Field Goals	5-5 1-1	6-6 1-1

▶ Game Notes

- · K-State scored 35 first-half points, the most since scoring 35 at Texas Tech in 2013... Of the 35 first-half points, 28 came in the second quarter, the most since also scoring 28 in the third quarter against Kansas in 2012.
- · K-State extended its scoring streak to 234 consecutive games, while the Wildcats have now scored at least two touchdowns in in a game to 56-straight games, the third-longest active streak in the nation.
- . A week after going 5-for-5 on touchdowns in the red zone at Oklahoma State the Wildcats were 6-for-6 in the red zone on Saturday night with six touchdowns... K-State only had eight touchdowns in 18 red zone trips over the first three games.
- · Senior quarterback Joe Hubener set career highs in rushing attempts, yards and touchdowns... His 111 yards on the ground were the most by a K-State quarterback since Jake Waters ran for 138 yards at Iowa State in 2004... His four rushing touchdowns tied for third in school history, one shy of the school record.
- · Charles Jones recorded his fifth career game with two or more rushing TDs and his first since the 2014 Oklahoma State game... His second-quarter touchdown run spanned 28 yards, which bettered his career high by 10 yards (18 yards at ISU in 2014).
- · Sophomore linebacker Elijah Lee recorded the first two interceptions of his career to go along with his three tackles... It was the first time a Wildcat had two picks in a game since Morgan Burns and Travis Green each had two last year against Texas Tech.

NO. 2 TCU RALLIES PAST K-STATE

MANHATTAN, Kan. - TCU quarterback Trevone Boykin connected with Josh Doctson for a 55yard touchdown pass with 1:10 remaining in the game as the Horned Frogs defeated K-State, 52-45, in front of 53,671 fans at Bill Snyder Family Stadium.

The Wildcats (3-2, 0-2 Big 12) saw most of its offensive production on the ground, rushing for 228 total yards on and scoring six rushing touchdowns. Junior quarterback Joe Hubener led all rushers with 111 yards on the ground and four rushing touchdowns, while Charles Jones added 75 yards and two touchdowns of his own.

Junior **Deante Burton** led all Wildcat receivers with a career-high five catches for a career-high 65 yards. Fellow junior **Kyle Klein** also added a career-high 57 yards on a career-high four catches.

On defense, the Wildcats were led by sophomore **Elijah Lee**, whose two interceptions were the first of his career. Sean Newlan and Donnie Starks each recorded five solo tackles in the game.

TCU (6-0, 3-0 Big 12) wasted no time getting on the board, scoring on its first play from scrimmage as **Aaron Green** scampered for an 86-yard touchdown run 18 seconds into the game.

K-State answered with a touchdown of its own on its first drive with a two-yard touchdown run by Hubener to tie the game at 7-7. Doctson's 32-yard touchdown reception from Boykin would give the Frogs a 14-7 lead at the 7:46 mark of the first quarter, but Hubener punched in his second score of the night, a 17-yard run, to tie the game up at 14 apiece with 12:51 remaining in the second quarter.

The Frogs regained the lead on their next drive as kicker Jaden Oberkrom connected on a 50-yard field goal to push the lead to 17-14, but K-State took its first lead of the game at the 6:56 mark of the second quarter as Jones scored on a career long 28-yard rush to give the Wildcats a

After the defense forced a Boykin interception, Jones would score his second rushing touchdown of the night to extend the lead to 28-17. Later, a 12-yard TCU punt set up the Wildcats with great field position for a second-straight position and the Wildcats would capitalize, as Hubener rushed for his third touchdown to give the 'Cats a 35-17 lead.

TCU cut into the lead early in the second half as Derrick Kindred returned a Hubener interception 60 yards to push the score to 35-24, and the Frogs would score six minutes later to cut the lead to just four points as Green scored from eight yards out.

The Wildcats scored their first points of the second half at the 12:21 mark in the fourth quarter as Hubener scored his fourth touchdown to give the 'Cats a 42-31, but the back-and-forth game went on as Boykin answered with a touchdown of his own with 7:55 remaining in the game, taking the ball himself for a 14-yard touchdown run. TCU attempted a two-point conversion, but the try was no good, giving K-State a five point lead at 42-37.

TCU regained the lead with just over six minutes remaining as Boykin scampered for a 69-yard score. A successful two-point conversion would give the Frogs a 45-42 lead.

Place-kicker Jack Cantele tied the game at 45-45 with 1:47 remaining after he connected on a 37-yard field goal. However, TCU answered two plays later to seal the game as Boykin connected with Doctson on a 55-yard pass to give the Frogs a 52-45 lead with 1:10 left in the game.

SCORING SUMMARY

Team	Qtr/Time	Scoring Play	Conversion	Plays-Yds-TOP	Score
TCU	1st/14:42	Green 86 yd run	Oberkrom kick	1-86-0:18	7-0
KS	1st/9:39	Hubener 2 yd run	Cantele kick	9-64-4:58	7-7
TCU	1st/7:46	Doctson 32 yd pass from Boykin	Oberkrom kick	6-59-1:42	14-7
KS	2nd/12:51	Hubener 17 yd run	Cantele kick	10-76-5:39	14-14
TCU	2nd/11:32	Oberkrom 50 yd field goal		5-42-1:14	17-14
KS	2nd/6:56	Jones 28 yd run	Cantele kick	8-75-4:36	17-21
KS	2nd/4:56	Jones 7 yd run	Cantele kick	4-24-1:44	17-28
KS	2nd/0:22	Hubener 1 yd run	Cantele kick	7-40-3:40	17-35
TCU	3rd/13:16	Kindred 60 yd interception return	Oberkrom kick		24-35
TCU	3rd/7:14	Green 8 yd run	Oberkrom kick	9-88-4:09	31-35
KS	4th/12:21	Hubener 1 yd run	Cantele kick	10-45-5:46	31-42
TCU	4th/7:55	Boykin 14 yd run	Boykin pass failed	11-70-4:22	37-42
TCU	4th/6:07	Boykin 69 yd run	Doctson pass	2-75-0:44	45-42
KS	4th/1:47	Cantele 37 yd field goal		8-55-4:20	45-45
TCU	4th/1:10	Doctson 55 yd pass from Boykin	Oberkrom kick	2-64-0:30	52-45

STATISTICAL LEADERS

Kansas State

Rushing	Att	Yds	TD	Lg	Avg
Hubener	26	111	4	26	4.3
Jones	13	75	2	28	5.8
Silmon	6	22	0	10	3.7
Heath	2	14	0	8	7.0
Gronkowski	1	6	0	6	6.0

Passing	C-A-I	Yds	TD	Lg	Sack
Hubener 13	-33-1	157	0	25	2
Receiving	Rec	Yds	TD	Lg	
Burton	5	65	0	17	

Receiving	Rec	Yds	TD	Lg
Burton	5	65	0	17
Klein	4	57	0	25
Heath	3	26	0	10
Reuter	1	9	0	9

▶ TCU

Boykin 20-30-2

Rusining	nu	ius	10	-5	n 15
Boykin	11	124	2	69	11.3
Green	11	121	2	86	11.0
Passing	C-A-I	Yds	TD	Lg	Sack

301

Receiving	Rec	Yds	TD	Lg	
Doctson	8	155	2	55	
Nixon	4	51	0	29	
Turpin	3	57	0	20	
White	3	18	0	6	

20

GAME SIX

19/19 OKLAHOMA
NR/RV K-STATE

14 21 13 7 - 55 0 0 0 0 - 0

Oct. 17 | Bill Snyder Family Stadium | Manhattan, Kan. | 2:41 p.m. | Att: 52,867



TEAM STATISTICS

	00	K-STATI
FIRST DOWNS	30	
Rushing	12	
Passing	18	
Penalty	0	(
NET YARDS RUSHING	232	6
Rushing Attempts	52	3
Average Per Rush	4.5	2.
Rushing Touchdowns	1	
Yards Gained Rushing	262	10
Yards Lost Rushing	30	3
NET YARDS PASSING	336	4
Completions-Attempts-Int	25-32-0	5-22-
Average Per Attempt	10.5	2.
Average Per Completion	13.4	9.
Passing Touchdowns	5	
TOTAL OFFENSE YARDS	568	11
Total offense plays	84	5
Average Gain Per Play	6.8	2.
Fumbles: Number-Lost	1-0	0-
Penalties: Number-Yards	3-24	1-
PUNTS-YARDS	2-76	8-32
Average Yards Per Punt	38.0	40.
Net Yards Per Punt	38.0	40.
Inside 20	0	
50+ Yards	0	
Touchbacks	0	
Fair catch	1	
KICKOFFS-YARDS	10-598	1-6
Average Yards Per Kickoff	59.8	65.
Net Yards Per Kickoff	38.4	40.
Touchbacks	7	
Punt returns: Number-Yards-TD	0-0-0	1-0-
Average Per Return	0.0	0.
Kickoff returns: Number-Yds-TD	0-0-0	3-39-
Average Per Return	0.0	13.
Interceptions: Number-Yds-TD	3-62-1	0-0-
Fumble Returns: Number-Yds-TD	0-0-0	0-0-
Possession Time	34:22	25:3
1st Quarter	6:24	8:3
2nd Quarter	7:20	7:4
3rd Quarter	7:53	7:0
4th Quarter	12:45	2:1
Third-Down Conversions	9 of 15	3 of 1
Fourth-Down Conversions	1 of 2	0 of
Red-Zone Scores-Chances	6-6	0-
Touchdowns	4-6	0-
Field goals	2-6	0-
	6-31	3_1
Sacks By: Number-Yards PAT Kicks	6-31 7-7	3-1 0-

▶ Game Notes

- Oklahoma extended its winning streak over K-State in Manhattan to six games as the Sooners have not lost in Manhattan since 1996... The road team has won each of the last five meetings as the last home team to win was Oklahoma in 2009.
- A capacity crowd of 52,867 attended today's game... It was the 24th consecutive sellout dating back to 2012 and its 33rd sellout since the 2009 season... It was also the 16th-largest crowd in school history as 17 of the 20 largest home crowds have come since the beginning of 2013.
- · K-State had its scoring streak of 234 consecutive games ended... It was the ninth-longest active streak in the nation, the second-longest active streak in the Big 12 and the 20th longest all-time... The Wildcats were held off the scoreboard for the first time since a 12-0 loss at Colorado in 1996... The scoring streak endured 153 conference games... K-State snapped a home scoring streak to 158-straight games as it was last held scoreless at home on Oct. 26, 1991 by Colorado (10-0).
- This was the worst home loss in terms of scoring margin by K-State in the Bill Snyder era and the worst loss by final margin since Oct. 26, 1974 at Oklahoma (63-0).
- Kansas State threw three interceptions this afternoon...
 It was the first time the Wildcats threw three picks in a game since Oct. 5, 2013 at Oklahoma State.
- Sophomore defensive tackle **Will Geary** set career highs in tackles (8), tackles for loss (3) and sacks (2).

K-STATE FALLS TO OKLAHOMA

MANHATTAN, Kan. — Kansas State had no answer for Oklahoma's offense as the Sooners put up 568 total yards on their way to a 55-0 victory over the Wildcats in front of a sold-out Bill Snyder Family Stadium. The loss marked the first time the Wildcats have been shutout at home since the 1991 season.

K-State's offense struggled to get anything going in the game, putting up 110 total yards in the game. Quarterbacks **Joe Hubener** and **Kody Cook** went a combined 5-for-22 for 45 yards and three interceptions between the pair.

Cook led all K-State rushers with 19 yards on the ground on 11 attempts. Junior **Charles Jones** led all running backs with 18 yards on five attempts. Overall, the Wildcats tallied 65 yards on the ground.

Sophomore defensive back **Sean Newlan** led K-State with a career-high 14 tackles. Redshirt freshman **Sam Sizelove** also had a career day, adding a career-high eight tackles, six of which were solo tackles. Sophomore defensive tackle **Will Geary** also set three new careers with eight tackles, three tackles for loss and two sacks in the game.

Quarterback **Baker Mayfield** led the Oklahoma offensive attack with five passing touchdowns on 20-of-27 attempts and 282 yards. Twelve different receivers caught passes led by **Dede Westbrook**'s five catches for 85 yards. Wide out **Sterling Shepard** had a pair of touchdown receptions on 83 yards receiving. Running back **Joe Mixon** had 73 yards on 15 carries to pace a Sooner rushing group that accumulated 232 yards on 30 carries.

Oklahoma opened the scoring 64 seconds into the game, taking the ball 75 yards in five plays to take the early 7-0 lead as Mayfield connected with Shepard for a 22-yard touchdown pass. Mayfield was perfect on the drive, completing all four of his passes for 71 yards.

The Sooners took advantage of good field position after a Hubener interception as Mixon caught a 10-yard pass from Mayfield to give the Sooners a 14-0 lead with nine minutes left in the first quarter.

Mayfield threw his third touchdown pass three minutes into the second quarter, connecting with Shepard on a 28-yard pass to push the lead to 21-0.

Oklahoma scored again with 7:29 remaining in the first half as wide receiver **Mark Andrews** caught a 3-yard pass from Mayfield, capping an 8-play, 58-yard drive to give Oklahoma a 28-0 advantage.

Another Hubener interception led to a fifth OU touchdown after the Sooners took the ball 27 yards on five plays to extend their lead to 35-0. The score was Mayfield's fifth touchdown pass of the half

Defensive back **Zack Sanchez** returned a Cook pass 38-yards to give the Sooners a 42-0 lead just 22 seconds into the second half. The interception was Sanchez's second pick of the game.

The Sooners tacked on three more points five minutes later as placekicker **Austin Seibert** connected on a field goal – a 20-yarder – to extend the lead to 45-0. A 36-yard pass from Mayfield to Westbrook set up the field goal attempt.

Seibert added another field goal, this one from 19-yards, on the Sooners' next drive to push the lead to 48-0. Oklahoma scored its final touchdown at the 9:44 mark of the fourth quarter, as Mixon scored the only rushing touchdown of the game to give the Sooners a 55-0 lead. The rush capped a 7:42 drive which went for 53 yards on 12 plays.

SCORING SUMMARY

Team	Qtr/Time	Scoring Play	Conversion	Plays-Yds-TOP	Score
0U	1st/13:56	Shepard 22 yd pass from Mayfield	Seibert kick	5-75-1:04	7-0
OU	1st/8:33	Mixon 10 yd pass from Mayfield	Seibert kick	2-16-0:27	14-0
0U	2nd/12:00	Shepard 28 yd pass from Mayfield	Seibert kick	5-80-1:26	21-0
OU	2nd/7:29	Andrews 3 yd pass from Mayfield	Seibert kick	8-58-2:51	28-0
0U	2nd/4:59	Westbrook 4 yd pass from Mayfield	Seibert kick	5-27-1:39	35-0
0U	3rd/14:38	Sanchez 38 yd interception return	Seibert kick		42-0
OU	3rd/9:27	Seibert 20 yd field goal		9-49-3:33	45-0
0U	3rd/3:28	Seibert 19 yd field goal		12-55-4:20	48-0
OU	4th/9:44	Mixon 1 yd run	Seibert kick	13-94-5:03	55-0

STATISTICAL LEADERS

Kansas State

Rushing	Att	Yds	TD	Lg	Avg
Cook	11	19	0	16	1.7
Jones	5	18	0	8	3.6
Hubener	9	16	0	7	1.8
Gronkowski	1	7	0	7	7.0
Silmon	3	3	0	4	1.0

Passing	C-A-I	Yds	TD	Lg	Sack
Hubener	4-14-2	39	0	31	2
Cook	1-8-1	6	0	6	4

Receiving	Rec	Yds	TD	Lg	
Cook	2	38	0	31	
Davis	1	6	0	6	
Klein	1	5	0	5	
Heath	1	-4	0	0	

▶ Oklahoma

Rushing	Att	Yds	TD	Lg	Avg
Mixon	15	73	1	15	4.9
Perine	11	56	0	13	5.1
Brooks	11	41	0	20	3.7
Mayfield	9	33	0	28	3.7

Passing	C-A-I	Yds	TD	Lg	Sack
Mayfield	20-27-0	282	5	36	3
Knight	4-4-0	53	0	34	0

Receiving	Rec	Yds	TD	Lg	
Westbrook	5	85	1	36	
Shepard	4	83	2	28	
Neal	4	55	0	20	
Mixon	3	29	1	14	
Perine	2	20	0	16	
Brooks	1	34	0	34	
Bothun	1	11	0	11	

GAME SEVEN

K-STATE **TEXAS**

9 23 3 13 0

Oct. 24 | Texas Memorial Stadium | Austin, Texas | 11:06 p.m. | Att: 88,283



TEAM STATISTICS		
	K-STATE	UT
FIRST DOWNS	15	20
Rushing	9	15
Passing	5	5
Penalty	1	0
NET YARDS RUSHING	135	274
Rushing Attempts	37	53
Average Per Rush	3.6	5.2
Rushing Touchdowns	0	3
Yards Gained Rushing	178	301
Yards Lost Rushing	43	27
NET YARDS PASSING	107	99
Completions-Attempts-Int	11-24-1	10-16-0
Average Per Attempt	4.5	6.2
Average Per Completion	9.7	9.9
Passing Touchdowns	1	0
TOTAL OFFENSE YARDS	242	373
Total offense plays	61	69
Average Gain Per Play	4.0	5.4
Fumbles: Number-Lost	2-0	0-0
Penalties: Number-Yards	5-27	3-35
PUNTS-YARDS	7-283	6-222
Average Yards Per Punt	40.4	37.0
Net Yards Per Punt	32.0	28.5
Inside 20	1	1
50 + Yards	1	1
Touchbacks	3	2
Fair catch	0	0
KICKOFFS-YARDS	3-170	4-258
Average Yards Per Kickoff	56.7	64.5
Net Yards Per Kickoff	42.0	40.2
Touchbacks	0	1
Punt returns: Number-Yards-TD	1-11-0	21-0
Average Per Return	11.0	-0.5
Kickoff returns: Number-Yds-TD	3-72-0	3-44-0
Average Per Return	24.0	14.7
Interceptions: Number-Yds-TD	0-0-0	1-0-0
Fumble Returns: Number-Yds-TD	0-0-0	0-0-0
Possession Time	29:20	30:40
1st Quarter	5:45	9:15
2nd Quarter	7:01	7:59
3rd Quarter	6:41	8:19
4th Quarter	9:53	5:07
Third-Down Conversions	4 of 14	7 of 15
Fourth-Down Conversions	1 of 2	0 of 1
Red-Zone Scores-Chances	2-2	4-5
Touchdowns	1-2	3-5
Field goals	1-2	1-5
Sacks By: Number-Yards	1-5	5-33
PAT Kicks	0-0	2-2
Field Goals	1-1	1-1
·		

▶ Game Notes

- · Saturday's game between Kansas State and Texas was the 16th meeting between the two teams as the Wildcats now hold a 9-7 advantage, but are just 3-6 in Austin... K-State dropped its fourth-straight game as the Wildcats are now in the midst of their first fourgame losing skid since a fivegame skid in 2008 and the first under head coach Bill Snyder since losing five-straight in
- · Kansas State has only scored nine total points in its last two games, the fewest in a two-game stretch since 2006 (6 points vs. Louisville, 3 points at Baylor).
- · Junior running back Charles Jones rushed 18 times for 122 yards... It was his first-career 100-yard rushing game and thus a new career high... His previous career best was 76 yards against UTEP on Sept. 27, 2014... It was the second time this season a K-State running back eclipsed the 100yard mark (Justin Silmon, 119 vs. Louisiana Tech) after no running back reached the mark in 2014.
- · Senior defensive tackle Travis Britz came away with a career-high nine tackles... He bettered his previous career high of seven last season against TCU... He also had a career-high 4.0 tackles for loss, the most by a Wildcat in a single game since lan Campbell had 5.0 against Illinois State in 2006
- · Senior cornerback Morgan Burns carded two tackles and a pass breakup... He now has at least one pass breakup in each of his last eight games played dating back to the 2014

K-STATE RALLY FALLS SHORT AT TEXAS

AUSTIN, Texas - Kansas State's rally from an early deficit fell short late in the second half, as Texas posted a 23-9 win on a rainy Saturday in front of 88,283 at DKR Texas-Memorial Stadium.

The Wildcats were down 16-0 midway through the second quarter before scoring nine straight points, including a 7-yard touchdown pass from quarterback Joe Hubener to wide receiver Dominque Heath just before halftime, to close the gap. A fourth-quarter touchdown by the Longhorns put the game out of reach.

Texas did its damage on the ground, rushing for 274 yards and three touchdowns, as running back Johnathan Gray had 103 yards on 18 carries. Backup quarterback Tyrone Swoopes scored all three of the Longhorns touchdowns on seven carries for 50 yards. Quarterback Jerrod Heard was 10-for-15 on the day for 99 yards. Heard also added 61 yards on the ground on 15 carries.

Kansas State doubled its offensive production from last week, putting up 242 total yards, including 135 yards on the ground. Running back Charles Jones led all rushers with career-high 122 total yards on 18 attempts. It was Jones' first 100-yard game of his career.

Hubener went 10-for-22 on the day for 97 yards with a touchdown and a pick. Backup quarterback Kody Cook was 1-for-2 in the game for 10 yards. Deante Burton led all Wildcat receivers with 39 yards. Heath added 23 yards on two receptions, including the Wildcats' only touchdown of the game.

On defense, senior defensive end Travis Britz set a new career highs with nine tackles and four tackles for loss. The four tackles for loss are the most by a Wildcat in a single game since 2006. Redshirt freshman Kendall Adams recorded a career-high seven tackles in his first career start.

Texas scored on its opening possession of the game, taking the ball 42 yards on 15 plays to set up a 28-yard field goal from **Nick Rose** to give the Longhorns a 3-0 lead. All 42 yards on the drive came on the ground to set up the field goal.

The Longhorns strung together another long drive on their next possession as Swoopes scored from 1-yard out, capping a 13-play, 80-yard drive to extend the lead to 10-0. D'Onta Foreman rushed for 28 yards, including a 15-yard run, to set up the score.

Swoopes scored his second touchdown of the day from two yards out on Texas' third possession, but a failed rush gave the Longhorns a 16-0 lead. The play was highlighted by a 46-yard scamper by Gray, who went for 63 yards on the drive.

K-State scored its first points of the game with 32 seconds remaining in the first half as a Hubener connected with Heath on a 7-yard touchdown pass. Despite an unsuccessful two-point conversion, the Wildcats pulled within 10 points of the Longhorns at 16-6 at halftime.

The Wildcats pulled even closer in the third quarter, as placekicker **Jack Cantele** connected on a 36-yard field goal to make the score 16-9. Jones rushed 26 of the drives 44 yards to set up the field goal.

Texas scored the only points of the fourth quarter, as Swoopes punched it in from 10 yards out for his third score of the game to seal the victory. Swoopes accounted for all 52 yards on the 3-play

SCORING SUMMARY

Qtr/Time	Scoring Play	Conversion	Plays-Yds-TOP	Score
1st/6:37	Rose 28 yd field goal		15-42-6:19	0-3
2nd/12:38	Swoopes 1 yd run	Rose kick	13-80-5:18	0-10
2nd/6:48	Swoopes 2 yd run	TEAM rush failed	8-80-3:32	0-16
2nd/0:32	Heath 7 yd pass from Hubener	Hubener pass failed	10-78-4:43	6-16
3rd/7:18	Cantele 36 yd field goal		9-44-4:16	9-16
4th/1:47	Swoopes 10 yd run	Rose kick	3-52-1:15	9-23
	1st/6:37 2nd/12:38 2nd/6:48 2nd/0:32 3rd/7:18	1st/6:37 Rose 28 yd field goal 2nd/12:38 Swoopes 1 yd run 2nd/6:48 Swoopes 2 yd run 2nd/0:32 Heath 7 yd pass from Hubener 3rd/7:18 Cantele 36 yd field goal	1st/6:37 Rose 28 yd field goal 2nd/12:38 Swoopes 1 yd run Rose kick 2nd/6:48 Swoopes 2 yd run TEAM rush failed 2nd/0:32 Heath 7 yd pass from Hubener Hubener pass failed 3rd/7:18 Cantele 36 yd field goal	1st/6:37 Rose 28 yd field goal 15-42-6:19 2nd/12:38 Swoopes 1 yd run Rose kick 13-80-5:18 2nd/6:48 Swoopes 2 yd run TEAM rush failed 8-80-3:32 2nd/0:32 Heath 7 yd pass from Hubener Hubener pass failed 10-78-4:43 3rd/7:18 Cantele 36 yd field goal 9-44-4:16

STATISTICAL LEADERS

Kansas State

Rushing	Att	Yds	TD	Lg	Avg
Jones	18	122	0	22	6.8
Hubener	15	18	0	18	1.2
Silmon	2	-2	0	3	-1.0
Cook	2	-3	0	0	-1.5

Passing	C-A-I	Yds	TD	Lg	Sack
Hubener	10-22-1	97	1	16	4
Cook	1-2-0	10	0	10	1

Receiving	Rec	Yds	TD	Lg	
Burton	5	39	0	10	
Heath	2	23	1	16	
Davis	2	17	0	10	
Gronkowski	1	16	0	16	
Klein	1	12	0	12	

▶ Texas

Rushing	Att	Yds	TD	Lg	Avg
Gray	18	103	0	46	5.7
Heard	15	61	0	16	4.1
Swoopes	7	50	3	29	7.1
Foreman	10	43	0	15	4.3
Warron III	2	10	Λ	1/	0.5

Passing	C-A-I	Yds	TD	Lg	Sack
Heard	10-15-0	99	0	28	1
Swoopes	0-1-0	0	0	0	0

Receiving	Rec	Yds	TD	Lg	
Johnson	6	41	0	14	
Burt	2	25	0	20	
Bluiett	1	28	0	28	
Beck	1	5	0	5	

GAME EIGHT

2/2/6 BAYLOR K-STATE

14 24 3

Nov. 5 | Bill Snyder Family Stadium | Manhattan, Kan. | 6:35 p.m. | Att: 52,108



TEAM STATISTICS

	BU	K-STATE
FIRST DOWNS	20	22
Rushing	5	15
Passing	14	6
Penalty	1	1
NET YARDS RUSHING	103	258
Rushing Attempts	34	48
Average Per Rush	3.0	5.4
Rushing Touchdowns	1	2
Yards Gained Rushing	127	280
Yards Lost Rushing	24	22
NET YARDS PASSING	419	172
Completions-Attempts-Int	23-33-0	13-23-2
Average Per Attempt	12.7	7.5
Average Per Completion	18.2	13.2
Passing Touchdowns	3	1
TOTAL OFFENSE YARDS	522	430
Total offense plays	67	71
Average Gain Per Play	7.8	6.1
Fumbles: Number-Lost	1-0	2-1
Penalties: Number-Yards	11-119	7-39
PUNTS-YARDS	4-111	3-107
Average Yards Per Punt	27.8	35.7
Net Yards Per Punt	27.8	29.0
Inside 20	1	(
50 + Yards	0	(
Touchbacks	0	1
Fair catch	1	1
KICKOFFS-YARDS	6-323	5-261
Average Yards Per Kickoff	53.8	52.2
Net Yards Per Kickoff	40.0	34.2
Touchbacks	1	2
Punt returns: Number-Yards-TD	0-0-0	1-0-0
Average Per Return	0.0	0.0
Kickoff returns: Number-Yds-TD	3-40-0	5-58-0
Average Per Return	13.3	11.6
Interceptions: Number-Yds-TD	2-0-0	0-0-0
Fumble Returns: Number-Yds-TD	0-0-0	0-0-0
Possession Time	21:59	38:01
1st Quarter	2:42	12:18
2nd Quarter	5:29	9:31
3rd Quarter	5:49	9:11
4th Quarter	7:59	7:01
Third-Down Conversions	5 of 14	4 of 11
Fourth-Down Conversions	3 of 3	2 of 3
Red-Zone Scores-Chances	3-4	3-3
Touchdowns	2-4	2-3
Field goals	1-4	1-3
	1-15	3-13
Sacks By: Number-Yards PAT Kicks	4-4	3-3

▶ Game Notes

- · K-State's first touchdown drive took 17 plays and 9 minutes, 17 seconds... It was the longest drive in terms of plays since the 2014 Alamo Bowl against UCLA (17 plays) and the longest in terms of time since a 9 minute, 54 second touchdown drive against Washington in the 1999 Holilday Bowl.
- · Junior quarterback Joe Hubener logged career highs in rushes (29) and rushing yards (153)... His 153 vards were the fifth most in school history by a quarterback... It was his second career 100-yard game after a 111-yard effort against TCU, a game in which he had a then-career high 26 carries.
- · Junior running back Charles Jones rushed 16 times for 76 vards... Jones has accounted for 281 of his season total 378 rushing yards in his last four games, which featured a 122yard effort in the last game at Texas lones has rushed for 75 or more yards five times in his career, including three times this season... Tonight's game put Jones' career rushing total at 918 vards, 82 vards shy of becoming the 27th player in school history with 1,000 career rushing yards.
- · Redshirt freshman running back Justin Silmon rushed twice times for 28 yards... He moved into second place in school history in rushing yards among freshmen at 311 yards, passing Parrish Fisher (289 vards: 2005) and Roosevelt Duncan (304 yards; 1976).
- · Senior wide receiver Kody Cook led the Wildcats with a career-high six receptions for 71 yards... Cook has two career games with 70 or more yards receiving (career-high: 73 vs. Louisiana Tech).

CATS DROP CLOSE DECISION TO NO. 2 BAYLOR

MANHATTAN, Kan. – Kansas State rallied for 14 points in the fourth quarter to pull within a touchdown, but a late interception helped No. 2/2 Baylor hold on for a 31-24 win in front of a sold-out Bill Snyder Family Stadium.

The 31 points were the fewest scored by the Bear offense since scoring 27 at West Virginia during the 2014 season.

Baylor true freshman quarterback Jarret Stidham led the way for the Bears in his first-career start, going 23-for-33 for 419 yards and three touchdowns. Stidham also added a score on the ground. Wide receiver **Corey Coleman** recorded 216 receiving yards and two touchdowns.

K-State quarterback Joe Hubener led the way for the Wildcats, rushing for a career-high 153 yards on a career-high 29 attempts with two touchdowns. He also added 151 yards through the air, going 12-for-21 with a touchdown pass. Wide-out Kody Cook also had a career night receiving, leading all Wildcat wide receivers with a career-high 71 yards on a career-high six catches.

Sophomore Sean Newlan led all Wildcat defenders with nine tackles. Junior linebacker Will Davis recorded his first sack, in the first half, while fellow junior Donnie Starks posted a career-high two pass breakups.

Baylor opened the scoring on its opening drive, capping off a seven-play, 81-yard drive in 1:46 with a one-yard touchdown run by Stidham to give the Bears a 7-0 lead. The 1-yard touchdown run was the first score of the true freshman's career.

The Wildcats answered with a touchdown on the next drive as Hubener scored from a yard out to tie the game at 7-7. The drive went for 88 yards on 17 plays and was highlighted by two successful fourth-down conversions to keep the drive alive. It was also the longest drive in terms of time since a 9 minute, 54 second touchdown drive against Washington in the 1999 Holiday Bowl.

Stidham threw his first career touchdown pass four plays later, connecting with **K.D. Cannon** on a 55-yard touchdown pass to extend the lead to 14-7, and the Bears wasted no time after a Hubener interception as Stidham connected with Coleman on an 81-yard touchdown pass at the 7:06 mark of the second quarter.

K-State scored on its opening drive of the second half as placekicker Jack Cantele connected on a 36-yard field goal to cut the lead to 11 at 21-10.

Coleman scored his second touchdown of the night for the Bears on a 3-yard pass from Stidham to give Baylor a 28-10 lead with 5:10 remaining in the third quarter, and BU extended its lead to 31-10 with 12:20 remaining in the fourth quarter as placekicker Chris Callahan hit a 39-vard field goal.

Hubener scored his eighth rushing touchdown of the season to pull the Wildcats within 14 points at 31-17 as the quarterback took the ball 34 yards for the score with 9:47 remaining in the game. The 34-yard rush was the longest of Hubener's career.

The Wildcats scored a touchdown on their next possession as Hubener hooked up with Deante Burton for a 10-yard touchdown pass with 4:07 left in the game to push the score to 31-24. Fullback Winston Dimel's 46-yard reception highlighted the scoring drive for the Wildcats.

SCORING SUMMARY

Team	Qtr/Time	Scoring Play	Conversion	Plays-Yds-TOP	Score
BU	1st/13:14	Stidham 1 yd run	Callahan kick	7-81-1:46	7-0
KS	1st/3:53	Hubener 1 yd run	Cantele kick	17-88-9:17	7-7
BU	1st/2:57	Cannon 55 yd pass from Stidham	Callahan kick	4-75-0:56	14-7
BU	2nd/7:06	Coleman 81 yd pass from Stidham	Callahan kick	1-81-0:10	21-7
KS	3rd/10:47	Cantele 36 yd field goal		9-49-4:08	21-10
BU	3rd/5:10	Coleman 3 yd pass from Stidham	Callahan kick	8-68-2:39	28-10
BU	4th/12:20	Callahan 39 yd field goal		15-58-4:19	31-10
KS	4th/9:47	Hubener 34 yd run	Cantele kick	5-84-2:26	31-17
KS	4th/4:07	Burton 10 yd pass from Hubener	Cantele kick	7-77-4:21	31-24

STATISTICAL LEADERS

► Kansas State								
Rushing	Att	Yds	TD	Lg	Avg			
Hubener	29	153	2	34	5.3			
Jones	16	76	0	13	4.8			
Silmon	2	28	0	19	14.0			
Gronkowski	1	1	0	1	1.0			

Passing	C-A-I	Yds	TD	Lg	Sack
Hubener 12	2-21-1	151	1	46	1
Cook	1-2-1	21	0	21	0
Receiving	Rec	Yds	TD	Lg	
Cook	2	71	٥	21	

Receiving	Rec	Yds	TD	Lg	
Cook	6	71	0	31	
Dimel	2	58	0	46	
Jones	2	23	0	21	
Burton	2	17	1	10	
Heath	1	3	0	3	

▶ Baylor									
Rushing	Att	Yds	TD	Lg	Avg				
Linwood	13	72	0	11	5.5				
Chafin	10	39	0	11	3.9				
Coleman	2	2	0	1	1.0				
Stidham	7	1	1	8	0.1				

Passing	C-A-I	Yds	TD	Lg	Sack
Stidham 23	-33-0	419	3	81	3
Receiving	Rec	Yds	TD	Lg	
Coleman	11	216	2	81	
Cannon	4	108	1	55	

Receiving	Rec	Yds	TD	Lg	
Coleman	11	216	2	81	
Cannon	4	108	1	55	
Lee	4	61	0	21	
Linwood	3	29	0	21	
Penning	1	5	0	5	

GAME NINE K-STATE TEXAS TECH

7 14 7 16 - 44 28 7 10 14 - 59

Nov. 14 | Jones AT&T Stadium | Lubbock, Texas | 2:40 p.m. | Att: 53,833



TEAM STATISTICS

TEAM STATISTICS		
	K-STATE	TT
FIRST DOWNS	19	32
Rushing	6	15
Passing	11	16
Penalty	2	1
NET YARDS RUSHING	123	274
Rushing Attempts	34	40
Average Per Rush	3.6	6.8
Rushing Touchdowns	3	5
Yards Gained Rushing	141	296
Yards Lost Rushing	18	22
NET YARDS PASSING	289	384
Completions-Attempts-Int	19-42-1	33-43-0
Average Per Attempt	6.9	8.9
Average Per Completion	15.2	11.6
Passing Touchdowns	2	3
TOTAL OFFENSE YARDS	412	658
Total offense plays	76	83
Average Gain Per Play	5.4	7.9
Fumbles: Number-Lost	1-1	1-1
Penalties: Number-Yards	7-55	7-73
PUNTS-YARDS	7-302	4-206
Average Yards Per Punt	43.1	51.5
Net Yards Per Punt	38.4	43.0
Inside 20	4	0
50 + Yards	1	2
Touchbacks	1	0
Fair catch	3	0
KICKOFFS-YARDS	6-369	10-597
Average Yards Per Kickoff	61.5	59.7
Net Yards Per Kickoff	42.8	30.1
Touchbacks	3	3
Punt returns: Number-Yards-TD	2-34-0	1-13-0
Average Per Return	17.0	13.0
Kickoff returns: Number-Yds-TD	7-221-1	3-37-0
Average Per Return	31.6	12.3
Interceptions: Number-Yds-TD	0-0-0	1-32-0
Fumble Returns: Number-Yds-TD	0-0-0	1-2-0
Possession Time	30:44	29:16
1st Quarter	6:47	8:13
2nd Quarter	9:51	5:09
3rd Quarter	7:26	7:34
4th Quarter	6:40	8:20
Third-Down Conversions	7 of 17	7 of 12
Fourth-Down Conversions	1 of 2	0 of 0
Red-Zone Scores-Chances	5-5	7-7
Touchdowns	4-5	7-7
Field goals	1-5	0-7
Sacks By: Number-Yards	2-22	2-11
PAT Kicks	5-5	8-8
Field Goals	1-1	1-2

▶ Game Notes

- The kickoff-return touchdown by Morgan Burns was the fifth non-offensive touchdown by K-State in its last four trips to Texas Tech... In 2009, Jeffrey Fitzgerald returned an interception 17 yards for a touchdown... In 2011, Nigel Malone returned an interception 24 yards for a touchdown and Tyler Lockett returned a kickoff 100 yards to paydirt... In 2013, Ty Zimmerman picked off a pass and returned it 43 yards for a score.
- Senior wide receiver **Kyle Klein** hauled in six passes for 131 yards, which featured a 35-yard reception... It was a new career high in all three categories... His previous career highs were four receptions for 57 yards, including a long of 25, against TCU on October 10... It was the first 100-yard receiving game by a Wildcat this season.
- · Senior Morgan Burns returned seven kickoffs for a school-record 221 vards and one touchdown... He took Texas Tech's first kickoff 93 yards for a score... His 221 yards broke the school record held by Aubrey Quarles at North Texas in 2010 (197)... It was the most kickoff-return yards in the Big 12 since Texas' Fozzy Whittaker had 252 yards against Oklahoma State in 2011 He moved into fifth place in school history in career kickoff-return yards (1,112) after entering the game in ninth place, while he entered the top-10 list for kickoff-return yards for a season as he is now fourth (678).
- Burns' kickoff-return TD was the second this season and the third of his career... He moved into a tie for second place in school history for a season and into sole possession of third place for a career.

CATS COME UP SHORT IN HIGH-SCORING AFFAIR

LUBBOCK, Texas – Kansas State pulled within one possession late in the fourth quarter, but it was not enough as the Wildcats fell to Texas Tech, 59-44, at Jones AT&T Stadium.

The setback extended the Wildcats' losing streak to six games, the longest since dropping seven straight in 1989.

Down 28-7 after one quarter of action, K-State rallied to within 52-44 with 3:38 remaining in the contest behind quarterback **Joe Hubener**'s three touchdown runs. However, Texas Tech was able to recover the on-side kick before scoring for the final time with 1:02 to play.

Hubener had a productive afternoon, throwing for 289 yards on 19-of-40 passing and two touchdowns to go with his three scores on the ground. Running back **Charles Jones** fell one yard short of a 100-yard day, rushing for 99 yards, as he became the 27th player in school history with 1,000 career rushing yards.

Receiver **Kyle Klein** posted the first 100-yard receiving day for the Wildcats, catching a career-high six passes for a career-high 131 yards. Wide out **Dominique Heath**'s 6-yard touchdown in the fourth quarter moved him into fourth place in school history in receptions (22) and yards (267) by a freshman.

On defense, sophomore defensive back **Kaleb Prewett** set a career high in tackles with 12, three more than his previous career high set against Oklahoma State on Oct. 3. Fellow sophomore **Will Geary** recorded his second-career forced fumble and recovered his first fumble of his career. **Elijah Lee** recorded 11 tackles, including a sack.

Texas Tech sophomore quarterback **Patrick Mahomes** completed 33-of-42 passes for three touchdowns and added 14 yards on the ground for one touchdown. Senior running back **DeAndre Washington** had a career day, rushing for a career-high 248 yards for a career-high three touchdowns. The 658 yards of total offense tallied by the Red Raiders was the most by a Wildcat opponent since 2011.

Texas Tech opened the scoring less than three minutes into the game, as Mahomes connected with **Justin Stockton** for a 17-yard touchdown pass.

On the ensuing kickoff, the Wildcats used strong downfield blocking to open up a hole for **Morgan Burns**, who returned the kick 93 yards for a touchdown to tie the game at 7-7.

But Tech fired back with 21-straight points to take a 28-7 lead after the first quarter, the most points allowed in a quarter by the Wildcat defense since 2008, and K-State played catch up for the rest of the game.

SCORING SUMMARY

Team	Qtr/Time	Scoring Play	Conversion	Plays-Yds-TOP	Score
TTU	1st/12:08	Stockton 17 yd pass from Mahomes	Hatfield kick	9-75-2:52	0-7
KS	1st/11:56	Burns 93 yd kickoff return	Cantele kick		7-7
TTU	1st/10:15	Washington 5 yd run	Hatfield kick	5-75-1:41	7-14
TTU	1st/7:51	Washington 80 yd run	Hatfield kick	2-80-0:19	7-21
TTU	1st/4:47	Stockton 7 yd run	Hatfield kick	4-63-1:32	7-28
KS	2nd/6:02	Hubener 1 yd run	Cantele kick	10-71-5:10	14-28
TTU	2nd/3:43	Lauderdale 19 yd pass from Mahomes	Hatfield kick	6-70-2:19	14-35
KS	2nd/2:04	Hubener 1 yd run	Cantele kick	6-74-1:39	21-35
KS	3rd/10:00	Hubener 1 yd run	Cantele kick	5-19-2:25	28-35
TTU	3rd/7:37	Stockton 20 yd pass from Mahomes	Hatfield kick	8-81-2:23	28-42
TTU	3rd/5:14	Hatfield 48 yd field goal		4-3-1:11	28-45
TTU	4th/11:30	Mahomes 4 yd run	Hatfield kick	16-87-6:32	28-52
KS	4th/7:25	Heath 6 yd pass from Hubener	Hubener pass failed	10-60-4:05	34-52
KS	4th/5:04	Klein 33 yd pass from Hubener	Cantele kick	1-33-0:07	41-52
KS	4th/3:38	Cantele 43 yd field goal		6-26-1:26	44-52
TTU	4th/1:02	Washington 12 yd run	Hatfield kick	7-43-2:36	44-59

Passing

C-A-I

STATISTICAL LEADERS

▶ Kansas State						
Rushing	Att	Yds	TD	Lg	Avg	
Jones	18	99	0	15	5.5	
Silmon	1	14	0	14	14.0	
Hubener	14	9	3	7	0.6	
Dimel	1	1	0	1	1.0	

Passing	C-A-I	Yds	TD	Lg	Sack
Hubener 19	9-41-1	289	2	35	2
Receiving	Rec	Yds	TD	Lg	
Klein	6	131	1	35	
Heath	4	49	1	24	
Cook	2	39	0	34	
West	2	36	0	27	
Burton	2	17	0	11	
Jones	2	7	0	8	
Douter	1	10	Λ	10	

► Tex	as 🛚	Гесr	1		
Rushing	Att	Yds	TD	Lg	Avg
Washington	27	248	3	80	9.2
Mahomes	11	14	1	7	1.3
Stockton	2	12	1	7	6.0

Yds

TD

Mahomes 33-	-42-0	384	3	53	2
Receiving	Rec	Yds	TD	Lg	
Lauderdale	10	94	1	35	
Stockton	5	67	2	20	
Grant	4	78	0	53	
Sadler	4	52	0	19	
Davis	4	41	0	24	
Washington	4	36	0	16	
Ratson	2	16	Λ	10	

GAME TEN

IOWA STATE K-STATE

28 35 7 7 17 38

Nov. 21 | Bill Snyder Family Stadium | Manhattan, Kan. | 11:05 a.m. | Att: 53,297



TEAM STATISTICS

TEAM STATISTICS		
	IS	K-STATE
FIRST DOWNS	21	22
Rushing	10	11
Passing	11	11
Penalty	0	0
NET YARDS RUSHING	238	165
Rushing Attempts	44	41
Average Per Rush	5.4	4.0
Rushing Touchdowns	2	2
Yards Gained Rushing	265	183
Yards Lost Rushing	27	18
NET YARDS PASSING	210	220
Completions-Attempts-Int	15-20-0	19-33-0
Average Per Attempt	10.5	6.7
Average Per Completion	14.0	11.6
Passing Touchdowns	3	2
TOTAL OFFENSE YARDS	448	385
Total offense plays	64	74
Average Gain Per Play	7.0	5.2
Fumbles: Number-Lost	8-4	1-1
Penalties: Number-Yards	2-15	5-35
PUNTS-YARDS	3-105	3-116
Average Yards Per Punt	35.0	38.7
Net Yards Per Punt	28.3	22.0
Inside 20	0	0
50 + Yards	0	0
Touchbacks	1	0
Fair catch	1	1
KICKOFFS-YARDS	6-334	7-378
Average Yards Per Kickoff	55.7	54.0
Net Yards Per Kickoff	26.8	40.6
Touchbacks	0	0
Punt returns: Number-Yards-TD	2-50-0	0-0-0
Average Per Return	25.0	0.0
Kickoff returns: Number-Yds-TD	5-94-0	5-173-1
Average Per Return	18.8	34.6
Interceptions: Number-Yds-TD	0-0-0	0-0-0
Fumble Returns: Number-Yds-TD	01-0	0-0-0
Possession Time	28:24	31:36
1st Quarter	8:21	6:39
2nd Quarter	6:55	8:05
3rd Quarter	4:57	10:03
4th Quarter	8:11	6:49
Third-Down Conversions	5 of 11	7 of 14
Fourth-Down Conversions	1 of 3	1 of 4
Red-Zone Scores-Chances	2-3	4-4
Touchdowns	2-3	4-4
Field goals	0-3	0-4
Sacks By: Number-Yards	3-10	5-18
PAT Kicks	5-5	5-5
Field Goals	0-0	1-1

Game Notes

- · K-State has now won each of the last eight games and 22 of the last 26 meetings dating back to 1990... It was also Bill Snyder's 20th win in 24 tries against Iowa State, the most wins by a current FBS head coach over one opponent.
- · The 21-point deficit overcome by the Wildcats ties for the biggest comeback in school history, a feat accomplished three other times... The last time a Wildcat team overcame a 21-point deficit was at Missouri on Nov. 6, 2004.
- . The reigning Big 12 Special Teams Player of the Week. senior Morgan Burns returned four kickoffs for 168 yards and one touchdown on a 100-yard return... It was his third return touchdown this year to rank second place in school history, while he now has four in his career to tie for second... It was the first time in school history a player recorded a pair of 100vard returns in one season... It was also the first time since Tyler Lockett in 2011 (Texas Tech and Kansas) a Wildcat returned a kickoff for a touchdown in consecutive games.
- Junior fullback Glenn Gronkowski threw a four-yard touchdown pass to Winston Dimel in the first quarter... It was the Wildcats' first TD nass by a non-quarterback since Daniel Thomas threw a 67yard pass to Aubrey Quarles at Baylor in 2010.
- . Running back Charles Jones rushed 15 times for 65 yards and two touchdowns... Jones has accounted for 455 of his season total 542 rushing yards in his last six games (83.9 percent of season total).

LATE RALLY PROPELS K-STATE PAST ISU

MANHATTAN, Kan. - Kansas State scored 10 points, including a game-winning Jack Cantele 42yard field goal, in the final 42 seconds of the game to cap a 21-point comeback as the Wildcats defeated the Iowa State Cyclones, 38-35, in front of 53,297 fans at Bill Snyder Family Stadium.

K-State, which was down 35-14 at halftime, tied the school record for largest comeback victory, the last coming at Missouri on Nov. 6, 2004, after trailing the Tigers 21-0 in the second quarter.

The win snapped a six-game losing streak by K-State (4-6, 1-6 Big 12), the school's longest

Joe Hubener threw for 216 yards on 18-of-31 passing and one touchdown to go with 90 yards on 20 attempts. Junior Charles Jones carried the ball 15 times for 65 yards, including two TDs.

Kody Cook led all Wildcat receivers with 68 yards on five catchesm, while fellout wide-out Domingue Heath caught five passes for 31 yards.

On defense, redshirt freshman Kendall Adams recorded a career-high 12 tackles and his first career sack. Linebacker Charmeachealle Moore also added double-digit tackles with 10, as well as a sack. Jordan Willis forced two fumbles during the game, while Will Geary and Marquel Bryant each forced one as the Wildcats forced four of Iowa State's eight fumbles.

Iowa State (3-8, 3-6 Big 12) opened the scoring as QB Joel Lanning connected with Trever Ryen on a 21-yard touchdown pass, but K-State answered on the next drive with a 4-yard touchdown pass from fullback Glenn Gronkowski to fellow fullback Winston Dimel to tie the game, 7-7.

The Cyclones took advantage of good field position after a Wildcat fumble on the 4-yard line, as Lanning scored on a 1-yard rush on 4th-and-goal to push the Cyclone lead to 14-7.

Lanning threw his second touchdown of the day on Iowa State's next possession, hitting Lazard on a 30-yard score, but reigning Big 12 Special Teams Play of the Week honoree Morgan Burns quickly answered as he returned the ensuing kickoff 100 yards to cut the lead to 21-14. The score was Burns' third return touchdown this year, while he became the first player with two 100-yard returns in a year

lowa State answered two plays later when tailback Mike Warren broke out for a 76-yard touchdown run to push the lead to 28-14 with 7:34 remaining before halftime, and ISU extended the lead to 35-14 just 29 seconds before halftime as Lanning hooked up with Lazard on a 16-yard

K-State opened the second half by marching 67 yards in just over six minutes on 12 plays to set up an 8-yard run by Jones to cut the lead to 35-21 with 8:49 in the third quarter. Hubener threw his first touchdown pass of the day on the Wildcats' next drive, connecting with Cook on a 7-yard pass to pull within 35-28.

As ISU attempted to run out the clock with 1:31 remaining in the contest, the K-State defense came up with a big play as Geary forced Warren to fumble with Elijah Lee recovering at the K-State 45.

On the next play, Hubener connected with receiver **Andre Davis** for 42 yards to put the Wildcats at the Iowa State 13, while Jones tied the game up at 35-all with 42 seconds remaining on his second rushing touchdown of the day from 5 yards out.

With just 40 seconds remaining and the game headed to a likely overtime, the defense again came up with a big play as Bryant forced Lanning to fumble which was recovered by Charmeachealle Moore at the lowa State 22 with just 10 seconds left on the clock. Two plays later, Cantele connected from 42 yards out for the win.

SCORING SUMMARY

Team	Qtr/Time	Scoring Play	Conversion	Plays-Yds-TOP	Score
ISU	1st/9:36	Ryen 21 yd pass from Lanning	Netten kick	3-40-1:21	7-0
KS	1st/4:50	Dimel 4 yd pass from Gronkowski	Cantele kick	9-65-4:46	7-7
ISU	2nd/12:21	Lanning 1 yd run	Netten kick	4-3-1:47	14-7
ISU	2nd/8:11	Lazard 30 yd pass from Lanning	Netten kick	5-71-2:26	21-7
KS	2nd/7:59	Burns 100 yd kickoff return	Cantele kick		21-14
ISU	2nd/7:34	Warren 76 yd run	Netten kick	2-76-0:20	28-14
ISU	2nd/0:29	Lazard 16 yd pass from Lanning	Netten kick	7-67-2:12	35-14
KS	3rd/8:49	Jones 8 yd run	Cantele kick	12-67-6:06	35-21
KS	4th/13:13	Cook 7 yd pass from Hubener	Cantele kick	12-70-5:39	35-28
KS	4th/0:42	Jones 5 yd run	Cantele kick	4-55-0:40	35-35
KS	4th/0:03	Cantele 42 yd field goal		23-0:07	35-38

STATISTICAL LEADERS

Kansas State Rushing Att Yds

Hubener

Gronkowsk Dimel

Jones	15	65	2	10	4.3
Silmon	3	5	0	3	1.7
Gronkowski	1	5	0	5	5.0
Passing	C-A-I	Yds	TD	Lg	Sack
Hubener 18	3-31-0	216	1	42	3
Gronkowski	1-2-0	4	1	4	0
a.oo			-		
<u>aramanan</u>	1 - 0				
Receiving	Rec	Yds	TD	Lg	
		Yds 68	TD		
Receiving	Rec			Lg	
Receiving Cook	Rec 5	68	1	Lg 25	
Receiving Cook Heath	Rec 5 5	68 31	1 0	Lg 25 13	

▶ Iowa State

Rushing

Warren

Lanning, Jo	oei Zi	43	1	15	2.0
Passing	C-A-I	Yds	TD	Lg	Sack
Lanning 1	5-20-0	210	3	30	5
Receiving	Rec	Yds	TD	Lg	
Lazard	5	87	2	30	
Wesley	4	30	0	17	
Ryen	3	36	1	21	
Bundrage	2	32	0	22	
Epps	1	10	0	10	
Thomas	0	15	0	0	

Yds

195

GAME ELEVEN

K-STATE **KANSAS**

28 7 0 7 14 0

Nov. 28 | Memorial Stadium | Lawrence, Kan. | 3:05 p.m. | Att: 23,842



TEAM STATISTICS

TEAM STATISTICS		
	K-STATE	KU
FIRST DOWNS	22	17
Rushing	12	7
Passing	7	10
Penalty	3	0
NET YARDS RUSHING	226	100
Rushing Attempts	49	35
Average Per Rush	4.6	2.9
Rushing Touchdowns	5	0
Yards Gained Rushing	245	151
Yards Lost Rushing	19	51
NET YARDS PASSING	137	215
Completions-Attempts-Int	11-20-1	19-35-1
Average Per Attempt	6.8	6.1
Average Per Completion	12.5	11.3
Passing Touchdowns	0	2
TOTAL OFFENSE YARDS	363	315
Total offense plays	69	70
Average Gain Per Play	5.3	4.5
Fumbles: Number-Lost	0-0	3-1
Penalties: Number-Yards	1-5	6-50
PUNTS-YARDS	3-122	6-157
Average Yards Per Punt	40.7	26.2
Net Yards Per Punt	36.0	21.2
Inside 20	0	0
50 + Yards	0	0
Touchbacks	1	0
Fair catch	0	0
KICKOFFS-YARDS	8-481	3-120
Average Yards Per Kickoff	60.1	40.0
Net Yards Per Kickoff	40.6	27.3
Touchbacks	1	1
Punt returns: Number-Yards-TD	2-30-1	16-0
Average Per Return	15.0	-6.0
Kickoff returns: Number-Yds-TD	1-13-0	7-131-0
Average Per Return	13.0	18.7
Interceptions: Number-Yds-TD	1-0-0	1-0-0
Fumble Returns: Number-Yds-TD	0-0-0	0-0-0
Possession Time	34:03	25:57
1st Quarter	7:29	7:31
2nd Quarter	8:55	6:05
3rd Quarter	11:08	3:52
4th Quarter	6:31	8:29
Third-Down Conversions	5 of 12	8 of 17
Fourth-Down Conversions	2 of 2	0 of 3
Red-Zone Scores-Chances	5-5	1-3
Touchdowns	4-5	1-3
Field goals	1-5	0-3
Sacks By: Number-Yards	4-24	2-13
PAT Kicks	6-6	2-13
Field Goals	1-1	0-0
i iviu uvais	1-1	U-U

▶ Game Notes

- . K-State has won each of the last seven meetings and 20 of the last 25 matchups dating back to 1991... During the current seven-game winning streak over the Jayhawks, the Wildcats have won by an average of 32.4 points (318-91).
- · Redshirt freshman Sam Sizelove blocked a first-quarter punt and senior Morgan Burns recovered in the end zone for a touchdown... It was K-State's first touchdown on a blocked punt since Courtney Herndon blocked and returned a punt for a score at Texas A&M in 2008.
- Kansas State's 28 first-quarter points tied for the fifth most in school history for a first quarter and were the most since scoring 31 in the first quarter against Montana State in 2008 It was the most in any quarter since scoring 28 in the third quarter against KU
- · Redshirt freshman fullback Winston Dimel rushed five times for 25 yards and two touchdowns... It was his second-career two-touchdown game following his two-touchdown performance in the season opener against South Dakota... He had a 44-yard reception to set up his second rushing score, which was his third recention of 40 or more yards this season
- Fellow fullback Glenn Gronkowski also ran for a touchdown, an 8-vard scamper in the first quarter... It was Gronkowski's first-career rushing touchdown... He has five-career receiving touchdowns and also threw for his first score last week.

K-STATE OVERPOWERS SUNFLOWER SHOWDOWN

LAWRENCE, **Kan**. – Kansas State used a strong first-quarter performance from all three phases of the game as the Wildcats won its seventh-straight Dillons Sunflower Showdown, 45-14, over the Kansas Jayhawks at Memorial Stadium.

The Wildcats have now won the last four meetings in Lawrence and the last seven games overall by an average margin of 32.4 points.

Junior quarterback Joe Hubener had another strong performance on the ground, rushing for 88 yards on 17 attempts with two touchdowns. He also threw for 133 yards on 10-of-17 passing. Running back Charles Jones added 70 yards on the ground on 13 carries.

Redshirt freshman fullback **Winston Dimel** also had a strong game, rushing for 25 yards and two touchdowns while adding one reception for 44 yards. Senior Kody Cook led all Wildcat receivers with 33 yards on three receptions, while junior Deante Burton also hauled in three catches for 16 yards.

On defense, sophomore **Elijah Lee** led all Wildcats with eight tackles, including 1.5 tackles for loss and a sack. Kendall Adams and Charmeachealle Moore each added six tackles, while junior Jordan Willis added four tackles, including two sacks.

K-State took advantage of excellent field position early in the game after Kansas' punter fumbled a snap, and the Wildcats scored on their first play from scrimmage as Dimel rushed for a 12-yard touchdown for a 7-0 lead.

Kansas answered on its next possession, capping a 6-play, 79-yard drive with a 27-yard touchdown pass from quarterback Ryan Willis to receiver Tre' Parmalee to tie the game at 7-7.

Dimel punched in his second touchdown of the game, taking the ball in from one yard out to give the Wildcats a 14-7 lead with 7:48 remaining in the first quarter.

After forcing a three-and-out on the Jayhawks next possession, redshirt freshman Sam Sizelove blocked a Kansas punt, which was recovered in the end-zone by Morgan Burns to extend the lead to 21-7 with 6:30 left in the first quarter.

Junior fullback **Glenn Gronkowski** scored his first career rushing touchdown from eight yards out to give the Wildcats a 28-7 lead with 1:30 left in the first period. The drive was highlighted by a 29-yard rush by Hubener to set up the score.

The Wildcats pushed the lead to 35-7 as Hubener scored on a two-yard rush on 4th-and-goal, capping a 12-play, 54-yard drive. Hubener accounted for 22 of the 54 yards on the drive with 18 of those yards coming on the ground.

K-State opened the second half with a 13-play, 59-yard drive that was capped by a 33-yard field goal by place kicker Matthew McCrane to extend the lead to 38-7.

Hubener scored his second rushing touchdown of the night — a 22-yard scamper — to give the Wildcats a 45-7 lead with 13:20 remaining in the game. The scoring drive was the Wildcats' second of the season that spanned over 90 yards, the first coming against Oklahoma State on Oct. 3 when K-State put together a 94-yard drive.

Willis threw his second touchdown pass of the game with 3:38 remaining, connecting with Bobby Hartzog on a 26-yard touchdown pass to cut the lead to 45-14. Willis also had a 21-yard rush on the drive to set up the scoring play.

SCORING SUMMARY

Team	Qtr/Time	Scoring Play	Conversion	Plays-Yds-TOP	Score
KS	1st/13:09	Dimel 12 yd run	Cantele kick	1-12-0:06	7-0
KU	1st/11:15	Parmalee 27 yd pass from Willis	Wyman kick	6-79-1:47	7-7
KS	1st/7:48	Dimel 1 yd run	McCrane kick	7-73-3:20	14-7
KS	1st/6:30	Burns 0 yd blocked punt return	McCrane kick		21-7
KS	1st/1:30	Gronkowski 8 yd run	McCrane kick	3-37-1:17	28-7
KS	2nd/9:17	Hubener 2 yd run	McCrane kick	12-54-6:19	35-7
KS	3rd/8:18	McCrane 33 yd field goal		13-59-6:42	38-7
KS	4th/13:20	Hubener 22 yd run	McCrane kick	11-91-6:06	45-7
KU	4th/3:28	Hartzog 26 yd pass from Willis	Wyman kick	16-93-6:23	45-14

STATISTICAL LEADERS

▶ Kansas State

Rushing	Att	Yds	TD	Lg	Avg
Hubener	17	88	2	29	5.2
Jones	13	70	0	13	5.4
Dimel	5	25	2	12	5.0
Silmon	6	18	0	17	3.0
Warmack	4	16	0	8	4.0
Gronkowski	2	10	1	8	5.0

Hubener 10-17-0 133	0		
110001101 10 1/-0 100	U	44	2
Cook 1-2-1 4	0	4	0

Receiving	Rec	Yds	TD	Lg
Cook	3	33	0	23
Burton	3	16	0	9
Dimel	1	44	0	44
Gronkowski	1	31	0	31
Davis	1	8	0	8
Weber	1	4	0	4

Kansas

Passing

C-A-I

Rushing	Att	Yds	TD	Lg	Avg	
Cox	11	47	0	26	4.3	
Mann	6	41	0	19	6.8	
Willis	9	18	0	21	2.0	
Kinner	5	17	0	4	3.4	
Parmalee	1	2	0	2	2.0	
Schadlor	1	Λ	Λ	Λ	0.0	

2hY

Villis 19	-35-1	215	2	53	4
Receiving	Rec	Yds	TD	Lg	
Parmalee	4	50	1	27	
atrick	4	30	0	11	
Sims	2	58	0	53	
ohnson	2	20	0	11	
aylor	2	13	0	7	
lartzog	1	26	1	26	
/lann	1	10	0	10	

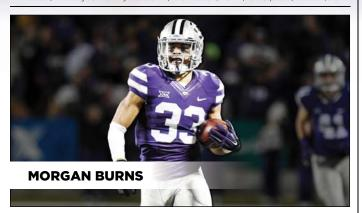
TD

Lσ Sack

GAME TWELVE

nr/rv/rv W. VIRGINIA 3 10 7 3 - 23 K-STATE 0 3 14 7 - 24

Dec. 5 | Bill Snyder Family Stadium | Manhattan, Kan. | 3:40 p.m. | Att: 52,918



TEAM STATISTICS

TEAM STATISTICS	WV	V CTATE
FIRST DOWNS	22	K-STATE 15
Rushing	8	6
Passing	14	7
Penalty	0	2
NET YARDS RUSHING	166	98
Rushing Attempts	42	49
Average Per Rush	4.0	2.0
Rushing Touchdowns	1	1
Yards Gained Rushing	194	131
Yards Lost Rushing	28	33
NET YARDS PASSING	281	206
Completions-Attempts-Int	19-42-0	10-31-2
Average Per Attempt	6.7	6.6
Average Per Completion	14.8	20.6
Passing Touchdowns	1 1	1
TOTAL OFFENSE YARDS	447	304
Total offense plays	84	80
Average Gain Per Play	5.3	3.8
Fumbles: Number-Lost	1-1	0-0
Penalties: Number-Yards	3-40	3-35
PUNTS-YARDS	10-454	11-466
Average Yards Per Punt	45.4	42.4
Net Yards Per Punt	42.1	36.5
Inside 20	3	2
50 + Yards	4	2
Touchbacks	2	2
Fair catch	1	1
KICKOFFS-YARDS	5-313	5-294
Average Yards Per Kickoff	62.6	58.8
Net Yards Per Kickoff	15.8	33.4
Touchbacks	1	2
Punt returns: Number-Yards-TD	4-24-0	47-0
Average Per Return	6.0	-1.8
Kickoff returns: Number-Yds-TD	3-77-0	4-209-1
Average Per Return	25.7	52.2
Interceptions: Number-Yds-TD	2-0-0	0-0-0
Fumble Returns: Number-Yds-TD	0-0-0	0-0-0
Possession Time	24:16	35:44
1st Quarter	7:45	7:15
2nd Quarter	6:00	9:00
3rd Quarter	5:27	9:33
4th Quarter	5:04	9:56
Third-Down Conversions	6 of 20	7 of 20
Fourth-Down Conversions	0 of 1	0 of 1
Red-Zone Scores-Chances	3-3	2-2
Touchdowns	1-3	1-2
Field goals	2-3	1-2
Sacks By: Number-Yards	3-22	4-22
PAT Kicks	2-2	3-3
Field Goals	3-4	1-1

▶ Game Notes

- K-State finished the regular season with a 6-6 mark, qualifying for a bowl game for the sixth-straight season and the 17th under head coach Bill Snyder... They became just the sixth Power 5 team in the 12-game schedule era (2006) including the first Big 12 team to stave off bowl elimination in at least three-straight games (2-6 or 3-6 records).
- Junior wide receiver Deante Burton carded 5 catches for a career-high 135 yards and one touchdown... It bettered his previous career high in yards, which was 65 yards earlier this year against TCU... It was the Wildcats' second 100-yard receiving game this year (Kyle Klein, 131 yards at Texas Tech).
- · Three-time Big 12 Special Teams Player of the Week Morgan Burns returned three kickoffs for 201 yards, which included a 97-yard touchdown return in the fourth quarter It was his fourth kickoff-return score of the year and the fifth of his career as he tied both the K-State and Big 12 records... His 201 kickoff return vards today rank second in school history for a game behind his record-setting 221 yards at Texas Tech earlier this season... He now has 1,481 career kickoff-return vards in his career, moving into third place in school history... Burns also blocked a West Virginia punt a week after recovering a blocked punt for a touchdown at Kansas
- Linebacker Charmeachealle Moore set career highs in tackles (17), tackles for loss (4.0) and sacks (2.0)... His previous high in tackles was 10 two weeks ago against lowa State, while his previous best in both TFLs and sacks was 1.0 on three occasions.

SECOND-HALF RALLY HELPS K-STATE EDGE WVU

MANHATTAN, Kan. — K-State rallied from a 13-3 deficit with 21 second-half points en route to posting its sixth win of the season in a 24-23 victory over West Virginia before a sold-out crowd at Bill Snyder Family Stadium.

With the victory, K-State became the sixth team -- the first from the Big 12 -- in the 12-game schedule era to stave off bowl elimination in three or more games.

Senior **Morgan Burns**' 97-yard kickoff return for a touchdown with 12:53 remaining in the fourth quarter proved to be the difference, as the Wildcats overcame a 13-3 halftime deficit. The return was Burns' fourth of the season, which tied former Wildcat **Brandon Banks** (2009) for both the school and Big 12 records. Burns finished with 201 kickoff return yards, which ranks second in school history behind a record 221-yard effort earlier this year. Burns now has five career kickoff returns, which also ties the school and Big 12 history for most in a career.

Senior **Kody Cook** started the game at wide receiver, but moved to quarterback after starter **Joe Hubener** left the game with an injury. Cook finished the game with 121 yards through the air on
4-of-12 passing and one touchdown, while rushing for 34 yards on 19 attempts and a touchdown.

Junior wide receiver **Deante Burton** led all Wildcat receivers with a career-high 135 yards on five receptions, including a 77-yard touchdown reception from Cook, which is the longest play from scrimmage this season.

Junior linebacker **Charmeachealle Moore** set career highs in tackles (17), tackles for loss (4.0) and sacks (2.0). Senior safety **Nate Jackson** tacked on nine tackles of his own, while fellow safety **Kendall Adams** added six.

West Virginia opened the scoring with 2:54 remaining in the first quarter as placekicker **Josh Lambert** hit a 45-yard field goal to give the Mountaineers a 3-0 lead, but K-State answered with a field goal at the 11:10 mark of the second quarter as kicker **Matthew McCrane** connected on a 40-yard field goal to cap a 5-play, 25-yard drive and tie the game at 3-3.

The Mountaineers scored the game's first touchdown with 2:36 remaining before halftime as quarterback **Skyler Howard** hit **Jovon Durante** on a 24-yard pass to push the lead to 10-3. Howard was a perfect 2-of-2 passing for 35 yards on the scoring drive.

Lambert hit is second field goal of the half — a 19-yarder — to extend the Mountaineer lead to 13-3 as time expired in the second quarter. The drive was highlighted by a 19-yard rush by running back **Rushel Shell**.

The Wildcats took advantage of good field position set up by a 67-yard kick return by Burns as Cook scored from 1-yard out to pull the Wildcats within 13-10 at the 12:28 mark in the third quarter.

After the Wildcat defense forced a Mountaineer three-and-out, Cook hit Burton on a 77-yard pass on the first play of the drive to give the Wildcats a 17-13 lead. The pass marked the longest play of the season for the Wildcats.

West Virginia retook the lead with 6:28 remaining in the third quarter as Smallwood rushed from 14 yards out to give the Mountaineers a 20-17 lead.

The Mountaineers tacked on another field goal to push the lead to 23-17 with 13:07 left to play, but Burns returned the ensuing kickoff 97 yards for a touchdown to give the Wildcats a 24-23 lead with 12:53 left in the game.

SCORING SUMMARY

Team	Qtr/Time	Scoring Play	Conversion	Plays-Yds-TOP	Score
WVU	1st/2:54	Lambert 45 yd field goal		8-35-2:48	3-0
KS	2nd/11:10	McCrane 40 yd field goal		5-25-2:08	3-3
WVU	2nd/2:36	Durante 24 yd pass from Howard	Lambert kick	5-47-1:31	10-3
WVU	2nd/0:00	Lambert 19 yd field goal		7-61-0:52	13-3
KS	3rd/12:28	Cook 1 yd run	McCrane kick	5-33-2:21	13-10
KS	3rd/11:14	Burton 77 yd pass from Cook	McCrane kick	1-77-0:12	13-17
WVU	3rd/6:28	Smallwood 14 yd run	Lambert kick	8-61-2:31	20-17
WVU	4th/13:07	Lambert 28 yd field goal		8-69-2:13	23-17
KS	4th/12:53	Burns 97 yd kickoff return	McCrane kick	·	23-24

STATISTICAL LEADERS

► Kansas State						
Rushing	Att	Yds	TD	Lg	Avg	
Jones	14	44	0	9	3.1	
Cook	19	34	1	9	1.8	
Hubener	12	15	0	6	1.2	
Silmon	3	5	0	3	1.7	

Passing	C-A-I	Yds	TD	Lg	Sack
Hubener	6-19-2	85	0	28	1
Cook	4-12-0	121	1	77	2
Receiving	g Rec	Yds	TD	Lg	
Receiving Burton	g Rec	Yds 135	TD	Lg	
			TD 1 0		
Burton		135	1 0 0	77	

Davis

▶ West Virginia								
Rushing	Att	Yds	TD	Lg	Avg			
Smallwood	25	141	1	14	5.6			
Shell, Rushel	7	38	0	19	5.4			
Howard, Skyle	er 10	-13	0	4	-1.3			

C-A-I Yds

Howard 19	-42-0	281	1	51	4
	_				
Receiving	Rec	Yds	TD	Lg	
Shorts	7	68	0	13	
Thompson	5	127	0	51	
Ourante	4	57	1	24	
White	1	14	0	14	
Gibson	1	11	0	11	
Shell	1	4	0	4	

TD Lg Sack

2016 AUTOZONE LIBERTY BOWL

K-STATE 10 3 10 0 - 23

Jan. 2 | Liberty Bowl Memorial Stadium | Memphis, Tenn. | 2:26 p.m. | Att: 61,136



TEAM STATISTICS

	K-STATE	AR
FIRST DOWNS	13	30
Rushing	2	16
Passing	10	14
Penalty	1	C
NET YARDS RUSHING	79	254
Rushing Attempts	22	42
Average Per Rush	3.6	6.0
Rushing Touchdowns	1	Ę
Yards Gained Rushing	101	276
Yards Lost Rushing	22	22
NET YARDS PASSING	163	315
Completions-Attempts-Int	12-25-1	20-26-1
Average Per Attempt	6.5	12.1
Average Per Completion	13.6	15.8
Passing Touchdowns	1	10.0
TOTAL OFFENSE YARDS	242	569
Total offense plays	47	68
Average Gain Per Play	5.1	8.4
Fumbles: Number-Lost	0-0	1-(
Penalties: Number-Yards	4-25	2-20
PUNTS-YARDS	4-173	1-39
Average Yards Per Punt	43.2	39.0
Net Yards Per Punt	43.2	36.0
Inside 20	45.2	30.0
50+ Yards	1	
Touchbacks	0	(
Fair catch	1	
KICKOFFS-YARDS	6-328	8-31
Average Yards Per Kickoff	54.7	39.0
Net Yards Per Kickoff	33.8	25.4
Touchbacks	0	0.04
Punt returns: Number-Yards-TD	1-3-0	2-0-0
Average Per Return	3.0	0.0
Kickoff returns: Number-Yds-TD	8-114-0	6-125-0
Average Per Return	14.2	20.8
Interceptions: Number-Yds-TD	1-0-0	1-8-0
Fumble Returns: Number-Yds-TD	0-0-0	0-0-0
Possession Time	22:30	37:30
1st Quarter	7:30	7:30
2nd Quarter	4:41	10:19
3rd Quarter	8:24	6:30
4th Quarter	1:55	13:05
Third-Down Conversions	3 of 10	6 of 10
Fourth-Down Conversions	0 of 0	0 of (
Red-Zone Scores-Chances	4-4	6-0
Touchdowns	1-4	5-6
Field goals	3-4	1-6
Sacks By: Number-Yards	2-9	2-14
PAT Kicks	2-2	6-6
Field Goals	3-3	1-2

▶ Game Notes

- The 57th AutoZone Liberty Bowl was the 19th bowl appearance in Kansas State history and the 17th under Hall of Fame head coach Bill Snyder... The Wildcats are now 7-12 all-time in bowl games and 7-10 under Snyder.
- K-State failed to reach seven wins for the first time since the 2009 season (6-6) and just the seventh time in **Bill Snyder**'s 24 years as head coach... It was K-State's first sub-500 season since going 5-7 in 2008 and the first under Snyder since a 5-6 campaign in 2005.
- K-State had a total of 47 starts by true or redshirt freshmen this year, the most in **Bill Snyder**'s 24 years at K-State.
- Linebacker Elijah Lee carded five tackles in addition to making his third interception of the season... It is the most interceptions in a season by a K-State linebacker since Bryan Hickman also had three in 2002
- The 2015 Big 12 Special Teams Player of the Year and First Team All-America kick returner Morgan Burns returned three kickoffs for 91 yards... He finished the season with 1,138 kickoff-return yards to break the school record and finish third in Big 12 history... He also helped the Wildcats finish fourth in school history in team total kickoff return yards with 1,268 this season.
- Sophomore Matthew McCrane connected on 3-of-3 field goals from distances of 36, 21 and 32 yards... His three field goals made set a school bowl record, resetting his own bowl record from last year... With his connections, K-Stae made 19 field goals this season, which is tied for the fourth most in school history.

ARKANSAS RUNS PAST K-STATE IN LIBERTY BOWL

MEMPHIS, Tenn. — **Alex Collins** ran for 185 yards and three touchdowns and Arkansas capped its late-season surge with a 45-23 victory over Kansas State in the Liberty Bowl.

Ranked 18th to open the season, Arkansas stumbled through a 1-3 start that knocked the Razorbacks out of the top 25. The Razorbacks (8-5) turned things around won six of their last seven games.

Collins overwhelmed Kansas State's defense in front of a sellout crowd of 61,136, the fourth-largest crowd in the game's 57-year history.

Kansas State (6-7) finished a season below .500 for the first time since **Bill Snyder** began his second stint as coach in 2009.

Arkansas' **Brandon Allen** was 20-of-26 for 315 yards with one touchdown and one interception. Kansas State's **Kody Cook**, starting at quarterback for the first time, went 12-of-24 for 163 yards with a touchdown.

The game pitted two friends and former colleagues against each other. Arkansas coach **Bret Bielema** worked as an assistant coach on Snyder's Kansas State staff from 2002-03. When Arkansas was struggling early this season, Bielema even sought Snyder for advice.

Snyder added some intrigue to this game by making a quarterback switch.

Cook had been Kansas State's second-leading receiver during the regular season while also backing up quarterback **Joe Hubener**. Cook took the first snaps for Kansas State on Saturday and remained the quarterback until the game was out of reach.

He played well enough to keep Kansas State relatively close. But he couldn't do anything about the defense's inability to slow down Collins, who was largely responsible for helping Arkansas reach the end zone on three straight first-half drives.

Collins had touchdown runs of 22 yards and 13 yards in the first 17 minutes. He also had a 68-yard burst on his first kickoff return of the season, which set up **Jared Cornelius**' 13-yard touchdown on an end around.

Kansas State trailed 31-23 late in the third quarter and appeared ready to make a stop when Arkansas knocked out the Wildcats with a one-two punch.

Facing third-and-13, Allen found All-America tight end **Hunter Henry** down the left sideline for a 43-yard completion. On the next play, Collins spun away from a couple of defenders, eluded the grasp of a third and dragged a couple more into the end zone for a 14-yard touchdown to essentially put the game out of reach.

SCORING SUMMARY

Team	Qtr/Time	Scoring Play	Conversion	Plays-Yds-TOP	Score
KS	1st/11:38	Dimel 10 yd run	McCrane kick	4-27-1:52	7-0
AR	1st/8:15	Collins 22 yd run	Hedlund kick	6-72-3:16	7-7
KS	1st/3:50	McCrane 36 yd field goal		8-46-4:18	10-7
AR	1st/2:22	Cornelius 13 yd run	Hedlund kick	3-24-1:17	10-14
AR	2nd/13:05	Collins 13 yd run	Hedlund kick	8-64-3:04	10-21
AR	2nd/2:08	Hedlund 26 yd field goal		9-55-4:59	10-24
KS	2nd/0:21	McCrane 21 yd field goal		8-49-1:41	13-24
KS	3rd/12:44	Dimel 48 yd pass from Cook	McCrane kick	4-74-2:10	20-24
AR	3rd/7:54	Sprinkle 6 yd pass from Allen	Hedlund kick	9-82-4:42	20-31
KS	3rd/1:46	McCrane 32 yd field goal		11-47-6:02	23-31
AR	4th/12:04	Collins 14 yd run	Hedlund kick	8-78-4:34	23-38
AR	4th/4:46	Walker 10 yd run	Hedlund kick	9-80-5:38	23-45

STATISTICAL LEADERS

► Kansas State Rushing Att Yds TD Lg

Rushing	Att	Yds	TD	Lg	Avg
Jones	6	40	0	35	6.7
Cook	12	19	0	9	1.6
Dimel	1	10	1	10	10.0
Warmack	2	8	0	8	4.0

Passing	C-A-I	Yds	TD	Lg	Sack
Cook 12	-24-0	163	1	48	2
Hubener	0-1-1	0	0	0	0
Receiving	Rec	Yds	TD	Lg	
Burton	4	33	0	14	

Receiving	Rec	Yds	TD	Lg	
Burton	4	33	0	14	
Reuter	3	27	0	12	
Warmack	2	27	0	16	
Dimel	1	48	1	48	
Heath	1	15	0	15	
Klein	1	13	0	13	

▶ Arkansas

3	36	8.0
1	10	5.1
1	14	13.5
	1	1 14

Passing	C-A-I	Yds	TD	Lg	Sack
Allen	20-26-1	315	1	43	2
Dogojvij	an Doo	Vdo	TD	۱«	

Receiving	Rec	Yds	TD	Lg	
Morgan	8	92	0	30	
Henry	5	92	0	43	
Sprinkle	4	81	1	41	
Cornelius	2	35	0	26	
Reed	1	15	0	15	



2015 STANDINGS

				and the state of	C 1/21				
	BIG 12	CONFERE	NCE		OVERA	L			
	W-L	PCT	PF	PA	W-L	PCT	PF	PA	BOWL GAME (OPPONENT)
0klahoma ∢	8-1	.889	428	184	11-2	.876	566	286	CFP Semifinal at Captial One Orange Bowl (Clemson)
TCU	7-2	.778	351	252	11-2	.876	547	354	Valero Alamo Bowl (Oregon)
Oklahoma State	7-2	.778	369	313	10-3	.769	514	396	Allstate Sugar Bowl (Ole Miss)
Baylor	6-3	.667	384	261	10-3	.769	625	368	Russell Athletic Bowl (North Carolina)
West Virginia	4-5	.444	269	255	8-5	.615	442	320	Motel 6 Cactus Bowl (Arizona State)
Texas Tech	4-5	.444	396	422	7-6	.538	586	567	AdvoCare V100 Texas Bowl (LSU)
Texas	4-5	.444	229	253	5-7	.417	317	364	
Kansas State	3-6	.333	263	328	6-7	.462	389	409	AutoZone Liberty Bowl (Arkansas)
Iowa State	2-7	.222	229	324	3-5	.250	300	392	
Kansas	0-9	.000	108	430	0-12	.000	183	553	
◀ Big 12 Champion									

	<u>eam st</u>									
	RING OFFENSE	G	TD	FG	XPT	2XP	DXP	SAF	PTS	AVG/0
1.	Baylor	13	86	8	83	1	0	0	625	48.
2.	Texas Tech	13	77	16	72	2	0	0	586	45.
3.	Oklahoma	13	73	19	71	0	0	0	566	43.
4.	TCU	13	69	21	60	3	0	2	547	42.
5.	Oklahoma State	13	67	16	62	0	0	1	514	39.
6.	West Virginia	13	54	21	53	0	0	1	442	34.0
7.	Kansas State	13	48	19	44	0	0	0	389	29.5
8.	Texas	12	40	13	38	0	0	0	317	26.4
9.	Iowa State	12	37	14	36	0	0	0	300	25.0
10.	Kansas	12	24	6	21	0	0	0	183	15.2
SCO	RING DEFENSE	G	TD	FG	XPT	2XP	DXP	SAF	PTS	AVG/0
1.	Oklahoma	13	34	17	31	0	0	0	286	22.0
2.	West Virginia	13	36	23	33	0	1	0	320	24.6
3.	TCU	13	45	13	45	0	0	0	354	27.2
4.	Baylor	13	49	9	47	0	0	0	368	28.3
5.	Texas	12	46	14	44	0	0	1	364	30.3
6.	Oklahoma State	13	51	13	45	2	0	1	396	30.
7.	Kansas State	13	52	16	47	1	0	0	409	31.5
8.	Iowa State	12	51	12	50	0	0	0	392	32.
9.	Texas Tech	13	77	9	74	1	0	1	567	43.
10.	Kansas	12	72	16	69	1	0	1	553	46.
RUS	HING OFFENSE	G	A	TT	YD	S	AVG	TD		YDS/0
1.	Baylor	13		14	424		5.9	41		326.7
2.	West Virginia	13		22	296		4.8	25		228.2
3.	Texas	12		29	269		5.1	27		224.8
4.	Oklahoma	13		74	288		5.0	32		222.
5.	TCU	13		61	280		5.0	26		215.4
6.	Texas Tech	13		64	248		5.4	34		191.3
7.	Iowa State	12		98	218		4.4	18		182.
8.	Kansas State	13		31	205		3.9	29		157.
9.	Oklahoma State	13		60	164		3.6	25		126.8
10.	Kansas	12	4	44	135		3.1	10		112.9
RUS	HING DEFENSE	G	A1	т.	YARD	S	AVG.	TD		YDS/0
1.	West Virginia	13		52	206		4.0	9		158.7
2.	Oklahoma	13		52	210		3.8	15		161.
3.	Baylor	13		52	212		3.8	17		163.
<u>4.</u>	Kansas State	13		91	216		4.4	25		166.
5.	TCU	13		62	237		4.2	27		182.
◡.	Iowa State	12		79	223		4.7	21		186.
6	.ona otato						4.3	26		186.
_	Oklahoma State	13	ካ	/ I	/// 1					
7.	Oklahoma State	13		71 83	243					
6. 7. 8. 9.	Oklahoma State Texas Kansas	13 12 12	5	71 83 65	243 263 320	0	4.5 4.5 5.7	21 39		219.2

PAS	S OFFENSE	G	CMP	ATT	INT	PCT.	YDS	AVG	TD	YDS/G
1.	Texas Tech	13	389	620	15	62.7	5046	8.1	39	388.2
2.	Oklahoma State	13	325	517	10	62.9		8.9	35	353.2
3.	TCU	13	326	517	15	63.1		8.7	39	347.5
4.	Oklahoma	13	292	439	9	66.5	4006	9.1	38	308.2
5.	Baylor	13	229	389	13	58.9		9.7	44	289.5
6.	West Virginia	13	232	429	15	54.1		7.6	26	251.5
7.	Iowa State	12	237	411	12	57.7		6.6	18	226.3
8.	Kansas	12	243	452	14	53.8	2623	5.8	12	218.6
9.	Kansas State	13	162	345	13	47.0			14	176.0
10.	Texas	12	139	252	6	55.2		6.9	9	145.9
PAS	S DEFENSE	G	CMP	ATT	INT	PCT.	YDS	AVG	TD	YDS/G
1.	Oklahoma	13	230	437	20	52.6	2636	6.0	19	202.8
2.	TCU	13	220	442	7	49.8	2805	6.3	17	215.8
3.	Texas	12	229	382	13	59.9	2801	7.3	24	233.4
4.	Baylor	13	255	442	14	57.7	3035	6.9	30	233.5
5.	West Virginia	13	231	447	23	51.7	3091	6.9	24	237.8
6.	Oklahoma State	13	251	433	17	58.0	3278	7.6	21	252.2
7.	Iowa State	12	247	404	5	61.1	3202	7.9	28	266.8
8.	Texas Tech	13	269	440	15	61.1	3474	7.9	25	267.2
9.	Kansas State	13	290	451	5	64.3	3712	8.2	25	285.5
10.	Kansas	12	267	402	9	66.4	3524	8.8	27	293.7
DAC	S EFFICIENCY	G	СМР	AT		INT	PCT	YDS	TD	EFFIC
1.	Baylor	13	229	389		13	58.9	3764	44	170.8
2.	Oklahoma	13	292	439		9	66.5	4006	38	167.6
3.	Oklahoma State	13	325	51		10	62.9	4591	35	155.9
4.	TCU	13	326	51		15	63.1	4517	39	155.5
5.	Texas Tech	13	389	620		15	62.7	5046	39	147.0
6.	West Virginia	13	232	429		15	54.1	3269	26	131.1
7.	lowa State	12	237	41		12	57.7	2716	18	121.8
8.	Texas	12	139	25		6	55.2	1751	9	120.5
9.	Kansas State	13	162	34		13	47.0	2288	14	108.5
10.	Kansas	12	243	45		14	53.8	2623	12	105.1
PAS	S EFFICIENCY DEF	G	ATT	CMI	,	INT	PCT.	YDS	TD	EFFIC
1.	Oklahoma	13	230	43		20	52.6	2636	19	108.5
2.	TCU	13	220	442		7	49.8	2805	17	112.6
3.	West Virginia	13	231	447	7	23	51.7	3091	24	117.2
4.	Oklahoma State	13	251	433		17	58.0	3278	21	129.7
5.	Baylor	13	255	442		14	57.7	3035	30	131.4
	Texas	12	229	38		13	59.9	2801	24	135.5
6.								3474		
6. 7.	Texas Tech	13	269	440	J	15	61.1	34/4	25	139.4
	Texas Tech Iowa State	13 12	269	440		5	61.1	3202	28	148.1
7.					4					

TOT	AL OFFENSE	G	RUSH	PASS	PLAY	S YA	RDS	AV	G/P	TD	YDS/G	PUN	IT RETURN
1.	Baylor	13	4247	3764	110	3 8	3011		7.3	85	616.2	1.	Iowa Stat
2.	Texas Tech	13	2487	5046	108	4 :	7533		6.9	73	579.5	2.	Texas
3.	TCU	13	2800	4517	107	8	7317		6.8	65	562.8	3.	TCU
4.	Oklahoma	13	2887	4006	1013		893			70	530.2	4.	Oklahom
5.	Oklahoma State	13	1649	4591	97		5240			60	480.0	5.	Kansas S
6.	West Virginia	13	2967	3269	105		5236			51	479.7	6.	Oklahom:
7.	Iowa State	12	2184	2716	90		1900			36	408.3	<u>7.</u>	Texas Te
8.	Texas	12	2698	1751	78		1449			36	370.8	8.	West Virg
9.	Kansas State	13	2050	2288	87		1338			43	333.7	9.	Baylor
10.	Kansas	12	1355	2623	89	6 3	3978		4.4	22	331.5	<u>10.</u>	Kansas
	AL DEFENSE	G	RUSH	PASS	PLY		RDS			TD	YDS/G		ST DOWNS
1.	Oklahoma	13	2102	2636	98		1738			34	364.5	1.	Baylor
2.	West Virginia	13	2063	3091	96		5154			33	396.5	2.	Texas Tec
3.	Baylor	13	2120	3035	99		5155			47	396.5	3.	TCU
4	TCU	13	2374	2805	100		5179			44	398.4	4.	Oklahoma
5.	Oklahoma State	13	2430	3278	100		5708			47	439.1	5.	West Virg
6.	Kansas State	13	2167	3712	94.		879			50	452.2	6.	Oklahoma
7	Texas	12	2630	2801	96		5431			45	452.6	7.	Iowa Stat
8.	Iowa State	12	2239	3202	88		5441			49	453.4	8.	Kansas S
9.	Texas Tech	13	3646	3474	103		7120			74	547.7	9.	Kansas
10.	Kansas	12	3206	3524	96	/ (5730		7.0	66	560.8	<u>10.</u>	Texas
KIC	KOFF RETURNS	G	RET	YDS	TD L	.ONG	AVG					<u>OPP</u>	P. 1ST DOW
1.	West Virginia	13	32	820	1	100	25.6					1.	West Virg
2.	Kansas State	13	50	1268	4	100	25.4					2.	Oklahoma
3.	TCU	13	35	857	0	60	24.5					3.	Iowa Stat
4.	Baylor	13	30	675	0	84	22.5					4.	TCU
5.	Oklahoma	13	33	708	0	90	21.5					<u>5</u> .	Baylor
6.	Oklahoma State	13	42	868	0	53	20.7					6.	Oklahoma
7.	Texas Tech	13	55	1129	2	100	20.5					7.	Kansas S
8.	Kansas	12	54	1094	1	91	20.3					8.	Texas
9. 10.	Texas Iowa State	12 12	47 37	929 690	0	54 36	19.8 18.6					9. 10.	Texas Tec Kansas
		-1-	- 07			- 00	10.0					10.	Halloud
KICI 1.	lowa State	12	NO . 59	YDS 3560	AVG 60.3	RETI 91:		TB 10	NETAVG 40.6			TIID	NOVER MA
2.	Kansas	12	43	2620	60.9	38		20	40.4			1.	Oklahoma
3.	Oklahoma	13	102	6472	63.5	107		52	40.2			2.	Texas
4.	TCU	13	94	5868	62.4	71		56	39.9			3.	Oklahoma
5.	Kansas State	13	75	4365	58.2	101.		15	39.7			J.	West Virg
6.	Texas	12	63	3973	63.1	31		47	39.4			5.	Texas Tec
7.	Texas Tech	13	107	6719	62.8	107		58	39.2			6.	Baylor
8.	West Virginia	13	84	5179	61.7	140		21	38.7			0.	TCU
9.	Baylor	13	106	6362	60.0	140		39	37.6			8.	Kansas S
10.	Oklahoma State	13	94	5651	60.1	161		22	37.1			9.	Kansas
													Iowa Stat
PUN 1.	ITING Oklahoma	G 13	NO 57	YARDS 2395	AVG/P 42.0	PI 1:		VG 0.2	TB 2	NE1	<u>f/P</u> 1.1	SVC	KS BY
2.	West Virginia	13	72	3251	45.2	8		1.2	15		9.8	1.	Oklahoma
2. 3.	Baylor	13	42	1684	40.1	2).7	0		9.4	2.	Oklahoma
	Texas			3179									Kansas S
4 5.	Oklahoma State	12 13	77 75		41.3	51 9.).6 1 3	<u>5</u>		9.3 8.1	3. 4.	
				3010	40.1 45.6			1.3	<u>3</u> 5			<u>4.</u> 5.	Texas TCU
6. 7	Texas Tech	13	49 71	2235 2966		29		6.1 1 8			7.5 7.5		
7. 2	Kansas State Iowa State	13 12	71 62	2 966 2424	41.8 39.1	12 .		1.8 1.5	9 2		7.5 6.9	6.	lowa Stat Baylor
8. 9.	TCU	13	68	2600	38.2	3:).5).5	4		6.6	8.	West Virg
J.				3280									
10	Kancac												
10.	Kansas	12	86	3200	38.1	24	4 4	2.8	3	3	4.6	9. 10.	Kansas Texas Tec

3. TCU	1. 2.	Iowa State		RET	YDS	TD	LONG	AVG			
Texas	2.		12								
3. TCU						1	81			/	
1		Texas	12	23	279	1	85	12.1			
5. Kansas State 13 24 167 1 58 7.0 6. Oklahoma State 13 23 160 2 67 7.0 7. Texas Tech 13 14 88 0 14 6.3 8. West Virginia 13 24 133 0 21 5.5 9. Baylor 13 15 64 0 34 4.3 10. Kansas 12 13 26 0 26 2.0 FIRST DOWNS G RUSH PASS PEN TOTAL AVG 1. Baylor 13 220 144 19 383 29.5 2. Texas Tech 13 141 203 24 368 28.3 3. TCU 13 145 190 23 358 27.5 4. Oklahoma 13 143 180 29 352	3.	TCU	13	19	192	1	49	10.1			
6. Oklahoma State 13 23 160 2 67 7.0 7. Texas Tech 13 14 88 0 14 6.3 8. West Virginia 13 24 133 0 21 5.5 9. Baylor 13 15 64 0 34 4.3 10. Kansas 12 13 26 0 26 2.0 FIRST DOWNS 6 RUSH PASS PEN TOTAL AVG 1. Baylor 13 220 144 19 383 29.5 2. Texas Tech 13 141 203 24 368 28.3 3. TCU 13 145 190 23 358 27.5 4. Oklahoma 13 143 180 29 352 27.1 5. West Virginia 13 153 139 33 325 25.0 6. Oklahoma State 13 88 197 21 306 23.5 7. Iowa State 12 120 118 19 257 21.4 8. Kansas State 13 116 99 25 240 18.5 9. Kansas 12 76 123 13 212 17.7 10. Texas 12 123 69 10 202 16.8 OPP. 1ST DOWNS 6 RUSH PASS PEN TOTAL AVG 1. West Virginia 13 99 129 29 257 19.8 2. Oklahoma 13 118 119 28 265 20.4 3. Iowa State 12 120 136 11 267 22.2 4. TCU 13 125 113 35 273 21.0 5. Baylor 13 119 126 29 274 21.1 6. Oklahoma State 13 118 19 28 265 20.4 3. Iowa State 12 120 136 11 267 22.2 4. TCU 13 125 113 35 273 21.0 5. Baylor 13 119 126 29 274 21.1 6. Oklahoma State 13 118 119 28 265 20.4 7. Kansas State 13 118 167 8 293 22.5 8. Texas 12 147 137 22 306 25.5 9. Texas Tech 13 167 148 22 337 25.9 10. Kansas 12 161 155 26 342 28.5 TURNOVER MARGIN 6 FUM INT TOT FUM INT TOT MAR 1. Oklahoma State 13 118 167 8 293 22.5 8. Texas 12 12 13 25 8 6 14 +11 3. Oklahoma 13 7 20 27 9 9 18 +9 West Virginia 13 9 20 27 9 9 18 +9 West Virginia 13 10 15 25 8 15 23 +2 0. Rasas State 13 11 17 28 5 10 15 +13 3. Oklahoma 13 7 20 27 9 9 18 +9 West Virginia 13 8 23 31 7 15 22 +9 5. Texas Tech 13 10 15 25 8 15 23 +2 6. Baylor 13 12 14 26 13 13 26 +0 TCU 13 12 7 19 4 15 19 +0 R. Kansas State 13 11 5 16 6 13 13 26 +0 TCU 13 12 7 19 4 15 19 +0 R. Kansas State 12 12 18 5 16 6 13 19 -3 9. Kansas 12 9 9 18 11 14 25 -7 IO lowa State 12 8 5 13 12 12 12 24 -11 SACKS BY 6 SACKS VARDS 1. Oklahoma State 13 340 243	4.	Oklahoma	13	22	165	0	27	7.5			
Texas Tech	5.	Kansas State	13	24	167	1	58	7.0			
8. West Virginia 13	6.	Oklahoma State	13	23	160	2	67	7.0			
8. West Virginia 13 24 133 0 21 5.5 9. Baylor 13 15 64 0 34 4.3 10. Kansas 12 13 26 0 26 2.0 FIRST DOWNS G RUSH PASS PEN TOTAL AVG 1. Baylor 13 220 144 19 383 29.5 2. Texas Tech 13 141 203 24 368 28.3 3. TCU 13 145 190 23 352 27.1 5. West Virginia 13 153 139 33 325 25.0 6. Oklahoma State 13 116 99 25 240 18.5 7. Iowa State 12 120 118 19 257 21.4 8. Kansas State 13 116 99 25 240 18.5 9. Kansas 12 76 123 13 <td< td=""><td>7.</td><td>Texas Tech</td><td>13</td><td>14</td><td>88</td><td>0</td><td>14</td><td>6.3</td><td></td><td></td><td></td></td<>	7.	Texas Tech	13	14	88	0	14	6.3			
10. Kansas	8.	West Virginia	13	24		0	21	5.5			
10. Kansas	9.	Baylor	13	15	64	0	34	4.3			
1. Baylor 13 220 144 19 383 29.5					26	0		2.0			
1. Baylor 13 220 144 19 383 29.5	FIR	SUMOU TS	G	RIISH	2249	PFN	ΤΟΤΔΙ	ΔVG			
2. Texas Tech 13											
3. TCU											
4. Oklahoma 13 143 180 29 352 27.1 5. West Virginia 13 153 139 33 325 25.0 6. Oklahoma State 13 88 197 21 306 23.5 7. Iowa State 12 120 118 19 257 21.4 8. Kansas State 13 116 99 25 240 18.5 9. Kansas 12 76 123 13 212 17.7 10. Texas 12 123 69 10 202 16.8 OPP. 1ST DOWNS G RUSH PASS PEN TOTAL AVG 1. West Virginia 13 99 129 29 257 19.8 2. Oklahoma 13 118 119 28 265 20.4 3. Iowa State 12 120 136 11 267 22.2 4. TCU 13 125 113 3											
5. West Virginia 13 153 139 33 325 25.0 6. Oklahoma State 13 88 197 21 306 23.5 7. lowa State 12 120 118 19 257 21.4 8. Kansas State 13 116 99 25 240 18.5 9. Kansas 12 76 123 13 212 17.7 10. Texas 12 123 69 10 202 16.8 OPP. 1ST DOWNS GRUSH PASS PEN TOTAL AVG 1. West Virginia 13 19 129 29 257 19.8 2. Oklahoma 13 118 119 28 265 20.4 3. Iowa State 12 120 136 11 267 22.2 4. TCU 13 125 113 35 27											
6. Oklahoma State											
7. Iowa State											
8. Kansas State 13 116 99 25 240 18.5 9. Kansas 12 76 123 13 212 17.7 10. Texas 12 123 69 10 202 16.8 OPP. 1ST DOWNS G RUSH PASS PEN TOTAL AVG 1. West Virginia 13 99 129 29 257 19.8 2. Oklahoma 13 118 119 28 265 20.4 3. lowa State 12 120 136 11 267 22.2 4. TCU 13 125 113 35 273 21.0 5. Baylor 13 119 126 29 274 21.1 6. Oklahoma State 13 118 167 8 293 22.5 7. Kansas State 13 118 167 8 293 22.5 8. Texas 12 147 137 22 306 <td></td>											
9. Kansas 12 76 123 13 212 17.7 10. Texas 12 123 69 10 202 16.8 OPP. 1ST DOWNS 6 RUSH PASS PEN TOTAL AVG 1. West Virginia 13 99 129 29 257 19.8 2. Oklahoma 13 118 119 28 265 20.4 3. lowa State 12 120 136 11 267 22.2 4. TCU 13 125 113 35 273 21.0 5. Baylor 13 119 126 29 274 21.1 6. Oklahoma State 13 128 138 22 288 22.2 7. Kansas State 13 118 167 8 293 22.5 8. Texas 12 147 137 22 306 25.5 9. Texas Tech 13 167 148 22 337 25.9 10. Kansas 12 161 155 26 342 28.5 TURNOVER MARGIN 6 FUM INT TOT FUM INT TOT MAR 1. Oklahoma State 13 11 17 28 5 10 15 +13 3. Oklahoma 13 7 20 27 9 9 18 +9 West Virginia 13 8 23 31 7 15 22 +9 5. Texas Tech 13 10 15 25 8 15 23 +2 6. Baylor 13 12 14 26 13 13 26 +0 TCU 13 12 7 19 4 15 19 +0 8. Kansas State 13 11 5 16 6 13 19 -3 9. Kansas State 13 11 5 16 6 13 19 -3 9. Kansas State 13 11 5 16 6 13 19 -3 9. Kansas State 13 11 5 16 6 13 19 -3 9. Kansas State 13 11 5 16 6 13 19 -3 9. Kansas State 13 11 5 16 6 13 19 -3 9. Kansas State 13 11 5 16 6 13 19 -3 9. Kansas State 13 11 5 16 6 13 19 -3 9. Kansas State 13 11 5 16 6 13 19 -3 9. Kansas State 13 11 5 16 6 13 19 -3 9. Kansas State 13 11 5 16 6 13 19 -3 9. Kansas State 12 8 5 13 12 12 24 -11 SACKS BY 6 SACKS YARDS											
10. Texas 12 123 69 10 202 16.8											
OPP. 1ST DOWNS G RUSH PASS PEN TOTAL AVG 1. West Virginia 13 99 129 29 257 19.8 2. Oklahoma 13 118 119 28 265 20.4 3. Iowa State 12 120 136 11 267 22.2 4. TCU 13 125 113 35 273 21.0 5. Baylor 13 119 126 29 274 21.1 6. Oklahoma State 13 128 138 22 288 22.2 7. Kansas State 13 118 167 8 293 22.5 8. Texas 12 147 137 22 306 25.5 9. Texas Tech 13 167 148 22 337 25.9 10. Kansas 12 161 155 26											
1. West Virginia 13 99 129 29 257 19.8 2. Oklahoma 13 118 119 28 265 20.4 3. Iowa State 12 120 136 11 267 22.2 4. TCU 13 125 113 35 273 21.0 5. Baylor 13 119 126 29 274 21.1 6. Oklahoma State 13 128 138 22 288 22.2 7. Kansas State 13 118 167 8 293 22.5 8. Texas 12 147 137 22 306 25.5 9. Texas Tech 13 167 148 22 337 25.9 10. Kansas 12 161 155 26 342 28.5 TURNOVER MARGIN G FUM INT TOT FUM INT TOT MAR 1. Oklahoma State 13	10.	Texas	12	123	09	10	202	10.8			
2. Oklahoma 13 118 119 28 265 20.4 3. lowa State 12 120 136 11 267 22.2 4. TCU 13 125 113 35 273 21.0 5. Baylor 13 119 126 29 274 21.1 6. Oklahoma State 13 128 138 22 288 22.2 7. Kansas State 13 118 167 8 293 22.5 8. Texas 12 147 137 22 306 25.5 9. Texas Tech 13 167 148 22 337 25.9 10. Kansas 12 161 155 26 342 28.5 TURNOVER MARGIN G FUM INT TOT FUM INT TOT MAR 1. Oklahoma State 13 11 17 28 5 10 15 +13 2. Texas<	0PP	. 1ST DOWNS	G								
3. lowa State											
4. TCU 13 125 113 35 273 21.0 5. Baylor 13 119 126 29 274 21.1 6. Oklahoma State 13 128 138 22 288 22.2 7. Kansas State 13 118 167 8 293 22.5 8. Texas 12 147 137 22 306 25.5 9. Texas Tech 13 167 148 22 337 25.9 10. Kansas 12 161 155 26 342 28.5 TURNOVER MARGIN G FUM INT TOT FUM INT TOT MAR 1. Oklahoma State 13 11 17 28 5 10 15 +13 2. Texas 12 12 13 25 8 6 14 +11 3. Oklahoma 13 7 20 27 9 9 18 +9 West Virginia 13 8 23 31 7 15 22 +9 5. Texas Tech 13 10 15 25 8 15 23 +2 6. Baylor 13 12 14 26 13 13 26 +0 TCU 13 12 7 19 4 15 19 +0 8. Kansas State 13 11 5 16 6 13 19 -3 9. Kansas 12 9 9 18 11 14 25 -7 10. lowa State 12 8 5 13 12 12 24 -11 SACKS BY G SACKS YARDS 1. Oklahoma 13 40 243 2. Oklahoma State 13 340 243											
5. Baylor 13 119 126 29 274 21.1 6. Oklahoma State 13 128 138 22 288 22.2 7. Kansas State 13 118 167 8 293 22.5 8. Texas 12 147 137 22 306 25.5 9 9. Texas Tech 13 167 148 22 337 25.9 10. Kansas 12 161 155 26 342 28.5 TURNOVER MARGIN G FUM INT TOT FUM INT TOT MAR 1. Oklahoma State 13 11 17 28 5 10 15 +13 2. Texas 12 12 13 25 8 6 14 +11 3. Oklahoma 13 7 20 27 9 9 18 +9 West Virginia 13 8 23 31 7 15 <td>3.</td> <td>Iowa State</td> <td>12</td> <td>120</td> <td>136</td> <td>11</td> <td>267</td> <td>22.2</td> <td></td> <td></td> <td></td>	3.	Iowa State	12	120	136	11	267	22.2			
6. Oklahoma State 13 128 138 22 288 22.2 7. Kansas State 13 118 167 8 293 22.5 8. Texas 12 147 137 22 306 25.5 9. Texas Tech 13 167 148 22 337 25.9 10. Kansas 12 161 155 26 342 28.5 GAINED LOST TURNOVER MARGIN G FUM INT TOT FUM INT TOT MAR 1. Oklahoma State 13 11 17 28 5 10 15 +13 2. Texas 12 12 13 25 8 6 14 +11 3. Oklahoma 13 7 20 27 9 9 18 +9 West Virginia 13 8 23 31 7 15 22 +9 5. Texas Tech 13 10 15 25 8 15 23 +2 6. Baylor 13 12 14 26 13 13 26 +0 TCU 13 12 7 19 4 15 19 +0 8. Kansas State 13 11 5 16 6 13 19 -3 9. Kansas 12 9 9 18 11 14 25 -7 10. lowa State 12 8 5 13 12 12 24 -11 SACKS BY G SACKS YARDS 1. Oklahoma 13 40 243 2. Oklahoma State 13 39 229	4.	TCU	13	125	113	35	273	21.0			
7. Kansas State 13 118 167 8 293 22.5 8. Texas 12 147 137 22 306 25.5 9. Texas Tech 13 167 148 22 337 25.9 10. Kansas 12 161 155 26 342 28.5 TURNOVER MARGIN G FUM INT TOT FUM INT TOT MAR 1. Oklahoma State 13 11 17 28 5 10 15 +13 2. Texas 12 12 13 25 8 6 14 +11 3. Oklahoma 13 7 20 27 9 9 18 +9 West Virginia 13 8 23 31 7 15 22 +9 5. Texas Tech 13 10 15 25 8 15<	5.	Baylor	13	119	126	29	274	21.1			
8. Texas	6.	Oklahoma State	13	128	138	22	288	22.2			
9. Texas Tech 13 167 148 22 337 25.9 10. Kansas 12 161 155 26 342 28.5 TURNOVER MARGIN G FUM INT TOT FUM INT TOT MAR 1. Oklahoma State 13 11 17 28 5 10 15 +13 2. Texas 12 12 13 25 8 6 14 +11 3. Oklahoma 13 7 20 27 9 9 18 +9 West Virginia 13 8 23 31 7 15 22 +9 5. Texas Tech 13 10 15 25 8 15 23 +2 6. Baylor 13 12 14 26 13 13 26 +0 TCU 13 12 7 19 4 15 19 +0 8. Kansas State 13 11 5 16 6 13 19 -3 9. Kansas 12 9 9 18 11 14 25 -7 10. lowa State 12 8 5 13 12 12 24 -11 SACKS BY G SACKS YARDS 1. Oklahoma 13 40 243 2. Oklahoma State 13 39 229	7.	Kansas State	13	118	167	8	293	22.5			
TURNOVER MARGIN G FUM INT TOT FUM INT TOT MAR	8.	Texas	12	147	137	22	306	25.5			
GAINED	9.	Texas Tech	13	167	148	22	337	25.9			
TURNOVER MARGIN G FUM INT TOT FUM INT TOT MAR 1. Oklahoma State 13 11 17 28 5 10 15 +13 2. Texas 12 12 13 25 8 6 14 +11 3. Oklahoma 13 7 20 27 9 9 18 +9 West Virginia 13 8 23 31 7 15 22 +9 5. Texas Tech 13 10 15 25 8 15 23 +2 6. Baylor 13 12 14 26 13 13 26 +0 TCU 13 12 7 19 4 15 19 +0 8. Kansas State 13 11 5 16 6 13 19 -3 9. Kansas 12 9 9 18 11 14 25 <td>10.</td> <td>Kansas</td> <td>12</td> <td>161</td> <td>155</td> <td>26</td> <td>342</td> <td>28.5</td> <td></td> <td></td> <td></td>	10.	Kansas	12	161	155	26	342	28.5			
TURNOVER MARGIN G FUM INT TOT FUM INT TOT MAR 1. Oklahoma State 13 11 17 28 5 10 15 +13 2. Texas 12 12 13 25 8 6 14 +11 3. Oklahoma 13 7 20 27 9 9 18 +9 West Virginia 13 8 23 31 7 15 22 +9 5. Texas Tech 13 10 15 25 8 15 23 +2 6. Baylor 13 12 14 26 13 13 26 +0 TCU 13 12 7 19 4 15 19 +0 8. Kansas State 13 11 5 16 6 13 19 -3 9. Kansas 12 9 9 18 11 14 25 <th></th> <th></th> <th></th> <th>l</th> <th>CAINED</th> <th>1</th> <th>l</th> <th>T20</th> <th>1</th> <th></th> <th></th>				l	CAINED	1	l	T20	1		
1. Oklahoma State 13 11 17 28 5 10 15 +13 2. Texas 12 12 13 25 8 6 14 +11 3. Oklahoma 13 7 20 27 9 9 18 +9 West Virginia 13 8 23 31 7 15 22 +9 5. Texas Tech 13 10 15 25 8 15 23 +2 6. Baylor 13 12 14 26 13 13 26 +0 TCU 13 12 7 19 4 15 19 +0 8. Kansas State 13 11 5 16 6 13 19 -3 9. Kansas 12 9 9 18 11 14 25 -7 10. lowa State 12 8 5 13 12 12 24 -11 SACKS BY 1. Oklahoma 13 40 243 2. Oklahoma State 13 39 229	TIID	NOVER MARGIN	G							МΔР	PER
2. Texas 12 12 13 25 8 6 14 +11 3. Oklahoma 13 7 20 27 9 9 18 +9 West Virginia 13 8 23 31 7 15 22 +9 5. Texas Tech 13 10 15 25 8 15 23 +2 6. Baylor 13 12 14 26 13 13 26 +0 TCU 13 12 7 19 4 15 19 +0 8. Kansas State 13 11 5 16 6 13 19 -3 9. Kansas 12 9 9 18 11 14 25 -7 10. lowa State 12 8 5 13 12 12 24 -11 SACKS BY G SACKS YARDS YARDS 1 1. Oklahoma 13 39 <td></td> <td>1.</td>											1.
3. Oklahoma 13 7 20 27 9 9 18 +9 West Virginia 13 8 23 31 7 15 22 +9 5. Texas Tech 13 10 15 25 8 15 23 +2 6. Baylor 13 12 14 26 13 13 26 +0 TCU 13 12 7 19 4 15 19 +0 8. Kansas State 13 11 5 16 6 13 19 -3 9. Kansas 12 9 9 18 11 14 25 -7 10. lowa State 12 8 5 13 12 12 24 -11 SACKS BY G SACKS YARDS YARDS 1 1 1 243 229 243 2 2											0.
West Virginia 13 8 23 31 7 15 22 +9 5. Texas Tech 13 10 15 25 8 15 23 +2 6. Baylor 13 12 14 26 13 13 26 +0 TCU 13 12 7 19 4 15 19 +0 8. Kansas State 13 11 5 16 6 13 19 -3 9. Kansas 12 9 9 18 11 14 25 -7 10. lowa State 12 8 5 13 12 12 24 -11 SACKS BY G SACKS YARDS YARDS 1 1. Oklahoma 13 40 243 2 0klahoma State 13 39 229											
5. Texas Tech 13 10 15 25 8 15 23 +2 6. Baylor 13 12 14 26 13 13 26 +0 TCU 13 12 7 19 4 15 19 +0 8. Kansas State 13 11 5 16 6 13 19 -3 9. Kansas 12 9 9 18 11 14 25 -7 10. lowa State 12 8 5 13 12 12 24 -11 SACKS BY G SACKS YARDS YARDS 1 1 1 40 243 2 2 0<	ქ.										0.
6. Baylor 13 12 14 26 13 13 26 +0 TCU 13 12 7 19 4 15 19 +0 8. Kansas State 13 11 5 16 6 13 19 -3 9. Kansas 12 9 9 18 11 14 25 -7 10. lowa State 12 8 5 13 12 12 24 -11 SACKS BY G SACKS YARDS 1. Oklahoma 13 40 243 2. Oklahoma State 13 39 229	г										0.
TCU 13 12 7 19 4 15 19 +0 8. Kansas State 13 11 5 16 6 13 19 -3 9. Kansas 12 9 9 18 11 14 25 -7 10. lowa State 12 8 5 13 12 12 24 -11 SACKS BY G SACKS YARDS 1. Oklahoma 13 40 243 2. Oklahoma State 13 39 229											0.
8. Kansas State 13 11 5 16 6 13 19 -3 9. Kansas 12 9 9 18 11 14 25 -7 10. Iowa State 12 8 5 13 12 12 24 -11 SACKS BY G SACKS YARDS YARDS	b.										0.
9. Kansas 12 9 9 18 11 14 25 -7 10. lowa State 12 8 5 13 12 12 24 -11 SACKS BY G SACKS YARDS 1. Oklahoma 13 40 243 2. Oklahoma State 13 39 229	_										0.
10. lowa State 12 8 5 13 12 12 24 -11 SACKS BY G SACKS YARDS 1. 0klahoma 13 40 243 2. 0klahoma State 13 39 229											-0
SACKS BY G SACKS YARDS 1. Oklahoma 13 40 243 2. Oklahoma State 13 39 229											-0.
1. Oklahoma 13 40 243 2. Oklahoma State 13 39 229	10.	Iowa State	12	8	5	13	12	12	24	-11	-0.
2. Oklahoma State 13 39 229	SAC	KS BY	G	SA	ACKS	YARDS					
	1.	Oklahoma	13		40	243					
2 Kanasa Stata 12 20 214	2.	Oklahoma State	13		39	229					
3. Kalisas State 13 36 214	3.	Kansas State	13		38	214					
4. Texas 12 37 247											
5. TCU 13 32 188											
6. Iowa State 12 30 168											
Baylor 13 30 205	٠.										
8. West Virginia 13 29 183	8										
9. Kansas 12 26 149											
J. Nanous 14 40 143		Texas Tech	13		19	94					
	10.	16X92 16CII	13		13	94					

SAC	KS AGAINST	G	SACKS	YARDS		
1.	Baylor	13	15	86		
2.	TCU	13	18	84		1/1/
3.	Texas Tech	13	27	166		
4.	Texas	12	32	212		
	Oklahoma State	13	32	191		
	West Virginia	13	32	209		
7.	Kansas State	13	35	222		
8.	Kansas	12	39	265		
9.	Oklahoma	13	41	216		
10.	Iowa State	12	42	229		
PEN	IALTIES	G	NO	YDS	AVG/G	
1.	Kansas State	13	66	505	38.8	<u>.</u>
2	lowa Stato	12	50	180	/IU 8	

1. Kansas State 13 66 505 38.8 2. lowa State 12 59 489 40.8 3. Oklahoma State 13 75 657 50.5
3. Oklahoma State 13 75 657 50.5
4. Kansas 12 70 674 56.2
5. Texas 12 77 709 59.1
6. Oklahoma 13 80 800 61.5
7. Texas Tech 13 91 826 63.5
8. West Virginia 13 87 910 70.0
9. TCU 13 94 922 70.9
10. Baylor 13 11 104 80.2

0PP	PENALTIES	G	NO	YDS	AVG/G
1.	Oklahoma State	13	100	880	67.7
2.	Baylor	13	102	840	64.6
3.	West Virginia	13	82	796	61.2
4.	Texas Tech	13	84	792	60.9
5.	Kansas State	13	76	696	53.5
6.	TCU	13	74	684	52.6
7.	Oklahoma	13	77	681	52.4
8.	Texas	12	71	578	48.2
9.	Iowa State	12	73	568	47.3
10.	Kansas	12	53	461	38.4

TIME	OF POSSESSION	G	TOTAL TIME	AVG/G
1.	Kansas State	13	417:48	32:08
2.	Iowa State	12	378:24	31:32
3.	TCU	13	407:44	31:21
4.	Oklahoma	13	399:01	30:41
5.	Oklahoma State	13	383:12	29:28
6.	West Virginia	13	381:58	29:22
7.	Kansas	12	340:09	28:20
8.	Texas Tech	13	362:41	27:53
9.	Baylor	13	362:13	27:51
10.	Texas	12	325:26	27:07

RED	ZONE OFFENSE	G	REDZONE	PERCENT	TDS	R/P	FG-AT
1.	Kansas State	13	52-55	94.5	35	26/9	17-18
2.	Oklahoma State	13	55-60	91.7	40	20/20	15-18
3.	Oklahoma	13	61-69	88.4	46	24/22	15-17
4.	Texas	12	30-34	88.2	20	18/2	10-11
5.	Texas Tech	13	56-64	87.5	43	26/17	13-15
6.	Baylor	13	61-70	87.1	53	36/17	8-11
7.	West Virginia	13	48-58	82.8	33	20/13	15-18
8.	TCU	13	53-66	80.3	43	22/21	10-13
9.	Iowa State	12	31-40	77.5	23	14/9	8-12
10.	Kansas	12	20-30	66.7	16	9/7	4-7

RED	ZONE DEFENSE	G	REDZONE	PERCENT	TDS	R/P	FG-AT
1.	TCU	13	35-45	77.8	27	23/4	8-9
2.	Kansas	12	60-77	77.9	48	31/17	12-18
3.	Oklahoma	13	34-43	79.1	23	13/10	11-14
4.	Oklahoma State	13	38-45	84.4	30	19/11	8-10
5.	Kansas State	13	44-52	84.6	34	20/14	10-12
6.	Texas Tech	13	55-64	85.9	50	38/12	5-12
7.	Iowa State	12	37-43	86.0	29	16/13	8-10
8.	West Virginia	13	38-43	88.4	21	7/14	17-18
9.	Baylor	13	38-42	90.5	30	14/16	8-10
10.	Texas	12	47-51	92.2	35	17/18	12-14

1. Texas Tech 13 105 203 2. Baylor 13 91 195	51.7 46.7
3. Oklahoma 13 79 181	43.6
4. Oklahoma State 13 84 193	43.5
5. TCU 13 86 198	43.4
6. Iowa State 12 78 194	40.2
7. West Virginia 13 81 207	39.1
8. Kansas State 13 70 179	39.1
9. Kansas 12 76 208	36.5
10. Texas 12 61 172	35.5

0PP	3RD-DN CONV	G	CONV	ATT	PCT
1.	TCU	13	58	209	27.8
2.	West Virginia	13	65	205	31.7
3.	Baylor	13	74	201	36.8
4.	Oklahoma	13	93	230	40.4
5.	Oklahoma State	13	89	211	42.2
6.	Kansas State	13	82	188	43.6
7.	Texas	12	84	190	44.2
8.	Kansas	12	73	161	45.3
9.	Iowa State	12	82	175	46.9
10.	Texas Tech	13	96	193	49.7

INDIVIDUAL STATISTICS

!!	טעווועו	AL	31	M I	131	103	À				
RUS	HING	TEAM	CL	G	ATT	YD	S	AVG	TD I	LONG	YDS/G
1.	Smallwood, Wendell	WVU	Jr.	13	238	151	9	6.4	9	52	116.8
2.	Washington, DeAndr	e TTU	Sr.	13	233	149		6.4	14	80	114.8
3.	Warren, Mike	ISU	Fr.	12	227	133	9	5.9	5	76	111.6
4.	Linwood, Shock	BU	Jr.	12	196	132	9	6.8	10	79	110.8
5.	Perine, Samaje	0U	So.	13	226	134	9	6.0	16	72	103.8
6.	Green, Aaron	TCU	Sr.	13	244	127	2	5.2	11	86	97.8
PAS	SING	TEAM	CL	G	CMP	ATT	INT	PCT.	YDS	TD	AVG/G
1.	Mahomes, Patrick	TTU	So.	13	364	573	15	63.5	4653	36	357.9
2.	Boykin, Trevone	TCU	Sr.	11	257	396	10	64.9	3575	31	325.0
3.	Rudolph, Mason	OSU	So.	13	264	424	9	62.3	3770	21	290.0
4.	Mayfield, Baker	0U	Jr.	13	269	395	7	68.1	3700	36	284.6
5.	Howard, Skyler	WVU	Jr.	13	221	403	14	54.8	3145		241.9
6.	Willis, Ryan	KU	Fr.	10	164	315	10	52.1	1719	9	171.9
TOT	AL OFFENSE	TEAM	CL	G	RUSH			PLAYS		TAL	YDS/G
1.	Mahomes, Patrick	TTU	So.	13	456		53	704	1 :	5109	393.0
2.	Boykin, Trevone	TCU	Sr.	11	612			519		1187	380.6
3.	Mayfield, Baker	0U	Jr.	13	405			536		1105	315.8
4.	Rudolph, Mason	OSU	So.	13	-35			491		3735	287.3
5.	Howard, Skyler	WVU	Jr.	13	502			560		3647	280.5
6.	Hubener, Joe	KS	Jr.	13	613	18	37	455	5 2	2450	188.5
	EPTIONS/GAME	TEAM	CL	G	REC	YDS				AVG/C	REC/G
1.	Doctson, Josh	TCU	Sr.	11	79	132		4		120.6	7.2
2.	Grant, Jakeem	TTU	Sr.	13	90	1268			90	97.5	6.9
3.	Shepard, Sterling	0U	Sr.	13	86	1288			74	99.1	6.6
4.	Coleman, Corey	BU	Jr.	12	74	1363		0		113.6	6.2
5.	Lazard, Allen	ISU	So.	11	56	808		6	74	73.5	5.1
6.	Glidden, David	OSU	Sr.	13	57	866	<u> </u>	3	67	66.6	4.4
REC	EIVING YDS/GAME	TEAM	CL	G	REC	YDS	: т	D LO	NG A	AVG/C	YDS/G
1.	Doctson, Josh	TCU	Sr.	11	79	1327			55	16.8	120.6
2.	Coleman, Corey	BU	Jr.	12	74	1363			81	18.4	113.6
3.	Shepard, Sterling	0U	Sr.	13	86	1288			74	15.0	99.1
4.	Grant, Jakeem	TTU	Sr.	13	90	1268			90	14.1	97.5
5.	Washington, James	OSU	So.	13	53	1087		0	74	20.5	83.6
6.	Lazard, Allen	ISU	So.	11	56	808		6	74	14.4	73.5
ALL	PURPOSE	TEAM	CL	G	RUSH	RC\	/ P	R	KR	YDS	AVG/G
1.	Grant, Jakeem	TTU	Sr.	13	68	1268)17	2353	181.0
2.	Washington, DeAndr		Sr.	13	1492	385		0	0	1877	144.4
3.	Smallwood, Wendell		Jr.	13	1519	160		0	0	1679	129.2
4.	Turpin, KaVontae	TCU	Fr.	13	116	649		1 7	729	1675	128.8
5.	Coleman, Corey	BU	Jr.	12	111	1363		9	36	1519	126.6
6.	Doctson, Josh	TCU	Sr.	11	6	1327	,	0	0	1333	121.2
PAS	S EFFICIENCY	TEAM	CL	G	CMP	ATT	INT	PCT	YD	S TD	EFF.
1.	Stidham, Jarrett	BU	Fr.	10	75	109	2	68.8			199.0
2.	Walsh, J.W.	OSU	Sr.	13	57	85	1	67.1	78		193.0
3.	Mayfield, Baker	00	Jr.	13	269	395	7	68.1	370		173.3
4.	Boykin, Trevone	TCU	Sr.	11	257	396	10	64.9			161.5
5.	Rudolph, Mason	OSU	So.	13	264	424	9	62.3			149.1
6.	Mahomes, Patrick	TTU	So.	13	364	573	15	63.5	465	3 36	147.2
	IT RETURNS	TEAM	CL	G	RET	YDS			ONG	AVG	
1.	Johnson, Daje	UT	Sr.	11	21	224		1	85	10.7	
2. 3.	McCleskey, Jalen	OSU	<i>Fr.</i> Fr.	13 13	21	152 111		0	58	7.2 5.3	
J.	wicoleskey, Jaiell	USU	ΓI.	15	21	111	<u> </u>	1	67	J.3	
	K RETURNS	TEAM	CL	G	RET	YDS			ONG	AVG	
<u>1.</u>	Burns, Morgan	KS	Sr.	12	34	1138		4	100	33.5	
2	Turpin, KaVontae	TCU	Fr.	13	27	729		0	60	27.0	
3.	Grant, Jakeem	TTU	Sr.	13	39	1017		2	100	26.1	
4.	Johnson, Daje	UT	Sr.	11	22	528		0	54	24.0	
<u>5.</u>	Schadler, Ryan	KU	Fr.	12	33	750		1	91	22.7	
6.	Ross, Alex	0U	Jr.	13	30	645)	0	90	21.5	

			///	0						
DIIN	TING	TEAM	CL	G	PUNT	YDS	LONG	AVG		
1.	O'Toole, Nick	WVU	Sr.	13	71	3223	65	45.4		
2.	Seibert, Austin	0U	Fr.	13	57	2395	58	42.0		
<u>2.</u> 3.	Walsh, Nick	KS	So.	13	67	2788	63	41.6		
4.	Wyman, Matthew	KU	Jr.	12	53	2198	58	41.5		
5.	Dickson, Michael	UT	Fr.	12	77	3179	63	41.3		
6.	Downing, Colin	ISU	So.	12	53	2166	61	40.9		
0.	Downing, Com	130	30.	12	33	2100	01	40.3		
SCO	RING	TEAM	CL	G	TD	FG	XPT	2XP	PTS	PTS/G
1.	Coleman, Corey	BU	Jr.	12	20	0	0	0	120	10.0
2.	Seibert, Austin	OU	Fr.	13	0	18	70	0	124	9.5
3.	Oberkrom, Jaden	TCU	Sr.	13	0	21	59	0	122	9.4
4.	Lambert, Josh	WVU	Jr.	13	0	21	53	0	116	8.9
5.	Grogan, Ben	OSU	Jr.	13	0	16	61	0	109	8.4
6.	Callahan, Chris	BU	So.	13	0	8	83	0	107	8.2
SC0	RING (TDS)	TEAM	CL	G	TD RU	ISH PA	SS RE	T PAT	PTS	PTS/G
1.	Coleman, Corey	BU	Jr.	12	20	0	20	0 0	120	10.0
2.	Perine, Samaje	0U	So.	13	17	16	1	0 0	102	7.8
3.	Doctson, Josh	TCU	Sr.	11	14	0	14	0 1	86	7.8
4.	Washington, DeAn	dre TTU	Sr.	13	16	14	2	0 0	96	7.4
5.	Swoopes, Tyrone	UT	Jr.	11	12	12		0 0	72	6.5
6.	Grant, Jakeem	TTU	Sr.	13	14	2	10	2 0	84	6.5
cco	RING (KICK)	TEAM	CL	G	PAT	·c	FGS	PTS	PTS/G	
								124		
1. 2.	Seibert, Austin	OU TCU	Fr.	13 13	70-7		3-23 1-25	122	9.5 9.4	
3.	Oberkrom, Jaden Lambert, Josh	WVU	Sr. Jr.	13	59-6 53-5		1-23 1-28	116	8.9	
4.	Grogan, Ben	OSU	Jr.	13	61-6		6-20	109	8.4	
5.	Callahan, Chris	BU	So.	13	83-8		3-13	107	8.2	
6.	Hatfield, Clayton	TTU	Fr.	12	53-5		1-16	95	7.9	
<u>0.</u>	riationa, olayton	110			00 0		1 10	00	7.0	
FIEL	.D GOALS	TEAM	CL	G	FG	FGA	PCT.	FG/G		
1.	Oberkrom, Jaden	TCU	Sr.	13	21	25	84.0	1.62		
	Lambert, Josh	WVU	Jr.	13	21	28	75.0	1.62		
3.	Seibert, Austin	0U	Fr.	13	18	23	78.3	1.38		
4.	Grogan, Ben	OSU	Jr.	13	16	20	80.0	1.23		
<u>5.</u>	Cantele, Jack	KS	Sr.	10	12	14	85.7	1.20		
6.	Hatfield, Clayton	TTU	Fr.	12	14	16	87.5	1.17		
	Netten, Cole	ISU	Jr.	12	14	19	73.7	1.17		
DAT	KIOKINO	TEAM	01	•	MADE	477	DOT			
	Callabar Obsis	TEAM	CL	<u>G</u>	MADE	ATT	PCT.			
1.	Callahan, Chris Cantele, Jack	BU KS	So. Sr.	13 10	83 29	83 29	100.0 100.0			
2	·	TCU	Sr.	13	59	60	98.3			
3.	Oberkrom, Jaden Hatfield, Clayton	TTU		12	53	54	98.1			
4.	Lambert, Josh	WVU	Fr. Jr.	13	53	54	98.1			
6.	Rose, Nick	UT	Sr.	12	38	39	97.4			
0.	NOSC, INICK	01	JI.	12	30	33	37.4			
TACI	KLES	TEAM	CL	G	POS	SOL0	AST	TOTAL	AVG/G	
1.	Smithson, Fish	KU	Jr.	11	DB	87	24	111	10.1	
2.	Awe, Micah	TTU	Sr.	13	LB	77	49	126	9.7	
3.	Sterns, Jordan	OSU	Jr.	13	DB	71	37	108	8.3	
4.	Howard, Travin	TCU	So.	13	S	63	42	105	8.1	
5.	Alexander, Domini	que OU	Jr.	13	LB	54	49	103	7.9	
6.	Evans, Jordan	OU	Jr.	11	LB	49	34	83	7.5	
7.	Burton, Jordan	OSU	Jr.	13	LB	63	35	98	7.5	
8.	Campbell, Grant	BU	Sr.	13	LB	63	34	97	7.5	
9.	Allen, Dakota	TTU	Fr.	12	LB	45	42	87	7.2	
<u>10.</u>	Dineen, Joe	KU	So	12	LB	66	20	86	7.2	

SACKS		TEAM	CL	G	POS	SOLO	AST	TOTAL	AVG/G
	Ogbah, Emmanuel	OSU	Jr.	13	DE		_		
	Villis, Jordan	KS	Jr.	13	DE				
	Pierson, Dale	ISU	Sr.	12	DL				
	Carraway, Josh	TCU	Jr.	13	DE		2		
	Nwachukwu, Noble	WVU	Jr.	13	DL		1		
	inkens, Peter	UT	Sr.	11	LB		1		
	Striker, Eric	OU	Sr.	13	LB				
	Tapper, Charles	0U	Sr.	13	DE				
	Valker, Charles	0U	So.	12	DT				
	Tucker, Demond	ISU	Jr.	12	DL	5	2	6.0	0.50
ACKI	ES FOR LOSS	TEAM	CL	G	POS	5010	AST	ΤΟΤΔΙ	AVG/G
	Striker, Eric	00	Sr.	13					
	Ogbah, Emmanuel	OSU	Jr.	13					
	Oakman, Shawn	BU	Sr.	12					
		KS	Jr.	13					
	Nillis, Jordan Billings, Andrew	BU		12					
	-	TTU	Sr.	12					
	Robertson, Pete Young, Taylor	BU	So.	12		DE 10 6 13.0 1.00 DE 9 1 9.5 0.73 DL 8 1 8.5 0.71 DE 8 2 9.0 0.69 DL 8 1 8.5 0.65 B 6 1 6.5 0.59 B 6 3 7.5 0.58 DE 7 0 7.0 0.54 DT 5 2 6.0 0.50 DL 14 7 17.5 1.35 DE 12 5 14.5 1.21 DE 14 3 15.5 1.19 DT 12 4 14.0 1.17 DB 12 2 13.0 1.08 DL 10 5 12.5 1.04 DUM AVG/G 4 0.31 4 0.31 4 0.31 4 0.31 3 0.23 3 0.23 2 0.20 2 0.20 LEUP INT TOTAL AVG/G 12 6 18 1.50 7 7 14 1.27 11 3 14 1.17 10 5 15 1.15 10 2 12 1.00 11 2 13 1.00			
	roung, raylor Palmer, Jamal								
		BU ISU	Sr.	13 12					
	Tucker, Demond		Jr.						
<u>u.</u> h	Pierson, Dale	ISU	Sr.	12	VL	10	3	12.3	1.04
UMB	LES FORCED	TEAM	CL	G	NUM	AVG/G			
. 1	Villis, Jordan	KS	Jr.	13	4	0.31			
I	Tapper, Charles	OU	Sr.	13	4	0.31			
Е	Blanchard, Travon	BU	So.	13	4	0.31			
F	Palmer, Jamal	BU	Sr.	13	4	0.31			
. F	Peters, Levi	ISU	Jr.	12	3	0.25			
UMB	LES RECOVERED	TEAM	CL	G	NUM	AVG/G			
	ohnson, Jah'Shawn	TTU	Fr.	13	4				
	Gaines, J.J.	TTU	Sr.	13	3				
	Carraway, Josh	TCU	Jr.	13	3				
	Stewart, Orion	BU	Jr.	10	2				
	Pierson, Davion	TCU	Sr.	10	2				
NTFR	CEPTIONS	TEAM	CL	G	INT	YDS	TD		
	Sanchez, Zack	0U	Jr.	11					
	Vorley, Daryl	WVU	Jr.	12					
	laines, Dylan	UT	Jr.	11					
	Thomas, Jordan	00	So.	12					
	Howard, Xavien	BU	Jr.	13					
•	Gaines, J.J.	TTU	Sr.	13					
								AV.0 /0	
	S DEFENDED	TEAM	CL	<u>G</u>	BRUP				
	Vorley, Daryl	WVU	Jr.	12					
	Sanchez, Zack	0U	Jr.	11					
	Chestnut, Terrell	WVU	Sr.	12					
	Howard, Xavien	BU	Jr.	13					
	Peavy, Brian	ISU	Fr.	12	10				
	Madison, Tevin	TTU	So.	13	11		13	1.00	
	Burns, Morgan	KS	Sr.	12	10	1	11	0.92	
	Reid, Ryan	BU	Jr.	13	8	3	11	0.85	
). [Dillon, KJ	WVU	Sr.	13	8	2	10	0.77	
	O'Meally, Corry	TCU	Sr.	13	10	0	10	0.77	
(Dividally, Corry	100	JI.	10	10	U	10	0.77	
	(wiatkoski, Nick	WVU	Sr.	13	7	3	10	0.77	

Orr, Nick

TCU So. 13

10 0.77

ALL-BIG 12 TEAMS COACHES' TEAMS

POS			05001	D TEAM OFFENOR	
	T TEAM OFFENSE	CI.		D TEAM OFFENSE	CI.
	PLAYER, SCHOOL		POS QB	PLAYER, SCHOOL	
QB	Baker Mayfield, Oklahoma		-	Trevone Boykin, TCU	
RB	Samaje Perine, Oklahoma		RB	Shock Linwood, Baylor	
RB	DeAndre Washington, Texas Tech		RB	Wendell Smallwood, West Virginia	
В	WINSTON DIMEL, K-STATE		FB	Alex De La Torre, Texas	
NR	Corey Coleman, Baylor		WR	KD Cannon, Baylor	
WR	Sterling Shepard, Oklahoma		WR	James Washington, Oklahoma St	
VR	Josh Doctson, TCU		WR	Jakeem Grant, Texas Tech	
ſΕ	Blake Jarwin, Oklahoma State		TE	Mark Andrews, Oklahoma	
DL	CODY WHITEHAIR, K-STATE	SR.	0L	Jarell Broxton, Baylor	
)L	Spencer Drango, Baylor	Sr.	0L	Kyle Fuller, Baylor	Jr
DL	Ty Darlington/ Nila Kasitati, OU	Sr.	0L	Jamison Lalk, Iowa State	Sı
)L	Joey Hunt, TCU	Sr.	0L	Halapoulivaati Vaitai, TCU	Sı
)L	Le'Raven Clark, Texas Tech	Sr.	0L	Tyler Orlosky, West Virginia	Jr
PK	JACK CANTELE, K-STATE	SR.	PK	Jaden Oberkrom, TCU	Sı
(R/PI	R MORGAN BURNS, K-STATE	SR.	KR/PR	Jakeem Grant, Texas Tech	Sı
IDCT	TEAM DEFENCE		CEOON	D TEAM DEFENCE	
OS POS	TEAM DEFENSE PLAYER, SCHOOL	CI	POS	D TEAM DEFENSE PLAYER, SCHOOL	CI
)L	Andrew Billings, Baylor		DL	TRAVIS BRITZ, K-STATE	
)L	Charles Tapper, Oklahoma		DL	Shawn Oakman, Baylor	
)L	Emmanuel Ogbah, Oklahoma St		DL	Dale Pierson, Iowa State	
)L	Davion Pierson, TCU		DL	Charles Walker, Oklahoma	
)L	Josh Carraway, TCU		DL	Jimmy Bean, Oklahoma State	
.B	Dominique Alexander, Oklahoma		LB	ELIJAH LEE, K-STATE	
.В	Eric Striker, Oklahoma		LB	Peter Jinkens, Texas	
.B	Nick Kwiatkowski, West Virginia		LB	Jordan Evans, Oklahoma	
)B	Xavien Howard, Baylor		DB	Fish Smithson, Kansas	
)B	Zack Sanchez, Oklahoma		DB	Ahmad Thomas, Oklahoma	
)B	Kevin Peterson, Oklahoma State		DB	Jordan Thomas, Oklahoma	Sc
)B	Derrick Kindred, TCU	Sr.	DB	Jordan Sterns, Oklahoma State	Jr
)B	Daryl Worley, West Virginia		DB	KJ Dillon, West Virginia	Sı
)	Nick O'Toole, West Virginia	Sr.	Р	Austin Seibert, Oklahoma	Fr
	H OF THE YEAR: Bob Stoops, Oklahom				TATE
DEF. I	PLAYER OF THE YEAR: Baker Mayfield PLAYER OF THE YEAR: Andrew Billing: OCIATED PRESS TEAMS	l, Oklah	r/ Emman	•	
DEF. I ASS IRST	PLAYER OF THE YEAR: Baker Mayfield PLAYER OF THE YEAR: Andrew Billing OCIATED PRESS TEAMS I TEAM OFFENSE	l, Oklah s, Baylo	r/ Emman	D TEAM OFFENSE	
SEF. I SIRST POS	PLAYER OF THE YEAR: Baker Mayfield PLAYER OF THE YEAR: Andrew Billing OCIATED PRESS TEAMS I TEAM OFFENSE PLAYER, SCHOOL	i, Oklaho s, Baylo CL	r/ Emman SECON POS	D TEAM OFFENSE PLAYER, SCHOOL	C
ASS TIRST POS QB	PLAYER OF THE YEAR: Baker Mayfield PLAYER OF THE YEAR: Andrew Billing OCIATED PRESS TEAMS I TEAM OFFENSE PLAYER, SCHOOL	i, Oklaho s, Baylo CL Jr.	secon Pos QB	D TEAM OFFENSE PLAYER, SCHOOL	C Sı
NSS TIRST POS NB RB	PLAYER OF THE YEAR: Baker Mayfield PLAYER OF THE YEAR: Andrew Billing OCIATED PRESS TEAMS I TEAM OFFENSE PLAYER, SCHOOL Baker Mayfield, Oklahoma	I, Oklahos, Baylo CL Jr. So.	SECON POS QB RB	D TEAM OFFENSE PLAYER, SCHOOL Trevone Boykin, TCU Shock Linwood, Baylor	C Sı
NSS TIRST POS NB RB	PLAYER OF THE YEAR: Baker Mayfield PLAYER OF THE YEAR: Andrew Billing: OCIATED PRESS TEAMS I TEAM OFFENSE PLAYER, SCHOOL	I, Oklahos, Bayloo CL Jr. So.	secon Pos QB	D TEAM OFFENSE PLAYER, SCHOOL Trevone Boykin, TCU Shock Linwood, Baylor Wendell Smallwood, West Virginia	Sı Jı Jı
ASSO FIRST POS QB RB RB	PLAYER OF THE YEAR: Baker Mayfield PLAYER OF THE YEAR: Andrew Billing OCIATED PRESS TEAMS I TEAM OFFENSE PLAYER, SCHOOL Baker Mayfield, Oklahoma	I, Oklahos, Bayloo CL Jr. So.	SECON POS QB RB	D TEAM OFFENSE PLAYER, SCHOOL Trevone Boykin, TCU Shock Linwood, Baylor	Sı Jı Jı
ASSO FIRST POS QB RB RB VR	PLAYER OF THE YEAR: Baker Mayfield PLAYER OF THE YEAR: Andrew Billing: OCIATED PRESS TEAMS I TEAM OFFENSE PLAYER, SCHOOL	I, Oklahos, Bayloo CL Jr. So. Sr. Jr.	SECON POS QB RB RB	D TEAM OFFENSE PLAYER, SCHOOL Trevone Boykin, TCU Shock Linwood, Baylor Wendell Smallwood, West Virginia	C Si Ji Si
NEF. I NESC IRST POS QB RB RB VR VR	PLAYER OF THE YEAR: Baker Mayfield PLAYER OF THE YEAR: Andrew Billing: OCIATED PRESS TEAMS I TEAM OFFENSE PLAYER, SCHOOL	CL Jr. So. Sr. Jr.	SECON POS QB RB RB RB WR	D TEAM OFFENSE PLAYER, SCHOOL Trevone Boykin, TCU Shock Linwood, Baylor Wendell Smallwood, West Virginia Sterling Shepard, Oklahoma	Si Ji Si Si
ASSO FIRST POS QB RB RB WR WR	PLAYER OF THE YEAR: Baker Mayfield PLAYER OF THE YEAR: Andrew Billing: OCIATED PRESS TEAMS I TEAM OFFENSE PLAYER, SCHOOL	CL Jr. So. Sr. Sr. Sr.	SECON POS QB RB RB WR WR	D TEAM OFFENSE PLAYER, SCHOOL Trevone Boykin, TCU Shock Linwood, Baylor Wendell Smallwood, West Virginia Sterling Shepard, Oklahoma James Washington, Oklahoma State	C Sı Jı Jı Sı Sı Sı
ASSO FIRST POS QB RB RB WR WR	PLAYER OF THE YEAR: Baker Mayfield PLAYER OF THE YEAR: Andrew Billing: OCIATED PRESS TEAMS I TEAM OFFENSE PLAYER, SCHOOL	CL Jr. So. Sr. Jr. Sr. Sr.	SECON POS QB RB RB WR WR	D TEAM OFFENSE PLAYER, SCHOOL	Ci Sı Jri Sı Sı So So
ASS FIRST POS QB RB RB WR WR FE C C	PLAYER OF THE YEAR: Baker Mayfield PLAYER OF THE YEAR: Andrew Billing: OCIATED PRESS TEAMS I TEAM OFFENSE PLAYER, SCHOOL	CL Jr So Sr Sr Sr Sr.	SECON POS QB RB RB WR WR TE C	D TEAM OFFENSE PLAYER, SCHOOL Trevone Boykin, TCU Shock Linwood, Baylor Wendell Smallwood, West Virginia Sterling Shepard, Oklahoma James Washington, Oklahoma State GLENN GRONKOWSKI, K-STATE Ty Darlington, OU/Kyle Fuller, BU Brady Foltz, TCU	C Jı Sı Sı Sr./Jı
DEF. I ASS FIRST POS BB RB RB RB RB VR VR TE OG OG	PLAYER OF THE YEAR: Baker Mayfield PLAYER OF THE YEAR: Andrew Billing: OCIATED PRESS TEAMS I TEAM OFFENSE PLAYER, SCHOOL	CL Jr. So. Sr. Sr. Sr. Sr. Sr.	SECON POS QB RB RB WR WR TE C OG OG	D TEAM OFFENSE PLAYER, SCHOOL	Cl Si Jr Si So Sr Sr Sr ./Jr Sr ./Jr
ASSO FIRST POS QB RRB RRB WR WR TE COG OG OG	PLAYER OF THE YEAR: Baker Mayfield PLAYER OF THE YEAR: Andrew Billing: OCIATED PRESS TEAMS I TEAM OFFENSE PLAYER, SCHOOL Baker Mayfield, Oklahoma Samaje Perine, Oklahoma DeAndre Washington, Texas Tech Corey Coleman, Baylor Josh Doctson, TCU Mark Andrews, Oklahoma Joey Hunt, TCU Jarell Broxton, Baylor Nila Kasitati, Oklahoma Le'Raven Clark, Texas Tech	CL Jr So Sr Sr Sr Sr Sr Sr Sr.	SECON POS QB RB RB WR WR TE C OG OG	D TEAM OFFENSE PLAYER, SCHOOL Trevone Boykin, TCU. Shock Linwood, Baylor Wendell Smallwood, West Virginia Sterling Shepard, Oklahoma James Washington, Oklahoma State GLENN GRONKOWSKI, K-STATE Ty Darlington, OU/Kyle Fuller, BU Brady Foltz, TCU. Alfredo Morales, Texas Tech CODY WHITEHAIR, K-STATE	CI Sı Jır Sı Sı Sr./Jır Sı Sı
DEF. I ASSO FIRST POS QB RB RB RB WR VR FE C OG OG OT	PLAYER OF THE YEAR: Baker Mayfield PLAYER OF THE YEAR: Andrew Billing: OCIATED PRESS TEAMS I TEAM OFFENSE PLAYER, SCHOOL	CL Jr So Sr Sr Sr Sr Sr Sr Sr Sr.	SECON POS QB RB RB WR TE C OG OG OT	D TEAM OFFENSE PLAYER, SCHOOL	Cl Si Jr Jr Si Si Sc Si Sr ./Jr Si Si Si Si
DEF. I ASSO FIRST POS BB RB RB RB RB RB RB RB RB RB RB RB RB	PLAYER OF THE YEAR: Baker Mayfield PLAYER OF THE YEAR: Andrew Billing: OCIATED PRESS TEAMS I TEAM OFFENSE PLAYER, SCHOOL Baker Mayfield, Oklahoma Samaje Perine, Oklahoma DeAndre Washington, Texas Tech Corey Coleman, Baylor Josh Doctson, TCU Mark Andrews, Oklahoma Joey Hunt, TCU Jarell Broxton, Baylor Nila Kasitati, Oklahoma Le'Raven Clark, Texas Tech	CL Jr So Sr Sr Sr Sr Sr Sr Sr Sr.	SECON POS QB RB RB WR WR TE C OG OG	D TEAM OFFENSE PLAYER, SCHOOL Trevone Boykin, TCU. Shock Linwood, Baylor Wendell Smallwood, West Virginia Sterling Shepard, Oklahoma James Washington, Oklahoma State GLENN GRONKOWSKI, K-STATE Ty Darlington, OU/Kyle Fuller, BU Brady Foltz, TCU. Alfredo Morales, Texas Tech CODY WHITEHAIR, K-STATE	C
DEF. I	PLAYER OF THE YEAR: Baker Mayfield PLAYER OF THE YEAR: Andrew Billing: OCIATED PRESS TEAMS I TEAM OFFENSE PLAYER, SCHOOL	CL Jr So Sr Sr Sr Sr Sr Sr Sr Sr.	SECON POS QB RB RB WR WR TE C OG OG OT AP PK	D TEAM OFFENSE PLAYER, SCHOOL	C
DEF. I	PLAYER OF THE YEAR: Baker Mayfield PLAYER OF THE YEAR: Andrew Billing: OCIATED PRESS TEAMS I TEAM OFFENSE PLAYER, SCHOOL	I, Oklahi CL	SECON POS QB RB RB WR WR TE C OG OT AP PK SECON	D TEAM OFFENSE PLAYER, SCHOOL Trevone Boykin, TCU	CSI
DEF. 1 ASSO FIRST POS QB RB RB WR FIE C C OG OG OT T AP PK FIRST POS	PLAYER OF THE YEAR: Baker Mayfield PLAYER OF THE YEAR: Andrew Billing: OCIATED PRESS TEAMS I TEAM OFFENSE PLAYER, SCHOOL	1, Oklah. 1, Oklah. 2, Baylo 2, L. 2, L. 3, L. 4, L. 4	r/ Emman SECON POS QB RB RB WR WR TE C OG OT OT AP PK SECON POS	D TEAM OFFENSE PLAYER, SCHOOL Trevone Boykin, TCU	CSi
DEF. I ASSO FIRST POS QB RB RB WR WR FE COOG OOG OOT OOT APPK FIRST POS DE	PLAYER OF THE YEAR: Baker Mayfield PLAYER OF THE YEAR: Andrew Billing: OCIATED PRESS TEAMS I TEAM OFFENSE PLAYER, SCHOOL	1, Oklah, S., Baylo CL	SECON POS QB RB RB WR WR TE C OG OT AP PK SECON POS DE	D TEAM OFFENSE PLAYER, SCHOOL Trevone Boykin, TCU Shock Linwood, Baylor Wendell Smallwood, West Virginia Sterling Shepard, Oklahoma James Washington, Oklahoma State GLENN GRONKOWSKI, K-STATE Ty Darlington, OU/Kyle Fuller, BU Brady Foltz, TCU Alfredo Morales, Texas Tech CODY WHITEHAIR, K-STATE Halapoulivaati Vaitai, TCU MORGAN BURNS, K-STATE Austin Seibert, Oklahoma D TEAM DEFENSE PLAYER, SCHOOL Josh Carraway, TCU	CSI
DEF. I ASSO FIRST POS QB RRB RRB WR WR IE C OOG OOT OOT OT AP PK FIRST POS DE DE	PLAYER OF THE YEAR: Baker Mayfield PLAYER OF THE YEAR: Andrew Billing: OCIATED PRESS TEAMS I TEAM OFFENSE PLAYER, SCHOOL	1, Oklah, S., Baylo CL	r/ Emman SECON POS QB RB RB WR WR TE C OG OG OT OT AP PK SECON POS DE DE	D TEAM OFFENSE PLAYER, SCHOOL	CSI
DEF. ASSO FIRST POS QB RRB RRB WR FIE C C OG OG OT T AP PK FIRST POS DE DE DE DDE	PLAYER OF THE YEAR: Baker Mayfield PLAYER OF THE YEAR: Andrew Billing: OCIATED PRESS TEAMS I TEAM OFFENSE PLAYER, SCHOOL	1, Oklah, S., Baylo CL	r/ Emman SECON POS QB RB RB WR WR TE C OG OG OT OT AP PK SECON POS DE DE DE DT	D TEAM OFFENSE PLAYER, SCHOOL	C
DEF. ASSO FIRST POS QB RRB RRB RWR RFE C OOG OOT OT AP PK FIRST POS DE DD DT DT DT	PLAYER OF THE YEAR: Baker Mayfield PLAYER OF THE YEAR: Andrew Billing: OCIATED PRESS TEAMS I TEAM OFFENSE PLAYER, SCHOOL	1, Oklah, s, Baylo CL Jr. So. Sr. Jr. Sr. Fr. Sr. Sr. Sr. Sr. Sr. Sr. Sr. Sr. Sr. S	r/ Emman SECON POS QB RB RB WR WR TE C OG OT OT AP PK SECON POS DE DE DT DT	D TEAM OFFENSE PLAYER, SCHOOL	C
ASSO FIRST POS QB RRB RRB WR TE CC OG OG OT OT OT AAP PK	PLAYER OF THE YEAR: Baker Mayfield PLAYER OF THE YEAR: Andrew Billing: OCIATED PRESS TEAMS I TEAM OFFENSE PLAYER, SCHOOL	1, Oklah, s, Baylo CL Jr. So. Sr. Jr. Sr. Fr. Sr. Sr. Sr. Sr. Sr. Sr. Sr. Sr. Sr. S	r/ Emman SECON POS QB RB RB WR WR TE C OG OG OT OT AP PK SECON POS DE DE DE DT	D TEAM OFFENSE PLAYER, SCHOOL	

COACH OF THE YEAR: Bob Stoops, Oklahoma

LB

S

S

OFFENSIVE PLAYER OF THE YEAR: Baker Mayfield, Oklahoma **DEFENSIVE PLAYER OF THE YEAR:** Emmanuel Ogbah, Oklahoma State

 Peter Jinkens, Texas
 Sr.
 LB

 Eric Striker, Oklahoma
 Sr.
 LB

 Xavien Howard, Baylor
 Jr.
 CB

Zack Sanchez, Oklahoma......Jr. CB

Micah Awe, Texas TechSr.

Daryl Worley, West Virginia......Jr.

Nick Kwiatkoski, West Virginia..... Jordan Thomas, Oklahoma

Steven Parker, Oklahoma

Fish Smithson, Kansas..... Austin Seibert, OklahomaSo.

TEAM	1	YARDS PER GAME			Season		
		Season			Rk Player, Year 1. Collin Klein, 2011	Att 317	Yds 1,141
ATTEMPTS		Rk Year	Gms Yds	Avg.	Darren Sproles, 2003		1,986
Game		1. 2002		264.1	3. Daniel Thomas, 2010		1,585
Rk Opponent, Date	Att Yds	2. 2001		257.7	4. Daniel Thomas, 2009		1,265
1. at Missouri, 11/16/57		3. 2003 4. 1953		228.5 227.4	5. Darren Sproles, 2004		1,318
2. vs. BYU, 9/25/71		5. 1954		226.8	Josh Scobey, 2001 Darren Sproles, 2002		1,263 1,465
3. at Iowa State, 11/3/2001		6. 1957		226.2	8. J.J. Smith, 1994		1,403
4. vs. Tulsa, 9/22/73		7. 1998		224.9	9. Ell Roberson, 2003		975
5. vs. Wichita State, 9/21/74		8. 1973		222.1	10. Isaac Jackson, 1973	225	1,137
vs. Iowa State, 11/15/58 7. vs. South Dakota, 9/12/81		9. 1997 10. 1949		220.2 201.0			
at Air Force, 9/29/79		10. 1949	10 2,010	201.0	Season By Quarterback		
9. Many Times		Fawaat Varda Dar Cama			1. Collin Klein, 2011		1,141
Last: vs. Missouri, 11/22/2003	69 367	Fewest Yards Per Game	EC 2 /1067 10 m	omoo)	2. Ell Roberson, 2003		975
		Seasuii	20.3 (1907 - 10 gi	allies)	Collin Klein, 2012 Ell Roberson, 2002		920 1,032
Season		TOHOUDOWNE			5. Steve Grogan, 1973		372
Rk Year	Att	TOUCHDOWNS					
1. 2003		Game			Career		
 2. 2002 3. 1973 		Rk Opponent, Date		TDs	Rk Player, Years	Att	Yds
4. 2011		1. at Kansas, 11/2/2002			1. Darren Sproles, 2001-04		4,979
2001		vs. North Texas, 9/23/2000			2. Ell Roberson, 2000-03		2,818
6. 2000		vs. Ball State, 9/16/2000			3. Collin Klein, 2009-12		2,485
7. 1974		4. vs. TCU, 10/10/15 vs. UTEP, 9/27/2014			John Hubert, 2010-13 Daniel Thomas, 2009-10		2,993 2,850
8. 1982		at Kansas, 10/6/2012			6. Eric Hickson, 1994-95, 1997-98		2,537
9. 1957		vs. Miami, 9/8/2012			7. Cornelius Davis, 1966-68		1,873
10. 1998	5/1	vs. Texas A&M, 11/12/2011			8. Isaac Jackson, 1971-73		2,182
		at Kansas, 10/22/2011			9. Mike Lawrence, 1994-97		2,265
Fewest Attempts		vs. Texas A&M, 10/17/2009			J.J. Smith, 1991-94	491	2,210
Game	13, vs. Colorado, 10/2/51	vs. Nebraska, 10/23/2004		6			
Season	298 (1947 - 10 games)				Career By Quarterback		
		Season			1. Ell Roberson, 2000-2003		2,818
YARDAGE		Rk Year		TDs	2. Collin Klein, 2009-12		2,485
Game	-	1. 2002 2. 2012			Steve Grogan, 1972-74 Michael Bishop, 1997-98		585 1,314
Rk Opponent, Date	Yds	2000			5. Jonathan Beasley, 1996-97, 1999-2000		965
1. at Drake, 11/6/54		1998			5. Johanan Boasisj, 1990 97, 1999 2000		300
2. vs. Drake, 9/19/53		5. 2010			VADDACE		
3. vs. Bowling Green, 9/27/97	429	2003			YARDAGE		
vs. Baker, 9/16/50		7. 2011		34	Game		
5. vs. Nebraska, 11/16/2002		2001			Rk Player vs./at Opponent, Date		Yds
6. at Missouri, 11/16/57		9. 1999			1. Darren Sproles vs. Louisiana, 9/18/2004		
7. at Colorado, 10/17/53 8. at North Texas, 11/27/2010		10. 2014		30	2. Darren Sproles vs. Missouri, 11/22/2003		
vs. Kansas, 10/28/95		Favorat Taurah danma			 Daniel Thomas at North Texas, 11/27/2010 Mike Lawrence vs. Iowa State, 11/23/96 		
10. vs. South Dakota, 9/12/81		Fewest Touchdowns Game0, Many Time	/	(001E)	5. Darren Sproles vs. Oklahoma, 12/6/2003		
		SeasonU, Many Time			6. Daniel Thomas vs. UCLA, 9/4/2010		
Season		3643011	4 (1302 - 10 g	ailies)	7. Ell Roberson vs. Nebraska, 11/16/2002		
Rk Year	Yds				8. J.J. Smith at UNLV, 11/26/94		
1. 2002		INDIVID	UAL		9. Darren Sproles vs. Western Kentucky, 9/4/2004		
2. 2003					10. John Hubert at Kansas, 11/30/2013		220
3. 2001	,	ATTEMPTS			Como Du Overterbeek		
4. 1998 5. 2010					Game By Quarterback		000
6. 2000		Game			 Ell Roberson vs. Nebraska, 11/16/2002 Daniel Sams vs. Baylor, 10/12/2013 		
7. 2012		Rk Player vs./at Opponent, Date	Att	Yds	Michael Bishop vs. Missouri, 10/11/97		
8. 1973	2,443	 Darren Sproles vs. Missouri, 11/22/2 Darren Sproles vs. Western Kentucky 		273 221	4. Ell Roberson at Colorado, 10/5/2002		
9. 1997	2,422	3. Bill Butler vs. BYU, 9/25/71		142	5. Joe Hubener vs. Baylor, 11/5/2015		153
10. 2011	2,411	4. Darren Sproles vs. Louisiana, 9/18/2		292			
		Mike Lawrence vs. Iowa State, 11/23		252	Game By Class		
Fewest Yards		6. Mack Green vs. Mississippi State, 10		181	Senior		
Game		7. Daniel Thomas at North Texas, 11/2		269	Darren Sproles vs. Louisiana, 9/18/2004		
Season	563 (1967 - 10 games)	L.J. Brown vs. Colorado, 11/22/80		148	Daniel Thomas vs. North Texas, 11/27/2010		
		Isaac Jackson vs. Kansas, 10/14/72		110	Daniel Thomas vs. UCLA, 9/4/2010 J.J. Smith at UNLV, 11/26/94		
YARDS PER CARRY		 Collin Klein vs. Texas A&M, 11/12/20 Eric Gallon vs. Missouri, 11/16/91 		103 184	5. Darren Sproles vs. Western Kentucky, 9/4/2004		
Season		Tony Jordan at Iowa State, 11/15/86		218	,,,,,,,,,,,,,,,,,,,,,,,,,,,,,,,,,,,,,,,		
Rk Year	Att Yds Avg.	,			Junior		
1. 2002		Game By Quarterback			1. Darren Sproles vs. Missouri, 11/22/2003		
2. 2003	,	1. Collin Klein vs. Texas A&M, 11/12/20	01135	103	 Mike Lawrence vs. lowa State, 11/23/96 Darren Sproles vs. Oklahoma, 12/6/2003 		
3. 1953	469 2,274 4.85	2. Allen Webb vs. Nebraska, 10/23/200		147	Barren Sproies vs. Okianoma, 12/6/2003 Ell Roberson vs. Nebraska, 11/16/2002		
4. 2012	,	3. Daniel Sams vs. Baylor, 10/12/2013		199	5. Tony Jordan at Iowa State, 11/15/86		
5. 1998	,	Allan Evridge at Nebraska, 11/12/20		138	•		
6. 2010 7. 2001	,	5. Joe Hubener vs. Baylor, 11/5/2015		228	Sophomore 10 /10 /2012		100
7. 2001 8. 1954		Ell Roberson vs. Nebraska, 11/16/20 Steve Grogan at Oklahoma State, 11,		228 50	1. Daniel Sams vs. Baylor, 10/12/2013		
9. 2007	,	Stove Grugari at Ontaliullia State, 11,	, 10/ / U	50	Marlon Charles vs. Indiana State, 9/7/96 Greg Dageforde vs. Wyoming, 9/24/83		
10. 2013	,				4. Cornelius Davis at Cincinnati, 10/22/66		
					5. John Hubert at Miami, 9/24/2011		
					•		



		M	
Fres	hman		
1.	Parrish Fisher vs. North Texas, 9/24/2005		
2.	Leon Patton vs. Oklahoma State, 10/7/2006		
3.	Allan Evridge at Nebraska, 11/12/2005		
4. 5.	Justin Silmon vs. Louisiana Tech, 9/19/2015 Leon Patton at Missouri, 10/21/2006		
Э.	Leon Fatton at Wissouth, 10/21/2000		11
	ison		v
	Player, Year Darren Sproles, 2003	Att	1 00
1. 2.	Daniel Thomas, 2010		1,98 1,58
3.	Darren Sproles, 2002		1,36
4.	Darren Sproles, 2004		1,31
5.	Daniel Thomas, 2009		1,26
6.	Josh Scobey, 2001		1,26
7.	Collin Klein, 2011		1,14
8.	Isaac Jackson, 1973		1,13
9.	James Johnson, 2007		1,10
10.			1,10
Oth	er 1,000-Yard Seasons		
11.	J.J. Smith, 1994	232	1,07
12.	John Hubert, 2013		1,04
13.	Ell Roberson, 2002		1,03
14.			1,02
Sea	son By Quarterback		
1.	Collin Klein, 2011	317	1,14
2.	Ell Roberson, 2002		1,03
3.	,		97
4.	Collin Klein, 2012		92
5.	Daniel Sams, 2013	152	80
Sea Seni	ason By Class		
Rk			Yo
1.	Daniel Thomas, 2010		
2.	Darren Sproles, 2004		
3.	• •		
4.	Isaac Jackson, 1973		1,13
5.	James Johnson, 2007		1,10
Juni			
	Darren Sproles, 2003		
2.	Daniel Thomas, 2009		,
3.	. , .		,
4. 5.	Eric Gallon, 1991Ell Roberson, 2002		
	nomore		,50
эор і 1.	Darren Sproles, 2002		1 46
2.	Cornelius Davis, 1966		
3.	John Hubert, 2011		
4.	Eric Hickson, 1995		
5.	Daniel Sams, 2013		
Fres	hman		
1.	Leon Patton, 2006		
2.	Justin Silmon, 2015		
3.	Roosevelt Duncan, 1976		
4.	Parrish Fisher, 2005		
5.	Daniel Sams, 2012		23

E		416
3		300
_	444 W 15 11 5	
Sea	ison 100-Yard Rushing Games	
Rk	Player, Year	No.
1.	Darren Sproles, 2002	
2.	Darren Sproles, 2003	
3.	Daniel Thomas, 2010	
_	Josh Scobey, 2001	
5.	J.J. Smith, 1994	
7	Isaac Jackson, 1973	
7.	John Hubert, 2013	
	Collin Klein, 2011	
	Darren Sproles, 2004 Eric Hickson, 1998	
	Cornelius Davis, 1966	
	James Johnson, 2007	
	Daniel Thomas, 2009	
	zamaioinaa, zaaa.	
Saa	son 100-Vard Duching Campe by a OD	
	son 100-Yard Rushing Games by a QB	-
1. 2.	Collin Klein, 2011Ell Roberson, 2001	
2. 3.		
٥.	Collin Klein, 2012	
	Michael Bishop, 1998	
	monao: Disnop, 1000	
Ea-	stact To 1 000 Varde in a Casan	
	stest To 1,000 Yards in a Season	0
Rk	Player, Year No. Darren Sproles. 2002	
1.		
3.	James Johnson, 2007	
3. 4.	John Hubert, 2013	
5.	Daniel Thomas, 2009	
J.	Isaac Jackson, 1973	
7.	Darren Sproles, 2004	
8.	Ell Roberson, 2002	
9.		
10.		
	,	-
Car	eer	
Rk		Yds
1.	Darren Sproles, 2001-04815	
2.	John Hubert, 2010-13	
3.	Daniel Thomas, 2009-10545	
4.	Ell Roberson, 2000-03	
5.	Eric Hickson, 1994-95, 1997-98507	
6.	Collin Klein, 2009-12	
7.	Mike Lawrence, 1994-97491	
8.	J.J. Smith, 1991-94491	
9.	Isaac Jackson, 1971-73492	2,182
10.	Josh Scobey, 2000-01409	1,981
Car	eer By Quarterback	
1.	Ell Roberson, 2000-03604	2,818
2.	Collin Klein, 2009-12	2,485
3.	Michael Bishop, 1997-98324	
4.	Daniel Sams, 2012-13184	1,042
5.	Jonathan Beasley, 1996-97, 1999-2000299	965
^	100 Vand Burki - 0	
	eer 100-Yard Rushing Games	
Rk		No.
1.	Darren Sproles, 2001-04	
2.	John Hubert, 2011-13	
	Daniel Thomas, 2009-10	
4.	Collin Klein, 2010-12 Eric Hickson, 1994-95, 1997-98	10
	LIIG THGROUII, 1334-33, 133/-36	10

7. 1			1111	
			1	
-	J.J. Smith, 1991-94			
7.	Josh Scobey, 2000-01 EII Roberson, 2000-03			
0.	Isaac Jackson, 1971-73			
10.	Mike Lawrence, 1994-97			
	Eric Gallon, 1989-92			
	James Johnson, 2006-07			
Car	eer 100-Yard Rushing Games	hv s	ΩR	
1.	Collin Klein, 2010-12			
	Ell Roberson, 2000-03			
3.	Michael Bishop, 1997-98 Daniel Sams, 2012-13			
	Four Players			
	Last: Joe Hubener, 2013-15			
CA	REER 1,000-YARD RU	ISH	ERS	
	Player, Years		Att	Yd
1.				4,97
2.	John Hubert, 2010-13			2,99
3. 1	Daniel Thomas, 2009-10 Ell Roberson, 2000-03			2,85 2,81
4. 5.				2,51
6.				2,48
7.	Mike Lawrence, 1994-97		492	2,26
8.	J.J. Smith, 1991-94			2,21
9.	Isaac Jackson, 1971-73			2,18
10. 11.	Josh Scobey, 2000-01 Eric Gallon, 1989-92			1,98 1,96
12.	Cornelius Davis, 1966-68			1,87
13.	Tony Jordan, 1984-87			1,59
14.	L.J. Brown, 1978-80		375	1,58
15.	James Johnson, 2006-07			1,50
16.	Roosevelt Duncan, 1976-79			1,43
17. 18.	Bill Butler, 1969-71 Michael Bishop, 1997-98			1,40 1,31
19.	Don Calhoun, 1971-73			1,30
20.	Mack Green, 1977-78			1,26
21.	Charles Jones, 2014-15			1,23
22.	Corky Taylor, 1951-54			1,21
23.	Marlon Charles, 1995-98			1,13
24. 25.	Daniel Sams, 2012-13 Ralph Pfeifer, 1955-57			1,04 1,01
26.	Todd Moody, 1983-86			1.01
27.	Pat Jackson, 1989-90			1,00
ΥΔ	RDS PER CARRY			
_	TIC (Min. 10 Attempts)			
Rk	Player, Opponent, Date	Att	Yds	Av
1. 2.	Corky Taylor vs. Colorado, 10/17/53 Corky Taylor at Wyoming, 9/25/54		177 188	16. 15.
3.	Michael Bishop vs. Missouri, 10/11/97		196	14.
Sea	ISON (Min. 100 Attempts)			
Rk	Player, Year	Att	Yds	Av
1.	Darren Sproles, 2003		1,986	6.4
2.	James Johnson, 2007		1,106	6.3
3. 4.	Darren Sproles, 2002 Leon Patton, 2006		1,465 609	6.1 5.6
4. 5.	Darren Sproles, 2004		1,318	5.4
6.	Eric Hickson, 1998		902	5.3
7.	Daniel Thomas, 2010		1,585	5.3
8.	Daniel Sams, 2013		807	5.3
9. 10.	John Hubert, 2013		1,048 1,263	5.2 5.2
		70	1,200	J.Z
Car Rk	'eer (Min. 200 Attempts) Player, Years	Att	Yds	٨
1.	Darren Sproles, 2001-04		4,979	Av ; 6.1
2.	James Johnson, 2006-07		1,509	5.5
3.	Daniel Thomas, 2009-10	. 545	2,850	5.2
4.	Marlon Charles, 1996-98	. 225	1,133	5.0
5.	Eric Hickson, 1994-95, 97-98		2,537	5.0
6. 7.	John Hubert, 2010-13 Josh Scobey, 2000-01		2,993	5.0
7. 8.	Thomas Clayton, 2004-06		1,981 1,030	4.8 4.7
9.	Ell Roberson, 2000-03		2,818	4.7
10.			2.265	4.6

10. Mike Lawrence, 1994-97.....

YAR	DS PER GAME			-	2008			3.5	L0	NGEST RUSH	IES IS
Seaso		178	777		2009			5.1 5.3		Player vs./at Opponent	
	ayer, Year	Gms	Yds	Avg.	2011			3.6		Gerald Hackney vs. Kans	
	irren Sproles, 2003		1,986	132.4	2012			5.0		John Hubert vs. Missouri	
	niel Thomas, 2010		1,585	121.9	2013			5.3 4.1	3. 4.	Brandon Banks at Misso Ell Roberson vs. Nebrask	
	irren Sproles, 2004		1,318	119.8	2015			4.1		Tony Jordan at Iowa Stat	
	sh Scobey, 2001		1,263	114.8	2010	Ondrice Jones	112 000	1.0		Mack Green at vs. Oklah	
	erren Sproles, 2002		1,465	112.7	ΤΛ	HOHDOWNE				Thomas Clayton vs. Flori	,
	niel Thomas, 2009ac Jackson, 1973		1,265 1,137	105.4 103.4	10	UCHDOWNS				Darren Sproles at Colora	
	rnelius Davis, 1966		1,028	102.8	Gai	ne			9.	L.J. Brown at Air Force, 9	/29/79
	ic Gallon, 1991		1,102	100.2		Player vs./at Opponent, Date		TDs	10.	Darren Sproles at Misso	
	. Smith, 1994		1,073	97.5		Collin Klein vs. Texas A&M, 11/12/2011		5		Darren Sproles vs. Misso	
						Jonathan Beasley vs. North Texas, 9/23/20			12.	J.J. Smith vs. Idaho State Lemuel James vs. Wyom	
Caree	r				3.	Joe Hubener vs. TCU, 10/10/2015			1.4	Ell Roberson at Colorado	
	ayer, Years	Att	Yds	Avg.		Collin Klein at West Virginia, 10/20/2012				Darren Sproles at Iowa S	
	niel Thomas, 2009-10	25	2,850	114.0		John Hubert vs. Kansas, 10/6/2012			10.	Darren Sproles vs. Nebra	
	ırren Sproles, 2001-04		4,979	110.6		Collin Klein at Kansas, 10/22/2011 Daniel Thomas vs. Texas A&M, 10/17/2009			* De	notes touchdown score	
	sh Scobey, 2000-01		1,981	82.5		Allen Webb vs. Nebraska, 10/23/2004					
	Roberson, 2000-03		2,818	68.7		Josh Scobey vs. New Mexico State, 9/22/20			20	0-YARD RUS	-ПІИС
	mes Johnson, 2006-07 aac Jackson, 1971-73		1,509 2,182	68.6 66.1		Josh Scobey vs. Iowa State, 11/4/2000					
	nn Hubert, 2010-13		2,102	65.1		Pat Jackson vs. New Mexico State, 9/15/90)	4	Yard : 292	s Name Darren Sproles	Oppor Louisia
	rnelius Davis, 1966-68		1,873	64.6					273	Darren Sproles	Misso
	ic Hickson, 1994-95, 97-98		2,537	61.9	Sea	son			269	Daniel Thomas	North '
	. Smith, 1991-94		2,210	61.4	Rk	Player, Year		TDs	252	Mike Lawrence	Iowa S
					1.	Collin Klein, 2011			235	Darren Sproles	Oklaho
ANN	HAL DIICHING I	EVDED	c			Collin Klein, 2012			234	Daniel Thomas	UCLA
	<u>UAL RUSHING I</u>	LEADER			3. 4.	Mack Herron, 1969 Daniel Thomas, 2010			228 227	Ell Roberson [Q] J.J. Smith	Nebra: UNLV
Year 1950	Player Ted Maupin	Att	Yds 321	Avg. 3.3		Darren Sproles, 2002			221	Darren Sproles	Weste
1951	Ted Maupin		300	5.6	J.	Jonathan Beasley, 2000			220	John Hubert	Kansa
1952	Veryl Switzer		201	3.7	7.	Darren Sproles, 2003			218	Tony Jordan	Iowa S
1953	Veryl Switzer		558	5.9		Ell Roberson, 2002			204	Josh Scobey	Kansa
1954	Corky Taylor		529	7.3		Josh Scobey, 2000			201	Darren Sproles	Iowa S
1955	Doug Roether		272	3.7	10.	John Hubert, 2012		15	200	L.J. Brown	Air For
1956	Keith Wilson		341	3.3		Ell Roberson, 2003					
1957 1958	Ralph Pfeifer Max Falk		468 295	4.1 4.0		Josh Scobey, 2001			15	0-YARD RUS	HING
1959	Dale Evans		245	3.5	* Tie	d the Big 12 and NCAA FBS Quarterback	Records that S	eason	Yard		Oppor
1960	Jack Richardson		219	5.8	_				199	Daniel Sams [Q]	Baylor
1961	Joel Searles	73	252	3.5		eer			198	Josh Scobey	Misso
1962	Willis Crenshaw		331	3.8		Player, Years		TDs	196	Michael Bishop [Q]	Misso
1963	Ron Barlow		293	5.1	1.	Collin Klein, 2010-12			195	Joe Hall	Utah S
1964	Jerry Condit		450	3.7		Darren Sproles, 2001-04			195 188	Marlon Charles Corky Taylor	Indian Wyomi
1965 1966	Cornelius Davis		279 1,028	3.3 4.9	3. 1	Ell Roberson, 2000-03 Josh Scobey, 2000-01			185	Daniel Thomas	Kansa
1967	Cornelius Davis		628	3.0		Daniel Thomas, 2009-10			184	Eric Gallon	Misso
1968	Larry Brown		402	3.6		John Hubert, 2010-13			184	Eric Gallon	Indian
1969	Mack Herron	127	506	3.9		Jonathan Beasley, 1996-97, 99-2000			181	Daniel Thomas	Iowa S
1970	Bill Butler		497	3.9		Eric Hickson, 1994-95, 97-98			181	Mack Green	Missis
1971	Bill Butler		838	4.1	9.	Michael Bishop, 1997-98		23	178	Ell Roberson [Q]	Colora
1972	Don Calhoun		608	4.6 5.1		Mack Herron, 1968-69		23	177 177	Thomas Clayton Corky Taylor	Florida Colora
1973 1974	Isaac Jackson Roscoe Scobey		1,137 401	5.1 5.0					176	Eric Gallon	Oklaho
1975	Verdell Jones		373	4.8	Cai	eer By Quarterback			175	Darren Sproles	Califor
1976	Tony Brown		368	3.0		Collin Klein, 2010-12		56	175	Greg Dageforde	Wyomi
1977	Mack Green		707	3.7	2.	Ell Roberson, 2000-03			172	James Johnson	Misso
1978	Mack Green		561	5.0	3.	Jonathan Beasley, 1996-97, 1999-2000			172	Josh Scobey	Iowa S
1979	L.J. Brown		668	4.5		Michael Bishop, 1997-98			172	Cornelius Davis	Cincin
1980 1981	L.J. Brown Masi Toluao		575 531	3.5 4.7	5.	Josh Freeman, 2006-08		20	169	Parrish Fisher	North '
1982	losefatu Faraimo		404	4.7			166		10	The second second	
1983	Greg Dageforde		677	4.4	1-1	S S S	- (E.C.)	AW			
1984	Stan Weber	98	406	4.1	1	7	10	< IL			
1985	Ray Wilson		367	3.3	18		19	- C		The second second	1
1986	Tony Jordan		738	3.7		- CO. 11	4	M		1	
1987	Tony Jordan		692 736	4.1 5.1			P 1/2				
1988 1989	Lee Pickett Pat Jackson		736 328	5.1 3.5	3.4						1/-7
1990	Pat Jackson		721	3.8	200						
1991	Eric Gallon		1,161	4.9		30 /4					
1992	Eric Gallon		705	4.0					-		
1993	J.J. Smith		758	3.9	100		Y		1	1	
1994	J.J. Smith		1,073	4.6				1			1
1995 1996	Eric Hickson		816 982	5.2 4.7			15 miles				
1996	Eric Hickson		982 750	4.7 4.4							100
1998	Eric Hickson		902	5.3			16-31				7
1999	Joe Hall		613	5.1		A THE LAND AND A SECOND ASSESSMENT OF THE PARTY OF THE PA				4	3
2000	Josh Scobey		718	4.2		CHEST BELLEVILLE	NEW YORK	A Second	1	1	1
2001	Josh Scobey		1,263	5.3	100			-	7		
2002	Darren Sproles		1,465	6.2	_	COLLIN KLEIN			1	C	
2003 2004	Darren Sproles		1,986 1,318	6.5 5.4		roke school records for caree		1	1		
2004	Thomas Clayton		637	4.6	a	nd season rushing touchdowr	15	1000	-		
2006	Leon Patton		609	5.6			1	A STATE OF			
2007	James Johnson		1,106	6.4		4		ALC: U	1100		

LU	NGEST RUSHES [SINCE '69 UNLE	SS NOTED]
Rk	Player vs./at Opponent, Date	Yds
1.	Gerald Hackney vs. Kansas, 11/2/48	96*
2.	John Hubert vs. Missouri State, 9/1/2012	95*
3.	Brandon Banks at Missouri, 11/8/2008	93*
4.	Ell Roberson vs. Nebraska, 11/16/2002	91*
5.	Tony Jordan at Iowa State, 11/15/1986	89*
6.	Mack Green at vs. Oklahoma State, 10/15/1977	85*
7.	Thomas Clayton vs. Florida International, 9/3/2005	80*
	Darren Sproles at Colorado, 10/5/2002	80*
9.	L.J. Brown at Air Force, 9/29/79	79*
10.	Darren Sproles at Missouri, 11/6/2004	74*
11.	Darren Sproles vs. Missouri, 11/1/2003	73
12.	J.J. Smith vs. Idaho State, 9/14/91	72*
	Lemuel James vs. Wyoming, 9/24/83	72
14.	Ell Roberson at Colorado, 10/5/2002	71*
15.	Darren Sproles at Iowa State, 11/8/2003	70
	Darren Sproles vs. Nebraska, 11/16/2002	70*

IG GAMES [14]

		,,,,,,,,,,,,,,,,,,,,,,,,,,,,,,,,,,,,,,	- [- i]
Yards	Name	Opponent	Date
292	Darren Sproles	Louisiana	9/18/2004
273	Darren Sproles	Missouri	11/22/2003
269	Daniel Thomas	North Texas	11/27/2010
252	Mike Lawrence	Iowa State	11/23/96
235	Darren Sproles	Oklahoma	12/6/2003
234	Daniel Thomas	UCLA	9/4/2010
228	Ell Roberson [Q]	Nebraska	11/16/2002
227	J.J. Smith	UNLV	11/26/94
221	Darren Sproles	Western Kentucky	9/4/2004
220	John Hubert	Kansas	11/30/2013
218	Tony Jordan	Iowa State	11/15/86
204	Josh Scobey	Kansas	10/27/2001
201	Darren Sproles	Iowa State	11/8/2003
200	L.J. Brown	Air Force	9/29/79

IG GAMES [48]

T 00	IMIND INCOL	IIII W WITHING	/ [TU]
Yards	Name	Opponent	Date
199	Daniel Sams [Q]	Baylor	10/12/2013
198	Josh Scobey	Missouri	11/24/2001
196	Michael Bishop [Q]	Missouri	10/11/97
195	Joe Hall	Utah State	10/16/99
195	Marlon Charles	Indiana State	9/7/96
188	Corky Taylor	Wyoming	9/25/54
185	Daniel Thomas	Kansas	11/7/2009
184	Eric Gallon	Missouri	11/16/91
184	Eric Gallon	Indiana State	9/7/91
181	Daniel Thomas	Iowa State	9/18/2010
181	Mack Green	Mississippi State	10/1/77
178	Ell Roberson [Q]	Colorado	10/5/2002
177	Thomas Clayton	Florida International	9/3/2005
177	Corky Taylor	Colorado	10/17/53
176	Eric Gallon	Oklahoma State	11/23/91
175	Darren Sproles	California	8/23/2003
175	Greg Dageforde	Wyoming	9/24/83
172	James Johnson	Missouri	11/17/2007
172	Josh Scobey	Iowa State	11/3/2001
172	Cornelius Davis	Cincinnati	10/22/66
169	Parrish Fisher	North Texas	9/24/2005



168	Mike Lawrence	Missouri	10/12/96	122	Charles Jones	Texas	10/24/2015
167	Darren Sproles	Iowa State	11/20/2004	121	Darren Sproles	Colorado	10/5/2002
167	Veryl Switzer	Kansas	11/7/53	121	Chris Claybon	Louisiana Tech	9/2/2000
166	John Hubert	Miami	9/24/2011	121	Eric Hickson	Kansas	10/28/95
165	Josh Scobey	USC	9/8/2001	121	Isaac Jackson	Kansas	10/13/73
164	Eric Gallon	Iowa State	11/5/92	120	John Hubert	Iowa State	12/3/2011
163	Eric Hickson	Bowling Green	9/27/97	120	Mike Montgomery	Arizona State	9/26/70
162	Gerald Hackney Cornelius Davis	Iowa State	10/15/49	119	Justin Silmon	Louisiana Tech	9/19/2015
161 160	Darren Sproles	Army Missouri	9/17/66 11/6/2004	119 119	Thomas Clayton Ell Roberson [Q]	Louisville Nebraska	9/23/2006
159	James Johnson	Colorado	10/13/2007	119	Ell Roberson [Q]	USC	11/10/2001 9/8/2001
159	Darren Sproles	Nebraska	11/16/2002	118	Daniel Sams [Q]	Oklahoma State	10/5/2013
159	Mike Lawrence	Kansas	11/9/96	118	John Hubert	Massachusetts	9/14/2013
157	John Hubert	Texas Tech	11/9/2013	118	Darren Sproles	Arizona State	12/27/2002
157	Isaac Jackson	Iowa State	10/20/73	118	Mike Lawrence	Kansas	10/28/95
157	Isaac Jackson	Tulsa	9/22/73	117	Eric Hickson	Iowa State	10/24/98
156	Frank Murphy	UTEP	9/18/99	117	Bill Gallagher	South Dakota State	9/17/60
156	Pat Jackson	New Mexico State	9/15/90	117	Mike Zeleznak	Iowa State	11/15/41
155	Darren Sproles	Baylor	11/1/2003	116	Collin Klein [Q]	Kansas	10/6/2012
155	Roscoe Scobey	Wichita State	9/21/74	116	Darren Sproles	Missouri	11/23/2002
153	Joe Hubener [Q]	Baylor	11/5/2015	115	James Johnson	Iowa State	10/28/2006
152	John Hubert	Missouri State	9/1/2012	115	Ell Roberson [Q]	Oklahoma	9/29/2001
152	Thomas Clayton	Marshall	9/10/2005	115	Eric Hickson	Akron	9/23/95
152	Darren Sproles	Massachusetts	9/13/2003	115	Tony Jordan	Texas Christian	9/20/86
152	Doug Roether	Drake	11/5/54	115	L.J. Brown	South Dakota	9/20/80
151	Leon Patton	Oklahoma State	10/7/2006	115	Ralph Graham	Oklahoma	11/18/33
150	Dougal Russell	Oklahoma	11/18/33	114	James Johnson	Missouri State	9/15/2007
				114 113	J.J. Smith Collin Klein [Q]	Rice Baylor	9/17/94 10/1/2011
100	-YARD RUSH	IING GAMF9	[157]	113	Daniel Thomas	Baylor	10/23/2010
Yards	Name	Opponent	Date	113	Leon Patton	Baylor	10/23/2010
149	Josh Scobey	lowa State	11/4/2000	113	Josh Scobey	Louisiana Tech	11/17/2001
149	Frank Murphy	Temple	9/11/99	113	J.J. Smith	Oklahoma	10/29/94
148	L.J. Brown	Colorado	11/22/80	113	Stan Weber [Q]	Nebraska	10/29/83
147	Allen Webb [Q]	Nebraska	10/23/2004	113	Gene Keady	Marquette	11/10/56
147	Josh Scobey	Tennessee	1/1/2001	112	Leon Patton	Missouri	10/21/2006
147	Isaac Jackson	Oklahoma	10/27/73	112	Josh Scobey	New Mexico State	9/22/2001
147	Tony Jordan	Kansas	11/7/87	112	Joe Hall	Oklahoma State	10/23/99
145	Daniel Thomas	Colorado	10/24/2009	112	Lee Pickett	Tulane	9/17/88
145	Ell Roberson [Q]	California	8/23/2003	111	Joe Hubener [Q]	TCU	10/10/2015
144	Collin Klein [Q]	Oklahoma State	11/5/2011	111	James Johnson	San Jose State	9/8/2007
144	Eric Hickson	Iowa State	11/11/95	111	Josh Scobey	Texas Tech	10/13/2001
144	Mack Green	Oklahoma State	10/15/77	111 111	Rod Schiller Todd Moody	Oklahoma Colorado	10/30/93 11/23/85
142	John Kendrick	Northern Iowa	9/14/85	111	Collin Klein [Q]	Texas Tech	10/15/2011
142	Bill Butler	Brigham Young Missouri	9/25/71	110	Darren Sproles	Kansas	11/2/2002
141 141	Collin Klein Todd Moody	Colorado	11/13/2010	110	Isaac Jackson	Kansas	10/14/72
140	Darren Sproles	Nebraska	11/17/84 11/15/2003	109	Daniel Sams [Q]	TCU	11/16/2013
140	Michael Bishop [Q]	Nebraska	11/14/98	109	Joe Hall	Baylor	10/30/99
139	Collin Klein [Q]	Kent State	9/17/2011	109	Eric Hickson	Indiana State	9/5/98
139	Daniel Thomas	Tennessee Tech	9/26/2009	109	J.J. Smith	Missouri	11/14/92
138	Jake Waters [Q]	Iowa State	9/6/2014	109	Mark Hundley	South Dakota	9/18/82
138	Allan Evridge [Q]	Nebraska	11/12/2005	109	Mark Hundley	Iowa State	10/31/81
138	J.J. Smith	Missouri	11/12/94	109	Mack Green	Kansas	11/5/77
138	L.J. Brown	Colorado	11/11/78	108	Eric Hickson	Baylor	11/7/98
137	Daniel Thomas	Missouri State	9/11/2010	108	Isaac Jackson	Nebraska	11/17/73
137	Lamark Brown	Louisiana	9/27/2008	108	Cornelius Davis	Iowa State	11/12/66
137	Eric Hickson	Colorado	10/10/98	107	Eric Hickson	Temple	9/2/95
137	J.J. Smith	Iowa State	11/5/94	106	John Hubert	Miami	9/8/2012
137	J.J. Smith	Minnesota	9/24/94	106	Daniel Thomas Marlon Charles	Texas Cincinnati	11/6/2010
136	Daniel Thomas	Louisiana	9/12/2009	106 106	Eric Gallon	Northern Illinois	9/14/96 9/21/91
136 135	Darren Sproles Darren Sproles	Texas Nebraska	10/19/2002 10/23/2004	106	Tony Jordan	Colorado	11/21/87
135	Darren Sproles	Western Kentucky	8/31/2002	106	Ralph Pfeifer	Missouri	11/16/57
135	J.J. Smith	Kansas	10/9/93	105	Jake Waters [Q]	Texas Tech	10/4/2014
134	Eric Gallon	Temple	9/26/92	105	John Hubert	Iowa State	11/2/2013
133	Mike Zeleznak	Nebraska	11/1/41	105	Collin Klein [Q]	Iowa State	10/13/2012
132	Don Calhoun	Brigham Young	9/16/72	105	Mike Lawrence	Texas A&M	10/18/97
132	Gene Keady	Wyoming	10/27/56	105	Stan Weber [Q]	Tennessee Tech	9/15/84
131	Ell Roberson [Q]	Iowa State	11/3/2001	105	Roscoe Scobey	Wake Forest	9/27/75
131	Isaac Jackson	Memphis	10/6/73	105	Dennis Kane	Oklahoma State	11/12/49
130	John Hubert	Oklahoma	9/22/2012	104	Daniel Thomas	Massachusetts	9/5/2009
130	Darren Sproles	Oklahoma State	10/12/2002	104	Michael Bishop [Q]	Missouri	11/21/98
130	Lee Pickett	Oklahoma State	10/29/88	104	Don Calhoun	Tampa	9/30/72
130	Bill Butler	Oklahoma State	11/7/70	103 103	Collin Klein [Q] Collin Klein [Q]	Texas Texas A&M	12/1/2012 11/12/2011
129 128	James Johnson Darren Sproles	Nebraska Texas	11/10/2007	103	Allen Webb [Q]	Colorado	11/12/2011
128	Eric Gallon	Iowa State	10/4/2003 11/9/91	103	Darren Sproles	Iowa State	11/9/2002
128	Bill Butler	Memphis	11/20/71	103	Bill Butler	Tulsa	9/18/71
128	Henry Hawthorne	Colorado	10/3/70	102	Leon Patton	Kansas	11/18/2006
127	Collin Klein [Q]	Texas	11/6/2010	102	Thomas Clayton	Missouri	11/19/2005
127	James Johnson	Missouri	10/21/2006	102	Mike Lawrence	Iowa State	11/22/97
127	J.J. Smith	UNLV	9/25/93	102	J.J. Smith	Nebraska	10/16/93
126	John Hubert	Missouri	10/8/2011	102	Rod Schiller	New Mexico State	9/4/93
126	Darrell Ray Dickey [Q]	South Dakota	9/12/81	102	Pat Jackson	Northern Illinois	9/22/90
126	Roosevelt Duncan	Oklahoma State	10/7/78	102	Isaac Jackson	Tampa	9/29/73
125	Cornelius Davis	New Mexico	9/24/66	102	Cornelius Davis	Oklahoma Arizona	11/5/66
124	Darren Sproles	Baylor	10/26/2002	102 101	Willis Crenshaw John Hubert	Arizona Kansas	11/10/62 10/9/2012
124	Eric Hickson	Texas	9/19/98	101	Daniel Thomas	Nansas Oklahoma State	10/9/2012
123 123	Mack Green Mack Herron	Air Force Baylor	9/30/78 9/20/69	101	Darren Sproles	McNeese State	9/6/2003

Darren Sproles

9/20/69

10/12/96

123

Mack Herron

Baylor

122

Michael Bishop [Q] Texas A&M 101 100 Mike Lawrence 100 Tony Jordan Missouri 100 Greg Dageforde Colorado Roosevelt Duncan 100 Air Force Memphis 100 Steve Grogan [Q] [Q] - Denotes Quarterback

10/24/2015

 Texas A&M
 12/5/98

 Northern Illinois
 9/30/95

 Missouri
 10/10/87

 Colorado
 11/19/83

 Air Force
 9/29/79

 Memphis
 10/6/73

DOUBLE 100-YARD GAMES [12]

CONSECUTIVE 100-YARD GAMES

CONSECUTIVE TOO-YARD GAMES
10 – Darren Sproles
at Colorado, 10/5/2002121
vs. Oklahoma State, 10/12/2002130
vs. Texas, 10/19/2002136
at Baylor, 10/26/2002124
at Kansas, 11/2/2002110
vs. lowa State, 11/9/2002103
vs. Nebraska, 11/16/2002
at Missouri, 11/23/2002116
vs. Arizona State, 12/27/2002118
vs. California, 8/23/2003145
6 – Isaac Jackson
vs. Tulsa, 9/22/73157
vs. Tampa, 9/29/73
vs. Memphis, 10/6/73
vs. Kansas, 10/13/73121
vs. Iowa State, 10/20/73157
vs. Oklahoma, 10/27/73147
5 – Darren Sproles
vs. Baylor, 11/1/2003
at Iowa State, 11/8/2003201
at Nebraska, 11/15/2003140
vs. Missouri, 11/22/2003273
vs. Oklahoma, 12/6/2003
3 – Daniel Thomas
vs. UCLA, 9/4/2010234
vs. Missouri State. 9/11/2010
vs. lowa State, 9/18/2010
3 – Daniel Thomas
at Baylor, 10/23/2010113
vs. Oklahoma State, 10/30/2010101
vs. Texas, 11/6/2010
3 – Joe Hall
vs. Utah State, 10/16/99195
vs. Oklahoma State. 10/23/99
vs. Baylor, 10/30/99
3 – Michael Bishop
vs. Nebraska, 11/14/98140
vs. Missouri, 11/21/98104
vs. Texas A&M, 12/5/98101
3 – J.J. Smith
vs. Oklahoma, 10/29/94113
vs. lowa State, 11/5/94137
vs. Missouri, 11/12/94138
3 – J.J. Smith
vs. UNLV, 9/25/93127
vs. Kansas, 10/9/93135
vs. Nebraska, 10/16/93102
3 – Eric Gallon
vs. Iowa State, 11/9/91128
vs. Missouri, 11/16/91184
vs. Oklahoma State, 11/23/91176

9/6/2003

TEAM	1		8. 1993 9. 2012		YARDS PER COMPLE	TION
			10. 1994		Season (Min. 75 Completions)	1
ATTEMPTS					Rk Year	Cpl Yds Avg.
Game			Fewest Yards		1. 1997 2. 1999	
Rk Opponent, Date	Att	Cpl	Game 3, at		3. 2002	
1. at Colorado, 11/22/69	63	28	Season	3/8 (1955 - 10 games)	4. 1998	
2. at Iowa State, 10/21/72	59	23			5. 2000	
3. at Auburn, 9/1/2007		33	TOUCHDOWNS		6. 2003	194 3,186 16.42
4. at Baylor, 9/30/2006		22			7. 1966	
vs. lowa, 9/10/88		30	Game	TDo	8. 2013	
6. at Kentucky, 9/19/70 7. Many Times		28	Rk Opponent, Date 1. 19 Times	TDs	9. 1993	
Last: vs. Oklahoma, 10/25/2008		30	Last: vs. Texas Tech, 10/4/2014 and vs.		10. 1978	141 2,019 14.32
Season			Season		YARDS PER GAME	
Rk Year	Att Cpl	Int	Rk Year	TDs	Season	
1. 2007		12	1. 1995	27	Rk Year	Gms Yds Avg.
2. 1988		24	2. 2003		1. 2014	13 3,736 287.4
3. 2008		10	3. 2014		2. 2007	
4. 2014		8	1998		3. 2008	
2006 6. 1970		20 34	5. 2013 2008		4. 1998	
7. 1989		34 13	7. 2007		5. 1969	
8. 1969		19	1996		6. 1993	
9. 2003		17	9. 2000		7. 1994 8. 1988	
10. 1972		30	10. 1994		8. 1988 9. 1995	
10. 10/2		00	10. 100		10. 1990	
Fewest Attempts			Fewest Touchdowns			
Game (since 1968) Season			Game		COMPLETION PERCE	ENTAGE
		•			Season	
COMDI ETIONS			INTERCEPTIONS		Rk Year	Cpl Att Perc.
COMPLETIONS			INTERCEPTIONS		1. 2014	271 415 65.30
Game			Game		2. 2010	189 293 64.51
Rk Opponent, Date	Att	Cpl	Rk Opponent, Date	Int	3. 2012	
1. at Oklahoma State, 10/20/2007	51	36	1. at Nebraska, 11/14/70	7	4. 1995	
2. at Auburn, 9/1/2007	58	33	2. at Florida State, 11/21/70	6	5. 2007	
at Kansas, 10/6/94		33	vs. Iowa State, 10/12/68		6. 2013	
4. vs. Kansas, 10/6/2007		32	4. Many Times	5	7. 2008	
5. vs. UCLA, 1/2/2015	49	31	Last: vs. Iowa, 9/10/88		8. 2009 9. 1994	205 351 58.40
Season			Season		10. 1996	176 304 57.89
Rk Year	Att Cpl	Int	Rk Year	Int	DAGGING EFFICIENG	v
1. 2007		12	1. 1970		PASSING EFFICIENC	Υ
2. 2014		8	2. 1972		Season (Min. 100 attempts)	
3. 2008 4. 1988		10 24	3. 1950 4. 1965		Rk Year	Rating (A/C/I)
5. 2006		20	5. 1988		1. 1998	158.4 (316/179/5)
6. 1989		13	1949		2. 1995	
7. 1994		6	7. 1977		3. 2013	
8. 2012		9	1968		4. 2014	
9. 2013		13	9. 1979		5. 2012	
1969		19	1951		6. 2002	147.0 (223/120/6)
1000			1001		7. 2010	143.9 (293/189/8)
Fowest Completions			Fewest Interceptions		8. 2003	137.5 (371/194/17)
Fewest Completions Game (since 1968)2, Seven Times	(Last vs Tayos 11/6	/2010)	Game	Lowa State 11/21/2015\	9. 2008	
Season			Season		10. 1994	
000001	20 (1000 10)	Sullios,				
VARDS					INDIVID	IJΔI
YARDS Game					INDIVID	UAL
Game		Yds			INDIVID ATTEMPTS	UAL
Game Rk Opponent, Date		Yds 489			ATTEMPTS	UAL
Game Rk Opponent, Date 1. at Nebraska, 10/16/93		489			ATTEMPTS Game	
Game Rk Opponent, Date		489 486	YARDS PER ATTEMPT		ATTEMPTS Game Rk Player vs./at Opponent, Date	Att Cpl
Rk Opponent, Date 1. at Nebraska, 10/16/93 2. vs. Oklahoma, 10/25/2008		489 486 441	YARDS PER ATTEMPT Season (Min. 100 Attempts)	6 (2011 - 13 games) Att Yds Avg.	ATTEMPTS Game Rk Player vs./at Opponent, Date 1. Lynn Dickey at Colorado, 11/22/69	Att Cpl
Game Rk Opponent, Date 1. at Nebraska, 10/16/93		489 486 441 439 404	YARDS PER ATTEMPT Season (Min. 100 Attempts) Rk Year 1. 1998	Att Yds Avg316 3,042 9.62314 2,912 9.30	ATTEMPTS Game Rk Player vs./at Opponent, Date 1. Lynn Dickey at Colorado, 11/22/69 2. Dennis Morrison at Iowa State, 10/2	Att Cpl
Rk Opponent, Date 1. at Nebraska, 10/16/93		489 486 441 439 404	YARDS PER ATTEMPT Season (Min. 100 Attempts) Rk Year 1. 1998 2. 2013 3. 2002	Att Yds Avg316 3,042 9.62314 2,912 9.30223 2,066 9.26	ATTEMPTS Game Rk Player vs./at Opponent, Date 1. Lynn Dickey at Colorado, 11/22/69 2. Dennis Morrison at Iowa State, 10/2 3. Josh Freeman at Auburn, 9/1/2007 .	Att Cpl
Rk Opponent, Date 1. at Nebraska, 10/16/93		489 486 431 439 404 400	YARDS PER ATTEMPT Season (Min. 100 Attempts) Rk Year 1. 1998	Att Yds Avg316 3,042 9.62314 2,912 9.30223 2,066 9.26415 3,736 9.00	ATTEMPTS Game Rk Player vs./at Opponent, Date 1. Lynn Dickey at Colorado, 11/22/69 2. Dennis Morrison at Iowa State, 10/2 3. Josh Freeman at Auburn, 9/1/2007 4. Carl Straw vs. Oklahoma State, 10/2	Att Cpl
Rk Opponent, Date 1. at Nebraska, 10/16/93		489 486 441 439 404 400 397 394	YARDS PER ATTEMPT Season (Min. 100 Attempts) Rk Year 1. 1998	Att Yds Avg316 3,042 9.62314 2,912 9.30223 2,066 9.26415 3,736 9.00371 3,186 8.59	ATTEMPTS Game Rk Player vs./at Opponent, Date 1. Lynn Dickey at Colorado, 11/22/69 2. Dennis Morrison at Iowa State, 10/2 3. Josh Freeman at Auburn, 9/1/2007 .	Att Cpl
Rk Opponent, Date 1. at Nebraska, 10/16/93		489 486 441 439 404 400 397 394	YARDS PER ATTEMPT Season (Min. 100 Attempts) Rk Year 1. 1998	Att Yds Avg316 3,042 9.62314 2,912 9.3023 2,066 9.26415 3,736 9.00371 3,186 8.59315 2,696 8.56	ATTEMPTS Game Rk Player vs./at Opponent, Date 1. Lynn Dickey at Colorado, 11/22/69 2. Dennis Morrison at Iowa State, 10/2 3. Josh Freeman at Auburn, 9/1/2007 4. Carl Straw vs. Oklahoma State, 10/2 5. Josh Freeman vs. Oklahoma, 10/25/.	Att Cpl 61 28 1/72 59 26 57 32 19/88 52 26 2008 51 29 1/20/2007 51 36
Rk Opponent, Date 1. at Nebraska, 10/16/93		489 486 441 439 404 400 397 394	YARDS PER ATTEMPT Season (Min. 100 Attempts) Rk Year 1. 1998	Att Yds Avg316 3,042 9.62314 2,912 9.30223 2,066 9.26415 3,736 9.00371 3,186 8.59315 2,696 8.56300 2,526 8.42	ATTEMPTS Game Rk Player vs./at Opponent, Date 1. Lynn Dickey at Colorado, 11/22/69 2. Dennis Morrison at Iowa State, 10/2 3. Josh Freeman at Auburn, 9/1/2007 4. Carl Straw vs. Oklahoma State, 10/2 5. Josh Freeman vs. Oklahoma, 10/25/ Josh Freeman at Oklahoma State, 10	Att Cpl 61 28 1/72 59 26 57 32 9/88 52 26 2008 51 29 1/20/2007 51 36 4 51 20
Rk Opponent, Date 1. at Nebraska, 10/16/93		489 486 441 439 404 400 397 394	YARDS PER ATTEMPT Season (Min. 100 Attempts) Rk Year 1. 1998	Att Yds Avg316 3,042 9.62314 2,912 9.30223 2,066 9.26415 3,736 9.00371 3,186 8.59315 2,696 8.56300 2,526 8.42204 1,674 8.21	ATTEMPTS Game Rk Player vs./at Opponent, Date 1. Lynn Dickey at Colorado, 11/22/69 2. Dennis Morrison at Iowa State, 10/2 3. Josh Freeman at Auburn, 9/1/2007. 4. Carl Straw vs. Oklahoma State, 10/2 5. Josh Freeman vs. Oklahoma State, 10/2 Josh Freeman at Oklahoma State, 10 Ell Roberson vs. Ohio State, 1/2/200 Chad May at Nebraska, 10/16/93 Carl Straw vs. Iowa, 9/10/88	Att Cpl
Game Rk Opponent, Date 1. at Nebraska, 10/16/93		489 486 441 439 400 397 394 384 380	YARDS PER ATTEMPT Season (Min. 100 Attempts) Rk Year 1. 1998	Att Yds Avg. 316 3,042 9.62 314 2,912 9.30 223 2,066 9.26 415 3,736 9.00 371 3,186 8.59 315 2,696 8.56 300 2,526 8.42 204 1,674 8.21 256 2,090 8.16	ATTEMPTS Game Rk Player vs./at Opponent, Date 1. Lynn Dickey at Colorado, 11/22/69 2. Dennis Morrison at lowa State, 10/2 3. Josh Freeman at Auburn, 9/1/2007. 4. Carl Straw vs. Oklahoma State, 10/2 5. Josh Freeman vs. Oklahoma, 10/25/ Josh Freeman at Oklahoma State, 10 Ell Roberson vs. Ohio State, 1/2/200 Chad May at Nebraska, 10/16/93 Carl Straw vs. Iowa, 9/10/88	Att Cpl 61 28 1/72 59 26 1/72 57 32 19/88 52 26 2008 51 29 1/20/2007 51 36 4 51 20 51 30 51 26
Game Rk Opponent, Date 1. at Nebraska, 10/16/93		489 486 411 439 400 397 394 380 Yds	YARDS PER ATTEMPT Season (Min. 100 Attempts) Rk Year 1. 1998 2. 2013 3. 2002 4. 2014 5. 2003 6. 2012 7. 1995 8. 1997 9. 1999	Att Yds Avg	ATTEMPTS Game Rk Player vs./at Opponent, Date 1. Lynn Dickey at Colorado, 11/22/69 2. Dennis Morrison at Iowa State, 10/2 3. Josh Freeman at Auburn, 9/1/2007. 4. Carl Straw vs. Oklahoma State, 10/2 5. Josh Freeman vs. Oklahoma State, 10/2 Josh Freeman at Oklahoma State, 10 Ell Roberson vs. Ohio State, 1/2/200 Chad May at Nebraska, 10/16/93 Carl Straw vs. Iowa, 9/10/88	Att Cpl 61 28 1/72 59 26 1/72 57 32 19/88 52 26 2008 51 29 1/20/2007 51 36 4 51 20 51 30 51 26
Game Rk Opponent, Date 1. at Nebraska, 10/16/93		48948644143940039739438048	YARDS PER ATTEMPT Season (Min. 100 Attempts) Rk Year 1. 1998 2. 2013 3. 2002 4. 2014 5. 2003 6. 2012 7. 1995 8. 1997 9. 1999	Att Yds Avg	ATTEMPTS Game Rk Player vs./at Opponent, Date 1. Lynn Dickey at Colorado, 11/22/69 2. Dennis Morrison at Iowa State, 10/2 3. Josh Freeman at Auburn, 9/1/2007 4. Carl Straw vs. Oklahoma State, 10/2 5. Josh Freeman at Oklahoma, 10/25/ Josh Freeman at Oklahoma State, 10 Ell Roberson vs. Ohio State, 1/2/200 Chad May at Nebraska, 10/16/93 Carl Straw vs. Iowa, 9/10/88 10. Collin Klein at Baylor, 11/17/2012 Lynn Dickey vs. Kansas, 10/10/70	Att Cpl 61 28 1/72 59 26 1/72 57 32 19/88 52 26 2008 51 29 1/20/2007 51 36 4 51 20 51 30 51 26
Game Rk Opponent, Date 1. at Nebraska, 10/16/93		4894864414394003973943803,7363,7363,425	YARDS PER ATTEMPT Season (Min. 100 Attempts) Rk Year 1. 1998 2. 2013 3. 2002 4. 2014 5. 2003 6. 2012 7. 1995 8. 1997 9. 1999	Att Yds Avg	ATTEMPTS Game Rk Player vs./at Opponent, Date 1. Lynn Dickey at Colorado, 11/22/69 2. Dennis Morrison at Iowa State, 10/2 3. Josh Freeman at Auburn, 9/1/2007 4. Carl Straw vs. Oklahoma State, 10/2 5. Josh Freeman at Oklahoma, 10/25/ Josh Freeman at Oklahoma State, 10 Ell Roberson vs. Ohio State, 1/2/200 Chad May at Nebraska, 10/16/93 Carl Straw vs. Iowa, 9/10/88 10. Collin Klein at Baylor, 11/17/2012 Lynn Dickey vs. Kansas, 10/10/70 Season	Att Cpl 61 28 1/72 59 26 57 32 19/88 52 26 2008 51 29 1/20/2007 51 36 4 51 20 51 30 51 26 55 27 50 27
Game Rk Opponent, Date 1. at Nebraska, 10/16/93		489 486 441 439 404 400 397 394 380 3736 3,736 3,425 3,186	YARDS PER ATTEMPT Season (Min. 100 Attempts) Rk Year 1. 1998 2. 2013 3. 2002 4. 2014 5. 2003 6. 2012 7. 1995 8. 1997 9. 1999	Att Yds Avg	ATTEMPTS Game Rk Player vs./at Opponent, Date 1. Lynn Dickey at Colorado, 11/22/69 2. Dennis Morrison at Iowa State, 10/2 3. Josh Freeman at Auburn, 9/1/2007 4. Carl Straw vs. Oklahoma State, 10/2 5. Josh Freeman at Oklahoma State, 10/25/ Josh Freeman at Oklahoma State, 10 Ell Roberson vs. Ohio State, 1/2/200 Chad May at Nebraska, 10/16/93 Carl Straw vs. Iowa, 9/10/88 10. Collin Klein at Baylor, 11/17/2012 Lynn Dickey vs. Kansas, 10/10/70 Season Rk Player, Year	Att Cpl
Game Rk Opponent, Date 1. at Nebraska, 10/16/93		489 486 441 439 404 400 397 394 380 3,736 3,736 3,425 3,186 3,091	YARDS PER ATTEMPT Season (Min. 100 Attempts) Rk Year 1. 1998 2. 2013 3. 2002 4. 2014 5. 2003 6. 2012 7. 1995 8. 1997 9. 1999	Att Yds Avg316 3,042 9.62314 2,912 9.30223 2,066 9.26415 3,736 9.00371 3,186 8.59315 2,696 8.56300 2,526 8.42204 1,674 8.21256 2,090 8.16	ATTEMPTS Game Rk Player vs./at Opponent, Date 1. Lynn Dickey at Colorado, 11/22/69 2. Dennis Morrison at Iowa State, 10/2 3. Josh Freeman at Auburn, 9/1/2007. 4. Carl Straw vs. Oklahoma State, 10/25/ Josh Freeman vs. Oklahoma State, 10/25/ Josh Freeman at Oklahoma State, 10 Ell Roberson vs. Ohio State, 1/2/200 Chad May at Nebraska, 10/16/93 Carl Straw vs. Iowa, 9/10/88	Att Cpl 61 28 1/72 59 26 57 32 52 26 51 36 4 51 20 51 30 51 26 50 27 50 27 50 27 44 64 65 57 57 64 65
Rk Opponent, Date 1. at Nebraska, 10/16/93		489486441439404400397394384380 Yds3,7363,7363,1863,0913,042	YARDS PER ATTEMPT Season (Min. 100 Attempts) Rk Year 1. 1998 2. 2013 3. 2002 4. 2014 5. 2003 6. 2012 7. 1995 8. 1997 9. 1999	Att Yds Avg316 3,042 9.62314 2,912 9.30223 2,066 9.26415 3,736 9.00371 3,186 8.59315 2,696 8.56300 2,526 8.42204 1,674 8.21256 2,090 8.16	ATTEMPTS Game Rk Player vs./at Opponent, Date 1. Lynn Dickey at Colorado, 11/22/69 2. Dennis Morrison at Iowa State, 10/2 3. Josh Freeman at Auburn, 9/1/2007. 4. Carl Straw vs. Oklahoma State, 10/25. Josh Freeman at Oklahoma State, 10/25. Josh Freeman at Oklahoma State, 10 Ell Roberson vs. Ohio State, 1/2/200 Chad May at Nebraska, 10/16/93 Carl Straw vs. Iowa, 9/10/88 10. Collin Klein at Baylor, 11/17/2012 Lynn Dickey vs. Kansas, 10/10/70 Season Rk Player, Year 1. Josh Freeman, 2007 2. Jake Waters, 2014	Att Cpl
Game Rk Opponent, Date 1. at Nebraska, 10/16/93			YARDS PER ATTEMPT Season (Min. 100 Attempts) Rk Year 1. 1998 2. 2013 3. 2002 4. 2014 5. 2003 6. 2012 7. 1995 8. 1997 9. 1999	Att Yds Avg316 3,042 9.62314 2,912 9.30223 2,066 9.26415 3,736 9.00371 3,186 8.59315 2,696 8.56300 2,526 8.42204 1,674 8.21256 2,090 8.16	ATTEMPTS Game Rk Player vs./at Opponent, Date 1. Lynn Dickey at Colorado, 11/22/69 2. Dennis Morrison at Iowa State, 10/2 3. Josh Freeman at Auburn, 9/1/2007. 4. Carl Straw vs. Oklahoma State, 10/25/ Josh Freeman vs. Oklahoma State, 10/25/ Josh Freeman at Oklahoma State, 10 Ell Roberson vs. Ohio State, 1/2/200 Chad May at Nebraska, 10/16/93 Carl Straw vs. Iowa, 9/10/88	Att Cpl

4	Lynn Dickey, 1969	372	196	19	Career (Min. 200 Attempts)		
	Lynn Dickey, 1970		180	26	Rk Player, Years Cpl Att Pct		
	Carl Straw, 1988		191	17	1. Jake Waters, 2013-14421 657 64.08		
7.	Chad May, 1993	350	185	10	2. Carson Coffman, 2007-10		-
8.	Chad May, 1994	337	200	6	3. Matt Miller, 1994-95	the of the	
	Dennis Morrison, 1971		157	14	4. Collin Klein, 2009-12370 604 61.26		
10.	Jonathan Beasley, 2000	313	156	10	5. Josh Freeman, 2006-08		
						L. TA	
Ca	reer				Career (Min. 300 Attempts)		The state of the s
Rk	Player, Years	Att	Cpl	Int	1. Jake Waters, 2013-14		
	Josh Freeman, 2006-08		680	34	2. Carson Coffman, 2007-10		
	Lynn Dickey, 1968-70		501	64	3. Collin Klein, 2009-12		1
	Carl Straw, 1987-90		448	31	4. Josh Freeman, 2006-08		
	Chad May, 1993-94		385	16	5. Brian Kavanagh, 1993-96205 348 58.91		
	Jake Waters, 2013-14		421	16			
	Darrell Dickey, 1979-82 Dennis Morrison, 1970-72		319	43 38	Career (Min. 400 Attempts)		
	Ell Roberson, 2000-03		294 307	36 26	1. Jake Waters, 2013-14		
	Collin Klein, 2009-12		370	15	2. Carson Coffman, 2007-10270 426 63.38		
	Paul Watson, 1988-91		301	24	3. Collin Klein, 2009-12370 604 61.26		
20.	. 44. 114.001, 1000 01		001		4. Josh Freeman, 2006-08680 1,151 59.08		
~	NADI ETIONO				5. Chad May, 1993-94385 687 56.04		
U	OMPLETIONS						
Ga	me	_	_		Lowest Interception Percentage		
	Player vs./at Opponent, Date		Att	Cpl	Season (min. 100 attempts) 1.36, Michael Bishop (1998)		
	Josh Freeman at Oklahoma State, 10/20/	2007		36	(164-for-295, 4 Ints)	JAKE W	ATERS
	Chad May at Kansas, 10/6/94			33	Career (min. 200 attempts)2.01, Brian Kavanagh (1993-96)	Set the single-seas	
	Josh Freeman at Auburn, 9/1/2007			32	(205-for-348, 7 Ints)	for passing yar	
	Jake Waters vs. UCLA, 1/2/2015			31			
	Josh Freeman vs. Kansas, 10/6/2007			31	Consecutive Passes Without an Interception		
	Chad May at Nebraska, 10/16/93			30	Game 51, Josh Freeman at Oklahoma State, 10/20/2007	Season	
7.	Josh Freeman vs. Oklahoma, 10/25/2008			29	(36-for-51, 404 vards)	Rk Player, Year Att	Cpl Yds
	Dylan Meier at Texas A&M, 10/2/2004			29	Season	1. Jake Waters, 2014397	262 3,501
10	Dennis Morrison at Oklahoma, 10/28/72.			29	Career	2. Josh Freeman, 2007	316 3,353
10.	Lynn Dickey vs. Oklahoma, 10/25/69			28		3. Josh Freeman, 2008	224 2,945
	Lynn Dickey at Colorado, 11/22/69		61	28	YARDAGE	4. Michael Bishop, 1998295	164 2,844
_					_ `	5. Chad May, 1993	185 2,682 197 2,641
	ason				Game	6. Collin Klein, 2012	197 2,641 156 2,636
	Player, Year	Att	Cpl	Int	Rk Player vs./at, Opponent, Date Yds	8. Chad May, 1994337	200 2,571
	Josh Freeman, 2007		316	11	1. Chad May at Nebraska, 10/16/93489	9. Ell Roberson, 2003	152 2,545
	Jake Waters, 2014		262	7	Josh Freeman vs. Oklahoma, 10/25/2008478	10. Lynn Dickey, 1969	196 2,476
	Josh Freeman, 2008		224	8	3. Michael Bishop vs. Louisiana-Monroe, 9/26/98441	10. Ejiii Dioloj, 1000072	100 2,170
	Chad May, 1994		200	6	4. Lynn Dickey at Colorado, 11/22/69439	Season By Class	
	Collin Klein, 2012		197	9 19	5. Josh Freeman at Oklahoma State, 10/20/2007404		
	Lynn Dickey, 1969 Carl Straw, 1988		196	19	6. Jake Waters at West Virginia, 11/20/2014400	Senior	Vdc
	Chad May, 1993		191 185	10	7. Lynn Dickey at Missouri, 11/8/69	Rk Player, Year 1. Jake Waters, 2014	Yds
	Lynn Dickey, 1970		180	26	8. Lynn Dickey at Oklahoma, 10/24/70384 9. Lynn Dickey vs. Oklahoma, 10/25/69380	Michael Bishop, 1998	2 8//
	Paul Watson, 1991		172	10	9. Lynn Dickey vs. Okianoma, 10/25/69	3. Collin Klein, 2012	
10.	radi viatoon, 1001		1/2	10	10. Gliau may at Nalisas, 10/0/34	4. Jonathan Beasley, 2000	
Ca	reer				Come Du Class	5. Chad May, 1994	
		٨	Cnl	Int	Game By Class	,	,
	Player, Years Josh Freeman, 2006-08	Att	Cpl 680	Int 34	Senior	Junior	
	Lynn Dickey, 1968-70		501	64	Michael Bishop vs. Louisiana-Monroe, 9/26/98441 Jake Waters at West Virginia, 11/20/2014400	1. Josh Freeman, 2008	2,945
	Carl Straw, 1987-90		448	31	Jake waters at west viiginia, 11/20/2014	2. Chad May, 1993	2,682
	Jake Waters, 2013-14		421	16	4. Chad May at Kansas, 10/6/94379	3. Lynn Dickey, 1969	
	Chad May, 1993-94		385	16	5. Chad May at Colorado, 10/22/94356	4. Jake Waters, 2013	
	Collin Klein, 2009-12		370	15	0. Olda maj at 000.000, 10, 22, 0 ;	5. Collin Klein, 2011	1,918
7.	Darrell Dickey, 1979-82		010	43	Junior	Sophomore	
_			319				
	Ell Roberson, 2000-03	628	307	26	1. Chad May at Nebraska, 10/16/93489		3 323
9.	Ell Roberson, 2000-03 Paul Watson, 1988-91	628 560	307 301	26 24	1. Chad May at Nebraska, 10/16/93	1. Josh Freeman, 2007	
9.	Ell Roberson, 2000-03	628 560	307	26	1. Chad May at Nebraska, 10/16/93	1. Josh Freeman, 2007	1,947
9.	Ell Roberson, 2000-03 Paul Watson, 1988-91	628 560	307 301	26 24	1. Chad May at Nebraska, 10/16/93. 489 2. Josh Freeman vs. Oklahoma, 10/25/2008. 478 3. Lynn Dickey at Colorado, 11/22/69. 439 4. Lynn Dickey at Missouri, 11/8/69. 394	1. Josh Freeman, 2007 2. Carl Straw, 1988 3. Lynn Dickey, 1968	1,947 1,569
9. 10.	Ell Roberson, 2000-03 Paul Watson, 1988-91 Dennis Morrison, 1970-72	628 560 637	307 301 294	26 24	1. Chad May at Nebraska, 10/16/93	1. Josh Freeman, 2007	1,947 1,569 1,436
9. 10.	Ell Roberson, 2000-03 Paul Watson, 1988-91 Dennis Morrison, 1970-72	628 560 637	307 301 294	26 24	1. Chad May at Nebraska, 10/16/93. 489 2. Josh Freeman vs. Oklahoma, 10/25/2008. 478 3. Lynn Dickey at Colorado, 11/22/69. 439 4. Lynn Dickey at Missouri, 11/8/69. 394 5. Lynn Dickey vs. Oklahoma, 10/25/69. 380	1. Josh Freeman, 2007 2. Carl Straw, 1988 3. Lynn Dickey, 1968 4. Dylan Meier, 2004	1,947 1,569 1,436
9. 10. C(Ga	Ell Roberson, 2000-03 Paul Watson, 1988-91 Dennis Morrison, 1970-72 DMPLETION PERCEN me (Min. 15 Attempts)	628 560 637	307 301 294	26 24 38	1. Chad May at Nebraska, 10/16/93	1. Josh Freeman, 2007 2. Carl Straw, 1988 3. Lynn Dickey, 1968 4. Dylan Meier, 2004	1,947 1,569 1,436
9. 10. C(Ga Rk	Ell Roberson, 2000-03	628 560 637 ETAG	307 301 294 E	26 24 38 Pct	1. Chad May at Nebraska, 10/16/93	1. Josh Freeman, 2007 2. Carl Straw, 1988 3. Lynn Dickey, 1968 4. Dylan Meier, 2004 5. Gary Swim, 1987 Freshman 1. Josh Freeman, 2006	
9. 10. C(Ga Rk 1.	Ell Roberson, 2000-03	628 560 637 ETAG Cpl 15	307 301 294 E	26 24 38 Pct 93.75	1. Chad May at Nebraska, 10/16/93	1. Josh Freeman, 2007 2. Carl Straw, 1988 3. Lynn Dickey, 1968 4. Dylan Meier, 2004 5. Gary Swim, 1987 Freshman 1. Josh Freeman, 2006 2. Allan Evridge, 2005	1,947 1,569 1,436 1,304 1,780 1,365
9. 10. C(Ga Rk 1. 2.	Ell Roberson, 2000-03	628 560 637 ETAG Cpl 15 19	307 301 294 E Att 16 21	26 24 38 Pct 93.75 90.41	1. Chad May at Nebraska, 10/16/93	1. Josh Freeman, 2007 2. Carl Straw, 1988 3. Lynn Dickey, 1968 4. Dylan Meier, 2004 5. Gary Swim, 1987 Freshman 1. Josh Freeman, 2006 2. Allan Evridge, 2005 3. Darrell Dickey, 1979	1,947 1,569 1,436 1,304 1,780 1,365
9. 10. C(Ga Rk 1. 2.	Ell Roberson, 2000-03	628 560 637 ETAG Cpl 15 19	307 301 294 E	26 24 38 Pct 93.75	1. Chad May at Nebraska, 10/16/93	1. Josh Freeman, 2007 2. Carl Straw, 1988	1,947 1,569 1,436 1,304 1,780 1,365 895 470
9. 10. C(Ga Rk 1. 2. 3.	Ell Roberson, 2000-03	628 560 637 ETAG Cpl 15 19	307 301 294 E Att 16 21	26 24 38 Pct 93.75 90.41	1. Chad May at Nebraska, 10/16/93	1. Josh Freeman, 2007 2. Carl Straw, 1988 3. Lynn Dickey, 1968 4. Dylan Meier, 2004 5. Gary Swim, 1987 Freshman 1. Josh Freeman, 2006 2. Allan Evridge, 2005 3. Darrell Dickey, 1979	1,947 1,569 1,436 1,304 1,780 1,365 895 470
9. 10. C(Ga Rk 1. 2. 3.	Ell Roberson, 2000-03	628 637 ETAG Cpl 15 19 6319	307 301 294 E Att 16 21 22	26 24 38 Pct 93.75 90.41 86.36	1. Chad May at Nebraska, 10/16/93	1. Josh Freeman, 2007 2. Carl Straw, 1988 3. Lynn Dickey, 1968 4. Dylan Meier, 2004 5. Gary Swim, 1987 Freshman 1. Josh Freeman, 2006 2. Allan Evridge, 2005 3. Darrell Dickey, 1979 4. Paul Watson, 1988 5. Ell Roberson, 2000	1,947 1,569 1,436 1,304 1,780 1,365 895 470
9. 10. C(Ga Rk 1. 2. 3. Ga 1.	Ell Roberson, 2000-03	628 637 ETAG Cpl 15 19 619	307 301 294 E Att 16 21 22	26 24 38 Pct 93.75 90.41 86.36	1. Chad May at Nebraska, 10/16/93	1. Josh Freeman, 2007 2. Carl Straw, 1988 3. Lynn Dickey, 1968 4. Dylan Meier, 2004 5. Gary Swim, 1987 Freshman 1. Josh Freeman, 2006 2. Allan Evridge, 2005 3. Darrell Dickey, 1979 4. Paul Watson, 1988 5. Ell Roberson, 2000	1,947 1,569 1,436 1,304 1,780 1,365 895 470
9. 10. C(Ga Rk 1. 2. 3. Ga 1. 2.	Ell Roberson, 2000-03	628 637 ETAG Cpl 15 19 619	307 301 294 E Att 16 21 22 26 27	26 24 38 Pct 93.75 90.41 86.36	1. Chad May at Nebraska, 10/16/93	1. Josh Freeman, 2007 2. Carl Straw, 1988	
9. 10. C(Ga Rk 1. 2. 3. Ga 1. 2.	Ell Roberson, 2000-03	628 637 ETAG Cpl 15 19 619	307 301 294 E Att 16 21 22	26 24 38 Pct 93.75 90.41 86.36	1. Chad May at Nebraska, 10/16/93	1. Josh Freeman, 2007 2. Carl Straw, 1988 3. Lynn Dickey, 1968 4. Dylan Meier, 2004 5. Gary Swim, 1987 Freshman 1. Josh Freeman, 2006 2. Allan Evridge, 2005 3. Darrell Dickey, 1979 4. Paul Watson, 1988 5. Ell Roberson, 2000 Career Rk Player, Years 1. Josh Freeman, 2006-08 1,151	
9. 10. CC Ga Rk 1. 2. 3. Ga 1. 2.	Ell Roberson, 2000-03	628 637 ETAG Cpl 15 19 619	307 301 294 E Att 16 21 22 26 27	26 24 38 Pct 93.75 90.41 86.36	1. Chad May at Nebraska, 10/16/93	1. Josh Freeman, 2007 2. Carl Straw, 1988 3. Lynn Dickey, 1968 4. Dylan Meier, 2004 5. Gary Swim, 1987 Freshman 1. Josh Freeman, 2006 2. Allan Evridge, 2005 3. Darrell Dickey, 1979 4. Paul Watson, 1988 5. Ell Roberson, 2000 Career Rk Player, Years 4tt 1. Josh Freeman, 2006-08	1,947 1,569 1,436 1,304 1,780 1,365 895 470 119 Cpl Yds 680 8,078 501 6,208
9. 10. CCC Gaa Rkk 1. 2. 3. Gaa 1. 2. 3. Sea	Ell Roberson, 2000-03	628 637 ETAG Cpl 15 19 619	307 301 294 E Att 16 21 22 26 27	26 24 38 Pct 93.75 90.41 86.36	1. Chad May at Nebraska, 10/16/93	1. Josh Freeman, 2007 2. Carl Straw, 1988 3. Lynn Dickey, 1968 4. Dylan Meier, 2004 5. Gary Swim, 1987 Freshman 1. Josh Freeman, 2006 2. Allan Evridge, 2005 3. Darrell Dickey, 1979 4. Paul Watson, 1988 5. Ell Roberson, 2000 Career Rk Player, Years 1. Josh Freeman, 2006-08 1,151 2. Lynn Dickey, 1968-70 994 3. Jake Waters, 2013-14 657	
9. 10. CCC Gaa Rkk 1. 2. 3. Gaa 1. 2. 3. Sea Rkk	Ell Roberson, 2000-03	628 637 ETAG Cpl1519 519 519 Cpl2221	307 301 294 iE Att 16 21 22 26 27 26 Att	26 24 38 Pct 93.75 90.41 86.36 84.62 81.48 80.77	1. Chad May at Nebraska, 10/16/93	1. Josh Freeman, 2007 2. Carl Straw, 1988 3. Lynn Dickey, 1968 4. Dylan Meier, 2004 5. Gary Swim, 1987 Freshman 1. Josh Freeman, 2006 2. Allan Evridge, 2005 3. Darrell Dickey, 1979 4. Paul Watson, 1988 5. Ell Roberson, 2000 Career Rk Player, Years 1. Josh Freeman, 2006-08 1,151 2. Lynn Dickey, 1968-70 994 3. Jake Waters, 2013-14 657 4. Chad May, 1993-94 687	
9. 10. C(Ga Rk 1. 2. 3. Ga 1. 2. 3. Sea Rk 1.	Ell Roberson, 2000-03	628	307 301 294 EE Att 16 21 22 26 27 26 Att 397	26 24 38 Pct 93.75 90.41 86.36 84.62 81.48 80.77	1. Chad May at Nebraska, 10/16/93	1. Josh Freeman, 2007 2. Carl Straw, 1988 3. Lynn Dickey, 1968 4. Dylan Meier, 2004 5. Gary Swim, 1987 Freshman 1. Josh Freeman, 2006 2. Allan Evridge, 2005 3. Darrell Dickey, 1979 4. Paul Watson, 1988 5. Ell Roberson, 2000 Career Rk Player, Years 1. Josh Freeman, 2006-08. 1,151 2. Lynn Dickey, 1968-70. 994 3. Jake Waters, 2013-14. 657 4. Chad May, 1993-94 687 5. Carl Straw, 1987-90. 833	
9. 10. C(Ga Rk 1. 2. 3. Sea Rk 1. 2. 3.	Ell Roberson, 2000-03	628	307 301 294 EE Att 16 21 22 26 27 26 Att 397 263	26 24 38 Pct 93.75 90.41 86.36 84.62 81.48 80.77 Pct 65.99 65.02	1. Chad May at Nebraska, 10/16/93	1. Josh Freeman, 2007 2. Carl Straw, 1988 3. Lynn Dickey, 1968 4. Dylan Meier, 2004 5. Gary Swim, 1987 Freshman 1. Josh Freeman, 2006 2. Allan Evridge, 2005 3. Darrell Dickey, 1979 4. Paul Watson, 1988 5. EII Roberson, 2000 Career Rk Player, Years 1. Josh Freeman, 2006-08 1.151 2. Lynn Dickey, 1968-70 994 3. Jake Waters, 2013-14 657 4. Chad May, 1993-94 657 5. Carl Straw, 1987-90 833 6. EII Roberson, 2000-2003 627	
9. 10. C(Ga Rk 1. 2. 3. Se: Rk 1. 2. 3.	Ell Roberson, 2000-03	628	307 301 294 Att 16 21 22 26 27 26 397 397 393 303 304	26 24 38 Pct 93.75 90.41 86.36 84.62 81.48 80.77 Pct 65.99 65.02 64.80	1. Chad May at Nebraska, 10/16/93	1. Josh Freeman, 2007 2. Carl Straw, 1988 3. Lynn Dickey, 1968 4. Dylan Meier, 2004 5. Gary Swim, 1987 Freshman 1. Josh Freeman, 2006 2. Allan Evridge, 2005 3. Darrell Dickey, 1979 4. Paul Watson, 1988 5. Ell Roberson, 2000 Career Rk Player, Years 1. Josh Freeman, 2006-08 1.151 2. Lynn Dickey, 1968-70 994 3. Jake Waters, 2013-14 557 4. Chad May, 1993-94 687 5. Carl Straw, 1987-90 833 6. Ell Roberson, 2000-2003 627 7. Collin Klein, 2009-12	
9. 10. C(Ga Rk 1. 2. 3. Se: Rk 1. 2. 3. 4.	Ell Roberson, 2000-03	628	307 301 294 Att 16 21 22 26 27 26 Att 397 263 397 263 304 240	26 24 38 Pct 93.75 90.41 86.36 84.62 81.48 80.77 Pct 65.99 65.02 64.80 64.17	1. Chad May at Nebraska, 10/16/93	1. Josh Freeman, 2007 2. Carl Straw, 1988 3. Lynn Dickey, 1968 4. Dylan Meier, 2004 5. Gary Swim, 1987 Freshman 1. Josh Freeman, 2006 2. Allan Evridge, 2005 3. Darrell Dickey, 1979 4. Paul Watson, 1988 5. Ell Roberson, 2000 Career Rk Player, Years 1. Josh Freeman, 2006-08 1. 1,151 2. Lynn Dickey, 1968-70 994 3. Jake Waters, 2013-14 657 4. Chad May, 1993-94 687 5. Carl Straw, 1987-90 833 6. Ell Roberson, 2000-2003 627 7. Collin Klein, 2009-12 604 8. Jonathan Beasley, 1996-97, 99-2000 544	
9. 10. C(Ga Rk 1. 2. 3. Se: Rk 1. 2. 3. 4.	Ell Roberson, 2000-03	628	307 301 294 Att 16 21 22 26 27 26 397 397 393 303 304	26 24 38 Pct 93.75 90.41 86.36 84.62 81.48 80.77 Pct 65.99 65.02 64.80	1. Chad May at Nebraska, 10/16/93	1. Josh Freeman, 2007 2. Carl Straw, 1988 3. Lynn Dickey, 1968 4. Dylan Meier, 2004 5. Gary Swim, 1987 Freshman 1. Josh Freeman, 2006 2. Allan Evridge, 2005 3. Darrell Dickey, 1979 4. Paul Watson, 1988 5. Ell Roberson, 2000 Career Rk Player, Years 1. Josh Freeman, 2006-08 1.151 2. Lynn Dickey, 1968-70 994 3. Jake Waters, 2013-14 557 4. Chad May, 1993-94 687 5. Carl Straw, 1987-90 833 6. Ell Roberson, 2000-2003 627 7. Collin Klein, 2009-12	

Yards Name Opponent Date 489 Chad May Nebraska 10/16/93 478 Josh Freeman Oklahoma 10/25/2008 441 Michael Bishop Louisiana-Monroe 9/26/98 439 Lynn Dickey Colorado 11/22/69 404 Josh Freeman Oklahoma State 10/20/2007 400 Jake Waters West Virginia 11/20/2014 394 Lynn Dickey Missouri 11/8/69 384 Lynn Dickey Oklahoma 10/24/70 380 Lynn Dickey Oklahoma 10/22/70 379 Chad May Kansas 10/6/94 362 Paul Watson Louisiana Tech 10/1/88 357 Allan Evridge Texas A&M 10/22/2003 349 Brian Kavanagh Oklahoma 10/22/94 349 Brian Kavanagh Oklahoma 11/23/2013 347 Josh Freeman Oklahoma 11/23/2013 347 Josh Freeman Oklah	300	-YARD PAS	SING GAMES	[39]
489 Chad May Nebraska 10/16/93 478 Josh Freeman Oklahoma 10/25/2008 441 Michael Bishop Louisiana-Monroe 9/26/98 439 Lynn Dickey Colorado 11/22/69 404 Josh Freeman Oklahoma State 10/20/2007 400 Jake Waters West Virginia 11/20/2014 394 Lynn Dickey Missouri 11/8/69 384 Lynn Dickey Oklahoma 10/24/70 380 Lynn Dickey Oklahoma 10/25/69 379 Chad May Kansas 10/6/94 362 Paul Watson Louisiana Tech 10/1/88 357 Allan Evridge Texas A&M 10/22/2005 356 Chad May Colorado 10/22/94 349 Brian Kavanagh Oklahoma 11/23/2013 348 Jake Waters Oklahoma 11/23/2013 347 Josh Freeman lowa State 11/3/2007 343 Dan Manucci				
441 Michael Bishop Louisiana-Monroe 9/26/98 439 Lynn Dickey Colorado 11/22/69 404 Josh Freeman Oklahoma State 10/20/2007 400 Jake Waters West Virginia 11/20/2014 394 Lynn Dickey Missouri 11/8/69 384 Lynn Dickey Oklahoma 10/24/70 380 Lynn Dickey Oklahoma 10/25/69 379 Chad May Kansas 10/6/94 362 Paul Watson Louisiana Tech 10/1/88 357 Allan Evridge Texas A&M 10/22/2005 356 Chad May Colorado 10/22/94 349 Brian Kavanagh Oklahoma 11/23/2013 348 Jake Waters Oklahoma 11/23/2013 347 Josh Freeman lowa State 11/3/2007 343 Dan Manucci Auburn 9/16/78	489	Chad May	Nebraska	10/16/93
439 Lynn Dickey Colorado 11/22/69 404 Josh Freeman Oklahoma State 10/20/2007 400 Jake Waters West Virginia 11/20/2014 394 Lynn Dickey Missouri 11/8/69 384 Lynn Dickey Oklahoma 10/24/70 380 Lynn Dickey Oklahoma 10/25/69 379 Chad May Kansas 10/6/94 362 Paul Watson Louisiana Tech 10/1/88 357 Allan Evridge Texas A&M 10/22/2005 356 Chad May Colorado 10/22/94 349 Brian Kavanagh Oklahoma 10/26/96 348 Jake Waters Oklahoma 11/23/2007 343 Josh Freeman Iowa State 11/3/2007 343 Dan Manucci Auburn 9/16/78	478	Josh Freeman	Oklahoma	10/25/2008
404 Josh Freeman Oklahoma State 10/20/2007 400 Jake Waters West Virginia 11/20/2014 394 Lynn Dickey Missouri 11/8/69 384 Lynn Dickey Oklahoma 10/24/70 380 Lynn Dickey Oklahoma 10/25/69 379 Chad May Kansas 10/6/94 362 Paul Watson Louisiana Tech 10/1/88 357 Allan Evridge Texas A&M 10/22/2005 356 Chad May Colorado 10/22/94 349 Brian Kavanagh Oklahoma 10/23/2013 348 Jake Waters Oklahoma 11/23/2013 347 Josh Freeman lowa State 11/3/2007 343 Dan Manucci Auburn 9/16/78	441	Michael Bishop	Louisiana-Monroe	9/26/98
400 Jake Waters West Virginia 11/20/2014 394 Lynn Dickey Missouri 11/8/69 384 Lynn Dickey Oklahoma 10/24/70 380 Lynn Dickey Oklahoma 10/25/69 379 Chad May Kansas 10/6/94 362 Paul Watson Louisiana Tech 10/1/88 357 Allan Evridge Texas A&M 10/22/2005 356 Chad May Colorado 10/22/94 349 Brian Kavanagh Oklahoma 11/23/2013 348 Jake Waters Oklahoma 11/23/2013 347 Josh Freeman lowa State 11/3/2007 343 Dan Manucci Auburn 9/16/78	439	Lynn Dickey	Colorado	11/22/69
394 Lynn Dickey Missouri 11/8/69 384 Lynn Dickey Oklahoma 10/24/70 380 Lynn Dickey Oklahoma 10/25/69 379 Chad May Kansas 10/6/94 362 Paul Watson Louisiana Tech 10/1/88 357 Allan Evridge Texas A&M 10/22/2005 356 Chad May Colorado 10/22/94 349 Brian Kavanagh Oklahoma 10/26/96 348 Jake Waters Oklahoma 11/23/2013 347 Josh Freeman lowa State 11/3/2007 343 Dan Manucci Auburn 9/16/78	404	Josh Freeman	Oklahoma State	10/20/2007
384 Lynn Dickey Oklahoma 10/24/70 380 Lynn Dickey Oklahoma 10/25/69 379 Chad May Kansas 10/6/94 362 Paul Watson Louisiana Tech 10/1/88 357 Allan Evridge Texas A&M 10/22/2005 356 Chad May Colorado 10/22/94 349 Brian Kavanagh Oklahoma 10/26/96 348 Jake Waters Oklahoma 11/23/2007 347 Josh Freeman lowa State 11/3/2007 343 Dan Manucci Auburn 9/16/78	400	Jake Waters	West Virginia	11/20/2014
380 Lynn Dickey Oklahoma 10/25/69 379 Chad May Kansas 10/6/94 362 Paul Watson Louisiana Tech 10/1/88 357 Allan Evridge Texas A&M 10/22/204 356 Chad May Colorado 10/22/94 349 Brian Kavanagh Oklahoma 10/26/96 348 Jake Waters Oklahoma 11/23/2013 347 Josh Freeman lowa State 11/3/2007 343 Dan Manucci Auburn 9/16/78		Lynn Dickey	Missouri	11/8/69
379 Chad May Kansas 10/6/94 362 Paul Watson Louisiana Tech 10/1/88 357 Allan Evridge Texas A&M 10/22/2005 356 Chad May Colorado 10/22/94 349 Brian Kavanagh Oklahoma 10/26/96 348 Jake Waters Oklahoma 11/23/2013 347 Josh Freeman Iowa State 11/3/2007 343 Dan Manucci Auburn 9/16/78	384	Lynn Dickey	Oklahoma	10/24/70
362 Paul Watson Louisiana Tech 10/1/88 357 Allan Evridge Texas A&M 10/22/2005 356 Chad May Colorado 10/22/94 349 Brian Kavanagh Oklahoma 10/26/2013 348 Jake Waters Oklahoma 11/23/2013 347 Josh Freeman lowa State 11/3/2007 343 Dan Manucci Auburn 9/16/78	380	Lynn Dickey	Oklahoma	10/25/69
357 Allan Evridge Texas A&M 10/22/2005 356 Chad May Colorado 10/22/94 349 Brian Kavanagh Oklahoma 10/26/96 348 Jake Waters Oklahoma 11/23/2013 347 Josh Freeman lowa State 11/3/2007 343 Dan Manucci Auburn 9/16/78	0,0	Chad May	- Italiouo	
356 Chad May Colorado 10/22/94 349 Brian Kavanagh Oklahoma 10/26/96 348 Jake Waters Oklahoma 11/23/2013 347 Josh Freeman Iowa State 11/3/2007 343 Dan Manucci Auburn 9/16/78		Paul Watson		
349 Brian Kavanagh Oklahoma 10/26/96 348 Jake Waters Oklahoma 11/23/2013 347 Josh Freeman Iowa State 11/3/2007 343 Dan Manucci Auburn 9/16/78	357	Allan Evridge	Texas A&M	10/22/2005
348 Jake Waters Oklahoma 11/23/2013 347 Josh Freeman Iowa State 11/3/2007 343 Dan Manucci Auburn 9/16/78			Colorado	
347 Josh Freeman Iowa State 11/3/2007 343 Dan Manucci Auburn 9/16/78				
343 Dan Manucci Auburn 9/16/78				
010 2411114114001 71424111 0,720,70			Iowa State	
341 Dennis Morrison Iowa State 10/21/72	0.10	Dan manaooi	71000111	
011 000000 100000 10000 10000 10000	0.12			., , .
341 Michael Bishop Texas A&M 12/5/98				
340 Paul Watson Nebraska 10/19/91				
338 Jake Waters UCLA 1/2/2015		Julio Trutoro		
336 Carl Straw Oklahoma 10/15/88		oun ouun		
332 Ell Roberson Oklahoma State 10/11/2003				., ,
327 Carl Straw Northern Illinois 9/23/90				., ., .
325 Carl Straw Kansas 10/28/90				
323 Collin Klein West Virginia 10/20/2012		0011111111111111		
320 Josh Freeman Nebraska 11/10/2007				
317 Michael Bishop Syracuse 12/31/97				
313 Josh Freeman Louisville 9/17/2008		300111100111011	200.010	
313 Ell Roberson Nebraska 11/15/2003			Hobraona	
312 Chad May Iowa State 11/5/94				
311 Paul Watson Northern Illinois 9/21/91				
311 Jonathan Beasley Oklahoma State 10/23/99			Omanoma otato	
306 Darrell Dickey Kansas 11/3/79	000		riariouo	
306 Michael Bishop Nebraska 11/14/98				
305 Josh Freeman Kansas 10/6/2007		300111100111011	Harroud	
303 Dennis Morrison Oklahoma State 11/6/71				
302 Carl Straw Missouri 10/21/89	002	oun ouun	mioodan	
300 Jake Waters Baylor 12/6/2014	300	Jake Waters	Baylor	12/6/2014

SEASON 1,500-YARD PASSERS

.4, Josh Freeman (2007) 6, Josh Freeman (2006-08)

Most 300-Yard Games

Season.

JL	<u> MJON I,UUU-IMND I</u>	HUUL	.113	
Rk	Player, Year	Att	Cpl	Yds
1.	Jake Waters, 2014	397	262	3,501
2.	Josh Freeman, 2007	499	316	3,353
3.	Josh Freeman, 2008	382	224	2,945
4.	Michael Bishop, 1998	295	164	2,844
5.	Chad May, 1993	350	185	2,682
6.	Collin Klein, 2012	304	197	2,641
7.	Jonathan Beasley, 2000	313	156	2,636
8.	Chad May, 1994	337	200	2,571
9.	Ell Roberson, 2003	294	152	2,545
10.	Lynn Dickey, 1969	372	196	2,476
11.	Jake Waters, 2013	260	159	2,469
12.	Paul Watson, 1991	304	172	2,312
13.	Lynn Dickey, 1970	364	180	2,163
14.	Carl Straw, 1990	277	153	2,156
15.	Carson Coffman, 2010		171	2,060
16.	Matt Miller, 1995	240	154	2,059
17.	Carl Straw, 1988	358	191	1,947
18.	Collin Klein, 2011	281	161	1,918
19.	Brian Kavanagh, 1996	284	167	1,893
20.	Joe Hubener, 2015	275	131	1,837
21.	Dan Manucci, 1978	237	122	1,808
22.	Jonathan Beasley, 1999	203	90	1,805
23.	Josh Freeman, 2006	270	140	1,780
	Dennis Morrison, 1971	333	157	1,780
25.	Dennis Morrison, 1972	300	136	1,596
26.	Ell Roberson, 2002	175	91	1,580
27.	Lynn Dickey, 1968	258	125	1,569
28.	Michael Bishop, 1997	185	80	1,557

CAREER 2,000-YARD PASSERS

••	,00000	
Rk	Player, Years	Yds
1.	Josh Freeman, 2006-08	8,078
2.	Lynn Dickey, 1968-70	6,208
3.	Jake Waters, 2013-14	5,970
4.	Chad May, 1993-94	5,253
5.	Carl Straw, 1987-90	5,223
6.	Ell Roberson, 2000-03	5,099

7.	Collin Klein, 2009-12	4,724
8.	Jonathan Beasley, 1996-97, 1999-2000	4,642
9.	Michael Bishop, 1997-98	4,401
10.	Darrell Dickey, 1979-82	4,098
11.	Paul Watson, 1988-91	3,963
12.	Dennis Morrison, 1970-72	
13.	Carson Coffman, 2007-10	3,224
14.	Dan Manucci, 1977-78	2,505
15.	Jake Waters, 2013	2,469
16.	Brian Kavanagh, 1993-96	2,352
17.	Dylan Meier, 2003-06	2,289
18.	Steve Grogan, 1972-74	2,213
19.	Matt Miller, 1994-95	2,096
20.	Joe Hubener, 2013-15	2,072
21.	Randy Williams, 1984-85	2,032

YARDS PER GAME Season (Min. 10 Games)

Sea	ISON (Min. 10 Games)			
Rk	Player, Year	Gms	Yds	Avg.
1.	Josh Freeman, 2007	12	3,353	279.4
2.	Jake Waters, 2014	13	3,501	269.3
3.	Lynn Dickey, 1969	10	2,476	247.6
4.	Josh Freeman, 2008	12	3,945	245.4
5.	Chad May, 1993	11	2,682	243.8
6.	Michael Bishop, 1998	12	2,844	237.0
7.	Chad May, 1994	11	2,571	233.7
8.	Paul Watson, 1991	11	2,312	210.2
9.	Collin Klein, 2012	13	2,641	203.2
10.	Jonathan Beasley, 2000	13	2,636	202.8

Career (Min. 10 Games)

•••	OUI (IIIIII: 10 Guillioo)				
Rk	Player, Years	Gms	Yds	Avg.	
1.	Chad May, 1993-94	22	5,253	238.8	
2.	Josh Freeman, 2006-08	35	8,078	230.8	
3.	Jake Waters, 2013-14	26	5,970	229.6	
4.	Lynn Dickey, 1968-70	31	6,208	200.3	
5.	Michael Bishop, 1997-98	23	4,401	191.3	
6.	Carl Straw, 1987-90	32	5,223	163.2	
7.	Paul Watson, 1988-91	28	3,963	141.5	
8.	Dennis Morrison, 1970-72	26	3,428	131.8	
9.	Jonathan Beasley, 1996-97, 1999-2000	37	4,642	125.5	
10.	Ell Roberson, 2000-03	41	5,099	124.4	

YA	RDS PER ATTEMPT		
Gai	110 (Min. 25 Attempts)	-	
Rk	Player vs./at Opponent, Date Att	Yds	Avg.
1.	Jonathan Beasley at Oklahoma St., 10/23/99.25	311	12.44
2.	Jake Waters at W. Virginia, 11/20/2014 34	400	11.76
3.	Jake Waters at Baylor, 12/6/201427	300	11.11
Sea	ason (Min. 250 Attempts)		
Rk	Player, Year Att	Yds	Avg.
1.	Michael Bishop, 1998295	2,844	9.64
2.	Jake Waters, 2013260	2,469	9.50
3.	•	3,501	8.82
4.	Collin Klein, 2012	2.641	8.69
5.	Ell Roberson, 2003	2,545	8.66
Cai	' CE ' (Min. 400 Attempts)		
Rk	Player, Years Att	Yds	Avg
1.	Michael Bishop, 1997-98	4.041	9.16
2.	Jake Waters, 2013-14	5,970	9.09
3.		4.642	8.53
4.	Ell Roberson, 2000-03	5.099	8.12
5.	Collin Klein, 2009-12	4,724	7.82
1. 2. 3. 4. 5.	Teer (Min. 500 Attempts) Jake Waters, 2013-14	5,970 4,642 5,099 4,724 5,253	9.09 8.53 8.12 7.82 7.65
_	RDS PER COMPLETION		
	Me (13-17 Completions)	V.I.	
Rk	Player vs./at Opponent, Date Cpl	Yds	Avg.
1.	Jonathan Beasley at Oklahoma St., 10/23/99.13	311	23.92
2.	Michael Bishop vs. Syracuse, 12/31/9714	317	22.64
3.	Carl Straw at Oklahoma, 11/10/9013	267	20.54
Gai	110 (18-21 Completions)		
1.	Paul Watson vs. Louisiana Tech, 10/1/88 18	362	20.11
2.	Dan Manucci vs. Auburn, 9/16/7819	343	18.05
3.	Michael Bishop vs. Texas A&M, 12/5/98 19	341	17.95
Gai	110 (22-Plus Completions)		
1.	Michael Bishop vs. LaMonroe, 9/26/98 23	441	19.17



Sea	ASON (Min. 80 Completions)			
		Cpl	Yds	Avg.
1.	Jonathan Beasley, 1999		1,805	20.06
2.			1,557	19.46
3.	Ell Roberson, 2002	91	1,580	17.36
4.	Michael Bishop, 19981	64	2,884	17.59
5.	Ell Roberson, 2003	52	2,545	16.74
Car	reer (Min. 200 Completions)			
		Cpl	Yds	Avg.
1.	Michael Bishop, 1997-982	44	4,401	18.04
2.	Jonathan Beasley, 1996-97, 1999-2000 2	59	4,642	17.93
3.	Ell Roberson, 2000-033	07	5,099	16.61
4.	Jake Waters, 2013-144		5,970	14.18
5.	Chad May, 1993-943	85	5,253	13.64
Cai	reer (Min. 300 Completions)			
	Ell Roberson, 2000-033	07	5.099	16.61
2.	Jake Waters, 2013-144		5.970	14.18
3.	· · · · · · · · · · · · · · · · · · ·		5,253	13.64
4.			3,963	13.17
5.	Darrell Dickey, 1979-823	19	4,098	12.85
TO	HUCHDOWNC			

100CHDOMN?

Gai	me	
Rk	Player, Game	TDs
1.	Jake Waters vs. Kansas, 11/29/2014	4
	Jake Waters vs. Texas Tech, 10/4/2014	4
	Josh Freeman vs. Iowa State, 11/22/2008	4
	Ell Roberson vs. Oklahoma, 12/6/2003	4
	Ell Roberson at Oklahoma State, 10/11/2003	4
	Jonathan Beasley at Oklahoma State, 10/23/99	4
	Michael Bishop vs. Louisiana-Monroe, 9/26/98	4
	Michael Bishop vs. Syracuse, 12/31/97	4
	Michael Bishop at Northern Illinois, 9/6/97	4
	Brian Kavanagh at Kansas, 11/9/96	4
	Brian Kavanagh vs. Oklahoma, 10/26/96	4
	Brian Kavanagh at Rice, 9/21/96	4
	Brian Kavanagh vs. Colorado State 12/29/95	4
	Chad May vs. Iowa State, 11/5/94	4
	Paul Watson vs. Louisiana Tech, 10/1/88	4

Season

Rk	Player, Year	TDs
1.	Ell Roberson, 2003	24
	Michael Bishop, 1998	
	Jake Waters, 2014	
	Matt Miller, 1995	
5.	Josh Freeman, 2008	20
	Brian Kavanagh, 1996	20
7.	Jake Waters, 2013	18
	Josh Freeman, 2007	18
	Chad May, 1994	18
10.	Jonathan Beasley, 2000	

Career

uai	CCI	
Rk	Player, Years	TD
1.	Josh Freeman, 2006-08	4
2.	Jake Waters, 2013-14	4
3.	Ell Roberson, 2000-2003	3
4.	Michael Bishop, 1997-98	3
5.	Chad May, 1993-94	3
6.	Jonathan Beasley, 1996-97, 99-2000	3
7.	Collin Klein, 2010-12	3
8.	Lynn Dickey, 1968-70	2
9.	Brian Kavanagh, 1993-96	2
10.	Darrell Dickey, 1979-82	2


Consecutive Games with a Touchdown Pass

Season......11, Josh Freeman (2007), Chad May (1993) Career16, Josh Freeman (2006-08); Chad May (1993-94)

PASSING EFFICIENCY

Game (Min. 10 attempts)

Rk	Player vs./at Opponent, Date	Rating (C-A, Yds, TDs, INTs)
1.	Allen Webb vs. North Texas, 9/24/2005	300.87 (10-12, 256, 2, 1)
2.	Marc Dunn vs. LaMonroe, 9/7/2002	292.48 (7-10, 147, 3, 0)
3.	Jake Waters vs. West Virginia, 10/26/201	3281.02 (10-13, 198, 3, 0)
4.	Michael Bishop at No. Illinois, 9/6/97	274.22 (8-13, 172, 4, 0)
5.	Collin Klein at W. Virginia, 10/20/2012	266.82 (19-21, 323, 3, 0)



Season (Min. 100 attempts)

vvu	accompts)	
Rk	Player, Year	Rating (C-A, Yds, TDs, INTs)
1.	Michael Bishop, 1998	159.6 (164-295, 2,844, 23, 4)
2.	Matt Miller, 1995	157.3 (154-240, 2,059, 22, 11)
3.	Jake Waters, 2013	156.8 (159-260, 2,469, 18, 9)
4.	Jake Waters, 2014	154.8 (262-397, 3,501, 22, 7)
5.	Collin Klein, 2012	149.2 (197-304, 2,641, 16, 9)
6.	Allen Webb, 2005	145.8 (62-105, 850, 9, 5)
7.	Ell Roberson, 2003	143.2 (152-294, 2,545, 24, 12)
8.	Carson Coffman, 2010	143.1 (171-263, 2,060, 14, 7)
9.	Chad May, 1994	137.5 (200-337, 2,571, 18, 6)
10.	Josh Freeman, 2008	136.5 (224-382, 2,945, 20, 8)

Career (Min. 200 attempts)

Rk	Player, Years	Rating (C-A, Yds, TDs, INTs)
1.	Jake Waters, 2013-14	155.6 (421-657, 5,970, 40, 16)
2.	Matt Miller, 1994-95	152.6 (158-252, 2,096, 22, 11)
3.	Michael Bishop, 1997-98	147.6 (244-480, 4,401, 36, 12)
4.	Collin Klein, 2009-12	138.4 (370-604, 4,724, 30, 15)
5.	Brian Kavanagh, 1993-96	135.4 (205-348, 2,352, 25, 7)
6.	Carson Coffman, 2007-10	134.0 (270-426, 3,224, 17, 13)
7.	Jonathan Beasley, 1996-97, 99-2000	132.7 (259-544, 4,642, 33, 18)
8.	Chad May, 1993-94	131.9 (385-687, 5,253, 34, 16)
9.	Ell Roberson, 2000-03	128.3 (307-628, 5,099, 37, 26)
10.	Josh Freeman, 2006-08	.124.7 (680-1,151, 8,078, 44, 34)

LONGEST PASSES [SINCE 1969]

LV	MULDI I NOOLO [SINGL 1909]	
Rk	Quarterback to Receiver vs./at Opponent, Date	Yds
1.	Michael Bishop to Aaron Lockett vs. LaMonroe, 9/26/98	97*
2.	Jake Waters to Tyler Lockett vs. Oklahoma, 11/23/2013	90*
3.	Carl Straw to Greg Washington at Oklahoma, 10/15/88	89*
	Dan Manucci to Paul Coffman at Missouri, 10/22/1977	89*
5.	Jonathan Beasley to Quincy Morgan vs. Kansas, 10/9/99	88*
6.	Dan Manucci to Eugene Goodlow at Nebraska, 10/14/78	87*
7.	Dylan Meier to Tony Madison at Kansas, 10/9/2004	86*
8.	Gary Swim to John Williams vs. Oklahoma, 10/17/87	81*
9.	Allan Evridge to Jordy Nelson at Texas Tech, 10/15/2005	80*
	Paul Watson to David Brooks, vs. Louisiana Tech, 10/1/88	80*
11.	Jake Waters to Tramaine Thompson vs. TCU, 11/16/2013	79*
12.	Kody Cook to Deante Burton vs. West Virginia, 12/5/2015	77*
	Josh Freeman to Brandon Banks vs. Oklahoma, 10/25/2008	77*
14.	Lynn Dickey to Henry Hawthorne, vs. Colorado, 10/3/70	
15.	Joe Hubener to Curry Sexton, at TCU, 11/8/2014	74
	Jake Waters to Tyler Lockett vs. TCU, 11/16/2013	74*
	Josh Freeman to Jordy Nelson at Colorado, 11/4/2006	
	Jonathan Beasley to Chris Claybon at Colorado, 9/30/2000	74
	Tim Hanson to Tony Jordan at Iowa State, 11/15/86	74

* Denotes touchdown scored on play

ANNUAL PASSING LEADERS

	TUAL I ASSIITU	LLAVI	-11/3		
/ear	Name	Att	Cpl	Yds	TD
1948	Dana Atkins		28	363	3
					4
1949	Dana Atkins		44	626	
1950	Frank Hooper		46	709	3
1951	Lane Brown	96	36	500	2
1952	Carl Albacker	119	55	559	4
1953	Bob Dahnke	28	14	415	4
1954	Jim Logsdon		18	260	4
1955	Dick Corbin		14	156	1
1956	Dick Corbin		16	378	5
1957	Dick Corbin	61	24	287	1
1958	Les Krull	106	57	661	2
1959	John Solmes	114	49	585	3
1960	John Solmes		32	378	3
1961			13	234	2
	Larry Corrigan				
1962	Larry Corrigan		28	441	2
1963	Larry Corrigan	12/	58	634	3
1964	Ed Danieley	79	36	358	1
1965	Vic Castillo	159	60	734	2
1966	Vic Castillo		44	617	2
1967	Bill Nossek		111	1,220	3
				,	
1968	Lynn Dickey		125	1,569	8
1969	Lynn Dickey		196	2,476	14
1970	Lynn Dickey	364	180	2,163	7
1971	Dennis Morrison	333	157	1,780	8
1972	Dennis Morrison		136	1,596	9
1973	Steve Grogan		72	1,050	4
1974	Steve Grogan		67	834	6
1975	Joe Hatcher		34	432	2
1976	Wendell Henrikson	149	73	1,066	4
1977	Wendell Henrikson	163	72	882	3
1978	Dan Manucci	237	122	1,808	9
1979	Darrell Dickey		71	895	4
1980	Darrell Dickey		80	1,004	4
				,	
1981	Darrell Dickey		75	974	7
1982	Darrell Dickey	174	93	1,225	8
1983	Doug Bogue	119	61	851	5
1984	Stan Weber	114	58	602	3
1985	John Welch		55	659	4
1986	Randy Williams		88	1,069	4
				,	
1987	Gary Swim		115	1,304	8
1988	Carl Straw		191	1,947	9
1989	Carl Straw	192	101	1,095	3
1990	Carl Straw	277	153	2,156	7
1991	Paul Watson	304	172	2,312	10
1992	Jason Smargiasso		72	990	3
1993			185		
	Chad May			2,682	16
1994	Chad May		200	2,571	18
1995	Matt Miller		154	2,059	22
1996	Brian Kavanagh	284	167	1,893	20
1997	Michael Bishop	185	80	1,557	13
1998	Michael Bishop		164	2,844	23
1999	Jonathan Beasley		90	1,805	14
				,	
2000	Jonathan Beasley		156	2,636	17
2001	Ell Roberson	136	54	855	4
2002	Ell Roberson	175	91	1,580	7
2003	Ell Roberson	294	152	2,545	24
2004	Dylan Meier		127	1,436	9
2005	Allan Evridge		107	1,365	6
2006	Josh Freeman		140	1,780	6
2007	Josh Freeman		316	3,353	18
2008	Josh Freeman	382	224	2,945	20
2009	Grant Gregory	175	100	1,096	4
2010	Carson Coffman		171	2,060	14
2011	Collin Klein		161	1,918	13
2012	Collin Klein		197	,	
				2,641	16
2013	Jake Waters		159	2,469	18
2014	Jake Waters		262	3,501	22
2015	Joe Hubener	275	131	1,837	9

RECEPTIONS	-		A Victoria	Freshman 1. Kevin Lockett, 1993			50	Junior 1. Tyler Lockett, 2013	1.9
ame	100	787 BH	10.0	2. Aaron Lockett, 1998				Brandon Banks, 2008	
Rk Player vs./at Opponent, Date		Rec	Yds	3. Dominique Heath, 2015				3. Quincy Morgan, 1999	
1. Jordy Nelson vs. Missouri State, 9/15/2	2007		209	4. Eric Gallon, 1989				4. Kevin Lockett, 1995	7
Jordy Nelson at Fresno State, 11/24/20			165	5. Frank Hernandez, 1988			20	5. Michael Smith, 1990	7
3. Tyler Lockett at Baylor, 12/6/2014		14	158						
 Tyler Lockett vs. UCLA, 1/2/2015 			164	Career				Sophomore	
Tyler Lockett at Texas, 9/21/2013			237	Rk Player, Years		Rec	Yds	1. Michael Smith, 1989	
Michael Smith vs. Missouri, 10/21/89.			166	Tyler Lockett, 2011-14 Versin Lockett, 1002-00			3,710	Dave Jones, 1966 Mike Wallace, 1982	
7. Six Times			105	 Kevin Lockett, 1993-96 Jordy Nelson, 2005-07 			3,032 2,822	4. Tyler Lockett, 2012	
Last: Tyler Lockett vs. Texas Tech, 10/4	/2014	12	125	4. Michael Smith, 1988-91			2,457	5. Jordy Nelson, 2005	
D 01				5. Aaron Lockett, 1998-2001			2,400	3. Jointy Meison, 2003	
ame By Class				6. Mitch Running, 1992-95			1,821	Freshman	
enior			_	7. Curry Sexton, 2011-14			1,623	1. Aaron Lockett, 1998	c
Rk Player vs./at Opponent, Date	2007		Rec	8. Dave Jones, 1966-68			1,904	2. Kevin Lockett, 1993	
 Jordy Nelson vs. Missouri State, 9/15/2 				9. Chris Harper, 2010-12		123	1,734	3. Dominique Heath, 2015	3
Jordy Nelson at Fresno State, 11/24/20 3. Tyler Lockett at Baylor, 12/6/2014				Brandon Banks, 2008-09		123	1,754	4. Jermaine Moreira, 2003	
Tyler Lockett vs. UCLA, 1/2/2015								5. Winston Dimel, 2015	2
5. Four Times				Consecutive Team Games	with a Rece	ption			
Last: Tyler Lockett vs. Texas Tech, 10/4			2	Season			(2003)	Career	
2001. 1910. 2001.01. 10. 10.10. 1001., 10, 1	, 2011			Career				Rk Player, Years	Rec \
nior					,			1. Tyler Lockett, 2011-14	249 3,7
I. Tyler Lockett at Texas, 9/21/2013			13	DECEDIANC DED	~ A B 4 F			2. Kevin Lockett, 1993-96	
2. Tyler Lockett vs. Oklahoma, 11/23/201				RECEPTIONS PER	UAIVIE			3. Jordy Nelson, 2005-07	206 2,8
3. Greg Washington vs. Oklahoma State, 1	10/29/88		11	Season (Min. 8 Games)				4. Michael Smith, 1988-91	
1. Tyson Schwieger vs. Rice, 9/17/94				Rk Player, Year	Gms	Rec	Avg.	5. Aaron Lockett, 1998-2001	
Mitch Running at Nebraska, 10/21/95.			10	1. Jordy Nelson, 2007		122	10.17	6. Quincy Morgan, 1999-2000	
				2. Tyler Lockett, 2014		106	8.15	7. Dave Jones, 1966-68	. ,
phomore Mishael Smith vs. Missauri, 10/21/90			10	3. Tyler Lockett, 2013	12	81	6.75	8. Mitch Running, 1992-95 9. James Terry, 2002-03	
. Michael Smith vs. Missouri, 10/21/89.				4. Kevin Lockett, 1996		72	6.55	9. James Terry, 2002-03 10. Brandon Banks, 2008-09	
 Tyler Lockett at West Virginia, 10/20/20 Michael Smith at Oklahoma State, 10/1 				5. Michael Smith, 1989	11	70	6.36	10. DIGINUUL DAIKS, 2000-U3	123 I,
Michael Smith vs. Northern Illinois, 9/2								C 100 V D	
5. Many Times				Career (Min. 15 Games)				Season 100-Yard Receiving Games	
Last: Kevin Lockett at Kansas, 10/6/94				Rk Player, Years	Gms	Rec	Avg.	Rk Player, Year	I
East. Noviii Edonott at Namous, 10/0/07				1. Jordy Nelson, 2004-07	36	206	5.72	1. Tyler Lockett, 2014	
eshman				2. Tyler Lockett, 2011-14	47	249	5.30	Jordy Nelson, 2007	
L. Kevin Lockett at Oklahoma State, 11/2	0/93		8	3. Brandon Banks, 2008-09		123	5.12	S. Tyler Lockett, 2013 Curry Sexton, 2014	
Kevin Lockett at Nebraska, 10/16/93				4. Kevin Lockett, 1993-96		217	4.93	James Terry, 2003	
3. Kevin Lockett vs. New Mexico State, 9/	4/93		7	5. Mack Herron, 1968-69	19	90	4.74	Darnell McDonald, 1998	
Aaron Lockett at Baylor, 11/7/98								Quincy Morgan, 2000	
5. Many Times			6	YARDAGE				8. Quincy Morgan, 1999	
Last: Aaron Lockett vs. Nebraska, 11/1	4/98							Aaron Lockett, 1998	
				Game		_		Greg Washington, 1988	
eason				Rk Player vs./at Opponent, Date		Rec	Yds		
k Player, Year	Rec	Yds	TDs	1. Tyler Lockett vs. Oklahoma, 11/2			278	Career 100-Yard Receiving Games	
1. Jordy Nelson, 2007		1,606	11	Tyler Lockett at Texas, 9/21/2013 Iardy Nolean at Java State, 11/2			237 214	Rk Player, Years	
2. Tyler Lockett, 2014		1,515	11	 Jordy Nelson at Iowa State, 11/3/ Jordy Nelson vs. Missouri State, 9 			209	1. Tyler Lockett, 2011-14	
3. Tyler Lockett, 2013	81	1,262	11	5. Darnell McDonald vs. Syracuse, 1			209	2. Jordy Nelson, 2005-07	
Curry Sexton, 2014		1,059	5	6. Quincy Morgan vs. Nebraska, 11/			199	Quincy Morgan, 1999-2000	
5. Darnell McDonald, 1998 5. Kevin Lockett, 1996		1,092 882	9 6	7. Tyler Lockett at West Virginia, 11/			196	4. Kevin Lockett, 1993-96	
7. Michael Smith, 1989		816	2	Tyler Lockett at TCU, 11/8/2014			196	Michael Smith, 1988-91	
8. Greg Washington, 1988		928	9	9. Tyler Lockett at West Virginia, 10,			194	6. Darnell McDonald, 1997-98	
9. Brandon Banks, 2008		1.049	9	10. Quincy Morgan vs. Kansas, 10/9/			192	7. Curry Sexton, 2011-14	
). James Terry, 2003		1,232	13					Aaron Lockett, 1998-2001	
Quincy Morgan, 2000		1,166	14	Season				9. Brandon Banks, 2008-09	
, o, ,		,		Rk Player, Year	Rec	Yds	TDs	James Terry, 2002-03	
ason By Class				1. Jordy Nelson, 2007		1,606	11	Most Consequitive 100 Variat Carra	
ior				2. Tyler Lockett, 2014		1,515	11	Most Consecutive 100-Yard Games	0014 1 22 22
k Player, Year			Rec	3. Tyler Lockett, 2013		1,262	11	Season	
L. Jordy Nelson, 2007				4. James Terry, 2003	64	1,232	13		
2. Tyler Lockett, 2014				5. Quincy Morgan, 2000	64	1,166	14	3, Aaron Lockett (1	
3. Curry Sexton, 2014				6. Darnell McDonald, 1998	75	1,092	9		/13-10/6/20
I. Darnell McDonald, 1998				7. Curry Sexton, 2014		1,059	5		
5. Kevin Lockett, 1996				8. Brandon Banks, 2008		1,049	9	YARDS PER GAME	
				9. Quincy Morgan, 1999		1,007	9		
nior				10. Aaron Lockett, 1998		928	6	Season (Min. 8 Games)	V.1.
. Tyler Lockett, 2013				Greg Washington, 1988	69	928	9	Rk Player, Year Gms	Yds 1
2. Brandon Banks, 2008								,	1,606 13 1,515 11
B. Kevin Lockett, 1995				Season By Class				* * * * * * * * * * * * * * * * * * * *	1,515 11 1,262 10
I. Michael Smith, 1990				Senior					1,262 10
Dave Jones, 1967			46	Rk Player, Year			Yds		1,007
nhamara				1. Jordy Nelson, 2007					1,166
phomore Michael Smith, 1000			70	2. Tyler Lockett, 2014					1,049
. Michael Smith, 1989				3. James Terry, 2003				8. Greg Washington, 1988	928 8
				4. Quincy Morgan, 2000				·	1,232
			42	6 Darmall MaDanald 1000			1 000		,
Deon Murphy, 2007 Jordy Nelson, 2005 Tyler Lockett, 2012				5. Darnell McDonald, 1998			1,092	10. Curry Sexton, 2014	1,059 8
			44	5. Darrien McDonaid, 1998			1,092	10. Curry Sexton, 201413	1,059 {

Career (Min. 15 Games)			Career			154 8	Gerald Alphin	Missouri	10/26/85
Rk Player, Years Gms	Yds	Avg.	Rk Player, Years		TDs	153 7	Brandon Banks	Louisville	9/17/2008
1. Quincy Morgan, 1999-200024	2,173	90.5	1. Tyler Lockett, 2011-14		29	150 8	Dick Johnson	Tulsa	11/19/49
2. Tyler Lockett, 2011-1447	3,710	78.9	2. Kevin Lockett, 1993-96						
3. Jordy Nelson, 2005-07	2,822	78.4	3. Quincy Morgan, 1999-2000			100-	YARD RECEI	VING GAMES	S [127]
4. Brandon Banks, 2008-09	1,754 3,032	73.1 68.9	 Jordy Nelson, 2005-07 James Terry, 2002-03 			Yds Red	Name .	Opponent	Date
6. Darnell McDonald, 1997-98	1,533	66.7	6. Darnell McDonald, 1997-98			146 3	George Williams	Oklahoma State	10/23/99
7. James Terry, 2002-0327	1,793	66.4	7. Aaron Lockett 1998-2001			146 8 146 7	Greg Washington Mike Wallace	Oklahoma Oklahoma State	10/15/88 11/14/81
8. Mack Herron, 1968-6919	1,244	65.5	8. Chris Harper, 2010-12			146 /	Brandon Banks	Oklahoma	10/25/2008
9. Dave Jones, 1966-6830	1,904	63.5	Andre Coleman, 1990-93			145 7	Quincy Morgan	Tennessee	1/1/2001
10. Michael Smith, 1998-9142	2,457	58.5	 Deon Murphy, 2007-08 Michael Smith, 1988-91 			145 10		Louisiana Tech	10/1/88
VIDDA DED DEGENIA			Wildiadi Sililui, 1300-31		11	144 8 144 6	Andre Coleman Henry Childs	Wyoming Missouri	12/29/93 10/30/71
YARDS PER RECEPTION			04DEED 1 000 V	ADD DEALL	/FDC	144 0	Quincy Morgan	Ball State	9/16/2000
Game (Min. 3 Receptions)			<u>CAREER 1,000-Y</u>	AKD KELEIV		143 8	Kevin Lockett	Nebraska	10/16/93
Rk Player vs./at Opponent, Date Rec	Yds	Avg.	Rk Player, Years		Yds	143 5	Charles Collins	Missouri	11/1/69
1. George Williams at Oklahoma St., 10/23/99 3	146	48.67	 Tyler Lockett, 2011-14 Kevin Lockett, 1993-96 			142 5 141 9	Gerald Benton Curry Sexton	Missouri Kansas	11/14/92 11/30/2014
2. Gerald Alphin vs. Missouri, 10/20/84	130 156	43.33 39.00	3. Jordy Nelson, 2005-07			141 4	Quincy Morgan	UTEP	9/18/99
3. Eugene Goodlow at Nebraska, 10/14/784	100	39.00	4. Michael Smith, 1988-91		2,457	141 9	Sonny Yarnell	Kentucky	9/19/70
Como (Nia E Danastina)			5. Aaron Lockett, 1998-2001		,	140 7 139 8	Kevin Lockett Andre Coleman	Indiana State Nebraska	9/7/96 10/16/93
Game (Min. 5 Receptions) 1. Quincy Morgan vs. Kansas, 10/9/995	192	38.40	6. Quincy Morgan, 1999-2000			138 8	James Terry	Baylor	11/1/2003
2. Aaron Lockett vs. Oklahoma State, 10/17/985	167	33.40	 Dave Jones, 1966-68 Mitch Running, 1992-95 			138 6	Henry Hawthorne	Oklahoma	10/24/70
3. Aaron Lockett vs. LaMonroe, 9/26/98 6	188	31.33	9. James Terry, 2002-03			137 10		Kansas	10/6/2007
Dave Jones vs. Nebraska, 10/15/666	188	31.33	10. Brandon Banks, 2008-09		1,754	137 6 137 10	Quincy Morgan Tyson Schwieger	Iowa State Rice	11/4/2000 9/17/94
			11. Chris Harper, 2010-12			137 10	Frank Hernandez	Western Illinois	9/8/90
Season (Min. 20 Receptions)			12. Tramaine Thompson, 2010-			136 6	Tyler Lockett	Iowa State	9/6/2014
Rk Player, Year Rec	Yds	Avg.	 Curry Sexton, 2011-14 Jermaine Moreira, 2003-06 			136 6	Kevin Lockett	Colorado	10/23/92
1. Eugene Goodlow, 1978	547	27.35	15. Andre Coleman, 1990-93			136 8 135 5	Michael Smith Deante Burton	Northern Illinois	9/22/90
Quincy Morgan, 1999	1,007 928	23.98 21.09	16. Mike Wallace, 1981-84		,	135 7	Kevin Lockett	West Virginia BYU	12/5/2015 1/1/97
4. Darnell McDonald, 199721	441	21.00	17. Darnell McDonald, 1997-98		1,533	134 4	Chris Harper	Texas A&M	11/12/2011
5. Dave Jones, 196635	721	20.60	18. Frank Hernandez, 1988-91.		,	133 9	Aubrey Quarles	Missouri	11/13/2010
			 Charlie Green, 1976-78 Henry Childs, 1971-73 			131 6 131 6	Kyle Klein	Texas Tech	11/14/2015
Season (Min. 30 Receptions)			21. Mack Herron, 1968-69			130 3	Aubrey Quarles Gerald Alphin	Baylor Missouri	10/23/2010 10/20/84
1. Quincy Morgan, 199942	1,007	23.98	22. Jeron Mastrud, 2006-09			130 6	Mike Wallace	Wyoming	10/24/83
2. Aaron Lockett, 1998	928	21.09	23. Deon Murphy, 2007-08			129 9	Henry Childs	Iowa State	10/21/72
3. Dave Jones, 1966	721 1,232	20.60 19.25	24. Russ Campbell, 1988-91			128 9 128 8	Curry Sexton Brandon Banks	Texas Tech Missouri	10/4/2014 11/14/2009
5. Charlie Green, 1977	634	19.21	 John Liebe, 1976-77, 1979- Yamon Figurs, 2004-06 		,	128 4	Quincy Morgan	Louisiana Tech	9/2/2000
,			27. Tyson Schwieger, 1992-95.			127 6	Brandon Banks	Louisiana	9/27/2008
Career (Min. 50 Receptions)			28. John Goerger, 1970-72			126 5	Brandon Clark	Oklahoma	9/29/2001
Rk Player, Years Rec	Yds	Avg.				126 6 126 5	Mitch Running Mike Creed	Colorado State Missouri	12/29/95 10/31/70
1. Quincy Morgan, 1999-2000106	2,173	20.50	200-YARD RECE	IVING CAME	C 151	125 12		Texas Tech	10/4/2014
2. James Terry, 2002-0392	1,793	19.49	Yds Rec Name	Opponent	Date	125 9	Jordy Nelson	Nebraska	11/10/2007
3. Charlie Green, 1976-78	1,441 2,400	17.79 17.52	278 12 Tyler Lockett	Oklahoma	11/23/2013	124 5	Darnell McDonald	Purdue	12/29/98
5. Russ Campbell, 1989-91	1,150	17.16	237 13 Tyler Lockett	Texas	9/21/2013	123 8 123 11	Tyler Lockett Chris Harper	TCU Baylor	11/16/2013 11/17/2012
6. Mike Wallace, 1981-8492	1,549	16.84	214 14 Jordy Nelson	Iowa State	11/3/2007	123 6		Texas	11/11/2006
7. John Liebe, 1976-77, 1979-8069		16.65	209 15 Jordy Nelson 206 7 Darnell McDonald	Missouri State Syracuse	9/15/2007 12/31/97	123 5	Quincy Morgan	Oklahoma	10/14/2000
8. Andre Coleman, 1990-93	1,556 1,533	16.38	200 , Barron mobiliara	0).40400	12,01,01	123 8 121 11	Michael Smith	Kansas Auburn	10/27/90
9. Darnell McDonald, 1997-98	803	15.97 15.75	150 VADD DECE	IVING CAME	C 1001	121 11	Curry Sexton Mitch Running	lowa State	9/18/2014 11/11/95
			150-YARD RECE			121 5	Charlie Green	Auburn	9/16/78
TOUCHDOWNS			Yds Rec Name 199 7 Quincy Morgan	Opponent Nebraska	Date 11/11/2000	120 8	James Terry	UMass	9/13/2003
TOUCHDOWNS			196 10 Tyler Lockett	West Virginia	11/20/2014	120 6 120 8	Aaron Lockett Darnell McDonald	Louisiana Tech Louisiana-Monroe	11/17/2001 9/26/98
Game			196 11 Tyler Lockett	TCU	11/8/2014	119 9	Tyler Lockett	Kansas	11/30/2014
Rk Player vs./at Opponent, Date		TDs	194 9 Tyler Lockett 192 5 Quincy Morgan	West Virginia Kansas	10/20/2012 10/9/99	119 6	James Terry	Oklahoma State	10/11/2003
 Tyler Lockett vs. Michigan, 12/28/2013			188 6 Aaron Lockett	Louisiana-Monroe	9/26/98	119 6 119 8	Aaron Lockett John Goerger	Texas A&M Colorado	10/28/2000 10/7/72
Tyler Lockett vs. Oklaholila, 11/23/2013			188 6 Dave Jones	Nebraska	10/15/66	119 8	Andre Coleman	UNLV	9/25/93
Jordy Nelson at Oklahoma State, 10/20/2007			183 12 Darnell McDonald	Nebraska	11/14/98	117 5	Jordy Nelson	Colorado	11/4/2006
James Terry vs. Baylor, 11/1/2003			179 7 Michael Smith 176 11 Ernie Pierce	New Mexico Oklahoma	9/29/90 10/25/2008	117 6	Aaron Lockett	Nebraska	11/14/98
Quincy Morgan vs. Ball State, 9/16/2000			176 12 Jordy Nelson	Oklahoma State	10/20/2007	117 8 117 7	Kevin Lockett Dan Hughes	Oklahoma Texas Tech	11/4/95 10/6/86
Darnell McDonald vs. Syracuse, 12/31/97 Jimmy Dean at Rice, 9/21/96			175 6 James Terry	Nebraska	11/15/2003	116 10		Michigan	12/28/2013
Michael Smith at Iowa State, 11/9/91			174 12 Michael Smith 172 10 Michael Smith	Washington	9/28/91	116 7	Brandon Banks	Iowa State	11/22/2008
John Williams vs. Austin Peay, 9/5/87		3	172 10 Michael Shilli 171 12 Mack Herron	Nebraska Colorado	10/19/91 11/22/69	116 12		Texas	9/29/2007
			169 8 Russ Campbell	Oklahoma State	11/23/91	116 4 116 3	James Terry Quincy Morgan	California Nebraska	8/23/2003 11/13/99
Season			168 11 Kevin Lockett	Kansas	11/9/96	116 9	Kevin Lockett	Northern Illinois	9/30/95
Rk Player, Year		TDs	167 5 Aaron Lockett 166 13 Michael Smith	Oklahoma State Missouri	10/17/98 10/21/89	115 7	Dave Jones	Kansas	11/16/68
Quincy Morgan, 2000 James Terry, 2003			165 15 Jordy Nelson	Fresno State	11/24/2007	114 4	Curry Sexton	TCU Colorado	11/8/2014
Kevin Lockett, 1995			164 13 Tyler Lockett	UCLA	1/2/2015	114 5 114 4	Aubrey Quarles Tony Madison	Colorado Kansas	11/20/2010 10/9/2004
4. Tyler Lockett, 2014			159 9 Curry Sexton	Oklahoma State	11/1/2014	114 9	Michael Smith	Oklahoma State	10/14/89
Tyler Lockett, 2013		11	159 11 Darnell McDonald 158 14 Tyler Lockett	Texas Baylor	9/19/98 12/6/2014	114 5	Charlie Green	Air Force	10/30/78
Jordy Nelson, 2007			157 7 Aaron Lockett	Baylor	11/7/98	113 7 113 7	Tyler Lockett Davin Dennis	North Dakota State Ohio State	8/30/2013 1/2/2004
7. Brandon Banks, 2008			157 12 Kevin Lockett	Oklahoma	10/26/96	113 /	Charlie Green	Colorado	1/2/2004
Quincy Morgan, 1999 Darnell McDonald, 1998			157 11 Greg Washington	Oklahoma State	10/29/88	112 6	Curry Sexton	West Virginia	10/26/2013
Greg Washington, 1988			156 9 Brandon Banks 156 4 Eugene Goodlow	Oklahoma Nebraska	10/31/2009 10/14/78	112 7	Jermaine Moreira	Colorado	11/13/2004
			156 6 Dave Jones	lowa State	11/12/66	112 4 112 3	James Terry Andre Coleman	McNeese State Missouri	9/6/2003 11/13/93
						112 0	and o oddinan	mioouii	11/10/00

				CALL CALL				
111 8 Tyler Lockett	West Virginia	10/26/2013		er Lockett		2000	Quincy Morgan	
111 8 Tyler Lockett	Louisiana	9/7/2013		vs. TCU, 11/16/2013		2001	Aaron Lockett	
111 8 Darnell McDo		10/24/98		vs. Oklahoma, 11/23/2013	278	2002	Taco Wallace	
111 5 Greg Washing		11/19/88		rey Quarles		2003	James Terry	
111 6 Mike Wallace 111 8 Mike Creed	Oklahoma Kansas	11/6/82 10/3/70		at Missouri, 11/13/2010		2004 2005	Jermaine Moreira Jordy Nelson	
110 5 Tyler Lockett	Kansas	10/22/2011		at Colorado, 11/20/2010	114	2005	Jordy Nelson	
110 10 Mitch Running		10/21/95		ndon Banks		2007	Jordy Nelson	
110 8 Michael Smith		9/30/89		at Louisville, 9/17/2008		2008	Brandon Banks	
110 5 Charlie Green	Mississippi State	10/1/77		vs. Louisiana, 9/27/2008	127	2009	Brandon Banks	
108 6 Tramaine Tho				es Terry	107	2010	Aubrey Quarles	
108 8 Kevin Lockett	Oklahoma State	11/20/93		vs. McNeese State, 9/6/2003		2011	Chris Harper	
107 3 Jordy Nelson	Oklahoma	10/1/2005		vs. Massachusetts, 9/13/2003	199	2012	Chris Harper	58
107 5 Aaron Lockett	Kansas	10/31/98		ncy Morgan	127	2013	Tyler Lockett	81
107 5 Michael Smith		9/8/90		vs. vs. Iowa State, 11/4/2000vs. vs. Nebraska, 11/11/2000		2014	Tyler Lockett	
106 5 Deon Murphy	Nebraska	11/10/2007		vs. vs. nebraska, 11/11/2000nell McDonald	133	2015	Deante Burton	38
106 4 Yamon Figurs	Kansas	10/9/2004		vs. Texas A&M, 12/5/98	140			
106 3 Darnell McDo		11/8/97		vs. Purdue, 12/29/98		A N N	IUAL YARDAGE LE	VUEDC
106 5 Ron Brown 106 9 Mack Herron	Iowa State Iowa State	11/5/94 10/18/69		nell McDonald	124			ADLINO Yds
105 8 Jordy Nelson	Baylor	10/27/2007		vs. Texas, 9/19/98	159	Year 1948	Player Lyle Koontz	
105 8 John Goerger	Oklahoma State	11/11/72		vs. Louisiana-Monroe, 9/26/98		1949	Glenn Channell	
105 3 Gene Keady	Iowa State	11/17/56		in Lockett		1950	Dick Johnson	
104 10 Curry Sexton	UCLA	1/2/2015		vs. Oklahoma, 10/26/96	157	1951	Francis Starns	
104 7 Daniel Gonzal		10/27/2007		vs. Kansas, 11/9/96		1952	Joe Rainman	
104 8 Quincy Morga		12/29/99		hael Smith		1953	Veryl Switzer	
103 8 Tyler Lockett	Texas	10/25/2014		vs. Northern Illinois, 9/22/90	136	1954	Corky Taylor	
103 3 Gerald Bentor		9/19/92		vs. New Mexico, 9/29/90		1955	Don Zadnik	
103 5 Dave Jones	Cincinnati	10/22/66		hael Smith		1956	Gene Keady	
103 6 Henry Howard		10/9/65		vs. Oklahoma State, 10/14/89	114	1957	Jim Luzinski	
102 5 Tramaine Tho	•	9/15/2012		vs. Missouri, 10/21/89		1958	Cedric Price	
102 3 Gerald Alphin 102 6 Darrel Wild	lowa State	11/16/85	2 – Dav			1959	Dale Evans	
102 6 Darrel Wild 102 4 Fred Merrill	Oklahoma State Oklahoma	11/5/83 10/23/71		vs. Nebraska, 10/15/66	188	1960	Dale Evans	
102 4 Fred Weifill 101 4 Yamon Figurs	Baylor	9/30/2006		vs. Cincinnati, 10/22/66	103	1961 1962	Spencer Puls	
101 4 Jermaine Mor		10/22/2005				1963	Jack King Ralph McFillen	
101 4 Taco Wallace	Oklahoma State	10/12/2002	ANIA	IIIAI DECEDTION I FADEDO	•	1964	Larry Condit	
101 3 Mike Wallace	South Dakota	9/18/82	ANN	<u>IUAL RECEPTION LEADERS</u>		1965	Rick Balducci	
101 3 Don Zadenick	Marquette	11/10/56	Year	Player	Rec	1966	Dave Jones	
100 4 Russ Campbe	ll Oklahoma	11/2/91	1948	Dick Johnson		1967	Dave Jones	
100 9 Greg Washing		9/10/88	1949 1950	Hi Faubion Dick Johnson		1968	Dave Jones	622
100 4 Arthur Strozie		11/4/67	1951	Ted Maupin		1969	Mack Herron	
100 6 John Tuttle	Iowa State	10/19/74	1952	Jack McShulskis		1970	Henry Hawthorne	
			1953	Veryl Switzer		1971	Henry Childs	
DOUBLE 100	-YARD GAMES 1	[13]	1954	Corky Taylor		1972 1973	John Goerger Henry Childs	
	/Ernie Pierce (176) vs. Oklaho		1955	Don Zadnik	9	1974	John Tuttle	
	ett (196)/Curry Sexton (114) at	, , ,	1956	Gene Keady		1975	Stan Ross	
	188)/Darnell McDonald (120) v		1957	Ralph Pfeifer		1976	Manzy King	
	I (183)/Aaron Lockett (117) vs.		1958	Joe Vader		1977	Charlie Green	
)/Andre Coleman (139) at Neb		1959 1960	Dale Evans		1978	Charlie Green	
268Tyler Locket	t (164)/Curry Sexton (104) vs.	UCLA, 1/2/2015	1961	Spencer Puls		1979	John Liebe	
260 Curry Sexton (1-	11)/Tyler Lockett (119) vs. Kans	sas, 11/30/2014	1962	Jack King		1980	John Liebe	
253 Curry Sexton (128)/Tyler Lockett (125) vs. Texas [*]	Tech, 10/4/2014	1963	Ralph McFillen	29	1981 1982	Ernie Coleman Mike Wallace	693
	37)/Michael Smith (107) vs. W		1964	Jerry Condit	10	1983	Mike Wallace	
	Tyler Lockett (111) vs. W. Virgi		1965	Two with		1984	Gerald Alphin	
	amaine Thompson (108) vs. N. Da		1966	Dave Jones		1985	Gerald Alphin	
	14)/Yamon Figurs (106) at Kar		1967	Dave Jones		1986	Dan Hughes	
209Jordy Nelson (105	/Daniel Gonzalez (104) vs. Bay	ylor, 10/2//2007	1968	Dave Jones		1987	Kent Dean	481
			1969 1970	Mack HerronMike Montgomery		1988	Greg Washington	
CONSECUTIV	E 100-YARD GA	AMES	1971	Henry Childs		1989	Michael Smith	
5 – Tyler Lockett	- TOO INITE OF		1972	John Goerger		1990 1991	Michael Smith	
		196	1973	Henry Childs		1991	Michael Smith Gerald Benton	
	/20/2014		1974	John Tuttle		1993	Kevin Lockett	
	2014		1975	Stan Ross		1994	Kevin Lockett	
	4		1976	Manzy King		1995	Kevin Lockett	
	5		1977	Charlie Green		1996	Kevin Lockett	882
4 – Jordy Nelson			1978	Charlie Green		1997	Darnell McDonald	441
•	10/20/2007	176	1979 1980	John Liebe		1998	Darnell McDonald	,
	007		1981	Ernie Coleman		1999	Quincy Morgan	
	/2007		1982	Mike Wallace		2000	Quincy Morgan	
, ,	/2007	125	1983	Mike Wallace		2001 2002	Aaron Lockett Taco Wallace	
3 – Jordy Nelson	0 (15 (0007		1984	Eric Bailey		2002	James Terry	
	9/15/2007		1985	Gerald Alphin		2003	Yamon Figurs	
	7		1986	Dan Hughes		2005	Jordy Nelson	
, , ,	007	13/	1987	Kent Dean		2006	Jordy Nelson	547
3 – Aaron Lockett	0.0	107	1988 1989	Greg Washington		2007	Jordy Nelson	
	98		1989	Michael Smith		2008	Brandon Banks	
	4/98		1991	Michael Smith		2009	Brandon Banks	
2 – Curry Sexton	7/ 30	11/	1992	Gerald Benton		2010	Aubrey Quarles	
	, 11/1/2014	159	1993	Kevin Lockett		2011 2012	Chris Harper	
	5, 11/1/2014		1994	Tyson Schwieger		2012	Chris Harper Tyler Lockett	
2 – Tyler Lockett			1995	Kevin Lockett		2013	Tyler Lockett	
	tate, 8/30/2013	113	1996	Kevin Lockett		2015	Deante Burton	
	2013		1997	Darnell McDonald		-		
, , , , ,			1998	Darnell McDonald	/5			

Pass

ZhY

Yds

Total

8,421

7,917

7.209

5,779

5.715

5.607

5.119

4,979

YPG

306.5

299.3

279.1

276.1

YPG

260.2

248 5

240 6

222.3

TDs

34

..31

24

..23

TDs

87

59

48

.33

32

Tot

610

681

730

504

439

585

529

272

557

468

618

612

120

252

12

76

709

500

559

27

n

216

661

585

378

n

Fewest Yards Per Game Career TEAM 132.9 (1961 - 10 games) Rk Player, Years Rush Josh Freeman, 2006-08...343 8.078 **PLAYS** Ell Roberson, 2000-03..... 2818 5,099 YARDS PER PLAY Collin Klein, 2009-12..... ... 2.485 4.724 Game Jake Waters, 2013-14..... 5,970 Rk Opponent, Date Plays Lynn Dickey, 1968-70 -429 6,208 Rk Year Plays 1. vs. Kansas, 10/3/70... Yds100 Michael Bishop, 1997-98......1,314 4,401 1. 1998 887 5,741 6.47 2. vs. Oklahoma, 10/23/71..... Jonathan Beasley, 1996-97, 99-2000 965 4.642 3. vs. Northern Illinois, 9/30/95..... 2013828 5,235 6.32 96 Carl Straw, 1987-90.....-104 5.223 2002 5.499 4. vs. BYU, 9/25/7194 Darren Sproles, 2001-04... 4.979 4. 2003 6,615 6.25 vs. Tulsa. 9/22/73... 93 10. Chad May, 1993-94 -362 5. 2012 841 5 218 6 20 vs. Iowa State, 10/18/69......93 7. vs. Mississippi State, 10/1/77......92 6. 891 2014 5.481 6.15 7. 2007 861 5.018 5.83 at Baylor, 9/20/69 YARDS PER GAME 2010. 847 at Colorado, 11/19/8391 4,924 5.81 9 2008 833 4 825 5 79 vs. South Dakota, 9/18/82..... 91 10 2000 Rk Player, Year Gms at Colorado 11/22/69 Jake Waters, 2014... 13 3 985 Michael Bishop, 1998......12 Fewest Yards Per Play 3,592 Season 3. Josh Freeman, 200812 3,349 Rk Year **Plays** Josh Freeman, 2007 3.313 2003 .1,059 Collin Klein 2012 3 561 **OFFENSIVE TOUCHDOWNS** 3. 2011 896 Career 4 1971 894 Season Rk Player, Years Gms 2014 5. 891 Rk Year TDs 1. Jake Waters, 2013-14....26 6,766 6. 1998 ..887 2003 .73 2. Michael Bishop, 1997-98.......23 5 715 2002 .67 8. 2015 8 421 3. 1998 4. Chad May, 1993-9422 4,891 9 2007 861 2000 5. Ell Roberson, 2000-03....... 7.917 10. 2001 2012 Fewest Plays TDS RESPONSIBLE FOR **INDIVIDUAL** Game Rk Player vs. /at Opponent, Date PLAYS [COMBINED RUSHES, PASS ATT., REC. AND RETURNS] Collin Klein at West Virginia, 10/20/2012......7 (4r/3p) YARDS Collin Klein vs. Texas A&M, 11/12/2011......6 (5r/1p) Game 67, Collin Klein at Baylor (11/17/2012)/at Okla. St. (11/5/2011) 67, Ell Roberson vs. Ohio State, 1/2/2004 Game Rk Opponent, Date Yards Season 1. vs. North Texas, 9/24/2005...... 658 1,232, Ell Roberson (2000-03) vs. Bowling Green, 9/27/97 638 Rk Player, Year Collin Klein, 2011 3. vs. Louisiana-Monroe, 9/26/98 607 Collin Klein, 2012 4. vs. Akron, 9/23/95 **YARDAGE** 590 Ell Roberson, 2003 5. vs. Iowa State, 11/4/2000..... 583 Michael Bishop, 1998..... vs. South Dakota, 9/18/82..... Rk Player vs./at Opponent, Date Yds Josh Freeman, 2008... vs. Inwa State 10/24/98 573 Josh Freeman vs. Oklahoma, 10/25/2008..... Jonathan Beasley, 2000...... 8. at Kansas, 10/31/98..... ..501566 (23 rushing, 478 passing) Jake Waters, 2014 vs. Indiana State, 9/7/96..... 565 Michael Bishop vs. Louisiana-Monroe, 9/26/98......475 8. Matt Miller, 1995...... 30 at Nebraska. 10/16/93..... 565 (34 rushing 441 nassing) 9. Jake Waters, 2013.... Chad May at Nebraska, 10/16/93......461 10. Three Times..... Season Last: Carson Coffman, 2010 (-28 rushing, 489 passing) Rk Year **Yards** Michael Bishop vs. Nebraska, 11/14/98..... 2003. ..6.615 (140 rushing, 306 passing) Career Michael Bishop vs. Texas A&M, 12/5/98......442 ..5.741 Rk Player, Year 3. 2002 5 499 (101 rushing, 341 passing) Collin Klein, 2009-12.... 4 2014 5 481 Jake Waters at West Virginia, 11/20/2014..... Ell Roberson, 2000-03..... 5 2000 5 330 (13 rushing, 400 passing) 3. Josh Freeman, 2006-08... 6. 20135.235 Lynn Dickey at Missouri, 11/1/69..... Jonathan Beasley, 1996-97, 1999-2000..... 2012 (17 rushing, 394 passing) Michael Bishop, 1997-98 8. 2007 5.018 Josh Freeman at Oklahoma State, 10/20/2007403 Jake Waters, 2013-14...... 20104.924 (404 passing, -1 rushing) 10 2008 Darren Sproles, 2001-04 Ell Roberson at Nebraska, 11/15/2003..... Chad may, 1993-94 (90 rushing, 313 passing) Lynn Dickey, 1968-70 Jake Waters vs. Texas Tech, 10/4/2014..... Three Times (105 rushing, 290 passing) Last: Daniel Thomas, 2009-10 Lynn Dickey at Colorado, 11/22/69..... (-44 rushing, 439 passing) ANNUAL LEADERS YARDS PER GAME Season Rush Name Pass Year Season 1948 Gerald Hackney... Rk Player, Year Rush Pass 598 Total 1949 Hi Faubion Rk Year Gms Yds Jake Waters, 2014...484 3.501 3.985 1950 Frank Hooper 21 5.741 Michael Bishop, 1998......748 2,844 3,592 1. 1998 478.4 1951 Lane Brown 2. 2003 15 6,615 441 0 2.641 3.561 Carl Albacker 1952 -120 5.499 423.0 2.545 3.520 Veryl Switzer..... 1953 ..558 5,481 2 945 3 349 4. 2014 13 421.6 Corky Taylor 1954 529 Josh Freeman, 2007-40 5. 2007 ...12 5,018 418.2 3.353 3.313 Doug Roether..... 1955 ..272 5,330 Jonathan Beasley, 2000......499 2,636 3,135 2000 13 410.0 Keith Wilson..... 1956 341 2013 13 5 235 402 7 1.918 3.059 Ralph Pfeifer..... 1957 468 4,825 402.1 Jake Waters, 2013......312 2 469 2,781

1995

2012

9

4 419

5,218

11

401 7

401.4

.. -43

27

102

1958

1959

1960

1961

1962

1 580

Les Krull

John Solmos.....

John Solmos

Joel Searles....

Larry Corrigan ..

1963	Larry Corrigan	634	215	849
1964	Jerry Condit	450	0	450
1965	Vic Castillo	47	734	687
1966	Cornelius Davis	1,028	0	1,028
1967	Bill Nossek	395	1,220	825
1968	Lynn Dickey	154	1,569	1,415
1969	Lynn Dickey	120	2,476	2,356
1970	Lynn Dickey	155	2,163	2,008
1971	Dennis Morrison	53	1,780	1,833
1972	Dennis Morrison	50	1,596	1,546
1973	Steve Grogan	372	1.050	1,422
1974	Steve Grogan	214	834	1,048
1975	Joe Hatcher	46	432	478
1976	Wendell Henrikson		1.066	924
1977	Wendell Henrikson		882	785
1978	Dan Manucci		1,808	1,804
1979	Darrell Dickey		895	920
1980	Darrell Dickey		1.004	1,112
1981	Darrell Dickey		974	1,220
1982	Darrell Dickey		1,225	1,274
1983	Stan Weber		672	951
1984	Stan Weber		602	1.008
1985	John Welch		659	574
1986	Randy Williams		1,069	1,041
1987	Gary Swim		1,304	1,188
1988	Carl Straw		1,947	1,753
1989	Carl Straw		1,095	1,733
1990	Carl Straw		2.156	2.201
1991	Paul Watson		2,130	2,201
1992	Jason Smargiasso		990	992
1993	•		2.682	
1993	Chad May Chad May		2,062	2,492 2.399
1994			,	,
	Matt Miller		2,059	2,368
1996	Brian Kavanagh		1,893	1,723
1997	Michael Bishop		1,557	2,123
1998	Michael Bishop		2,844	3,592
1999	Jonathan Beasley		1,805	2,032
2000	Jonathan Beasley		2,636	3,135
2001	Ell Roberson		855	1,498
2002	Ell Roberson	,	1,580	2,612
2003	Ell Roberson		2,545	3,520
2004	Dylan Meier		1,436	1,668
2005	Allan Evridge		1365	1,568
2006	Josh Freeman		1780	1,759
2007	Josh Freeman		3,353	3,313
2008	Josh Freeman		2,945	3,349
2009	Grant Gregory		1,096	1,404
2010	Carson Coffman		2,060	2,217
2011	Collin Klein	, .	1,918	3,059
2012	Collin Klein		2,641	3,561
2013	Jake Waters		2,469	2,781
2014	Jake Waters		3,501	3,985
2015	Joe Hubener	613	1,837	2,450

ALL-PURPOSE YARDAGE

Most Yards Per Play	
Game (min. 10 plays)27.0	, Andre Coleman vs. Missouri, 11/13/93
	(10 plays, 270 yards)
Season (min. 50 plays)	22.0, Eugene Goodlow, 1978
	(55 plays, 1,208 yards)
Career (min. 175 plays)	18.2, Andre Coleman, 1990-93
	(189 plays, 3,443 yards)

YARDS PER GAME

265	ISON			
Rk	Player, Year Gm	S	Yds	YPG
1.	Darren Sproles, 20041	1	2,067	187.9
2.	Darren Sproles, 20031	5	2,735	182.3
3.	Tyler Lockett, 2014 1	3	2,296	176.6
4.	Brandon Banks, 20091	2	2,097	174.8
5.	Mack Herron, 1969	9	1,547	171.9

Car	eer			
Rk	Player, Years	Gms	Yds	YPG
1.	Mack Herron, 1968-69	19	3,150	165.8
2.	Brandon Banks, 2008-09	24	3,828	159.5
3.	Darren Sproles, 2001-04	45	6,812	151.4
4.	Tyler Lockett, 2011-14	47	6,586	140.1
5.	Daniel Thomas, 2009-10	25	3,303	132.1

AL	L-PURPOSE YARDAGE					
Gai	mα					
	Player vs./at Opponent, Date	Rush	Rec	PRet	KRet	Total
	Tyler Lockett vs. Oklahoma, 11/23/2013		278	Pret ()	162	440
	Darren Sproles vs. Louisiana, 9/18/2004		6	25	28	351
۷.	Brandon Banks at Oklahoma, 10/31/2009		156	0	195	351
1	Darren Sproles vs. Oklahoma, 12/6/2003		136	-1	23	345
	Tyler Lockett at Texas, 9/21/2013		237	-1	96	333
5.			196	66	59	321
0.	Tyler Lockett at West Virginia, 11/20/2014 Mack Herron at Colorado, 11/22/69		171	27	102	321
0			32	6	193	315
	Tyler Lockett at Oklahoma State, 11/5/2011		32 7	20	193	308
9.			90	20 29	183	303
10.	Brandon Banks vs. Tennessee Tech, 9/26/2009	I	90	29	183	303
C						
	ason		_		VD .	
	Player, Year	Rush	Rec	PRet	KRet	Total
1.			287	190	272	2,735
	Tyler Lockett, 2014		1,515	402	362	2,296
	Brandon Banks, 2009		705	115	1127	2,097
4.			223	34	492	2,067
	Jordy Nelson, 2007		1,606	264	0	1,863
	Tyler Lockett, 2013		1,262	4	583	1,859
7.	the state of the s		99	154	82	1,800
8.			171	0	0	1,756
9.			1,049	58	498	1,731
10.	Henry Hawthorne, 1970	399	501	116	632	1,648
_						
Cai	reer					
Rk	Player, Years	Rush	Rec	PRet	KRet	Total
1.			609	378	846	6,812
	Tyler Lockett, 2011-14		3,710	488	2,196	6,586
3.	Aaron Lockett, 1998-01	69	2,400	845	709	4,023
4.	Brandon Banks, 2008-09	236	1,754	213	1,625	3,828
5.	John Hubert, 2010-13	2,993	415	0	186	3,594
6.			1,556	362	1,458	3,443
7.	Daniel Thomas, 2009-10	2,850	428	0	25	3,303
8.	Tramaine Thompson, 2010-13	32	1,673	718	794	3,217
9.	J.J. Smith, 1991-94	2,210	546	0	405	3,161
10.	Mack Herron, 1968-69	815	1,244	175	916	3,150
			-,	2,0	0.0	0,200

CAREER 2,000 ALL-PURPOSE YARDS

CA	KEEK 2,000 ALL-PUKPOSE	YAKUS
Rk	Player, Years	Tot
1.	Darren Sproles, 2001-04	6,812
2.	Tyler Lockett, 2011-14	6,586
3.	Aaron Lockett, 1998-2001	4,023
4.	Brandon Banks, 2008-09	3,828
5.	John Hubert, 2010-13	3,594
6.	Andre Coleman, 1990-93	3,443
7.	Daniel Thomas, 2009-10	
8.	Tramaine Thompson, 2010-13	3,217
9.	J.J. Smith, 1991-94	
10.	Mack Herron, 1968-69	3,150
11.	Isaac Jackson, 1971-73	3,137
12.	Jordy Nelson, 2005-07	3,080
13.	Kevin Lockett, 1993-96	3,046
14.	Eric Hickson, 1994-98	3,025
15.	Michael Smith, 1988-91	
16.	Mike Lawrence, 1994-97	2,984
17.	David Allen, 1997-2000	2,840
18.	Ell Roberson, 2000-03	2,818
19.	Collin Klein, 2009-12	
20.	Eric Gallon, 1989, 91-92	2,476
21.	Mitch Running, 1992-95	2,472
22.	Jermaine Moreira, 2003-06	2,421
23.	Quincy Morgan, 1999-2000	2,388
24.	Yamon Figurs, 2004-06	2,275
25.	Henry Hawthorne, 1969-70	2,230
26.	Cornelius Davis, 1966-68	2,209
27.	losh Scobey, 2000-01	2.117

ANNUAL LEADERS

ieai	riayei	riays	tus	AVg
1968	Mack Herron	141	1,603	11.4
1969	Mack Herron	202	1,547	7.7
1970	Henry Hawthorne	158	1,648	10.4
1971	Bill Butler	220	1,007	4.6
1972	Don Calhoun	162	974	6.0
1973	Isaac Jackson	. 252	1,513	6.0
1974	Roscoe Scoby	82	415	5.1
1975	Mike Harris	62	574	9.3
1976	Tony Brown	139	527	3.8
1977	Mack Green	217	980	4.5
1978	Eugene Goodlow	55	1,208	22.0
1979	L.J. Brown	168	813	4.8
1980	L.J. Brown	184	715	3.9

1001	W. T. 105	607	-
1981	Kilisimasi Toluao	637	5.
1982	Mike Wallace	728	18.
1983	Greg Dafeforde	801	4.
1984	James Witherspoon	459	7.
1985	Gerald Alphin	524	15.
1986	Tony Jordan218	939	4.
1987	Tony Jordan	828	4.
1988	Greg Washington71	930	13.
1989	Michael Smith84	947	11.
1990	Michael Smith	944	14.
1991	Eric Gallon245	1,349	5.
1992	Gerald Benton84	1,083	12.
1993	Andre Coleman87	1,581	18.
1994	J.J. Smith	1,644	5.
1995	Mitch Running86	1,154	13.
1996	Mike Lawrence240	1,321	5.
1997	Eric Hickson179	944	5.
1998	Darnell McDonald75	1,092	14.
1999	Quincy Morgan45	1,051	23.
2000	Aaron Lockett79	1,459	18.
2001	Josh Scobey253	1,370	5.
2002	Darren Sproles	1,800	6.
2003	Darren Sproles360	2,735	7.
2004	Darren Sproles303	2,067	6.
2005	Jermaine Moreira64	889	13.
2006	Leon Patton128	1,056	8.
2007	Jordy Nelson130	1,863	14.
2008	Brandon Banks97	1,731	17.
2009	Brandon Banks123	2,097	17.
2010	Daniel Thomas325	1,756	5.
2011	John Hubert240	1,158	4.
2012	Tyler Lockett75	1,474	19.
2013	Tyler Lockett107	1,859	17.
2014	Tyler Lockett148	2,296	15.
2015	Morgan Burns35	1,138	32.

	TEAM
P	DINTS
	st Quarter
Rk	Opponent, Date Pts
1.	vs. Missouri, 11/20/9935
2.	vs. Missouri, 11/20/99 vs. Ball State, 9/16/2000
3.	vs. Montana State, 9/6/2008
3. 4.	at Kansas, 11/2/2002
5.	Four Times (LAST: at Kansas , 11/28/2015)
J.	Tour Times (LAST. at Ransas, 11/20/2019)20
c	and Quarter
360 1.	cond Quarter vs. Northern Illinois, 9/12/9834
2.	vs. Northern minors, 9/12/98
۷.	at Kansas, 10/7/2000
4.	Many Times (Last: vs. TCU, 10/10/2015)
	,
Thi	rd Quarter
1.	vs. Kansas, 10/6/201228
	vs. lowa State, 11/9/200228
3.	Three Times (LAST: at lowa State, 11/8/2003)24
Foi	ırth Quarter
1.	vs. Missouri State, 9/1/201235
2.	vs. Colorado, 11/17/84
3.	Many Times (Last: vs. lowa State, 11/2/2013)
٥.	,
Fir	st Half
1.	vs. Northern Illinois, 9/12/9859
2.	vs. New Mexico State, 9/22/2001
3.	
4.	
5.	
Sec	cond Half
1.	vs. Louisiana-Monroe, 9/26/9845
2.	vs. Missouri State, 9/1/2012
	vs. Texas Tech, 10/27/2012
4.	vs. Bowling Green State, 9/27/9738
5.	vs. Northern Illinois, 9/30/9537
0v	ertime
1.	vs. Texas A&M, 11/12/201122
2.	vs. Louisiana Tech, 9/19/201516
3.	vs. Texas A&M, 12/5/19986
_	
Ga	
1.	
	at Drury, 10/17/191075
3.	vs. Northern Illinois, 9/12/9873
4.	vs. Wichita State, 11/20/190971
5.	vs. Louisiana-Monroe, 9/7/2002
6.	vs. Akron, 9/23/95
7.	vs. Missouri, 11/20/99
^	vs. Indiana State, 9/5/98
9.	at Kansas, 11/2/2002
	vs. indivi inickiou state, 3/22/2001
U+h	ner Times Hitting 60 or More Points
11.	vs. Eastern Illinois, 9/14/200263
11.	vs. Texas A&M, 10/17/2009
14.	vs. Louisiana-Monroe, 9/26/98
14.	vs. Louisiana-Monroe, 9/20/98
14.	vs. Missouri State, 9/15/200761
16.	vs. Southwestern, 10/23/1909
10.	vs. Haskell Institute, 11/17/1905
Sea	ason
Rk	Year Pts
1.	2002582
2.	1998
3.	2003549
4.	2000514
5.	2012505
6.	2014465
7.	2010437
8.	1999433
9.	2013
10.	2007422

Game0, Many Times (Last: vs. Oklah Season39	
POINTS PER GAME	
Season	
Rk Year Gms	Pts PPG
1. 1998	
2. 2002	
3. 2000	
4. 1999	
5. 2012	
6. 2003 15	
7. 2014	0.10 00.10
8. 2007	
9. 1995 11	
10. 2008	
Fewest Points Per Game Season	(1962 - 10 games)
TOUCHDOWNS	
Game	
Rk Opponent, Date	TDs
1. vs. Ball State, 9/16/2000	11
2. vs. Louisiana-Monroe, 9/7/2002	10
3. Many Times	9
Last: vs. Montana State, 9/6/2008	
Season	
Rk Year	TDs
1. 2002	79
2. 2003	73
1998	73
4. 2000	66
5. 2012	64
	(1962 - 10 games)
EXTRA POINTS MADE Game Rk Opponent Date	
Game Rk Opponent, Date	Ex Pts
Game Rk Opponent, Date 1. vs. Missouri, 11/20/99	Ex Pts 9
Game Rk Opponent, Date 1. vs. Missouri, 11/20/99	Ex Pts 9
Rk Opponent, Date 1. vs. Missouri, 11/20/99 2. Many Times Last: vs. Kansas, 10/6/2012	Ex Pts 9
Rk Opponent, Date 1. vs. Missouri, 11/20/99 2. Many Times Last: vs. Kansas, 10/6/2012 Season	Ex Pts 9
Rk Opponent, Date 1. vs. Missouri, 11/20/99 2. Many Times	Ex Pts98
Game Rk Opponent, Date 1. vs. Missouri, 11/20/99 2. Many Times Last: vs. Kansas, 10/6/2012 Season Rk Year 1. 1998	Ex Pts
Game Rk Opponent, Date 1. vs. Missouri, 11/20/99 2. Many Times	Ex Pts 9
Game Rk Opponent, Date 1. vs. Missouri, 11/20/99	Ex Pts 98 Ex Pts 70676765
Game Rk Opponent, Date 1. vs. Missouri, 11/20/99 2. Many Times Last: vs. Kansas, 10/6/2012 Season Rk Year 1. 1998 2. 2003 3. 2002 4. 2012	Ex Pts
Game Rk Opponent, Date 1. vs. Missouri, 11/20/99 2. Many Times	Ex Pts
Came	Ex Pts
Came	Ex Pts
Rk Opponent, Date 1. vs. Missouri, 11/20/99 2. Many Times Last: vs. Kansas, 10/6/2012	Ex Pts
Rk Opponent, Date 1. vs. Missouri, 11/20/99	Ex Pts
Rk Opponent, Date 1. vs. Missouri, 11/20/99	Ex Pts
Rk Opponent, Date 1. vs. Missouri, 11/20/99 2. Many Times Last: vs. Kansas, 10/6/2012	Ex Pts
Rk Opponent, Date 1. vs. Missouri, 11/20/99	Ex Pts
Rk Opponent, Date 1. vs. Missouri, 11/20/99 2. Many Times Last: vs. Kansas, 10/6/2012	Ex Pts
Game Rk Opponent, Date 1. vs. Missouri, 11/20/99 2. Many Times Last: vs. Kansas, 10/6/2012 Season Rk Year 1. 1998 2. 2003 3. 2002 4. 2012 5. 2000 Fewest Extra-Point Kicks Made Game0, Many Times (Last: vs. Oklal Season	Ex Pts
Rk Opponent, Date 1. vs. Missouri, 11/20/99 2. Many Times Last: vs. Kansas, 10/6/2012	Ex Pts
Game Rk Opponent, Date 1. vs. Missouri, 11/20/99	Ex Pts
Game Rk Opponent, Date 1. vs. Missouri, 11/20/99 2. Many Times. Last: vs. Kansas, 10/6/2012 Season Rk Year 1. 1998 2. 2003 3. 2002 4. 2012 5. 2000 Fewest Extra-Point Kicks Made Game	Ex Pts
Rk Opponent, Date 1. vs. Missouri, 11/20/99 2. Many Times Last: vs. Kansas, 10/6/2012	Ex Pts
Rk Opponent, Date 1. vs. Missouri, 11/20/99 2. Many Times Last: vs. Kansas, 10/6/2012	Ex Pts
Rk Opponent, Date 1. vs. Missouri, 11/20/99 2. Many Times Last: vs. Kansas, 10/6/2012	Ex Pts
Rk Opponent, Date 1. vs. Missouri, 11/20/99 2. Many Times Last: vs. Kansas, 10/6/2012	Ex Pts

Fewest Points

Fewest Extra-Point Kick	Attempts	
Game0, Many Tim Season	es (Last: vs. Oklahom	a, 10/17/2015
		10 gainto
EXTRA-POINT PE	RCENTAGE	
Season Rk Year	EP	Att Po
1. 15 Teams		100.
Best Perfect Years:	2.	04 100
2012 2015		64 1.00 44 1.00
TWO DOINT CON	/FDCIONC	
TWO-POINT CONV	VEK2ION2	
Rk Opponent, Date		2 Pt Conv
1. at Oklahoma, 11/11/89		
at Iowa State, 10/21/72		
3. Many Times Last: vs. UCLA, 1/2/2015		
Lust. vs. 00LA, 1/2/2013		
Season (Since 1972)		
Rk Year		2 Pt Conv
1. 1989 Many Times		
Last: 2010		
FIELD COALC MA	DE	
FIELD GOALS MA	<u>DE</u>	
Game Rk Game, Date		FGN
1. at Texas, 10/2/99		I di
2. Many Times		
Last: vs. Louisiana Tech, 9/1	9/2015	
Season		
Rk Year		FGN
1. 2014		
2. 2007 1998		
4. 2015		
2012		1
1999		
1997		1
Fewest Field Goals Mad	e	
Game0, Many Tim	es (Last: vs. Oklahom	
Season 0,	Many Times (Last: 19	62 - 10 games
FIELD GOALS ATT	EMDTED	
Game	LIVII I LU	
Rk Game. Date		FG
1. at West Virginia, 11/20/2014.		
at Kansas, 10/31/98		
Many Times Last: at Baylor. 10/27/2007		
245t. at 24/101, 10/21/2007		
Season		
Rk Year		FG
1. 1998 2. 2014		
3. 2007		
4. 2006		
1999		24

Fewest Field Goal Attempts
Game0, Many Times (Last: at TCU, 11/8/2014)

FIELD GOAL PERCENTAGE

Best Perfect Game: at Texas, 10/2/995

...... 5 (1972 - 11 games)

FGA

Pct

1.000

5 1.000

Game

Rk Opponent, Date

1. Many Times......

Season			KICK SCORING					Season		
Rk Year	FG	FGA Pct	Game					Rk Player, Year	XP	XPA
1. 1997		20 95.0	Rk Player vs./at Opponent, I	lata			Pts	1. Martin Gramatica, 1998		69
2. 2015		21 90.5 8 87.5	Martin Gramatica at Kansa			18 (A FG		Joe Rheem, 2003 Anthony Cantele, 2012	b/	68
3. 1985 4. 2004		8 87.5 15 86.7	Brooks Rossman at Colora					4. Brooks Rossman, 2008	04 5.4	64 55
5. 2000		20 85.0	Jamie Rheem at Texas, 10,					5. Joe Rheem, 2002		58
3. 2000	17	20 00.0	4. Joe Rheem vs. Louisiana, S					6. Jamie Rheem, 2000		50
Lowest Field Goal Percenta	ďΘ		Jamie Rheem vs. Utah Sta					7. Anthony Cantele, 2011	48	49
Game		n/a	Martin Gramatica vs. Noor					8. Josh Cherry, 2010	47	47
Season1			Martin Gramatica vs. Bowl	ing Green, 9/2/	//9/	16 (3 FG,	/ PAI)	9. Brooks Rossman, 2007		46
			C					10. Jamie Rheem, 1996		43 46
			Season				Di.	Martin Gramatica, 1995	43	40
INDIVID	DUAL		Rk Player, Year 1. Martin Gramatica, 1998		125	(22 EC 6	Pts	Caraar		
			Martin Gramatica, 1996 Anthony Cantele, 2012			. ,		Career	VD	VDA
POINTS			Brooks Rossman, 2007					Rk Player, Years 1. Martin Gramatica, 1994-95, 97-98	XP 197	XPA 192
			4. Joe Rheem, 2003					2. Joe Rheem, 2001-04		187
Game		Pts (How)	5. Jamie Rheem, 2000		100	(17 FG, 4	9 PAT)	3. Jamie Rheem, 1996-97, 99-2000		138
Rk Player vs./at Opponent, Date 1. Collin Klein vs. Texas A&M, 11/12/2	2011							4. Anthony Cantele, 2010-12		120
Jonathan Beasley vs. North Texas, 9			Career					5. Tate Wright, 1990-93		113
3. Ralph Graham at Kansas Wesleyan,			Rk Player, Years				Pts	6. Brooks Rossman, 2007-08		101
4. 15 Times		24 (4 TDs)	1. Martin Gramatica, 1994-9					7. Jack Cantele, 2013-15 8. Steve Willis, 1981-84		82 78
LAST: Joe Hubener vs. TCU, 10/10/	2015		2. Joe Rheem, 2001-04					Josh Cherry, 2007-10		78 79
			 Jamie Rheem, 1996-97, 19 Anthony Cantele, 2010-12 					10. Max Arreguin, 1968-70		72
Season			5. Tate Wright, 1990-93					5 ,		
		XP Pts	1000 00		200 (, 10	,	Consecutive Extra Points Made		
Collin Klein, 2011 Collin Klein, 2012		- 162	TOHOUDOWNE					Season	amatica	(1998)
Collin Klein, 2012 Martin Gramatica, 1998		- 138 i9/69 135	<u>TOUCHDOWNS</u>					Career		
Mack Herron, 1969		– 126	Game							
5. Anthony Cantele, 2012		64/64 121	Rk Player vs./at Opponent, I				TDs	EXTRA POINTS ATTEMPTS		
6. Daniel Thomas, 2010	19 – 1	(2XP) 116	 Collin Klein vs. Texas A&M 							
7. Darren Sproles, 2003		- 114	Jonathan Beasley vs. North					Game		
8. Brooks Rossman, 2007		4/46 110	3. 15 Times LAST: Joe Hubener vs. TC				4	Rk Player vs./at Opponent, Date	ХP	XPA
Darren Sproles, 2002 Jonathan Beasley, 2000		(2XP) 104 (2XP) 104	TWO I: JOB HUNGHEL A2' IC	U, 1U/1U/2U13				 Brooks Rossman vs. Montana State, 9/6/2008		9 9
Juliatilali Beasiey, 2000	1/ – 1	(ZAP) 104	Season					Martin Gramatica vs. Indiana State, 9/5/98		9
Saccan Dy Class			Rk Player, Year	TDrn	TDrc	TDrt	Tot	4. Eight Times		8
Season By Class Senior			1. Collin Klein, 2011		-	_	27	LAST: Anthony Cantele vs. Kansas, 10/6/2012		
Rk Player, Year		Pts	2. Collin Klein, 2012		_	_	23			
1. Collin Klein, 2012			3. Mack Herron, 1969	20	1	-	21	Season		
2. Martin Gramatica, 1998			4. Daniel Thomas, 2010		-	-	19	Rk Player, Year	XΡ	XPA
3. Mack Herron, 1969			Darren Sproles, 2003		2	1	19	1. Martin Gramatica, 1998		69
4. Anthony Cantele, 2012			Darren Sproles, 2002 Jonathan Beasley, 2000		_	_	17 17	2. Joe Rheem, 2003		68
5. Daniel Thomas, 2010		116	8. John Hubert, 2012		_	_	16	3. Anthony Cantele, 2012		64
Junior			Ell Roberson, 2002		_	_	16	Joe Rheem, 2002 Brooks Rossman, 2008	55 5/I	58 55
1. Collin Klein, 2011		162	Josh Scobey, 2000		_	_	16	6. Jamie Rheem, 2000		50
2. Darren Sproles, 2003			Bill Butler, 1971	14	2	_	16	7. Anthony Cantele, 2011		49
3. Brooks Rossman, 2007								8. Josh Cherry, 2010	47	47
4. Joe Rheem, 2003			Career					9. Brooks Rossman, 2007		46
5. Anthony Cantele, 2011		99	Rk Player, Years	TDrn	TDrc	TDrt	Tot	10. Jamie Rheem, 1996	43	43
Sophomore			1. Collin Klein, 2009-12	56	1	-	57	•		
1. Darren Sproles, 2002		104	 Darren Sproles, 2001-04 Ell Roberson, 2000-03 	45 40	2	1	48 40	Career		
2. Charles Jones, 2014			4. Tyler Lockett, 2011-14	40 -	29	6	35	Rk Player, Years 1. Martin Gramatica, 1994-95, 97-98	XP	XPA
3. Jack Cantele, 2013		73	5. John Hubert, 2010-13	28	3	_	31	Martin Gramatica, 1994-95, 97-98 Joe Rheem, 2001-04		192 187
4. Daniel Sams, 2013			Josh Scobey, 2000-01	31	_	_	31	3. Jamie Rheem, 1996-97, 99-2000		138
5. Martin Gramatica, 1995		64	Mack Herron, 1968-69	23	5	3	31	4. Anthony Cantele, 2010-12		120
Freshman			8. Daniel Thomas, 2009-10	30	_	-	30	5. Tate Wright, 1990-93		113
1. Matthew McCrane, 2014		95	9. Eric Hickson, 1994-95, 97		2	-	28	6. Brooks Rossman, 2007-08		101
2. Martin Gramatica, 1994			 Jonathan Beasley, 1996-97 Kevin Lockett. 1993-96 	, 99-00 26	_ 26	_	26 26	7. Jack Cantele, 2013-15		82
3. Jamie Rheem, 1996			Neviii Lockett, 1993-90	_	20	_	20	Steve Willis, 1981-84		79 78
4. Tate Wright, 1990		53	EVED A DOLLIE					10. Max Arreguin, 1968-70		76 72
5. Winston Dimel, 2015		48	<u>extra points </u>	MADE						,-
			Game					EVEDA DOINT DEDCENTACE		
Career			Rk Player vs./at Opponent, I	Date		ХP	XPA	EXTRA-POINT PERCENTAGE		
Rk Player, Years	0.40 /54/70 50	Pts (How)	 Brooks Rossman vs. Monta 	ana State, 9/6/2	2008	9	9	Game		
1. Martin Gramatica, 1994-95, 97-98			Jamie Rheem vs. Missouri				9	Rk Player vs./at Opponent, Date EP	Att	Pct
Collin Klein, 2009-12 Darren Sproles, 2001-04			Martin Gramatica vs. India				9	1. Brooks Rossman vs. Montana St., 9/6/20089	9	100.0
Joe Rheem, 2001-04			 Anthony Cantele vs. Kansa Anthony Cantele at Kansas 				8 8	Jamie Rheem vs. Missouri, 11/20/999	9	100.0
5. Jamie Rheem, 1996-97, 99-2000			Josh Cherry at Kansas, 10,				8 8	Martin Gramatica vs. Indiana St., 9/5/989	9 8	100.0 100.0
6. Ell Roberson, 2000-03	248 (4	0 TDs, 4 2XP)	Josh Cherry vs. Texas A&N				8	4. Eight Times	٥	100.0
7. Anthony Cantele, 2010-12			Brooks Rossman vs. Misso				8	East. Finalony Culticle vs. Rullsus, 10/0/2012		
8. Tyler Lockett, 2011-14			Joe Rheem at Kansas, 11/2				8	Season (Min. 20 Attempts)		
9. Tate Wright, 1990-93 Ralph Graham, 1931-33			Jamie Rheem vs. Iowa Sta				8	Rk Player, Year EP	Att	Pct
naipii ulallalli, 1331-33	170 (1,	υ Λι , 31 Ι ΙΙΔ)	Jamie Rheem vs. Indiana S	ыате, 9///96		8	8	1. Martin Gramatica, 1998	69	100.0
								Anthony Cantele, 201264	64	100.0
								Josh Cherry, 201047	47	100.0
								Jamie Rheem, 199643	43	100.0

	1 ((0 1 0000	00	100.0		
	Jeff Snodgrass, 200632		100.0	9. Matthew McCrane vs. Oklahoma State, 11/1/201453	Career (Minimum 20 attempts)
	Jack Cantele, 201529	29		Brooks Rossman at Colorado, 10/18/200853	in riayor, roars
	Steve Willis, 1984		100.0	Jeff Snodgrass vs. Nebraska, 10/14/200653	
	Steve Willis, 198221	21	100.0	Mark Porter at Oklahoma, 10/15/8853	
				Max Arreguin vs. Iowa State, 10/18/6953	
Ca	reer (Min. 100 Attempts)			14. Matthew McCrane vs. Kansas, 11/29/2014	4. Jack Cantolo, 2010 10
Rk	Player, Years EP	Att	Pct	Brooks Rossman at Colorado, 10/13/2007	
1.	Anthony Cantele, 2010-12118	120	98.3	Jeff Snodgrass vs. Illinois State, 9/2/2006	
2.	Jamie Rheem, 1996-97, 1999-2000	138	97.8	Joe Rheem at Colorado, 11/13/2004	
3.	Martin Gramatica, 1994-95, 1997-98 187	192	97.4	Martin Gramatica vs. Colorado, 11/15/9752	0 1 M Ti
	Brooks Rossman, 2007-0898	102	96.1	Martin Gramatica vs. Ohio, 9/13/97	1 1 1 1 1 1 1 1 1 1 1 1 1 1 1 1 1 1 1 1
5.	Joe Rheem, 2001-04177	187	94.7	Steve Willis vs. Oklahoma State, 11/3/8452	Season
				21. Jeff Snodgrass vs. Texas, 11/11/2006	Career
				Jeff Snodgrass vs. Colorado, 10/29/200551	4, En Roberson (2000-03)
H	ELD GOALS MADE			Joe Rheem vs. Iowa State, 11/20/200451	4, Julii Lieue (1370-77, 73-00)
Gai				Jamie Rheem vs. Nebraska, 10/5/9651	D (' F D'
			F04	Mark Porter at Oklahoma State, 11/9/8551	Defensive Extra-Points (NCAA Rule Began in 1988)
	Player vs./at Opponent, Date	FG	FGA	26. Tate Wright vs. Kansas, 10/9/9350	2,100111100
1.	Jamie Rheem at Texas, 10/2/99	5	5	Mark Porter vs. Colorado, 11/22/8650	
	(Made from 22, 23, 32, 27, 20)			Max Arreguin at Nebraska, 11/9/6850	
2.	Jack Cantele vs. Louisiana Tech, 9/19/2015		4	# Longest kick in NCAA history without use of tee	ANNUAL COODING LEADEDS
	Jack Cantele vs. TCU, 11/16/2013		4		ANNUAL SCORING LEADERS
	Josh Cherry vs. Missouri, 11/14/2009		4	Consecutive Field Goals Made	Year Name TD PAT FG Pts
	Joe Rheem vs. Louisiana, 9/18/2004		4	Season	1948 Two with 18 points 18
	Jamie Rheem vs. Utah State, 10/16/99		4	Career	1949 Hi Faubion
	Matthew McCrane at West Virginia, 11/20/2014		5	(10/2/99 - 11/13/99)	1950 Ted Maupin
	Brooks Rossman at Colorado, 10/13/2007		5		1951 Lane Brown
	Martin Gramatica vs. Texas A&M, 12/5/98		5	CICI D COAL ATTEMPTS	1952 Jack McShuiskis
	Martin Gramatica at Kansas, 10/31/98	4	6	FIELD GOAL ATTEMPTS	- 1954 Corky Taylor
				Game	1954 CORY Taylor
Sea	ason			Rk Player vs./at Opponent, Date FG FGA	1956 Gene Keady7 1 0 43
	Player, Year	FG	FGA	1. Martin Gramatica at Kansas, 10/31/98	1957 Ralph Pfeifer
1.	Brooks Rossman, 2007	22	28	2. Jamie Rheem at Texas, 10/2/99	1958 Ben Grosse
	Martin Gramatica, 1998		31	Matthew McCrane at West Virginia, 11/20/20144	1959 Dale Evans
3.	Anthony Cantele, 2012		23	Brooks Rossman at Colorado, 10/13/20074 5	1960 Ron Blaylock
-	Martin Gramatica, 1997		20	Martin Gramatica vs. Texas A&M, 12/5/984 5	1961 Ron McDonald2 0 0 12
5.	Matthew McCrane, 2014		19	the state of the s	1962 Willis Crenshaw 2 0 0 12
-	Jamie Rheem, 1999		21	Brooks Rossman at Baylor, 10/28/2007	1963 Ralph McFillen 3 2 0 20
7.	Anthony Cantele, 2011		23	Tate Wright at Orianoma State, 11/25/915	1964 Jerry Condit4 0 0 24
	Jeff Snodgrass, 2006		24		1965 Henry Howard
	Jamie Rheem, 2000		20	Season	1966 Cornelius Davis
10	Joe Rheem, 2004		15	Rk Player, Year FG FGA	1967 Cornelius Davis
10.	Steve Willis, 1982		20	1. Martin Gramatica, 199822 31	1968 Mack Herron
	0.000 111110, 1002		20	2. Brooks Rossman, 200722 28	1969 Mack Herroll
Δ				3. Jeff Snodgrass, 2006	1970 Helliy Hawdionie
	reer			4. Anthony Cantele, 2012	1972 Isaac Jackson
	Player, Years	FG	FGA	Anthony Cantele, 2011	1973 Isaac Jackson
	Martin Gramatica, 1994-95, 97-98		70	6. Jamie Rheem, 1999	1974 David Cheves
2.	Jamie Rheem, 1996-97, 99-2000	39	49	7. Josh Cherry, 2009	1975 Bill Sinovic
	Joe Rheem, 2001-04		50	Jamie Rheem, 2000	1976 Tony Brown
4.	Anthony Cantele, 2010-12		48	Martin Gramatica, 1997	1977 Paul Coffman
	Mark Porter, 1985-88		54	Steve Willis, 1982	1978 Roosevelt Duncan
	Steve Willis, 1981-84		58	,	1979 L.J. Brown
7.	Brooks Rossman, 2007-08	31	40	Career	1980 L.J. Brown7 0 0 42
	Tate Wright, 1990-93		51		1981 Mark Hundley
	Jeff Snodgrass, 2004-06		40	Rk Player, Years FG FGA	1982 Steve Willis
10.	Jack Cantele, 2013-15	28	36	1. Martin Gramatica, 1994-95, 97-9854 70	1983 Steve Willis
				2. Steve Willis, 1981-84	1984 Steve Willis
Εſ	VADD FIFT D COALC			3. Mark Porter, 1985-88	1985 Mark Porter
JU)-YARD FIELD GOALS			4. Tate Wright, 1990-93	1987 Mark Porter
Sea	ason			5. Joe Rheem, 2001-04	1988 Greg Washington
	Player, Year		No.	6. Jamie Rheem, 1996-97, 99-2000	1989 David Kruger
	Jeff Snodgrass, 2006			7. Anthony Cantele, 2010-12	1990 Pat Jackson9 0 54
	Martin Gramatica, 1997			8. Brooks Rossman, 2007-08	1991 Eric Gallon 9 0 0 54
3	Five Times			Jeff Snodgrass, 2004-06	1992 Jason Smargiasso 8 0 0 48
υ.	LAST: Matthew McCrane, 2014			10. Jack Cantele, 2013-1528 36	1993 J.J. Smith
	Enot. Matthew Mediane, 2014				1994 J.J. Smith11 0 0 66
0				FIELD GOAL PERCENTAGE	1995 Kevin Lockett
	reer			_	_ 1996 Mike Lawrence10 0 0 60
	Player, Years		No.	Game (Min. 4 attempts)	1997 Martin Gramatica
1.	Jeff Snodgrass, 2005-06			Rk Player vs./at Opponent, Date FG FGA Pct	1998 Martin Gramatica
	Martin Gramatica, 1994-95, 97-98			1. Jamie Rheem at Texas, 10/2/99 5 5 100.0	1999 Jamie Rheem 0 41 18 95 2000 Jonathan Beasley 17 1 0 104
	Mark Porter, 1985-88			2. Four Times	2000 Junatian Beasley
4.	Five Times		2	LAST: Jack Cantele vs. Louisiana Tech, 9/19/2015	2002 Darren Sproles
	LAST: Matthew McCrane, 2014-15				2002 Darren Sproles
				Season (Min. 10 attempts)	2004 Joe Rheem
50-	-Yard Field Goals Made				200E Jardy Nolean 0 0 0 E4
	Player vs./at Opponent, Date		Long	Rk Player, Year FG FGA Pct	2006 laff Spodgrass 0 32 17 83
1.			-	1. Martin Gramatica, 1997	2007 Brooks Rossman
	Mark Porter vs. Nebraska, 10/22/88			2. Matthew McCrane, 2014	2008 Josh Freeman14 1 0 86
	Bill Sinovic vs. BYU, 9/11/76			3. Jamie Rheem, 1999	2009 Daniel Thomas11 0 0 66
	* * *			4. Joe Rheem, 2004	2010 Daniel Thomas
٦.	Jamie Rheem vs. Utah State, 10/16/99			5. Jack Cantele, 201512 14 85.7	2011 Collin Klein
6	Martin Gramatica vs. Indiana State, 9/5/98				2012 Collin Klein23 0 0 138
U.	Martin Gramatica vs. Ohio, 9/13/97				2013 Jack Cantele
Q	Anthony Cantele vs. Oklahoma, 10/29/2011				2014 Matthew McCrane
0.					2015 Joe Hubener13 0 78

TEAM	INDIVIDUAL		Career (min. 75 attempts) Rk Player, Years	Att Yds Avg.
ATTEMPTS	ATTEMPTS		1. James Garcia, 1995-98	
			Sean Snyder, 1991-92 Tim Reyer, 2004-07	
Game	Game		4. Doug Dusenbury, 1962-64	
Rk Opponent, Date Att Yds 1. Many Times	Rk Player vs./at Opponent, Date 1. Many Times	Att Yds12	5. Bob Coble, 1966-68	
Last: Unknown	Last: Sean Snyder vs. Oklahoma State, 11/21/92		6. Nick Walsh, 2014-15	
	,		7. Ryan Doerr, 2009-10	
Season	Season		9. Ryan Doerr, 2009-11	
Rk Year Att Yds	Rk Player, Year	Att Yds	10. Troy Faunce, 1985-86	153 6,226 40.69
1. 1985	Don Birdsey, 1977 Sean Snyder, 1992			
1975	3. Troy Faunce, 1986		ANNUAL LEADERS	
4. 197783 3,267	4. Bill Sinovic, 1975		Year Player	Att Yds Avg.
5. 1986	Bob Coble, 1968 Troy Faunce, 1985		1948 Harold Bryan 1949 Galen Christiansen	
6. 1951	Bill Sinovic, 1976		1950 Ross Estes	•
8. 1961	Joe Brandt, 1972		1951 George Carter	
9. 1972	Bob Ballard, 1965	,	1952 Bill Keeler	•
10. 1987	10. Don Directly, 1300		1954 Corky Taylor	
197074 2,730	Career		1955 Bob Whitehead	•
Fewest Punts	Rk Player, Years	Att Yds	1956 Kenny Nesmith 1957 Keith Wilson	
Game	1. Don Birdsey, 1977-80		1958 Terry Lee	
Season	Scott Fulhage, 1981-84 Tim Reyer, 2004-07		1959 John Solmes	
	4. Bob Coble, 1966-68	209 8,770	1960 John Solmes 1961 John Drew	
YARDAGE	5. Ryan Doerr, 2009-12	203 8,334	1962 Bob Ballard	58 2,005 34.6
Season	6. James Garcia, 1995-98		1963 Doug Dusenbury	
Rk Year Att Yds	8. Troy Faunce, 1985-86		1964 Doug Dusenbury	
1. 199284 3,658	9. Bill Sinovic, 1975-76		1966 Bob Coble	•
2. 1985	10. Travis Brown, 1999-2002	,	1967 Bob Coble	
3. 1975	Sean Snyder, 1991-92	130 3,000	1968 Bob Coble	
5. 1968	VADDACE		1970 John Duckers	
6. 1986	YARDAGE		1971 Joe Brandt	
7. 1980	Season	v.	1972 Joe Brandt	
9. 1951	Rk Player, Year 1. Sean Snyder, 1992	Att Yds80 3,572	1974 Davie Spare	62 2,562 41.3
10. 2015	2. Don Birdsey, 1977		1975 Bill Sinovic	
v	3. Bob Coble, 1968		1977 Don Birdsey	•
Fewest Yards	4. Troy Faunce, 1985		1978 Don Birdsey	
Game 0, vs. Tennessee Tech, 9/26/2009 Season 1,315 (1998 - 12 games)	6. Troy Faunce, 1986		1979 Don Birdsey	•
1,010 (1000 12 gamos)	7. Don Birdsey, 1980		1981 Scott Fulhage	•
AVERAGE	8. Joe Brandt, 1972		1982 Scott Fulhage	
	10. Bob Coble, 1966		1983 Scott Fulhage	•
Game (Min. 4 attempts)			1985 Troy Faunce	
Rk Opponent, Date Att Yds Avg. 1. vs. Texas, 9/19/98 4 241 60.25	Career		1986 Troy Faunce	
2. vs. Colorado, 10/18/2003	Rk Player, Years	Att Yds	1987 David Kruger 1988 Shane Pouch	
3. at Colorado, 10/24/92	Don Birdsey, 1977-80 Scott Fulhage, 1981-84		1989 Chris Cobb	
4. at Kansas, 11/18/2006	3. Tim Reyer, 2004-07	220 9,295	1990 Chris Cobb	
vs. Pacific, 9/28/74	4. Bob Coble, 1966-68		1991 Sean Snyder	, , , , , , , , , , , , , , , , , , , ,
	6. James Garcia, 1995-98	,	1993 Chad Romano	58 2,253 38.9
Season	7. Troy Faunce, 1985-86		1994 Eric Hardy 1995 James Garcia	
Rk Year Att Yds Avg.	8. Joe Brandt, 1970-72		1996 James Garcia	
1. 2007 58 2,583 44.53 2. 1997 47 2,054 43.70	9. Bill Sinovic, 1975-76 10. Sean Snyder, 1991-92		1997 James Garcia	47 2,054 43.7
3. 1992	,		1998 James Garcia	
4. 1998	AVERAGE		2000 Travis Brown	51 1,966 38.5
5. 1968			2001 Mike Ronsick	
7. 2015	Game (min. 4 attempts) Rk Player vs./at Opponent, Date Att	Yds Avg.	2002 Travis Brown 2003 Jared Brite	
8. 1980	1. James Garcia vs. Texas, 9/19/98	241 60.25	2004 Tim Reyer	•
9. 1967	2. James Garcia at Rice, 9/21/964	211 52.75	2005 Tim Reyer	
10. 2013	3. Doug Dusenbury at New Mexico, 11/28/646	317 52.83	2006 Tim Reyer	
Lowest Average Per Game	4. Sean Snyder at Colorado, 10/24/9212	630 52.50	2008 D.J. Fulhage	33 1,256 38.1
Season31.2 [74 punts for 2,309 yards] (1987 - 11 games)	Season (min. 25 attempts)		2009 Ryan Doerr	
· · · · · · · · · · · · · · · · · · ·	Rk Player, Year Att	Yds Avg.	2011 Ryan Doerr	
	1. Sean Snyder, 199280	3,572 44.65	2012 Ryan Doerr	41 1,681 51.0
	2. Tim Reyer, 2007	2,583 44.50 2,260 44.31	2013 Mark Krause 2014 Nick Walsh	
	4. James Garcia, 199747	2,054 43.70	2015 Nick Walsh	
	5. Doug Dusenbury, 1964	2,646 43.38		
	6. James Garcia, 1998	1,279 42.63 1,526 42.39		
	8. Troy Faunce, 198574	3,127 42.26		
	9. Bob Coble, 1968	3,251 42.22		
	10. Tim Reyer, 200661	2,566 42.07		

TEAL	M	_		Мо	st Game				5. vs. Texas A&M, 10/17/2009			
ILA		VIII N			Opponent, Date at Oklahoma, 10/15/88			Yds 829	 vs. Bowling Green, 9/27/97 vs. Utah State, 10/16/99 			
POINTS ALLOWED					vs. Oklahoma, 10/23/71				8. vs. Montana, 9/19/92			1
Fewest Game	par.				at Texas Tech, 10/10/2009				9. at lowa State, 11/22/97			
Rk Opponent, Date			Pts	4.	at Nebraska, 10/7/1989				10. at Kansas, 10/31/98			3
1. Many Times			0		at Nebraska, 11/10/2007 at Nebraska, 11/8/80				Fewest Season (Since 1954)			
Last: vs. South Dakota, 9/5/2015	- T 10/0F	/0014			vs. Oklahoma, 11/29/2011				Rk Year			Yds
Last against conference opponent: v	S. Iexas, 10/23	72014			at Texas Tech, 10/15/2005				1. 2002			
Fewest Season (Since 1949)					at Baylor, 10/23/2010 at Oklahoma, 10/28/72				2. 2001 3. 1998			,
Rk Year			Pts	10.	at Okianoma, 10/20/72			077	4. 1969			
1. 1953				Мо	st Season (Since 1954)				5. 1999			1,221
2. 1999				Rk	Year			Yds				
3. 1995 4. 2002					2015				Most Game			
1954				2.	2010				Rk Opponent, Date			Att
					1988				 at Oklahoma, 10/15/88 vs. Oklahoma, 10/23/71 			
Most Game					2011				3. at Nebraska, 10/7/89			
Rk Opponent, Date			Pts									
at Oklahoma, 11/7/42 vs. Oklahoma, 10/23/71				TO	TAL YARDS AL	LOWED PE	R G/	AME	Most Season (Since 1971)			
3. at Nebraska, 11/10/2007					vest				Rk Year			Att
4. at Oklahoma, 10/15/88			70		Year	Gms	Yds	Avg.	1. 1988 2. 1989			
5. at Oklahoma, 10/21/44			68		1999		2,585	235.0	3. 1987			,
**					1954		2,475	247.5	4. 1960			
Most Season (Since 1949)			Di.	3.	2002		3,237	249.0	5. 1972			3,115
Rk Year 1. 1988			Pts 448		1995 1997		2,759 2,825	250.8 256.8				
2. 2008					2001		2,886	262.4	RUSHING YDS ALLO)WED PI	R G/	AME
3. 1987			421	7.	1955	10	2,644	264.4	Fewest	· · · · · ·		
4. 2015					1998		3,220	268.3	Rk Year	Gms	Yds	Avg.
5. 1972			407		2000 1958		3,517 2.807	270.5 280.7	1. 2002		904	69.5
				10.	1330	10	2,007	200.7	2. 2001		1,061	96.5
POINTS ALLOWED P	<u>er gan</u>	<u> 1</u>		Мо	st .				3. 2000		1,276 1.179	98.2 98.3
Fewest					Year	Gms	Yds	Avg.	4. 1998 5. 2009		1,179	96.3 105.4
Rk Year	Gms	Pts	Avg.		1988		5,629	511.7	6. 2003		1,627	108.8
1. 1953		116	11.6		2008		5,749	479.1	7. 1999		1,221	111.0
2. 2002 3. 1999		154 144	11.8 13.1	3.	2015		5,879 5,794	452.2 445.7	8. 1995		1,254	114.0
4. 1995		144	13.2		1987		4.901	445.5	9. 1969 10. 2012		1,182 1.649	118.2 126.8
5. 1998		160	13.3		1972		4,862		10. 2012	10	1,043	120.0
6. 1994		156	14.2		1989		4,728		Most			
7. 1997 8. 1982		159 166	14.5		1983		4,590 4,505	417.3 409.5	Rk Year	Gms	Yds	Avg.
9. 1954		154	15.1 15.4		1990		4,303		1. 1988		3,449	313.5
10. 1996		172	15.6	10.	1000		1,100	100.0	2. 1962		3,068	306.8
				DI	ISHING ATTEM	IDTC ALLO	NED		3. 1989 4. 1987		3,306 3,182	300.5 289.3
Most						IF 13 ALLU	NED		5. 1972		,	283.2
Rk Year	Gms	Pts	Avg.		vest Game				6. 1965		2,822	282.2
1. 1988 2. 1987		448 421	40.7 38.3		Opponent, Date vs. Texas Tech, 10/4/2014			Att	7. 1961		2,771	277.1
3. 1972		407	37.0		vs. Michigan, 12/28/2013				8. 1980 9. 1976		2,896 2,879	263.3 261.7
4. 2008		430	35.8		Three Times (LAST: at Oklah				10. 1963			258.1
5. 1989		349	31.7							-	, -	
6. 1976		347	31.5	Fe۱	vest Season (Since 197	/1)			RUSHING TOUCHD	AWNC AI	INW	/FN
7. 2015 8. 1986		409 343	31.5 31.2		Year			Att		JIIIO AL		LU
1983		343	31.2		2009				Fewest Game			TDo
10. 1978	11	342	31.1		1999				Rk Opponent, Date 1. Many Times			TDs O
									Last: vs. Kansas, 11/28/2015			
TOTAL YARDS ALLOV	VED			Mo	st Game				,			
Fewest Game					Opponent, Date			Att	Fewest Season (Since 1971)			
Rk Opponent, Date			Yds		at Oklahoma, 10/27/62				Rk Year			TDs
1. at Kansas, 10/31/98					at Oklahoma, 10/28/72 at Oklahoma, 10/26/74				1. 1998 2. 1995			
2. vs. Ball State, 9/16/2000				Э.	at Okidilollia, 10/20/74			04	3. 2003			
3. vs. Bowling Green, 9/27/97				Mο	st Season (Since 1971)				2001			
4. vs. Iowa State, 10/18/69 5. vs. Temple, 9/11/99					Year			Att	5. 2002			7
6. vs. Northern Illinois, 9/30/95				1.	1976			688				
7. vs. Indiana State, 9/5/98			87		1972				Most Game			
8. vs. Texas A&M, 10/18/97				3.	1975			644	Rk Opponent, Date	11/15/0000		TDs
 at Kentucky, 9/19/70vs. Tennessee Tech, 9/26/2009 									1. Four Times (LAST: vs. Nebraska,	11/15/2008)		6
vs. 15111153355 18611, 3/20/2003			10/	Rl	<u>ishing yards</u>	<u> ALLOWED</u>	<u> </u>		Most Season (Since 1971)			
Fewest Season (Since 1954)					vest Game	-			Rk Year			TDs
Rk Year			Yds		Opponent, Date			Yds	1. 1987			
1. 1954			2,475		at Baylor, 10/26/2002				2. 1988			39
2. 1999					vs. Texas A&M, 10/18/97 vs. Tennessee Tech, 9/26/20				3. 1976			
3. 1955			2,644		at Arizona, 9/27/69				4. Three Times (LAST: 1989)			35
					. , -, -, -, -, -, -, -, -, -, -, -, -, -							

PASSING ATTEMPTS ALLOWED		Most Game	7. 2014
Fewest Game	M. of	Rk Opponent, Date Yds	8. 2004
Rk Opponent, Date	Att	1. at Texas Tech, 10/15/2005	10. 2012
1. vs. Missouri, 10/10/64	1	3. vs. 0klahoma,10/29/2011	2006
2. at Oklahoma, 11/6/76	2	4. at Nebraska, 11/10/2007	200518
3. vs. Oklahoma State, 11/5/60	3	5. at Oklahoma State, 11/5/2011	
		6. vs. Texas Tech, 10/4/2008490	Most Total Plays Allowed
Fewest Season (Since 1954)		7. vs. Iowa State, 11/22/2008462	Game
Rk Year	Att	8. at Texas Tech, 10/15/2011461	Season
1. 1954	101	9. at Oklahoma State, 10/3/2015441	
2. 1960	105	10. vs. Baylor, 11/5/2015419	
3. 1961	109		Fewest Total Plays Allowed
		Most Season (Since 1971)	Game
Most Game		Rk Year Yds	Season
Rk Opponent, Date	Att	1. 20153,712	
1. at Texas Tech, 10/15/2005		2. 2011	
2. at Texas Tech, 11/9/2013	64	3. 2012	Most First Downs Allowed
3. at Texas Tech, 10/15/2011	63	4. 2008	Game
		6. 2014	Season
Most Season (Since 1971)		7. 2013	
Rk Year	Att	8. 2009	Fewest First Downs Allowed
1. 2011		9. 2010	Game
2. 2012		10. 2003	Season
3. 2013	458		
		DACCINO VDC ALLOWED DED CAME	
COMPLETIONS ALLOWED		PASSING YDS ALLOWED PER GAME	TACKLES END LOSS
		Fewest	TACKLES FOR LOSS
Fewest Game	_	Rk Year Gms Yds Avg.	DOES NOT INCLUDE HALF TFLs
Rk Opponent, Date	Cpl	1. 1954	Game (Since 1968)
1. at Oklahoma, 11/6/76		2. 1960	Rk Opponent, Date TFLs
vs. Oklahoma State, 11/5/60		3. 1961	1. at Kansas, 10/7/200025
5. IWICE (LAS1: VS. Dali State, 9/10/2000)	1	4. 1962	2. at Kansas, 10/31/9822
F		5. 1956	3. vs. Oregon State, 9/22/7920
Fewest Season (Since 1954)		6. 1958	at Tulsa, 9/13/7520
Rk Year	Cpl	7. 1980	vs. Wichita State, 9/21/7420
1. 1961		8. 1955	0
2. 1954		10. 1964	Season (Since 1968)
5. 1902	31	10. 130410 300 30.0	Rk Year TFL
Mast Cama		Most	1. 1998
Most Game	0.1		2. 1997
Rk Opponent, Date	Cpl	Rk Year Gms Yds Avg. 1. 2015	3. 2000
1. at Texas Tech, 11/9/2013		2. 2011	4. 2003
at Texas Tech, 10/15/2005		3. 2008	6. 1999
J. at 16xas 16th, 10/13/2011	40	4. 2007	7. 1996
Most Cosses (c)		5. 2012	8. 2006
Most Season (Since 1971)	0.1	6. 2009	19829
Rk Year 1. 2011	Cpl	7. 2005	10. 200781
2. 2012		8. 2014	200180
3. 2015		9. 2013	
·	200	10. 2010	SACKS
DACCINO VADDO ALLOWED			
PASSING YARDS ALLOWED		PASSING TOUCHDOWNS ALLOWED	Game (Since 1985)
Fewest Game			Rk Opponent, Date Sacks
Rk Opponent, Date	Yds	Fewest Game	1. at Kansas, 10/7/2000
1. at Oklahoma, 11/6/76		Rk Opponent, Date TDs	2. Many Times
2. vs. Northern Illinois, 9/30/95		1. Many Times	Last: at Baylor, 11/7/98
vs. Kansas, 10/10/70	4	Last: at Texas, 10/24/2015	0
4. vs. Ball State, 9/16/2000		Format Conson	Season (Since 1985)
5. vs. Indiana State, 9/5/98		Fewest Season (Since 1960)	Rk Year Sack
vs. Kansas, 10/23/76		Rk Year TDs	1. 2003
7. vs. Colorado, 11/20/76		1. 1960	2. 1997
8. vs. Baylor, 10/30/99		2. 1997	3. 2000
9. vs. Iowa State, 10/18/69		4. 1999	4. 2002
10. VO. 10/03 MXIVI, 10/4//J	20	1979	1993
Fowart Coccon (c) 105 th			7. 1996
Fewest Season (Since 1954)	V.I.	Most Game	8. 2015
Rk Year	Yds 515	Rk Opponent, Date TDs	199538.0
1. 1954 2. 1960		1. at Texas Tech, 10/10/20098	10. 1994
3. 1961		2. at Nebraska, 11/10/2007	
4. 1962		3. vs. Texas Tech, 10/4/2008	Fewest Sacks (Since 1985)
5. 1956			Game
6. 1958		Most Season (Since 1971)	Season
7. 1957		Rk Year TDs	- , - · · ·
8. 1964		1. 2007	
9. 1980		2. 2011	
	1 000	L. L01120	
10. 1963	.1,006	2008	
10. 1963	.1,006	2008	
10. 1963	.1,006		

	٠	Other 250 Career Tacklers		1973	Gordon Chambliss	49	34	83
INDIVIDUAL	- 4	11. Jaime Mendez, 1990-93	313	1974	Theopilis Bryant	31	59	90
TOTAL TACKLES		12. Jarrod Cooper, 1997-2000197 113	3 310	1975 1976	Gary Spani		101 101	153 151
TOTAL TACKLES	4	13. Chris Patterson, 1989-92		1977	Gary Spani		110	178
Game		14. James Walker, 1978-80		1978	William Fisher		70	142
	OT	16. Mike Kolich, 1968-70115 155		1979 1980	Tim Cole		68 59	129 106
Danny Lankas at Missouri, 11/11/67 Danny Lankas vs. Oklahoma State, 11/19/66		17. Brandon Archer, 2003-06		1981	Dan Ruzich	52	79	131
3. Gary Spani vs. Iowa State, 11/12/77		DeShawn Fogle, 1993-96		1982	Dan Ruzich		94	150
Greg Jones at Oklahoma, 10/28/72		20. Travis Ochs, 1995-98		1983 1984	Reggie Singletary Barton Hundley		40 36	99 133
Danny Lankas at Colorado, 10/1/66		21. Jonathan Truman, 2011-14169 90		1985	Barton Hundley		61	136
Danny Lankas vs. Missouri, 10/8/66		22. Tysyn Hartman, 2007-11		1986	Matt Wallerstedt		75	93
Gary Spani vs. Colorado, 11/20/76		Percell Gaskins, 1993-95		1987 1988	Matt Wallerstedt Marcus Miller		101 47	165 102
Danny Lankas vs. Iowa State, 11/12/66	.24	25. Brad Lambert, 1984-87		1989	Brooks Barta		47 45	81
10. Dan Ruzich vs. Missouri, 10/9/82		26. William Price, 1988-91142		1990	Brooks Barta	36	69	105
Gary Spani vs. Missouri, 10/9/76 Gary Spani vs. Missouri, 11/2/74				1991	Brooks Barta		73	108
Danny Lankas at Oklahoma, 11/5/66		UNASSISTED TACKLES		1992 1993	Brooks BartaKirby Hocutt		94 78	142 135
,				1994	Chuck Marlowe		30	96
Season		Season Rk Player, Year	UT	1995	Percell Gaskins		58	97
• '	OT	1. Josh Buhl, 2003		1996 1997	DeShawn Fogle Jeff Kelly		65 52	112 110
	84	2. Barton Hundley, 1984		1998	Mark Simoneau		37	95
	.78 .78	3. Jonathan Truman, 2014		1999	Mark Simoneau		25	91
	75	4. Reggie Singletary, 1981		2000	Monty Beisel		56	102
	65	5. Josh Buhl, 2002		2001 2002	Ben Leber Josh Buhl		18 58	73 135
	53	7. Rashad Washington, 2003		2003	Josh Buhl		75	184
	.51 .50	8. Danny Lankas, 1967		2004	Brandon Archer		40	75
	42	9. Blake Slaughter, 2013		2005 2006	Brandon Archer Brandon Archer		29 56	72 106
William Fisher, 197872 70	42	William Fisher, 1978	72	2007	Justin McKinney		23	74
**	36	0		2008	Joshua Moore	53	23	76
	.35 .35	Career Rk Player, Years	UT	2009	Emmanuel Lamur		24	68
	34	1. Mark Simoneau, 1996-99		2010 2011	David Garrett Arthur Brown		24 44	92 101
15. Barton Hundley, 1984	.33	2. Josh Buhl, 2000-03		2012	Arthur Brown		35	100
	31	3. Gary Spani, 1974-77		2013	Blake Slaughter		38	110
	.29 .28	4. Jarrod Cooper, 1997-2000		2014 2015	Jonathan Truman Elijah Lee		49 14	128 80
	27	5. Barton Hundley, 1981-82, 84-85		2013	Elijali Lee	00	14	00
20. Carl Pennington, 197540 78	18	7. Jaime Mendez, 1990-93		TAC	NI EC EOD I OCC			
0 0 0		8. Ty Zimmerman, 2010-13			CKLES FOR LOSS	ME ADEAC	WIIFN N	244
Season By Class		Ty Zimmerman, 2010-13 Jonathan Truman, 2011-14	169	HALF 1	TFLs NOT COUNTED UNTIL 2000 IN SOM		WHEN NO	CAA
Senior	ıtal	8. Ty Zimmerman, 2010-13	169	HALF 1 MADE	TFLS NOT COUNTED UNTIL 2000 IN SON TFLS AN OFFICIAL STATISTICAL CATEG		WHEN NO	CAA
Senior Rk Player, Year To	ital 84	Ty Zimmerman, 2010-13 Jonathan Truman, 2011-14 Lamar Chapman, 1996-99	169	HALF T MADE Gam	IFLS NOT COUNTED UNTIL 2000 IN SON TFLS AN OFFICIAL STATISTICAL CATEG e (Since 1968)			
Senior	84	Ty Zimmerman, 2010-13 Jonathan Truman, 2011-14	169	HALF T MADE Gam Rk F	IFLs NOT COUNTED UNTIL 2000 IN SOM TFLs AN OFFICIAL STATISTICAL CATEG (CSince 1968) Player vs./at Opponent, Date	ORY	TFL	Yds 24
Senior Rk Player, Year To 1. Josh Buhl, 2003	.78 .78	Ty Zimmerman, 2010-13 Jonathan Truman, 2011-14 Lamar Chapman, 1996-99	169	HALF T MADE Gam Rk F 1. C 2. K	IFLS NOT COUNTED UNTIL 2000 IN SOM TFLS AN OFFICIAL STATISTICAL CATEG © (Since 1968) Player vs./at Opponent, Date Chris Johnson at Kansas, 10/7/2000 (evin Humphrey vs. TCU, 9/21/85	CORY	TFL 6.5	Yds 24 26
Senior Rk Player, Year To 1. Josh Buhl, 2003	.84 .78 .78 .65	8. Ty Zimmerman, 2010-13	169 168	HALF 1 MADE Gam Rk F 1. C 2. K 3. Is	FFLs NOT COUNTED UNTIL 2000 IN SOM TFLs AN OFFICIAL STATISTICAL CATEG © (Since 1968) Player vs./at Opponent, Date Chris Johnson at Kansas, 10/7/2000 (evin Humphrey vs. TCU, 9/21/85an Campbell vs. Illinois State, 9/2/2006.	ORY	TFL 6.5 5.5	Yds 24
Senior Rk Player, Year To 1. Josh Buhl, 2003	.84 .78 .78 .65	8. Ty Zimmerman, 2010-13	169 168 AT	HALF I MADE Gam Rk F 1. C 2. K 3. Ia 4. M	IFLS NOT COUNTED UNTIL 2000 IN SOM TFLS AN OFFICIAL STATISTICAL CATEG © (Since 1968) Player vs./at Opponent, Date Chris Johnson at Kansas, 10/7/2000 (evin Humphrey vs. TCU, 9/21/85 an Campbell vs. Illinois State, 9/2/2006. Many Times.	CORY	TFL 6.55.55.04.5	Yds 24 26 21
Senior Rk Player, Year To 1. Josh Buhl, 2003	.84 .78 .78 .65	8. Ty Zimmerman, 2010-13	169 168 AT 110 109	HALF I MADE Gam Rk F 1. C 2. K 3. Ia 4. M	FFLs NOT COUNTED UNTIL 2000 IN SOM TFLs AN OFFICIAL STATISTICAL CATEG © (Since 1968) Player vs./at Opponent, Date Chris Johnson at Kansas, 10/7/2000 (evin Humphrey vs. TCU, 9/21/85an Campbell vs. Illinois State, 9/2/2006.	CORY	TFL 6.55.55.04.5	Yds 24 26
Senior Rk Player, Year To		8. Ty Zimmerman, 2010-13	169 168 AT 110 109	HALFT MADE Gam Rk F 1. C 2. K 3. Is 4. M	TFLs NOT COUNTED UNTIL 2000 IN SOM TFLs AN OFFICIAL STATISTICAL CATEG © (Since 1968) Player vs./at Opponent, Date Chris Johnson at Kansas, 107/2000 (sevin Humphrey vs. TCU, 9/21/85 an Campbell vs. Illinois State, 9/2/2006 Many Times ast: Josh Buhl at Baylor, 10/26/2002	CORY	TFL 6.55.55.04.5	Yds 24 26 21
Senior Rk Player, Year To	.84 .78 .78 .65 .50	8. Ty Zimmerman, 2010-13	AT109105101101	Gam Rk F 1. C 2. K 3. Ia 4. M	IFLS NOT COUNTED UNTIL 2000 IN SOM TFLS AN OFFICIAL STATISTICAL CATEG © (Since 1968) Player vs./at Opponent, Date Chris Johnson at Kansas, 10/7/2000 (evin Humphrey vs. TCU, 9/21/85 an Campbell vs. Illinois State, 9/2/2006. Many Times.	CORY	TFL 6.55.55.04.5	Yds 24 26 21
Senior Rk Player, Year To	.84 .78 .78 .65 .50	8. Ty Zimmerman, 2010-13	AT109105101101101	HALF 1 MADE Gam Rk F 1. C 2. K 3. Ia 4. M L Seas Rk F 1. F	FFLs NOT COUNTED UNTIL 2000 IN SOM TFLs AN OFFICIAL STATISTICAL CATEG © (Since 1968) Player vs./at Opponent, Date Chris Johnson at Kansas, 10/7/2000 (evin Humphrey vs. TCU, 9/21/85 an Campbell vs. Illinois State, 9/2/2006 Many Times ast: Josh Buhl at Baylor, 10/26/2002 SOII (Since 1968) Player, Year Reggie Singletary, 1981	ORY	TFL6.55.55.04.54.5	Yds 24 26 21
Senior Rk Player, Year To	.84 .78 .78 .65 .50 .75 .51 .35	8. Ty Zimmerman, 2010-13	AT 110 101 101 101 101 101 101 101 101 10	HALF 1 MADE Gam Rk F 1. C 2. K 3. Ia 4. M L Seas Rk F 1. R 2. C	FFLs NOT COUNTED UNTIL 2000 IN SOM TFLs AN OFFICIAL STATISTICAL CATEG © (Since 1968) Player vs./at Opponent, Date Chris Johnson at Kansas, 10/7/2000 (evin Humphrey vs. TCU, 9/21/85 an Campbell vs. Illinois State, 9/2/2006 Many Times ast: Josh Buhl at Baylor, 10/26/2002 SOII (Since 1968) Player, Year Reggie Singletary, 1981 Chris Johnson, 2000	ORY	TFL6.55.04.54.54.54.54.5	Yds 24 26 21 18 Yds 149 103
Senior Rk Player, Year To	.84 .78 .78 .65 .50 .75 .51 .35	8. Ty Zimmerman, 2010-13	AT 110 105 101 101 101 101 101 94 94	### ##################################	IFLs NOT COUNTED UNTIL 2000 IN SOM TFLs AN OFFICIAL STATISTICAL CATEG © (Since 1968) Player vs./at Opponent, Date Chris Johnson at Kansas, 10/7/2000 (Sevin Humphrey vs. TCU, 9/21/85	PORY	TFL6.55.04.54.54.54.54.54.5	Yds 24 26 21 18 Yds 149 103 100
Senior Rk Player, Year Tc	84 178 178 165 150 175 151 135 135 135 133	8. Ty Zimmerman, 2010-13	AT	### HALF 1 ### MADE Gam Rk F 1. C 2. K 3. I: 4. M L Seas Rk F 2. C 3. J. J.	FFLs NOT COUNTED UNTIL 2000 IN SOM TFLs AN OFFICIAL STATISTICAL CATEG © (Since 1968) Player vs./at Opponent, Date Chris Johnson at Kansas, 10/7/2000 (evin Humphrey vs. TCU, 9/21/85 an Campbell vs. Illinois State, 9/2/2006 Many Times ast: Josh Buhl at Baylor, 10/26/2002 SOII (Since 1968) Player, Year Reggie Singletary, 1981 Chris Johnson, 2000	PORY	TFL6.55.54.5	Yds 24 26 21 18 Yds 149 103 100 126
Senior Rk Player, Year To	84 78 78 65 50 75 51 35 33 33	8. Ty Zimmerman, 2010-13 9. Jonathan Truman, 2011-14 10. Lamar Chapman, 1996-99 ASSISTED TACKLES Season Rk Player, Year 1. Gary Spani, 1977 2. Danny Lankas, 1966 3. Danny Lankas, 1967 4. Matt Wallerstedt, 1987 Gary Spani, 1976 Gary Spani, 1976 Gary Spani, 1975 7. Brooks Barta, 1992 Dan Ruzich, 1982 9. Lon Austin, 1967 10. Dan Ruzich, 1981	AT	######################################	FTLs NOT COUNTED UNTIL 2000 IN SOM TFLs AN OFFICIAL STATISTICAL CATEG © (Since 1968) Player vs./at Opponent, Date Chris Johnson at Kansas, 10/7/2000 devin Humphrey vs. TCU, 9/21/85 an Campbell vs. Illinois State, 9/2/2006 Many Times a.st: Josh Buhl at Baylor, 10/26/2002 COII (Since 1968) Player, Year Reggie Singletary, 1981 Chris Johnson, 2000 eff Kelly, 1997 deff Kelly, 1998 Reggie Singletary, 1980 Reggie Singletary, 1980 Reggie Singletary, 1980 Reggie Singletary, 1980 Reggie Singletary, 1982	PORY	TFL6.55.55.04.54.528.025.024.024.023.020.0	Yds 24 26 21 18 Yds 149 103 100
Senior Rk Player, Year To	84 78 78 65 50 75 51 35 33 33	8. Ty Zimmerman, 2010-13	AT 110 109 101 101 101 101 101 101 101 101	### HALF 1 ### MADE Gam Rk F 1. C 2. K 4. M L Seas Rk F 1. R 2. C 3. J J 5. J 6. R 7. M	FTLs NOT COUNTED UNTIL 2000 IN SOM TFLs AN OFFICIAL STATISTICAL CATEG © (Since 1968) Player vs./at Opponent, Date Chris Johnson at Kansas, 10/7/2000 (evin Humphrey vs. TCU, 9/21/85 an Campbell vs. Illinois State, 9/2/2006 Many Times ast: Josh Buhl at Baylor, 10/26/2002 SOII (Since 1968) Player, Year Reggie Singletary, 1981 Chris Johnson, 2000 eff Kelly, 1997 ames Walker, 1980 eff Kelly, 1998 Reggie Singletary, 1982 Monty Beisel, 2000	CORY	TFL6.55.04.54.528.024.024.024.023.020.021.020.019.0	Yds 24 26 21 18 Yds 149 103 100 126 92 71 111
Senior Rk Player, Year To	84 78 78 65 50 75 51 33 33 53 09 07	8. Ty Zimmerman, 2010-13	AT 110 109 105 101 101 101 101 101 101 101 101 107 79	### F P P P P P P P P P P P P P P P P P	FFLs NOT COUNTED UNTIL 2000 IN SOM TFLs AN OFFICIAL STATISTICAL CATEG © (Since 1968) Player vs./at Opponent, Date Chris Johnson at Kansas, 10/7/2000 (evein Humphrey vs. TCU, 9/21/85	CORY	TFL6.55.54.54.54.525.024.024.023.024.023.021.0 .	Yds 24 26 21 18 Yds 149 103 100 126 92 71 111 101
Senior Rk Player, Year To	84 78 78 65 50 75 51 33 33 53 09 07 05	8. Ty Zimmerman, 2010-13	AT	### FI PROPERTY OF THE PROPERT	FTLs NOT COUNTED UNTIL 2000 IN SOM TFLs AN OFFICIAL STATISTICAL CATEG © (Since 1968) Player vs./at Opponent, Date Chris Johnson at Kansas, 10/7/2000 devin Humphrey vs. TCU, 9/21/85 an Campbell vs. Illinois State, 9/2/2006 Many Times ast: Josh Buhl at Baylor, 10/26/2002 SON (Since 1968) Player, Year Reggie Singletary, 1981 Chris Johnson, 2000 deff Kelly, 1997 ames Walker, 1980 deff Kelly, 1998 Reggie Singletary, 1982 Monty Beisel, 2000 (evin Humphrey, 1985 Ryan Mueller, 2013	CORY	TFL6.55.54.54.54.528.024.0	Yds 24 26 21 18 Yds 149 103 100 126 92 71 111 101 82
Senior Rk Player, Year To	84 78 78 65 50 75 51 33 33 53 09 07 05	8. Ty Zimmerman, 2010-13	AT	### FT PMADE Gam Rk F 1. C 2. K 3. I 4. M L Seas Rk F 2. C 3. J 5. J 6. R 7. M 9. R 10. C	FFLs NOT COUNTED UNTIL 2000 IN SOM TFLs AN OFFICIAL STATISTICAL CATEG © (Since 1968) Player vs./at Opponent, Date Chris Johnson at Kansas, 10/7/2000 (evein Humphrey vs. TCU, 9/21/85	CORY	TFL6.5	Yds 24 26 21 18 Yds 149 103 100 126 92 71 111 101
Senior Rk Player, Year To	.844 .778 .778 .655 .500 .775 .511 .335 .335 .335 .333 .533 .099 .007 .005	8. Ty Zimmerman, 2010-13	AT	### FT PMADE Gam Rk F 1. C 2. K 3. I 4. M L Seas Rk F 2. C 3. J 5. J 6. R 7. M 9. R 10. C	FFLs NOT COUNTED UNTIL 2000 IN SOM TFLs AN OFFICIAL STATISTICAL CATEG © (Since 1968) Player vs./at Opponent, Date Chris Johnson at Kansas, 10/7/2000 (sevin Humphrey vs. TCU, 9/21/85	CORY	TFL6.5	Yds 24 26 21 18 Yds 149 103 100 126 92 71 111 101 82 83
Senior Rk Player, Year To	.844 .778 .778 .655 .500 .775 .511 .335 .335 .335 .335 .099 .07 .005 .004	8. Ty Zimmerman, 2010-13. 9. Jonathan Truman, 2011-14. 10. Lamar Chapman, 1996-99. ASSISTED TACKLES Season Rk Player, Year 1. Gary Spani, 1977 2. Danny Lankas, 1966 3. Danny Lankas, 1967 4. Matt Wallerstedt, 1987 Gary Spani, 1976 Gary Spani, 1976 Gary Spani, 1975 7. Brooks Barta, 1992 Dan Ruzich, 1982 9. Lon Austin, 1967 10. Dan Ruzich, 1981 Career Rk Player, Years 1. Gary Spani, 1974-77 2. Brooks Barta, 1989-92 3. Theopilis Bryant, 1973-76 4. Matt Wallerstedt, 1984-87 5. Danny Lankas, 1965-67	AT 110 101 101 101 101 101 101 101 101 10	######################################	FFLs NOT COUNTED UNTIL 2000 IN SOM TFLs AN OFFICIAL STATISTICAL CATEG © (Since 1968) Player vs./at Opponent, Date Chris Johnson at Kansas, 10/7/2000 (sevin Humphrey vs. TCU, 9/21/85	CORY	TFL6.5	Yds 24 26 21 18 Yds 149 103 100 126 92 71 111 101 82 83
Senior Rk Player, Year Tc	.844 .778 .778 .655 .500 .775 .511 .335 .335 .335 .333 .009 .007 .005 .004	8. Ty Zimmerman, 2010-13. 9. Jonathan Truman, 2011-14. 10. Lamar Chapman, 1996-99. ASSISTED TACKLES Season Rk Player, Year 1. Gary Spani, 1977. 2. Danny Lankas, 1966. 3. Danny Lankas, 1967. 4. Matt Wallerstedt, 1987. Gary Spani, 1976. Gary Spani, 1976. Gary Spani, 1975. 7. Brooks Barta, 1992. Dan Ruzich, 1982. 9. Lon Austin, 1967. 10. Dan Ruzich, 1981. Career Rk Player, Years 1. Gary Spani, 1974-77. 2. Brooks Barta, 1989-92. 3. Theopilis Bryant, 1973-76. 4. Matt Wallerstedt, 1984-87. 5. Danny Lankas, 1965-67. 6. Dan Ruzich, 1979-82.	AT 110 101 101 101 101 101 101 101 101 10	######################################	FTLs NOT COUNTED UNTIL 2000 IN SOM TFLs AN OFFICIAL STATISTICAL CATEG © (Since 1968) Player vs./at Opponent, Date Chris Johnson at Kansas, 10/7/2000 kevin Humphrey vs. TCU, 9/21/85 an Campbell vs. Illinois State, 9/2/2006 Many Times. ast: Josh Buhl at Baylor, 10/26/2002 SOM (Since 1968) Player, Year Reggie Singletary, 1981 Chris Johnson, 2000 eff Kelly, 1997 ames Walker, 1980 eff Kelly, 1998 Reggie Singletary, 1982 Monty Beisel, 2000 (kevin Humphrey, 1985 Ryan Mueller, 2013 Darren Howard, 1997 Dirk Ochs, 1995 Player, Years	CORY	TFL6.55.54.54.54.528.024.024.023.020.018.018.018.018.0	Yds 24 26 21 18 Yds 149 103 100 126 92 71 111 101 82 83
Senior Rk Player, Year Tc	.844 .788 .788 .665 .500 .755 .511 .355 .335 .335 .335 .336 .009 .007 .005 .004	8. Ty Zimmerman, 2010-13 9. Jonathan Truman, 2011-14 10. Lamar Chapman, 1996-99 ASSISTED TACKLES Season Rk Player, Year 1. Gary Spani, 1977 2. Danny Lankas, 1966 3. Danny Lankas, 1967 4. Matt Wallerstedt, 1987 Gary Spani, 1976 Gary Spani, 1976 Gary Spani, 1975 7. Brooks Barta, 1992 Dan Ruzich, 1982 9. Lon Austin, 1967 10. Dan Ruzich, 1981 Career Rk Player, Years 1. Gary Spani, 1974-77 2. Brooks Barta, 1989-92. 3. Theopilis Bryant, 1973-76 4. Matt Wallerstedt, 1984-87 5. Danny Lankas, 1965-67 6. Dan Ruzich, 1973-76 4. Matt Wallerstedt, 1984-87 5. Danny Lankas, 1965-67 6. Dan Ruzich, 1979-82 7. Carl Pennington, 1973-76	AT	### FI PROPERTY OF THE PROPERT	FLs NOT COUNTED UNTIL 2000 IN SOM TFLs AN OFFICIAL STATISTICAL CATEG © (Since 1968) Player vs./at Opponent, Date Chris Johnson at Kansas, 10/7/2000 (evin Humphrey vs. TCU, 9/21/85	CORY	TFL6.55.54.54.54.528.024.024.024.024.024.019.018.518.018.018.018.018.018.0	Yds 24 26 21 18 Yds 149 103 100 126 92 71 111 101 82 83 93 Yds 298
Senior Rk Player, Year Tc	.844 .788 .788 .665 .500 .755 .511 .355 .335 .335 .335 .336 .009 .007 .005 .004	8. Ty Zimmerman, 2010-13. 9. Jonathan Truman, 2011-14. 10. Lamar Chapman, 1996-99. ASSISTED TACKLES Season Rk Player, Year 1. Gary Spani, 1977. 2. Danny Lankas, 1966. 3. Danny Lankas, 1967. 4. Matt Wallerstedt, 1987. Gary Spani, 1976. Gary Spani, 1976. Gary Spani, 1975. 7. Brooks Barta, 1992. Dan Ruzich, 1982. 9. Lon Austin, 1967. 10. Dan Ruzich, 1981. Career Rk Player, Years 1. Gary Spani, 1974-77. 2. Brooks Barta, 1989-92. 3. Theopilis Bryant, 1973-76. 4. Matt Wallerstedt, 1984-87. 5. Danny Lankas, 1965-67. 6. Dan Ruzich, 1979-82.	AT 110 105 101 101 101 101 101 101 101 101	### F 1. C 2. K 3. L 4. M L L Seas Rk F 2. C 3. J J 5. J J 6. R F 10. C C C C C C C C C C C C C C C C C C C	FLs NOT COUNTED UNTIL 2000 IN SOM TFLs AN OFFICIAL STATISTICAL CATEG © (Since 1968) Player vs./at Opponent, Date Chris Johnson at Kansas, 10/7/2000 Gevin Humphrey vs. TCU, 9/21/85 an Campbell vs. Illinois State, 9/2/2006 Many Times ast: Josh Buhl at Baylor, 10/26/2002 SON (Since 1968) Player, Year Reggie Singletary, 1981 Chris Johnson, 2000 eff Kelly, 1997 ames Walker, 1980 deff Kelly, 1998 Reggie Singletary, 1982 Monty Beisel, 2000	CORY	TFL6.5	Yds 24 26 21 18 Yds 149 103 100 126 92 71 111 101 82 83 93 Yds 298 255
Senior Rk Player, Year To	.844 .788 .788 .665 .500 .755 .511 .355 .335 .335 .335 .336 .009 .007 .005 .004	8. Ty Zimmerman, 2010-13. 9. Jonathan Truman, 2011-14. 10. Lamar Chapman, 1996-99. ASSISTED TACKLES Season Rk Player, Year 1. Gary Spani, 1977 2. Danny Lankas, 1966 3. Danny Lankas, 1967 4. Matt Wallerstedt, 1987 Gary Spani, 1976 Gary Spani, 1976 Gary Spani, 1975. 7. Brooks Barta, 1992 Dan Ruzich, 1982 9. Lon Austin, 1967. 10. Dan Ruzich, 1981 Career Rk Player, Years 1. Gary Spani, 1974-77. 2. Brooks Barta, 1989-92. 3. Theopilis Bryant, 1973-76. 4. Matt Wallerstedt, 1984-87. 5. Danny Lankas, 1965-67. 6. Dan Ruzich, 1979-82. 7. Carl Pennington, 1973-76. 8. Percell Gaskins, 1993-95. Mike Kolich, 1968-70. 10. Josh Buhl, 2000-03.	AT 110 101 101 101 101 101 101 101 101 10	### FT PMADE Gam Rk F 1. C 2. K 3. II 4. M 4. L Seas Rk F 2. C 3. J 5. J 6. R 7. M 9. R 10. C Care Rk F 1. R 2. C 3. J 3. J 4. M 9. R 10. C 4. M 9. R 10. C 4. M 10. C 6. M 10. M 10. C 6. M 10. M 10. C 6. M 10. M	FLs NOT COUNTED UNTIL 2000 IN SOM TFLs AN OFFICIAL STATISTICAL CATEG © (Since 1968) Player vs./at Opponent, Date Chris Johnson at Kansas, 10/7/2000 (evin Humphrey vs. TCU, 9/21/85	CORY	TFL6.5	Yds 24 26 21 18 Yds 149 103 100 126 92 71 111 101 82 83 93 Yds 298
Senior Rk Player, Year To	.84 .78 .78 .65 .50 .75 .51 .33 .33 .33 .33 .33 .09 .07 .05 .04	8. Ty Zimmerman, 2010-13. 9. Jonathan Truman, 2011-14. 10. Lamar Chapman, 1996-99. ASSISTED TACKLES Season Rk Player, Year 1. Gary Spani, 1977. 2. Danny Lankas, 1966. 3. Danny Lankas, 1967. 4. Matt Wallerstedt, 1987. Gary Spani, 1976. Gary Spani, 1975. 7. Brooks Barta, 1992. Dan Ruzich, 1982. 9. Lon Austin, 1967. 10. Dan Ruzich, 1981. Career Rk Player, Years 1. Gary Spani, 1974-77. 2. Brooks Barta, 1989-92. 3. Theopilis Bryant, 1973-76. 4. Matt Wallerstedt, 1984-87. 5. Danny Lankas, 1965-67. 6. Dan Ruzich, 1979-82. 7. Carl Pennington, 1973-76. 8. Percell Gaskins, 1993-95. Mike Kolich, 1968-70.	AT 110 101 101 101 101 101 101 101 101 10	### FT PMADE Gam Rk F 1. C 2. K 3. II 4. N 4. N 5. J 6. R 7. N 8. P 10. C Care Rk F 1. R 2. C 3. J 4. R 4. R 5. J 6. R 7. N 8. R 9. R 10. C C Care Rk F 1. R 2. C 3. J 4. J 6. R 7. M 9. R 10. C C Care Rk F 1. R 2. C 3. J 6. R 7. M 9. R 10. C C Care Rk F 1. R 2. C 3. M 4. J 5. E	FLs NOT COUNTED UNTIL 2000 IN SOM TFLs AN OFFICIAL STATISTICAL CATEG © (Since 1968) Player vs./at Opponent, Date Chris Johnson at Kansas, 10/7/2000 Gevin Humphrey vs. TCU, 9/21/85 Gan Campbell vs. Illinois State, 9/2/2006 Many Times Last: Josh Buhl at Baylor, 10/26/2002 Jayer, Year Leggie Singletary, 1981 Chris Johnson, 2000 Geff Kelly, 1997 Gers Walker, 1980 Geff Kelly, 1998 Reggie Singletary, 1982 Monty Beisel, 2000 Gevin Humphrey, 1985 Rey and Mueller, 2013 Jarren Howard, 1997 Dirk Ochs, 1995 Jeff (Since 1968) Player, Years Leggie Singletary, 1981 Dirk Ochs, 1995 Mark Ochs, 1995 Gers Gingletary, 1981 Jeff (Since 1968) Player, Years Leggie Singletary, 1981 Jeff (Since 1968) Player, Years Leggie Singletary, 1981 Jeff (Since 1968) Player, Years Leggie Singletary, 1981 Jeff (Since 1968) Player, Years Leggie Singletary, 1981 Jeff (Since 1968) Player, Years Leggie Singletary, 1981 Jeff (Since 1968) Player, Years Leggie Singletary, 1981 Jeff (Since 1968) Player, Years Leggie Singletary, 1981 Jeff (Since 1968) Player, Years Leggie Singletary, 1981 Jeff (Since 1968) Player, Years Leggie Singletary, 1981 Jeff (Since 1968) Player, Years Leggie Singletary, 1981 Jeff (Since 1968) Jeff (Since 1968)	CORY	TFL6.55.54.54.54.54.524.024.024.023.020.019.018.018.018.018.018.047.052.052.052.046.0	Yds 24 26 21 18 Yds 149 103 100 126 92 71 111 101 82 83 93 Yds 298 255 200 192 166
Senior Rk Player, Year To	.844 .788 .788 .665 .500 .755 .511 .355 .335 .335 .335 .336 .009 .007 .005 .004	8. Ty Zimmerman, 2010-13. 9. Jonathan Truman, 2011-14. 10. Lamar Chapman, 1996-99. ASSISTED TACKLES Season Rk Player, Year 1. Gary Spani, 1977 2. Danny Lankas, 1966 3. Danny Lankas, 1967 4. Matt Wallerstedt, 1987 Gary Spani, 1976 Gary Spani, 1976 7. Brooks Barta, 1992 Dan Ruzich, 1982 9. Lon Austin, 1967. 10. Dan Ruzich, 1981 Career Rk Player, Years 1. Gary Spani, 1974-77 2. Brooks Barta, 1989-92 3. Theopilis Bryant, 1973-76 4. Matt Wallerstedt, 1984-87 5. Danny Lankas, 1965-67 6. Dan Ruzich, 1979-82 7. Carl Pennington, 1973-76 8. Percell Gaskins, 1993-95 Mike Kolich, 1968-70 10. Josh Buhl, 2000-03 Chris Patterson, 1989-92	AT 110 101 101 101 101 101 101 101 101 10	### FI PROPERTY OF THE PROPERT	FLs NOT COUNTED UNTIL 2000 IN SOM TFLs AN OFFICIAL STATISTICAL CATEG © (Since 1968) Player vs./at Opponent, Date Chris Johnson at Kansas, 10/7/2000 (evin Humphrey vs. TCU, 9/21/85	CORY	TFL6.55.54.54.54.524.024.024.019.018.018.018.018.018.018.047.046.0	Yds 24 26 21 18 Yds 149 103 100 126 92 71 111 101 82 83 93 Yds 298 255 200 192 166 197
Senior Rk Player, Year Tc	.844 .788 .788 .655 .500 .775 .511 .335 .335 .335 .335 .335 .009 .007 .005 .004	8. Ty Zimmerman, 2010-13. 9. Jonathan Truman, 2011-14. 10. Lamar Chapman, 1996-99. ASSISTED TACKLES Season Rk Player, Year 1. Gary Spani, 1977 2. Danny Lankas, 1966 3. Danny Lankas, 1967 4. Matt Wallerstedt, 1987 Gary Spani, 1976 Gary Spani, 1976 7. Brooks Barta, 1992 Dan Ruzich, 1982 9. Lon Austin, 1967. 10. Dan Ruzich, 1981 Career Rk Player, Years 1. Gary Spani, 1974-77 2. Brooks Barta, 1989-92 3. Theopilis Bryant, 1973-76 4. Matt Wallerstedt, 1984-87 5. Danny Lankas, 1965-67 6. Dan Ruzich, 1979-82 7. Carl Pennington, 1973-76 8. Percell Gaskins, 1993-95 Mike Kolich, 1968-70 10. Josh Buhl, 2000-03 Chris Patterson, 1989-92	AT 110 101 101 101 101 101 101 101 101 10	### F F F F F F F F F F F F F F F F F F	FLs NOT COUNTED UNTIL 2000 IN SOM TFLs AN OFFICIAL STATISTICAL CATEG © (Since 1968) Player vs./at Opponent, Date Chris Johnson at Kansas, 10/7/2000 Gevin Humphrey vs. TCU, 9/21/85 an Campbell vs. Illinois State, 9/2/2006 Many Times ast: Josh Buhl at Baylor, 10/26/2002 SON (Since 1968) Player, Year Reggie Singletary, 1981 Chris Johnson, 2000 eff Kelly, 1997 ames Walker, 1980 deff Kelly, 1998 Reggie Singletary, 1982 Monty Beisel, 2000 (Revin Humphrey, 1985 Ryan Mueller, 2013 Darren Howard, 1997 Dirk Ochs, 1995 Player, Years Reggie Singletary, 1981-83 Darren Howard, 1996-99 Mark Simoneau, 1996-99 Mark Simoneau, 1996-99 Reff Kelly, 1997-98 Ben Leber, 1998-2001 Hyle Wiren, 1993-96 Monty Beisel, 1997-2000	CORY	TFL	Yds 24 26 21 18 Yds 149 103 100 126 92 71 111 101 82 83 93 Yds 255 200 192 1666 197 224
Senior Rk Player, Year To	.844 .788 .788 .655 .500 .755 .51 .335 .335 .335 .335 .335 .336 .007 .005 .004 .005 .004 .005 .006 .007 .706 .007 .706 .007 .007 .007	8. Ty Zimmerman, 2010-13. 9. Jonathan Truman, 2011-14. 10. Lamar Chapman, 1996-99. ASSISTED TACKLES Season Rk Player, Year 1. Gary Spani, 1977 2. Danny Lankas, 1966 3. Danny Lankas, 1967 4. Matt Wallerstedt, 1987 Gary Spani, 1976 Gary Spani, 1975 7. Brooks Barta, 1992 Dan Ruzich, 1982 9. Lon Austin, 1967 10. Dan Ruzich, 1981 Career Rk Player, Years 1. Gary Spani, 1974-77. 2. Brooks Barta, 1989-92. 3. Theopilis Bryant, 1973-76 4. Matt Wallerstedt, 1984-87. 5. Danny Lankas, 1965-67. 6. Dan Ruzich, 1979-82. 7. Carl Pennington, 1973-76 8. Percell Gaskins, 1993-95 Mike Kolich, 1968-70. 10. Josh Buhl, 2000-03 Chris Patterson, 1989-92.	### AT #### AT ### AT #### AT ### AT #### AT ### AT #### AT ### AT ##### AT ### AT ### AT ### AT #### AT ### AT ### AT ### AT ### AT ##	### F P P P P P P P P P P P P P P P P P	FTLs NOT COUNTED UNTIL 2000 IN SOM TFLs AN OFFICIAL STATISTICAL CATEG © (Since 1968) Player vs./at Opponent, Date Chris Johnson at Kansas, 10/7/2000 devin Humphrey vs. TCU, 9/21/85 an Campbell vs. Illinois State, 9/2/2006 Many Times ast: Josh Buhl at Baylor, 10/26/2002 SON (Since 1968) Player, Year Reggie Singletary, 1981 Reggie Singletary, 1981 Reggie Singletary, 1982 Monty Beisel, 2000 Reff Kelly, 1998 Reggie Singletary, 1982 Monty Beisel, 2000 Revin Humphrey, 1985 Ryan Mueller, 2013 Darren Howard, 1997 Per (Since 1968) Player, Years Reggie Singletary, 1981-83. Darren Howard, 1996-99 Mark Simoneau, 1996-99 Reff Kelly, 1997-98 Ben Leber, 1998-2001 Wyle Wiren, 1993-96 Monty Beisel, 1997-2000 ames Walker, 1978-80	CORY	TFL6.55.54.54.54.54.524.024.024.024.024.019.019.018.518.018.018.018.046.045.045.046.046.046.045.045.045.045.045.041.0	Yds 24 26 21 18 Yds 149 103 100 126 92 71 111 101 82 83 93 Yds 298 255 200 192 166 197
Senior Rk Player, Year To	.844 .788 .786.550 .755.51 .335 .335 .335 .335 .335 .009 .007 .005 .004 .111 .811 .820 .799 .766	8. Ty Zimmerman, 2010-13. 9. Jonathan Truman, 2011-14. 10. Lamar Chapman, 1996-99. ASSISTED TACKLES Season Rk Player, Year 1. Gary Spani, 1977. 2. Danny Lankas, 1966. 3. Danny Lankas, 1967. 4. Matt Wallerstedt, 1987. Gary Spani, 1976. Gary Spani, 1975. 7. Brooks Barta, 1992. Dan Ruzich, 1982. 9. Lon Austin, 1967. 10. Dan Ruzich, 1981. Career Rk Player, Years 1. Gary Spani, 1974-77. 2. Brooks Barta, 1989-92. 3. Theopilis Bryant, 1973-76. 4. Matt Wallerstedt, 1984-87. 5. Danny Lankas, 1965-67. 6. Dan Ruzich, 1979-82. 7. Carl Pennington, 1973-76. 8. Percell Gaskins, 1993-95. Mike Kolich, 1968-70. 10. Josh Buhl, 2000-03. Chris Patterson, 1989-92. ANNUAL TACKLING LEADERS Year Player UT AN 1966. Danny Lankas. 1966. Danny Lankas. 66. 105	AT 110 101 101 101 101 101 101 101 101 10	### FT PMADE Gam Rk F 1. C 2. K 3. II 4. M 4. L Seas Rk F 2. C 3. J 5. J 6. R 7. M 9. R 10. C Care Rk F 1. R 2. C 3. J 4. J 5. E 8. M 7. M 8. J 9. C 8. J 9. C 8. S	FLs NOT COUNTED UNTIL 2000 IN SOM TFLs AN OFFICIAL STATISTICAL CATEG © (Since 1968) Player vs./at Opponent, Date Chris Johnson at Kansas, 10/7/2000 Gevin Humphrey vs. TCU, 9/21/85 an Campbell vs. Illinois State, 9/2/2006 Many Times ast: Josh Buhl at Baylor, 10/26/2002 SON (Since 1968) Player, Year Reggie Singletary, 1981 Chris Johnson, 2000 eff Kelly, 1997 ames Walker, 1980 deff Kelly, 1998 Reggie Singletary, 1982 Monty Beisel, 2000 (Revin Humphrey, 1985 Ryan Mueller, 2013 Darren Howard, 1997 Dirk Ochs, 1995 Player, Years Reggie Singletary, 1981-83 Darren Howard, 1996-99 Mark Simoneau, 1996-99 Mark Simoneau, 1996-99 Reff Kelly, 1997-98 Ben Leber, 1998-2001 Hyle Wiren, 1993-96 Monty Beisel, 1997-2000	CORY	TFL6.5	Yds 24 26 21 18 Yds 149 103 100 126 92 71 111 101 82 83 93 Yds 298 255 200 192 166 197 224 198
Senior Rk Player, Year To	.844 .788 .788 .655 .500 .755 .51 .335 .335 .335 .335 .335 .336 .007 .005 .004 .005 .004 .005 .006 .007 .706 .007 .706 .007 .007 .007	8. Ty Zimmerman, 2010-13. 9. Jonathan Truman, 2011-14. 10. Lamar Chapman, 1996-99. ASSISTED TACKLES Season Rk Player, Year 1. Gary Spani, 1977. 2. Danny Lankas, 1966. 3. Danny Lankas, 1967. 4. Matt Wallerstedt, 1987. Gary Spani, 1975. 7. Brooks Barta, 1992. Dan Ruzich, 1982. 9. Lon Austin, 1967. 10. Dan Ruzich, 1981. Career Rk Player, Years 1. Gary Spani, 1974-77. 2. Brooks Barta, 1992- Dan Ruzich, 1981. Career Rk Player, Years 1. Gary Spani, 1974-77. 2. Brooks Barta, 1989-92. 3. Theopills paynat, 1973-76. 4. Matt Wallerstedt, 1984-87. 5. Danny Lankas, 1965-67. 6. Dan Ruzich, 1979-82. 7. Carl Pennington, 1973-76. 8. Percell Gaskins, 1993-95. Mike Kolich, 1968-70. 10. Josh Buhl, 2000-03. Chris Patterson, 1989-92. ANNUAL TACKLING LEADERS Vear Player UT AT 1966 Danny Lankas. 66 100. 1967 Danny Lankas. 66 100.	AT	### FT PMADE Gam Rk F 1. C 2. K 3. II 4. M 4. L Seas Rk F 2. C 3. J 5. J 6. R 7. M 9. R 10. C Care Rk F 1. R 2. C 3. J 4. J 5. E 8. M 7. M 8. J 9. C 8. J 9. C 8. S	### FILS NOT COUNTED UNTIL 2000 IN SOM TFLs AN OFFICIAL STATISTICAL CATEG #### G (Since 1968) Player vs./at Opponent, Date ### Chris Johnson at Kansas, 107/2000 ### Cevin Humphrey vs. TCU, 9/21/85 ### Can Campbell vs. Illinois State, 9/2/2006 ### Many Times ### Lillinois State, 9/2/2006 ### Lillinois St	CORY	TFL6.5	Yds 24 26 21 18 Yds 149 103 100 126 92 71 111 101 82 83 93 Yds 298 255 200 192 166 197 224 198 176
Senior Rk Player, Year To	.844 .788 .788 .655 .500 .775 .511 .335 .335 .335 .335 .335 .335 .009 .007 .005 .004 .004 .004 .007 .005 .004 .007 .007 .007 .008 .009 .009 .009 .009 .009 .009 .009	8. Ty Zimmerman, 2010-13. 9. Jonathan Truman, 2011-14. 10. Lamar Chapman, 1996-99. ASSISTED TACKLES Season Rk Player, Year 1. Gary Spani, 1977. 2. Danny Lankas, 1966. 3. Danny Lankas, 1967. 4. Matt Wallerstedt, 1987. Gary Spani, 1975. 7. Brooks Barta, 1992. Dan Ruzich, 1982. 9. Lon Austin, 1967. 10. Dan Ruzich, 1981. Career Rk Player, Years 1. Gary Spani, 1974-77. 2. Brooks Barta, 1992. Dan Ruzich, 1981. Career Rk Player, Years 1. Gary Spani, 1974-77. 2. Brooks Barta, 1989-92. 3. Theopilis Paynat, 1973-76. 4. Matt Wallerstedt, 1984-87. 5. Danny Lankas, 1965-67. 6. Dan Ruzich, 1979-82. 7. Carl Pennington, 1973-76. 8. Percell Gaskins, 1993-95. Mike Kolich, 1968-70. 10. Josh Buhl, 2000-03. Chris Patterson, 1989-92. ANNUAL TACKLING LEADERS Year Player UT An 1966 Danny Lankas. 1066 Danny Lankas. 1066 Danny Lankas. 1066 Danny Lankas. 1076	AT 110 105 105 105 105 105 105 105 105 105	### FT PMADE Gam Rk F 1. C 2. K 3. II 4. M 4. L Seas Rk F 2. C 3. J 5. J 6. R 7. M 9. R 10. C Care Rk F 1. R 2. C 3. J 4. J 5. E 8. M 7. M 8. J 9. C 8. J 9. C 8. S	### FILS NOT COUNTED UNTIL 2000 IN SOM TFLs AN OFFICIAL STATISTICAL CATEG #### G (Since 1968) Player vs./at Opponent, Date ### Chris Johnson at Kansas, 107/2000 ### Cevin Humphrey vs. TCU, 9/21/85 ### Can Campbell vs. Illinois State, 9/2/2006 ### Many Times ### Lillinois State, 9/2/2006 ### Lillinois St	CORY	TFL6.5	Yds 24 26 21 18 Yds 149 103 100 126 92 71 111 101 82 83 93 Yds 298 255 200 192 166 197 224 198 176
Senior Rk Player, Year To	.844 .788 .788 .655 .500 .755 .513 .335 .335 .335 .335 .335 .335 .3	8. Ty Zimmerman, 2010-13. 9. Jonathan Truman, 2011-14. 10. Lamar Chapman, 1996-99. ASSISTED TACKLES Season Rk Player, Year 1. Gary Spani, 1977 2. Danny Lankas, 1966 3. Danny Lankas, 1967 4. Matt Wallerstedt, 1987 Gary Spani, 1976 Gary Spani, 1976 Gary Spani, 1976 7. Brooks Barta, 1992 Dan Ruzich, 1982 9. Lon Austin, 1967 10. Dan Ruzich, 1981 Career Rk Player, Years 1. Gary Spani, 1974-77 2. Brooks Barta, 1989-92 3. Theopilis Bryant, 1973-76 4. Matt Wallerstedt, 1984-87 5. Danny Lankas, 1965-67 6. Dan Ruzich, 1979-82 7. Carl Pennington, 1973-76 8. Percell Gaskins, 1993-95 Mike Kolich, 1968-70 10. Josh Buhl, 2000-03 Chris Patterson, 1989-92 ANNUAL TACKLING LEADERS Year Player UT All 1966 1966 Danny Lankas	AT 110 101 101 101 101 101 101 101 101 10	### FT PMADE Gam Rk F 1. C 2. K 3. II 4. M 4. L Seas Rk F 2. C 3. J 5. J 6. R 7. M 9. R 10. C Care Rk F 1. R 2. C 3. J 4. J 5. E 8. M 7. M 8. J 9. C 8. J 9. C 8. S	### FILS NOT COUNTED UNTIL 2000 IN SOM TFLs AN OFFICIAL STATISTICAL CATEG #### G (Since 1968) Player vs./at Opponent, Date ### Chris Johnson at Kansas, 107/2000 ### Cevin Humphrey vs. TCU, 9/21/85 ### Can Campbell vs. Illinois State, 9/2/2006 ### Many Times ### Lillinois State, 9/2/2006 ### Lillinois St	CORY	TFL6.5	Yds 24 26 21 18 Yds 149 103 100 126 92 71 111 101 82 83 93 Yds 298 255 200 192 166 197 224 198 176
Senior Rk Player, Year To	.844 .788 .788 .655 .500 .775 .51 .335 .335 .333 .533 .533 .533 .090 .07 .005 .004 .111 .81 .800 .79 .76 .76 .76	8. Ty Zimmerman, 2010-13. 9. Jonathan Truman, 2011-14. 10. Lamar Chapman, 1996-99. ASSISTED TACKLES Season Rk Player, Year 1. Gary Spani, 1977 2. Danny Lankas, 1966 3. Danny Lankas, 1967 4. Matt Wallerstedt, 1987 Gary Spani, 1976 Gary Spani, 1976 Paroks Barta, 1992 Dan Ruzich, 1982 9. Lon Austin, 1967. 10. Dan Ruzich, 1981 Career Rk Player, Years 1. Gary Spani, 1974-77 2. Brooks Barta, 1989-92. 3. Theopilis Bryant, 1973-76 4. Matt Wallerstedt, 1984-87. 5. Danny Lankas, 1965-67. 6. Dan Ruzich, 1979-82. 7. Carl Pennington, 1973-76 8. Percell Gaskins, 1993-95 Mike Kolich, 1968-70. 10. Josh Buhl, 2000-03 Chris Patterson, 1989-92. ANNUAL TACKLING LEADERS Year Player UT A1 1966 Danny Lankas	AT 110 101 101 101 101 101 101 101 101 10	### FT PMADE Gam Rk F 1. C 2. K 3. II 4. M 4. L Seas Rk F 2. C 3. J 5. J 6. R 7. M 9. R 10. C Care Rk F 1. R 2. C 3. J 4. J 5. E 8. M 7. M 8. J 9. C 8. J 9. C 8. S	### FILS NOT COUNTED UNTIL 2000 IN SOM TFLs AN OFFICIAL STATISTICAL CATEG #### G (Since 1968) Player vs./at Opponent, Date ### Chris Johnson at Kansas, 107/2000 ### Cevin Humphrey vs. TCU, 9/21/85 ### Can Campbell vs. Illinois State, 9/2/2006 ### Many Times ### Lillinois State, 9/2/2006 ### Lillinois St	CORY	TFL6.5	Yds 24 26 21 18 Yds 149 103 100 126 92 71 111 101 82 83 93 Yds 298 255 200 192 166 197 224 198 176

SACKS		No.	1997 Darren Howard		68 74	BLOCKED KICKS	
Game (Since 1985)	671	11 0	1999 Mark Simoneau		56	Game	
Rk Player vs./at Opponent, Date		Sacks	Monty Beisel	6.5	43	Rk Player vs./at Opponent, Date	Blk
1. Chris Johnson at Missouri, 11/18/2000		4.0	2000 Chris Johnson		63	1. Raphael Guidry at Texas Tech, 10/15/2011	
2. Jordan Willis vs. Louisiana Tech, 9/19/2015		3.5	2001 Ben Leber		30 82	Rashad Washington vs. Colorado, 10/18/2003	
3. Ryan Mueller at Texas Tech, 11/9/2013			2003 Andrew Shull		62 48	Josh Buhl vs. Syracuse, 12/29/2001	
Ian Campbell vs. Illinois State, 9/2/2006			2004 Scott Edmonds		48	Michael Kuhn vs. Utah State, 9/12/70	
Andrew Shull vs. Baylor, 11/1/2003 Andrew Shull at Baylor, 10/26/2002			2005 Tearrius George		24	•	
Mario Fatafehi vs. Ball State, 9/16/2000			2006 Ian Campbell		67	Season	
Darren Howard vs. Washington, 12/29/99			2007 Ian Campbell		34 25	Rk Player, Year	Blk
Joe Bob Clements at Colorado, 10/10/98			2008 Ian Campbell		67	Raphael Guidry, 2011 Travis Britz, 2013	
Darren Howard at Iowa State, 11/22/97		3.0	2010 Prizell Brown		25	Rashad Washington, 2003	
Jeff Kelly vs. Bowling Green, 9/27/97			2011 Meshak Williams	7.0	59	Michael Kuhn, 1970	
Nyle Wiren vs. Texas Tech, 8/31/96			2012 Meshak Williams		74	5. Ian Campbell, 2008	
Nyle Wiren vs. Kansas, 10/28/95			2013 Ryan Mueller		66	Chuck Marlowe, 1994	
Nyle Wiren vs. Iowa State, 11/5/94		3.0	2014 Ryan Mueller 2015 Jordan Willis		40 48		
Season (Since 1985)			2010 3010011 111110		10	Career	
Rk Player, Year	Sacks	Yds	PASSES DEFENDED			Rk Player, Years	Blk
1. Ryan Mueller, 2013		66	LASSES DELENDED			1. Travis Britz, 2013-15	
lan Campbell, 2006	11.5	67	Season			Raphael Guidry, 2011	
Nyle Wiren, 1996		66	Rk Player, Year		PD	Brice Libel, 1997-2000	
4. Chris Johnson, 2000		63	1. Chris Canty, 1995			Chuck Marlowe, 1993-95	
Darren Howard, 1997		68	2. Dyshod Carter, 2000			Jaime Mendez, 1990-93	
Dirk Ochs, 1995		69	3. Terence Newman, 2002			Michael Kuhn, 1969-70	
7. Meshak Williams, 2012		74	Ron Dickerson, 1970				
Monty Beisel, 2000 Darren Howard, 1998		98 74	5. John Butler, 2000				
10. Andrew Shull, 2002		74 82	Clarence scott. 1968			TEAM	
	10.0	UL.	5.5.5.55 500tt, 1000		10		
Senior	_		Career			INTERCEPTIONS	
Rk Player, Year	Sacks	Yds	Rk Player, Years		PD	Game	
1. Nyle Wiren, 1996		66 62	1. Chris Canty, 1994-96			Rk Opponent, Date	INT
Chris Johnson, 2000 Dirk Ochs, 1995		63 69	2. Dyshod Carter, 1997-2000			1. at Missouri, 11/17/51	
5. DIIK OCIIS, 1995	11.0	09	3. Jaime Mendez, 1990-93			vs. Missouri, 10/8/38	
unior			4. Terence Newman, 1999-2002			3. at. Iowa, 9/26/87	
1. Ryan Mueller, 2013	11.5	66	Clarence Scott, 1968-70		41	vs. Western Illinois, 8/30/86	
Darren Howard, 1998		74				5. vs. Texas, 11/6/2010	
3. Andrew Shull, 2002	10.0	82	FORCED FUMBLES				
Sonhomore			Season			Season	
Sophomore 1. Ian Campbell, 2006	11.5	67	Rk Player, Year		FF	Rk Year 1. 1999	IN1
Darren Howard, 1997		68	1. Darren Howard, 1999		6	1992	
3. Dirk Ochs, 1993		46	2. Grady Newton, 1984		5	3. 2003	
			Reggie Singletary, 1983			2002	
Freshman			Greg Best, 1982			2000	
Dwyane Castille, 1984		41	Will Cokeley, 1982			1986	
Elijah Lee, 2014* Mark Simoneau, 1996	4.5	28	Gary Morrill, 1981			1955	20
3. Mark Simoneau, 1996* * Denotes True Freshman	3.5	19	James Robinson, 1901		J	8. 1990	
Denotes nue rresiman			Career			1982	
Career (Since 1985)			Rk Player, Years		FF	10. 2012 2011	
Rk Player, Years	Sacks	Yds	1. Darren Howard, 1996-99			2001	
1. Darren Howard, 1996-99		203	Grady Newton, 1983-87				
2. Nyle Wiren, 1993-96		148	3. Mark Simoneau, 1996-99			Fewest Interceptions	
3. Dirk Ochs, 1993-95		139	Reggie Singletary, 1981-83		8	Game	12/5/2015
4. Monty Beisel, 1997-2000	22.0	182	5. Six Times		7	Season	
5. Ian Campbell, 2005-08		126	Last: Brooks Barta, 1989-92				
Ryan Mueller, 2011-14		123					J20,
7. Andrew Shull, 2000-03		141	FUMBLE RECOVERIES			INTEDCEDTION DETIIDN VADI	nc
8. Chris Johnson, 1997-2000		126 91				<u>Interception-return yari</u>	עע
Tim Colston, 1992-95 Meshak Williams, 2011-12		133	Season			Game	
10. mosnan minailis, 2011-12	11.J	100	Rk Player, Year		FR	Rk Opponent, Date	Yds
ANNUAL CAOK LEADEDO			Jerome Evans, 1997 Gary Spani, 1977			1. vs. Missouri, 10/12/96	
ANNUAL SACK LEADERS			Willie Cullars, 1973			2. vs. Texas, 11/6/2010	
Year Player	Sacks	Yds	4. Five Times			3. vs. Iowa, 9/26/87	
1984 Dwayne Castille		41	Last: Ian Campbell, 2007			vs. Western Illinois, 8/30/86	
1985 Kevin Humphrey		72 43				vo. 1100to111 titil1010, 0/00/00	0
Jeffery Hurd		35	Career			Socon	
1987 Alan Smith		20	Rk Player, Years		FR	Season Rk Year	Yds
Matt Wallerstedt		13	1. Gary Spani, 1974-77		10	1. 2013	
Tim MacDonald		11	2. Ian Campbell, 2005-08		8	2. 2002	
1988 James Enin-Okut		27	Erick Harper, 1986-89			3. 1984	
1989 Maurice Henry		36	4. Mark Simoneau, 1996-99			4. 1992	
990 Brooks Barta 991 Elijah Alexander		52 29	Jerome Evans, 1996-97			5. 1999	
1991 Elijan Alexander		29 41	Gary Morrill, 1979-82		7	6. 2011	
1993 John Butler		46				7. 2012	
		45				8. 1970	
1994 Tim Colston	0.0						
1994 Tim Colston		69				9. 1949 10. 1990	

	(2015 - 13 g	ames)	Gar	<u>I E</u> me
Highest Averege Dev Deturn				Pla
Highest Average Per Return Season27.7 [11 INTs for 305 yards]	/1004 11 -		1.	Mar
Season27.7 [11 IIVIS IOF 505 yards]	(1904 - 11 8	(annes)		Johr
	_		3.	Dan
<u>INTERCEPTION-RETURN T</u>	Ds			
Game				asol
Rk Opponent, Date		TDs	1.	Pla: Bob
1. vs. Iowa State, 11/9/2002		2		Jain
2. Many Times		1		C.J.
Last: at Oklahoma, 10/18/2014			4.	Bra
•				Jain
Season			6.	Chr
Rk Year 1. 2002		TDs	Q	Lar Dar
1999				Ma
3. 2004				Nig
1984		4		_
5. 2013			Car	ree
2011				Pla
7. 2012 2003			1.	
1998				Ty .
1995				Nig
1992				Bol C.J.
1974				Chi
1950		2		Lan
				Ror
Fewest Interceptions Returned for T			9.	
Game	., .,		10.	Ma
Season U, Maily Tillies (Last: 2	.010 - [10 ga	111169])		
			IN	ΙĖ
INDIVIDUAL			Gai	me
				Pla
INTERCEPTIONS				Bob
Game			۷.	Ma Las
Rk Player vs./at Opponent, Date		INT		Las
1. Jaime Mendez vs. Temple, 9/26/92		4	Sea	ารถ
2. Allen Chapman vs. Oklahoma State, 11/3/2012.				Pla
Chris Canty vs. Akron, 9/23/95				Bol
C.J. Masters vs. Iowa State, 11/5/92 Robert Easterwood vs. Western Illinois, 8/30/86.				Bra
Lyle Koontz vs. Oklahoma State, 11/12/49			3.	Ty.
7. Many Times				Bra
Last: Elijah Lee vs. TCU, 10/10/2015				Chi C.J.
_			7.	Ma
Season				Las
Rk Player, Year	INT	YDS		
1 Chris Conty 100E				
Chris Canty, 1995 Nigel Malone, 2011		117		
2. Nigel Malone, 2011	7	117 92		
	7 7	117		
Nigel Malone, 2011 C.J. Masters, 1992 Bobby Walker, 2002 Jerametrius Butler, 2000	7 7 6 6	117 92 152		
Nigel Malone, 2011 C.J. Masters, 1992 Bobby Walker, 2002 Jerametrius Butler, 2000 Jaime Mendez, 1992.	7 6 6	117 92 152 177 47 121		
Nigel Malone, 2011 C.J. Masters, 1992 Bobby Walker, 2002 Jerametrius Butler, 2000 Jaime Mendez, 1992 Jaime Mendez, 1990.	7 6 6 6	117 92 152 177 47 121 154		
Nigel Malone, 2011 C.J. Masters, 1992 Bobby Walker, 2002 Jerametrius Butler, 2000 Jaime Mendez, 1992 Jaime Mendez, 1990 Barton Hundley, 1985		117 92 152 177 47 121 154 53		
Nigel Malone, 2011 C.J. Masters, 1992 Bobby Walker, 2002 Jerametrius Butler, 2000 Jaime Mendez, 1992 Jaime Mendez, 1990 Barton Hundley, 1985 James McGill, 2003		117 92 152 177 47 121 154 53 40		
Nigel Malone, 2011 C.J. Masters, 1992 Bobby Walker, 2002 Jerametrius Butler, 2000 Jaime Mendez, 1992 Jaime Mendez, 1990 Barton Hundley, 1985		117 92 152 177 47 121 154 53		
Nigel Malone, 2011 C.J. Masters, 1992 Bobby Walker, 2002 Jerametrius Butler, 2000 Jaime Mendez, 1992 Jaime Mendez, 1990 Barton Hundley, 1985 James McGill, 2003 Hi Faubion, 1951		117 92 152 177 47 121 154 53 40 18		
2. Nigel Malone, 2011 C.J. Masters, 1992 4. Bobby Walker, 2002 Jerametrius Butler, 2000 Jaime Mendez, 1992 Jaime Mendez, 1990 Barton Hundley, 1985 James McGill, 2003 Hi Faubion, 1951 Lyle Koontz, 1949		117 92 152 177 47 121 154 53 40 18 76		
Nigel Malone, 2011 C.J. Masters, 1992 Bobby Walker, 2002 Jerametrius Butler, 2000 Jaime Mendez, 1992 Jaime Mendez, 1990 Barton Hundley, 1985 James McGill, 2003 Hi Faubion, 1951 Lyle Koontz, 1949 Career Rk Player, Years		117 92 152 177 47 121 154 53 40 18 76		
Nigel Malone, 2011 C.J. Masters, 1992 Bobby Walker, 2002 Jerametrius Butler, 2000 Jaime Mendez, 1992 Jaime Mendez, 1990 Barton Hundley, 1985 James McGill, 2003 Hi Faubion, 1951 Lyle Koontz, 1949 Career Rk Player, Years 1. Jaime Mendez, 1990-93		117 92 152 177 47 121 154 53 40 18 76		
Nigel Malone, 2011 C.J. Masters, 1992 Bobby Walker, 2002 Jerametrius Butler, 2000 Jaime Mendez, 1992 Jaime Mendez, 1990 Barton Hundley, 1985 James McGill, 2003 Hi Faubion, 1951 Lyle Koontz, 1949 Career Rk Player, Years 1 Jaime Mendez, 1990-93 2 Chris Canty, 1994-96		117 92 152 177 47 121 154 53 40 18 76 YDS 298 164		
2. Nigel Malone, 2011		117 92 152 177 47 121 154 53 40 18 76		
2. Nigel Malone, 2011		117 92 152 177 47 121 154 53 40 18 76 YDS 298 164 221		
2. Nigel Malone, 2011 C.J. Masters, 1992 4. Bobby Walker, 2002 Jerametrius Butler, 2000 Jaime Mendez, 1992 Jaime Mendez, 1990 Barton Hundley, 1985 James McGill, 2003 Hi Faubion, 1951 Lyle Koontz, 1949 Career Rk Player, Years 1. Jaime Mendez, 1990-93 2. Chris Canty, 1994-96 3. Ty Zimmerman, 2010-13 Dyshod Carter, 1997-2000 5. Nigel Malone, 2011-12 Clarence Scott, 1968-70.		117 92 152 177 47 121 154 53 40 18 76 YDS 298 164 221 60		
2. Nigel Malone, 2011		117 92 152 177 47 121 154 53 40 18 76 YDS 298 164 221 60 194 144 61		
2. Nigel Malone, 2011		117 92 152 177 47 121 154 53 40 18 76 YDS 298 164 221 60 194 144 61 119		
2. Nigel Malone, 2011 C.J. Masters, 1992 4. Bobby Walker, 2002 Jerametrius Butler, 2000 Jaime Mendez, 1992 Jaime Mendez, 1990 Barton Hundley, 1985 James McGill, 2003 Hi Faubion, 1951 Lyle Koontz, 1949 Career Rk Player, Years 1. Jaime Mendez, 1990-93 2. Chris Canty, 1994-96 3. Ty Zimmerman, 2010-13 Dyshod Carter, 1997-2000 5. Nigel Malone, 2011-12 Clarence Scott, 1968-70 7. Marcus Miller, 1986-89 8. Tysyn Hartman, 2009-11 Terence Newman, 1999-2002		117 92 152 177 47 121 154 53 40 18 76 YDS 298 164 221 60 194 144 61 119 33		
2. Nigel Malone, 2011 C.J. Masters, 1992 4. Bobby Walker, 2002 Jerametrius Butler, 2000 Jaime Mendez, 1992 Jaime Mendez, 1990 Barton Hundley, 1985 James McGill, 2003 Hi Faubion, 1951 Lyle Koontz, 1949 Career Rk Player, Years 1. Jaime Mendez, 1990-93 2. Chris Canty, 1994-96 3. Ty Zimmerman, 2010-13 Dyshod Carter, 1997-2000 5. Nigel Malone, 2011-12 Clarence Scott, 1968-70 7. Marcus Miller, 1986-89 8. Tysyn Hartman, 2009-11 Terence Newman, 1999-2002 Jermetrius Butler, 1998-2000		117 92 152 177 47 121 154 53 40 18 76 YDS 298 164 221 60 194 144 61 119 33 68		
2. Nigel Malone, 2011		117 92 152 177 47 121 154 53 40 18 76 YDS 298 164 221 60 194 144 61 119 33		Al

Fewest Interception Yards

ľ	TERCEPTION-RETURN YARDS	S
	ne	
	Player, Opponent, Date INT	
	Mario Smith at Missouri, 10/12/961	
	John Welch at South Carolina, 10/6/1984	
	Dana Atkins vs. Kansas, 11/11/441	1 85
a	ison	
	Player, Year INT	Γ Yds
	Bobby Walker, 20026	
	Jaime Mendez, 1990	
	C.J. Masters, 1992	
	Brad Lambert, 19844	
	Jaime Mendez, 19926	
	Chris Canty, 1995	
	Lamar Chapman, 19995	
	Dante Barnett, 2013	
	Marvin Switzer, 19763	
	Nigel Malone, 20125	
•	'eer' Player, Years INT	Γ Yds
	Jaime Mendez, 1990-93	
	Ty Zimmerman, 2010-13	
	Nigel Malone, 2011-12	
	Bobby Walker, 2001-02	
	Chris Canty, 1994-96	
	Lamar Chapman, 1996-99	
	Ron Dickerson, 1968-70	
	Clarence Scott, 1968-70	
	Mario Smith, 1994-965	5 143
ľ	TERCEPTION-RETURN TDs	
ľ	ne	
i	Player, Opponent, Date	TDs
	Bobby Walker vs. Iowa State, 11/6/2002	2
	Many Times	
	Last: Danzel McDaniel at Oklahoma, 10/18/2014	
a	ison	
•	Player, Year	TDs
•	Bobby Walker, 2002	
	Brad Lambert, 1984	
	Ty Zimmerman, 2013	
	Brandon Archer, 2004	
	Chris Canty, 1995	
	C.J. Masters, 1992	
	Many Times	
	Last: Danzel McDaniel. 2014	
	Last. Dalizor modulior, 2017	

Last: Danzel McDaniel, 2014
JAIME MENDEZ Holds the school records for single-game and career INTs

Car	eer	
Rk	Player, Years	TDs
1.	Brandon Archer, 2003-06	3
	Bobby Walker, 2001-02	3
	Brad Lambert, 1984-87	3
4.	Ty Zimmerman, 2010-13	2
	Allen Chapman, 2011-12	2
	Ted Sims, 2002-05	2
	Rashad Washington, 2000-03	2
	Milton Proctor, 1998-2001	2
	Chris Canty, 1994-96	2
	Mario Smith, 1994-96	2
	C.J. Masters, 1989-92	2
	Erick Harper, 1986-89	
	• •	

	<u>NUAL INTERCEPTION LEA</u>		
Year 1949	Player, Year INT Lyle Koontz6	Yds 76	Avg. 12.7
1950	Gene Gill	53	17.7
1951	Hi Faubion	18	3.0
1952	Dick Towers3	25	8.3
1953	Three players with2	-	-
1954	Not available	-	-
1955	Not available	-	
1956	Kenny Nesmith3	53	17.6
1957	Ralph Pfeifer	90	22.4
1958 1959	Nine players with		-
1960	Six players with	_	_
1961	Two players with2	_	_
1962	Eight players with1	_	_
1963	Not available	-	-
1964	Not available	-	-
1965	Mitch Borata4	36	9.0
1966	Henry Howard4	18	4.5
1967	Three players with2	-	
968	Clarence Scott5	37	7.4
969	Three players with2	-	100
970	Clarence Scott	64	16.0
.971 .972	Two players with	52	10.4
973	Gordon Chambliss4	85	21.3
974	Rocky Osborn4	62	15.5
975	John Andrews2	28	14.0
976	Marvin Switzer3	107	35.7
977	Three players with2	-	-
978	Sam Owen5	91	18.2
979	Sam Owen3	7	2.3
980	Jim Morris3	24	8.0
981	Gary Morrill4	30	7.5
982	Greg Best5	27	5.4
983 984	Three players with	135	22.0
985	Brad Lambert	53	33.8 8.8
986	Robert Easterwood	99	24.8
987	Three players with	-	24.0
988	Tyreese Herds4	37	9.3
989	Marcus Miller4	16	4.0
990	Jaime Mendez 6	154	25.7
991	William Price4	63	15.8
992	C.J. Masters7	152	21.7
993	Thomas Randolph4	13	3.3
994	Mario Smith3	43	14.3
005	Clyde Johnson3	39	13.0
995	Chris Canty8	117 47	14.6
996 997	Chris Canty	4/	9.4
997 998	Five players with	18	6.0
999	Lamar Chapman5	117	23.4
.555	Dyshod Carter	19	3.8
000	Jerametrius Butler	47	7.8
001	DeMarcus Faggins5	89	17.8
2002	Bobby Walker6	177	29.5
2003	James McGill6	40	6.7
2004	Three Players with2	-	-
2005	Justin McKinney3	4	1.3
2006	Marcus Watts2	68	22.7
2007	Chris Carney4	14	3.5
800	Joshua Moore3	5	1.6
2009	Tysyn Hartman	54 41	10.8
2010 2011	Ty Zimmerman	41 92	13.7 13.1
2011	Nigel Malone	92	13.1
012	Dante Barnett4	109	27.2
014	Randall Evans4	21	5.3
015	Flijah Lee	2	1.5

TEAM	1			TOUCHDOWNS		Season		
IEAI	-	September 1		Game		Rk Player, Year 1. David Allen, 1998	Att	Yds 730
ATTEMPTS				Rk Opponent, Date	TDs	2. Aaron Lockett, 2000		501
				1. vs. Montana State, 9/6/2008	2	3. Deon Murphy, 2007		454
Game		A.1.	Yds	vs. Louisiana-Monroe, 9/7/2002		4. David Allen, 1997	30	403
Rk Opponent, Date 1. vs. UTEP, 9/18/66		Att 8	N/A	vs. Indiana State, 9/5/98		5. Tyler Lockett, 2014		402
vs. Colorado, 10/14/39			N/A	4. Many Times	1	6. David Allen, 1999		390
3. Many Times (Last: vs. North Texas, 8/3			73	Last: at railsas, 11/20/2013		7. Terence Newman, 2002		388 370
,				Caasan		8. Mitch Running, 1995		362
Season				Season Rk Year	TDs	10. Aaron Lockett, 2001		344
Rk Year		Att	Yds	1. 2008				
1. 2002			687	2007		Career		
2. 2003			530	2002		Rk Player, Years	Att	Yds
3. 1999			480	1998		1. David Allen, 1997-2000	103	1,646
1997 5. 2000			560 708	5. 2003		2. Aaron Lockett, 1998-2001		845
6. 1995			495	2000 7. 2006		3. Deon Murphy, 2007-08		737
1969			303	2005		4. Tramaine Thompson, 2010-13		718 625
8. 1998		39	832	1999		Mitch Running, 1992-95 Veryl Switzer, 1951-53		596
9. 2008			428	1968		7. Yamon Figurs, 2004-06		553
10. 1994		36	336			8. Michael Smith, 1988-91		529
				Fewest Returns for Touchdowns		9. Tyler Lockett, 2011-14	32	488
Fewest Returns				Game	/2/2016)	10. Terence Newman, 1999-2002	27	417
Game				Season				
Season	10 (19	987 - 11	games)			LONGEST RETURNS [SINCE 1969 UI	=00	OTED1
				Highest Return Average Per Game			ALESS NO	
YARDS				Season	2 games)	Rk Player vs./at Opponent, Date 1. David Allen at Iowa State, 9/25/99		Yards 94*
					- "	Lamar Chapman vs. Ohio, 9/13/97		
Game			VJ.	Lowest Return Average Per Game		3. David Allen vs. Texas, 9/19/98		
Rk Opponent, Date		Att	Yds 181	Season	1 games)	Joe Searles at Kentucky, 10/14/61		
 vs. Missouri State, 9/15/2007 vs. Texas, 9/19/98 			174		- "	Veryl Switzer vs. Drake, 9/19/53		93*
3. vs. Baylor, 10/27/2007			170			6. Jordy Nelson vs. Baylor, 10/28/2007		
4. vs. Indiana State, 9/5/98			165	INDIVIDUAL		7. Tramaine Thompson vs. Missouri State, 9/1/2012		
5. vs. UTEP, 9/27/2014		5	150			Jordy Nelson at Texas, 9/29/2007 9. Deon Murphy at Louisville, 9/17/2008		
				ATTEMPTS		10. Aaron Lockett vs. Ball State, 9/16/2000		
Season						* Denotes touchdown scored on play		00
Rk Year		Att	Yds	Game		zonotos tosonos mi oconos en piaj		
1. 1998			832	Rk Player vs./at Opponent, Date Att		AVEDAGE		
2. 2007			766	David Allen vs. UTEP, 9/18/997 Henry Hawthorne vs. Oklahoma, 10/25/69		AVERAGE		
3. 2000			708	3. Many Times		Season (min. 1.2 attempts/game)		
4. 2002 5. 1997			687 560	Last: Deon Murphy vs. North Texas, 8/30/20086		Rk Player, Year Att	Yds	Avg.
6. 2003			530			1. Aaron Lockett, 200022	501	22.8
7. 1995			495	Season		2. David Allen, 1998	730	22.1
8. 1999			480	Rk Player, Year Att	Yds	3. Tramaine Thompson, 2012	316	19.8
9. 2014		24	432	1. Mitch Running, 199534	370	4. Tyler Lockett, 2014	402 454	19.1 17.5
10. 2008		37	428	2. David Allen, 199833		6. Terence Newman, 200226	388	14.9
				3. Aaron Lockett, 200132		7. Yamon Figurs, 2006	323	14.7
Fewest Return Yards				Gerald Benton, 1992		8. David Allen, 199928	390	13.9
Game7, v				6. Deon Murphy, 2008		9. David Allen, 199730	403	13.4
Season	54 (1	9/2 - 11	games)	David Allen, 1999		10. Andre Coleman, 199327	362	13.4
				Mitch Running, 199428		_		
AVERAGE				9. Andre Coleman, 199327	362	Career (min. 25 attempts)		
_				Michael Smith, 199127	250	Rk Player, Years Att	Yds	Avg.
Game (Min. 3 Attempts) Rk Opponent, Date	Att	Yds	Avg.	_		1. David Allen, 1997-2000	1,646	16.0
1. vs. Missouri State, 9/1/2012		133	44.33	Career		Aaron Lockett, 1998-2001	845 417	15.6 15.4
vs. Northern Illinois, 9/12/98		111	37.00	Rk Player, Years Att		4. Tyler Lockett, 2011-1432	488	15.4
3. vs. Texas, 9/19/98		174	34.80	1. David Allen, 1997-2000	,	5. Veryl Switzer, 1951-5342	596	14.2
4. vs. Baylor, 10/27/2007		170	34.00	2. Mitch Running, 1992-95		6. Tramaine Thompson, 2010-1351	718	14.1
vs. Ball State, 9/16/2000	4	136	34.00	3. Michael Smith, 1988-91		7. Deon Murphy, 2007-0854	737	13.6
				Deon Murphy, 2007-0854		8. Andre Coleman, 1990-9327	362	13.4
Season (Min. 10 Attempts)				6. Tramaine Thompson, 2010-13	718	9. Yamon Figurs, 2004-06	553	11.5
Rk Year	Att	Yds	Avg.	7. Yamon Figurs, 2004-0648		10. Lamar Chapman, 1996-9925	277	11.1
1. 1953		305	23.46	8. James Witherspoon, 1981-8543				
2. 2007 3. 1998		766	22.53	9. Veryl Switzer, 1951-5342		TOUCHDOWNS [61]		
3. 1998 4. 2012		832 360	21.33 18.95	10. Jermaine Moreira, 2003-0641	335	Yds Player v	s./at, Op	
5. 2014		432	18.00			60Ray Rokey at A		
6. 2000		708	17.27	YARDAGE		64Veryl Switzer at Col		
7. 1949		417	16.68	Game		93Veryl Switzer vs 80Veryl Switzer vs. Col		
8. 2002		687	13.74		۷,۲	93Joe Searles at Ker		
9. 1993		362	13.41	Rk Player vs./at Opponent, Date Att 1. David Allen vs. Texas, 9/18/984		72 Bill Matan vs. Okla	ihoma, 10	0/26/63
10. 1950	18	241	13.39	2. Tyler Lockett vs. UTEP, 9/27/2014		26Lawrence Condit vs. Oklahoma		
				3. David Allen vs. Texas A&M, 10/18/97		29John Stucky (blk) vs. Mi		
Lowest Average Per Return				4. Aaron Lockett vs. Ball State, 9/16/2000		28Gary Godfrey (blk) at Okl 72Mack Herron vs. Oklahoma		
Season	3.0 (19	983 - 11	games)	5. Andre Coleman vs. Missouri, 11/13/935		42Henry Hawthorne at Iowa		
						35Leslie Chaves (blk) vs	s. Tulsa, 9	9/14/74
						1Brad Horchem (blk) vs. K		
						50Greg Brown vs. Florid	a State, 9	3/17/77



73	
	Grady Newton (blk) at Oklahoma, 10/4/86
36	
	Andre Coleman vs. New Mexico State, 9/4/93
	Andre Coleman vs. Wyoming, 12/29/93
	Lamar Chapman vs. Ohio, 9/13/97
	David Allen vs. Kansas, 11/8/97
	DeAndrea Robinson (blk) vs. Indiana State, 9/5/98
	David Allen vs. Indiana State, 9/5/98
	David Allen vs. Northern Illinois, 9/12/98
	David Allen at Baylor, 11/7/98
	David Allen at Iowa State. 9/25/99
0	Adrian Beard (blk) vs. Missouri, 11/20/99
58	
	Terence Newman vs. Louisiana-Monroe, 9/7/2002
	Danny Morris (blk) vs. Lousiana-Monroe, 9/7/2002
	Danny Morris (blk) vs. Eastern Illinois, 9/14/2002
	Jerad Johnson (blk) vs. Nebraska,11/16/2002
	Terence Newman at Missouri, 11/23/2002
	David Rose (blk) vs. McNeese State, 9/6/2003
	Joe Lawson (blk) vs. Colorado, 10/18/2003
	Darren Sproles vs. Kansas, 10/25/2003
	Jermaine Moreira vs. North Texas, 9/24/2005
32	Marcus Perry (blk) vs. Missouri, 11/19/2005
81	Yamon Figurs vs. Illinois State, 9/2/2006
	Daniel Gonzalez (blk) vs. Oklahoma State, 10/7/2006
	Deon Murphy vs. Missouri State, 9/15/2007
69	Jordy Nelson at Texas, 9/29/2007 Courtney Herndon (blk) at Colorado, 10/13/2007
0	
	Ernie Pierce (blk) vs. Missouri, 11/17/2007
	Ernie Pierce (blk) vs. Montana State, 9/6/2008
	Deon Murphy at Louisville, 9/17/2008
	Ernie Pierce (blk) vs. Texas Tech, 10/4/2008
	Courtney Herndon (blk) at Texas A&M, 10/11/2008
	Tramaine Thompson vs. Missouri State, 9/1/2012
	Tyler Lockett vs. UTEP, 9/27/2014
•	

Season

Rk	Player, Year	TD
1.	David Allen, 1998	
2.	Aaron Lockett, 2000	
	Seven Times (Tyler Lockett, 2014)	
	,	

uai	CCI	
Rk	Player, Years	TD
1.	David Allen, 1997-2000	
2.	Danny Morris, 2000-03	
	Terence Newman, 1999-2002	
	Aaron Lockett, 1998-2001	
	Vervl Switzer, 1951-53	

CONSECUTIVE GAMES WITH A TOUCHDOWN

3... David Allen (Indiana St., 9/5/98; No. Illinois, 9/12/98; Texas, 9/19/98) .Aaron Lockett (Louisiana Tech, 9/2/2000; Ball State, 9/16/2000) David Allen (Iowa State, 9/25/99; Texas, 10/2/99)

KICKOFF RET. - TEAM

ATTEMPTS

Game			
Rk	Opponent, Date	Att	Yds
1.	at Texas Tech, 10/10/2009	11	184
	at Oklahoma, 10/6/56	11	149
3.	at Nebraska, 11/18/72	10	153
4.	Many Times	9	
	Last: vs. Oklahoma, 10/25/2008	9	232

Season

Rk	Year	Att	Yds
1.	2008	60	1,404
2.	2010	57	1,421
3.	1988	54	920
4.	2007	53	1,046
5.	1987	52	979
	1972	52	856
7.	2015	50	1,268
	2011	50	1,260
	2009	50	1,316
10.	1976	48	1976
	1960	48	990

Fewest Returns

Game	0, Many Times (Last	t: vs.	. Texas,	10/25/2	014
Season		18	3 (1997	' - 11 gai	mes

YARDS

uar	ne	
Rk	Opponent, Date Att	Yds
1.	vs. Oklahoma, 10/25/20089	232
2.	at Baylor, 10/23/20107	224
3.	at Texas Tech, 11/14/20157	221
4.	at Iowa State, 10/13/51N/A	211
5.	vs. West Virginia, 12/5/20154	209

Season Rk Year

1	201057	1 421
	2008	
	2009	
	2015	
5.	201150	1,260
6.	201237	1,082
7.	200753	1,046
8.	196048	990
9.	198752	979
10.	200636	977

Fewest Return Yards

Game 0, Man	y Times (Last: vs. Texas, 10/25/2014)
Season	296 (1982 - 11 games)

AVERAGE

Rk	Opponent, Date	Att	Yds	Avg
1.	vs. West Virginia, 12/5/2015	4	209	52.25
2.	vs. Oklahoma State, 11/3/2012	4	199	49.75
3.	at Texas Tech, 10/15/2011	3	148	49.33
4.	vs. Oklahoma State, 10/7/2006	3	141	47.00
5.	vs. Kansas, 11/8/97	3	137	45.67

Season (Min. 10 Attempts)

Rk	Year	Att	Yds	Avg.
1.	2012	37	1,082	29.24
2.	2006	36	977	27.14
3.	2009	50	1,316	26.32
4.	1997	18	470	26.11
5.	2015	50	1,268	25.36
6.	2011	50	1,260	25.20
7.	2010	57	1,421	24.93
8.	2001	28	690	24.64
9.	1996	20	487	24.35
10.	1999	30	728	24.27

Lowest Average Per Return

.... 13.4 (1976 - 11 games)

TOUCHDOWNS

Gai	me	
Rk	Opponent, Date	TDs
1.	vs. Tennessee Tech, 9/26/2009	2
2.	Many Times (LAST: vs. West Virginia, 12/5/2015	1

Season

JUG	IOUII		
Rk	Year		TDs
1.	2015		4
	2009		4
3.	2006		3
4.	2012		2
	2011		2
	2010		2
	1968		2
8.	Many	Times	1
	Last:		_

Fewest Returns for Touchdowns

.. 0, Many Times (Last: 2004 - 11 games)

Highest Return Average Per Game

Lowest Return Average Per Game

.. 36.6 (2002 - 13 games)

KICKOFF RET. - IND.

ATTEMPTS

Game Rk Player, Opponent, Date 1. Brandon Banks at Oklahoma, 10/10/2009... 2hY 127 Morgan Burns at Texas Tech, 11/14/2015 ... 221 Aubrey Quarles at Louisville, 9/17/2008....... Gerald Benton at Washington, 9/28/91...... 119 122 Don Calhoun at Nebraska, 11/18/72 118 6. Many Times.. Last: Tyler Lockett at Oklahoma State, 11/5/2011

Season

Att Yds

КK	Player, Year	Att	Yds
1.	Brandon Banks, 2009	39	1,127
2.	Morgan Burns, 2015	34	1,138
3.	Ivan Pearl, 1983	30	504
4.	Dimitrie Scott, 1989	26	551
	Aubrey Quarles, 2008	26	547
	Eugene Goodlow, 1978	26	613
	Ossie Cain, 1965	26	454
8.	Henry Hawthorne, 1970	23	632
9.	Tyler Lockett, 2013	22	583
	Ossie Cain, 1967	22	410

Career Rk Player, Years		and I	Career (Minimum 20 attempts) Most Consecutive Conference Wir	13
in Tayon, Toure	Att	Yds	Rk Player, Years Att Yds Avg. Seasons2	
Rk Player, Years 1. Tyler Lockett, 2011-14			1. William Powell, 2009-10	
2. Dimitrie Scott, 1985-86, 88-89	68	1,297	2. Morgan Burns, 2013-15	
3. Andre Coleman, 1990-93	60	1,458	3. Tyler Lockett, 2011-14	11 (1988 - 11 ram
4. Brandon Banks, 2008-09	57	1,625	4. Brandon Banks, 2008-09	. 11 (1300 11 gain
5. Ossie Cain, 1965-67	56	1,037	5. Mack Herron, 1968-6935 916 26.2	
6. Morgan Burns, 2013-15	51	1,572	6. Terence Newman, 1999-2002 32 834 26.1 Most Consecutive Losses	
7. Ivan Pearl, 1980-83		665	7. Henry Hawthorne, 1969-70	.28, 10/6/45 - 10/2,
8. James Witherspoon, 1981-85	39	722	8. Leon Patton, 2006-0730 765 25.5	
9. Henry Hawthorne, 1969-70		921	9. Aaron Lockett, 1998-0128 709 25.3 Most Conference Losses	
Darren Sproles, 2001-04		846	most comordino Ecosos	// / 1000 [0
Donald Calhoun, 1971-73		669	10. Andre Coleman, 1990-93	mes (Last: 1989 [U-
Isaac Jackson, 1971-73		652		
Mack Herron, 1968-69		916	TOUCHDOWNS [29] Most Consecutive Conference Los	sses
Wack Reliuli, 1300-03	33	310	Season	
			Game	.20, 0,2 1,00 11,2
/ARDAGE			Yds Player vs./at Opponent, Date	
			89Eldon Zeller at Iowa State, 10/13/51 Most Ties	
ame			99Mack Herron at Virginia Tech, 10/5/68 Season	3 (1935, 19
Rk Player vs./at Opponent, Date	Att	Yds	100	
1. Morgan Burns at Texas Tech, 11/14/2015		221	47 Kent Dean vs. Colorado, 11/17/84 Largest Winning Margin	
2. Morgan Burns vs. West Virginia, 12/5/2015		201	00 0	D-II Ct-t- 0/1C/0
		197	97 Agron Lockett vs. New Meyico State, 9/22/2001 Gaille	
			95	:hita State, 11/20/1
4. Brandon Banks at Oklahoma, 10/10/2009		195	98Yamon Figurs at Texas Tech, 10/15/2005	
5. Tyler Lockett at Oklahoma State, 11/5/2011	6	193	88	
			95Leon Patton vs. Oklahoma State, 10/7/2006 Game	ve Oklahama 11/
eason			85	vs. Unidilulild, 11/
	A.	Yds	OF James Johnson et Tayes 0/20/2007	
k Player, Year	Att		85	ries
1. Morgan Burns, 2015		1,138	Jo	wa State 11/21/2
2. Brandon Banks, 2009			J1	d quarter, won 38
3. William Powell, 2010		726	JZ Drandon Danks vs. Tennessee Teen, 3/20/2003	
1. Tyler Lockett, 2012	21	688	77	
5. Henry Hawthorne, 1970	23	632	98Brandon Banks at Oklahoma, 10/31/2009 (7-28 in 3 i	rd quarter, won 35
6. Eugene Goodlow, 1978		613	100William Powell at Baylor, 10/23/20102	
7. Tyler Lockett, 2013		583	92Aubrey Quarles at North Texas, 11/27/2010 (0-21 in 2r	nd quarter, won 35
Mack Herron, 1968		583	100Tyler Lockett at Texas Tech, 10/15/2011	ahoma State, 10/2
			97 Tyler Lockett at Kansas 10/22/2011 (0-21 in 1	st quarter won 44
9. Tyler Lockett, 2011		563	96Tyler Lockett vs. North Texas, 9/15/2012	dahoma State 11/
O. Dimitrie Scott, 1989	26	551		rd quarter, won 35
			94Tramaine Thompson vs. Louisiana, 9/7/2013	· · · quarter, WUII 33
areer			0C Manage Disease of Oblahama Chata 11/1/2014	
		V.L.	100Morgan Burns vs. South Dakota, 9/5/2015 Margin of Victory	
Rk Player, Years	Att	Yds	93Morgan Burns at Texas Tech, 11/14/2015 Modern Era	
1. Tyler Lockett, 2011-14		,	100	Sc
2. Brandon Banks, 2008-09			100 morgan burns vs. 10wa state, 11/21/2015	
3. Morgan Burns, 2013-15			97Morgan Burns vs. West Virginia, 12/5/2015 1. vs. Ball State, 9/16/2000	
4. Andre Coleman, 1990-93	60	1,458	2 10.00	
5. Dimitrie Scott, 1985-86, 88-89	68	1,297	102CNI	
6. Ossie Cain, 1965-67			4. VS. NOTUIETI IIIIIIOIS, 9/12/96	
7. Aubrev Quarles. 2009-10			1 Margan Purns 2015	
8. Henry Hawthorne, 1969-70		921	Brandon Banks, 2009	6
		916		
9. Mack Herron, 1968-69			3. Tyler Lockett, 2012	
O. Darren Sproles, 2001-04	35	846	Tyler Lockett, 2011	
			Mack Herron 1968	
ONCECT DETUDNE			Most First Downs	
ONGEST RETURNS [SINCE 1969 U	NLESS NO	OTED]	Game	
	NLESS N	OTED] Yds	Career Game	
k Player, Opponent, Date		Yds	Career Game 37, vs Rk Player, Year TDs Season 319 (2003 - 15 games) [176 rush,	
kk Player, Opponent, Date 1. Morgan Burns vs. Iowa State, 11/21/2015		Yds 100*	Career Game 37, vs Rk Player, Year TDs Season 319 (2003 - 15 games) [176 rush, 1. Morgan Burns, 2013-15 5 Found First Downs	
k Player, Opponent, Date Morgan Burns vs. Iowa State, 11/21/2015 Morgan Burns vs. South Dakota, 9/5/2015		Yds 100* 100*	Career Game 37, vs Rk Player, Year TDs Season 319 (2003 - 15 games) [176 rush. 1. Morgan Burns, 2013-15 .5 Fewest First Downs	, 127 pass, 16 pen
k Player, Opponent, Date Morgan Burns vs. Iowa State, 11/21/2015 Morgan Burns vs. South Dakota, 9/5/2015 Tyler Lockett vs. Oklahoma State, 11/3/2012		Yds 100* 100* 100*	Career Game 37, vs Rk Player, Year TDs Season 319 (2003 - 15 games) [176 rush. 1. Morgan Burns, 2013-15 5 Fewest First Downs 3. Tyler Lockett, 2011-14 4 Game 3, Many Times (Last: v	, 127 pass, 16 pen vs. Colorado, 10/24
Norgan Burns vs. Iowa State, 11/21/2015 Morgan Burns vs. Iowa State, 11/21/2015 Tyler Lockett vs. Oklahoma State, 11/3/2012 Tyler Lockett at Texas Tech, 10/15/2011		Yds 100* 100* 100*	Career Game 37, vs Rk Player, Year TDs Season 319 (2003 - 15 games) [176 rush. 1. Morgan Burns, 2013-15 .5 Fewest First Downs	, 127 pass, 16 per vs. Colorado, 10/24
k Player, Opponent, Date Morgan Burns vs. Iowa State, 11/21/2015 Morgan Burns vs. South Dakota, 9/5/2015 Tyler Lockett vs. Oklahoma State, 11/3/2012 Tyler Lockett at Texas Tech, 10/15/2011 William Powell at Baylor, 10/23/2010		Yds 100* 100* 100* 100*	Career Game 37, vs Rk Player, Year TDs Season 319 (2003 - 15 games) [176 rush. 1. Morgan Burns, 2013-15 5 Fewest First Downs 3. Tyler Lockett, 2011-14 4 Game 3, Many Times (Last: v	, 127 pass, 16 pen vs. Colorado, 10/24
k Player, Opponent, Date 1. Morgan Burns vs. Jowa State, 11/21/2015 Morgan Burns vs. South Dakota, 9/5/2015 Tyler Lockett vs. Oklahoma State, 11/3/2012 Tyler Lockett at Texas Tech, 10/15/2011 William Powell at Baylor, 10/23/2010 Mack Herron at Oklahoma, 11/2/68		Yds 100* 100* 100* 100* 100*	Career Game 37, vs Rk Player, Year TDs Season	, 127 pass, 16 pen vs. Colorado, 10/24
Ik Player, Opponent, Date Morgan Burns vs. Iowa State, 11/21/2015 Mygan Burns vs. South Dakota, 9/5/2015 Tyler Lockett vs. Oklahoma State, 11/3/2012 Tyler Lockett at Texas Tech, 10/15/2011 William Powell at Baylor, 10/23/2010 Mack Herron at Oklahoma, 11/2/68 Gerald Neasman vs. Kansas, 11/8/97		Yds 100* 100* 100* 100* 100* 100* 99*	Career Game 37, vs Rk Player, Year TDs 1. Morgan Burns, 2013-15. 5 Brandon Banks, 2008-09 5 3. Tyler Lockett, 2011-14 4 4. James Johnson, 2006-07 2 Mack Herron, 1968-69 2 Most First Downs Rushing	, 127 pass, 16 pen vs. Colorado, 10/24 129 (1985 - 11 gar
k Player, Opponent, Date Morgan Burns vs. Iowa State, 11/21/2015 Morgan Burns vs. South Dakota, 9/5/2015 Tyler Lockett vs. Oklahoma State, 11/3/2012 Tyler Lockett at Texas Tech, 10/15/2011 William Powell at Baylor, 10/23/2010 Mack Herron at Oklahoma, 11/2/68 Gerald Measman vs. Kansas, 11/8/97 Hack Herron at Virginia Tech, 10/5/68		Yds 100* 100* 100* 100* 100* 99* 99*	Career Game 37, vs Rk Player, Year TDs Season 319 (2003 - 15 games) [176 rush. 1. Morgan Burns, 2013-15 5 Fewest First Downs 3. Tyler Lockett, 2011-14 4 Game 3, Many Times (Last: v 4. James Johnson, 2006-07 2 Season Most First Downs Rushing Most First Downs Rushing	, 127 pass, 16 per vs. Colorado, 10/24 129 (1985 - 11 gai 176 (2003 - 15 gai
k Player, Opponent, Date Morgan Burns vs. Iowa State, 11/21/2015 Morgan Burns vs. South Dakota, 9/5/2015 Tyler Lockett vs. Oklahoma State, 11/3/2012 Tyler Lockett at Texas Tech, 10/15/2011 William Powell at Baylor, 10/23/2010 Mack Herron at Oklahoma, 11/2/68 Gerald Neasman vs. Kansas, 11/8/97 Hack Herron at Virginia Tech, 10/5/68		Yds 100* 100* 100* 100* 100* 99* 99*	Career Game 37, vs Rk Player, Year TDs Season 319 (2003 - 15 games) [176 rush. 1. Morgan Burns, 2013-15 5 Fewest First Downs 3. Tyler Lockett, 2011-14 4 Game 3, Many Times (Last: v 4. James Johnson, 2006-07 2 Season Most First Downs Rushing Most First Downs Rushing	, 127 pass, 16 pen vs. Colorado, 10/24 129 (1985 - 11 gar 176 (2003 - 15 gar
Ik Player, Opponent, Date Morgan Burns vs. Iowa State, 11/21/2015 Morgan Burns vs. South Dakota, 9/5/2015 Tyler Lockett vs. Oklahoma State, 11/3/2012 Tyler Lockett at Texas Tech, 10/15/2011 William Powell at Baylor, 10/23/2010 Mack Herron at Oklahoma, 11/2/68 Gerald Neasman vs. Kansas, 11/8/97 Hack Herron at Virginia Tech, 10/5/68 Brandon Banks at Oklahoma, 10/31/2009		Yds 100* 100* 100* 100* 100* 100* 100* 100* 99* 99* 99* 98*	Career Game 37, vs Rk Player, Year TDs Season 319 (2003 - 15 games) [176 rush. 1. Morgan Burns, 2013-15 5 Fandon Banks, 2008-09 5 Fewest First Downs 3. Tyler Lockett, 2011-14 4 Game 3, Many Times (Last: v Season 4. James Johnson, 2006-07 2 Mack Herron, 1968-69 Most First Downs Rushing Season	, 127 pass, 16 per vs. Colorado, 10/24 129 (1985 - 11 gai 176 (2003 - 15 gai
Norgan Burns vs. lowa State, 11/21/2015		Yds 100* 100* 100* 100* 100* 100* 100* 99* 99* 99* 98* 98*	Career Game 37, vs Rk Player, Year TDs Season 319 (2003 - 15 games) [176 rush. 1. Morgan Burns, 2013-15 5 Fewest First Downs 3. Tyler Lockett, 2011-14 4 Game 3, Many Times (Last: v 4. James Johnson, 2006-07 2 Season Season Most First Downs Rushing Season Season	, 127 pass, 16 per vs. Colorado, 10/24 129 (1985 - 11 gai 176 (2003 - 15 gai
Ik Player, Opponent, Date Morgan Burns vs. Iowa State, 11/21/2015 Morgan Burns vs. South Dakota, 9/5/2015 Tyler Lockett vs. Oklahoma State, 11/3/2012 Tyler Lockett at Texas Tech, 10/15/2011 William Powell at Baylor, 10/23/2010 Mack Herron at Oklahoma, 11/2/68 Gerald Neasman vs. Kansas, 11/8/97 Hack Herron at Virginia Tech, 10/5/68 Brandon Banks vs. Nebraska, 11/15/2008 Yamon Figurs at Texas Tech, 10/15/2005		Yds 100* 100* 100* 100* 100* 100* 100* 99* 99* 99* 98* 98*	Career Game 37, vs Rk Player, Year TDs Season 319 (2003 - 15 games) [176 rush. 1. Morgan Burns, 2013-15 5 Fewest First Downs 3. Tyler Lockett, 2011-14 4 Game 3, Many Times (Last: v 4. James Johnson, 2006-07 2 Mack Herron, 1968-69 Most First Downs Rushing Season Most First Downs Rushing Season Fewest First Downs Rushing	, 127 pass, 16 pen vs. Colorado, 10/24 129 (1985 - 11 gar 176 (2003 - 15 gar 168 (2002 - 13 gar
Rk Player, Opponent, Date Morgan Burns vs. Iowa State, 11/21/2015 Morgan Burns vs. South Dakota, 9/5/2015 Tyler Lockett vs. Oklahoma State, 11/3/2012 Tyler Lockett at Texas Tech, 10/15/2011 William Powell at Baylor, 10/23/2010 Mack Herron at Oklahoma, 11/2/68 Gerald Neasman vs. Kansas, 11/8/97 Hack Herron at Virginia Tech, 10/5/68 Brandon Banks vs. Nebraska, 11/15/2008 Yamon Figurs at Texas Tech, 10/15/2005		Yds 100* 100* 100* 100* 100* 100* 100* 99* 99* 99* 98* 98*	Career Game 37, vs Rk Player, Year TDs Season 319 (2003 - 15 games) [176 rush. 1. Morgan Burns, 2013-15 5 Fewest First Downs 3. Tyler Lockett, 2011-14 4 Game 3, Many Times (Last: v 4. James Johnson, 2006-07 2 Mack Herron, 1968-69 Most First Downs Rushing Season Most First Downs Rushing Season Fewest First Downs Rushing	, 127 pass, 16 per vs. Colorado, 10/24 129 (1985 - 11 gal 176 (2003 - 15 gal 168 (2002 - 13 gal
Rk Player, Opponent, Date 1. Morgan Burns vs. Iowa State, 11/21/2015		Yds 100* 100* 100* 100* 100* 100* 100* 99* 99* 99* 98* 98*	Career Game 37, vs Rk Player, Year TDs Season 319 (2003 - 15 games) [176 rush. 1. Morgan Burns, 2013-15 5 Fewest First Downs 3. Tyler Lockett, 2011-14 4 Game 3, Many Times (Last: v 4. James Johnson, 2006-07 2 Season Most First Downs Rushing Most First Downs Rushing Season Fewest First Downs Rushing Season	, 127 pass, 16 per vs. Colorado, 10/24 129 (1985 - 11 gal 176 (2003 - 15 gal 168 (2002 - 13 gal
Rk Player, Opponent, Date 1. Morgan Burns vs. Iowa State, 11/21/2015 Morgan Burns vs. South Dakota, 9/5/2015 Tyler Lockett vs. Oklahoma State, 11/3/2012 Tyler Lockett at Texas Tech, 10/15/2011 William Powell at Baylor, 10/23/2010 Mack Herron at Oklahoma, 11/2/68 7. Gerald Neasman vs. Kansas, 11/8/97 Hack Herron at Virginia Tech, 10/5/68 9. Brandon Banks at Oklahoma, 10/31/2009 Brandon Banks vs. Nebraska, 11/15/2008 Yamon Figurs at Texas Tech, 10/15/2005 Denotes touchdown scored on play		Yds 100* 100* 100* 100* 100* 100* 100* 99* 99* 99* 98* 98*	Career Rk Player, Year TDs	, 127 pass, 16 per vs. Colorado, 10/24 129 (1985 - 11 gal 176 (2003 - 15 gal 168 (2002 - 13 gal
Rk Player, Opponent, Date Morgan Burns vs. Iowa State, 11/21/2015 Morgan Burns vs. South Dakota, 9/5/2015 Tyler Lockett vs. Oklahoma State, 11/3/2012 Tyler Lockett at Texas Tech, 10/15/2011 William Powell at Baylor, 10/23/2010 Mack Herron at Oklahoma, 11/2/68 7. Gerald Neasman vs. Kansas, 11/8/97 Hack Herron at Virginia Tech, 10/5/68 9. Brandon Banks at Oklahoma, 10/31/2009 Brandon Banks vs. Nebraska, 11/15/2008 Yamon Figurs at Texas Tech, 10/15/2005 Denotes touchdown scored on play		Yds 100* 100* 100* 100* 100* 100* 100* 99* 99* 99* 98* 98*	Career Rk Player, Year TDs	, 127 pass, 16 per vs. Colorado, 10/24 129 (1985 - 11 ga 176 (2003 - 15 ga 168 (2002 - 13 ga .55 (1989 - 11 ga
Rk Player, Opponent, Date Morgan Burns vs. Iowa State, 11/21/2015 Morgan Burns vs. South Dakota, 9/5/2015 Tyler Lockett vs. Oklahoma State, 11/3/2012 Tyler Lockett at Texas Tech, 10/15/2011 William Powell at Baylor, 10/23/2010 Mack Herron at Oklahoma, 11/2/68 7. Gerald Neasman vs. Kansas, 11/8/97 Hack Herron at Virginia Tech, 10/5/68 9. Brandon Banks at Oklahoma, 10/31/2009 Brandon Banks vs. Nebraska, 11/15/2008 Yamon Figurs at Texas Tech, 10/15/2005 Denotes touchdown scored on play		Yds 100* 100* 100* 100* 100* 100* 100* 99* 99* 99* 98* 98*	Career Rk Player, Year TDs	, 127 pass, 16 per vs. Colorado, 10/24 129 (1985 - 11 ga 176 (2003 - 15 ga 168 (2002 - 13 ga 1.55 (1989 - 11 ga 167 (2007 - 12 ga
Rk Player, Opponent, Date 1. Morgan Burns vs. Iowa State, 11/21/2015		Yds 100* 100* 100* 100* 100* 100* 100* 100* 100* 99* 99* 98* 98*	Career Rk Player, Year TDs	, 127 pass, 16 per vs. Colorado, 10/24 129 (1985 - 11 gal 176 (2003 - 15 gal 168 (2002 - 13 gal 155 (1989 - 11 gal 167 (2007 - 12 gal
Itk Player, Opponent, Date 1. Morgan Burns vs. Iowa State, 11/21/2015 Morgan Burns vs. South Dakota, 9/5/2015 Tyler Lockett vs. Oklahoma State, 11/3/2012 Tyler Lockett at Texas Tech, 10/15/2011 William Powell at Baylor, 10/23/2010 Mack Herron at Oklahoma, 11/2/68 7. Gerald Neasman vs. Kansas, 11/8/97 Hack Herron at Virginia Tech, 10/5/68 9. Brandon Banks at Oklahoma, 10/31/2009 Brandon Banks vs. Nebraska, 11/15/2008 Yamon Figurs at Texas Tech, 10/15/2005 Denotes touchdown scored on play VERAGE @ason (min. 1.2 attempts/game) Itk Player, Year Att	Yds	Yds100*100*100*100*100*100*100*99*99*98*98*98*	Career Rk Player, Year TDs	, 127 pass, 16 per vs. Colorado, 10/24 129 (1985 - 11 gal 176 (2003 - 15 gal 168 (2002 - 13 gal 155 (1989 - 11 gal 167 (2007 - 12 gal
Rk Player, Opponent, Date Norgan Burns vs. lowa State, 11/21/2015 Morgan Burns vs. South Dakota, 9/5/2015 Tyler Lockett vs. Oklahoma State, 11/3/2012 Tyler Lockett at Texas Tech, 10/15/2011 William Powell at Baylor, 10/23/2010 Mack Herron at Oklahoma, 11/2/68 Oklahoma Vs. Kansas, 11/8/97 Hack Herron at Virginia Tech, 10/5/68 Brandon Banks at Oklahoma, 10/31/2009 Brandon Banks vs. Nebraska, 11/15/2008 Yamon Figurs at Texas Tech, 10/15/2005 Denotes touchdown scored on play VERAGE Calcal Company WERAGE Calcal Company WERAGE Calcal Company WERAGE Calcal Company Calcal	Yds 563	Yds100*100*100*100*100*100*100*99*99*98*98*98*98*	Career Rk Player, Year TDs	, 127 pass, 16 pen ys. Colorado, 10/24 129 (1985 - 11 gan 176 (2003 - 15 gan 168 (2002 - 13 gan . 55 (1989 - 11 gan 167 (2007 - 12 gan
Record Player, Opponent, Date	Yds 563 726	Yds 100* 100* 100* 100* 100* 100* 100* 100* 99* 99* 98* 98* 98* 98* 35.2 34.6	Career Rk Player, Year TDs	, 127 pass, 16 per vs. Colorado, 10/24 129 (1985 - 11 gal 176 (2003 - 15 gal 168 (2002 - 13 gal 155 (1989 - 11 gal 167 (2007 - 12 gal 162 (2014 - 13 gal
Rk Player, Opponent, Date 1. Morgan Burns vs. Iowa State, 11/21/2015	Yds 563	Yds100*100*100*100*100*100*100*99*99*98*98*98*98*	Career Rk Player, Year TDs	, 127 pass, 16 per vs. Colorado, 10/24 129 (1985 - 11 ga 176 (2003 - 15 ga 168 (2002 - 13 ga 167 (2007 - 12 ga 167 (2007 - 12 ga 162 (2014 - 13 ga
Norgan Burns vs. lowa State, 11/21/2015 Morgan Burns vs. lowa State, 11/21/2015 Morgan Burns vs. South Dakota, 9/5/2015 Tyler Lockett vs. Oklahoma State, 11/3/2012 Tyler Lockett at Texas Tech, 10/15/2011 William Powell at Baylor, 10/23/2010 Mack Herron at Oklahoma, 11/2/68 Gerald Neasman vs. Kansas, 11/8/97 Hack Herron at Virginia Tech, 10/5/68 Brandon Banks at Oklahoma, 10/31/2009 Brandon Banks vs. Nebraska, 11/15/2008 Yamon Figurs at Texas Tech, 10/15/2005 Denotes touchdown scored on play VERAGE VERAGE Player, Year Att Tyler Lockett, 2011 16 16 16 16 16 16 16	Yds 563 726	Yds 100* 100* 100* 100* 100* 100* 100* 100* 99* 99* 98* 98* 98* 98* 35.2 34.6	Career Rk Player, Year TDs	, 127 pass, 16 per vs. Colorado, 10/24 129 (1985 - 11 ga 176 (2003 - 15 ga 168 (2002 - 13 ga 167 (2007 - 12 ga 167 (2007 - 12 ga 162 (2014 - 13 ga
Rk Player, Opponent, Date Norgan Burns vs. Iowa State, 11/21/2015	Yds 563 726 1,138 688	Yds 100* 100* 100* 100* 100* 100* 100* 99* 99* 98* 98* 98* 35.2 34.6 33.5 32.8	Career Rk Player, Year TDs	, 127 pass, 16 per vs. Colorado, 10/24 129 (1985 - 11 gal 176 (2003 - 15 gal 168 (2002 - 13 gal 155 (1989 - 11 gal 167 (2007 - 12 gal 162 (2014 - 13 gal
Rk Player, Opponent, Date 1. Morgan Burns vs. Iowa State, 11/21/2015 Morgan Burns vs. South Dakota, 9/5/2015 Tyler Lockett vs. Oklahoma State, 11/3/2012 Tyler Lockett at Texas Tech, 10/15/2011 William Powell at Baylor, 10/23/2010 Mack Herron at Oklahoma, 11/2/68 7. Gerald Neasman vs. Kansas, 11/8/97 Hack Herron at Virginia Tech, 10/5/68 9. Brandon Banks at Oklahoma, 10/31/2009 Brandon Banks vs. Nebraska, 11/15/2008 Yamon Figurs at Texas Tech, 10/15/2005 Denotes touchdown scored on play XVERAGE Rk Player, Year Att 1. Tyler Lockett, 2011 2. William Powell, 2010 2. Morgan Burns, 2015 Mack Herron, 1968 2. Mack Herron, 1968	Yds 563 726 1,138 688 583	Yds 100* 100* 100* 100* 100* 100* 100* 99* 98* 98* 98* 35.2 34.6 33.5 32.8 29.2	Career Rk Player, Year TDs	, 127 pass, 16 per vs. Colorado, 10/24 129 (1985 - 11 gal 176 (2003 - 15 gal 168 (2002 - 13 gal 155 (1989 - 11 gal 167 (2007 - 12 gal 162 (2014 - 13 gal 163 (1975 - 11 gal
Rk Player, Opponent, Date 1. Morgan Burns vs. Iowa State, 11/21/2015 Morgan Burns vs. South Dakota, 9/5/2015 Tyler Lockett vs. Oklahoma State, 11/3/2012 Tyler Lockett at Texas Tech, 10/15/2011 William Powell at Baylor, 10/23/2010 Mack Herron at Oklahoma, 11/2/68 7. Gerald Neasman vs. Kansas, 11/8/97 Hack Herron at Virginia Tech, 10/5/68 9. Brandon Banks at Oklahoma, 10/31/2009 Brandon Banks vs. Nebraska, 11/15/2008 Yamon Figurs at Texas Tech, 10/15/2005 Denotes touchdown scored on play IVERAGE Rason (min. 1.2 attempts/game) Rk Player, Year Att 1. Tyler Lockett, 2011 2. William Powell, 2010 21 3. Morgan Burns, 2015 34 4. Tyler Lockett, 2012 21 5. Mack Herron, 1968 20 6. Andre Coleman, 1993 15	Yds 563 726 1,138 688 583 434	Yds100*100*100*100*100*100*99*99*98*98*98*98*98*98*98*98*98*98*98*	Career Rk Player, Year TDs	, 127 pass, 16 per rs. Colorado, 10/24 129 (1985 - 11 gal 176 (2003 - 15 gal 168 (2002 - 13 gal .55 (1989 - 11 gal 167 (2007 - 12 gal 162 (2014 - 13 gal .45 (1975 - 11 gal
Rk Player, Opponent, Date 1. Morgan Burns vs. Iowa State, 11/21/2015	Yds 563 726 1,138 688 583 434 1,127	Yds 100* 100* 100* 100* 100* 100* 100* 99* 98* 98* 98* 98* 35.2 34.6 33.5 32.8 29.2 28.9 28.9	Career Rk Player, Year TDs	, 127 pass, 16 pen vs. Colorado, 10/24 129 (1985 - 11 gar 176 (2003 - 15 gar 168 (2002 - 13 gar 155 (1989 - 11 gar 167 (2007 - 12 gar 162 (2014 - 13 gar 163 (2014 - 13 gar 164 (2014 - 13 gar 165 (2014 - 13 gar 167 (2011 - 13 gar
Rk Player, Opponent, Date 1. Morgan Burns vs. Iowa State, 11/21/2015	Yds 563 726 1,138 688 583 434 1,127 345	Yds100*100*100*100*100*100*99*99*98* .	Career Rk Player, Year TDs	, 127 pass, 16 pen rs. Colorado, 10/24 129 (1985 - 11 gar 176 (2003 - 15 gar 168 (2002 - 13 gar 155 (1989 - 11 gar 167 (2007 - 12 gar 162 (2014 - 13 gar 156 (1975 - 11 gar 157 (2014 - 13 gar 158 (2014 - 13 gar 158 (2014 - 13 gar 158 (2014 - 13 gar 159 (2014 - 13 gar
Morgan Burns vs. South Dakota, 9/5/2015 Tyler Lockett vs. Oklahoma State, 11/3/2012 Tyler Lockett at Texas Tech, 10/15/2011 William Powell at Baylor, 10/23/2010 Mack Herron at Oklahoma, 11/2/68. Gerald Neasman vs. Kansas, 11/8/97 Hack Herron at Virginia Tech, 10/5/68 Brandon Banks at Oklahoma, 10/31/2009 Brandon Banks vs. Nebraska, 11/15/2008 Yamon Figurs at Texas Tech, 10/15/2005 Denotes touchdown scored on play AVERAGE SeasOff (min. 1.2 attempts/game) Rk Player, Year Att Tyler Lockett, 2011 16 William Powell, 2010 21 Morgan Burns, 2015 34 Tyler Lockett, 2012 21 Mack Herron, 1968 20 Andre Coleman, 1993 15 Brandon Banks, 2009 39 Jack Richardson, 1960 12 Aaron Lockett, 2001 14	Yds 563 726 1,138 688 583 434 1,127 345 397	Yds 100* 100* 100* 100* 100* 100* 100* 99* 98* 98* 98* 98* 23.2 34.6 33.5 32.8 29.2 28.9 28.9 28.9 28.8 28.4	Career Rk Player, Year TDs	, 127 pass, 16 penders, 167 penders, 168 penders, 176 (2003 - 15 games, 168 (2002 - 13 games, 167 (2007 - 12 games, 167 (2014 - 13 g
Rk Player, Opponent, Date 1. Morgan Burns vs. Iowa State, 11/21/2015	Yds 563 726 1,138 688 583 434 1,127 345	Yds100*100*100*100*100*100*99*99*98* .	Career Rk Player, Year TDs	, 127 pass, 16 pen rs. Colorado, 10/24 129 (1985 - 11 gar 176 (2003 - 15 gar 168 (2002 - 13 gar 155 (1989 - 11 gar 167 (2007 - 12 gar 162 (2014 - 13 gar 156 (1975 - 11 gar 157 (2014 - 13 gar 158 (2014 - 13 gar 158 (2014 - 13 gar 158 (2014 - 13 gar 159 (2014 - 13 gar

Toom Single Come Highe First Downs	DILL CHYDED FAMILY	Most Dose Attompts
Team Single-Game Highs First Downs Rk Game Total	BILL SNYDER FAMILY	Most Pass Attempts K-State
1. vs. lowa State, 10/24/9837	STADIUM RECORDS	Opponent60, Kliff Kingsbury, Texas Tech, 10/21/2000
2. vs. Oklahoma, 10/23/71	TEAM	M ID O LI
4. vs. Northern Illinois, 9/30/95	Most Rushing Attempts	Most Pass Completions K-State31, Josh Freeman vs. Kansas, 10/6/2007
5. Nine TImes	K-State	Opponent 35, Two Times (Last: Seth Doege, Texas Tech, 10/27/2012)
LAST: vs. Texas Tech, 10/27/2012	Opponent	
PENALTIES	Most Rushing Yards	Most Passing Yards
-	K-State	K-State
Most Penalties Game	Opponent	
	Most Rushing Touchdowns	Most Passing Touchdowns
	K-State	K-State4, Six Times (Last: Jake Waters vs. Kansas, 11/29/2014) Opponent
Season 118 (1998 - 12 games) 101 (1999 - 11 games)	Opponent	Opponent
	Most Dessing Attempts	Long Pass
Fewest Penalties	Most Passing Attempts K-State	K-State 97, Michael Bishop to Aaron Lockett vs. LaMonroe, 9/26/98
Game 0, vs. Auburn, 9/18/2014 Season 32 [350 yards] (1962 - 10 games)	Opponent	Most Dass Decentions
22 [000 Julus] (1002 10 guilles)		Most Pass Receptions K-State15, Jordy Nelson vs. Missouri State, 9/15/2007
Most Penalty Yards	Most Passing Completions K-State32, vs. Kansas, 10/6/2007	Opponent17, Lifford Jackson, Lousiana Tech, 10/1/88
Game	Opponent	M . B . : . V . I
		Most Receiving Yards K-State278, Tyler Lockett vs. Oklahoma, 11/23/2013
	Most Passing Yards	Opponent
Format Daniella Vanda	K-State	
Fewest Penalty Yards Game 0, vs. Auburn, 9/18/2014	opportunition of the state of t	Most Receiving Touchdowns
Season	Most Passing Touchdowns	K-State3, Five Times (Last: Tyler Lockett vs. Oklahoma, 11/23/2013)
	K-State	Most Field Goals
FUMBLES	Opponent	K-State 4, Six Times (Last: Jack Cantele vs. Louisiana Tech, 9/19/2015)
Most Fumbles	Most Plays	Opponent
Game	K-State	Long Field Goal
Season	Most Total Offense	K-State
Fewest Fumbles	Most Total Offense K-State	
Game	Opponent	Most Punts
SeasonN/A	M . F B	K-State
Most Fumbles Lost	Most First Downs K-State	
Game	N-State	Highest Punt Average
Season	Most Points	K-State
Fowert Fumbles Last	K-State	Longest Punt
Fewest Fumbles Lost Game	Opponent 75, Oklahoma, 10/23/71	K-State
Season	Most Penalties	
	K-State	Longest Punt Return
ODDONENT TEAM WOULD	Opponent	K-State94, Lamar Chapman vs. Ohio, 9/13/97
OPPONENT TEAM HIGHS Rushing Attempts	Most Penalty Yards	Longest Kickoff Return
Rushing Artempts	K-State 162, Two Times (Last: 162, vs. Missouri State, 9/15/2007)	K-State 100, Morgan Burns vs. Iowa State, 11/21/2015
Passing Attempts	Opponent	
Completions	Most Quarterback Sacks	
Touchdown Passes	K-State	Most Tackles
Total Plays 105, Colorado, 10/24/92 Total Offense 829, Oklahoma, 10/15/88	Opponent: 7, Oklahoma, 10/29/2011	K-State
Points	Most Interceptions	Most Sacks
Touchdowns	Most Interceptions K-State	K-State
First Downs	Opponent	
Interception Return Yards 184, Nebraska, 11/14/70	INDIVIDUAL	Most Interceptions
Punts 14, two time (Last: Texas Tech, 11/1/97) Punting Average 61.3, Wyoming, 9/24/83	INDIVIDUAL	K-State4, Jaime Mendez vs. Temple, 9/26/92
Punt Return Yards	Most Rushing Attempts	
Kickoff Return Yards235, West Virginia, 10/20/2012	K-State	
ODDONENT INDIVIDUAL WOULD		
OPPONENT INDIVIDUAL HIGHS	Most Rushing Yards	
Rushing Yards320, Barry Sanders, Oklahoma State, 10/29/88 Passing Yards643, Cody Hodges, Texas Tech, 10/15/2005	K-State	
Total Offense	Sandara, Guidinina Gato, 19/29/00	
Completions	Most Rushing Touchdowns	

Most Rushing Touchdowns K-State5, Two Times (Last: Collin Klein vs. Texas A&M, 11/12/2011)

......4, Many Times

. 95, John Hubert vs. Missouri State, 9/1/2012

Opponent...

Longest Rush K-State ...

Completions 44, Cody Hodges, Texas Tech, 10/15/2005

......255, Joel Filani, Texas Tech, 10/15/2005

Receiving Yards.....



	RECORD		DIIG	HING				PASS	INC			TOTA	L OFFEN	ICE	DIIN	T RETU	IDN	KICK	(RETUR	N	INT	RETURN		FIRST	PEN.	POI	эти
YEAR	W-L-T	ATT	YDS	TD	YPG	ATT	CPL	INT		TD	YPG	PLAYS	YDS	YPG	ATT		TD	ATT	YDS		INT		TD	DOWNS	YDS	TOT	PPG
1949	2-8-0	476	2010	19	201.0	178	66	24	1012	8	101.2	654	3022	302.2	25	423	0	33	678	0	15	235	0	-	-	191	18.5
1950	1-9-1	441	1542	13	140.2	197	60	29	859	3	78.1	638	2401	218.3	18	241	0		n/a		8	82	2	-	-	122	12.2
1951	1-7-1	324	655	6	72.7	190	68	22	941	4	104.6	514	1596	177.3	25	168	0	42	688		17	88	1	-	-	73	8.1
1952	1-9-0	402	919	6	91.9	166	70	20	778	5	77.8	568	1697	169.7	20	229	1 2		n/a		10	85	0	-	-	81	8.1
1953 1954	6-3-1 7-3-0	469 490	2274	22 19	227.4	102	26 44	6	610	8	61.0	535 592	2884 2946	288.4	13 15	305 55	0	27	n/a 478	0	14	176	1	141	- 596	198 191	19.8 19.1
1955	4-6-0	466	1503	22	150.3	97	30	9	378	2	37.8	563	1881	188.1	23	230	0	26	442	0	20	-	-	102	631	165	16.5
1956	3-7-0	495	1926	13	192.6	117	39	17	656	7	65.6	612	2582	258.2	20	196	0	39	561	0	8	-	-	118	600	143	14.3
1957	3-6-1	577	2262	16	226.2	115	44	14	527	1	52.7	692	2789	278.9	29	322	0	25	411	0	8	132	0	151	502	124	12.4
1958	3-7-0	486	1534	11	153.4	162	84	15	962	3	96.2	648	2496	249.6	31	230	0	37	724	0	9	117	0	155	339	110	11.0
1959	2-8-0	434	1218	9	121.8	210	92	13	934	5	93.4	644	2152	215.2	16	143	0	43	701	0	8	-	-	132	468	109	10.7
1960	1-9-0	313	918	7	91.8	163	61	11	644	4	64.4	476	1562	156.2	19	114	0	48	990	0	6	79	0	75	310	78	7.8
1961 1962	2-8-0 0-10-0	427 368	985 985	5 4	98.5	100	36 53	7 15	484 681	2	48.4 68.1	527 523	1329 1666	132.9 166.6	23 18	239 174	0	37 43	600 815	0	10	87 76	0	86 102	353 350	58 39	5.8 3.9
1963	2-7-0	376	1196	7	132.9	165	77	10	807	4	80.7	541	2004	222.6	24	250	0	31	613	0	0	n/a	U	118	324	91	10.1
1964	3-7-0	444	1282	7	128.2	100	44	12	493	1	49.3	544	1775	177.5	28	245	0	27	469	0	8	-	-	90	540	64	6.4
1965	0-10-0	368	745	3	74.5	238	83	25	982	2	98.2	606	1727	172.7	17	166	0	50	839	0	11	-	-	108	376	43	4.3
1966	0-9-1	406	1302	6	130.2	201	81	21	1207	3	120.7	607	2509	250.9	19	110	0	39	642	0		n/a		-	-	66	6.6
1967	1-9-0	380	563	8	56.3	221	112	15	1251	3	125.1	601	1814	181.4	24	246	0	34	555	0	11	69	0	110	441	90	9.0
1968	4-6-0	386	930	0	93.0	304	153	23	1947	10	194.7	680	2877	287.7	25	235	3	35	757	2	15	143	1	99	599	194	19.4
1969	5-5-0	446	1395		139.5	379	197	19		14	250.1	825	3896	389.6	40	306	0	32	686	0	14	134	0	206	581	319	31.9
1970 1971	6-5-0 5-6-0	438 557	1245 1997	17 22	113.2 181.5	410 337	196 157	34 14	2441 1780	8	221.9 161.8	848 894	3686 3777	335.1 343.4	33 22	232 187	1 0	37 45	843 808	0	16 11	245 162	0	202 212	766 633	190 219	17.2 19.9
1972	3-8-0	408	1354	10	123.1	368	165	30	1977	12	179.7	776	3331	302.8	15	54	0	52	856	0	13	97	1	172	588	169	15.4
1973	5-6-0	641	2443	16	222.1	175	78	17	1088	5	98.9	816	3531	321.0	18	95	0	38	629	0	15	201	0	192	687	176	16.0
1974	4-7-0	581	1918	15	174.4	233	102	9	1236	7	112.4	814	3154	286.7	22	259	1	39	613	0	10	153	2	192	609	193	17.5
1975	3-8-0	536	1615	8	146.8	165	57	16	756	2	68.7	701	2371	215.5	17	104	0	42	790	0	6	74	0	139	582	89	8.1
1976	1-10-0	491	1342	14	122.0	229	94	21	1258	4	114.4	720	2600	236.4	18	101	1	48	642	0	11	190	1	154	480	155	14.1
1977	2-9-0	499	1370	10	124.5	280	125	23	1733	5	157.5	779	3103	282.1	29	204	1	37	539	0	11	148	1	175	602	131	11.9
1978	4-7-0	499	1680	20	152.7	274	141	20	2019	9	183.5	773	3699	336.3	21	196	1	45	926	0	10	159	0	198	473	201	18.3
1979 1980	3-8-0 4-7-0	517 479	1577 1445	10	143.4 131.4	266 225	133	22 18	1621 1274		147.4 115.8	783 704	3198 2719	290.7 247.2	15 22	89 120	0	26 19	395 370	0	10	52 131	0	180 151	430 515	154 129	14.0
1981	2-9-0	549	1678	13	152.5	194	91		1260			743	2938	267.1	14	76	0	27	478	0	8	38	0	167	607	164	14.9
1982	6-5-1	579	1962	15	178.4	238	114	9	1541	11	140.1	817	3503	318.5	27	182	0	19	296	0	19	175	1	197	651	227	20.6
1983	3-8-0	500	1741	16	158.3	263	126	20	1661	8	151.0	763	3402	309.3	19	57	0	44	686	0	9	29	0	197	473	186	16.9
1984	3-7-1	495	1671	11	151.9	213	97	10	1091	6	99.2	708	2762	251.1	19	104	0	29	599	1	11	305	4	164	574	185	16.8
1985	1-10-0	437	940	5	85.5	268	118	16	1274	6	115.8	705	2214	201.3	22	246	0	36	601	0	13	96	1	129	545	101	9.2
1986	2-9-0	503	1418	8	128.9	248	108	19	1375	5	125.0	751	2793	253.9	22	151	0	45	832	0	20	226	1	154	614	134	12.2
1987 1988	0-10-1 0-11-0	427 367	1394 1182	5	126.7 107.5	299 443	143 227	17 24	1575 2578	10 15	143.2 234.4	726 810	2969 3760	269.9 341.8	10 12	79 99	0	52 54	979 920	0	10	158 136	0	174 211	618 565	135 171	12.3 15.5
1989	1-10-0	349	657	8	59.7	403	213	13	2289	8	208.1	752	2946	267.8	15	135	0	44	859	0	8	81	0	187	499	134	12.2
1990	5-6-0	438	1298	23	118.0	346	180	12	2484	8	225.8	784	3782	343.8	23	205	1	35	725	0	19	231	1	201	526	255	23.2
1991	7-4-0	469	1756	21	159.6	338	184	16	2475	12	225.0	807	4231	384.6	32	298	0	33	663	0	12	115	0	234	570	263	23.9
1992	5-6-0	439	1163	18	105.7	251	120	13	1521	5	138.3	690	2684	244.0	35	340	0	31	605	0	21	301	2	153	676	195	17.7
1993	9-2-1	409	1168		106.2	355	186				245.3	765	3866	351.5	27	362	1	24	531	0	12	92	0	214	814	288	26.2
1994	9-3-0	403	1386	21	126.0	351	205		2614	18	237.6	754	4000	363.6	36	336	0	22	524	0	12	118	1	227	655	305	27.7
1995 1996	10-2-0 9-3-0	511 428	1893 1495		172.1 135.9	300	192 176		2526 2030		229.6 184.5	811 732	4419 3525	401.7 320.5	40 28	495 284	1	24	487 487	0	13 13	147 215	2	247 204	659 666	402 325	36.5 29.5
1997	11-1-0	541	2422		220.2	204	88		1674		152.2	745	4096	372.4	43	560	2	18	470	1	5	41	1	204	644	383	34.8
1998	11-2-0	571	2699	42	224.9	316	179		3042		253.5	887	5741	478.4	39	832	5	23	531	0	16	142	2	295	993	576	48.0
1999	11-1-0	526	2032		184.7	256	116		2090		190.0	782	4122	374.7	43	480	3	30	728	0	21	282	5	203	860	433	39.4
2000	11-3-0	595	2575	42	198.1	338	166	13	2755	19	211.9	933	5330	410.0	41	708	4	34	631	0	20	138	1	276	931	514	39.5
2001	6-6-0	606	2835		257.7	250	110		1497	8	136.1	856	4332	393.8	35	379	0	28	690	1	18	188	1	239	721	327	29.7
2002	11-2-0	655	3433	53	264.1	223	120		2066		158.9	878	5499	423.0	50	687	5	21	476	1	20	339	5	273	759	582	44.8
2003	11-4-0 4-7-0	688 480	3429 2044	42 25	228.6 185.8	371 314	194 176		3186 1957		212.4 177.9	1059 794	6615 4001	441.0 363.7	48 26	530 171	0	23 38	506 840	0	20 10	156 155	2	319 225	726 498	549 326	36.6 29.6
2004	5-6-0	432	1522		138.4	318	164		2215		201.4	750	3737	339.7	31	347	3	36	694	1	8	112	1	192	827	289	26.3
2006	7-6-0	372	1497	16	115.2	415	214		2601	10	200.1	787	4098	315.2	25	391	3	36	977	3	10	137	1	203	732	296	22.8
2007	5-7-0	351	1593	23	132.8	510	322		3425		285.4	861	5018	418.2	34	766	5		1026	1	17	103	1	267	903	422	35.2
2008	5-7-0	408	1590	26	132.5	425	250	10	3235		269.6	833	4825	402.1	37	428	5		1396	1	10	145	1	250	549	419	34.9
2009	6-6-0	504	2159		179.9	298	175		2033		169.4	802	4192	349.3	25	260	0		1316	4	13	131	1	222	723	276	23.0
2010	7-6-0	554	2593	40	199.5	293	189		2331		179.3	847	4924	378.8	23	189	0		1421	2	13	125	0	250	504	437	33.6
2011	10-3-0	606	2411		185.5	290	167		1970		151.5	896	4381	337.0	19	160	0		1260	2	18	273	3	255	465	413	31.8
2012 2013	11-2-0 8-5-0	526 514	2522 2314	42 29	194.0 178.0	315 314	203 197		2696 2921	16 22	207.4 224.7	841 828	5218 5235	401.4 402.7	19 16	360 200	0	37 37	1082 866	2	18 17	270 401	2	282 432	403 585	505 432	38.8 33.2
2013	9-4-0	476	1745	30	134.2	415	271	8	3736		287.4	891	5481	402.7	24	432	2	35	769	1	15	401	1	294	511	465	35.8
2015	6-7-0	531	2050		157.7		162				176.0	876	4338	333.7	24	167	1		1268	4	5	2	0	240	505	389	29.9
																		y by NCA									

	RECORD		RUS	HING				PAS	SING			TOTA	AL DEFE	NSE	PUN	T RETU	RN	KICK F	RETURN	IN	T RETUR	N	FIRST	PEN.	PO	INTS
YEAR	W-L-T	ATT	YDS		YPG	ATT	CPL	-00 l	YDS	TD	YPG	PLAYS	YDS	YPG	ATT		TD		YDS TD			TD	DOWNS	YDS	TOT	PPG
1949	2-8-0	-	-	-	-	-	-	-	-	-	-	-	-	-	-	-	-	-		-	-	-	-	-	257	25.7
1950	1-9-1	-	-	-	16.4	1	11 -	-	-	-	-	-	-	-	//-	-	-			-	-	-	-	-	355	32.3
1951	1-7-1	-	-	-	-	-	-	-	-	-	-	-	-	-	-	-	-	-		-	-	-	-	-	228	25.3
1952	1-9-0	-	-	-	-	-	-	-	-	-	-	-	-	-	-	-	-	-		-	-	-	-	-	255	25.5
1953	6-3-1	-	1000	-	1000	101	-	-		-		-	- 0475	- 047.5	-	-	-	-		-	-	-	100	-	116	11.6
1954 1955	7-3-0 4-6-0	-	1960 1724	-	196.0 172.4	101 148	45 58	6 20	515 920	-	51.5 92.0	-	2475 2644	247.5 264.4	-	-		-		. 9	-	-	129 151	508 526	154 191	15.4 19.1
1956	3-7-0		2540			130	54	8	902	_	90.2	-	3442	344.2				-					169	562	259	25.9
1957	3-6-1	-	2094	-	209.4	134	59	8	925	-	92.5	_	3019	301.9	-	-	-	-		14	-	-	151	687	166	16.6
1958	3-7-0	-	1899	-	189.9	127	66	9	908	-	90.8	-	2807	280.7	-	-	-	-		15	-	-	139	692	192	19.2
1959	2-8-0	-	2203	-	220.3	167	79	8	1194	-	119.4	-	3397	339.7	-	-	-	-		13	-	-	181	525	266	26.6
1960	1-9-0	-	3132	-	313.2	105	53	7	619	-	61.9	-	3751	375.1	-	-	-	-		11	-	-	216	514	316	31.6
1961	2-8-0	-	2771	-	277.1	109	42	10	687	-	68.7	-	3458	345.8	-	-	-	-		. 7	-	-	182	525	232	23.2
1962	0-10-0	-	3068	-	306.8	115	51	8	727	-	72.7	-	3795	379.5	-	-	-	-		15	-	-	212	686	283	28.3
1963 1964	2-7-0 3-7-0	-	2323 2162	-	258.1 216.2	147 156	72 71	- 8	1006 980	-	98.0	-	3329 3142	369.9 314.2	-	-	-	-		12	-	-	185 171	356 511	222 186	24.7 18.6
1965	0-10-0		2822	-	282.2	180	83		1078	-	107.8		3900	390.0			-			25			206	775	296	29.6
1966	0-9-1		-	-	-	-	-	-	-	_	-	_	-	-	_	-	_	_				_	-	-	226	22.6
1967	1-9-0	-	2297	-	229.7	172	96	11	1197	-	119.7	-	3494	349.4	-	-	-	-		15	-	-	202	657	263	26.3
1968	4-6-0	-	2191	-	219.1	243	107	15	1438	-	143.8	-	3629	362.9	-	-	-	-		23	-	-	185	478	247	24.7
1969	5-5-0	-	1182	-	118.2	266	111	14	1764	-	176.4	-	2946	294.6	-	-	-	-		19	-	-	147	510	233	23.3
1970	6-5-0	-	1685	-	153.2	326	148	16	1664	-	151.3	-	3349	304.5	-	-	-	-		34	-	-	192	861	218	19.8
1971	5-6-0	522	2131	22	193.7	250	132	11	1865	16	169.5	772	3996	363.3	29	249	1		501 1		136	0	214	528	296	26.9
1972	3-8-0	684	3115	35	283.2	245	132		1747	11	158.8	929	4862	442.0	33	537	4	28	405 0		509	4	271	583	407	37.0
1973 1974	5-6-0 4-7-0	563	2581	25 23	234.6	219	108		1442	10	131.1	782	4023 3880	365.7 352.7	15 22	62 388	2		574 0 597 1		214	0	228 207	573	260	23.6
1975	3-8-0	606 644	2416	17	219.6	189	104 95	10	1464 1341	11	133.1	795 846	3965	360.5	37	258	1	35 23	597 1 484 0		160 127	0	217	635 496	283 248	22.5
1976	1-10-0	688	2879	37	261.7	199	94	11	1165	8	105.9	887	4044	367.6	29	106	0		529 0		173	0	225	790	347	31.5
1977	2-9-0	616	2639	26	239.9	218	115		1466	10	133.3	834	4105	373.2	35	210	0		490 0		154	0	206	691	286	26.0
1978	4-7-0	619	2688	20	244.4	197	102	10	1591	12	144.6	816	4279	389.0	27	180	0	25	384 0	20	136	0	210	578	342	31.1
1979	3-8-0	560	2251	20	204.6	227	127	10	1574	5	143.1	787	3825	347.7	22	124	0	27	618 1	22	219	0	214	630	225	20.5
1980	4-7-0	626	2896	17	263.3	152	75	10	1005	8	91.4	778	3901	354.6	20	57	0	18	325 1	18	153	0	203	612	212	19.3
1981	2-9-0	546	2293	29	208.5	216	129		1900		172.7	762	4193	381.2	31	145	0		261 0			1	221	703	297	27.0
1982 1983	6-5-1	473	1952 2437	13 28	177.5 221.5	283	137 150	19	1508	4	137.1 186.6	756	3460 4590	314.5 417.3	19 27	118	0		357 0 386 1		149 184	2	185	561	166 343	15.1 31.2
1984	3-8-0 3-7-1	533 599	2709	35	246.3	262	127	9	2053 1587	11	144.3	795 832	4296	390.5	29	136 197	0		386 1 618 0		104	1	244 253	642 585	330	30.0
1985	1-10-0	608	2569	28	233.5	227	114	13	1557	6	141.5	835	4126	375.1	45	356	0		335 0		127	2	237	636	295	26.8
1986	2-9-0	536	2683	31	243.9	261	128	20	1822	13	165.6	797	4505	409.5	41	368	0		503 0		402	1	227	524	343	31.2
1987	0-10-1	639	3182	40	289.3	223	124	10	1719	11	156.3	862	4901	445.5	32	317	0	26	505 0	17	105	1	259	635	421	38.3
1988	0-11-0	605	3449	39	313.5	263	134	13	2180	17	198.1	868	5629	511.7	24	101	0	30	510 0	24	405	2	269	665	448	40.7
1989	1-10-0	633	3306	35	300.5	156	95	7	1422	12	129.3	787	4728	429.8	27	266	0	29	554 0		156	1	236	657	349	31.7
1990	5-6-0	505	2397	27	217.9	306	132	19	2074		188.5	811	4460	405.5	34	383	0		956 1		89	0	238	464	293	26.6
1991	7-4-0	486	2001	15	181.9	272	136	12	1864	14	169.5	758	3865	351.4	20	302	1		801 0		140	0	198	541	226	20.5
1992 1993	5-6-0 9-2-1	531 482	1662 1866	17 13	151.1 169.6	322 283	176 147	21	2094 1913	10	190.4 173.9	853 765	3756 3779	341.5 343.6	47 21	574 117	0	22 31	391 0 587 0		295 168	2	215 195	640 662	233	21.2 19.1
1994	9-3-0	472	1842	13	167.5	279	130	12	1596	7	145.1	751	3438	312.6	30	235	0		647 0		81	0	189	649	156	14.2
1995	10-2-0	404	1254	4	114.0	269	125		1505		136.8	673	2759	250.8	16	206	1		780 0			1	154	573	145	13.2
1996	9-3-0	493	1770	10	160.9	299	126	13	1509	9	137.2	792	3279	298.1	27	223	0	39	748 0	7	72	0	192	624	172	15.6
1997	11-1-0	463	1429	13	129.9	239	99	5	1369	4	124.5	702	2825	256.8	26	184	1	39	748 0	9	168	1	148	559	159	14.5
1998	11-2-0	433	1179	3	98.3	326	141	16	2041		170.1	759	3220	268.3	9	56	0		828 0			0	178	631	160	13.3
1999	11-1-0	378	1221	13	111.0	315	118		1364		124.0	693	2585	235.0	22	199	0		537 0		57	0	143	542	144	13.1
2000	11-3-0	473	1276	20	98.2	399	204	20	2241		172.4	872	3517	270.5	24	113	1		824 0		75	0	197	720	240	18.5
2001	6-6-0 11-2-0	364 446	1061 904	7	96.5 69.5	320 418	152 191	18	1825 2333		165.9 179.5	684 864	2886 3237	262.4 249.0	31 27	263 146	0		700 0 1262 0		125 35	0	179 175	630 723	179 154	16.3 11.8
2002	11-2-0	549	1627	6	108.8	447	224	20		19	174.6	996	4246	283.1	30	171	2		1539 2		215	1	232	846	244	16.3
2004	4-7-0	394	1631	23	148.3	287	154	10	2215	19	201.4	681	3846	349.6	24	257	1		617 0		216	1	180	689	337	30.6
2005	5-6-0	401	1418		128.9	374	208				230.5	775	3954	359.5	30	295	1		630 0			0	197	688	305	27.7
2006	7-6-0	473	1932	15	148.6	384	224	10	2561	18	197.0	857	4493	345.6	25	213	1		635 0		298	2	239	525	309	23.8
2007	5-7-0	464	1699	16	141.6	413	248	17	3108	27	259.0	877	4807	400.6	30	208	0	74 1	1588 3	12	164	1	263	694	370	30.8
2008	5-7-0	502	2612	31	217.7	424	257	10	3137		261.4	926	5749	479.1	23	205	1		817 0		98	0	302	662	430	35.8
2009	6-6-0	362	1265	10	105.4	395					234.5	757	4079	339.9	15	70	1		1024 0			0	221	733	280	23.3
2010	7-6-0	507	3008	21	231.4	400	221	13	2786	23	214.3	907	5794	445.7	11	67	0	57 1				2	282	711	378	29.1
2011	10-3-0	429	1707	18	131.3	478	301	18			263.3 248.5	907	5130	394.6	19	191	0	60 1 50 1				0	264	837 527	363	27.9
2012	11-2-0 8-5-0	430 246	1649 1808	13 20	126.8 139.1	474 458	296 277		3230 2857	18	219.8	904	4879 4665	375.3 358.8	7 10	14 128	0	59 1 54 1			51 220	1	270 249	527 495	288 298	22.2
2014	9-4-0	440	1824	17	134.2	439	273		2977	20	229.0	879	4801	369.3		122	1		1078 0			1	262	783	301	23.2
2015	6-7-0	491	2050		166.7		290				285.5	942	5879	452.2	19		0	56 1				2	293	696	409	31.5

Regular season games only by NCAA policy through 2001; Statistics reflect bowl games starting in 2002

A Bowl Rank Top 25 Coach — — — Ira Pratt — — — A.W. Ehrsam — — — O.K. Williamson — — — Albert Hansen — — — Fay Moulton — — — Wade Moore — — — Cyrus E. Dietz — — — Cyrus E. Dietz — — — G.O. Dietz Reuben F. Booth — Mike Ahearn — — — Guy Lowman — — — Guy Lowman <	A Bowl 0-1-0 0-1-1 1-1-0 0-2-0 0-1-0 0-1-0 0-1-0		H — — — — — — — — — — — — — — — — — — —	JAN 0-0-0	DEC 0-1-1 0-0-0 0-0-0 0-0-0 0-0-0 0-0-1 0-0-0 0-0-0 0-0-0 0-0-0 0-0-0 0-0-0 0-0-0 0-0-0 0-0-0 0-0-0 0-0-0 0-0-0 0-0-0 0-0-0 0-0-0 0-0-0	NOV 0-1-0 1-2-1 1-1-1 1-1-0 1-2-0 1-3-1 2-2-0 0-3-0 2-1-0 3-1-0 4-0-0 4-0-0 3-1-0 4-1-0 5-0-0 2-1-1	0CT 0-0-0 0-0-0 0-0-1 1-2-0 1-2-0 2-1-0 0-3-0 1-2-0 1-3-0 4-1-0 2-2-0 2-2-0 3-2-0 6-0-0 1-3-0 2-2-0	SEP 0-0-0 0-0-0 0-0-0 0-0-0 0-0-0 0-0-0 0-1-0 0-0-0 0-0-0 0-0-0 0-0-0 0-0-0 0-0-0 0-0-0 0-0-0 0-0-0 0-0-0 0-0-0	AUG 0-0-0 0-0-0 0-0-0 0-0-0 0-0-0 0-0-0 0-0-0 0-0-0 0-0-0 0-0-0 0-0-0 0-0-0 0-0-0 0-0-0 0-0-0 0-0-0 0-0-0	N 0-0-0 0-0-0 0-0-0 0-0-0 0-0-0 0-0-0 0-0-0 0-0-0 0-0-0 0-0-0 0-0-0 0-0-0	Overall A 0-1-0 0-0-1 0-0-1 0-3-0 1-2-0 1-2-1 0-3-0 0-1-0 0-3-0 1-1-0 1-1-0 0-1-0 2-1-0	H 0-0-1 1-1-1 1-1-1 2-0-0 1-2-0 2-2-0 2-3-0 3-3-1 1-3-0 5-1-0 4-1-0 5-2-0	Finish — — — — — — — — — — — — — — — — — — —	Pct. — — — — — — — — — — — — — — — — — — —	Conf. — — — — — — — — — — — — — — — — — — —	Pct250 .375 .500 .400 .333 .438 .250 .438 .143 .750	W-L-T 0-1-1 1-2-1 1-1-2 2-3-0 2-4-0 3-4-1 2-6-0 3-4-1 1-6-0 6-2-0	Year 1896 1897 1898 1899 1900 1901 1902 1903 1904 1905
Ira Pratt				0-0-0 0-0-0 0-0-0 0-0-0 0-0-0 0-0-0 0-0-0 0-0-0 0-0-0 0-0-0 0-0-0 0-0-0 0-0-0 0-0-0 0-0-0 0-0-0 0-0-0	0-0-0 0-0-0 0-0-0 0-0-0 0-0-1 0-0-0 0-0-0 0-0-0 0-0-0 0-0-0 0-0-0 0-0-0 0-0-0 0-0-0 0-0-0	0-1-0 1-2-1 1-1-1 1-1-0 1-2-0 1-3-1 2-2-0 2-2-0 0-3-0 2-1-0 3-1-0 4-0-0 4-0-0 3-1-0 4-1-0 5-0-0	0-0-0 0-0-0 0-0-1 1-2-0 1-2-0 2-1-0 0-3-0 1-2-0 1-3-0 4-1-0 2-1-0 2-2-0 3-2-0 6-0-0 1-3-0	0-0-0 0-0-0 0-0-0 0-0-0 0-0-0 0-0-0 0-1-0 0-0-1 0-0-0 0-0-0 0-0-0 0-0-0 0-0-0 1-0-0	0-0-0 0-0-0 0-0-0 0-0-0 0-0-0 0-0-0 0-0-0 0-0-0 0-0-0 0-0-0 0-0-0 0-0-0	0-0-0 0-0-0 0-0-0 0-0-0 0-0-0 0-0-0 0-0-0 0-0-0 0-0-0 0-0-0 0-0-0	0-0-1 0-0-1 0-3-0 1-2-0 1-2-1 0-3-0 0-1-0 0-3-0 1-1-0 1-1-0 0-1-0	1-1-1 1-1-1 2-0-0 1-2-0 2-2-0 2-3-0 3-3-1 1-3-0 5-1-0 4-1-0			-	.250 .375 .500 .400 .333 .438 .250 .438	0-1-1 1-2-1 1-1-2 2-3-0 2-4-0 3-4-1 2-6-0 3-4-1 1-6-0	1897 1898 1899 1900 1901 1902 1903 1904
O.K. Williamson				0-0-0 0-0-0 0-0-0 0-0-0 0-0-0 0-0-0 0-0-0 0-0-0 0-0-0 0-0-0 0-0-0 0-0-0 0-0-0 0-0-0	0-0-0 0-0-0 0-0-0 0-0-1 0-0-0 0-0-0 0-0-0 0-0-0 0-0-0 0-0-0 0-0-0 0-0-0 0-0-0 0-0-0	1-1-1 1-1-0 1-2-0 1-3-1 2-2-0 2-2-0 0-3-0 2-1-0 3-1-0 4-0-0 3-1-0 4-1-0 5-0-0	0-0-1 1-2-0 2-1-0 0-3-0 1-2-0 1-3-0 4-1-0 2-1-0 2-2-0 3-2-0 6-0-0 1-3-0	0-0-0 0-0-0 0-0-0 0-0-0 0-1-0 0-0-1 0-0-0 0-0-0 0-0-0 0-0-0 0-0-0 0-0-0	0-0-0 0-0-0 0-0-0 0-0-0 0-0-0 0-0-0 0-0-0 0-0-0 0-0-0 0-0-0 0-0-0	0-0-0 0-0-0 0-0-0 0-0-0 0-0-0 0-0-0 0-0-0 0-0-0 0-0-0 0-0-0	0-0-1 0-3-0 1-2-0 1-2-1 0-3-0 0-1-0 0-3-0 1-1-0 1-1-0 0-1-0	1-1-1 2-0-0 1-2-0 2-2-0 2-3-0 3-3-1 1-3-0 5-1-0 4-1-0	_ _ _ _ _			.500 .400 .333 .438 .250 .438	1-1-2 2-3-0 2-4-0 3-4-1 2-6-0 3-4-1 1-6-0	1898 1899 1900 1901 1902 1903 1904
Mise Ahearn Mike Ahearn				0-0-0 0-0-0 0-0-0 0-0-0 0-0-0 0-0-0 0-0-0 0-0-0 0-0-0 0-0-0 0-0-0 0-0-0 0-0-0 0-0-0	0-0-0 0-0-0 0-0-1 0-0-0 0-0-0 0-0-0 0-0-0 0-0-0 0-0-0 0-0-0 0-0-0 0-0-0 0-0-0	1-1-0 1-2-0 1-3-1 2-2-0 2-2-0 0-3-0 2-1-0 3-1-0 4-0-0 4-0-0 3-1-0 4-1-0 5-0-0	1-2-0 1-2-0 2-1-0 0-3-0 1-2-0 1-3-0 4-1-0 2-1-0 2-2-0 2-2-0 3-2-0 6-0-0 1-3-0	0-0-0 0-0-0 0-0-0 0-1-0 0-0-1 0-0-0 0-0-0 0-0-0 0-0-0 0-0-0 1-0-0	0-0-0 0-0-0 0-0-0 0-0-0 0-0-0 0-0-0 0-0-0 0-0-0 0-0-0 0-0-0	0-0-0 0-0-0 0-0-0 0-0-0 0-0-0 0-0-0 0-0-0 0-0-0 0-0-0	0-3-0 1-2-0 1-2-1 0-3-0 0-1-0 0-3-0 1-1-0 1-1-0 0-1-0	2-0-0 1-2-0 2-2-0 2-3-0 3-3-1 1-3-0 5-1-0 4-1-0	_ _ _ _ _			.400 .333 .438 .250 .438 .143	2-3-0 2-4-0 3-4-1 2-6-0 3-4-1 1-6-0	1899 1900 1901 1902 1903 1904
Fay Moulton Wade Moore Wade Moore Wade Moore Cyrus E. Dietz Dietz G.O. Dietz Reuben F. Booth Mike Ahearn Guy Lowman				0-0-0 0-0-0 0-0-0 0-0-0 0-0-0 0-0-0 0-0-0 0-0-0 0-0-0 0-0-0 0-0-0 0-0-0 0-0-0	0-0-0 0-0-1 0-0-0 0-0-0 0-0-0 0-0-0 0-0-0 0-0-0 0-0-0 0-0-0 0-0-0 0-0-0 0-0-0	1-2-0 1-3-1 2-2-0 2-2-0 0-3-0 2-1-0 3-1-0 4-0-0 4-0-0 4-1-0 5-0-0	1-2-0 2-1-0 0-3-0 1-2-0 1-3-0 4-1-0 2-1-0 2-2-0 2-2-0 3-2-0 6-0-0 1-3-0	0-0-0 0-0-0 0-1-0 0-0-1 0-0-0 0-0-0 0-0-0 0-0-0 0-0-0 1-0-0	0-0-0 0-0-0 0-0-0 0-0-0 0-0-0 0-0-0 0-0-0 0-0-0 0-0-0	0-0-0 0-0-0 0-0-0 0-0-0 0-0-0 0-0-0 0-0-0 0-0-0	1-2-0 1-2-1 0-3-0 0-1-0 0-3-0 1-1-0 1-1-0 0-1-0	1-2-0 2-2-0 2-3-0 3-3-1 1-3-0 5-1-0 4-1-0	_ _ _ _ _	_ _ _ _ _ _		.333 .438 .250 .438 .143	2-4-0 3-4-1 2-6-0 3-4-1 1-6-0	1900 1901 1902 1903 1904
Wade Moore				0-0-0 0-0-0 0-0-0 0-0-0 0-0-0 0-0-0 0-0-0 0-0-0 0-0-0 0-0-0 0-0-0 0-0-0	0-0-1 0-0-0 0-0-0 0-0-0 0-0-0 0-0-0 0-0-0 0-0-0 0-0-0 0-0-0 0-0-0 0-0-0	1-3-1 2-2-0 2-2-0 0-3-0 2-1-0 3-1-0 4-0-0 4-0-0 4-1-0 5-0-0	2-1-0 0-3-0 1-2-0 1-3-0 4-1-0 2-1-0 2-2-0 2-2-0 3-2-0 6-0-0 1-3-0	0-0-0 0-1-0 0-0-1 0-0-0 0-0-0 0-0-0 0-0-0 0-0-0 1-0-0	0-0-0 0-0-0 0-0-0 0-0-0 0-0-0 0-0-0 0-0-0 0-0-0	0-0-0 0-0-0 0-0-0 0-0-0 0-0-0 0-0-0 0-0-0	1-2-1 0-3-0 0-1-0 0-3-0 1-1-0 1-1-0 0-1-0	2-2-0 2-3-0 3-3-1 1-3-0 5-1-0 4-1-0	_ _ _ _ _	_ _ _ _ _	_ _ _ _	.438 .250 .438 .143	3-4-1 2-6-0 3-4-1 1-6-0	1901 1902 1903 1904
Cyrus E. Dietz				0-0-0 0-0-0 0-0-0 0-0-0 0-0-0 0-0-0 0-0-0 0-0-0 0-0-0 0-0-0 0-0-0	0-0-0 0-0-0 0-0-0 0-0-0 0-0-0 0-0-0 0-0-0 0-0-0 0-0-0 0-0-0 0-0-0	2-2-0 2-2-0 0-3-0 2-1-0 3-1-0 4-0-0 4-0-0 3-1-0 4-1-0 5-0-0	0-3-0 1-2-0 1-3-0 4-1-0 2-1-0 2-2-0 2-2-0 3-2-0 6-0-0 1-3-0	0-1-0 0-0-1 0-0-0 0-0-0 0-0-0 0-0-0 0-0-0 1-0-0	0-0-0 0-0-0 0-0-0 0-0-0 0-0-0 0-0-0 0-0-0	0-0-0 0-0-0 0-0-0 0-0-0 0-0-0 0-0-0 0-0-0	0-3-0 0-1-0 0-3-0 1-1-0 1-1-0 0-1-0	2-3-0 3-3-1 1-3-0 5-1-0 4-1-0	_ _ _ _	_ _ _ _ _	_ _ _ _	.250 .438 .143	2-6-0 3-4-1 1-6-0	1902 1903 1904
G.O. Dietz Reuben F. Booth Mike Ahearn Mi				0-0-0 0-0-0 0-0-0 0-0-0 0-0-0 0-0-0 0-0-0 0-0-0 0-0-0 0-0-0	0-0-0 0-0-0 0-0-0 0-0-0 0-0-0 0-0-0 0-0-0 0-0-0 0-0-0 0-0-0	2-2-0 0-3-0 2-1-0 3-1-0 3-1-0 4-0-0 4-0-0 3-1-0 4-1-0 5-0-0	1-2-0 1-3-0 4-1-0 2-1-0 2-2-0 2-2-0 3-2-0 6-0-0 1-3-0	0-0-1 0-0-0 0-0-0 0-0-0 0-0-0 0-0-0 0-0-0 1-0-0	0-0-0 0-0-0 0-0-0 0-0-0 0-0-0 0-0-0	0-0-0 0-0-0 0-0-0 0-0-0 0-0-0 0-0-0	0-1-0 0-3-0 1-1-0 1-1-0 0-1-0	3-3-1 1-3-0 5-1-0 4-1-0	_ _ _ _	_ _ _ _	_ _ _	.438 .143	3-4-1 1-6-0	1903 1904
Reuben F. Booth				0-0-0 0-0-0 0-0-0 0-0-0 0-0-0 0-0-0 0-0-0 0-0-0 0-0-0 0-0-0	0-0-0 0-0-0 0-0-0 0-0-0 0-0-0 0-0-0 0-0-0 0-0-0 0-0-0	0-3-0 2-1-0 3-1-0 3-1-0 4-0-0 4-0-0 3-1-0 4-1-0 5-0-0	1-3-0 4-1-0 2-1-0 2-2-0 2-2-0 3-2-0 6-0-0 1-3-0	0-0-0 0-0-0 0-0-0 0-0-0 0-0-0 0-0-0 1-0-0	0-0-0 0-0-0 0-0-0 0-0-0 0-0-0 0-0-0	0-0-0 0-0-0 0-0-0 0-0-0 0-0-0	0-3-0 1-1-0 1-1-0 0-1-0	1-3-0 5-1-0 4-1-0	_ _ _ _	_ _ _	_ _	.143	1-6-0	1904
Mike Ahearn				0-0-0 0-0-0 0-0-0 0-0-0 0-0-0 0-0-0 0-0-0 0-0-0 0-0-0	0-0-0 0-0-0 0-0-0 0-0-0 0-0-0 0-0-0 0-0-0 0-0-0	2-1-0 3-1-0 3-1-0 4-0-0 4-0-0 3-1-0 4-1-0 5-0-0	4-1-0 2-1-0 2-2-0 2-2-0 3-2-0 6-0-0 1-3-0	0-0-0 0-0-0 0-0-0 0-0-0 0-0-0 1-0-0	0-0-0 0-0-0 0-0-0 0-0-0 0-0-0	0-0-0 0-0-0 0-0-0 0-0-0	1-1-0 1-1-0 0-1-0	5-1-0 4-1-0	_ _ _	_				
Mike Ahearn				0-0-0 0-0-0 0-0-0 0-0-0 0-0-0 0-0-0 0-0-0 0-0-0	0-0-0 0-0-0 0-0-0 0-0-0 0-0-0 0-0-0 0-0-0 0-0-0	3-1-0 3-1-0 4-0-0 4-0-0 3-1-0 4-1-0 5-0-0	2-1-0 2-2-0 2-2-0 3-2-0 6-0-0 1-3-0	0-0-0 0-0-0 0-0-0 0-0-0 1-0-0	0-0-0 0-0-0 0-0-0 0-0-0	0-0-0 0-0-0 0-0-0	1-1-0 0-1-0	4-1-0	_	_		.730	0-2-0	ruith
Mike Ahearn	— — 0-1-0 — 0-2-0 — 0-1-1 — 0-1-1 — 1-1-0 — — — 0-2-0 — 0-1-0 —			0-0-0 0-0-0 0-0-0 0-0-0 0-0-0 0-0-0 0-0-0	0-0-0 0-0-0 0-0-0 0-0-0 0-0-0 0-0-0 0-0-0	3-1-0 4-0-0 4-0-0 3-1-0 4-1-0 5-0-0	2-2-0 2-2-0 3-2-0 6-0-0 1-3-0	0-0-0 0-0-0 0-0-0 1-0-0	0-0-0 0-0-0 0-0-0	0-0-0 0-0-0	0-1-0				_	.714	5-2-0	1906
Mike Ahearn	— — 0-1-0 — 0-2-0 — 0-1-1 — 0-1-1 — 1-1-0 — — — 0-2-0 — 0-1-0 —		 0-1-0 0-1-0 0-1-0	0-0-0 0-0-0 0-0-0 0-0-0 0-0-0 0-0-0	0-0-0 0-0-0 0-0-0 0-0-0 0-0-0 0-0-0	4-0-0 4-0-0 3-1-0 4-1-0 5-0-0	2-2-0 3-2-0 6-0-0 1-3-0	0-0-0 0-0-0 1-0-0	0-0-0 0-0-0	0-0-0			_		_	.625	5-3-0	1907
Mike Ahearn	— — 0-1-0 — 0-2-0 — 0-1-1 — 0-1-1 — 1-1-0 — — — 0-2-0 — 0-1-0 —		 0-1-0 0-1-0 0-1-0	0-0-0 0-0-0 0-0-0 0-0-0 0-0-0	0-0-0 0-0-0 0-0-0 0-0-0	3-1-0 4-1-0 5-0-0	6-0-0 1-3-0	1-0-0		0-0-0		4-1-0	_	_	_	.750	6-2-0	1908
	— — 0-1-0 — 0-2-0 — 0-1-1 — 0-1-1 — 1-1-0 — — — 0-2-0 — 0-1-0 —	1-0 0-1-0 1-0 0-2-0 1-0 0-1-1 0-0 0-1-1 1-0 1-1-0	0-1-0 0-1-0 0-1-0	0-0-0 0-0-0 0-0-0 0-0-0	0-0-0 0-0-0 0-0-0	4-1-0 5-0-0	1-3-0		0-0-0	0 0 0	2-1-0	5-1-0	_	_	_	.778	7-2-0	1909
Guy Lowman Guy	— — 0-1-0 — 0-2-0 — 0-1-1 — 0-1-1 — 1-1-0 — — — 0-2-0 — 0-1-0 —	1-0 0-1-0 1-0 0-2-0 1-0 0-1-1 0-0 0-1-1 1-0 1-1-0	0-1-0 0-1-0 0-1-0	0-0-0 0-0-0 0-0-0	0-0-0 0-0-0	5-0-0		0-0-1		0-0-0	4-1-0	6-0-0	_	_	_	.909	10-1-0	1910
Guy Lowman Guy	0-2-0 — 0-1-1 — 0-1-1 — 1-1-0 — 0-2-0 — 0-1-0 —	1-0 0-1-0 1-0 0-2-0 1-0 0-1-1 0-0 0-1-1 1-0 1-1-0	0-1-0 0-1-0 0-1-0	0-0-0 0-0-0	0-0-0		2-2-0	001	0-0-0	1-0-0	1-2-0	3-2-1		_	_	.550	5-4-1	1911
C2-0	0-2-0 — 0-1-1 — 0-1-1 — 1-1-0 — 0-2-0 — 0-1-0 —	1-0 0-2-0 1-0 0-1-1 0-0 0-1-1 1-0 1-1-0	0-1-0 0-1-0	0-0-0		2-1-1		1-0-0	0-0-0	0-0-0	2-2-0	6-0-0	_	_	_	.800	8-2-0	1912
John R. Bender	0-1-1 — 0-1-1 — 1-1-0 — 0-2-0 — 0-1-0 —	1-0 0-1-1 0-0 0-1-1 1-0 1-1-0	0-1-0		0-0-0		1-3-0	0-0-0	0-0-0	0-0-0	0-2-1	3-2-0	6th	.000	0-2-0	.438	3-4-1	1913
Z.G. Clevenger	0-1-1 — 1-1-0 — — — 0-2-0 — 0-1-0 —	0-0 0-1-1 1-0 1-1-0		()-()-()		0-2-0	1-3-1	0-0-0	0-0-0	0-0-0	0-2-0	1-3-1	7th	.000	0-3-0	.214	1-5-1	1914
Z.G. Clevenger	1-1-0 — — — — — — — — — — — — — — — — — — —	1-0 1-1-0			0-0-0	2-1-0	1-3-1	0-0-0	0-0-0	0-0-0	1-2-1	2-2-0	7th	.167	0-2-1	.438	3-4-1	1915
			1-0-0	0-0-0	0-0-0	3-0-0 2-2-0	2-1-1 3-0-0	1-0-0	0-0-0	0-0-0	1-1-1	5-0-0 5-1-0	4th 4th	.500	1-1-1 2-2-0	.813 .750	6-1-1 6-2-0	1916 1917
2-0 — — Z.G. Clevenger 2-1-0 — — Charles Bachman 2-2-0 — — Charles Bachman 0-1 — — Charles Bachman 1-1-2 — — Charles Bachman 1-1-1 — — Charles Bachman 1-1-0 — — Charles Bachman 1-1-0 — — Charles Bachman 1-2-0 — — Charles Bachman 1-2-0 — — Charles Bachman 1-2-0 — — Charles Bachman	0-2-0 — 0-1-0 —		1-1-0	0-0-0	0-0-0	2-1-0	1-0-0	1-0-0	0-0-0	0-0-0	0-1-0	4-0-0	4 ui	.500	Z-Z-U	.800	4-1-0	1917
-1-0 — — Charles Bachman -2-0 — — Charles Bachman -0-1 — — Charles Bachman -1-2 — — Charles Bachman -1-1 — — Charles Bachman -1-0 — — Charles Bachman -2-0 — — Charles Bachman	0-1-0 —	1-1 0-2-0	0-1-1	0-0-0	0-0-0	0-4-0	2-1-1	1-0-0	0-0-0	0-0-0	0-2-0	3-3-1	6th	.125	0-3-1	.388	3-5-1	1919
-2-0 — — Charles Bachman -0-1 — — Charles Bachman -1-2 — — Charles Bachman -1-1 — — Charles Bachman -1-0 — — Charles Bachman -1-0 — — Charles Bachman -2-0 — — Charles Bachman	0-2-0 —		0-2-1	0-0-0	0-0-0	0-4-0	3-1-1	0-0-0	0-0-0	0-0-0	1-1-0	2-2-3	8th	.125	0-3-1	.500	3-3-3	1920
-1-2 — — Charles Bachman -1-1 — — Charles Bachman -1-0 — — Charles Bachman -1-0 — — Charles Bachman -2-0 — — Charles Bachman		0-0 0-2-0	4-0-0	0-0-0	0-0-0	2-1-0	3-2-0	0-0-0	0-0-0	0-0-0	0-3-0	5-0-0	2nd	.667	4-2-0	.625	5-3-0	1921
-1-1 — — Charles Bachman -1-0 — — Charles Bachman -1-0 — — Charles Bachman -2-0 — — Charles Bachman	1-0-1 —	1-1 1-0-1	2-1-1	0-0-0	0-0-0	3-1-0	2-0-2	0-0-0	0-0-0	0-0-0	2-1-1	3-0-1	3rd	.667	3-1-2	.750	5-1-2	1922
-1-0 — — Charles Bachman -1-0 — — Charles Bachman -2-0 — — Charles Bachman	1-1-2 —	1-0 1-1-2	1-1-0	0-0-0	0-0-0	2-2-0	2-0-2	0-0-0	0-0-0	0-0-0	1-1-2	3-1-0	5th	.500	2-2-2	.625	4-2-2	1923
-1-0 — — Charles Bachman -2-0 — — Charles Bachman	0-1-1 —	3-0 0-1-1	1-3-0	0-0-0	0-0-0	0-3-1	3-1-0	0-0-0	0-0-0	0-0-0	1-1-1	2-3-0	8th	.250	1-4-1	.438	3-4-1	1924
-2-0 — — Charles Bachman	2-1-0 —	1-1 2-1-0	1-1-1	0-0-0	0-0-0	2-0-1	2-2-0	1-0-0	0-0-0	0-0-0	3-1-0	2-1-1	T3rd	.583	3-2-1	.688	5-2-1	1925
	110		1-1-0	0-0-0	0-0-0	0-3-0	5-0-0	0-0-0	0-0-0	0-0-0	2-2-0	3-1-0	6th	.500	2-2-0	.625	5-3-0	1926
-3-U — — A.N. MCMIIII			1-2-0	0-0-0	0-0-0	0-3-0	2-2-0	1-0-0	0-0-0	0-0-0	1-3-0	2-2-0	8th	.333	2-4-0	.375	3-5-0	1927
-0-0 — — A.N. McMillin	0-3-0 — 2-0-0 —		0-2-0 1-2-0	0-0-0	0-0-0	0-3-0 2-2-0	2-2-0 1-3-0	1-0-0 0-0-0	0-0-0	0-0-0 0-1-0	1-3-0 2-2-0	2-2-0 1-2-0	6th 3rd	.000	0-5-0 3-2-0	.375	3-5-0 3-5-0	1928 1929
	0.1.0		1-1-0	0-0-0	0-0-0	4-1-0	1-2-0	0-0-0	0-0-0	0-0-0	2-2-0	3-1-0	3rd	.600	3-2-0	.625	5-3-0	1930
	2-1-0 —		1-1-0	0-0-0	1-0-0	2-2-0	5-0-0	0-0-0	0-0-0	0-0-0	5-1-0	3-1-0	3rd	.600	3-2-0	.800	8-2-0	1931
	0.00		2-1-0	0-0-0	0-0-0	1-1-0	2-3-0	1-0-0	0-0-0	0-0-0	0-3-0	4-1-0	4th	.400	2-3-0	.500	4-4-0	1932
0-0 — — A.N. McMillin	3-0-0 —	1-0 3-0-0	1-1-0	0-0-0	0-0-0	2-1-1	3-1-0	1-0-0	0-0-0	0-0-0	4-1-1	2-1-0	2nd	.800	4-1-0	.722	6-2-1	1933
-O-O — — Lynn Waldorf	2-0-0 —	0-0 2-0-0	3-0-0	0-0-0	0-0-0	5-0-0	1-2-1	1-0-0	0-0-0	0-0-0	3-2-1	4-0-0	1st	1.000	4-0-0	.750	7-2-1	1934
-1-1 — — Wes Fry	1-1-1 —	1-1 1-1-1	0-1-1	0-0-0	0-0-0	1-1-2	0-3-1	1-0-0	0-0-0	0-0-0	2-2-2	0-2-1	4th	.400	1-2-2	.389	2-4-3	1935
•			2-0-1	0-0-0	0-0-0	1-1-1	2-2-1	1-0-0	0-0-0	0-0-0	1-3-1	3-0-1	3rd	.600	2-1-2	.556	4-3-2	1936
			0-2-0	0-0-0	0-0-0	2-2-0	2-3-0	0-0-0	0-0-0	0-0-0	2-3-0	2-2-0	T5th	.200	1-4-0	.444	4-5-0	1937
,			1-1-1	0-0-0	0-0-0	1-2-1	2-2-0	1-0-0	0-0-0	0-0-0	2-3-0	2-1-1	5th	.300	1-3-1	.500	4-4-1	1938
,			0-2-0	0-0-0	0-0-0	1-3-0 0-4-0	2-2-0	1-0-0	0-0-0	0-0-0	2-3-0	2-2-0	T4th 5th	.200	1-4-0	.444	4-5-0 2-7-0	1939
			1-2-0 1-1-0	0-0-0	0-0-0	2-2-1	1-3-0 0-3-0	1-0-0 0-0-1	0-0-0	0-0-0	0-5-0 0-4-1	2-2-0 2-1-1	5th	.300	1-4-0	.333	2-7-0	1940 1941
			1-2-0	0-0-0	0-0-0	2-2-1	0-5-0	1-1-0	0-0-0	0-1-0	2-5-0	1-3-0	4th	.400	2-3-0	.273	3-8-0	1942
•			0-2-0	0-0-0	0-0-0	0-3-0	1-4-0	0-0-0	0-0-0	0-0-0	0-3-0	1-4-0	6th	.000	0-5-0	.125	1-7-0	1943
,			1-2-0	0-0-0	0-0-0	2-1-1	0-4-0	0-0-1	0-0-0	0-0-0	1-3-0	1-2-2	T5th	.200	1-4-0	.333	2-5-2	1944
2-0 — — 0-0-0 Lud Fiser	0-2-0 —	3-0 0-2-0	0-3-0	0-0-0	0-0-0	0-3-0	0-4-0	1-0-0	0-0-0	0-0-0	0-3-0	1-4-0	6th	.000	0-5-0	.167	1-7-1	1945
	0-3-0 —	2-0 0-3-0	0-2-0	0-0-0	0-0-0	0-5-0	0-3-0	0-1-0	0-0-0	0-0-0	0-7-0	0-2-0	6th	.000	0-5-0	.000	0-9-0	1946
			0-3-0	0-0-0	0-0-0	0-4-0	0-4-0	0-2-0	0-0-0	0-0-0	0-5-0	0-5-0	6th	.000	0-5-0	.000	0-10-0	1947
•			0-3-0	0-0-0	0-0-0	0-4-0	1-4-0	0-1-0	0-0-0	0-0-0	0-5-0	1-3-0	7th	.000	0-6-0	.100	1-9-0	1948
·			1-2-0	0-0-0	0-0-0	0-4-0	1-4-0	1-0-0	0-0-0	0-0-0	0-5-0	2-3-0	7th	.200	1-5-0	.200	2-8-0	1949
•			0-3-0	0-0-0	0-0-1	0-4-0	0-3-0	1-2-0	0-0-0	0-0-0	0-6-1	1-3-0	7th	.000	0-6-0	.150	1-9-1	1950
			0-3-0 0-3-0	0-0-0	0-0-0	0-4-0 0-4-0	0-4-0 0-4-0	0-2-0 1-1-0	0-0-0	0-0-0	0-5-0 0-5-0	0-4-0 1-4-0	7th 7th	.000	0-6-0 0-6-0	.000 .150	0-9-0 1-9-1	1951 1952
			2-1-0	0-0-0	0-0-0	1-1-1	4-1-0	1-1-0	0-0-0	0-0-0	2-2-1	4-1-0	7tn T2nd	.667	4-2-0	.650	6-3-1	1952
			2-1-0	0-0-0	0-0-0	2-1-0	3-2-0	2-0-0	0-0-0	0-0-0	4-2-0	3-1-0	5th	.500	3-3-0	.700	7-3-0	1954
			0-3-0	0-0-0	0-0-0	2-1-0	2-3-0	0-2-0	0-0-0	0-0-0	4-2-0	0-4-0	T3rd	.500	3-3-0	.400	4-6-0	1955
			1-2-0	0-0-0	0-0-0	2-2-0	1-3-0	0-2-0	0-0-0	0-0-0	2-4-0	1-3-0	T5th	.333	2-4-0	.300	3-7-0	1956
			0-3-0	0-0-0	0-0-0	1-3-0	1-2-1	1-1-0	0-0-0	0-0-0	2-3-1	1-3-0	T5th	.333	2-4-0	.350	3-6-1	1957
-1-0 — — 0-2-0 Bus Mertes			120		0.00	1 0 0												
	1-2-0 — 2-1-0 —	2-0 1-2-0	1-2-0	0-0-0	0-0-0	1-3-0	1-3-0	1-1-0	0-0-0	0-0-0	1-4-0	2-3-0	5th	.333	2-4-0	.300	3-7-0	1958

						1	Overall				700				Confe	erence		Final AP	ve	Head
Year	W-L-T	Pct.	Conf.	Pct.	Finish	H	A	N	AUG	SEP	ОСТ	NOV	DEC	JAN	H	A	Bowl	Rank	vs. Top 25	Coach
1960	1-9-0	.100	0-7-0	.000	8th	1-4-0	1-5-0	0-0-0	0-0-0	1-1-0	0-5-0	0-3-0	0-0-0	0-0-0	0-4-0	0-3-0		- Naiik	0-2-0	Doug Weaver
1961	2-8-0	.200	0-7-0	.000	8th	1-3-0	1-5-0	0-0-0	0-0-0	2-0-0	0-4-0	0-4-0	0-0-0	0-0-0	0-3-0	0-4-0	_		0-1-0	Doug Weaver
1962	0-10-0	.000	0-7-0	.000	8th	0-4-0	0-6-0	0-0-0	0-0-0	0-2-0	0-4-0	0-4-0	0-0-0	0-0-0	0-4-0	0-3-0	_	_	0-1-0	Doug Weaver
1963	2-7-0	.222	1-5-0	.167	7th	1-3-0	1-4-0	0-0-0	0-0-0	1-1-0	0-4-0	1-2-0	0-0-0	0-0-0	0-3-0	1-2-0	_	_	0-1-0	Doug Weaver
1964	3-7-0	.300	3-4-0	.429	T5th	2-2-0	1-5-0	0-0-0	0-0-0	0-1-0	1-4-0	2-2-0	0-0-0	0-0-0	2-2-0	1-2-0	_	_	0-1-0	Doug Weaver
1965	0-10-0	.000	0-7-0	.000	8th	0-4-0	0-6-0	0-0-0	0-0-0	0-2-0	0-5-0	0-3-0	0-0-0	0-0-0	0-3-0	0-4-0	_	_	0-1-0	Doug Weaver
1966	0-9-1	.050	0-6-1	.071	T7th	0-4-1	0-5-0	0-0-0	0-0-0	0-2-0	0-4-1	0-3-0	0-0-0	0-0-0	0-3-1	0-3-0	_	_	0-1-0	Doug Weaver
1967	1-9-0	.100	0-7-0	.000	8th	0-4-0	1-5-0	0-0-0	0-0-0	1-1-0	0-4-0	0-4-0	0-0-0	0-0-0	0-3-0	0-4-0	_	_	0-2-0	Vince Gibson
1968	4-6-0	.400	2-5-0	.286	T6th	2-3-0	2-3-0	0-0-0	0-0-0	1-1-0	1-3-0	2-2-0	0-0-0	0-0-0	1-3-0	1-2-0	_	_	0-3-0	Vince Gibson
1969	5-5-0	.500	3-4-0	.429	T5th	2-2-0	3-3-0	0-0-0	0-0-0	2-0-0	3-1-0	0-4-0	0-0-0	0-0-0	2-1-0	1-3-0		_	1-3-0	Vince Gibson
1970	6-5-0	.545	5-2-0	.714	T2nd	4-1-0	2-4-0	0-0-0	0-0-0	1-2-0	4-1-0	1-2-0	0-0-0	0-0-0	3-1-0	2-1-0	_	_	2-1-0	Vince Gibson
1971	5-6-0	.455	2-5-0	.286	T5th	1-4-0	4-2-0	0-0-0	0-0-0	2-1-0	1-4-0	2-1-0	0-0-0	0-0-0	0-3-0	2-2-0		_	0-3-0	Vince Gibson
1972	3-8-0	.273	1-6-0	.143	8th	3-3-0	0-5-0	0-0-0	0-0-0	2-2-0	1-3-0	0-3-0	0-0-0	0-0-0	1-3-0	0-3-0	_	_	0-6-0	Vince Gibson
1973	5-6-0	.455	2-5-0	.286	T6th	3-2-0	2-4-0	0-0-0	0-0-0	2-1-0	2-2-0	1-3-0	0-0-0	0-0-0	1-2-0	1-3-0		_	0-5-0	Vince Gibson
1974	4-7-0	.364	1-6-0	.143	T7th	4-3-0	0-4-0	0-0-0	0-0-0	3-0-0	0-4-0	1-3-0	0-0-0	0-0-0	1-3-0	0-3-0	_	_	0-4-0	Vince Gibson
1975	3-8-0	.273	0-7-0	.000	8th	1-4-0	2-4-0	0-0-0	0-0-0	3-0-0	0-4-0	0-4-0	0-0-0	0-0-0	0-3-0	0-4-0			0-5-0	Ellis Rainsberger
1976	1-10-0	.091	0-7-0	.000	8th	1-5-0	0-5-0	0-0-0	0-0-0	1-2-0	0-5-0	0-3-0	0-0-0	0-0-0	0-4-0	0-3-0	_	_	0-6-0	Ellis Rainsberger
1977	2-9-0	.182	0-7-0	.000	8th	1-4-0	1-5-0	0-0-0	0-0-0	1-2-0	1-4-0	0-3-0	0-0-0	0-0-0	0-3-0	0-4-0		_	1-2-0	Ellis Rainsberger
1978	4-7-0	.364	3-4-0	.429	T5th	4-2-0	0-5-0	0-0-0	0-0-0	1-3-0	1-3-0	2-1-0	0-0-0	0-0-0	3-1-0	0-3-0		_	0-3-0	Jim Dickey
1979	3-8-0	.375	1-6-0	.143	8th	1-4-0	2-4-0	0-0-0	0-0-0	2-1-0	1-3-0	0-4-0	0-0-0	0-0-0	0-3-0	1-3-0		_	0-2-0	Jim Dickey
1980	4-7-0	.364	2-5-0	.286	T7th	4-2-0	0-5-0	0-0-0	0-0-0	2-1-0	0-4-0	2-2-0 0-3-0	0-0-0	0-0-0	2-2-0 1-2-0	0-3-0	_	_	0-3-0	Jim Dickey
1981 1982	2-9-0 6-5-1	.222	1-6-0	.143	8th 4th	2-3-0	0-6-0	0-0-0	0-0-0	1-2-0 3-0-0	1-4-0	1-2-0	0-0-0	0-0-0	2-1-1	0-4-0			0-4-0	Jim Dickey Jim Dickey
1983	3-8-0	.273	3-3-1 1-6-0	.143	8th	5-1-1 2-4-0	1-3-0	0-1-0	0-0-0	2-2-0	2-2-1 0-4-0	1-2-0	0-0-0	0-0-0	0-3-0	1-2-0	Independence		0-3-0	Jim Dickey
1984	3-7-1	.318	2-4-1	.357	T5th	3-2-0	0-5-1	0-0-0	0-0-0	1-3-0	1-3-0	1-1-1	0-0-0	0-0-0	2-2-0	0-2-1			0-2-0	Jim Dickey
1985	1-10-0	.091	1-6-0	.143	T7th	0-7-0	1-3-0	0-0-0	0-0-0	0-4-0	1-2-0	0-4-0	0-0-0	0-0-0	1-3-0	1-3-0				im Dickey/Lee Moon
1986	2-9-0	.182	1-6-0	.143	7th	2-4-0	0-5-0	0-0-0	1-0-0	0-3-0	1-2-0	0-4-0	0-0-0	0-0-0	1-3-0	0-3-0	_	_	0-2-0	Stan Parrish
1987	0-10-1	.045	0-6-1	.071	T7th	0-5-1	0-5-0	0-0-0	0-0-0	0-3-0	0-5-0	0-2-1	0-0-0	0-0-0	0-2-1	0-4-0	_		0-4-0	Stan Parrish
1988	0-11-0	.000	0-7-0	.000	8th	0-6-0	0-5-0	0-0-0	0-0-0	0-3-0	0-5-0	0-3-0	0-0-0	0-0-0	0-4-0	0-3-0	_	_	0-4-0	Stan Parrish
1989	1-10-0	.091	0-7-0	.000	8th	1-5-0	0-5-0	0-0-0	0-0-0	1-3-0	0-4-0	0-3-0	0-0-0	0-0-0	0-3-0	0-4-0	_	_	0-2-0	Bill Snyder
1990	5-6-0	.454	2-5-0	.286	T6th	5-1-0	0-5-0	0-0-0	0-0-0	3-1-0	1-3-0	1-2-0	0-0-0	0-0-0	2-1-0	0-4-0	_	_	0-2-0	Bill Snyder
1991	7-4-0	.636	4-3-0	.571	4th	5-1-0	2-3-0	0-0-0	0-0-0	3-1-0	1-2-0	3-1-0	0-0-0	0-0-0	2-1-0	2-2-0	_	_	0-4-0	Bill Snyder
1992	5-6-0	.454	2-5-0	.286	T6th	5-0-0	0-5-0	0-1-0	0-0-0	2-0-0	1-4-0	2-1-0	0-1-0	0-0-0	2-0-0	0-4-0	_	_	0-2-0	Bill Snyder
1993	9-2-1	.750	4-2-1	.643	3rd	6-0-1	2-2-2	1-0-0	0-0-0	4-0-0	2-1-1	2-1-0	1-0-0	0-0-0	3-0-1	1-2-0	Copper	20	1-1-1	Bill Snyder
1994	9-3-0	.750	5-2-0	.714	3rd	5-1-0	4-1-0	0-1-0	0-0-0	3-0-0	2-2-0	4-0-0	0-1-0	0-0-0	2-1-0	3-1-0	Aloha	19	1-2-0	Bill Snyder
1995	10-2-0	.833	5-2-0	.714	T2nd	6-1-0	3-1-0	1-0-0	0-0-0	4-0-0	3-1-0	2-1-0	1-0-0	0-0-0	3-1-0	2-1-0	Holiday	7	2-2-0	Bill Snyder
1996	9-3-0	.750	6-2-0	.750	3rd-N	5-1-0	4-1-0	0-1-0	1-0-0	3-0-0	3-1-0	2-1-0	0-0-0	0-1-0	3-1-0	3-1-0	Cotton	17	0-3-0	Bill Snyder
1997	11-1-0	.917	7-1-0	.875	2nd-N	6-0-0	4-1-0	1-0-0	0-0-0	3-0-0	3-1-0	4-0-0	1-0-0	0-0-0	4-0-0	3-1-0	Fiesta	8	2-1-0	Bill Snyder
1998	11-2-0	.846	8-0-0	1.000	1st-N	7-0-0	4-0-0	0-2-0	0-0-0	4-0-0	4-0-0	3-0-0	0-2-0	0-0-0	4-0-0	4-0-0	Alamo	10	3-1-0	Bill Snyder
1999	11-1-0	.917	7-1-0	.875	T1st-N	7-0-0	3-1-0	1-0-0	0-0-0	3-0-0	5-0-0	2-1-0	1-0-0	0-0-0	4-0-0	3-1-0	Holiday	9	1-1-0	Bill Snyder
2000	11-3-0	.786	6-2-0	.750	T1st-N	6-1-0	3-1-0	2-1-0	1-0-0	4-0-0	2-2-0	3-0-0	0-1-0	1-0-0	3-1-0	3-1-0	Cotton	9	2-2-0	Bill Snyder
2001	6-6-0	.500	3-5-0	.375	T4th-N	4-2-0	2-3-0	0-1-0	0-0-0	2-1-0	1-3-0	3-1-0	0-1-0	0-0-0	2-2-0	1-3-0	Insight.com	_	0-3-0	Bill Snyder
2002	11-2-0	.846	6-2-0	.750	2nd-N	7-1-0	3-1-0	1-0-0	1-0-0	3-0-0	2-2-0	4-0-0	1-0-0	0-0-0	3-1-0	3-1-0	Holiday	7	2-1-0	Bill Snyder
2003	11-4-0 4-7-0	.733 .364	6-2-0	.750	1st	7-1-0 3-4-0	3-2-0 1-3-0	1-1-0 0-0-0	2-0-0 0-0-0	2-1-0	2-2-0 1-4-0	4-0-0 1-2-0	1-0-0 0-0-0	0-1-0	4-0-0	2-2-0	Fiesta	14	2-2-0 0-1-0	Bill Snyder Bill Snyder
2004	5-6-0	.455	2-6-0 2-6-0	.250 .250	T5th-N 6th-N	4-2-0	1-3-0	0-0-0	0-0-0	2-1-0 3-0-0	1-4-0	1-2-0	0-0-0	0-0-0	1-3-0 2-2-0	1-3-0 0-4-0			0-1-0	Bill Snyder
2003	7-6-0	.538	4-4-0	.500	T2nd-N	6-2-0	1-3-0	0-1-0	0-0-0	3-2-0	2-2-0	2-1-0	0-1-0	0-0-0	3-1-0	1-3-0		_	1-4-0	Ron Prince
2006	5-7-0	.417	3-5-0	.375	4th-N	4-2-0	1-5-0	0-1-0	0-0-0	3-1-0	2-2-0	0-4-0	0-0-0	0-0-0	2-2-0	1-3-0	Texas		1-4-0	Ron Prince
2007	5-7-0	.417	2-6-0	.250	4th-N	4-2-0	1-4-0	0-0-0	1-0-0	2-1-0	1-3-0	1-3-0	0-0-0	0-0-0	1-3-0	1-2-0	_	_	0-3-0	Ron Prince
2009	6-6-0	.500	4-4-0	.500	t2nd-N	5-1-0	0-5-0	1-0-0	0-0-0	2-2-0	3-2-0	1-2-0	0-0-0	0-0-0	3-1-0	0-3-0			0-3-0	Bill Snyder
2010	7-6-0	.538	3-5-0	.375	t3rd-N	4-2-0	2-3-0	1-1-0	0-0-0	4-0-0	1-3-0	2-2-0	0-1-0	0-0-0	1-2-0	1-3-0	Pinstripe	_	0-3-0	Bill Snyder
2011	10-3-0	.769	7-2-0	.778	2nd	6-1-0	4-1-0	0-1-0	0-0-0	3-0-0	4-1-0	2-1-0	1-0-0	0-1-0	4-1-0	3-1-0	Cotton	15	2-3-0	Bill Snyder
2012	11-2-0	.846	8-1-0	.889	t1st	7-0-0	4-1-0	0-1-0	0-0-0	4-0-0	4-0-0	2-1-0	1-0-0	0-1-0	4-0-0	4-1-0	Fiesta	12	4-1-0	Bill Snyder
2013	8-5-0	.615	5-4-0	.555	5th	5-3-0	2-2-0	1-0-0	0-1-0	2-1-0	1-2-0	4-1-0	1-0-0	0-0-0	3-2-0	2-2-0	BWW	_	1-2-0	Bill Snyder
2014	9-4-0	.692	7-2-0	.778	3rd	6-1-0	3-2-0	0-1-0	1-0-0	2-1-0	3-0-0	3-1-0	0-1-0	0-1-0	4-0-0	3-2-0	Alamo	18	1-4-0	Bill Snyder
2015	6-7-0	.452	3-6	.333	8th	4-6-0	2-3-0	0-1-0	0-0-0	3-0-0	0-4-0	2-2-0	1-0-0	0-1-0	2-3-0	1-3-0	Liberty	_	0-4-0	Bill Snyder

YEARS: 120 | ALL-TIME RECORD: 509-631-41 (.448)

1896 (0-1-1)		1906 (5-2)	Abour		N 27 a		6- 6 T
Coach: Ira Pratt N 28 a Fort Riley*	0-14 L	Coach: Mike 0 22 h	College of Emporia	35- 0 W	N 8 h	Texas A&IVI	12- 0 W
D 5 h Fort Riley		0 13 h	Haskell Institute		1914 (1-5-	1/0-3 Missouri Valley Co	nference)
* Thanksgiving Day		0 27 a	Washburn		Coach: Guy		
		N 5 h	Wichita		0 3 h	Southwestern	15- 0 W
1897 (1-2-1)		N 12 h	Ottawa		0 10 h		0-0 T
Coach: A.W. Ehrsam	4.0 W	N 24 h N 29 h	Kansas		0 17 h 0 24 a		0-31 L
N 1 h Chapman H.S N 8 h Washburn		N 29 h	KSTC, Emporia	10- 0 W	0 24 a 0 31 a		0-28 L 3-13 L
n/a h Chapman H.S.		1907 (5-3)			N 13 h		10-52 L
N 20 a Washburn	0-36 L	Coach: Mike	e Ahearn		N 25 h		16-26 L
		0 7 h	College of Emporia	46- 0 W			
1898 (1-1-2)		0 12 h	Haskell Institute			1/0-2-1 Missouri Valley (Conference)
Coach: O.K. Williamson		0 19 h	K.C. Veterinarians			n R. "Chief" Bender	
0 28 a Chapman H.S N 5 h Junction City H.S		0 26 a N 4 h	Kansas		0 1 h 0 9 a		9-0 W
N 5 h Junction City H.S N 12 h Chapman H.S	26-U W	N 4 h N 9 h	Ottawa Washburn		0 9 a 0 16 a		0-31 L
N 28 h Ottawa	6-16 L	N 18 h			0 10 a	, .	7-19 L
20 0	10	N 28 h	KSTC, Emporia		0 30 a		0- 0 T
1899 (2-3)			, .		N 6 h	Friends	14- 0 W
Coach: Albert Hansen		1908 (6-2)			N 13 a		6- 0 W
0 14 a Washburn		Coach: Mike		00 5 111	N 19 h	Oklahoma	7-21 L
0 16 a St. Mary's		0 3 h	Kansas Wesleyan		1010 /0 1	1/1 1 1 M:: V-II (\f\
0 30 h Kansas Wesleyan N 11 h College of Emporia		0 10 a 0 20 h	Kansas Oklahoma		Coach: Z.G.	1/1-1-1 Missouri Valley (onterence)
N 30 a KSTC, Emporia		0 28 h	Southwestern		S 30 h		20- 0 W
55 4 1616, 211, 211, 211	20 2	N 7 a	Creighton\$		0 6 h		53- 0 W
1900 (2-4)		N 14 h	Oklahoma State		0 11 a		0-14 L
Coach: Fay G. Moulton		N 21 a	Washburn		0 21 h	, .	13- 3 W
0 22 a Wichita		N 26 h	Colorado State		0 28 a		0-0 T
0 26 a KSTC, Emporia		\$ First K-St	ate game outside state of Kansa	5	N 11 h		7-6 W
0 29 h Ottawa N 10 h KSTC, Emporia		1909 (7-2)			N 17 a N 23 h		14-13 W
N 10 II KSTO, EMPORIA N 17 h Kansas Wesleyan	30- 0 W	1909 (7-2) Coach: Mike	Ahearn		и 25 П	งงสอแมนเม	4/-U W
N 30 a St. Mary's		0 2 h	Kansas Wesleyan	35- 0 W	1917 (6-2/	2-2 Missouri Valley Confe	erence)
		0 9 a	Missouri		Coach: Z.G.	Clevenger	
1901 (3-4-1)		0 16 h	Kansas		S 29 h		28- 0 W
Coach: Wade Moore		0 23 h			0 6 h		23- 0 W
0 7 a Bethany 0 14 h College of Emporia		0 30 a N 6 h	KSTC, Emporia		0 13 a 0 20 h		7- 6 W
0 14 h College of Emporia 0 21 h Bethany		N 6 h N 13 h	Creighton Oklahoma State		N 3 h		61- 0 W
N 6 h K.C. Medical College		N 20 h	Wichita		N 10 a		7-10 L
N 9 a KSTC, Emporia		N 25 a	Washburn		N 22 h		51- 0 W
							38- 0 W
IN 11 a COHEGE OF LITIPOTTA	0-11 L				N 29 h	Washburn	
N 20 h Manhattan H.S.	30- 0 W	1910 (10-1)					
	30- 0 W	Coach: Mike	Ahearn	57.0	1918 (4-1/	no conference)	
N 20 h Manhattan H.S D 1 a Washington (Kan.) H.S	30- 0 W	Coach: Mike S 28 h	Ahearn William Jewell		1918 (4-1 /1 Coach : Z.G.	no conference) Clevenger	
N 20 h Manhattan H.SD 1 a Washington (Kan.) H.S	30- 0 W	Coach: Mike S 28 h 0 1 h	Ahearn William Jewell Haskell Institute	39- 0 W	1918 (4-1/) Coach: Z.G. S 28 h	no conference) Clevenger Baker	22- 0 W
N 20 h Manhattan H.S	30-0 W 6-6 T	Coach: Mike S 28 h 0 1 h 0 8 a	Ahearn William Jewell Haskell Institute KSTC, Emporia	39- 0 W 22- 0 W	1918 (4-1/1 Coach: Z.G. S 28 h O 5 h	no conference) Clevenger Baker Fort Riley	22- 0 W
N 20 h Manhattan H.S	30- 0 W6- 6 T	Coach: Mike S 28 h O 1 h O 8 a O 15 a	Ahearn William Jewell Haskell Institute KSTC, Emporia Arkansas	39- 0 W 22- 0 W 5- 0 W	1918 (4-1/1) Coach: Z.G. S 28 h O 5 h N 9 h	no conference) Clevenger Baker Fort Riley Washburn	22-0 W27-7 W28-9 W
N 20 h Manhattan H.S	30- 0 W6- 6 T	Coach: Mike S 28 h O 1 h O 8 a O 15 a	Ahearn William Jewell Haskell Institute KSTC, Emporia	39- 0 W 22- 0 W 5- 0 W 75- 5 W	1918 (4-1/1 Coach: Z.G. S 28 h O 5 h	no conference) Clevenger Baker Fort Riley Washburn lowa State	22- 0 W
N 20 h Manhattan H.S		Coach: Mike S 28 h 0 1 h 0 8 a 0 15 a 0 17 a 0 22 h 0 29 a	Ahearn William Jewell Haskell Institute KSTC, Emporia Arkansas Drury Missouri School of Mines. Creighton	39- 0 W22- 0 W5- 0 W75- 5 W23- 0 W6- 2 W	1918 (4-1// Coach: Z.G. S 28 h O 5 h N 9 h N 23 h N 28 a	no conference) Clevenger Baker Fort Riley Washburn Iowa State Kansas	
N 20 h Manhattan H.S		Coach: Mike S 28 h 0 1 h 0 8 a 0 15 a 0 17 a 0 22 h 0 29 a N 5 a	Ahearn William Jewell Haskell Institute KSTC, Emporia Arkansas Drury Missouri School of Mines Creighton Colorado College	39- 0 W22- 0 W5- 0 W75- 5 W23- 0 W6- 2 W8-15 L	1918 (4-1/1) Coach: Z.G. S 28 h O 5 h N 9 h N 23 h N 28 a	no conference) Clevenger Baker Fort Riley Washburn lowa State Kansas	
N 20 h Manhattan H.S		Coach: Mike S 28 h 0 1 h 0 8 a 0 15 a 0 17 a 0 22 h 0 29 a N 5 a N 12 h	Ahearn William Jewell Haskell Institute KSTC, Emporia Arkansas Drury Missouri School of Mines Creighton Colorado College Wichita		1918 (4-1// Coach: Z.G. S. 28 h O. 5 h N. 9 h N. 23 h N. 28 a 1919 (3-5- Coach: Z.G.	no conference) Clevenger Baker Fort Riley Washburn lowa State Kansas	
N 20 h Manhattan H.S		Coach: Mike S 28 h 0 l h 0 8 a a 0 15 a 0 17 a 0 22 h 0 29 a N 5 a N 12 h N 18 h	Ahearn William Jewell Haskell Institute KSTC, Emporia Arkansas Drury Missouri School of Mines Creighton Colorado College Wichita Baker		1918 (4-1/ Coach: Z.G. S 28 h O 5 h N 9 h N 23 h N 28 a 1919 (3-5- Coach: Z.G. S 28 h	no conference) Clevenger Baker Fort Riley Washburn Iowa State Kansas 1/0-3-1 Missouri Valley (Clevenger Baker	
N 20 h Manhattan H.S		Coach: Mike S 28 h 0 1 h 0 8 a 0 15 a 0 17 a 0 22 h 0 29 a N 5 a N 12 h	Ahearn William Jewell Haskell Institute KSTC, Emporia Arkansas Drury Missouri School of Mines Creighton Colorado College Wichita		1918 (4-1/ Coach: Z.G. S 28 h O 5 h N 9 h N 23 h N 28 a 1919 (3-5- Coach: Z.G. S 28 h O 3 h	no conference) Clevenger Baker Fort Riley Washburn Iowa State Kansas 1/0-3-1 Missouri Valley (Clevenger Baker Camp Funston	
N 20 h Manhattan H.S		Coach: Mike S 28 h 0 1 h 0 8 a a 0 15 a 0 17 a 0 22 h 0 22 h 0 22 h 1 5 a N 12 h N 18 h N 24 h	Ahearn William Jewell Haskell Institute KSTC, Emporia Arkansas Drury Missouri School of Mines Creighton Colorado College Wichita Baker Washburn		1918 (4-1// Coach: Z.G. S 28 h N 9 h N 23 h N 28 a 1919 (3-5- Coach: Z.G. S 28 h O 3 h O 11 h	no conference) Clevenger Baker Fort Riley Washburn Iowa State Kansas 1/0-3-1 Missouri Valley (Clevenger Baker Camp Funston Missouri	
N 20 h Manhattan H.S		Coach: Mike S 28 h 0 l h 0 8 a a 0 15 a 0 17 a 0 22 h 0 29 a N 5 a N 12 h N 18 h	Ahearn William Jewell. Haskell Institute KSTC, Emporia. Arkansas. Drury. Missouri School of Mines. Creighton. Colorado College. Wichita Baker Washburn.		1918 (4-1// Coach: Z.G. S 28 h N 9 h N 23 h N 28 a 1919 (3-5- Coach: Z.G. S 28 h O 3 h O 11 h	no conference) Clevenger Baker Fort Riley Washburn lowa State Kansas 1/0-3-1 Missouri Valley (Clevenger Baker Camp Funston Missouri Washington (St. Louis)	
N 20 h Manhattan H.S		Coach: Mike S 28 h O 1 8 a O 15 a O 17 a O 17 a O 29 a N 5 a N 12 h N 18 h N 24 h 1911 (5-4-1 Coach: Guy S 30 h	Ahearn William Jewell Haskell Institute KSTC, Emporia Arkansas Drury Missouri School of Mines Creighton Colorado College Wichita Baker Washburn J Lowman Southwestern		1918 (4-1/ Coach: Z.G. S 28 h O 5 h N 9 h N 23 h N 28 a 1919 (3-5- Coach: Z.G. S 28 h O 3 h O 11 h O 18 h N 25 h	no conference) Clevenger Baker Fort Riley Washburn lowa State Kansas 1/0-3-1 Missouri Valley (Clevenger Baker Camp Funston Missouri Washington (St. Louis) Fort Hays State Kansas	
N 20 h Manhattan H.S		Coach: Mike S 28 h O 1 h O 8 a O 15 a O 17 a O 22 h O 29 a N 5 a N 12 h N 18 h N 24 h 1911 (5-4-1 Coach: Guy S 30 h O 7 h	Ahearn William Jewell Haskell Institute KSTC, Emporia Arkansas Druy Missouri School of Mines Creighton Colorado College Wichita Baker Washburn) Lowman Southwestern KSTC, Emporia		1918 (4-1/) Coach: Z.G. S 28 h N 9 h N 23 h N 28 a 1919 (3-5- Coach: Z.G. S 28 h O 3 h O 11 h O 18 h O 25 h N 1 a N 7 h	no conference) Clevenger Baker Fort Riley Washburn Iowa State Kansas 1/0-3-1 Missouri Valley (Clevenger Baker Camp Funston Missouri Washington (St. Louis) Fort Hays State Kansas Haskell Institute	
N 20 h Manhattan H.S		Coach: Mike S 28 h O 1 h O 8 a O 15 a O 17 a O 22 h O 29 h O 29 h N 5 a N 12 h N 18 h N 24 h 1911 (5-4-1 Coach: Guy S 30 h O 7 h O 14 a	Ahearn William Jewell Haskell Institute KSTC, Emporia Arkansas Drury Missouri School of Mines Creighton Colorado College Wichita Baker Washburn J) Lowman Southwestern KSTC, Emporia Nebraska		1918 (4-1// Coach: Z.G. S 28 h N 28 a 1919 (3-5- Coach: Z.G. S 28 h O 3 h O 11 h O 18 h O 25 h N 1 a N 7 h N 15 a	no conference) Clevenger Baker Fort Riley Washburn lowa State Kansas 1/0-3-1 Missouri Valley (Clevenger Baker Camp Funston Missouri Washington (St. Louis) Fort Hays State Kansas Haskell Institute lowa State	
N 20 h Manhattan H.S		Coach: Mike S 28 h O 1 h O 8 a O 15 a O 17 a O 22 h O 29 a N 12 h N 18 h N 24 h 1911 (5-4-1 Coach: Guy S 30 h O 7 h O 14 a O 21 h	Ahearn William Jewell Haskell Institute KSTC, Emporia Arkansas Drury Missouri School of Mines Creighton Colorado College Wichita Baker Washburn J Lowman Southwestern KSTC, Emporia Nebraska Kansas		1918 (4-1/) Coach: Z.G. S 28 h N 9 h N 23 h N 28 a 1919 (3-5- Coach: Z.G. S 28 h O 3 h O 11 h O 18 h O 25 h N 1 a N 7 h	no conference) Clevenger Baker Fort Riley Washburn lowa State Kansas 1/0-3-1 Missouri Valley (Clevenger Baker Camp Funston Missouri Washington (St. Louis) Fort Hays State Kansas Haskell Institute lowa State	
N 20 h Manhattan H.S		Coach: Mike S 28 h O 1 k O 8 a O 15 a O 17 a O 29 a N 5 a N 12 h N 18 h N 24 h 1911 (5-4-1 Coach: S 30 h O 7 h O 14 a O 21 h O 28 h	Ahearn William Jewell Haskell Institute KSTC, Emporia Arkansas Drury Missouri School of Mines Creighton Colorado College Wichita Baker Washburn) Lowman Southwestern KSTC, Emporia Nebraska Kansas Wichita		1918 (4-1/ Coach: Z.G. S 28 h O 5 h N 9 h N 23 h N 28 a 1919 (3-5- Coach: Z.G. S 28 h O 3 h O 11 h O 18 h N 20 5 h N 1 a N 7 h N 15 a N 22 h	Clevenger Baker Fort Riley Washburn lowa State Kansas 1/0-3-1 Missouri Valley (Clevenger Baker Camp Funston Missouri Washington (St. Louis) Fort Hays State Kansas Haskell Institute lowa State Oklahoma [hc]	
N 20 h Manhattan H.S	30- 0 W 6- 6 T	Coach: Mike S 28 h O 1 h O 8 a O 15 a O 17 a O 22 h N 5 a N 12 h N 18 h N 24 h 1911 (5-4-1 Coach: Coach S 30 h O 7 h O 14 a O 21 h O 28 h	Ahearn William Jewell Haskell Institute KSTC, Emporia Arkansas Drury Missouri School of Mines Creighton Colorado College Wichita Baker Washburn J Lowman Southwestern KSTC, Emporia Nebraska Kansas		1918 (4-1/1) Coach: Z/G S 28 h O 5 h N 9 h N 23 h N 28 a 1919 (3-5- Coach: Z/G S 28 h O 3 h O 11 h O 18 h O 25 h N 1 aa N 7 h N 15 aa N 22 h	no conference) Clevenger Baker Fort Riley Washburn lowa State Kansas 1/0-3-1 Missouri Valley (Clevenger Baker Camp Funston Missouri Washington (St. Louis) Fort Hays State Kansas Haskell Institute lowa State	
N 20 h Manhattan H.S		Coach: Mike S 28 h O 1 h O 8 a O 15 a O 17 a O 22 h O 29 a N 12 h N 18 h N 24 h 1911 (5-4-1 Coach: Guy S 30 h O 7 h O 28 h N 4 a N 11 h N 18 n	Ahearn William Jewell Haskell Institute KSTC, Emporia. Arkansas. Drury Missouri School of Mines. Creighton. Colorado College Wichita Baker Washburn J) Lowman Southwestern KSTC, Emporia. Nebraska Kansas Wichita Baker Creighton. Arkansas (at Kansas City)		1918 (4-1/ Coach: Z.G. S 28 h O 5 h N 9 h N 23 h N 28 a 1919 (3-5- Coach: C.G. S 28 h O 3 h O 11 h O 18 h O 25 h N 1 a N 7 h N 15 a N 22 h	no conference) Clevenger Baker Fort Riley Washburn lowa State Kansas 1/0-3-1 Missouri Valley (Clevenger Baker Camp Funston Missouri Washington (St. Louis) Fort Hays State Kansas Haskell Institute lowa State Oklahoma [hc] 3/0-3-1 Missouri Valley (7/0-3-3 Missouri Valley (7/0-3 Almssouri Valley	
N 20 h Manhattan H.S		Coach: Mike S 28 h O 1 h O 8 a O 15 a O 17 a O 22 h N 5 a N 12 h N 18 h N 24 h 1911 (5-4-1 Coach: Guy S 30 h O 7 h O 14 a O 21 h N 4 a N 11 h N 18 h N 4 a N 11 h N 18 h N 12 h	Ahearn William Jewell Haskell Institute KSTC, Emporia Arkansas Drury Missouri School of Mines Creighton Colorado College Wichita Baker Washburn) Lowman Southwestern KSTC, Emporia Nebraska Kansas Wichita Baker Creighton		1918 (4-1/ Coach: Z/G. S 28 h O 5 h N 9 h N 23 h N 28 a 1919 (3-5- Coach: Z/G. S 28 h O 3 h O 11 h O 18 h N 1 a N 7 h N 15 a N 22 a	Clevenger Baker Fort Riley Washburn Iowa State Kansas 1/0-3-1 Missouri Valley (Clevenger Baker Camp Funston Missouri Washington (St. Louis) Fort Hays State Kansas Haskell Institute Iowa State Oklahoma [hc] Oklahoma [hc] Oklahoma Fort Hays State Camp Funston Fort Hays State Camp Funston	
N 20 h Manhattan H.S		Coach: Mike S 28 h O 1 h O 8 a O 15 a O 17 a O 22 h O 29 a N 12 h N 18 h N 24 h 1911 (5-4-1 Coach: Guy S 30 h O 7 h O 28 h N 4 a N 11 h N 18 n	Ahearn William Jewell Haskell Institute KSTC, Emporia. Arkansas. Drury Missouri School of Mines. Creighton. Colorado College Wichita Baker Washburn J) Lowman Southwestern KSTC, Emporia. Nebraska Kansas Wichita Baker Creighton. Arkansas (at Kansas City)		1918 (4-1/1) Coach: Z.G. S 28 h O 5 h N 9 h N 23 h N 28 a 1919 (3-5- Coach: Z.G. S 28 h O 3 h O 11 h O 18 h O 25 h N 1 aa N 7 h N 15 aa N 7 h N 15 a N 22 h 1920 (3-3- Coach: Cha O 1 h O 8 h O 8 h O 15 h	Clevenger Baker Fort Riley Washburn Iowa State Kansas 1/0-3-1 Missouri Valley (Clevenger Baker Camp Funston Missouri Washington (St. Louis) Fort Hays State Kansas Haskell Institute Iowa State Oklahoma [hc] 3/0-3-1 Missouri Valley (rles Bachman Fort Hays State Camp Funston KSTC, Emporia	
N 20 h Manhattan H.S		Coach: Mike S 28 h O 1 h O 8 a O 15 a O 17 a O 22 h O 29 a N 5 a N 12 h N 18 h N 24 h O 7 h O 14 a O 21 h O 28 h N 14 a O 21 h O 28 h N 14 a N 11 h N 18 n N 18 n N 24 h N 30 a	Ahearn William Jewell Haskell Institute KSTC, Emporia Arkansas Drury Missouri School of Mines Creighton Colorado College Wichita Baker Washburn) Lowman Southwestern KSTC, Emporia Nebraska Kansas Wichita Baker Creighton		1918 (4-1// Coach: Z.G. S 28 h O 5 h N 9 h N 23 h N 28 a 1919 (3-5- Coach: Z.G. S 28 h O 3 h O 11 h O 18 h O 25 h N 1 a N 7 h N 15 a N 22 h 1920 (3-3- Coach: Cha O 1 h O 8 h O 15 h O 22 a	Clevenger Baker Fort Riley Washburn Iowa State Kansas 1/0-3-1 Missouri Valley (Clevenger Baker Camp Funston Missouri Washington (St. Louis) Fort Hays State Kansas Haskell Institute Iowa State Oklahoma [hc] 3/0-3-1 Missouri Valley (rles Bachman Fort Hays State Camp Funston KSTC, Emporia Creighton	
N 20 h Manhattan H.S	30- 0 W	Coach: Mike S 28 h O 1 h O 8 a O 15 a O 17 a O 22 h O 29 h N 12 h N 18 h N 24 h 1911 (5-4-1 Coach: Guy S 30 h O 7 h O 14 a O 21 h N 4 a O 24 h N 4 a O 24 h N 4 a O 24 h N 4 a O 25 h N 4 a O 26 h N 4 a O 27 h N 4 a O 28 h N 4 a O 30 a	Ahearn William Jewell Haskell Institute KSTC, Emporia Arkansas Drury Missouri School of Mines Creighton Colorado College Wichita Baker Washburn J) Lowman Southwestern KSTC, Emporia Nebraska Kansas Wichita Baker Creighton Arkansas (at Kansas City) Oklahoma State Washburn	39-0 W 22-0 W 5-0 W 75-5 W 23-0 W 6-2 W 8-15 L 33-6 W 35-0 W 33-0 W 6-6-6 T 0-3 L 0-59 L 0-6 L 9-5 W 0-3 L 12-0 W	1918 (4-1/ Coach: Z.G. S 28 h O 5 h N 9 h N 23 h N 28 a 1919 (3-5- Coach: Z.G. S 28 h O 3 h O 11 h O 18 h N 7 h N 15 a N 7 h N 15 a N 22 h	no conference) Clevenger Baker Fort Riley Washburn lowa State Kansas 1/0-3-1 Missouri Valley (Clevenger Baker Camp Funston Missouri Washington (St. Louis) Fort Hays State Kansas Haskell Institute lowa State Oklahoma [hc] 3/0-3-1 Missouri Valley (roll Rays State Camp Funston KSTC, Emporia Creighton Kansas	
N 20 h Manhattan H.S		Coach: Mike S 28 h O 1 h O 8 a O 15 a O 17 a O 22 h O 29 h N 12 h N 18 h N 24 h 1911 (5-4-1 Coach: Guy S 30 h O 7 h O 14 a O 21 h N 4 a O 24 h N 4 a O 24 h N 4 a O 24 h N 4 a O 25 h N 4 a O 26 h N 4 a O 27 h N 4 a O 28 h N 4 a O 30 a	Ahearn William Jewell Haskell Institute KSTC, Emporia Arkansas Druy Missouri School of Mines Creighton Colorado College Wichita Baker Washburn) Lowman Southwestern KSTC, Emporia Nebraska Kansas Wichita Baker Creighton Creighton State Washburn Lowman KSTC, Emporia Nebraska Kansas Wichita Baker Creighton Arkansas (at Kansas City) Oklahoma State Washburn		1918 (4-1/ Coach: Z.G. S 28 h O 5 h N 9 h N 23 h N 28 a 1919 (3-5- Coach: Z.G. S 28 h O 3 h O 11 h O 18 h N 7 h N 15 a N 7 h N 15 a N 22 h	Clevenger Baker Fort Riley Washburn Iowa State Kansas 1/0-3-1 Missouri Valley (Clevenger Baker Camp Funston Missouri Washington (St. Louis) Fort Hays State Kansas Haskell Institute Iowa State Oklahoma [hc] Oklahoma [hc] Gles Bachman Fort Hays State Camp Funston KSTC, Emporia Creighton Kansas Missouri	
N 20 h Manhattan H.S	30- 0 W	Coach: Mike S 28 h O 1 h O 8 a O 15 a O 17 a O 27 a N 5 a N 12 h N 18 h N 24 h 1911 (5-4-1 Coach: Guy S 30 h O 7 h O 14 a O 21 h N 18 h N 4 a N 11 h N 18 h N 4 a N 11 h N 18 h N 18 h N 4 a N 11 h N 18 h N 18 a S 30 a S 30 h O 7 h O 24 h N 4 a S 30 a S 30 h O 24 h N 4 a S 30 a S 30 a S 30 h O 27 h O 24 h N 30 a	Ahearn William Jewell Haskell Institute KSTC, Emporia Arkansas Druy Missouri School of Mines Creighton Colorado College Wichita Baker Washburn) Lowman Southwestern KSTC, Emporia Nebraska Kansas Wichita Baker Creighton Colorado College Withita Colorado College Withita Colorado College Withita Colorado College Withita Baker Creighton Arkansas (at Kansas City) Oklahoma State Washburn Lowman (KCAC Champions though not Southwestern		1918 (4-1/1) Coach: Z.G. S 28 h O 5 h N 9 h N 23 h N 28 a 1919 (3-5- Coach: Z.G. S 28 h O 3 h O 11 h O 18 h O 25 h N 1 a N 7 h N 15 a N 22 h 1920 (3-3- Coach: Cha O 1 h O 8 h O 15 h O 22 a O 3 o O 3	Clevenger Baker Fort Riley Washburn Iowa State Kansas 1/0-3-1 Missouri Valley (Clevenger Baker Camp Funston Missouri Washington (St. Louis) Fort Hays State Kansas Haskell Institute Iowa State Oklahoma [hc] 3/0-3-1 Missouri Valley (rles Bachman Fort Hays State Camp Funston KSTC, Emporia Creighton Kansas Missouri Iowa State Creighton Kansas Missouri Iowa State Creighton Kansas Missouri Iowa State [hc]	
N 20 h Manhattan H.S	30- 0 W	Coach: Mike S 28 h O 1 8 a O 15 a O 17 a O 29 a N 5 a N 12 h N 12 h N 12 h N 24 h 1911 (5-4-1 Coach: Guy S 30 h O 7 h O 14 a O 21 h O 28 h N 4 a N 11 h N 18 n N 12 h O 28 h O 21 a	Ahearn William Jewell Haskell Institute KSTC, Emporia Arkansas Drury Missouri School of Mines Creighton Colorado College Wichita Baker Washburn) Lowman Southwestern KSTC, Emporia Nebraska Kansas Wichita Baker Creighton Arkansas (at Kansas City) Oklahoma State Washburn Lowman Creighton Arkansas (at Kansas City) Oklahoma State Washburn Lowman Arkansas (at Kansas City) Oklahoma State Washburn Lowman Lowman Arkansas (at Kansas City) Oklahoma State Washburn		1918 (4-1/) Coach: Z.G. S 28 h N 9 h N 23 h N 28 a 1919 (3-5- Coach: Z.G. S 28 h O 3 h O 11 h O 18 h O 25 h N 1 a N 7 h N 15 a N 22 h 1920 (3-3- Coach: Cha O 1 h O 8 h O 25 h O 22 a O 30 h N 5 a N 12 h	Clevenger Baker Fort Riley Washburn Iowa State Kansas 1/0-3-1 Missouri Valley (Clevenger Baker Camp Funston Missouri Washington (St. Louis) Fort Hays State Kansas Haskell Institute Iowa State Oklahoma [hc] 3/0-3-1 Missouri Valley (rles Bachman Fort Hays State Camp Funston KSTC, Emporia Creighton Kansas Missouri Iowa State [hc] Oklahoma	
N 20 h Manhattan H.S		Coach: Mike S 28 h O 1 h O 8 a O 15 a O 17 a O 29 a N 5 a N 12 h N 18 h N 24 h 1911 (5-4-1 Coach: Guy S 30 h O 7 h O 14 a O 28 h N 4 a N 11 h N 18 h N 14 a N 11 h N 18 h N 14 a N 11 h N 18 h N 18 a N 11 h N 18 a O 21 h N 4 a N 11 h N 18 a N 11 h N 18 a O 21 b N 4 a N 11 h N 18 a O 21 b N 4 a N 11 h N 18 a N 11 h N 18 a O 19 b O 10 19 h	Ahearn William Jewell Haskell Institute KSTC, Emporia Arkansas Drury Missouri School of Mines Creighton Colorado College Wichita Baker Washburn) Lowman Southwestern KSTC, Emporia Nebraska Kansas Wichita Baker Creighton Creighton Colorado College Wichita Colorado College Wichita Colorado College Wichita Baker KSTC, Emporia Nebraska Kansas Wichita Baker Creighton Arkansas (at Kansas City) Oklahoma State Washburn Lowman (KCAC Champions though not Southwestern Haskell Institute Nebraska KSTC, Emporia		1918 (4-1/Coach: Z/G. S 28 h O 5 h N 9 h N 23 h N 28 a 1919 (3-5-Coach: Z/G. S 28 h O 3 h O 11 h O 18 h O 25 h N 1 a N 7 h N 15 a N 22 h 1920 (3-3-Coach: Cha O 1 h O 8 h O 15 h O 22 a O 30 h N 5 a N 12 h N 19 h N 26 h	Clevenger Baker Fort Riley Washburn Iowa State Kansas 1/0-3-1 Missouri Valley (Clevenger Baker Camp Funston Missouri Washington (St. Louis) Fort Hays State Kansas Haskell Institute Iowa State Oklahoma [hc] Oklahoma Fort Hays State Camp Funston KSTC, Emporia Creighton Kansas Missouri Iowa State [hc] Oklahoma Washburn	
N 20 h Manhattan H.S		Coach: Mike S 28 h O 1 h O 8 a O 15 a O 17 a O 22 h N 5 a N 12 h N 18 h N 24 h 1911 (5-4-1 Coach: Guy O 28 h N 4 a N 11 h N 18 h N 14 a O 21 h N 18 h N 24 d O 21 h N 18 h N 24 a O 21 h N 18 a O 21 h N 18 a O 22 h O 28 h O 28 h O 28 h O 28 h O 29 h O 12 a O 19 a O 19 a	Ahearn William Jewell Haskell Institute KSTC, Emporia Arkansas Druy Missouri School of Mines Creighton Colorado College Wichita Baker Washburn) Lowman Southwestern KSTC, Emporia Nebraska Kansas Wichita Baker Creighton Colorado College Wichita Colorado College Wichita Colorado College Wichita Baker Creighton Arkansa (At Kansas City) Oklahoma State Washburn Lowman (KCAC Champions though not Southwestern Haskell Institute Nebraska KSTC, Emporia		1918 (4-1/1) Coach: Z.G. S 28 h N 9 h N 23 h N 23 h N 28 a 1919 (3-5- Coach: Z.G. S 28 h O 3 h O 11 h O 18 h O 25 h N 1 a N 7 h N 15 a N 22 h 1920 (3-3- Coach: Cha O 1 h O 8 h O 25 h N 1 a N 7 h N 15 a N 22 h 1920 (3-3- Coach: Cha O 1 h O 8 h O 15 h O 22 a O 30 h N 5 a N 12 h N 19 h N 26 h	Clevenger Baker Fort Riley Washburn Iowa State Kansas 1/0-3-1 Missouri Valley (Clevenger Baker Camp Funston Missouri Washington (St. Louis) Fort Hays State Kansas Haskell Institute Iowa State Oklahoma [hc] Oklahoma Funston KSTC, Emporia Creighton Kansas Missouri Iowa State Camp Funston KSTC, Emporia Creighton Kansas Missouri Iowa State [hc] Oklahoma Washburn 4-2 Missouri Valley Confe	
N 20 h Manhattan H.S		Coach: Mike S 28 h O 1 h O 8 a O 15 a O 17 a O 22 h O 29 a N 5 a N 12 h N 18 h N 24 h Figure 1 1 1 1 1 1 1 1 1 1 1 1 1 1 1 1 1 1 1	Ahearn William Jewell Haskell Institute KSTC, Emporia Arkansas Druy Missouri School of Mines Creighton Colorado College Wichita Baker Washburn) Lowman Southwestern KSTC, Emporia Nebraska Kansas Wichita Baker Creighton Colorado College Wichita Colorado College Wichita Colorado College Wichita Colorado College Wichita Baker Comporia Nebraska Kansas Wichita Baker Creighton Arkansas (at Kansas City) Oklahoma State Washburn Lowman (KCAC Champions though not Southwestern Haskell Institute Nebraska KSTC, Emporia Kansas Wichita		1918 (4-1// Coach: Z.G. S 28 h N 9 h N 23 h N 28 a 1919 (3-5- Coach: Z.G. S 28 h O 3 h O 11 h O 18 h O 25 h N 1 a N 7 h N 15 a N 22 h 1920 (3-3- Coach: Cha O 1 h O 25 h N 1 a N 7 h N 15 a N 22 h 1920 (3-3- Coach: Cha O 1 h O 25 h N 1 a N 7 h N 15 a N 22 h 1920 (3-3- Coach: Cha O 1 h O 25 h O 25 a O 30 h N 5 a N 12 h N 19 h N 26 h 1921 (5-3/- Coach: Cha	Clevenger Baker Fort Riley Washburn Iowa State Kansas 1/0-3-1 Missouri Valley (Clevenger Baker Camp Funston Missouri Washington (St. Louis) Fort Hays State Kansas Haskell Institute Iowa State Oklahoma [hc] 3/0-3-1 Missouri Valley (rles Bachman Fort Hays State Camp Funston KSTC, Emporia Creighton Kansas Missouri Iowa State [hc] Oklahoma Washburn 4-2 Missouri Valley Conferles Bachman	
N 20 h Manhattan H.S		Coach: Mike S 28 h O 1 8 a O 15 a O 17 a O 29 a N 5 a N 12 h N 12 h N 12 h N 24 h 1911 (5-4-1 Coach: Guy S 30 a 1912 (8-2) Coach: Guy S 28 h O 2 a N 3 a 1912 (8-2) Coach: Guy S 28 h O 12 a O 19 h O 26 a N 2 a N 2 a	Ahearn William Jewell Haskell Institute KSTC, Emporia Arkansas Drury Missouri School of Mines Creighton Colorado College Wichita Baker Washburn) Lowman Southwestern KSTC, Emporia Nebraska Kansas Wichita Baker Creighton Creighton Nebraska Kansas Wichita Baker Creighton Arkansas (at Kansas City) Oklahoma State Washburn Lowman (KCAC Champions though not Southwestern Haskell Institute Nebraska KSTC, Emporia Kansas KSTC, Emporia Kansas KSTC, Emporia		1918 (4-1/Coach: Z/G. S 28 h O 5 h N 9 h N 23 a 1919 (3-5-Coach: Z/G. S 28 h O 3 h O 11 h O 18 h O 25 h N 1 a N 7 h N 15 a N 22 h 1920 (3-3-Coach: Cha O 30 h O 15 h O 25 a O 30 h N 5 a N 12 h N 19 h N 26 h	no conference) Clevenger Baker Fort Riley Washburn Iowa State Kansas 1/0-3-1 Missouri Valley (Clevenger Baker Camp Funston Missouri Washington (St. Louis) Fort Hays State Kansas Haskell Institute Iowa State Oklahoma [hc] 3/0-3-1 Missouri Valley (Camp Funston KSTC, Emporia Creighton Kansas Missouri Iowa State Camp Funston KSTC, Emporia Creighton Kansas Missouri Valley (Creighton Kansas Missouri Valley Mashburn 14-2 Missouri Valley Conferes Bachman College of Emporia	
N 20 h Manhattan H.S		Coach: Mike S 28 h O 1 h O 8 a O 15 a O 17 a O 22 h O 29 a N 5 a N 12 h N 18 h N 24 h Figure 1 1 1 1 1 1 1 1 1 1 1 1 1 1 1 1 1 1 1	Ahearn William Jewell Haskell Institute KSTC, Emporia Arkansas Druy Missouri School of Mines Creighton Colorado College Wichita Baker Washburn) Lowman Southwestern KSTC, Emporia Nebraska Kansas Wichita Baker Creighton Colorado College Wichita Colorado College Wichita Colorado College Wichita Colorado College Wichita Baker Comporia Nebraska Kansas Wichita Baker Creighton Arkansas (at Kansas City) Oklahoma State Washburn Lowman (KCAC Champions though not Southwestern Haskell Institute Nebraska KSTC, Emporia Kansas Wichita		1918 (4-1/Coach: Z/G. S 28 h O 5 h N 9 h N 23 a 1919 (3-5-Coach: Z/G. S 28 h O 3 h O 11 h O 18 h O 25 h N 1 a N 7 h N 15 a N 22 h 1920 (3-3-Coach: Cha O 30 h O 15 h O 25 a O 30 h N 5 a N 12 h N 19 h N 26 h	Clevenger Baker Fort Riley Washburn Iowa State Kansas 1/0-3-1 Missouri Valley (Clevenger Baker Camp Funston Missouri Washington (St. Louis) Fort Hays State Kansas Haskell Institute Iowa State Oklahoma [hc] 3/0-3-1 Missouri Valley (rles Bachman Fort Hays State Camp Funston KSTC, Emporia Creighton Kansas Missouri Iowa State [hc] Oklahoma Washburn 4-2 Missouri Valley Conferres Bachman College of Emporia	
N 20 h Manhattan H.S	30- 0 W	Coach: Mike S 28 h O 1 h O 8 a O 15 a O 17 a O 29 a N 5 a N 12 h N 18 h N 24 h 1911 (5-4-1 Coach: Guy S 30 h O 7 h O 14 a O 21 h N 18 h N 24 h S 30 a 1912 (8-2) Coach: Guy S 28 h O 19 h O 12 a N 2 a N 8 h N 2 0 a	Ahearn William Jewell Haskell Institute KSTC, Emporia Arkansas Drury Missouri School of Mines Creighton Colorado College Wichita Baker Washburn) Lowman Southwestern KSTC, Emporia Nebraska Kansas Wichita Baker Creighton Creighton Colorado College Wichita Colorado College Wichita Colorado College Wichita Baker Creighton Arkansas (at Kansas City) Oklahoma State Washburn Lowman (KCAC Champions though not Southwestern Haskell Institute Nebraska KSTC, Emporia Kansas Wichita College of Emporia Texas A&M		1918 (4-1/Coach: Z.G. S 28 h O 5 h N 9 h N 23 h N 28 a 1919 (3-5-Coach: Z.G. S 28 h O 3 h O 11 h O 18 h O 25 h N 1 a N 7 h N 15 a N 22 h 1920 (3-3-Coach: Chach: Z.G. O 1 h O 8 h O 15 h N 22 a O 30 h N 5 a N 12 b 1921 (5-3/Coach: Chach O 1 h O 8 h O 15 a O 22 a O 30 h O 15 a O 1 h O 8 h O 15 a O 22 b	Clevenger Baker Fort Riley Washburn Iowa State Kansas 1/0-3-1 Missouri Valley (Clevenger Baker Camp Funston Missouri Washington (St. Louis) Fort Hays State Kansas Haskell Institute Iowa State Oklahoma [hc] 3/0-3-1 Missouri Valley (rles Bachman Fort Hays State Camp Funston KSTC, Emporia Creighton Kansas Missouri Iowa State [hc] Oklahoma Washburn 4-2 Missouri Valley Confertes Bachman College of Emporia Creighton Washington (St. Louis) Creighton Washington (St. Louis) Creighton Missouri College of Emporia Creighton Mannan College of Emporia Creighton Missouri	
N 20	30- 0 W 6-6 6 T	Coach: Mike S 28 h O 1 h O 8 a O 15 a O 17 a O 29 a N 5 a N 12 h N 12 h N 12 h N 24 h 1911 (5-4-1 Coach: Guy S 30 h O 7 h O 14 a O 21 h N 18 h N 18 h N 18 h N 24 h N 30 a 1912 (8-2) Coach: Guy S 28 h O 12 a O 19 h O 26 a N 2 a N 2 a N 2 a N 2 a N 2 a N 2 a N 2 a N 3 b N 2 0 a N 2 a N 2 a N 3 b N 16 h	Ahearn William Jewell Haskell Institute KSTC, Emporia Arkansas Drury Missouri School of Mines Creighton Colorado College Wichita Baker Washburn) Lowman Southwestern KSTC, Emporia Nebraska Kansas Wichita Baker Creighton Creighton Nebraska Kansas Wichita Baker Creighton Arkansas (at Kansas City) Oklahoma State Washburn Lowman (KCAC Champions though not Southwestern Haskell Institute Nebraska KSTC, Emporia Kansas Wichita College of Emporia Texas A&M Washburn Colorado		1918 (4-1) Coach: Z/G S 28 h 0 5 h N 9 h N 23 a 1919 (3-5- Coach: Z/G S 28 h 0 3 h 0 11 h 0 18 h 0 25 h N 1 a N 7 h N 15 a N 22 h 1920 (3-3- Coach: Cha 0 8 h 0 15 h N 5 a N 12 h N 19 h N 26 h	no conference) Clevenger Baker Fort Riley Washburn Iowa State Kansas 1/0-3-1 Missouri Valley (Clevenger Baker Camp Funston Missouri Washington (St. Louis) Fort Hays State Kansas Haskell Institute Iowa State Oklahoma [hc] 3/0-3-1 Missouri Valley (Creighton Kansas Missouri Kansas Missouri Valley (Creighton Kansas Missouri Valley (Creighton Creighton Kansas Missouri Valley (Creighton Creighton College of Emporia College of Emporia College of Emporia Creighton Missouri Valley Conferes Mashburn 4-2 Missouri Valley Conferes Mashington (St. Louis) Creighton Missouri Kansas	
N 20 h Manhattan H.S	30- 0 W	Coach: Mike S 28 h O 1 h O 8 a O 15 a O 17 a O 29 a N 5 a N 12 h N 18 h N 24 h 1911 (5-4-1 Coach: Guy S 30 h O 7 h O 14 a O 21 h N 18 h N 18 h N 4 a N 11 h N 18 h N 18 h N 18 h N 18 h N 19 h O 21 h N 18 h N 18 h N 19 h O 24 h N 30 a	Ahearn William Jewell Haskell Institute KSTC, Emporia Arkansas Drury Missouri School of Mines Creighton Colorado College Wichita Baker Washburn) Lowman Southwestern KSTC, Emporia Nebraska Kansas Wichita Baker Creighton Creighton Southwestern KSTC, Emporia Nebraska Kansas Wichita Baker Creighton Arkansas (at Kansas City) Oklahoma State Washburn Lowman (KCAC Champions though not Southwestern Haskell Institute Nebraska KSTC, Emporia Kansas Wichita College of Emporia Texas A&M Washburn Colorado //O-2 Missouri Valley Conference)		1918 (4-1/1) Coach: Z/G. S 28 h 0 5 h N 9 h N 23 h N 28 a 1919 (3-5- Coach: Z/G. S 28 h 0 3 h 0 11 h 0 18 h 0 25 h N 1 a N 7 h N 15 a N 22 h 1920 (3-3- Coach: Cha 0 1 h 0 8 h 0 15 h 0 22 a 0 30 h N 5 a N 12 h N 19 h N 26 a N 5 a 1921 (5-3/4) Coach: Cha 0 1 h 0 8 h 0 15 a 0 22 a 0 30 h 0 15 a 0 22 a 0 30 h 0 15 a 0 12 h 0 18 h 0 22 a 0 30 h 0 15 a 0 22 a 0 30 h 0 15 a 0 22 a 0 30 h 0 15 a 0 22 a 0 30 h 0 15 a 0 22 a 0 30 h 0 15 a 0 22 a 0 38 h 0 15 a	Clevenger Baker Fort Riley Washburn Iowa State Kansas 1/0-3-1 Missouri Valley (Clevenger Baker Camp Funston Missouri Washington (St. Louis) Fort Hays State Kansas Haskell Institute Iowa State Oklahoma [hc] Gles Bachman Fort Hays State Camp Funston KSTC, Emporia Creighton Kansas Missouri Iowa State [hc] Oklahoma Washburn 4-2 Missouri Valley Conferles Bachman College of Emporia	
N 20 h Manhattan H.S	30- 0 W 6- 6 T	Coach: Mike S 28 h O 1 h O 8 a O 15 a O 17 a O 22 h N 5 a N 12 h N 18 h N 24 h 1911 (5-4-1 Coach: Guy Coach:	Ahearn William Jewell Haskell Institute KSTC, Emporia Arkansas Druy Missouri School of Mines Creighton Colorado College Wichita Baker Washburn) Lowman Southwestern KSTC, Emporia Nebraska Kansas Wichita Baker Creighton Arkansas (at Kansas City) Oklahoma State Washburn Lowman (KCAC Champions though not Southwestern Haskell Institute Nebraska KSTC, Emporia Arkansas (at Kansas City) College Wichita College Wichita College GEmporia Texas A&M Washburn Colorado //O-2 Missouri Valley Conference) Lowman		1918 (4-1/) Coach: ZG. S 28 h O 5 h N 9 h N 23 h N 28 a 1919 (3-5- Coach: Z.G. S 28 h O 3 h O 11 h O 18 h O 25 h N 1 a N 7 h N 15 a N 22 h 1920 (3-3- Coach: Cha O 1 h O 25 h O 22 a O 30 h N 5 a N 12 h N 19 h N 26 h 1921 (5-3/) Coach: Cha O 1 h O 22 a O 30 h O 15 h O 22 a O 30 h O 15 h O 22 a O 30 h O 15 h O 22 a O 30 h O 15 h O 22 a O 30 h O 15 h O 22 a O 30 h O 15 h O 22 a O 30 h O 15 h O 22 a O 30 h O 15 a O 1 h O 15 a O 22 h O 29 a O 29 h O 29 h O 15 a	Clevenger Baker Fort Riley Washburn Iowa State Kansas 1/0-3-1 Missouri Valley (Clevenger Baker Camp Funston Missouri Washington (St. Louis) Fort Hays State Kansas Haskell Institute Iowa State Oklahoma [hc] 3/0-3-1 Missouri Valley (rles Bachman Fort Hays State Camp Funston KSTC, Emporia Creighton Kansas Missouri Iowa State [hc] Oklahoma Washburn 4-2 Missouri Valley Conferles Bachman College of Emporia Washington (St. Louis Creighton Missouri Missouri Iowa State [hc] Oklahoma Washburn 4-2 Missouri Valley Conferles Bachman College of Emporia Creighton Missouri Kansas Grinnell Iowa State	
N 20	30-0 W	Coach: Mike S 28 h O 1 h O 8 a O 15 a O 17 a O 22 h O 29 a N 5 a N 12 h N 18 h N 24 h 1911 (5-4-1 Coach: Guy S 30 u O 7 h O 14 a O 21 h N 18 n N 24 h N 11 h N 18 n N 24 h N 30 a 1912 (8-2) Coach: Guy Coach: Guy Coach: Guy N 3 a N 11 h N 24 a N 11 h N 18 n N 24 a N 11 h N 24 a N 11 h N 28 h N 20 a N 2 a N 8 h N 20 a N 2 a N 8 h N 20 a N 2 a N 8 h N 20 a N 2 a N 8 h N 10 h N 10 h S 28 h N 10 h N 10 coach: Guy N 2 a N 8 h N 10 h N 10 a S 28 h N 10 h N 10 a S 3 h	Ahearn William Jewell Haskell Institute KSTC, Emporia Arkansas Druy Missouri School of Mines Creighton Colorado College Wichita Baker Washburn) Lowman Southwestern KSTC, Emporia Nebraska Kansas Wichita Baker Creighton Colorado College Wichita Colorado College Wichita Colorado Nebraska Kansas Wichita Baker Creighton Arkansas (at Kansas City) Oklahoma State Washburn Lowman (KCAC Champions though not Southwestern Haskell Institute Nebraska KSTC, Emporia Kansas Wichita College of Emporia Texas A&M Washburn Colorado //O-2 Missouri Valley Conference) Lowman Southwestern		1918 (4-1/1) Coach: Z/G. S 28 h 0 5 h N 9 h N 23 h N 28 a 1919 (3-5- Coach: Z/G. S 28 h 0 3 h 0 11 h 0 18 h 0 25 h N 1 a N 7 h N 15 a N 22 h 1920 (3-3- Coach: Cha 0 1 h 0 8 h 0 15 h 0 22 a 0 30 h N 5 a N 12 h N 19 h N 26 a N 5 a 1921 (5-3/4) Coach: Cha 0 1 h 0 8 h 0 15 a 0 22 a 0 30 h 0 15 a 0 22 a 0 30 h 0 15 a 0 12 h 0 18 h 0 22 a 0 30 h 0 15 a 0 22 a 0 30 h 0 15 a 0 22 a 0 30 h 0 15 a 0 22 a 0 30 h 0 15 a 0 22 a 0 30 h 0 15 a 0 22 a 0 38 h 0 15 a	Clevenger Baker Fort Riley Washburn Iowa State Kansas 1/0-3-1 Missouri Valley (Clevenger Baker Camp Funston Missouri Washington (St. Louis) Fort Hays State Kansas Haskell Institute Iowa State Oklahoma [hc] 3/0-3-1 Missouri Valley (rles Bachman Fort Hays State Camp Funston KSTC, Emporia Creighton Kansas Missouri Iowa State [hc] Oklahoma Washburn 4-2 Missouri Valley Conferles Bachman College of Emporia Washington (St. Louis Creighton Missouri Missouri Iowa State [hc] Oklahoma Washburn 4-2 Missouri Valley Conferles Bachman College of Emporia Creighton Missouri Kansas Grinnell Iowa State	
N 20	30- 0 W 6-6 6 T	Coach: Mike S 28 h O 1 h O 18 a O 15 a O 17 a O 22 h N 5 a N 12 h N 12 h N 12 h N 12 h N 24 h 1911 (5-4-1 Coach: Guy S 30 h O 7 h O 14 a O 21 h O 28 h N 4 a N 11 h N 18 n N 18 n N 18 n N 18 n N 19 a N 19 a O 10 a O 10 a O 10 a	Ahearn William Jewell Haskell Institute KSTC, Emporia Arkansas Drury Missouri School of Mines Creighton Colorado College Wichita Baker Washburn) Lowman Southwestern KSTC, Emporia Nebraska Kansas Wichita Baker Creighton Creighton Nebraska Kansas Wichita Baker Creighton Arkansas (at Kansas City) Oklahoma State Washburn Lowman (KCAC Champions though not Southwestern Haskell Institute Nebraska KSTC, Emporia Kansas Wichita College of Emporia Texas A&M Washburn Colorado VO-2 Missouri Valley Conference) Lowman Southwestern Nebraska		1918 (4-1/) Coach: ZG. S 28 h O 5 h N 9 h N 23 h N 28 a 1919 (3-5- Coach: Z.G. S 28 h O 3 h O 11 h O 18 h O 25 h N 1 a N 7 h N 15 a N 22 h 1920 (3-3- Coach: Cha O 1 h O 25 h O 22 a O 30 h N 5 a N 12 h N 19 h N 26 h 1921 (5-3/) Coach: Cha O 1 h O 22 a O 30 h O 15 h O 22 a O 30 h O 15 h O 22 a O 30 h O 15 h O 22 a O 30 h O 15 h O 22 a O 30 h O 15 h O 22 a O 30 h O 15 h O 22 a O 30 h O 15 h O 22 a O 30 h O 15 a O 1 h O 15 a O 22 h O 29 a O 29 h O 29 h O 15 a	Clevenger Baker Fort Riley Washburn Iowa State Kansas 1/0-3-1 Missouri Valley (Clevenger Baker Camp Funston Missouri Washington (St. Louis) Fort Hays State Kansas Haskell Institute Iowa State Oklahoma [hc] 3/0-3-1 Missouri Valley (rles Bachman Fort Hays State Camp Funston KSTC, Emporia Creighton Kansas Missouri Iowa State [hc] Oklahoma Washburn 4-2 Missouri Valley Conferles Bachman College of Emporia Washington (St. Louis Creighton Missouri Missouri Iowa State [hc] Oklahoma Washburn 4-2 Missouri Valley Conferles Bachman College of Emporia Creighton Missouri Kansas Grinnell Iowa State	
N 20	30- 0 W 6-6 6 T	Coach: Mike S 28 h O 1 h O 18 a O 15 a O 17 a O 22 h N 5 a N 12 h N 12 h N 12 h N 12 h N 24 h 1911 (5-4-1 Coach: Guy S 30 h O 7 h O 14 a O 21 h O 28 h N 4 a N 11 h N 18 n N 18 n N 18 n N 18 n N 19 a N 19 a O 10 a O 10 a O 10 a	Ahearn William Jewell Haskell Institute KSTC, Emporia Arkansas Druy Missouri School of Mines Creighton Colorado College Wichita Baker Washburn) Lowman Southwestern KSTC, Emporia Nebraska Kansas Wichita Baker Creighton Colorado College Wichita Colorado College Wichita Colorado Nebraska Kansas Wichita Baker Creighton Arkansas (at Kansas City) Oklahoma State Washburn Lowman (KCAC Champions though not Southwestern Haskell Institute Nebraska KSTC, Emporia Kansas Wichita College of Emporia Texas A&M Washburn Colorado //O-2 Missouri Valley Conference) Lowman Southwestern		1918 (4-1/) Coach: ZG. S 28 h O 5 h N 9 h N 23 h N 28 a 1919 (3-5- Coach: Z.G. S 28 h O 3 h O 11 h O 18 h O 25 h N 1 a N 7 h N 15 a N 22 h 1920 (3-3- Coach: Cha O 1 h O 25 h O 22 a O 30 h N 5 a N 12 h N 19 h N 26 h 1921 (5-3/) Coach: Cha O 1 h O 22 a O 30 h O 15 h O 22 a O 30 h O 15 h O 22 a O 30 h O 15 h O 22 a O 30 h O 15 h O 22 a O 30 h O 15 h O 22 a O 30 h O 15 h O 22 a O 30 h O 15 h O 22 a O 30 h O 15 a O 1 h O 15 a O 22 h O 29 a O 29 h O 29 h O 15 a	Clevenger Baker Fort Riley Washburn Iowa State Kansas 1/0-3-1 Missouri Valley (Clevenger Baker Camp Funston Missouri Washington (St. Louis) Fort Hays State Kansas Haskell Institute Iowa State Oklahoma [hc] 3/0-3-1 Missouri Valley (rles Bachman Fort Hays State Camp Funston KSTC, Emporia Creighton Kansas Missouri Iowa State [hc] Oklahoma Washburn 4-2 Missouri Valley Conferles Bachman College of Emporia Washington (St. Louis Creighton Missouri Missouri Iowa State [hc] Oklahoma Washburn 4-2 Missouri Valley Conferles Bachman College of Emporia Creighton Missouri Kansas Grinnell Iowa State	
N 20	30- 0 W 6-6 6 T	Coach: Mike S 28 h O 1 h O 8 a O 15 a O 17 a O 29 a N 5 a N 12 h N 18 h N 24 h 1911 (5-4-1 Coach: Guy S 30 h O 7 h O 14 a O 21 h N 4 a N 11 h N 18 h N 24 h S 30 a 1912 (8-2) Coach: Guy S 28 h O 10 19 h O 12 a N 2 a N 2 a N 2 a N 2 a N 2 b N 16 h 1913 (3-4-1 Coach: Guy O 3 h O 10 a O 11 h O 12 a N 2 a N 2 a N 2 a N 2 a N 3 h O 10 a O 10 h O 10 10 h	Ahearn William Jewell Haskell Institute KSTC, Emporia Arkansas Drury Missouri School of Mines Creighton Colorado College Wichita Baker Washburn) Lowman Southwestern KSTC, Emporia Nebraska Kansas Wichita Baker Creighton Arkansas (at Kansas City) Oklahoma State Washburn Lowman (KCAC Champions though not Southwestern Haskell Institute Nebraska KSTC, Emporia KSTC, Emporia Colorado Colorado Colorado VO-2 Missouri Valley Conference) Lowman Southwestern Nebraska KSTC, Emporia Texas A&M Washburn Colorado VO-2 Missouri Valley Conference) Lowman Southwestern Nebraska KSTC, Emporia		1918 (4-1/) Coach: ZG. S 28 h O 5 h N 9 h N 23 h N 28 a 1919 (3-5- Coach: Z.G. S 28 h O 3 h O 11 h O 18 h O 25 h N 1 a N 7 h N 15 a N 22 h 1920 (3-3- Coach: Cha O 1 h O 25 h O 22 a O 30 h N 5 a N 12 h N 19 h N 26 h 1921 (5-3/) Coach: Cha O 1 h O 22 a O 30 h O 15 h O 22 a O 30 h O 15 h O 22 a O 30 h O 15 h O 22 a O 30 h O 15 h O 22 a O 30 h O 15 h O 22 a O 30 h O 15 h O 22 a O 30 h O 15 h O 22 a O 30 h O 15 a O 1 h O 15 a O 22 h O 29 a O 29 h O 29 h O 15 a	Clevenger Baker Fort Riley Washburn Iowa State Kansas 1/0-3-1 Missouri Valley (Clevenger Baker Camp Funston Missouri Washington (St. Louis) Fort Hays State Kansas Haskell Institute Iowa State Oklahoma [hc] 3/0-3-1 Missouri Valley (rles Bachman Fort Hays State Camp Funston KSTC, Emporia Creighton Kansas Missouri Iowa State [hc] Oklahoma Washburn 4-2 Missouri Valley Conferles Bachman College of Emporia Washington (St. Louis Creighton Missouri Missouri Iowa State [hc] Oklahoma Washburn 4-2 Missouri Valley Conferles Bachman College of Emporia Creighton Missouri Kansas Grinnell Iowa State	

1922 (5-1-1	2/3-1-2 Missouri Valley Conference	<u>.</u>)		N 1	h	Missouri	20-13	W	1938 (4_4_1	/1-3-1 Big 6)	11/	
Coach: Cha	rles Bachman		and the same	N 8	a	West Virginia	7-23	L	Coach: Wes	Fry	//	
0 7 h 0 14 a		47- 0	W	N 15 N 22	a h	lowa State		W	0 1 a	Northwestern Missouri		L
0 21 a	Oklahoma	7- 7	Ť	N 27	a	Nebraska		W	0 14 a	Marquette	6- 0	W
0 28 h	Kansas [hc]	7- 7	Ţ	4004 (0	0.0	a n: a)			0 22 a	Indiana		W
N 4 a N 11 h			W W	1931 (8- Coach:		Z BIG 6) Bo" McMillin			0 29 h N 5 a	Kansas [hc] Oklahoma (11)		L
N 18 a	Nebraska	0-21	Ë	0 3	h	KSTC, Pittsburg	28- 7	W	N 12 h	lowa State		Ť
N 30 h	TCU	45- 0	W	0 10 0 17	a	Missouri		W	N 19 h N 24 a	Washburn		W
1923 (4-2-2	2/2-2-2 Missouri Valley Conference	<u>.</u>)		0 17 0 24	a h	Kansas Oklahoma		W W	N 24 a	Nebraska	/-14	L
Coach: Cha	rles Bachman			0 31	a	West Virginia	19- 0	W	1939 (4-5/1			
0 5 h 0 13 h			W W	N 7 N 14	a h	lowa State Nebraska [hc]		L L	Coach: Wes S 30 h		24.7	W
0 13 II			T T	N 14 N 21	h	North Dakota State		W	0 14 h	Fort Hays State Colorado		W
0 27 a	Kansas	0- 0	Ţ	N 26	a	Washburn	22- 0	W	0 6 a	Marquette	3- 0	W
N 3 h N 10 a			L W	D 5	а	Wichita	20- 6	W	0 21 a 0 28 h	Missouri Nebraska (10) [hc]		L
N 23 h			W	1932 (4	-4/2-	3 Big 6)			N 4 a	Kansas		W
N 30 a	Nebraska	12-34	L			Bo" McMillin			N 11 h	Oklahoma (6)		L
1924 (3-4-1	1/1-4-1 Missouri Valley Conference	<u>.</u>)		S 24 0 1	h a	Wichita Purdue		W L	N 18 a N 25 a	lowa State		L
	rles Bachman	,,		0 8	a	Kansas Wesleyan %		W	11 20 u	Doctor Corogo		-
0 3 a			W	0 15	h	Missouri		W	1940 (2-7/1			
0 10 h 0 18 h			W W	0 22 0 29	a a	Oklahoma Nebraska		L L	Coach: Hobb S 28 h	KSTC, Emporia	21-16	W
0 25 a	Missouri	7-14	Ë	N 5	h	lowa State	31- 0	W	0 5 a	Colorado	6- 7	Ë
N 1 h N 15 h			L	N 19	h V C+	Kansas [hc]ate night game, Salina, Kansas	0-19	L	0 12 h 0 19 a	Missouri		L
N 15 II			L	% FIISt	n-Sta	ate iligiit gaille, salilla, kalisas			0 19 a 0 26 h	Oklahoma Kansas [hc]		W
N 26 a			Ť			4-1 Big 6)			N 2 a	Michigan State	0-32	Ĺ
1025 (5.2.1	1/3-2-1 Missouri Valley Conference	.)		Coach: A	4.N. " h	Bo" McMillin KSTC, Emporia	25 0	W	N 9 a N 16 h	South Carolinalowa State		L
	irles Bachman	5)		0 6	a	Washington (St. Louis)		W	N 30 a	Nebraska (8)		Ĺ
S 26 h			W	0 14	a	Missouri	33- 0	W				
0 3 h 0 10 a			W L	0 21 0 28	h a	Nebraska [hc] Kansas		L W	1941 (2-5-2 Coach: Hobb	/1-3-1 Big 6) s ∆dams		
0 10 a	Kansas		W	N 4	a	Michigan State		ï	S 27 h	Fort Hays State	0- 0	Τ
0 24 h			L	N 11	a	lowa State		W	0 4 a	Northwestern		Ļ
N 7 a N 14 h			W T	N 18 N 30	h a	Oklahoma Texas Tech		W L	0 11 a 0 18 h	Missouri Oklahoma		L
N 19 a			W				•	_	N 8 h	South Carolina	3- 0	W
1926 (5_3/2	2-2 Missouri Valley Conference)					5-0 Big 6) 'Pappy" Waldorf			N 15 a N 22 a	Kansaslowa State		L T
	rles Bachman					ence Champions			N 29 a	Arizona	21-28	Ĺ
0 2 h	Texas		141									141
			W	S 29	h	Fort Hays State		W	N 1 h	Nebraska [hc]	12- 6	W
0 9 a	Creighton	12- 0	W	0 6	a	Fort Hays State Manhattan (N.Y.) Colllege	13-13	T		Nebraska [hc]	12- 6	VV
0 9 a 0 16 h 0 23 a	Creighton Kansas [hc] Oklahoma	12- 0 27- 0 15-12	W W W	0 6 0 12 0 20	a a h	Fort Hays State	13-13 20-27 13- 0	T L W	1942 (3-8/2 Coach: Ward	Nebraska [hc]		
0 9 a 0 16 h 0 23 a 0 30 h	Creighton Kansas [hc] Oklahoma Arkansas	12- 0 27- 0 15-12 16- 7	W W	0 6 0 12 0 20 0 27	a a h a	Fort Hays State	13-13 20-27 13- 0	T L W L	1942 (3-8/2 Coach: Ward S 19 a	Nebraska [hc] -3 Big 6) Haylett Kansas Wesleyan	37- 6	W
0 9 a 0 16 h 0 23 a 0 30 h N 6 a	Creighton Kansas [hc] Oklahoma Arkansas Marquette	12- 0 27- 0 15-12 16- 7	W W W	0 6 0 12 0 20 0 27 N 3	a a h	Fort Hays State	13-13 20-27 13- 0 0-21 14- 6	T L W L	1942 (3-8/2 Coach : Ward S 19 a S 26 a	Nebraska [hc]	37- 6 0-64	W
0 9 a 0 16 h 0 23 a 0 30 h N 6 a	Creighton Kansas [hc] Oklahoma Arkansas Marquette	12- 0 27- 0 15-12 16- 7 0-14	W W W	0 6 0 12 0 20 0 27 N 3 N 10 N 17	a a h a a h	Fort Hays State. Manhattan (N.Y.) Colllege	13-13 20-27 0-21 0-21 14-6 29-0 8-7	T L W L W	1942 (3-8/2 Coach: Ward S 19 a S 26 a O 3 h O 10 n	Nebraska [hc]	37- 6 0-64 7-21 0-33	W
0 9 a 0 16 h 0 23 a 0 30 h N 6 a N 13 a N 26 h	Creighton Kansas (hc) Oklahoma Arkansas Marquette Nebraska lowa State	12- 0 27- 0 15-12 16- 7 0-14	W W W	0 6 0 12 0 20 0 27 N 3 N 10 N 17 N 24	a a h a a h a h	Fort Hays State. Manhattan (N.Y.) Colllege Marquette Kansas [hc]. Tulsa Washburn Missouri Oklahoma lowa State	13-13 20-27 13- 0 0-21 14- 6 29- 0 8- 7	T L W L W W	1942 (3-8/2 Coach: Ward S 19 a S 26 a O 3 h O 10 n O 17 h	Nebraska [hc]	37- 6 0-64 7-21 0-33 2-46	W
0 9 a 0 16 h 0 23 a 0 30 h N 6 a N 13 a N 26 h	Creighton Kansas [hc] Oklahoma Arkansas Marquette Nebraska	12- 0 27- 0 15-12 16- 7 0-14	W W W	0 6 0 12 0 20 0 27 N 3 N 10 N 17	a a h a a h	Fort Hays State. Manhattan (N.Y.) Colllege	13-13 20-27 13- 0 0-21 14- 6 29- 0 8- 7	T L W L W	1942 (3-8/2 Coach: Ward S 19 a S 26 a O 3 h O 10 n	Nebraska [hc]	37- 6 0-64 7-21 0-33 2-46 7-19	W
0 9 a 0 16 h 0 23 a 0 30 h N 6 a N 13 a N 26 h 1927 (3-5/2 Coach: Cha S 24 h	Creighton Kansas [hc] Oklahoma Arkansas Marquette Nebraska lowa State 2-4 Missouri Valley Conference) rles Bachman Fort Hays State	12- 0 27- 0 15-12 16- 7 0-14 0- 3 2- 3	W W W U L L	0 6 0 12 0 20 0 27 N 3 N 10 N 17 N 24 N 29	a h a h a h a h	Fort Hays State. Manhattan (N.Y.) Colllege Marquette Kansas [hc] Tulsa Washburn Missouri Oklahoma lowa State Nebraska 1-2-2 Big 6)	13-13 20-27 13- 0 0-21 14- 6 29- 0 8- 7	T L W L W W	1942 (3-8/2 Coach: Ward S 19 a S 26 a O 3 h O 10 n O 17 h O 24 h O 3 a N 7 a	Nebraska [hc]	37- 6 	W
0 9 a 0 16 h 0 23 a 0 30 h N 6 a N 13 a N 26 h 1927 (3-5/2 Coach: Cha 0 1 a	Creighton. Kansas [hc]. Oklahoma. Arkansas. Marquette. Nebraska. lowa State. 2-4 Missouri Valley Conference) rles Bachman Fort Hays State.		W W W U L L	0 6 0 12 0 20 0 27 N 3 N 10 N 17 N 24 N 29	a h a h a h a Nes F	Fort Hays State	13-13 20-27 13-0 0-21 14-6 29-0 	T L W L W W	1942 (3-8/2 Coach: Ward S 19 a S 26 a O 3 h O 10 n O 17 h O 24 h O 3 a N 7 a N 14 a	Nebraska [hc]	37- 6 0-64 7-21 0-33 2-46 7-19 0-9 0-76 0-54	W L L L L L L L
0 9 a 0 16 h 0 23 a 0 30 a N 6 a N 13 a N 26 h 1927 (3-5/2 Coach: Cha S 24 h 0 1 a 0 27 a 0 22 h	Creighton Kansas (hc] Oklahoma Arkansas Marquette Nebraska lowa State 2-4 Missouri Valley Conference) rles Bachman Fort Hays State Missouri Kansas Oklahoma		W W W L L L	0 6 0 12 0 20 0 27 N 3 N 10 N 17 N 24 N 29 1935 (2: Coach: \S 27 0 5	a h a h a h a h	Fort Hays State Manhattan (N.Y.) Colllege Marquette Kansas [hc] Tulsa Washburn Missouri Oklahoma lowa State Nebraska 1-2-2 Big 6) Ty Duquesne Fort Hays State	13-13 20-27 13-0 0-21 14-6 29-0 8-7 20-0 19-7	T L W L W W W W	1942 (3-8/2 Coach: Ward S 19 a S 26 a O 3 h O 10 n O 17 h O 24 h O 3 a N 7 a N 14 a	Nebraska [hc]	37- 6 0-64 7-21 0-33 2-46 7-19 0-9 0-76 0-54	W
0 9 a 0 16 h 0 23 a 0 30 a N 13 a N 26 h 1927 (3-5/2 Coach: Cha S 24 h 0 1 a 0 27 a 0 27 a 0 27 a	Creighton Kansas [hc]		W W W L L	0 6 0 12 0 20 0 27 N 3 N 10 N 24 N 29 1935 (2: Coach: \S 27 0 5 0 11	a a h a h a h a h a h a h a h a a h a a h a a h a a a h a a a a h a a a a h a a a a h a	Fort Hays State. Manhattan (N.Y.) Colllege Marquette. Kansas [hc]. Tulsa Washburn. Missouri Oklahoma. lowa State. Nebraska. 1-2-2 Big 6) ry Duquesne. Fort Hays State. Marquette.	13-13 20-27 13-0 0-21 14-6 29-0 8-7 20-0 19-7	T L W L W W W W	1942 (3-8/2 Coach: Ward S 19 a S 26 a O 3 h O 10 n O 17 h O 24 h O 3 a N 7 a N 14 a N 21 h N 28 a	Nebraska [hc]	37- 6 0-64 7-21 0-33 2-46 7-19 0-9 0-76 0-54	W L L L L L L W
0 9 a 0 16 h 0 23 a 0 30 a N 6 a N 13 a N 26 h 1927 (3-5/2 Coach: Cha S 24 h 0 1 a 0 27 a 0 22 h	Creighton Kansas (hc] Oklahoma Arkansas Marquette Nebraska lowa State 2-4 Missouri Valley Conference) rles Bachman Fort Hays State Missouri Kansas Oklahoma lowa State Texas.		W W W L L L	0 6 0 12 0 20 0 27 N 3 N 10 N 17 N 24 N 29 1935 (2: Coach: \S 27 0 5	a h a h a h a -4-3/2 Wes F a h	Fort Hays State. Manhattan (N.Y.) Colllege Marquette Kansas [hc]. Tulsa Washburn Missouri Oklahoma lowa State Nebraska 1-2-2 Big 6) Try Duquesne Fort Hays State Marquette Nebraska [hc].	13-13 20-27 13-0 0-21 14-6 29-0 19-7 20-0 19-7	T L W L W W W W	1942 (3-8/2 Coach: Warc S 19 a S 26 a O 3 h O 10 n O 17 h O 24 h O 3 a N 7 a N 14 a N 21 h	Nebraska [hc]	37- 6 0-64 7-21 0-33 2-46 7-19 0-9 0-76 0-54	W L L L L L L W
0 9 a 0 16 h 0 23 a 0 30 h N 6 a N 13 a N 26 h 1927 (3-5/2 Coach: Cha S 24 h 0 12 a 0 27 a N 11 a	Creighton Kansas (hc] Oklahoma Arkansas Marquette Nebraska lowa State 2-4 Missouri Valley Conference) rles Bachman Fort Hays State Missouri Kansas Oklahoma lowa State Texas Nebraska [hc]		W W W L L L	0 6 0 12 0 20 0 27 N 3 N 10 N 17 N 24 N 29 1935 (2: Coach: S 27 0 5 0 11 0 19 0 26 N 2	a a h a h a h a h a h a h a h a h a h a	Fort Hays State. Manhattan (N.Y.) Colllege. Marquette. Kansas [hc]. Tulsa. Washburn. Missouri. Oklahoma. lowa State. Nebraska. 1-2-2 Big 6) ry Duquesne. Fort Hays State. Marquette. Nebraska [hc]. Kansas. Tulsa.	13-13 20-27 13-0 0-21 14-6 29-0 20-0 19-7 12-0 0-3 0-14 0-0 2-9 13-13	T L W L W W W W W W T L	1942 (3-8/2 Coach: Warc S 19 a S 26 a O 3 h O 10 n O 17 h O 24 h O 3 a N 7 a N 14 a N 21 h N 28 a	Nebraska [hc]	37- 6 	W L L L L L L W
0 9 a 0 16 h 0 23 a 0 30 n N 6 a N 13 a N 26 h 1927 (3-5/2 Coach: Cha S 24 h 0 1 a 0 27 a 0 27 a N 11 a N 19 h N 24 h	Creighton Kansas [hc] Oklahoma Arkansas Marquette Nebraska lowa State 2-4 Missouri Valley Conference) rles Bachman Fort Hays State Missouri Kansas Oklahoma lowa State Texas Nebraska [hc] Oklahoma State		W W W L L L	0 6 0 12 0 20 0 27 N 3 N 10 N 17 N 24 N 29 1935 (2: Coach: \) S 27 0 11 0 19 0 26 N 2 N 9	a a h a h a h a h a h a h a h a h a h a	Fort Hays State. Manhattan (N.Y.) Colllege. Manquette. Kansas [hc]. Tulsa. Washburn. Missouri. Oklahoma. lowa State. Nebraska. 1-2-2 Big 6) ry Duquesne. Fort Hays State. Marquette. Nebraska [hc]. Kansas. Tulsa. lowa State.	13-13 20-27 13-0 0-21 14-6 29-0 8-7 20-0 19-7 12-0 0-3 0-14 0-0 2-9 13-13 6-0	T L W L W W W W W W T L L T W	1942 (3-8/2 Coach: Ward S 19 a S 26 a O 3 h O 10 n O 17 h O 24 h O 3 a N 7 a N 14 a N 21 h N 21 h N 28 a 1943 (1-7/0 Coach: Ward O 2 h	Nebraska [hc]	37- 6 	W L L L L L W W
0 9 a 0 16 h 0 23 a 0 30 h N 6 a N 13 a N 26 h 1927 (3-5/2 Coach: Cha S 24 h 0 27 a 0 22 h 0 27 a 0 22 h 0 27 a N 11 a N 19 h N 24 h	Creighton Kansas [hc] Oklahoma Arkansas Marquette Nebraska lowa State 2-4 Missouri Valley Conference) rles Bachman Fort Hays State Missouri Kansas Oklahoma lowa State Texas Nebraska [hc] Oklahoma State		W W W L L L	0 6 0 12 0 20 0 27 N 3 N 10 N 17 N 24 N 29 1935 (2: Coach: S 27 0 5 0 11 0 19 0 26 N 2	a a h a h a h a h a h a h a h a h a h a	Fort Hays State. Manhattan (N.Y.) Colllege. Marquette. Kansas [hc]. Tulsa. Washburn. Missouri. Oklahoma. lowa State. Nebraska. 1-2-2 Big 6) ry Duquesne. Fort Hays State. Marquette. Nebraska [hc]. Kansas. Tulsa.	13-13 20-27 13-0 0-21 14-6 29-0 19-7 20-0 19-7 12-0 0-3 0-14 0-0 2-9 13-13 6-0 0-3	T L W L W W W W W W T L	1942 (3-8/2 Coach: Warc S 19 a S 26 a O 3 h O 10 n O 17 h O 24 h O 3 a N 7 a N 14 a N 21 h N 28 a 1943 (1-7/0 Coach: Warc O 2 h O 9 a O 16 h O 23 h	Nebraska [hc]	37- 6	W L L L L L W W
0 9 a a 0 16 h h 0 23 a h N 6 a a N 13 a a N 26 h h 1927 (3-5/2 Coach: Cha S 24 h 0 1 a 0 27 a 0 22 h 0 27 a N 11 a a N 19 h N 24 h 1928 (3-5/0 Coach: A/0 S 29 h	Creighton Kansas (hc] Oklahoma Arkansas Marquette Nebraska lowa State 2-4 Missouri Valley Conference) rles Bachman Fort Hays State Missouri Kansas Oklahoma lowa State Texas Nebraska (hc] Oklahoma State Oklahoma State Texas Nebraska [hc] Oklahoma State Oklahoma State Oklahoma State Obj Big 6) "Bo" McMillin Bethany		W W W L L L W L W W W W W W W W W W W W	0 6 0 12 0 20 0 27 N 3 N 10 N 17 N 24 N 29 1935 (2: Coach: \S 27 0 5 0 11 0 19 0 26 N 2 N 9 N 16 N 23	a a h a a h a h a -4-3/: Wes F a h a a h a a h a a h a a h a a h a a h a a h a a h a a h a a a h a a a a a h a a a a a h a	Fort Hays State. Manhattan (N.Y.) Colllege Marquette. Kansas [hc]. Tulsa. Washburn. Missouri Oklahoma. lowa State Nebraska. 1-2-2 Big 6) ry Duquesne. Fort Hays State. Marquette. Nebraska [hc]. Kansas Tulsa. Iowa State. Morquette. Morquette. Morquette. Nebraska [hc]. Kansas. Tulsa. Iowa State. Oklahoma. Missouri	13-13 20-27 13-0 0-21 14-6 29-0 19-7 20-0 19-7 12-0 0-3 0-14 0-0 2-9 13-13 6-0 0-3	T L W L W W W W W W W W W W L L T L T W L	1942 (3-8/2 Coach: Warc \$ 19 a \$ 26 a \$ 3 h \$ 0 10 n \$ 17 h \$ 0 24 h \$ 0 3 a \$ N 7 a \$ N 14 a \$ N 21 h \$ N 28 a 1943 (1-7/0 Coach: Warc \$ 0 9 a \$ 0 16 h \$ 0 23 h	Nebraska [hc]	37- 6 0-64 7-21 0-33 2-46 7-19 0-9 0-54 7- 6 19- 0	W L L L L L W W
0 9 a 0 16 h 0 23 a 0 30 a N 13 a N 26 h 1927 (3-5/2 Coach: Cha S 24 h 0 1 a 0 27 a 0 27 a N 11 a N 19 a N 19 a N 19 a O 27 b O 27 a N 11 a N 19 a N 19 a N 19 a O 27 a N 11 a N 19 a N 19 a O 27 a N 11 a N 19 a N 24 h	Creighton Kansas [hc] Oklahoma Arkansas Marquette Nebraska lowa State 2-4 Missouri Valley Conference) rles Bachman Fort Hays State Missouri Kansas Oklahoma lowa State Texas Nebraska [hc] Oklahoma State 0-5 Big 6) "Bo" McMillin Bethany Oklahoma State		W W U L L U W L U U U U U U U U U U U U	0 6 0 12 0 20 0 27 N 3 N 10 N 17 N 29 1935 (2: Coach: \\ 5 7 0 5 0 11 0 19 0 26 N 2 N 9 N 16 N 23	a a h a a h a a h a a h a a h a a a h a a a a h a a a a h a a a a h a a a a h a a a h a a a h a a a b a a b a a b a a b a a a b a a b a a b a a a b a	Fort Hays State. Manhattan (N.Y.) Colllege. Manhattan (N.Y.) Colllege. Marquette. Kansas [hc]. Tulsa. Washburn. Missouri. Oklahoma. lowa State. Nebraska. 1-2-2 Big 6) ry Duquesne. Fort Hays State. Marquette. Nebraska [hc]. Kansas. Tulsa. lowa State. Oklahoma. Missouri. 2-1-2 Big 6)	13-13 20-27 13-0 0-21 14-6 29-0 19-7 20-0 19-7 12-0 0-3 0-14 0-0 2-9 13-13 6-0 0-3	T L W L W W W W W W W W W W L L T L T W L	1942 (3-8/2 Coach: Ward S 19 a S 26 a O 3 h O 10 n O 17 h O 24 h O 3 a N 7 a N 14 a N 21 h N 28 a 1943 (1-7/0 Coach: Ward O 2 b O 9 a O 16 h O 23 h O 30 a N 6 h	Nebraska [hc]	37- 6 	W L L L L L W W
0 9 a a 0 16 h h 0 23 a a n 13 a n 26 h h 1927 (3-5/2 Coach: Cha S 24 h 0 27 a a 0 22 h 0 27 a n 11 a n 19 h n 24 h 1928 (3-5/(Coach: A.N. S 29 h 0 6 a a 0 13 h 0 20 h	Creighton Kansas (hc] Oklahoma Arkansas Marquette Nebraska lowa State 2-4 Missouri Valley Conference) rles Bachman Fort Hays State Missouri Kansas Oklahoma lowa State Texas Nebraska (hc] Oklahoma State 0-5 Big 6) "Bo" McMillin Bethany Oklahoma State Fort Hays State Fort Hays State Fort Hays State Fort Hays State Kansas (hc]		W W W L L L W W U W W W W W W W W W W W	0 6 0 12 0 20 0 27 N 3 N 10 N 17 N 24 N 29 1935 (2 Coach: \S 27 0 5 0 11 0 19 0 26 N 2 N 2 N 16 N 23	a a h a a h a a h a a h a a h a a h a a h a a a h a a h a a a h a a h a a h a a h a a h a a h b a a b h a a b	Fort Hays State. Manhattan (N.Y.) Colllege Marquette Kansas [hc]. Tulsa Washburn Missouri Oklahoma lowa State Nebraska 1-2-2 Big 6) Try Duquesne Fort Hays State Marquette Nebraska [hc] Kansas Tulsa Lowa State Marquette Nebraska [hc] Kansas Tulsa Lowa State Oklahoma Missouri 2-1-2 Big 6) Try Fort Hays State Try Fort Hays State	13-13 20-27 13-0 0-21 14-6 29-0 19-7 20-0 19-7 12-0 0-3 0-14 0-0 2-9 13-13 6-0 0-3 7-7	T L W L W W W W W W W W T L L T W L T T W L T T W L T T W L T T W L T T W W W W	1942 (3-8/2 Coach: Wark S 19 a S 26 a O 3 h O 10 n O 17 h O 24 h O 3 a N 7 a N 14 a N 21 h N 28 a 1943 (1-7/0 Coach: Wark Coach O 9 a O 16 h O 23 h O 30 a N 6 h	Nebraska [hc]	37- 6	W
0 9 a a 0 16 h h 0 23 a h N 6 a a N 13 a a N 26 h h 1927 (3-5/2 Coach: Cha S 24 h 0 1 a 0 27 a 0 22 h 0 27 a N 11 s h N 24 h 1928 (3-5/K Coach: A/K S 29 h 0 6 a a 0 13 h 0 20 h 0 27 a a N 19 b 1 1 1 1 1 1 1 1 1 1 1 1 1 1 1 1 1	Creighton Kansas (hc] Oklahoma Arkansas Marquette Nebraska lowa State 2-4 Missouri Valley Conference) rles Bachman Fort Hays State Missouri Kansas Oklahoma lowa State Texas Nebraska (hc] Oklahoma State "Bo" McMillin Bethany Oklahoma State Fort Hays State Fort Hays State Kansas (hc] Oklahoma State Fort Hays State Kansas (hc] Oklahoma State Fort Hays State Kansas (hc] Oklahoma		W W W L L L W W U W W W W W W W W W W W	0 6 0 12 0 20 0 27 N 3 N 10 N 17 N 24 N 29 1935 (2: Coach: 1 0 19 0 26 N 2 N 9 N 16 N 23 1936 (4: Coach: 1 S 2 S 2 S 2 S 3 S 3 S 3 S 4 S 5 S 6 S 6 S 6 S 6 S 7 S 7 S 7 S 7 S 7 S 7 S 7 S 7 S 7 S 7	a a h a a h a h a h a a h a a h a a a h a a a h a a a h a a a h a a a h a a a h a a a h a a a h a a a h a a a h a a a h a a a h a a a h a a a h a a a h a a a b h a a a a	Fort Hays State. Manhattan (N.Y.) Colllege Marquette Kansas [hc]. Tulsa Washburn Missouri Oklahoma lowa State Nebraska 1-2-2 Big 6) ry Duquesne Fort Hays State Marquette Mebraska [hc] Kansas Tulsa lowa State Oklahoma Missouri 2-1-2 Big 6) ry Fort Hays State Oklahoma Missouri 2-1-2 Big 6) ry Fort Hays State Oklahoma State Oklahoma State Oklahoma State Oklahoma State	13-13 20-27 13-0 0-21 14-6 29-0 19-7 12-0 0-3 0-14 0-0 0-3 -7-7	T L W L W W W W W W W W T L L T W L T W W W W	1942 (3-8/2 Coach: Warc S 19 a S 26 a	Nebraska [hc]	37- 6	W
0 9 a a 0 16 h h 0 23 a a n 13 a n 26 h h 1927 (3-5/2 Coach: Cha S 24 h 0 27 a a 0 22 h 0 27 a n 11 a n 19 h n 24 h 1928 (3-5/(Coach: A.N. S 29 h 0 6 a a 0 13 h 0 20 h	Creighton Kansas (hc] Oklahoma Arkansas Marquette Nebraska lowa State 2-4 Missouri Valley Conference) rles Bachman Fort Hays State Missouri Kansas Oklahoma lowa State Texas Nebraska (hc] Oklahoma State Be' McMillin Bethany Oklahoma State Fort Hays State Kansas (hc] Oklahoma State Fort Hays State Kansas (hc] Oklahoma McMillin Bethany Oklahoma State Fort Hays State Kansas (hc] Oklahoma		W W W L L L W W U W W W W W W W W W W W	0 6 0 12 0 20 0 27 N 3 N 10 N 17 N 24 N 29 1935 (2 Coach: \S 27 0 5 0 11 0 19 0 26 N 2 N 2 N 16 N 23	a a h a a h a a h a a h a a h a a h a a h a a a h a a h a a a h a a h a a h a a h a a h a a h b a a b h a a b	Fort Hays State. Manhattan (N.Y.) Colllege Marquette Kansas [hc]. Tulsa Washburn Missouri Oklahoma lowa State Nebraska 1-2-2 Big 6) Try Duquesne Fort Hays State Marquette Nebraska [hc] Kansas Tulsa Lowa State Marquette Nebraska [hc] Kansas Tulsa Lowa State Oklahoma Missouri 2-1-2 Big 6) Try Fort Hays State Try Fort Hays State	13-13 20-27 13-0 0-21 14-6 29-0 19-7 12-0 0-3 0-14 0-0 2-9 13-13 6-0 0-3 7-7	T L W L W W W W W W W W T L L T W L T T W L T T W L T T W L T T W L T T W W W W	1942 (3-8/2 Coach: Warro S 19 a S 26 a O 3 h O 10 m O 17 h O 24 h O 3 a N 7 a N 14 a N 21 h N 28 a N 21 h N 28 a N 21 h O 22 h O 9 a O 16 h O 23 h O 30 a N 6 h N 12 h	Nebraska [hc]	37- 6	W
0 9 a 0 16 h 0 23 a h N 6 a N 13 a N 26 h 1927 (3-5/2 Coach: Cha S 24 h 0 1 a 0 27 a 0 22 h 0 27 a N 11 a N 19 a N 19 4 h 1928 (3-5/0 Coach: A.N. Coach: A.N. Coach: A.N. Coach: A.N. O 20 h 0 20 h 0 27 a	Creighton Kansas (hc] Oklahoma Arkansas Marquette Nebraska lowa State 2-4 Missouri Valley Conference) rles Bachman Fort Hays State Missouri Kansas Oklahoma lowa State Texas Nebraska (hc] Oklahoma State "Bo" McMillin Bethany Oklahoma State Fort Hays State Kansas (hc] Oklahoma State Fort Hays State Kansas (hc] Oklahoma Missouri		W W W L L L W W U W W W W W W W W W W W	0 6 0 12 0 20 0 27 N 3 N 10 N 17 N 24 N 29 1935 (2: Coach: \S 27 0 5 0 11 0 19 0 26 N 2 N 9 N 16 N 23 1936 (4: Coach: \S 26 0 3 0 10 0 17 0 24	a a h a h a h a h a h a h a h a h a h a	Fort Hays State. Manhattan (N.Y.) Colllege Marquette Kansas [hc]. Tulsa Washburn. Missouri. Oklahoma. lowa State Nebraska. 1-2-2 Big 6) Ty Duquesne Fort Hays State Marquette Nebraska [hc] Kansas. Tulsa lowa State Nebraska [hc] Fort Hays State Missouri. 2-1-2 Big 6) Ty Fort Hays State Oklahoma Missouri. 2-1-14 Big 6) Ty Fort Hays State Oklahoma State Missouri. 2-1-15 Big 6) Ty Fort Hays State Missouri Missouri Missouri Marquette Marquette Kansas [hc]	13-13 20-27 13-0 0-21 14-6 29-0 19-7 12-0 0-3 0-14 0-0 2-9 13-13 6-0 0-3 7-7	T L W L W W W W W W W W T L W W W W W W	1942 (3-8/2 Coach: Warc S 19 a S 26 a O 3 h O 10 n O 17 h O 24 h O 3 a N 7 a N 14 a N 21 h N 28 a 1943 (1-7/0 Coach: Warc O 2 h O 9 a O 16 h O 23 h O 30 a N 6 h N 12 h N 20 a 1944 (2-5-2 Coach: Warc	Nebraska [hc]	37- 6	W L L L L L L W W W L L L L L L L T
0 9 a a 0 16 h h 0 23 a h N 6 a a N 13 a a N 26 h h 1927 (3-5/2 Coach: Cha S 24 h 0 1 a a 0 27 a a 0 22 h 0 27 a N 11 a N 24 h 1928 (3-5/K Coach: A/K S 29 h 0 6 a a 0 13 h 0 27 a N 10 h N 17 a N 29 a	Creighton Kansas (hc] Oklahoma Arkansas Marquette Nebraska lowa State 2-4 Missouri Valley Conference) riles Bachman Fort Hays State Missouri Kansas Oklahoma lowa State Texas Nebraska (hc) Oklahoma State 3-5 Big 6) "Bo" McMillin Bethany Oklahoma State Fort Hays State Fort Hays State Kansas Oklahoma State Oklahoma State Oklahoma State Oklahoma State Fort Hays State Kansas (hc) Oklahoma Missouri lowa State Nebraska		W W U L L W U W W U L L L L L L L L L L	0 6 0 12 0 20 0 27 N 3 N 10 N 17 N 24 N 29 1935 (2: Coach: \ 5 0 11 0 19 0 26 N 2 N 9 N 16 N 23 1936 (4: Coach: \ 5 0 3 0 10 0 10 0 10 0 10 0 10 0 10 0 10	a a h a a h a h a h a h a a a h a a a h a a a h a a a h a a a h a a a h a a h a a h a a h a h a h a h a h a a h a h a h a h a h a h a h a h a h a h a h a h	Fort Hays State. Manhattan (N.Y.) Colllege. Manhattan (N.Y.) Colllege. Marquette. Kansas [hc]. Tulsa. Washburn. Missouri. Oklahoma. lowa State. Nebraska. 1-2-2 Big 6) ry Duquesne. Fort Hays State. Marquette. Marquette. Nebraska [hc]. Kansas. Tulsa. lowa State. Oklahoma. Missouri. 2-1-2 Big 6) ry Fort Hays State. Oklahoma. Missouri. 2-1-2 Big 6) ry Fort Hays State. Oklahoma. Missouri. Missouri. Marquette. Marquette. Marquette. Marquette. Marquette. Marquette. Marquette. Marquette. Marquette. Marasas [hc]. Tulsa.	13-13 20-27 13-0 0-21 14-6 29-0 19-7 12-0 0-3 0-14 0-0 0-3 -7-7 13-0 31-0 7-7 -7-7 -7-7	T L W L W W W W W W W W T L W L T L T W W T L W L L T L T	1942 (3-8/2 Coach: Warc S 19 a S 26 a S 3 h S 24 b S 3 a S 4 b S 28 a S 28 b S 30 a S 6 b S 12 b S 30 a S 20 a S 30 a S 20 a S 30 b S 30 a S 30 b S 30 c S 30 b S 30 c S 3	Nebraska [hc]	37- 6	W L L L L L L L W W W L L L L L L L L T L
0 9 a a 0 16 h h 0 23 a h N 6 a a N 13 a a N 26 h h 1927 (3-5/2 Coach: Cha S 24 h 0 1 a a 0 27 a a 0 22 h 0 27 a a N 11 a 1928 (3-5/4 Coach: A.N. 1928 (3-5/4 A.N. 1928 (3-5/4 A.N. 1929 (3-5/5 A.N. 17 a N 29 a 1929 (3-5/5	Creighton Kansas (hc] Oklahoma Arkansas Marquette Nebraska lowa State 2-4 Missouri Valley Conference) riles Bachman Fort Hays State Missouri Kansas Oklahoma lowa State Texas Nebraska (hc) Oklahoma State 3-5 Big 6) "Bo" McMillin Bethany Oklahoma State Fort Hays State Fort Hays State Kansas Oklahoma State Oklahoma State Oklahoma State Oklahoma State Fort Hays State Kansas (hc) Oklahoma Missouri lowa State Nebraska		W W U L L W U W W U L L L L L L L L L L	0 6 0 12 0 20 0 27 N 3 N 10 N 17 N 24 N 29 1935 (2: Coach: \S 27 0 5 0 11 0 19 0 26 N 2 N 9 N 16 N 23 1936 (4: Coach: \S 26 0 3 0 10 0 17 0 24	a a h a h a h a h a h a h a h a h a h a	Fort Hays State. Manhattan (N.Y.) Colllege Marquette Kansas [hc]. Tulsa Washburn. Missouri. Oklahoma. lowa State Nebraska. 1-2-2 Big 6) Ty Duquesne Fort Hays State Marquette Nebraska [hc] Kansas. Tulsa lowa State Nebraska [hc] Fort Hays State Missouri. 2-1-2 Big 6) Ty Fort Hays State Oklahoma Missouri. 2-1-14 Big 6) Ty Fort Hays State Oklahoma State Missouri. 2-1-15 Big 6) Ty Fort Hays State Missouri Missouri Missouri Marquette Marquette Kansas [hc]	13-13 20-27 13-0 20-27 13-0 0-21 14-6 29-0 19-7 12-0 0-3 0-14 0-0 2-9 13-13 6-0 0-3 7-7 13-0 31-0 7-7 0-13 26-6 6-6	T L W L W W W W W W W W T L W W W W W W	1942 (3-8/2 Coach: Warc S 19 a S 26 a O 3 h O 10 n O 17 h O 24 h O 3 a N 7 a N 14 a N 21 h N 28 a 1943 (1-7/0 Coach: Warc O 2 h O 9 a O 16 h O 23 h O 30 a N 6 h N 12 h N 20 a 1944 (2-5-2 Coach: Warc	Nebraska [hc]	37- 6	W L L L L L L W W W L L L L L L L T
0 9 a a 0 16 h h 0 23 a a n 13 a n 26 h h 1927 (3-5/2 Coach: Cha S 24 h n 0 27 a a 0 22 h 0 27 a n 1928 (3-5/4 Coach: A.N. S 29 h 0 6 a n 11 a n 19 h n 24 h 1928 (3-5/4 Coach: A.N. S 29 h 0 6 a n 1 1 1 a n 1 1 2 1 2 1 2 1 2 1 2 1 2 1 2 1 2 1 2	Creighton Kansas (hc] Oklahoma Arkansas Marquette Nebraska lowa State 2-4 Missouri Valley Conference) rifes Bachman Fort Hays State Missouri Kansas Oklahoma lowa State Texas Nebraska (hc] Oklahoma State 0-5 Big 6) "Bo" McMillin Bethany Oklahoma State Fort Hays State Kansas (hc] Oklahoma Missouri State Fort Hays State Kansas (hc] Oklahoma Missouri Iowa State Nebraska Missouri Iowa State Nebraska Missouri Iowa State Nebraska		W W U L L W U W W U L L L L L L L L L L	0 6 0 12 0 20 0 27 N 3 N 10 N 17 N 24 N 29 1935 (2: Coach: \S 27 0 5 0 11 0 19 0 26 N 2 N 9 N 16 N 23 1936 (4: Coach: \S 26 O 3 0 10 0 17 0 24 0 17 0 24 0 18 0 19 0 19 0 19 0 19 0 19 0 19 0 19 0 19	a a h a a a h a h a h a a a h a a a a h a a a a h a a a a h a a a h a a a h a a a h a a h a a h a a a h a a a h a a a h a a a h a a a h a a a h a a a h a a a a h a a a a h a a a a h a a a a h a a a a h a a a a h a a a a h	Fort Hays State. Manhattan (N.Y.) Colllege. Manhattan (N.Y.) Colllege. Marquette. Kansas [hc]. Tulsa Washburn. Missouri Oklahoma. lowa State. Nebraska. 1-2-2 Big 6) Ty Duquesne. Fort Hays State. Marquette Nebraska [hc]. Kansas. Tulsa. lowa State. Oklahoma. Missouri 2-1-2 Big 6) Ty Fort Hays State. Oklahoma. Missouri 2-1-2 Big 6) Ty Fort Hays State. Marquette. Kansas. Tulsa. Usa. Usa. Usa. Usa. Usa. Usa. Usa. U	13-13 20-27 13-0 13-0 0-21 14-6 29-0 19-7 12-0 0-3 0-14 0-0 2-9 13-13 6-0 0-3 7-7 13-0 31-0 7-7 0-13 26-6 7-10 6-6 6-6	T L W L W W W W W W W W L L T T W L T L T	1942 (3-8/2 Coach: Warc S 19 a S 26 a O 3 h O 10 n O 17 h O 24 h O 3 a N 7 a N 14 a N 21 h N 28 a 1943 (1-7/0 Coach: Warc O 2 h O 9 a O 16 h O 23 h O 30 a N 6 h N 12 h N 20 a 1944 (2-5-2 Coach: Warc S 30 h O 7 h O 14 a O 28 h	Nebraska [hc]	37- 6	W L L L L L L L W W W L L L L L L L L L
0 9 a 0 16 h 0 23 a N 23 a N 6 a N 13 a N 26 h 1927 (3-5/2 Coach: Cha S 24 h 0 27 a 0 22 h 0 27 a 0 22 h N 11 a N 19 h N 24 h 1928 (3-5/0 Coach: A.N. S 29 h 0 6 27 a 0 13 h 0 20 h N 17 a N 29 a 1929 (3-5/3 Coach: A.N.	Creighton. Kansas (hc]. Oklahoma. Arkansas. Marquette. Nebraska. lowa State. 2-4 Missouri Valley Conference) riles Bachman Fort Hays State. Missouri Kansas. Oklahoma. lowa State Texas. Nebraska (hc). Oklahoma State. 0-5 Big 6) "Bo" McMillin Bethany. Oklahoma State. Fort Hays State. Kansas (hc). Oklahoma State. 3-2 Big 6) "Bo" McMillin Nebraska		W W W L L L L L L L L L L L L L L L L L	0 6 0 12 0 20 0 27 N 3 N 10 N 17 N 24 N 29 1935 (2: Coach: \sigma 27 0 5 0 11 0 19 0 26 N 2 N 9 N 16 N 23 1936 (4: Coach: \sigma 3 0 10 0 17 0 24 0 31 N 7 N 14	a a h a a h a h a a h a a h a a h a a a h a a a h a a a h a a a h a a a h a a h a a h a a h a a h a a h a a h a	Fort Hays State. Manhattan (N.Y.) Colllege Marquette. Kansas [hc]. Tulsa. Washburn. Missouri Oklahoma. lowa State. Nebraska. 1-2-2 Big 6) ry Duquesne. Fort Hays State. Marquette. Merraska [hc]. Kansas. Tulsa. lowa State. Oklahoma. Missouri 2-1-2 Big 6) ry Duquesne. Fort Hays State. Marquette. Merraska [hc]. Kansas. Tulsa. lowa State. Oklahoma. Missouri 2-1-2 Big 6) ry Fort Hays State. Oklahoma. Missouri Marquette. Kansas [hc]. Tulsa. Oklahoma State. Missouri Marquette. Kansas [hc]. Tulsa. Oklahoma. Oklahoma.	13-13 20-27 13-0 13-0 0-21 14-6 29-0 19-7 12-0 0-3 0-14 0-0 2-9 13-13 6-0 0-3 7-7 13-0 31-0 7-7 0-13 26-6 7-10 6-6 6-6	T L W L W W W W W W W W L L T L T W L T L T	1942 (3-8/2 Coach: Warro S 19 a S 26 a S 26 a S 3 h O 10 m O 17 h O 24 h O 3 a N 7 a S 19 A S 21 h N 28 a S 1943 (1-7/0 Coach: Warro O 2 h O 30 a N 6 h O 23 h O 30 a N 6 h N 12 h N 20 a S 30 h O 7 h O 7 h O 14 a O 21 a	Nebraska [hc]	37- 6	WLLLLLLWW WLLLLLL TLL
0 9 a 0 16 h 0 23 a N 23 a N 6 a N 13 a N 26 h 1927 (3-5/2 Coach: Cha S 24 h 0 27 a 0 22 h 0 27 a N 19 h N 24 h 1928 (3-5/4 Coach: A.N. S 29 h 0 20 h 0 27 a N 10 a N 10 a N 29 a 1929 (3-5/3 Coach: A.N. O 5 a 0 12 n 0 19 a 0 26 h	Creighton Kansas (hc] Oklahoma Arkansas Marquette Nebraska lowa State 2-4 Missouri Valley Conference) rifes Bachman Fort Hays State Missouri Kansas Oklahoma lowa State Texas Nebraska (hc] Oklahoma State 0-5 Big 6) "Bo" McMillin Bethany Oklahoma State Fort Hays State Kansas (hc] Oklahoma Missouri lowa State Fort Hays State Kansas (hc] Oklahoma Missouri lowa State Nebraska Missouri lowa State Nebraska Missouri lowa State Nebraska 3-2 Big 6) "Bo" McMillin Purdue Texas A&M (at Dallas) Kansas Oklahoma [hc]		W W W L L L L L L L L L L L L L L L L L	0 6 0 12 0 20 0 27 N 3 N 10 N 17 N 24 N 29 1935 (2: Coach: \s 27 0 5 0 11 0 19 0 26 N 2 N 9 0 26 N 2 N 2 N 16 N 23 1936 (4: Coach: \s 26 0 3 0 10 0 17 0 24 0 31 N 7 N 14 N 21	a a h a a h a h a a h a a a h a a a h a a a h a a a a h a a a a h a a a a h a a a h a a a h a a a h a a a h a a a h a a a h a a a h a a a h a a a h a a a h a a a h a a a h a a a a h a a a a h a a a a h a a a a h a a a a a h a a a a a h a a a a a h a a a a a h a	Fort Hays State. Manhattan (N.Y.) Colllege. Manhattan (N.Y.) Colllege. Marquette. Kansas [hc]. Tulsa. Washburn. Missouri. Oklahoma. lowa State. Nebraska. 1-2-2 Big 6) Ty Duquesne. Fort Hays State. Marquette. Nebraska [hc]. Kansas. Tulsa. lowa State Oklahoma. Missouri. 2-1-2 Big 6) Ty Fort Hays State. Marquette. Nebraska [hc]. Kansas. Tulsa. Oklahoma. Missouri. 2-1-2 Big 6) Ty Fort Hays State. Oklahoma State. Oklahoma State. Missouri. Marquette. Kansas [hc]. Tulsa. Oklahoma State. Missouri. Marquette. Kansas [hc]. Tulsa. Oklahoma. lowa State. Nebraska (13). 4 Big 6) Ty	13-13 20-27 13-0 0-21 14-6 29-0 19-7 12-0 0-3 0-14 0-0 2-9 13-13 6-0 0-3 7-7 13-0 31-0 7-7 0-13 26-6 47-7 0-40	T L W L W W W W W W W W W L L T L T W L T L W L T L W L T W	1942 (3-8/2 Coach: Warrc S 19 a S 26 a O 3 h O 10 n O 17 h O 24 h O 3 a N 7 a N 14 a N 21 h N 28 a 1943 (1-7/0 Coach: Warrc O 2 h O 30 a N 6 h N 12 h N 20 a 1944 (2-5-2 Coach: Warrc S 30 h O 7 h O 14 a O 21 a O 28 h N 4 a N 11 h N 18 h	Nebraska [hc]	37- 6	WLLLLLLWW WLLLLLLL TLLLWWT
0 9 a 0 16 h 0 23 a N 23 a N 6 a N 13 a N 26 h 1927 (3-5/2 Coach: Cha S 24 h 0 27 a 0 22 h 0 27 a N 11 a N 19 h N 24 h 1928 (3-5/4 Coach: A.N. S 29 h 0 27 a N 10 h N 17 a N 10 h N 17 a N 29 a 1929 (3-5/3 Coach: A.N. Coach: A.N. S 29 h 0 27 a 0 13 h 0 27 a 0 12 n 0 19 a	Creighton. Kansas (hc]. Oklahoma. Arkansas. Marquette. Nebraska. lowa State. 2-4 Missouri Valley Conference) rifes Bachman Fort Hays State. Missouri Kansas. Oklahoma lowa State. Texas. Nebraska (hc]. Oklahoma State. 0-5 Big 6) "Bo" McMillin Bethany. Oklahoma State. Fort Hays State. Kansas (hc]. Oklahoma Missouri lowa State. For Hays State. Kansas (hc]. Oklahoma State. For Hays State. Kansas (hc]. Oklahoma Missouri lowa State Nebraska. 3-2 Big 6) "Bo" McMillin Purdue. Texas A&M (at Dallas) Kansas. Oklahoma [hc]. Missouri		W W U L L L L L L W U W W W W W W W W W	0 6 0 12 0 20 0 27 N 3 N 10 N 17 N 24 N 29 1935 (2: Coach: \s 27 0 5 0 11 0 19 0 26 N 2 N 9 0 26 N 2 N 9 0 31 N 14 N 21 1937 (4: Coach: \s 21	a a h a a h a a h a a h a a h a a a h a a a h a a a h a a a h a a a h a a a h a a b h a a b h a a b h a b w	Fort Hays State. Manhattan (N.Y.) Colllege. Manhattan (N.Y.) Colllege. Marquette. Kansas [hc]. Tulsa. Washburn. Missouri. Oklahoma. lowa State. Nebraska. 1-2-2 Big 6) Ty Duquesne. Fort Hays State. Marquette. Nebraska [hc]. Kansas. Tulsa. lowa State. Oklahoma. Missouri. 2-1-2 Big 6) Ty Fort Hays State. Oklahoma. Missouri. 2-1-12 Big 6) Ty Fort Hays State. Oklahoma State. Missouri. 2-1-12 Big 6) Ty Fort Hays State. Oklahoma State. Missouri. Marquette. Kansas [hc]. Tulsa. Oklahoma lowa State. Nebraska (13). 4 Big 6) Ty Boston College.	13-13 20-27 13-0 0-21 14-6 29-0 19-7 19-7 12-0 0-3 0-14 0-0 2-9 13-13 6-0 0-3 7-7 13-0 31-0 31-0 31-0 31-0 40 7-10 6-6-6 47-7 0-40	T L W L W W W W W W W W W L L T L T W L T W L T L T	1942 (3-8/2 Coach: Warc S 19 a S 26 a O 3 h O 10 n O 17 h O 24 h O 3 a N 7 a N 14 a N 21 h N 28 a 1943 (1-7/0 Coach: Warc O 2 h O 9 a O 16 h O 23 h O 30 a N 6 h N 12 h N 20 a 1944 (2-5-2 Coach: Warc S 30 h O 7 h O 14 a O 21 a O 28 h N 4 a N 11 h	Nebraska [hc]	37- 6	W L L L L L L L W W W L L L L L L L L W W
0 9 a 0 16 h 0 23 a N 23 a N 6 a N 13 a N 26 h 1927 (3-5/2 Coach: Cha S 24 h 0 27 a 0 22 h 0 27 a N 19 h N 24 h 1928 (3-5/4 Coach: A.N. S 29 h 0 20 h 0 27 a N 10 a N 10 a N 29 a 1929 (3-5/3 Coach: A.N. O 5 a 0 12 n 0 19 a 0 26 h	Creighton. Kansas (hc]. Oklahoma. Arkansas. Marquette. Nebraska. Iowa State. 2-4 Missouri Valley Conference) riles Bachman Fort Hays State. Missouri Kansas. Oklahoma. Iowa State. Texas Nebraska (hc). Oklahoma State. 0-5 Big 6) "Bo" McMillin Bethany. Oklahoma State. Fort Hays State. Kansas (hc). Oklahoma Missouri Iowa State. 3-2 Big 6) "Bo" McMillin Purdue. Texas A&M (at Dallas) Kansas. Oklahoma [hc]. Missouri Iowa State.		W W W L L L L L L L L L L L L L L L L L	0 6 0 12 0 20 0 27 N 3 N 10 N 17 N 24 N 29 1935 (2: Coach: \s 27 0 5 0 11 0 19 0 26 N 2 N 9 0 26 N 2 N 2 N 16 N 23 1936 (4: Coach: \s 26 0 3 0 10 0 17 0 24 0 31 N 7 N 14 N 21	a a h a a h a h a a h a a a h a a a h a a a h a a a a h a a a a h a a a a h a a a h a a a h a a a h a a a h a a a h a a a h a a a h a a a h a a a h a a a h a a a h a a a h a a a a h a a a a h a a a a h a a a a h a a a a a h a a a a a h a a a a a h a a a a a h a	Fort Hays State. Manhattan (N.Y.) Colllege. Manhattan (N.Y.) Colllege. Marquette. Kansas [hc]. Tulsa. Washburn. Missouri. Oklahoma. lowa State. Nebraska. 1-2-2 Big 6) Ty Duquesne. Fort Hays State. Marquette. Nebraska [hc]. Kansas. Tulsa. lowa State Oklahoma. Missouri. 2-1-2 Big 6) Ty Fort Hays State. Marquette. Nebraska [hc]. Kansas. Tulsa. Oklahoma. Missouri. 2-1-2 Big 6) Ty Fort Hays State. Oklahoma State. Oklahoma State. Missouri. Marquette. Kansas [hc]. Tulsa. Oklahoma State. Missouri. Marquette. Kansas [hc]. Tulsa. Oklahoma. lowa State. Nebraska (13). 4 Big 6) Ty	13-13 20-27 13-0 0-21 14-6 29-0 19-7 12-0 0-3 0-14 0-0 2-9 13-13 6-0 0-3 7-7 13-0 31-0 7-7 0-13 26-6 7-10 6-6 47-7 0-40	T L W L W W W W W W W W W L L T L T W L T L W L T L W L T W	1942 (3-8/2 Coach: Warrc S 19 a S 26 a O 3 h O 10 n O 17 h O 24 h O 3 a N 7 a N 14 a N 21 h N 28 a 1943 (1-7/0 Coach: Warrc O 2 h O 30 a N 6 h N 12 h N 20 a 1944 (2-5-2 Coach: Warrc S 30 h O 7 h O 14 a O 21 a O 28 h N 4 a N 11 h N 18 h	Nebraska [hc]	37- 6	WLLLLLLWW WLLLLLLL TLLLWWT
0 9 a 0 16 h 0 23 a h N 6 a a N 13 a a N 26 h 1927 (3-5/2 Coach: Cha S 24 h 0 1 a 0 27 a 0 22 h 0 27 a N 11 a N 24 h 1928 (3-5/3 Coach: A/N. S 29 h 0 6 a a 0 13 h N 24 a N 19 a N 19 a N 19 a N 29 a 1929 (3-5/3 Coach: A.N. 0 5 a 0 12 m 0 19 a 0 26 h N 2 a N 9 h	Creighton. Kansas (hc]. Oklahoma. Arkansas. Marquette. Nebraska. lowa State. 2-4 Missouri Valley Conference) rles Bachman Fort Hays State. Missouri Kansas. Oklahoma. lowa State. Texas Nebraska (hc). Oklahoma State. 0-5 Big 6) "Bo" McMillin Bethany. Oklahoma State. Fort Hays State. Kansas (hc). Oklahoma State. 8-7 Hays State. Kansas (hc). Oklahoma State. For Hays State. 7-7 Hays State. 8-8 Massas (hc). Oklahoma Missouri Lowa State. Nebraska 3-2 Big 6) "Bo" McMillin Purdue. Texas A&M (at Dallas). Kansas. Oklahoma [hc]. Missouri Lowa State. Nissouri Lowa State. Nassas. Oklahoma [hc]. Missouri Lowa State. Nissouri Lowa State. Lowa State. Nassas. Oklahoma [hc]. Missouri Lowa State.		W W W L L L L W L L L W W W W W W W W W	0 6 0 12 0 20 0 27 N 3 N 10 N 17 N 24 N 29 1935 (2: Coach: \s 27 0 5 0 11 0 19 0 26 N 2 N 9 0 26 N 2 N 2 N 2 N 2 N 16 N 23 1936 (4- Coach: \s 26 0 3 0 10 0 17 0 24 0 31 N 7 N 14 N 21	a a h a a h a a h a a a h a a a h a a a h a a a h a a a h a a a h a a a h a a a h a a a h a a a h a a a h a a a h a a a a a h a a a a a h a a a a a h a a a a a h a a a a a h a a a a a h a a a a a h a a a a a h a a a a a h a a a a a a a h a a a a a a h a	Fort Hays State. Manhattan (N.Y.) Colllege. Marquette. Kansas [hc]. Tulsa. Washburn. Missouri. Oklahoma. lowa State. Nebraska. 1-2-2 Big 6) Try Duquesne. Fort Hays State. Marquette. Nebraska [hc]. Kansas. Tulsa. Iowa State. Oklahoma. Missouri. 2-1-2 Big 6) Try Fort Hays State. Marquette. Nebraska [hc]. Kansas. Tulsa. Oklahoma. Missouri. 2-1-2 Big 6) Try Fort Hays State. Oklahoma. Missouri. 4-1-2 Big 6) Try Fort Hays State. Oklahoma State. Nebraska (13). 4-1-2 Big 6) Try Boston College. Missouri. Marquette. Creighton.	13-13 20-27 13-0 13-0 0-21 14-6 29-0 19-7 20-0 19-7 12-0 0-3 0-14 0-0 2-9 13-13 6-0 0-3 7-7 13-0 31-0 7-7 0-13 26-6 47-7 0-40 7-21 7-14 13-0 13-0 7-7 13-0	T L W L W W W W W W W W W W L L T L T L	1942 (3-8/2 Coach: Warre S 19 a S 26 a O 3 h O 10 n O 17 h O 24 h O 3 a N 7 a N 14 a N 21 h N 28 a 1943 (1-7/0 Coach: Warre O 2 h O 30 a N 6 h O 23 h O 30 a N 6 h N 12 h N 20 a 1944 (2-5-2 Coach: Warre S 30 h O 7 h O 14 a O 21 a O 28 h N 4 a O 21 a O 28 h N 4 a N 11 h N 18 h N 25 a	Nebraska [hc]	37-6	WLLLLLLWW WLLLLLLL TLLLWWTL
0 9 a 0 16 h 0 23 a N 23 a N 6 a N 13 a N 26 h 1927 (3-5/2 Coach: Cha S 24 h 0 27 a 0 22 h 0 27 a N 11 a N 19 h N 24 h 1928 (3-5/4 Coach: A.N. S 29 h 0 27 a N 10 h N 17 a N 10 h N 17 a N 29 a 1929 (3-5/3 Coach: A.N. Coach: A.N. O 12 n 0 19 a 0 26 h 0 12 n 0 19 a 0 26 h 0 27 a 0 21 a 0 12 n 0 19 a 0 26 h 0 27 a 0 12 n 0 19 a 0 26 h 0 27 a 0 12 n 0 19 a 0 26 h 0 27 a 0 12 n 0 19 a 0 26 h 0 27 a 0 12 n 0 19 a 0 26 h 0 27 a 0 12 n 0 19 a 0 26 h 0 27 a	Creighton Kansas (hc] Oklahoma Arkansas Marquette Nebraska lowa State 2-4 Missouri Valley Conference) rifes Bachman Fort Hays State Missouri Kansas Oklahoma lowa State Texas Nebraska (hc] Oklahoma State 0-5 Big 6) "Bo" McMillin Bethany Oklahoma State Fort Hays State Kansas (hc] Oklahoma Missouri lowa State For Hays State Kansas (hc] Oklahoma Missouri lowa State Nebraska Missouri lowa State Nebraska 3-2 Big 6) "Bo" McMillin Purdue Texas A&M (at Dallas) Kansas Oklahoma [hc] Missouri lowa State Nebraska Missouri lowa State Nebraska Missouri lowa State Nebraska		W W W L L L W L L L W L W W L L L L W L L L L W L L L L W L L L W W M L L L L	0 6 0 12 0 20 0 27 N 3 N 10 N 17 N 24 N 29 1935 (2: Coach: \s 27 0 5 0 11 0 19 0 26 N 2 N 9 0 26 N 2 N 9 0 31 N 17 0 24 0 31 N 7 N 14 N 21 1937 (4: Coach: \s 20 0 2 0 3 0 3 0 10 0 2 0 3 0 10 0 2 0 3 0 3 0 10 0 2 0 3 0 3 0 10 0 2 0 3 0 3 0 3 0 3 0 3 0 3 0 3 0 3 0 3 0 3	a a h a a h a a h a a a h a a a h a a a h a a a h a a a h a a a h a a a h a a a h a a a h a a h a a h a a h a h a a h a h a a h a	Fort Hays State. Manhattan (N.Y.) Colllege. Marquette. Kansas [hc]. Tulsa. Washburn. Missouri. Oklahoma. lowa State. Nebraska. 1-2-2 Big 6) Ty Duquesne. Fort Hays State. Marquette. Nebraska [hc]. Kansas. Tulsa. lowa State. Oklahoma. Missouri. 2-1-2 Big 6) Ty Fort Hays State. Oklahoma. Missouri. 2-1-2 Big 6) Ty Fort Hays State. Oklahoma. Missouri. 2-1-12 Big 6) Ty Fort Hays State. Oklahoma State. Oklahoma State. Oklahoma State. Missouri. Marquette. Kansas [hc]. Tulsa. Oklahoma. lowa State. Nebraska (13). 4 Big 6) Ty Boston College. Missouri Marquette. Creighton. Oklahoma [hc].	13-13 20-27 13-0 0-21 14-6 29-0 19-7 20-0 19-7 12-0 0-3 0-3 0-14 0-0 2-9 13-13 6-0 0-3 7-7 0-13 26-6 7-10 6-6 47-7 0-40 7-21 7-14 13-0 15-7 0-19	T L W L W W W W W W W W W L L T L T W L T W L T L W W L L L L	1942 (3-8/2 Coach: Warc S 19 a S 26 a O 3 h O 10 n O 17 h O 24 h O 3 a N 7 a N 14 a N 21 h N 28 a 1943 (1-7/0 Coach: Warc O 2 h O 30 a O 16 h O 23 h O 30 a O 16 h N 12 h N 20 a 1944 (2-5-2 Coach: Warc S 30 h O 7 h O 14 a O 28 h N 4 a N 11 h N 18 h N 12 h N 18 h N 12 h N 18 h N 12 h N 18 h N 25 a	Nebraska [hc]	37- 6	WLLLLLLWW WLLLLLLL TLLLLWWTL W
0 9 a a 0 16 h h 0 23 a a n 13 a n 26 h h 1927 (3-5/2 Coach: Cha S 24 h 0 1 a 0 27 a n 1928 (3-5/4 Coach: A.N. S 29 h 0 27 a n 10 24 h 1928 (3-5/4 Coach: A.N. S 29 h 0 27 a n 10 10 10 h n 17 a n 129 a 1929 (3-5/3 Coach: A.N. Coach: A.N. O 27 a n 10 h n 17 a n 129 a 1929 (3-5/3 Coach: A.N. O 27 a n 10 h n 17 a n 129 a 1929 (3-5/3 Coach: A.N. O 27 a n 10 h n 17 a n 1929 a 1929 (3-5/3 Coach: A.N. O 27 a n 1929 a 1929 (3-5/3 Coach: A.N. O 27 a n 1929 a 1929 (3-5/3 Coach: A.N. O 28 a 1930 (5-3/3 h 1) 28 a	Creighton Kansas (hc] Oklahoma Arkansas Marquette Nebraska lowa State 2-4 Missouri Valley Conference) rifes Bachman Fort Hays State Missouri Kansas Oklahoma lowa State Texas Nebraska (hc] Oklahoma State 0-5 Big 6) "Bo" McMillin Bethany Oklahoma State Fort Hays State Kansas (hc] Oklahoma Missouri lowa State For Hays State Kansas (hc] Oklahoma Missouri lowa State Nebraska Missouri lowa State Nebraska 3-2 Big 6) "Bo" McMillin Purdue Texas A&M (at Dallas) Kansas Oklahoma [hc] Missouri lowa State Nebraska Missouri lowa State Nebraska Missouri lowa State Nebraska		W W W L L L W L L L W L W W L L L L W L L L L W L L L L W L L L W W M L L L L	0 6 0 12 0 20 0 27 N 3 N 10 N 17 N 24 N 29 1935 (2: Coach: \s 27 0 5 0 11 0 19 0 26 N 2 N 9 0 26 N 2 N 2 N 2 N 2 N 16 N 23 1936 (4- Coach: \s 26 0 3 0 10 0 17 0 24 0 31 N 7 N 14 N 21	a a h a a h a a h a a a h a a a h a a a h a a a h a a a h a a a h a a a h a a a h a a a h a a a h a a a h a a a h a a a a a h a a a a a h a a a a a h a a a a a h a a a a a h a a a a a h a a a a a h a a a a a h a a a a a h a a a a a a a h a a a a a a h a	Fort Hays State. Manhattan (N.Y.) Colllege. Marquette. Kansas [hc]. Tulsa. Washburn. Missouri. Oklahoma. lowa State. Nebraska. 1-2-2 Big 6) Try Duquesne. Fort Hays State. Marquette. Nebraska [hc]. Kansas. Tulsa. Iowa State. Oklahoma. Missouri. 2-1-2 Big 6) Try Fort Hays State. Marquette. Nebraska [hc]. Kansas. Tulsa. Oklahoma. Missouri. 2-1-2 Big 6) Try Fort Hays State. Oklahoma. Missouri. 4-1-2 Big 6) Try Fort Hays State. Oklahoma State. Nebraska (13). 4-1-2 Big 6) Try Boston College. Missouri. Marquette. Creighton.	13-13 20-27 13-0 0-21 14-6 29-0 14-6 29-0 19-7 12-0 0-3 0-14 0-0 2-9 13-13 6-0 0-3 7-7 13-0 31-0 7-7 0-13 26-6 7-10 6-6 6-7 0-40 7-21 7-14 13-0 0-19 20-7	T L W L W W W W W W W W W W L L T L T L	1942 (3-8/2 Coach: Warre S 19 a S 26 a O 3 h O 10 n O 17 h O 24 h O 3 a N 7 a N 14 a N 21 h N 28 a 1943 (1-7/0 Coach: Warre O 2 h O 30 a O 16 h O 23 h O 30 a N 6 h N 12 h N 20 a 1944 (2-5-2 Coach: Warre S 30 h O 7 h O 14 a O 21 a O 28 h N 4 a N 11 h N 18 h N 12 h N 18 h N 12 h N 18 h N 12 a	Nebraska [hc]	37- 6	WLLLLLLWW WLLLLLLL TLLLWWTL
0 9 a 0 16 h 0 23 a N 23 a N 6 a N 13 a N 26 h 1927 (3-5/2 Coach: Cha S 24 h 0 27 a 0 22 h 0 27 a N 11 a N 19 h N 24 h 1928 (3-5/4 Coach: A.N. S 29 h 0 27 a N 10 13 a N 19 h N 24 h 1928 (3-5/4 Coach: A.N. Coach: A.N. O 5 a 0 12 n 0 19 a N 20 a N 20 a 1929 (3-5/3 Coach: A.N. O 5 a 0 12 n 0 19 a N 20 a N 20 a 1930 (5-3/3 Coach: A.N. O 4 h	Creighton Kansas (hc] Oklahoma Arkansas Marquette Nebraska lowa State 2-4 Missouri Valley Conference) rifes Bachman Fort Hays State Missouri Kansas Oklahoma lowa State Texas Nebraska (hc] Oklahoma State 0-5 Big 6) "Bo" McMillin Bethany Oklahoma State Fort Hays State Kansas (hc] Oklahoma Missouri lowa State Fort Hays State Kansas (hc] Oklahoma Missouri lowa State Nebraska Missouri lowa State Nebraska 3-2 Big 6) "Bo" McMillin Purdue Texas A&M (at Dallas) Kansas Oklahoma [hc] Missouri lowa State Nebraska Marquette 3-2 Big 6) "Bo" McMillin		W W W L L L L W L L L L W L W W W L L L L L W L W W W L L L L W W W W L L L L W W W W L L L L W W W W L L L L W W W W L L L W	0 6 0 12 0 20 0 27 N 3 N 10 N 17 N 24 N 29 1935 (2: Coach: \s 27 0 5 0 11 0 19 0 26 N 2 N 9 0 26 N 2 N 2 N 16 N 23 1936 (4- Coach: \s 26 0 3 0 10 0 17 0 24 0 31 N 7 N 14 N 21 1937 (4- Coach: \s 26 0 3 0 10 0 17 0 24 0 31 0 31 0 31 0 31 0 31 0 31 0 31 0 31	a a h a a h a a h a a h a a a h a a a h a a a h a a a h a a a h a a a h a a h a a h a a h a a a h a a h a a a h a a h a a a h a a h a a a a h a a h a a a h a a h a a a a h a a a h a a a h a a a a h a a a a h a a a a h a a a a h a a a a h a a a a h a a a a h a a a a h a	Fort Hays State. Manhattan (N.Y.) Colllege. Mansas [hc]. Tulsa. Washburn. Missouri. Oklahoma. lowa State. Nebraska. 1-2-2 Big 6) Ty Duquesne. Fort Hays State. Marquette. Nebraska [hc]. Kansas. Tulsa. lowa State Oklahoma. Missouri. 2-1-2 Big 6) Ty Fort Hays State. Nebraska [hc]. Kansas. Tulsa. Oklahoma. Missouri. 2-1-2 Big 6) Ty Fort Hays State. Oklahoma. Missouri. 4-1-2 Big 6) Ty Fort Hays State. Oklahoma State. Oklahoma State. Nebraska (13). 4-1-2 Big 6) Ty Fort Hays State. Oklahoma State. Missouri. Marquette. Kansas [hc]. Tulsa. Oklahoma. Iowa State. Nebraska (13). 4-1-2 Big 6) Ty Boston College. Missouri. Marquette. Creighton. Oklahoma [hc]. Washburn. Kansas. Iowa State.	13-13 20-27 13-0 -0-21 14-6 -29-0 -19-7 -19-7 -19-7 -12-0 -0-3 -0-14 -0-0 -2-9 -13-13 -6-0 -0-3 -7-7 -13-0 -13-0 -13-0 -7-7 -14 -13-0 -7-10 -7-14 -7-14 -7-14 -7-14 -7-17 -7-19 -7-13	T L W L W W W W W W W W W W L L T L T W L T L T	1942 (3-8/2 Coach: Warr S 19 a S 26 a O 3 h O 10 n O 17 h O 24 h O 3 a N 7 a N 14 a N 21 h N 28 a 1943 (1-7/0 Coach: Warc O 2 h O 30 a N 6 h N 12 h N 20 a 1944 (2-5-2 Coach: Warc S 30 h O 7 h O 14 a O 28 h N 4 a N 11 h N 18 h N 25 a 1945 (1-7/0 Coach: Lud S 29 h O 6 h O 13 a O 20 h	Nebraska [hc]	37-6	WLLLLLLWW WLLLLLLL TLLLLWWTL W
0 9 a 0 16 h 0 23 a N 23 a N 6 a N 13 a N 26 h 1927 (3-5/2 Coach: Cha S 24 h 0 27 a 0 22 h 0 27 a 0 22 h 0 27 a 0 22 h 0 27 a 0 24 h N 11 a N 19 h N 24 h 1928 (3-5/0 Coach: A.N. S 29 h 0 27 a 0 13 h 0 20 h 0 27 a 1929 (3-5/3 Coach: A.N. S 29 h 0 26 h N 17 a N 19 a 1929 (3-5/3 Coach: A.N. O 5 a O 12 n O 19 a O 19 a O 26 h N 2 a N 9 h N 2 a N 9 h N 2 a N 9 a	Creighton Kansas (hc] Oklahoma Arkansas Marquette Nebraska lowa State 2-4 Missouri Valley Conference) rifes Bachman Fort Hays State Missouri Kansas Oklahoma lowa State Texas Nebraska (hc] Oklahoma State 0-5 Big 6) "Bo" McMillin Bethany Oklahoma State Fort Hays State Kansas (hc] Oklahoma Missouri Oklahoma Missouri Iowa State Nebraska Marguette Nebraska 3-2 Big 6) "Bo" McMillin Purdue Texas A&M (at Dallas) Kansas Oklahoma [hc] Missouri Iowa State Nebraska Marquette 3-2 Big 6) "Bo" McMillin Missouri Iowa State Nebraska Marquette Nebraska Marquette 3-2 Big 6) "Bo" McMillin Missouri Iowa State Nebraska Marquette 3-2 Big 6) "Bo" McMillin Missouri Iowa State Nebraska Marquette		W W W L L L W L L L L W L L L L L L L L	0 6 0 12 0 20 0 27 N 3 N 10 N 17 N 24 N 29 1935 (2 Coach: \s 27 0 5 0 11 0 19 0 26 N 2 N 9 N 16 N 23 1936 (4 Coach: \s 26 0 3 0 10 0 17 0 24 0 31 N 17 N 21 1937 (4 Coach: \s 2 0 2 0 16 0 2 0 3 0 16 0 2 0 3 0 16 0 2 0 2 0 16 0 2 0 16 0 2 0 16 0 2 0 2 0 3 0 16 0 2 0 2 0 3 0 16 0 2 0 3 0 16 0 2 0 3 0 16 0 2 0 3 0 3 0 4 0 5 0 6 0 6 0 7 0 7 0 8 0 7 0 8 0 8 0 8 0 8 0 8 0 8 0 8 0 8 0 8 0 8	a a h a a h a a h a a a h a a a h a a a a h a a a a h a a a h a a a h a a a h a a a a h a a a a h a a a a h a a a a a h a	Fort Hays State. Manhattan (N.Y.) Colllege. Manhattan (N.Y.) Colllege. Marquette. Kansas [hc]. Tulsa. Washburn. Missouri. Oklahoma. lowa State. Nebraska. 1-2-2 Big 6) Ty Duquesne. Fort Hays State. Marquette Nebraska [hc]. Kansas. Tulsa. lowa State. Oklahoma. Missouri. 2-1-2 Big 6) Ty Fort Hays State. Marquette Nebraska [hc]. Kansas. Tulsa lowa State. Oklahoma. Missouri. 4-1-2 Big 6) Ty Fort Hays State. Oklahoma State. Missouri. Marquette. Kansas [hc]. Tulsa Oklahoma lowa State. Nebraska (13). 4-1-2 Big 6) Ty Boston College. Missouri. Marquette. Creighton. Oklahoma [hc]. Washburn. Kansas.	13-13 20-27 13-0 -0-21 14-6 -29-0 -19-7 -19-7 -19-7 -12-0 -0-3 -0-14 -0-0 -2-9 -13-13 -6-0 -0-3 -7-7 -13-0 -13-0 -13-0 -7-7 -14 -13-0 -7-10 -7-14 -7-14 -7-14 -7-14 -7-17 -7-19 -7-13	T L W L W W W W W W W W W L T L T L T W L T L T	1942 (3-8/2 Coach: Warre S 19 a S 26 a O 3 h O 10 n O 17 h O 24 h O 3 a N 7 a N 14 a N 21 h N 28 a 1943 (1-7/0 Coach: Warre O 2 h O 30 a O 16 h O 23 h O 30 a N 6 h N 12 h N 20 a 1944 (2-5-2 Coach: Warre S 30 h O 7 h O 14 a O 21 a O 28 h N 4 a N 11 h N 18 h N 12 h N 18 h N 12 h N 18 h N 12 a	Nebraska [hc]	37-6	WLLLLLLWW WLLLLLLL TLLLLWWTL W

N 10 N 17		Nebraska [hc]Kansas				(6-3-1/ 1: Bill M	4-2 Big 7)			1960 (1-9) Coach: Do			
,					S 19		Drake	50- 0	W		h South Dakota State	20- 6	W
1946 (0-	-9/0-5	Big 6)			S 26	a a	Colorado State	13-14	L	S 24 I			L
Coach: I			فالكر يكي		0 3	h	Nebraska		W	0 1 ;			L
S 28	а	Hardin-Simmons		L	0 10		lowa State		W	0 8			L
0 5	a	Nebraska		L	0 17		Colorado		W	0 15 I 0 22 :			L
0 12 0 19		Missouri Oklahoma (13)		L	0 24		Wichita Oklahoma (9) [hc]		W L	0 22 a 0 29 a			L
N 2		lowa State		i i	N 7	a	Kansas		W	N 5 I	-		Ĺ
N 9		San Francisco		Ĺ	N 14		Missouri		ï	N 12			Ĺ
N 16		Kansas [hc]		ī	N 21		Arizona		Ť	N 19			Ĺ
N 23		New Mexico		Ĺ			7.11.201.0		•	20			-
N 30	a	Arizona	7-28	L	1954	(7-3/3-	3 Big 7)			1961 (2-8/	/0-7 Big 8)		
						ı: Bill M				Coach: Do			
1947 (0-					S 18		Colorado State		W		h Indiana		W
Coach: S			. 0.10		S 25 0 2		Wyoming		W	\$ 30			W
S 20 S 26		Oklahoma State (First night game at Memori. Texas-El Paso		L	0 2	h a	Missouri Nebraska		L W	0 7 I 0 14 a			L
0 4		New Mexico		ì	0 16		Tulsa		w		h Colorado (9) [hc]		Ĺ
0 10		Boston College		ī	0 23		Oklahoma (1)		ï	0 28			Ĺ
0 18		Missouri		Ĺ	0 30		Kansas		W		h Oklahoma		Ĺ
0 25		Nebraska [hc]		L	N 6	a	Drake	53-18	W		a Kansas		L
N 1	a	Kansas		L	N 13		lowa State [hc]		W	N 18			L
N 8	h	Oklahoma		L	N 20) a	Colorado	14-38	L	N 25	a Oklahoma State	0-45	L
N 15		lowa State		L	1055	(4.0/0	0 D' - 7\			1000 (0.1)	0 /0 7 P: - 0\		
N 29	a	Florida	/-25	L		(4-6/3- 1: Bus N	3 Big 7)			Coach: Do	0/0-7 Big 8)		
1948 (1-	-9/0-6	Riσ 7)			S 17		Wyoming	7-12	1		a Indiana	0-21	1
Coach: F					S 24		lowa		ī		a Colorado		Ĺ
S 25		Illinois	0-40	L	0 1	h	Nebraska		Ĺ	0 6			Ĺ
0 2	h	lowa State	0-20	L	N 8	a	Marquette	41- 0	W	0 13 I			L
0 9		Arkansas State		W	0 15		Colorado (20)		L		a Nebraska		L
0 16		Oklahoma (20)		L	0 22		lowa State		W	0 27			L
0 23		Colorado		L	0 29		Oklahoma (1) [hc]		L	N 3 I			L
0 30 N 6		Missouri (8) [hc]		L	N 5	a	Kansas		W		a Arizona		L
N 0 N 2		Nebraska Kansas		L I	N 12 N 19		Missouri Oklahoma State		W L	, .	h lowa State [hc] h Oklahoma State		L
N 20		Oklahoma State		i	11 10	, а	Okialionia State	0-20	L	14 24 1	okianoma state	0-30	-
N 25	a	Washington (St. Louis)		Ĺ	1956	(3-7/2-	4 Big 7)			1963 (2-7/	/1-5 Big 8)		
						ı: Bus N				Coach: Do			
1949 (2-					S 22		Oklahoma State		L	S 21 I			W
Coach: F					S 29		Colorado		L	S 28			Ļ
S 24		Fort Hays State		W	0 6	a	Oklahoma (1)		L		h Colorado		Ļ
0 1 0 8		Colorado Nebraska		W L	0 13		Nebraska		W	0 12 a 0 19 l	a Missouri		L
0 0				L	0 20		Missouri		L L		h Nebraska h Oklahoma (7) [hc]		L
0 15							Myominα	15 27					
0 15 0 22		Iowa State		i			Wyoming Kansas						
0 22	a	Memphis State	14-21	Ĺ	N 3	h	Kansas	15-20	L	N 2	a Kansas	0-34	L
	a a		14-21 0-38	L L L		h) a		15-20 41-14			a Kansasa Texas Tech	0-34 13-51	
0 22 0 29	a a h	Memphis State	14-21 0-38 0-39	L L	N 3 N 10	h) a ' h	Kansas Marquette	15-20 41-14 32- 6	L W	N 2 8	a Kansasa Texas Tech	0-34 13-51	L L
0 22 0 29 N 5 N 12 N 19	a a h h a	Memphis State	14-21 0-38 0-39 14-26 27-48	L L L	N 3 N 10 N 17 N 24	h) a ' h ! a	Kansas	15-20 41-14 32- 6	L W W	N 2 8 N 9 8 N 16 8	a Kansas	0-34 13-51	L L
0 22 0 29 N 5 N 12	a a h h a	Memphis State	14-21 0-38 0-39 14-26 27-48	L L L	N 3 N 10 N 17 N 24	h) a ' h ! a (3-6-1/	Kansas	15-20 41-14 32- 6	L W W	N 2 3 1 1 1 1 1 1 1 1 1 1 1 1 1 1 1 1 1 1	a Kansas	0-34 13-51	L L
0 22 0 29 N 5 N 12 N 19 N 24	a a h h a a	Memphis State	14-21 0-38 0-39 14-26 27-48	L L L	N 3 N 10 N 17 N 24 1957 Coach	h) a ' h ! a (3-6-1 / 1: Bus N	Kansas	15-20 41-14 32- 6 17-38	L W W L	N 2 3 8 8 9 8 9 8 9 8 9 9 9 9 9 9 9 9 9 9 9	a Kansas	0-34 13-51 21-10	L L
0 22 0 29 N 5 N 12 N 19 N 24	a h h a a	Memphis State	14-21 0-38 0-39 14-26 27-48	L L L	N 3 N 10 N 17 N 24 1957 Coach S 21	h) a ' h ! a (3-6-1 / 1: Bus M	Kansas		L W W L	N 2 8 8 9 8 9 8 9 8 9 9 9 9 9 9 9 9 9 9 9	a Kansas	0-34 13-51 21-10	L W
0 22 0 29 N 5 N 12 N 19 N 24	a a h h a a - 9-1/0 - Ralph G	Memphis State	14-21 0-38 0-39 14-26 27-48 27-34	L L L L	N 3 N 10 N 17 N 24 1957 Coach S 21 S 28	h a h a (3-6-1/ 1: Bus N a h	Kansas		L W W L	N 2 8 8 9 8 8 1964 (3-7) Coach: Doi S 19 8 9 9 9 9 9 9 9 9 9 9 9 9 9 9 9 9 9	a Kansas	0-34 13-51 21-10 7-17 7-17	L W
0 22 0 29 N 5 N 12 N 19 N 24 1950 (1- Coach: F S 16	a a h h a a -9-1/0- Ralph G	Memphis State	14-21 0-38 0-39 14-26 27-48 27-34	L L L	N 3 N 10 N 17 N 24 1957 Coach S 21	h) a ' h ! a (3-6-1/ 1: Bus N ! a } h	Kansas		L W W L	N 2 3 8 9 8 1964 (3-7) Coach: Doi S 19 6 6 0 10 10 10 10 10 10 10 10 10 10 10 10 1	a Kansas	0-34 13-51 21-10 7-17 16-14 0-7	L W
0 22 0 29 N 5 N 12 N 19 N 24 1950 (1- Coach: F S 16	a h h a a -9-1/0- Ralph 0 h a	Memphis State	14-21 0-38 0-39 14-26 27-48 27-34	L L L L	N 3 N 10 N 17 N 24 1957 Coach S 21 S 28 O 5	h) a ' h 1 a (3-6-1/1: Bus N 1 a 1 h 2 a	Kansas		L W W L	N 2 3 8 9 8 1964 (3-7) Coach: Doi S 19 6 6 0 10 10 10 10 10 10 10 10 10 10 10 10 1	a Kansas a Texas Tech a lowa State Oklahoma State (canceled) //3-4 Big 8) ug Weaver a Wisconsin	0-34 21-10 7-17 7-17 16-14 0-7	L W
0 22 0 29 N 5 N 12 N 19 N 24 1950 (1- Coach: F S 16 S 23	a h h a a -9-1/0- Ralph G h a	Memphis State	14-21 0-38 0-39 14-26 27-48 27-34 55- 0 7-33	L L L L	N 3 N 10 N 17 N 24 1957 Coacl S 21 S 28 O 5 O 12 O 19 O 26	h) a / h 4 a (3-6-1/1: Bus N 1 a 3 h h 2 a) h	Kansas	15-20 41-14 32-6 17-38 7-12 36-7 7-14 7-7 14-42	L W W L	N 2 3 8 8 9 8 1964 (3-7) Coach: Dol S 19 3 8 9 9 10 10 10 10 17 3 8	a Kansas a Texas Tech a lowa State Oklahoma State (canceled) /3-4 Big 8) ug Weaver a Wisconsin a Colorado h Missouri a Nebraska (6) a Oklahoma h Kansas [hc]	0-34 13-51 21-10 7-17 16-14 0-7 0-47 0-44 0-7	L W L U
0 22 0 29 N 5 N 12 N 19 N 24 1950 (1- Coach: F S 16 S 23 S 30 0 7 0 14	a h h a a -9-1/0- Ralph G h a a h	Memphis State	14-21 0-38 0-39 14-26 27-48 27-34 55- 0 7-33 6-34 6-46 7-28	L L L L L	N 3 N 10 N 17 N 24 1957 Coach S 21 S 28 O 5 O 12 O 19 O 26 N 2	h) a / h 4 a (3-6-1/1: Bus N 1 a 3 h h 2 a) h	Kansas		L W W L L W L T L W	N 2 4 8 N 9 1 1964 (3-7) Coach: Dol S 19 3 1 0 10 1 0 17 0 24 6 0 31 N 7 1 1 1 1 1 1 1 1 1 1 1 1 1 1 1 1 1	a Kansas a Texas Tech a lowa State Oklahoma State (canceled) /3-4 Big 8) ug Weaver a Wisconsin a Colorado h Missouri a Nebraska (6) a Oklahoma h Kansas [hc] a Arizona State	0-34 21-10 7-17 16-14 0-7 0-47 0-44 0-7	L W L L L L
0 22 0 29 N 5 N 12 N 19 N 24 1950 (1- Coach: F S 16 S 23 S 30 O 7 O 14 O 21	a h h a a -9-1/0- Ralph G h a a h a	Memphis State	14-21 0-38 0-39 14-26 27-34 55- 0 7-33 6-34 6-46 7-28 0-58	U U U U U U U U U U U U U U U U U U U	N 3 N 10 N 17 N 24 1957 Coach S 21 S 28 O 5 O 12 O 19 O 26 N 2 N 9	h) a 7 h 1 a (3-6-1/1: Bus N 1 a 3 h h 2 a 6 h 6 a h a	Kansas		L W W L U U U U U U	N 2 4 8 N 9 1 1 1 1 1 1 1 1 1 1 1 1 1 1 1 1 1 1	a Kansas a Texas Tech a lowa State Oklahoma State (canceled) /3-4 Big 8) ug Weaver a Wisconsin a Colorado h Missouri a Nebraska (6) a Oklahoma h Kansas [hc] a Arizona State h lowa State		L W L L L L
0 22 0 29 N 5 N 12 N 19 N 24 1950 (1- Coach: F S 16 S 23 S 30 O 7 O 14 O 21 N 4	a a h h a a -9-1/0- Ralph G h a a h h	Memphis State Kansas Oklahoma (3) [hc] Oklahoma State Tulsa Missouri -6 Big 7) Graham Baker Washington Colorado Marquette Missouri Oklahoma (2) Iowa State [hc]	14-21 0-38 0-39 14-26 27-48 27-34 55- 0 7-33 6-34 6-46 7-28 5-28 7-13	L L L L L	N 3 N 10 N 17 N 24 1957 Coach S 21 S 28 O 5 O 12 O 19 N 2 N 9 N 16	h) a 7 h 1 a (3-6-1/1: Bus N 1 a 3 h 1 h 2 a 6 h 6 a h 6 a	Kansas		L W W L T L W L L W	N 2 4 N 9 1 N 16 3 N 16 N 19 1 N 17 N 14 N 21 N 12 N 18 N 18 N 18 N 18 N 18 N 18	a Kansas a Texas Tech a lowa State Oklahoma State (canceled) /3-4 Big 8) ug Weaver a Wisconsin a Colorado h Missouri a Nebraska (6) a Oklahoma h Kansas [hc] a Arizona State h lowa State h Oklahoma State		L W L L L L L
0 22 0 29 N 5 N 12 N 19 N 24 1950 (1- Coach: F S 16 S 23 S 30 O 7 O 14 O 21 N 11	a a h h a a -9-1/0- Ralph G h a a h a h	Memphis State	14-21 0-38 14-26 27-48 27-34 55- 0 7-33 6-34 6-46 7-28 0-58 7-13 21-49	U U U U U U U U U U U U U U U U U U U	N 3 N 10 N 17 N 24 1957 Coach S 21 S 28 O 5 O 12 O 19 O 26 N 2 N 9	h) a 7 h 1 a (3-6-1/1: Bus N 1 a 3 h 1 h 2 a 6 h 6 a h 6 a	Kansas		L W W L U U U U U U	N 2 4 8 N 9 1 1 1 1 1 1 1 1 1 1 1 1 1 1 1 1 1 1	a Kansas a Texas Tech a lowa State Oklahoma State (canceled) /3-4 Big 8) /3-6 Big 8) www. www. www. www. www. www. www. ww		L W L L L L
0 22 0 29 N 5 N 12 N 19 N 24 1950 (1- Coach: F S 16 S 23 S 30 O 7 O 14 O 21 N 11 N 11 N 18	a h h a a -9-1/0- Ralph G h a a h a h a	Memphis State	14-21 0-38 0-38 14-26 27-48 27-34 55-0 7-33 6-34 6-46 7-28 0-58 7-13 21-49 7-47	W L L L L L L L L L L L L L L L L L L L	N 3 N 10 N 17 N 22 1957 Coach S 21 S 28 O 5 O 12 O 19 O 26 N 2 N 9 N 16 N 23	h) a 7 h 4 a (3-6-1/1: Bus N 1 a 3 h 6 a 6 h 6 a 7 a 8 a 8 a	Kansas		L W W L T L W L L W	N 2 4 8 1 1964 (3-7) Coach: Dol S 19 3 3 0 10 17 0 24 4 0 31 N 7 8 14 N 21 N 28 3	a Kansas a Texas Tech a lowa State Oklahoma State (canceled) /3-4 Big 8) ug Weaver a Wisconsin a Colorado h Missouri a Nebraska (6) a Oklahoma h Kansas (hc) a Arizona State h Oklahoma State h New Mexico		L W L L L L L
0 22 0 29 N 5 N 12 N 19 N 24 1950 (1- Coach: F S 23 S 30 O 7 O 14 O 21 N 4 N 11 N 18 N 25	a a h h a a Ralph G h a a h a h a h	Memphis State	14-21 0-38 0-39 14-26 27-48 27-34 55- 0 7-33 6-34 6-46 7-28 0-58 7-13 21-49 21-49	U U U U U U U U U U U U U U U U U U U	N 3 N 10 N 17 N 24 1957 Coach S 21 S 28 O 5 O 12 O 19 O 26 N 2 N 9 N 10 N 23	h) a a / h ! a a (3-6-1/1: Bus M) h a h a a 3 a a (3-7/2-	Kansas		L W W L T L W L L W	N 2 4 8 N 9 1 1964 (3-7) Coach: Do S 19 3 1 0 10 17 10 17 10 24 1 1 N 21 1 N 28 1 1965 (0-10	a Kansas a Texas Tech a lowa State Oklahoma State (canceled) /3-4 Big 8) ug Weaver a Wisconsin a Colorado h Missouri a Nebraska (6) a Oklahoma h Kansas [hc] a Arizona State h lowa State h Oklahoma State New Mexico		L W L L L L L
0 22 0 29 N 5 N 12 N 19 N 24 1950 (1- Coach: F S 16 S 23 S 30 O 7 O 14 O 21 N 11 N 11 N 18	a a h h a a Ralph G h a a h a h a h	Memphis State	14-21 0-38 0-39 14-26 27-48 27-34 55- 0 7-33 6-34 6-46 7-28 0-58 7-13 21-49 21-49	W L L L L L L L L L L L L L L L L L L L	N 3 N 10 N 17 N 24 1957 Coach S 21 S 28 O 5 O 12 O 19 O 26 N 2 N 9 N 10 N 23	h) a 7 h 4 a (3-6-1/ 1: Bus N 5 a 6 h 6 a 6 a 7 a 7 a 7 a 7 a 7 a 8 a 7 a 8 a 8 a 9 h 9 a 10 a 11 a 12 a 13 a 14 a 15 a 16 a 17 a 18	Kansas		L W W L T L W L L W	N 2 4 N 9 1 N 16 3 N 16 1 N 17 1 N 14 N 21 N 28 3 N 1965 (0-14 Coach: Doi	a Kansas a Texas Tech a lowa State Oklahoma State (canceled) /3-4 Big 8) ug Weaver a Wisconsin a Colorado h Missouri a Nebraska (6) a Oklahoma h Kansas [hc] a Arizona State h lowa State h Oklahoma State New Mexico		L W L L L L L
0 22 0 29 N 5 N 12 N 19 N 24 1950 (1- Coach: F S 23 S 30 O 7 O 14 O 21 N 4 N 11 N 18 N 25	a a h h a a -9-1/0 h a a a h a a h a a a	Memphis State Kansas Oklahoma (3) [hc] Oklahoma State Tulsa Missouri -6 Big 7) Graham Baker Washington Colorado Marquette Missouri Oklahoma (2) lowa State [hc] Nebraska (16) Kansas Oklahoma State Wichita	14-21 0-38 0-39 14-26 27-48 27-34 55- 0 7-33 6-34 6-46 7-28 0-58 7-13 21-49 21-49	W L L L L L L L L L L L L L L L L L L L	N 3 N 10 N 17 N 22 1957 Coacl S 21 S 28 O 5 O 12 O 19 O 26 N 2 N 9 N 16 N 23	h h a a (3-6-1/4). Last shape h h a a a a (3-7/2-1: Bus M h a a b h h a a b h h a a b h h a a b h h a a b h h a a b h h a a b h h b h h b h h b h h h b h h h h	Kansas		L W U L W L T L W L U	N 2 4 N 9 1 N 16 3 N 16 1 N 17 1 N 14 N 21 N 28 3 N 1965 (0-14 Coach: Doi	a Kansas a Texas Tech a lowa State Oklahoma State (canceled) /3-4 Big 8) ug Weaver a Wisconsin a Colorado h Missouri a Nebraska (6) a Oklahoma h Kansas [hc] a Arizona State h lowa State h Oklahoma State a New Mexico //0-7 Big 8) ug Weaver a Indiana		L W L L L L L
0 22 0 29 N 5 N 12 N 19 N 24 1950 (1- Coach: F S 23 S 30 O 7 O 14 O 21 N 4 N 11 N 18 N 25 D 2	a h h a a e 9-1/0-6 h a a h a h a a h a Bill Met	Memphis State	14-21 0-38 0-38 14-26 27-48 27-34 55- 0 7-33 6-34 6-46 7-28 0-58 7-13 21-49 21-49 21-40	W L L L L L L L L L L L L L L L L L L L	N 3 N 10 N 17 N 24 1957 Coact S 21 S 28 O 5 O 12 O 19 O 26 N 2 N 9 N 16 N 23 1958 Coact S 20 S 20 S 20 S 20 S 20 S 20 S 20 S 20	h h a ' h h a (3-6-1/1: Bus M h h a a a a (3-7/2-1: Bus M h h a h h h a h h h h h h h h h h h h	Kansas Marquette lowa State [hc] Michigan State (10) 2-4 Big 7) lertes Wyoming Nebraska Pacific Colorado [hc] lowa State Oklahoma (2) Kansas Missouri Michigan State (1) 4 Big 7) lertes Wyoming Utah State Utah State			N 2 4 8 1964 (3-7) Coach: Do 17 6 9 1 1 1 1 1 1 1 1 1 1 1 1 1 1 1 1 1 1	a Kansas a Texas Tech a lowa State Oklahoma State (canceled) /3-4 Big 8) ug Weaver a Wisconsin a Colorado h Missouri a Oklahoma h Kansas [hc] a Arizona State h lowa State h New Mexico 0/0-7 Big 8) ug Weaver a Indiana a Brigham Young		
0 22 0 29 N 5 N 12 N 19 N 24 1950 (1- Coach: F S 16 S 23 S 30 O 7 O 14 O 21 N 4 N 11 N 18 N 25 D 2	a a h h a a a -9-1/0·6 h a a a h a a h a a h a a h a a h b a a h b a a h b b b b	Memphis State Kansas Oklahoma (3) [hc] Oklahoma State Tulsa Missouri -6 Big 7) Graham Baker Washington Colorado Marquette Missouri Oklahoma (2) Iowa State [hc] Nebraska (16) Kansas Oklahoma State Wichita Big 7) ek Cincinnati	14-21 0-38 0-39 14-26 27-48 27-34 55- 0 7-33 6-34 6-46 7-28 0-58 7-13 21-49 7-47 0-41 6-6	W L L L L L L L L L L L L L L L L L L L	N 3 N 10 N 17 N 22 1957 Coach S 21 S 28 O 5 O 12 O 19 O 26 N 2 N 9 N 16 N 23 1958 Coach S 22 S 27 O 4 O 5 O 12 O 12 O 12 O 12 O 12 O 12 O 12 O 12	h h a (3-6-1/1: Bus M a a b h h a a a a a a a a a a a a a a a	Kansas	15-20 41-14 32-6 17-38 7-12 36-7 7-14 7-7 14-42 14-10 0-13 7-13 23-21 9-27		N 2 4 N 9 N 16 3 N 16 N 16	a Kansas a Texas Tech a lowa State Oklahoma State (canceled) /3-4 Big 8) ug Weaver a Wisconsin a Colorado h Missouri a Nebraska (6) a Oklahoma h Kansas [hc] a Arizona State h lowa State h Oklahoma State h New Mexico /0-7 Big 8) ug Weaver a Indiana a Brigham Young h Colorado a Missouri		
0 22 0 29 N 5 N 12 N 19 N 24 1950 (1- Coach: F S 16 S 23 S 30 O 7 O 14 O 21 N 18 N 25 D 2	a a h h a a a a h a a h a a h a a h a a h a a h a a h a a h a a a h a a a a h a a a a h a a a a h a a a a h a a a a b a a a a	Memphis State	14-21 0-38 0-39 14-26 27-48 27-34 55- 0 7-33 6-34 6-46 7-28 0-58 7-13 21-49 7-47 0-41 6-6	W L L L L L L L L L L L L L L L L L L L	N 3 N 10 N 17 N 22 N 1957 Coach N 2 N 10 N 16 N 17 N 16 N 16 N 23 N 1958 Coach S 20 S 20 N 19 N 10 N 16 N 25 N 1958 Coach N 1958 Coach N 10 N 16	h h a a (3-6-1/1: Bus N h a a a a a a a a a a a a a a a a a a	Kansas	15-20 41-14 32-6 17-38 7-12 36-7 7-14 7-7 14-42 14-10 0-13 7-13 23-21 9-27 17-14 3-13 3-23 23-21 3-23 23-21 3-23 3-23 3-		N 2 4 1 1964 (3-7, Coach: Doi S 19 4 0 31 N 7 1 1 N 24 N 28 1 1965 (0-1) Coach: Doi S 19 5 24 1 0 2 1 1 1 1 1 1 1 1 1 1 1 1 1 1 1 1 1	a Kansas a Texas Tech a lowa State Oklahoma State (canceled) /3-4 Big 8) ug Weaver a Wisconsin a Colorado h Missouri a Nebraska (6) a Oklahoma h Kansas [hc] a Arizona State h lowa State h Oklahoma State a New Mexico //0-7 Big 8) ug Weaver a Indiana a Brigham Young h Colorado a Missouri h Nebraska (2)		
0 22 0 29 N 5 N 12 N 19 N 24 1950 (1- Coach: 16 S 23 S 30 O 7 O 14 O 21 N 11 N 18 N 25 D 2 1951 (0- Coach: 16 S 22 S 22 S 20 S 20 S 20 S 20 S 20 S 20	a	Memphis State	14-21 0-38 0-39 14-26 27-34 55-0 7-33 6-34 7-28 7-13 7-47 0-41 6-6	W L L L L L L L L L L L L L L L L L L L	N 3 N 1(1 N 17 2 2 2 2 2 2 2 2 2 2 2 2 2 2 2 2 2 2	h h a a (3-6-1/1: Bus N h a a 6 a a a a (3-7/2-1: Bus N h a a 6 a a b b h a a a 6 a a b b h a a a 6 a a a a a a a a a a a a a a a	Kansas	15-20 41-14 32-6 17-38 7-12 36-7 7-14 7-7 14-42 14-10 0-13 7-13 23-21 17-14 3-13 13-20 23-6 8-32 6-40		N 2 4 1 1 1 1 1 1 1 1 1 1 1 1 1 1 1 1 1 1	a Kansas a Texas Tech a lowa State Oklahoma State (canceled) /3-4 Big 8) ug Weaver a Wisconsin a Colorado h Missouri a Oklahoma h Kansas [hc] a Arizona State h lowa State h New Mexico D/0-7 Big 8) ug Weaver a Indiana a Brigham Young h Colorado a Missouri A New Mexico D/0-7 Big 8) ug Weaver a Indiana a Brigham Young h Colorado a Missouri h Nebraska (2) h Oklahoma [hc]		
0 22 0 29 N 5 N 12 N 19 N 24 1950 (1- Coach: F S 16 S 23 S 30 O 14 O 21 N 4 N 11 N 18 N 25 D 2 1951 (0- Coach: F S 22 S 29 O 0 13	a a h h a a a A A A A A A A A A A A A A	Memphis State	14-21 0-38 0-39 14-26 27-48 27-34 55-0 7-33 6-34 6-46 7-28 55-8 7-13 21-49 7-47 0-41 6-6	W L L L L L L L L L L L L L L L L L L L	N 3 N 1(1 N 177 N 22 1957 Coacl S 211 N 2 1957 Coacl S 212 N 9 N 16 N 23 1958 Coacl S 2 CO 4 0 11 0 18 0 18 0 18 N 1 1 1 1 1 1 1 1 1 1 1 1 1 1 1 1 1	h h a l l l l l l l l l l l l l l l l l	Kansas Marquette lowa State [hc] Michigan State (10) 2-4 Big 7) fertes Wyoming Nebraska Pacific Colorado [hc] lowa State Oklahoma (2) Kansas Missouri Michigan State (1) 4 Big 7) fertes Wyoming Utah State Nebraska Missouri [hc] Oklahoma Utah State Missouri [hc] Oklahoma Utah State Missouri [hc] Oklahoma (9) Kansas	15-20 41-14 32-6 17-38 7-12 36-7 7-14 7-7 14-42 14-10 0-13 7-13 23-21 9-27 17-14 3-13 3-13 23-26 8-32 6-40		N 2 4 1 1 1 1 1 1 1 1 1 1 1 1 1 1 1 1 1 1	a Kansas a Texas Tech a lowa State Oklahoma State (canceled) /3-4 Big 8) ug Weaver a Wisconsin a Colorado h Missouri a Nebraska (6) a Oklahoma A rizona State Oklahoma New Mexico 0/0-7 Big 8) ug Weaver a Indiana a Brigham Young Colorado b New Mexico 0/0-7 Big 8) ug Weaver a Indiana a Brigham Young b Colorado a Missouri b Nebraska (2) b Nebraska (2) b Oklahoma [hc]		
0 22 0 29 N 5 N 12 N 19 N 24 1950 (1- Coach: F S 16 S 23 30 O 7 O 14 O 21 N 4 N 11 N 18 N 25 D 2	a a h h h a a a A A A A A A A A A A A A	Memphis State Kansas Oklahoma (3) [hc] Oklahoma State Tulsa Missouri	14-21 0-38 0-39 14-26 27-48 27-34 55- 0 7-33 6-34 6-46 7-28 0-58 7-13 21-49 7-47 0-41 6-6	W L L L L L L L L L L L L L L L L L L L	N 3 N 10 N 17 N 22 N 1957 Coach 2 S 20 S 20 N 9 N 16 N 23 N 16 N 23 N 16 N 25 N 20	h h a (3-6-1/) h 1: Bus N h 2: a h h a a 3: a 1 h 1: Bus N h 1: a 3: h 1: Bus N h 1: a 3: h 1: b 1: b 1: b 1: b 1: b 1: b 1: h 1: b 1: b	Kansas	15-20 41-14 32-6 17-38 7-12 36-7 7-14 4-42 14-10 0-13 7-13 23-21 9-27 17-14 3-13 3-13 3-13 3-20 23-6 8-32 6-40 12-21 7-14		N 2 4 1964 (3-7) 1964 (3-7) Coach: Doi S 19 3 6 7 7 7 8 14 1	a Kansas a Texas Tech a lowa State Oklahoma State (canceled) /3-4 Big 8) ug Weaver a Wisconsin a Colorado h Missouri a Nebraska (6) a Oklahoma h Kansas [hc] a Arizona State h lowa State h Oklahoma State a New Mexico /0-7 Big 8) ug Weaver a Indiana a Brigham Young h Colorado a Missouri h Colorado h Missouri h New Bexico		
0 22 0 29 N 5 N 12 N 19 N 24 1950 (1- Coach: F S 16 S 23 S 30 O 7 O 14 O 21 N 11 N 18 N 25 D 2 1951 (0- Coach: F S 29 O 6 O 13 O 20 O 27	a a h h a a a a a a h h a a a a h h a a a h h a a a h h a a h	Memphis State Kansas Oklahoma (3) [hc] Oklahoma State Tulsa Missouri -6 Big 7) Graham Baker Washington Colorado Marquette Missouri Oklahoma (2) lowa State [hc] Nebraska (16) Kansas Oklahoma State Wichita Big 7) et Cincinnati lowa Nebraska (forfeit) lowa State Colorado Colorado Marquette Missouri Oklahoma (2) Iowa State (hc] Nebraska (16) Kansas	14-210-380-3914-2627-4827-3455-07-336-346-467-280-587-1321-497-470-416-6	W L L L L L L L L L L L L L L L L L L L	N 3 N 1(1 N 177 N 22 1957 Coacl S 211 N 2 1957 Coacl S 212 N 9 N 16 N 23 1958 Coacl S 2 CO 4 0 11 0 18 0 18 0 18 N 1 1 1 1 1 1 1 1 1 1 1 1 1 1 1 1 1	h h a a (3-6-1/) h l s lus M h l s lus M h a a a l s h h a a h h l s lus M h l	Kansas	15-20 41-14 32-6 17-38 7-12 36-7 7-14 7-7 14-42 14-10 0-13 23-21 9-27 17-14 3-13 13-20 23-6 40 12-21 12-21 12-21 14-6		N 2 4 1 1 1 1 1 1 1 1 1 1 1 1 1 1 1 1 1 1	a Kansas a Texas Tech a lowa State Oklahoma State (canceled) /3-4 Big 8) ug Weaver a Wisconsin a Colorado h Missouri a Nebraska (6) a Oklahoma h Kansas [hc] a Arizona State h Oklahoma State b lowa State New Mexico //0-7 Big 8) ug Weaver a Indiana a Brigham Young h Colorado a Missouri h Nebraska (2) h Oklahoma [hc] a Kansas h Colorado a Missouri		
0 22 0 29 N 5 N 12 N 19 N 24 1950 (1- Coach: F S 16 S 23 S 30 O 7 O 14 O 21 N 4 N 11 N 18 N 25 D 2 1951 (0- Coach: E S 22 S 29 O 6 O 10 O 10 O 10 O 10 O 10 O 10 O 10 O 10	a a h h a a a a -9-1/0-6 A A a a a h h a a h h a a h h a a h h a a h h a a h h a a h h a a h h	Memphis State	14-210-380-3914-2627-4827-3455-07-336-346-467-287-1321-497-470-416-6	W L L L L L L L L L L L L L L L L L L L	N 3 N 1(1 N 177 Coach 1 1957 Coach 1 1 1958 Coach 2 Co	h h a a (3-6-1/) h l s lus M h l s lus M h a a a l s h h a a h h l s lus M h l	Kansas	15-20 41-14 32-6 17-38 7-12 36-7 7-14 7-7 14-42 14-10 0-13 23-21 9-27 17-14 3-13 13-20 23-6 40 12-21 12-21 12-21 14-6		N 2 4 N 9 N 16 4 N 9 N 16 4 N 9 N 16 19 N 16 N 10	a Kansas a Texas Tech a lowa State Oklahoma State (canceled) /3-4 Big 8) ug Weaver a Wisconsin a Colorado h Missouri a Nebraska (6) a Oklahoma h Kansas [hc] a Arizona State h Oklahoma State b lowa State New Mexico //0-7 Big 8) ug Weaver a Indiana a Brigham Young h Colorado a Missouri h Nebraska (2) h Oklahoma [hc] a Kansas h Colorado a Missouri		
0 22 0 29 N 5 N 12 N 19 N 24 1950 (1- Coach: 16 S 23 S 30 O 7 O 14 O 21 N 11 N 18 N 25 D 2 1951 (0- Coach: 15 S 22 S 22 S 20 O 6 O 13 O 27 N 3	a a h h a a a a -9-1/0-6 A A a a a h h a a h h a a h h a a h h a a h h a a h h a a h h a a h h	Memphis State Kansas Oklahoma (3) [hc] Oklahoma State Tulsa Missouri -6 Big 7) Graham Baker Washington Colorado Marquette Missouri Oklahoma (2) lowa State [hc] Nebraska (16) Kansas Oklahoma State Wichita Big 7) et Cincinnati lowa Nebraska (forfeit) lowa State Colorado Colorado Marquette Missouri Oklahoma (2) Iowa State (hc] Nebraska (16) Kansas	14-21 0-38 0-39 14-26 27-34 55-0 7-33 6-34 6-46 7-28 0-58 7-13 21-49 7-47 0-41 6-6	W L L L L L L L L L L L L L L L L L L L	N 3 N 1(N 177 Coach 1957 Coach 1958 Coach 1958 Coach 1958 N 16 N 22 N 1959 N 16 N 16 N 22 N 1959 N 16 N 16 N 22 N 1959 N 16 N 1	h h a r h h h h h h h h h	Kansas	15-20 41-14 32-6 17-38 7-12 36-7 7-14 7-7 14-42 14-10 0-13 23-21 9-27 17-14 3-13 13-20 23-6 40 12-21 12-21 12-21 14-6		N 2 4 1964 (3-7) 1964 (3-7) Coach: Doi S 19 3 6 10 1 6 1 6 1 6 1 6 1 6 1 6 1 6 1 6 1	a Kansas a Texas Tech a lowa State Oklahoma State (canceled) /3-4 Big 8) ug Weaver a Wisconsin a Colorado h Missouri a Nebraska (6) a Oklahoma h Kansas [hc] a Arizona State h lowa State h Oklahoma State a New Mexico /0-7 Big 8) ug Weaver a Indiana a Brigham Young h Colorado a Missouri h Nebraska (2) h Oklahoma [hc] a Kansas h Cincinnati a lowa State a Oklahoma [hc] b Kansas h Cincinnati a Oklahoma [hc] b Kansas h Cincinnati a Oklahoma State		
0 22 0 29 N 5 N 12 N 19 N 24 1950 (1- Coach: F S 16 S 23 O 7 O 14 O 21 N 4 N 11 N 18 N 25 D 2 1951 (0- Coach: E S 22 S 29 O 6 O 13 O 20 O 27 N 3 N 10 N 17	a a h h a a a -9-1/0·6 h a a a h a a h a a h a a h a a h a a h a a h a a h a a h a a h a a h a a h a a h a a h a a h a a h a a h a a h a a a a h	Memphis State Kansas Oklahoma (3) [hc] Oklahoma State Tulsa Missouri -6 Big 7) Graham Baker Washington Colorado Marquette Missouri Oklahoma (2) lowa State [hc] Nebraska (16) Kansas Oklahoma State Wichita Big 7) ek Cincinnati lowa Nebraska (forfeit) lowa State Colorado Kansas Oklahoma State Wichita Big 7) ek Cincinnati Lowa Nebraska (forfeit) Lowa State Lowa Nebraska (forfeit) Lowa State Colorado (hc] Kansas Oklahoma State Wichita Missouri Nebraska (forfeit) Lowa Nebraska (forfeit)	14-21 0-38 0-39 14-26 27-34 55-0 7-33 6-34 6-46 7-28 0-58 7-13 21-49 7-47 0-41 6-6	W L L L L L L L L L L L L L L L L L L L	N 3 N 1(N 177 Coach 1957 Coach 1958 Coach 1958 N 16 N 16 N 17 N 16 N 17 N 17 N 18 N 18 N 18 N 18 N 18 Coach 1958 Coach 19	h h a a (3-6-1/L Bus M h a a a a b a a h h a a a b a b a h h a a a b a b	Kansas	15-20 41-14 32-6 17-38 7-12 36-7 7-14 14-10 0-13 7-13 23-21 9-27 17-14 3-13 3-23 6-40 12-21 17-14 14-6 7-26		N 2 4 1964 (3-7) Coach: Dol S 19 4 0 31 N 7 10 24 0 31 N 7 10 24 10 10 10 N 28 11 10 10 10 10 10 10 10 10 10 10 10 10	a Kansas a Texas Tech a lowa State Oklahoma State (canceled) /3-4 Big 8) ug Weaver a Nebraska (6) a Oklahoma h Kansas [hc] a Arizona State h Oklahoma State h Oklahoma State h New Mexico // 0-7 Big 8) ug Weaver a Indiana a Brigham Young h Colorado a Missouri a Mexico // 0-8 Big 8) ug Weaver a Indiana a Brigham Young h Colorado a Missouri h Nebraska (2) h Oklahoma [hc] a Kansas h Cincinnati a lowa State a Oklahoma [hc] a Kansas h Cincinnati a lowa State a Oklahoma State a Oklahoma State1/0-6-1 Big 8) ug Weaver		
0 22 0 29 N 5 N 12 N 19 N 24 1950 (1- Coach: 16 S 23 S 30 O 7 O 14 O 21 N 11 N 18 N 25 D 2 1951 (0- Coach: 15 S 22 S 22 O 6 O 13 O 27 N 3 N 10 N 17	a a h h a a a -9-1/0-6 Ralph G h a a a h h a a h a a h a a h a a h a a h a a h a a h a a a h a a a -9/0-6 6	Memphis State Kansas Oklahoma (3) [hc] Oklahoma State Tulsa Missouri -6 Big 7) Graham Baker Washington Colorado Marquette Missouri Oklahoma (2) lowa State [hc] Nebraska (16) Kansas Oklahoma State Wichita Big 7) ek Cincinnati lowa Nebraska (forfeit) lowa State Colorado Colorado Marquette Missouri Oklahoma (2) India State Wichita Big 7) ek Colorado Nebraska (forfeit) India State Colorado [hc] Kansas Oklahoma (17) Tulsa Missouri (forfeit) Big 7)	14-21 0-38 0-39 14-26 27-34 55-0 7-33 6-34 6-46 7-28 0-58 7-13 21-49 7-47 0-41 6-6	W L L L L L L L L L L L L L L L L L L L	N 3 N 1(N 177 Coach 178 N 22 N 1957 Coach 178 N 22 N 1958 Coach 178 N 16 N 178	h h a a a a a a a a a a a a a a a a a a	Kansas	15-20 41-14 32-6 17-38 		N 2	a Kansas a Texas Tech a lowa State Oklahoma State (canceled) /3-4 Big 8) ug Weaver a Wisconsin a Colorado h Missouri a Nebraska (6) a Oklahoma h Kansas [hc] a Arizona State h lowa State a New Mexico D/0-7 Big 8) ug Weaver a Indiana a Brigham Young h Colorado a Missouri a Missouri a New Mexico D/0-7 Big 8) ug Weaver a Indiana a Brigham Young h Colorado a Missouri h Nebraska (2) h Oklahoma [hc] a Kansas h Cincinnati a lowa State a Oklahoma State		
0 22 0 29 N 5 N 12 N 19 N 24 1950 (1- Coach: F S 16 S 23 S 30 O 7 O 14 O 21 N 11 N 18 N 25 D 2 1951 (0- Coach: F S 22 S 29 O 0 13 O 20 O 20 O 13 O 20 O 17 O 18 O 18 O 19 O 19 O 19 O 19 O 19 O 19 O 19 O 19	a a h h a a a -9-1/0-6 Ralph G a a h a a h a a h a a h a a h a a a -9/0-6 Bill Mec h a a a -9/0-6 Mec h a -9/0-6 Mec h a	Memphis State Kansas Oklahoma (3) [hc] Oklahoma State Tulsa Missouri -6 Big 7) Graham Baker Washington Colorado Marquette Missouri Oklahoma (2) Iowa State [hc] Nebraska (16) Kansas Oklahoma State Wichita Big 7) ek Cincinnati Iowa Nebraska (forfeit) Iowa State Colorado Colorado Marquette Missouri Oklahoma (2) Iowa State [hc] Nebraska (16) Kansas Oklahoma State Wichita Big 7) ek Cincinnati Iowa Nebraska (forfeit) Iowa State Colorado [hc] Kansas Oklahoma (17) Tulsa Missouri (forfeit) Big 7) ek	14-210-380-3914-2627-4827-3455- 07-336-346-467-287-1321-497-476-6	W L L L L L L L L L L L L L L L L L L L	N 3 N 1(1 N 177 N 22 11957 Coach S 21 S 28 Coach S 20 1 S 20 N 2 S 20 S 20 S 20 S 20 S 20 S 20	h h a h a l a l a l a l a l a l a l a l	Kansas	15-20 41-14 32-6 17-38 7-12 36-7 7-14 4-14 14-10 0-13 3-13 13-20 23-6 8-32 6-40 12-21 7-14 14-6 7-26		N 2 in N 9 in N 16 in N 17 in N 14 in N 21 in N 28 in N 17 in N 14 in N 21 in N 28 in N 16 in N 17 in N 16 in N 17 in N 18 in N 20 in N 16 in N 13 in N 20 in N 16 in N 13 in N 20 in N 16 in N 13 in N 20 in N 16 in N 13 in N 20 in N 16 in N 13 in N 20 in N 16 in N 13 in N 20 in N 16 in N 13 in N 20 in N 16 in N 13 in N 20 in N 16 in N 13 in N 20 in N 16 in N 17 in N 20 in	a Kansas a Texas Tech a lowa State Oklahoma State (canceled) /3-4 Big 8) ug Weaver a Wisconsin a Colorado h Kansas (hc) a Nebraska (6) a Oklahoma h Kansas (hc] a Arizona State h lowa State h Oklahoma State h Oklahoma State h Oklahoma State h Oklahoma (hc) a Brigham Young h Colorado a Missouri h Nebraska (2) h Oklahoma (hc) a Kansas h Cincinnati a lowa State h Oklahoma State		
0 22 0 29 N 5 N 12 N 19 N 24 1950 (1- Coach: F S 16 S 23 S 30 O 7 O 14 O 21 N 4 N 11 N 18 N 25 D 2 1951 (0- Coach: F S 22 S 29 O 6 O 13 O 27 N 3 N 10 N 17 1952 (1- Coach: F S 22 S 22 S 29 C 27 N 10 N 17 N 17 N 18 N 19 N 19 N 19 N 19 N 19 N 19 N 19 N 19	a a h h a a a -9-1/0 6 6 h a a h a h a a h a h a a h a h a a h a h a a h a h a a h a h a a h a h a a h a h a a h a h a a h a h a a h a h a a h a h a a h a a h a a h a a h a a a -9/0 6 6 6 6 6 6 6 6 6 6 6 6 6 6 6 6 6 6 6	Memphis State Kansas Oklahoma (3) [hc] Oklahoma State Tulsa Missouri -6 Big 7) Graham Baker Washington Colorado Marquette Missouri Oklahoma (2) lowa State [hc] Nebraska (16) Kansas Oklahoma State Wichita Big 7) ek Cincinnati lowa Nebraska (forfeit) lowa State Colorado Colorado Marquette Missouri Oklahoma (2) In Memphis State Wichita Big 7) ek Cincinnati Lowa Nebraska (forfeit) Lowa State Colorado [hc] Kansas Oklahoma (17) Tulsa Missouri (forfeit) Big 7) ek Bradley	14-210-380-3914-2627-4827-3455- 07-336-346-467-280-587-1321-497-470-416- 6	W L L L L L L L L L L L L L L L L L L L	N 3 N 10 N 17 N 22 N 1957 Coache N 2 N 9 N 16 N 22 N 9 N 16 N 22 N 1958 Coach S 20 N 1 N 16 N 23 N 15 N 1	h h a r h h h h h h h h h	Kansas	15-20 41-14 32-6 17-38 7-12 36-7 7-14 4-14 14-10 0-13 3-13 23-21 9-27 17-14 23-6 8-32 6-40 12-21 7-14 14-6 7-26		N 2 4 N 9 N 16 3 N 16 3 N 16 3 N 16 N 17 N 17 N 14 N 21 N 28 3 N 18 N 20 N 18 N 18 N 20 N 1966 (0-9-Coach: Dol S 17 S 24 O 1 S 24	a Kansas a Texas Tech a lowa State Oklahoma State (canceled) /3-4 Big 8) ug Weaver a Wisconsin a Colorado h Missouri a Nebraska (6) a Oklahoma h Kansas [hc] a Arizona State h Oklahoma State h Oklahoma State h Oklahoma State h Oklahoma Indiana a Brigham Young h Colorado a Missouri h New Mexico //		
0 22 0 29 N 5 N 12 N 19 N 24 1950 (1- Coach: F S 16 S 23 O 7 O 14 O 21 N 4 N 11 N 18 N 25 D 2 1951 (0- Coach: E S 22 S 29 O 6 O 13 O 27 N 3 N 10 N 17	a a h h a a a -9-1/0·6 h a a a h h a a a h a a a h a a a h a a a a h a a a a h a a a a h a a a a h a a a a h a a a a h a a a a a h a a a a a h a a a a a h a a a a a h a a a a a h a a a a a a h a	Memphis State Kansas Oklahoma (3) [hc] Oklahoma State Tulsa Missouri -6 Big 7) Graham Baker Washington Colorado Marquette Missouri Oklahoma (2) lowa State [hc] Nebraska (16) Kansas Oklahoma State Wichita Big 7) et Cincinnati lowa Nebraska (forfeit) lowa State Colorado Colorado Marquette Missouri Oklahoma (2) lowa State [hc] Nebraska (16) Kansas Oklahoma State Wichita Big 7) et Cincinnati lowa Nebraska (forfeit) lowa State Colorado [hc] Kansas Oklahoma (17) Tulsa Missouri (forfeit) Big 7) ek Big 7) ek Bradley Cincinnati	14-210-380-3914-2627-4827-3455- 07-336-346-467-280-517-470-416-620-340-160-16-327-2014-3326-420-117-2014-3326-420-1	W L L L L L L L L L L L L L L L L L L L	N 3 N 10 N 17 N 22 1957 Coact N 2 N 9 N 16 N 17 N 23 1958 Coact N 1 1958 Coact S 15 S 26 S 27 Coact S 16 S 27 Coact S 17 Coact	h h a a a a a a a a a a a a a a a a a a	Kansas Marquette lowa State [hc] Michigan State (10) 2-4 Big 7) Mertes Wyoming Brigham Young Nebraska. Pacific Colorado [hc]. lowa State Oklahoma (2) Kansas Missouri Michigan State (1) 4 Big 7) Mertes Wyoming Colorado Utah State Missouri Nebraska. Missouri Michigan State (1) 4 Big 7) Mertes Wyoming Colorado Utah State Nebraska Missouri [hc] Oklahoma (9) Kansas Oklahoma State Iowa State Michigan State South Dakota State Oklahoma State South Dakota State Oklahoma State Oklahoma State Oklahoma State Oklahoma State South Dakota State Oklahoma State	15-20 41-14 32-6 17-38 7-12 36-7 7-14 4-12 14-10 0-13 7-13 23-21 23-21 23-2 23-6 40 12-21 17-14 14-6 7-26		N 2	a Kansas a Texas Tech a lowa State Oklahoma State (canceled) /3-4 Big 8) ug Weaver a Nebraska (6) a Oklahoma h Kansas [hc] a Arizona State h Oklahoma State h Oklahoma State h Oklahoma State h Oklahoma State h New Mexico Missouri a Brigham Young h Colorado a Missouri h Nebraska (2) h Oklahoma [hc] a Kansas h Cincinnati a lowa State h Oklahoma State -1/0-6-1 Big 8) ug Weaver a Army h New Mexico a Oklahoma State -1/0-6-1 Big 8) ug Weaver a Army h New Mexico a Colorado (20) h Nessouri		LLW LWLLLLWWL LLLLLLLLLLLLLLLLLLLLLLLL
0 22 0 29 N 5 N 12 N 19 N 24 1950 (1- Coach: 16 S 23 S 30 O 7 O 14 O 21 N 4 N 11 N 18 N 25 D 2 1951 (0- Coach: 16 S 22 S 22 S 29 O 6 O 13 O 27 N 3 N 10 N 17 1952 (1- Coach: 17 S 20 S 20 S 20 S 20 S 20 S 20 S 20 S 20	a a h h a a a -9-1/0-6 h a a a h h a a h b a a h b a h	Memphis State	14-210-380-3914-2627-4827-3455- 07-336-346-467-280-511321-497-470-416-620-340-160-16-327-3214-3326-420-1	W L L L L L L L L L L L L L L L L L L L	N 3 N 1(1 N 17 N 22 1957 Coach 2 (2 N 9 9 N 16 1 N 22 1958 Coach 2 (2 N 9 9 N 16 1 N 22 1958 N 1 1 N 8 8 2 2 1959 Coach 2 (2 N 9 9 N 16 1 N 1 N 8 8 2 2 1 1 1 1 1 1 1 1 1 1 1 1 1 1 1 1	h h a l l l l l l l l l l l l l l l l l	Kansas Marquette lowa State [hc] Michigan State (10) 2-4 Big 7) Mertes Wyoming. Brigham Young Nebraska Pacific. Colorado [hc]. lowa State Oklahoma (2) Kansas Missouri Michigan State (1) 4 Big 7) Mertes Wyoming. Colorado Utah State Nebraska. Missouri [hc]. Oklahoma (9) Kansas Missouri [hc]. Oklahoma State India State Michigan State India State Michigan State India State Indi	15-20 41-14 32-6 17-38 7-12 36-7 7-14 7-7 14-42 14-10 0-13 23-21 39-27 17-14 3-13 13-20 23-6 8-32 6-40 12-21 7-14 14-6 7-26		N 2	a Kansas a Texas Tech a lowa State Oklahoma State (canceled) /3-4 Big 8) ug Weaver a Wisconsin a Colorado h Missouri a Nebraska (6) a Oklahoma h Kansas [hc] a Arizona State h Oklahoma State h Oklahoma State a New Mexico D/0-7 Big 8) ug Weaver a Indiana a Brigham Young h Colorado a Missouri h Nebraska (2) h Oklahoma State a Oklahoma State lowa State a Oklahoma State		
0 22 0 29 N 5 N 12 N 19 N 24 1950 (1- Coach: 16 S 23 S 30 O 7 O 14 O 21 N 4 N 11 N 18 N 25 D 2 1951 (0- Coach: 15 S 22 S 22 S 29 O 6 O 13 O 27 N 3 N 10 N 17 1952 (1- Coach: 15 S 22 S 22 S 29 O 27 N 3 N 10 N 17 N 10 N 17 N 10 N 10 N 10 N 10 N 10 N 10 N 10 N 10	a a h h a a a -9-1/0-6 Ralph G a a h a a h a a h a a h a a h a a h a a h a a h a a h a h a a h a h a a h a h a a h a h a a h a h a a h a h a a h a h a a h a h a a h a h a a h a h a a a h a a a h a a a h a a a h a a a h a a a h a a a a h a a a a h a a a a h a a a a h a	Memphis State Kansas Oklahoma (3) [hc] Oklahoma State Tulsa Missouri -6 Big 7) Graham Baker Washington Colorado Marquette Missouri Oklahoma (2) lowa State [hc] Nebraska (16) Kansas Oklahoma State Wichita Big 7) et Cincinnati lowa Nebraska (forfeit) lowa State Colorado Colorado Marquette Missouri Oklahoma (2) lowa State [hc] Nebraska (16) Kansas Oklahoma State Wichita Big 7) et Cincinnati lowa Nebraska (forfeit) lowa State Colorado [hc] Kansas Oklahoma (17) Tulsa Missouri (forfeit) Big 7) ek Big 7) ek Bradley Cincinnati	14-210-380-3914-2627-4827-3455- 07-336-346-467-287-1321-497-476-6		N 3 N 1(1 N 17 N 22 1957 Coach 2 (2 N 9 9 N 16 1 N 22 1958 Coach 2 (2 N 9 9 N 16 1 N 22 1958 N 1 1 N 8 8 2 2 1959 Coach 2 (2 N 9 9 N 16 1 N 1 N 8 8 2 2 1 1 1 1 1 1 1 1 1 1 1 1 1 1 1 1	h h a	Kansas Marquette lowa State [hc] Michigan State (10) 2-4 Big 7) Mertes Wyoming Brigham Young Nebraska. Pacific Colorado [hc]. lowa State Oklahoma (2) Kansas Missouri Michigan State (1) 4 Big 7) Mertes Wyoming Colorado Utah State Missouri Nebraska. Missouri Michigan State (1) 4 Big 7) Mertes Wyoming Colorado Utah State Nebraska Missouri [hc] Oklahoma (9) Kansas Oklahoma State Iowa State Michigan State South Dakota State Oklahoma State South Dakota State Oklahoma State Oklahoma State Oklahoma State Oklahoma State South Dakota State Oklahoma State	15-20 41-14 32-6 17-38 7-12 36-7 7-14 14-10 0-13 7-13 23-21 9-27 17-14 13-13 13-20 23-6 8-32 6-40 12-21 7-14 14-6 7-26	L W W L L W L L W L L W L L W L L L W L L L L W L L L L W L L L L W L L L L L W L L L L L W L	N 2	a Kansas a Texas Tech a lowa State Oklahoma State (canceled) /3-4 Big 8) ug Weaver a Wisconsin a Colorado h Missouri a Nebraska (6) a Oklahoma h Kansas (hc] a Arizona State h lowa State h Oklahoma Indiana a Brigham Young h Colorado a Missouri h Nebraska (2) h Oklahoma (hc) la Kansas h Cincinnati a lowa State - Oklahoma Indiana a lowa State - Oklahoma State		LLW LWLLLLWWL LLLLLLLLL LLLLL
0 22 0 29 N 5 N 12 N 19 N 24 1950 (1- Coach: 16 S 23 S 30 O 7 O 14 O 21 N 11 N 18 N 25 D 2 1951 (0- Coach: 16 S 22 S 29 O 6 O 13 O 20 O 7 O 13 O 14 O 20 O 15 O 16 O 17 O 18 O 18 O 18 O 18 O 18 O 18 O 18 O 18	a a h h a a a -9-1/0 6 6 h a a h a h a a h a h a a h a h a a h a h a a h a a h a a h a a h a a a -9/0-6 a h a a a a a a a a a a a a a a a a a	Memphis State Kansas Oklahoma (3) [hc] Oklahoma State Tulsa Missouri	14-210-380-3914-2627-4827-3455-07-336-346-467-287-1321-497-470-416-6		N 3 N 10 N 17 N 22 N 2 N 1957 Coach S 21 S 28 Coach S 20 N 16 N 23 N 16 N 25 N 1958 Coach S 1958 Coach S 1958 N 16 N 25 N 2 N 3 N 16 N 25 N 3 N 16 N 25 N 3 N 16 N 25 N 2 N 3 N 16 N 2 N 1959 Coach S 1958 Coach S 1959 Coach S 19	h h a	Kansas Marquette lowa State [hc] Michigan State (10) Michigan State Myoming Mebraska Pacific Colorado [hc] lowa State Oklahoma (2) Kansas Missouri Michigan State (1) Michigan State (1) Michigan State (1) Michigan State (1) Michigan State Mebraska Missouri [hc] Michigan State Missouri [hc] Michigan State Missouri [hc] Michigan State Missouri State Missouri State Michigan	15-20 41-14 32-6 17-38 7-12 36-7 7-14 4-14 14-10 0-13 7-13 23-21 9-27 17-14 13-13 23-21 17-14 14-6 7-26 0-19 28-12 21-27 17-20 14-33 1-33 0-26 0-53	L W W L L W L L W L L L W L L L L L L L	N 2 4 1 1964 (3-7) Coach: Doi S 19 O 3 6 7 7 6 7 7 7 7 0 24 6 7 7 7 7 7 1 7 1 7 1 7 1 7 1 7 1 7 1 7	a Kansas a Texas Tech a lowa State Oklahoma State (canceled) /3-4 Big 8) ug Weaver a Wisconsin a Colorado h Missouri a Nebraska (6) a Oklahoma h Kansas [hc] a Arizona State h Oklahoma State colorado h Missouri a Brigham Young h Colorado h Missouri h Nebraska (2) h Oklahoma [hc] h Kansas h Cincinnati a lowa State cincinnati b New Assas h Cincinnati colorado colorad		
0 22 0 29 N 5 N 12 N 19 N 24 1950 (1- Coach: 16 S 23 S 30 O 7 O 14 O 21 N 4 N 11 N 18 N 25 D 2 1951 (0- Coach: 16 S 22 S 22 S 29 O 6 O 13 O 27 N 3 N 10 N 17 1952 (1- Coach: 16 S 20 S 27 N 10 N 17 N 19 N 19 N 19 N 19 N 19 N 19 N 19 N 19	a a h h a a a -9-1/0-6 Ralph G a a h h a a h a a h a a h a a h a a h a a a h a a a h a a a a h b a a a a	Memphis State	14-210-380-3914-2627-4827-3455-07-336-346-467-287-1321-497-470-416-620-340-180-180-190-1		N 3 10 10 11 11 11 11 11 11 11 11 11 11 11	h h a l l a l l a l a l a l a l a l a l	Kansas	15-20 41-14 32-6 17-38 7-12 36-7 7-14 7-7 14-42 14-10 0-13 23-21 39-27 17-14 3-13 13-20 23-6 8-32 6-40 12-21 7-14 14-6 7-26 0-19 28-12 21-27 17-20 14-33 0-26 0-53 0-36 0-36	L W W L L W L L W L L L W L L L L L L L	N 2	a Kansas a Texas Tech a lowa State Oklahoma State (canceled) /3-4 Big 8) ug Weaver a Nebraska (6) a Oklahoma h Kansas [hc] a Arizona State h Oklahoma State a New Mexico D/0-7 Big 8) ug Weaver a Indiana a Brigham Young h Colorado a Missouri h Nebraska (2) h Oklahoma [hc] a Kansas h Cincinnati a lowa State a Oklahoma State 1/0-6-1 Big 8) ug Weaver a Army h New Mexico a Colorado (20) h Missouri a Nebraska (6) a Cincinnati h New Mexico a Colorado (20) h Missouri a Nebraska (6) a Cincinnati h Kansas [hc] a Oklahoma h lowa State		LLW LWLLLLWWL LLLLLLLLL LLLLLTLL
0 22 0 29 N 5 N 12 N 19 N 24 1950 (1- Coach: F S 16 S 23 S 30 O 7 O 14 N 11 N 18 N 25 D 2 1951 (0- Coach: F S 22 S 29 O 6 O 13 O 20 O 27 N 10 N 17 1952 (1- Coach: F S 22 S 29 O 13 O 20 O 27 O 14 N 17 N 19 N 19 N 19 N 19 N 19 N 19 N 19 N 19	a a h h a a a -9-1/0-6 Ralph G a a h a h a a a h a a h a a h a a a h a a h a a h a h a a a h a h b a a a h h a a a h h a h a	Memphis State Kansas Oklahoma (3) [hc] Oklahoma State Tulsa Missouri -6 Big 7) Graham Baker Washington Colorado Marquette Missouri Oklahoma (2) Iowa State [hc] Nebraska (16) Kansas Oklahoma State Wichita Big 7) Bek Cincinnati Iowa Nebraska (forfeit) Iowa State Colorado [hc] Kansas Oklahoma (17) Tulsa Missouri (forfeit) Big 7) Bek Bradley Cincinnati Missouri (forfeit) Missouri (forfeit) Missouri (forfeit) Nebraska Oklahoma (17) Tulsa Missouri (forfeit) Missouri (forfeit) Nebraska Tulsa Oklahoma (3) Kansas (9) Wyoming.	14-210-380-3914-2627-4827-3455- 07-336-346-467-287-1321-497-476-620-340-16-621-497-270-16-327-2014-330-330-330-330-330-330-330-330-330-330-360-1		N 3 N 1(N 177 Coach 1957 Coach 1958 Coach 19	h h a l l a l l a l a l a l a l a l a l	Kansas	15-20 41-14 32-6 17-38 7-12 36-7 7-14 7-7 14-42 14-10 0-13 23-21 39-27 17-14 3-13 13-20 23-6 8-32 6-40 12-21 7-14 14-6 7-26 0-19 28-12 21-27 17-20 14-33 0-26 0-53 0-36 0-36		N 2	a Kansas a Texas Tech a lowa State Oklahoma State (canceled) /3-4 Big 8) ug Weaver a Nebraska (6) a Oklahoma h Kansas [hc] a Arizona State h Oklahoma Indiana a Brigham Young h Colorado a Missouri a Missouri b Nebraska (2) h Oklahoma Ihc] a Kansas h Cincinnati a lowa State b Oklahoma Ihc] a Kansas h Cincinnati a lowa State colorado a Missouri h Nebraska (2) h Oklahoma State colorado a Missouri h Nebraska (2) h Oklahoma State colorado a Kansas h Cincinnati a lowa State a Oklahoma State colorado (20) h Missouri a Nebraska (6) a Cincinnati a lokasas (6) a Cincinnati a Nebraska (6) a Cincinnati b New Mexico a Colorado (20) b Missouri a Nebraska (6) a Cincinnati b Kansas (hc] a Oklahoma		LLW LWLLLLWWL LLLLLLLL LLLLLTL
0 22 0 29 N 5 N 12 N 19 N 24 1950 (1- Coach: 16 S 23 S 30 O 7 O 14 O 21 N 4 N 11 N 18 N 25 D 2 1951 (0- Coach: 16 S 22 S 22 S 29 O 6 O 13 O 27 N 3 N 10 N 17 1952 (1- Coach: 16 S 20 S 27 N 10 N 17 N 19 N 19 N 19 N 19 N 19 N 19 N 19 N 19	a a h h a a a -9-1/0·6 c h a a a h a h a a h a h a a h a h a h	Memphis State	14-210-380-3914-2627-4827-3455- 07-336-346-467-280-180-160-1		N 3 10 10 11 11 11 11 11 11 11 11 11 11 11	h h a l l a l l a l a l a l a l a l a l	Kansas	15-20 41-14 32-6 17-38 7-12 36-7 7-14 7-7 14-42 14-10 0-13 23-21 39-27 17-14 3-13 13-20 23-6 8-32 6-40 12-21 7-14 14-6 7-26 0-19 28-12 21-27 17-20 14-33 0-26 0-53 0-36 0-36	L W W L L W L L W L L L W L L L L L L L	N 2	a Kansas a Texas Tech a lowa State Oklahoma State (canceled) /3-4 Big 8) ug Weaver a Nebraska (6) a Oklahoma h Kansas [hc] a Arizona State h Oklahoma State a New Mexico D/0-7 Big 8) ug Weaver a Indiana a Brigham Young h Colorado a Missouri h Nebraska (2) h Oklahoma [hc] a Kansas h Cincinnati a lowa State a Oklahoma State 1/0-6-1 Big 8) ug Weaver a Army h New Mexico a Colorado (20) h Missouri a Nebraska (6) a Cincinnati h New Mexico a Colorado (20) h Missouri a Nebraska (6) a Cincinnati h Kansas [hc] a Oklahoma h lowa State		LLW LWLLLLWWL LLLLLLLLL LLLLLTLL

4007 (4)					04	0.00			
	9/0-7 Big 8) Ince Gibson		The same of		a Oklahoma Stateh Nebraska (10)			a Tulsaa lowa State	
S 23	a Colorado State		W	N 24			0 18	a Oklahoma (17)	
S 30	h Virginia Tech		Ļ	1074 /4 7	/1 C D:= 0\			h Missouri (16) [hc]	
0 7 0 14	h Nebraska (7)a lowa State			1974 (4-7) Coach: Vin				h Kansas (forfeit) @a Nebraska (5)	
0 21	h Oklahoma [hc]		Ĺ		h Tulsa	31-14 W		h Oklahoma State	
0 28	a Arkansas (at Little Rock, Ark.)		L		h Wichita State			h Colorado	
N 4 N 11	a Kansasa Missouri		L		h Pacifica Mississippi State		@ K-Stat	e later awarded 1-0 victory by t	orfeit
N 18	h Colorado (19)		Ĺ		h Kansas (19)		1981 (2-9	/1-6 Big 8)	
N 25	a Oklahoma State		L		a lowa State	18-23 L	Coach: Jin	n Dickey	
1000 /4 /	2/2 E Di~ 0)				a Oklahoma (2)			h South Dakota	
	6/2-5 Big 8) Ince Gibson				h Missouri h Oklahoma State (17) [hc]			a Washington (15)h Drake	
S 21	h Colorado State #		W		a Nebraska (6)		0 20	a Tulsa	
S 28	a (20) Penn State (4)		L	N 23	h Colorado	33-19 W		a Missouri (13)	
0 5 0 12	a Virginia Techh lowa State		W L	1975 (3-8/	/0.7 Dia 0)			h Nebraska (19)a Kansas	
0 12	a Colorado		Ĺ		s Rainsberger			h lowa State [hc]	
0 26	h Missouri (14)		L		a Tulsa			h Oklahoma (17)	
N 2 N 9	a Oklahoma		L W		h Wichita State			a Oklahoma Statea Colorado	
N 9	a Nebraskah Kansas (7) [hc]		L VV		a Wake Forest h Texas A&M (6)		N 21	a Colorado	21-24 L
N 23	h Oklahoma State		W		h Iowa State		1982 (6-5	-1/3-3-1 Big 8)	
# First G	Game at KSU Stadium				h Oklahoma (2) [hc]		Coach: Jin		20.0
1060 /5	5/3-4 Big 8)				a Missouri (15)a Kansas			h Kentuckyh South Dakota	
	nce Gibson				h Nebraska (3)			h Wichita State	
S 20	a Baylor		W		a Oklahoma State	3-56 L		a Arizona State (13)	7-30 L
S 27	a Arizona		W	N 22	a Colorado (9)	7-33 L		h Missouri [hc]	
0 4 0 11	h Penn State (2)a Kansas		L W	1976 (1-1)	D/O-7 Big 8)			a Nebraska (6) h Kansas	
0 18	h Iowa State		W		s Rainsberger			a lowa State	
0 25	h (18) Oklahoma (11) [hc]*	59-21	W		h Brigham Young			a Oklahoma (14)	10-24 L
N 1 N 8	a (12) Missouri (14) a (15) Oklahoma State		L L		a Texas A&M (11) h Wake Forest			h Oklahoma Stateh Colorado	
N 0	h Nebraska (17)		Ĺ		a Florida State			ence Bowl (Shreveport, Louisiai	
N 22	a Colorado		Ĺ	0 9 1	h Missouri (9)			n Wisconsin	
* First w	in over a ranked opponent				a Nebraska (3)		1002 (2.0	/1 C D: 0)	
1970 (6-	5/5-2 Big 8)				h Kansasa lowa State		1983 (3-8 Coach: Jin	/1-6 Big 8) n Dickey	
	nce Gibson				a Oklahoma (17)			h Long Beach	20-28 L
S 12	h Utah State		W		h Oklahoma State (17) [hc]			a Kentucky	12-31 L
S 19 S 26	a Kentucky		L	N 20 I	h Colorado (15)	28-35 L		h TCUh Wyoming	
0 3	a Arizona Stateh Colorado (8)		W	1977 (2-9/	/0-7 Big 8)			h Wyomingh Oklahoma (9)	
0 10	h Kansas		Ĺ		s Rainsberger			a Kansas	
0 17	a lowa State		W		a Brigham Young			a Missouri	
0 24 0 31	a Oklahomah Missouri (17)		W W		h Florida Statea Wichita State			h Nebraska (1)a Oklahoma State	
N 7	h Oklahoma State [hc]		W		h Mississippi St. (18) (forfeit)			h lowa State [hc]	
N 14	a (20) Nebraska (4)	13-51	L		h Nebraska (9)	9-26 L	N 19	a Colorado	
N 21	a Florida State	7-31	L		a Oklahoma Statea Missouri		1004/2.7	-1/2-4-1 Big 8)	
1971 (5-6	6/2-5 Big 8)				h Oklahoma (4)		Coach: Jin		
Coach: Vi	nce Gibson				a Kansas	21-29 L	S 8	a Vanderbilt	14-26 L
S 11	h Utah State		L	N 12				h Tennessee Tech	
S 18 S 25	a Tulsah Brigham Young		W W	N 19	a Colorado	0-23 L		a TCU a Oklahoma (7)	
0 2	a Colorado (6)		Ë	1978 (4-7)	/3-4 Big 8)			a South Carolina	
0 9	a Kansas		L	Coach: Jim				h Kansas	
0 16 0 23	h lowa State [hc]h Oklahoma (2)		L L		a Arizonah Auburn			h Missouri [hc]a Nebraska (4)	
0 23	a Missouri		W		a Tulsa			h Oklahoma State (7)	
N 6	a Oklahoma State		W		h Air Force		N 10	a lowa State	7- 7 T
N 13	h Nebraska (1)		L		h Oklahoma State		N 17	h Colorado	38- 6 W
N 20	a Memphis State	28-21	W		a Nebraska (8) h Missouri (13) [hc]		1985 (1-1	0/1-6 Big 8)	
1972 (3-8	3/1-6 Big 8)				a Oklahoma (1)		Coach: Jin		
	nce Gibson				a lowa State			h Wichita State	
S 9 S 16	h Tulsaa Brigham Young		W L		h Colorado h Kansas			h Northern Iowa Dach: Lee Moon	6-10 L
S 23	a Arizona State (10)		Ĺ	IN 10	II Nalisas	30-20 ¥¥		h TCU	22-24 L
S 30	h Tampa		W	1979 (3-8/	(1-6 Big 8)		S 28	h North Texas State	
0 7	h Colorado (12)		L	Coach: Jim		10.00		h Oklahoma (2) [hc]	
0 14 0 21	h Kansasa lowa State (20)		W L		a Auburn h Oregon State			a Kansasa Missouri	
0 28	a Oklahoma (8)		Ĺ		a Air Force			h Nebraska (5)	
N 4	h Missouri (16)	14-31	L	0 6	h Tulsa	6- 9 L	N 9	a Oklahoma State (10)	3-35 L
N 11 N 18	h Oklahoma State [hc]		L L		h lowa State [hc] h Oklahoma (9)			h Iowa Statea Colorado	
N 18	a Nebraska (5)	1-09	L		h Oklahoma (9)a Missouri		N 23	a \u000000101auU	U-3U L
							1986 (2-9	/1 C D:~ 0)	
	6/2-5 Big 8)			N 3					
Coach: Vi	nce Gibson	10.01		N 10	h Nebraska (2)	12-21 L	Coach: Sta	an Parrish	05 7 111
Coach: Vi S 15	nce Gibson a Florida (14)		L W	N 10 N 17	h Nebraska (2)a Oklahoma State	12-21 L 15-42 L	Coach: Sta A 30	an Parrish h Western Illinois	
Coach: Vi	nce Gibson	21- 0	L W W	N 10 N 17	h Nebraska (2)	12-21 L 15-42 L	Coach: Sta A 30 S 6	an Parrish	7-41 L
Coach: Vi S 15 S 22 S 29 O 6	nce Gibson a Florida (14)	21- 0 17- 0 21-16	W W W	N 10 I N 17 : N 24 :	h Nebraska (2)a Oklahoma Statea Colorado	12-21 L 15-42 L	Coach: Sta A 30 S 6 S 13 S 20	an Parrish h Western Illinois a Texas Tech h Northern Iowa a TCU	7-41 L 0-17 L 22-35 L
Coach: Vi S 15 S 22 S 29 O 6 O 13	nce Gibson a Florida (14) h Tulsa a Tampa h Memphis State a Kansas (19)	21- 0 17- 0 21-16 18-25	W W W L	N 10 N 17 N 24 N 2	h Nebraska (2)	12-21 L 15-42 L 6-21 L	Coach: Sta A 30 S 6 S 13 S 20 O 4	an Parrish h Western Illinois	7-41 L0-17 L22-35 L10-56 L
Coach: Vi S 15 S 22 S 29 O 6	nce Gibson a Florida (14) h Tulsa a Tampa h Memphis State a Kansas (19) h lowa State	21- 0 21- 0 21-16 21-19	W W W	N 10 N 17 N 24 S 1980 (4-7) Coach: Jim S 13 S 13	h Nebraska (2)a Oklahoma Statea Colorado	12-21 L15-42 L6-21 L	Coach: Sta A 30 S 6 S 13 S 20 O 4 O 18	an Parrish h Western Illinois a Texas Tech h Northern Iowa a TCU	7-41 L0-17 L22-35 L10-56 L29-12 W
Coach: Vi S 15 S 22 S 29 O 6 O 13 O 20	nce Gibson a Florida (14) h Tulsa a Tampa h Memphis State a Kansas (19) h lowa State	21- 0 21- 16 21-16 18-25 21-19	W W W L	N 10 N 17 N 24 S 13 S 20 N 10 N 17 N 17 N 18 N	h Nebraska (2)	12-21 L6-21 L	Coach: Sta A 30 S 6 S 13 S 20 O 4 O 18 O 25	an Parrish h Western Illinois	7-41 L0-17 L22-35 L10-56 L29-12 W6-17 L

N 8	h Oklahoma State	3-23	1993 (9_2	-1/4-2-1 Big 8)		0 10	a (5) Colorado (14)	16-9 W
N 15	a lowa State	19-48 L	Coach: Bil	I Snyder		0 17	h (4) Oklahoma State	52-20 W
N 22	h Colorado	3-49 L		kings: 20th-AP, 18th-CNN/USA Toda h New Mexico State			h (4) Iowa State [hc]	
1987 (0-1	10-1/0-6-1 Big 8)			h New Mexico Stateh Western Kentucky			a (4) Kansas a (4) Baylor	
Coach: St	tan Parrish			a Minnesota	30-25 W	N 14	h (2) Nebraska (11)	40-30 W
	h Austin Peay Stateh			h UNLVh Kansas			a (2) Missouri (19)ampionship Game (St. Louis, Mi	
	h Armya lowa (19)			a Nebraska (6)			n (2) Texas A&M (10)	
0 3	h Tulsa	25-37 L	0 23	h Colorado (16)	16-16 T	Alamo Bo	wl (San Antonio, Texas)	
	a Missouri			h (25) Oklahoma (13) [hc]		D 29 (TU)		
	h Oklahoma (1) [hc]a Nebraska (2)	10-59 L 3-56 L		a (18) Iowa Stateh (24) Missouri			sas State earned its first No. 1 ran v. 29 in the ESPN/USA Today Coad	
	a Oklahoma State (12)	7-56 L		a (20) Oklahoma State		1101. 0 110	v. 20 m the Lot Myoon roday code	mos r on.
,	h Kansas			owl (Tucson, Arizona)	50.17		1/7-1 Big 12)	
	a lowa Stateh Colorado		D 29 (w)	n (20) Wyoming	52-17 W	Coach: Bi	ll Snyder rth Division Co-Champions	
IN 21	II Colorado	0-41 L	1994 (9-3	/5-2 Big 8)			kings: 6th-AP, 6th-ESPN/USA Too	lay Coaches
	11/0-7 Big 8)		Coach: Bil				h (17) Temple	
	tan Parrish a Tulsa	9-35 L		kings: 19th-AP, 16th-CNN/USA Toda h Louisiana-Lafayette			h (16) Texas-El Paso a (15) Iowa State	
	h lowa (17)			h Rice			a (13) Texas (15)	
	a Tulane			h Minnesota			h (9) Kansas	
	h Louisiana Tech [hc]h Missouri		0 6 (ТН) О 15	a (19) Kansas h (16) Nebraska (2)			h (9) Utah Statea (7) Oklahoma State	
	a Oklahoma (10)		0 10	a (19) Colorado (2)a		0 20	h (6) Baylor [hc]	
	h Nebraska (5)			a (23) Oklahoma (25)	37-20 W		h (6) Colorado	
	h Oklahoma State (12)			h (15) Iowa State [hc]			a (5) Nebraska (7)	
	a Kansash lowa State			a (11) Missouri h (11) Oklahoma State			h (9) Missouri owl (San Diego, California)	66- 0 W
	a Colorado			a (11) UNLV		D 29 (w)		24-20 W
20	0000000		Aloha Bov	vl (Honolulu, Hawaii)		2 20 (11)	(, , , , , , , , , , , , , , , , , ,	
	10/0-7 Big 8)		D 25 (SU)	n (11) Boston College	7-12 L		3/6-2 Big 12)	
Coach: Bi S 9	ılı Snyder a Arizona State	0-31 L	1995 (10-	2/5-2 Big 8)		Coach: Bi Rig 12 No	ıı Snyder rth Division Co-Champions	
	h Northern Iowa		Coach: Bil				kings: 9th-AP, 8th-ESPN/USA Too	lay Coaches
	h Northern Illinois			kings: 7th-AP and UPI, 6th-CNN/USA			n (8) lowa#	
	h North Texas State			h Temple			h (8) Louisiana Tech	
	a Nebraska (4) a Oklahoma State			a (21) Cincinnati h (19) Akron			h (7) Ball Stateh (4) North Texas	
	h Missouri			h (16) Northern Illinois			a (5) Colorado	
	h Kansas [hc]			h (13) Missouri			a (4) Kansas	
	a lowa State			a (8) Oklahoma State a (8) Nebraska (2)			h (2) Oklahoma (8)	
	a Oklahomah Colorado (2)			a (8) Nebraska (2) h (14) Kansas (6)			h (10) Texas Tech [hc]a (10) Texas A&M	
11 10	11 Ollorado (2)			h (9) Oklahoma (25) [hc]			h (19) Iowa State	
	6/2-5 Big 8)			a (7) Iowa State			h (16) Nebraska (4)	
Coach: Bi S 8	ıll Snyder h Western Illinois	27-6 W		h (7) Colorado (9)owl (San Diego, California)	17-27 L		a (9) Missouri ampionship Game (Kansas City,	
	h New Mexico State		D 29 (F)		54-21 W		n (8) Oklahoma (1)	
	a Northern Illinois			(,			owl (Dallas, Texas)	
S 29						Cotton Bo	IWI (Dallas, IGNAS)	
	h New Mexico	38-6 W		/6-2 Big 12)		J 1 (M)	n (11) Tennessee (21)	
0 6	h New Mexicoh Nebraska (8)	38-6 W 8-45 L	Coach: Bil	l Snyder	y Coachas	J 1 (M)		
0 6 0 13	h New Mexico	38-6 W 8-45 L 23-17 W	Coach: Bil Final Ran	l Snyder kings: 17th-AP, 17th-CNN/USA Toda		J 1 (M) # Eddie I	n (11) Tennessee (21)Robinson Football Classic (Kansa	
0 6 0 13 0 20 0 27	h New Mexico		Coach: Bil Final Ran A 31 S 7	Snyder kings: 17th-AP, 17th-CNN/USA Toda h (21) Texas Tech #h h (21) Indiana State	21-14 W 59-3 W	J 1 (M) # Eddie I 2001 (6-6 Coach: Bi	n (11) Tennessee (21) Robinson Football Classic (Kansa i/3-5 Big 12) Il Snyder	as City, Missouri)
0 6 0 13 0 20 0 27 N 3	h New Mexico		Coach: Bil Final Ran . A 31 S 7 S 14	Snyder kings: 17th-AP, 17th-CNN/USA Toda h (21) Texas Tech #	21-14 W 59-3 W 35-0 W	J 1 (M) # Eddie I 2001 (6-6 Coach: Bil S 8	n (11) Tennessee (21) Robinson Football Classic (Kansa y/3-5 Big 12) Il Snyder a (12) Southern California	as City, Missouri) 10- 6 W
0 6 0 13 0 20 0 27 N 3 N 10	h New Mexico		Coach: Bil Final Ran . A 31 S 7 S 14 S 21	Snyder kings: 17th-AP, 17th-CNN/USA Toda h (21) Texas Tech #	21-14 W59-3 W35-0 W34-7 W	J 1 (M) # Eddie I 2001 (6-6 Coach: Bi S 8 S 15	n (11) Tennessee (21)	as City, Missouri)10-6 Wpd
0 6 0 13 0 20 0 27 N 3 N 10	h New Mexico		Coach: Bil Final Ran . A 31 S 7 S 14 S 21 O 5	Snyder kings: 17th-AP, 17th-CNN/USA Toda h (21) Texas Tech #	21-14 W59-3 W35-0 W34-7 W3-39 L	J 1 (M) # Eddie I 2001 (6-6 Coach: Bi S 8 S 15 S 22	n (11) Tennessee (21)	
0 6 0 13 0 20 0 27 N 3 N 10 N 17	h New Mexico		Coach: Bil Final Ran. A 31 S 7 S 14 S 21 O 5 O 12 O 19	Snyder Kings: 17th-AP, 17th-CNN/USA Toda h (21) Texas Tech # h (21) Indiana State h (17) Cincinnati a (16) Rice h (16) Nebraska (6) a (22) Missouri a (21) Texas A&M	21-14 W59-3 W35-0 W34-7 W3-39 L35-10 W23-20 W	J 1 (M) # Eddie I 2001 (6-6 Coach: Bi S 8 S 15 S 22 S 29 O 6	n (11) Tennessee (21)	
0 6 0 13 0 20 0 27 N 3 N 10 N 17 1991 (7-4 Coach: Bi	h New Mexico	38-6 W 8-45 L 23-17 W 10-31 L 24-27 L 28-14 W 7-34 L 3-64 L	Coach: Bil Final Ran. A 31 S 7 S 14 S 21 O 5 O 12 O 19 O 26	Snyder Kings: 17th-AP, 17th-CNN/USA Toda	21-14 W	J 1 (M) # Eddie I 2001 (6-6 Coach: Bi S 8 S 15 S 22 S 29 O 6 O 13	n (11) Tennessee (21)	
0 6 0 13 0 20 0 27 N 3 N 10 N 17 1991 (7-4 Coach: Bi S 7	h New Mexico h Nebraska (8) h Oklahoma State a Missouri a Kansas h Iowa State [hc] a Oklahoma a Colorado (2) 4/4-3 Big 8) ill Snyder h Indiana State	38-6 W 8-45 L 23-17 W 10-31 L 24-27 L 28-14 W 7-34 L 3-64 L	Coach: Bil Final Ran. A 31 S 7 S 14 S 21 O 5 O 12 O 19 O 26 N 9	Snyder Kings: 17th-AP, 17th-CNN/USA Toda	21-14 W	J 1 000 # Eddie I 2001 (G-6 Coach: Bi S 8 S 15 S 22 S 29 O 6 O 13 O 20	n (11) Tennessee (21)	
0 6 0 13 0 20 0 27 N 3 N 10 N 17 1991 (7-4 Coach: Bi S 7 S 14	h New Mexico	38-6 W 8-45 L 23-17 W 10-31 L 24-27 L 28-14 W 7-34 L 3-64 L	Coach: Bil Final Ran. A 31 S 7 S 14 S 21 O 5 O 12 O 19 O 26 N 9 N 16	Snyder Kings: 17th-AP, 17th-CNN/USA Toda		J 1 000 # Eddie I 2001 (6-6 Coach: Bi S 8 S 15 S 22 S 29 O 6 O 13 O 20 O 27	n (11) Tennessee (21)	
0 6 0 13 0 20 0 27 N 3 N 10 N 17 1991 (7-4 Coach: Bi S 7 S 14 S 21 S 28	h New Mexico h Nebraska (8) h Oklahoma State a Missouri a Kansas h Iowa State [hc] a Oklahoma a Colorado (2) 4/4-3 Big 8) ill Snyder h Indiana State h Indiana State h Northern Illinois a Washington (4)	38-6 W 8-45 L 23-17 W 10-31 L 24-27 L 28-14 W 7-34 L 3-64 L 26-25 W 41-7 W 34-17 W 34-17 W 3-56 L	Coach: Bif Final Ran A 31 S 7 S 14 S 21 O 5 O 12 O 19 O 26 N 9 N 16 N 23 Cotton Bo	Snyder	21-14 W 59-3 W 35-0 W 34-7 W 3-39 L 35-10 W 23-20 W 42-35 W 38-12 W 0-12 L 35-20 W	J 1 000 # Eddie I 2001 (6-6 Coach: Bi S 8 S 15 S 22 S 29 O 6 O 13 O 20 O 27 N 3 N 10	n (11) Tennessee (21)	
0 6 0 13 0 20 0 27 N 3 N 10 N 17 1991 (7-4 Coach: Bi S 7 S 14 S 21 S 28 0 12	h New Mexico h Nebraska (8) h Oklahoma State a Missouri a Kansas h Iowa State (hc) a Oklahoma a Colorado (2) 4/4-3 Big 8) iil Snyder h Indiana State h Iodaho State h Northern Illinois a Washington (4) h Kansas (hc)	38-6 W 8-45 L 23-17 W 10-31 L 24-27 L 28-14 W 7-34 L 3-64 L 26-25 W 41-7 W 34-17 W 3-56 L 16-12 W	Coach: Bif Final Ran A 31 S 7 S 14 S 21 O 5 O 12 O 19 O 26 N 9 N 16 N 23 Cotton Bo	Snyder	21-14 W 59-3 W 35-0 W 34-7 W 3-39 L 35-10 W 23-20 W 42-35 W 38-12 W 0-12 L 35-20 W	J 1 000 # Eddie I 2001 (6-6 Coach: Bi S 8 S 15 S 22 S 29 O 6 O 13 O 20 O 27 N 3 N 10 N 17	n (11) Tennessee (21)	
0 6 0 13 0 20 0 27 N 3 N 10 N 17 1991 (7-4 Coach: Bi S 7 S 14 S 21 S 28 0 12 0 19	h New Mexico h Nebraska (8) h Oklahoma State a Missouri a Kansas h Iowa State [hc] a Oklahoma a Colorado (2) 4/4-3 Big 8) iill Snyder h Indiana State h Idaho State h Northern Illinois a Washington (4) h Kansas (hc] a Nebraska (9)	38-6 W 8-45 L 23-17 W 10-31 L 24-27 L 28-14 W 7-34 L 3-64 L 26-25 W 41-7 W 34-17 W 34-17 W 16-12 W 31-38 L	Coach: Bil Final Ran A 31 S 7 S 14 S 21 O 5 O 12 O 19 O 26 N 9 N 16 N 23 Cotton Bo	Snyder	21-14 W 59-3 W 35-0 W 34-7 W 3-39 L 35-10 W 23-20 W 42-35 W 38-12 W 0-12 L 35-20 W	J 1 000 # Eddie I 2001 (6-6 Coach: Bi S 8 S 15 S 22 S 29 O 6 O 13 O 20 O 27 N 3 N 10 N 17 N 24	n (11) Tennessee (21)	
0 6 0 13 0 20 0 27 N 3 N 10 N 17 1991 (7-4 Coach: Bi S 7 S 14 S 21 S 28 O 12 O 19 O 26 N 2	h New Mexico h Nebraska (8) h Oklahoma State a Missouri a Kansas h Iowa State [hc] a Oklahoma Colorado (2) 4/4-3 Big 8) iill Snyder h Indiana State h Northern Illinois a Washington (4) h Kansas [hc] a Nebraska (9) h Colorado (16) a Oklahoma (21)	38-6 W 8-45 L 23-17 W 10-31 L 24-27 L 28-14 W 7-34 L 3-64 L 26-25 W 41-7 W 34-17 W 31-38 L 0-10 L 7-28 L	Coach: Bil Final Ran A 31 S 7 S 14 S 21 O 5 O 12 O 19 O 26 N 9 N 16 N 23 Cotton Bo J 1 (W)	Snyder	21-14 W 59-3 W 35-0 W 34-7 W 3-39 L 35-10 W 23-20 W 42-35 W 38-12 W 0-12 L 35-20 W	J 1 000 # Eddie I 2001 (6-6 Coach: Bi S 8 S 15 S 22 S 29 O 6 O 13 O 20 O 27 N 3 N 10 N 17 N 24 Insight.cc	n (11) Tennessee (21)	
0 6 0 13 0 20 0 27 N 3 N 10 N 17 1991 (7-4 Coach: Bi S 7 S 14 S 21 S 28 O 12 O 19 O 26 N 2	h New Mexico h Nebraska (8) h Oklahoma State a Missouri a Kansas h Iowa State (hc) a Oklahoma a Colorado (2) 4/4-3 Big 8) iil Snyder h Indiana State h Iodaho State h Northern Illinois a Washington (4) h Kansas (hc) a Nebraska (9) h Colorado (16) a Oklahoma (21) a Iowa State	38-6 W 8-45 L 23-17 W 10-31 L 24-27 L 28-14 W 7-34 L 3-64 L 26-25 W 41-7 W 34-17 W 3-56 L 16-12 W 31-38 L 0-10 L 7-28 L 37-7 W	Coach: Bil Final Ran A 31 S 7 S 14 S 21 O 5 O 12 O 19 O 26 N 9 N 16 N 23 Cotton Bo J 1 (w) 1997 (11- Coach: Bil Final Ran	Snyder		J 1 000 # Eddie I 2001 (6-6 Coach: Bi S 8 S 15 S 22 S 29 O 6 O 13 O 20 O 27 N 3 N 10 N 17 N 24 Insight. cc	n (11) Tennessee (21)	
0 6 0 13 0 20 0 27 N 3 N 10 N 17 1991 (7-4 Coach: Bi S 7 S 14 S 21 S 28 0 12 0 19 0 26 N 2 N 9 N 16	h New Mexico h Nebraska (8) h Oklahoma State a Missouri a Kansas h Iowa State [Inc] a Oklahoma a Colorado (2) 4/4-3 Big 8) iill Snyder h Indiana State h Idaho State h Northern Illinois a Washington (4) h Kansas (hc] a Nebraska (9) h Colorado (16) a Oklahoma (21) a Iowa State h Missouri	38-6 W 8-45 L 23-17 W 10-31 L 24-27 L 28-14 W 7-34 L 3-64 L 26-25 W 41-7 W 34-17 W 34-17 W 31-38 L 0-10 L 7-28 L 37-7 W 32-0 W	Coach: Bil Final Ran A 31 S 7 S 14 S 21 O 5 O 12 O 19 O 26 N 9 N 16 N 23 Cotton Bo J 1 (W) 1997 (11- Coach: Bil Final Ran S 6	Snyder		J 1 000 # Eddie I 2001 (6-6 Coach: Bi S 8 S 15 S 22 S 29 O 6 O 13 O 20 O 27 N 3 N 10 N 17 N 24 Insight. cc D 29	n (11) Tennessee (21)	
0 6 0 13 0 20 0 27 N 3 N 10 N 17 1991 (7-4 Coach: Bi S 7 S 14 S 21 S 28 0 12 0 19 0 26 N 2 N 9 N 16	h New Mexico h Nebraska (8) h Oklahoma State a Missouri a Kansas h Iowa State (hc) a Oklahoma a Colorado (2) 4/4-3 Big 8) iil Snyder h Indiana State h Iodaho State h Northern Illinois a Washington (4) h Kansas (hc) a Nebraska (9) h Colorado (16) a Oklahoma (21) a Iowa State	38-6 W 8-45 L 23-17 W 10-31 L 24-27 L 28-14 W 7-34 L 3-64 L 26-25 W 41-7 W 34-17 W 34-17 W 31-38 L 0-10 L 7-28 L 37-7 W 32-0 W	Coach: Bil Final Ran A 31 S 7 S 14 S 21 O 5 O 12 O 19 O 26 N 9 N 16 N 23 Cotton Bo J 1 (W) 1997 (11- Coach: Bil Final Ran S 6 S 13	Snyder		J 1 000 # Eddie I 2001 (6-6 Coach: Bi S 8 S 15 S 22 S 29 O 6 O 13 O 20 O 27 N 3 N 10 N 17 N 24 Insight. cc D 29 2002 (11- Coach: Bi	n (11) Tennessee (21)	
0 6 0 13 0 20 0 27 N 3 N 10 N 17 1991 (7-4 Coach: Bi S 7 S 14 S 21 S 28 O 12 O 19 O 26 N 2 N 9 N 16 N 23	h New Mexico h Nebraska (8) h Oklahoma State a Missouri a Kansas h Iowa State (Inc) a Oklahoma a Colorado (2) 4/4-3 Big 8) iil Snyder h Indiana State h Iodaho State h Northern Illinois a Washington (4) h Kansas (hc) a Nebraska (9) h Colorado (16) a Oklahoma (21) a Iowa State h Missouri a Oklahoma State	38-6 W 8-45 L 23-17 W 10-31 L 24-27 L 28-14 W 7-34 L 3-64 L 26-25 W 41-7 W 34-17 W 34-17 W 31-38 L 0-10 L 7-28 L 37-7 W 32-0 W	Coach: Bil Final Ran A 31 S 7 S 14 S 21 O 5 O 12 O 19 O 26 N 9 N 16 N 23 Cotton Bo J 1 (W) 1997 (11- Coach: Bil Final Ran S 6 S 13 S 27 O 4	Snyder		J 1 000 # Eddie I 2001 (6-6 Coach: Bi S 8 S 15 S 22 S 29 O 6 O 13 O 20 O 27 N 3 N 10 N 17 N 24 Insight.cc D 29 2002 (11- Coach: Bi Final Ram	n (11) Tennessee (21)	
0 6 0 13 0 20 0 27 N 3 N 10 N 17 1991 (7-4 Coach : Bi S 7 S 14 S 21 S 28 0 12 0 19 0 26 N 2 N 2 N 2 N 2 N 2 N 2 N 2 N 2 N 2 N 2	h New Mexico h Nebraska (8) h Oklahoma State a Missouri a Kansas h Iowa State [Inc] a Oklahoma a Colorado (2) 4/4-3 Big 8) iill Snyder h Indiana State h Idaho State h Idaho State h Northern Illinois a Washington (4) h Kansas (hc] a Nebraska (9) h Colorado (16) a Oklahoma (21) a Iowa State h Missouri a Oklahoma (21) a Iowa State h Missouri a Oklahoma State h Missouri a Oklahoma State 6/2-5 Big 8) iil Snyder	38-6 W 8-45 L 23-17 W 10-31 L 24-27 L 28-14 W 7-34 L 3-64 L 26-25 W 41-7 W 34-17 W 34-17 W 31-38 L 0-10 L 7-28 L 37-7 W 32-0 W 36-26 W	Coach: Bil Final Ran A 31 S 7 S 14 S 21 O 5 O 12 O 19 O 26 N 9 N 16 N 23 Cotton Bo J 1 (W) 1997 (11- Coach: Bil Final Ran S 6 S 13 S 27 O 4 O 11	Snyder		J 1 000 # Eddie 2001 (6-6 Coach: Bi S 8 S 15 S 22 S 29 O 6 O 13 O 20 O 27 N 3 N 10 N 17 N 24 Insight.cc D 29 2002 (11- Coach: Bi Final Ran A 31 S 7	n (11) Tennessee (21)	
0 6 0 13 0 20 0 27 N 3 N 10 N 17 1991 (7-4 Coach: Bi S 7 S 14 S 21 S 28 0 12 0 19 0 26 N 2 N 9 N 16 N 23 1992 (5-6 Coach: Bi S 19	h New Mexico h Nebraska (8) h Oklahoma State a Missouri a Kansas h Iowa State [hc] a Oklahoma a Colorado (2) 4/4-3 Big 8) ill Snyder h Northern Illinois a Washington (4) h Indiana State h Northern Illinois a Washington (4) h Kansas [hc] a Nebraska (9) h Colorado (16) a Oklahoma (21) a Iowa State h Missouri a Oklahoma h M	38-6 W 8-45 L 23-17 W 10-31 L 24-27 L 28-14 W 7-34 L 3-64 L 26-25 W 41-7 W 34-17 W 34-17 W 3-56 L 16-12 W 31-38 L 0-10 L 7-28 L 37-7 W 32-0 W 36-26 W	Coach: Bil Final Ran A 31 S 7 S 14 S 21 O 5 O 12 O 19 O 26 N 9 N 16 N 23 Cotton Bo J 1 (W) 1997 (11- Coach: Bil Final Ran S 6 S 13 S 27 O 4 O 11 O 18	Snyder		J 1 000 # Eddie I 2001 (6-6 Coach: Bi S 8 S 15 S 22 S 29 O 6 O 13 O 20 O 27 N 3 N 10 N 17 N 24 Insight. cc D 29 2002 (11- Coach: Bi Final Ran A 31 S 7 S 14	n (11) Tennessee (21)	
0 6 0 13 0 20 0 27 N 3 N 10 N 17 1991 (7-4 Coach: Bi S 7 S 14 S 21 S 28 O 12 O 19 O 26 N 2 N 9 N 16 N 23 1992 (5-6 Coach: Bi S 7	h New Mexico h Nebraska (8) h Oklahoma State a Missouri a Kansas h Iowa State [Inc] a Oklahoma a Colorado (2) 4/4-3 Big 8) iill Snyder h Indiana State h Idaho State h Idaho State h Northern Illinois a Washington (4) h Kansas (hc] a Nebraska (9) h Colorado (16) a Oklahoma (21) a Iowa State h Missouri a Oklahoma (21) a Iowa State h Missouri a Oklahoma State h Missouri a Oklahoma State 6/2-5 Big 8) iil Snyder	38-6 W 8-45 L 23-17 W 10-31 L 24-27 L 28-14 W 7-34 L 3-64 L 26-25 W 41-7 W 34-17 W 3-56 L 16-12 W 31-38 L 0-10 L 7-28 L 37-7 W 32-0 W 36-26 W	Coach: Bil Final Ran A 31 S 7 S 14 S 21 O 5 O 12 O 19 O 26 N 9 N 16 N 23 Cotton Bo J 1 (W) 1997 (11- Coach: Bil Final Ran S 6 S 13 S 27 O 4 O 11 O 18 O 25 N 1	Snyder		J 1 000 # Eddie I 2001 (6-6 Coach: Bi S 8 S 15 S 22 S 29 O 6 O 13 O 20 O 27 N 3 N 10 N 17 N 24 Insight. cc D 29 2002 (11- Coach: Bi Final Ran A 31 S 7 S 14 S 21	n (11) Tennessee (21)	
0 6 0 13 0 20 0 27 N 3 N 10 N 17 1991 (7-4 Coach: Bi S 7 S 14 S 21 S 28 0 12 0 19 0 26 N 2 N 9 N 16 N 23 1992 (5-6 Coach: Bi S 19 S 26 O 19 O 26 O 19 O 26 O 19 O 26 O 19 O 26 O 19 O 19 O 19 O 19 O 19 O 19 O 19 O 19	h New Mexico h Nebraska (8) h Oklahoma State a Missouri a Kansas h Iowa State [Inc] a Oklahoma a Colorado (2) 4/4-3 Big 8) iill Snyder h Indiana State h Indiana State h Northern Illinois a Washington (4) h Kansas (hc] a Nebraska (9) h Colorado (16) a Oklahoma (21) a Iowa State h Missouri a Iowa State h Montana h Temple h New Mexico State a Kansas	38-6 W 8-45 L 23-17 W 10-31 L 24-27 L 28-14 W 7-34 L 3-64 L 26-25 W 41-7 W 34-17 W 34-17 W 33-56 L 16-12 W 31-38 L 0-10 L 7-28 L 37-7 W 32-0 W 36-26 W	Coach: Bil Final Ran A 31 S 7 S 14 S 21 O 5 O 12 O 19 O 26 N 9 N 16 N 23 Cotton Bo J 1 (W) 1997 (11- Coach: Bil Final Ran S 6 S 13 S 27 O 4 O 11 O 18 O 25 N 1 N 8	Snyder		J 1 000 # Eddie I 2001 (6-6 Coach: Bi S 8 S 15 S 22 S 29 O 6 O 13 O 20 O 27 N 3 N 10 N 17 N 24 Insight. cc D 29 2002 (11- Coach: Bi Final Ran A 31 S 7 S 14 S 21 O 5 O 12	n (11) Tennessee (21)	
0 6 0 13 0 20 0 27 N 3 N 10 N 17 1991 (7-4 Coach: Bi S 7 S 14 S 21 S 28 0 12 0 19 0 26 N 2 N 9 N 16 N 23 1992 (5-6 Coach: Bi S 7 S 19 S 20 S 19 S 19 S 20 S 19 S 19 S 20 S 19 S 19 S 19 S 19 S 19 S 19 S 19 S 19	h New Mexico h Nebraska (8) h Oklahoma State a Missouri a Kansas h Iowa State [hc] a Oklahoma a Colorado (2) 4/4-3 Big 8) ill Snyder h Montana a Nebraska (9) h Indiana State h Northern Illinois a Washington (4) h Kansas [hc] a Nebraska (9) h Colorado (16) a Nebraska (9) h Colorado (16) a Oklahoma (21) a lowa State h Missouri a Oklahoma State a Oklahoma State h Missouri a Oklahoma State a Oklahoma State h Montana h Temple h New Mexico State a Kansas a Utah State	38-6 W 8-45 L 23-17 W 10-31 L 24-27 L 28-14 W 7-34 L 3-64 L 26-25 W 41-7 W 34-17 W 34-17 W 31-38 L 0-10 L 7-28 L 37-7 W 32-0 W 36-26 W	Coach: Bil Final Ran A 31 S 7 S 14 S 21 O 5 O 12 O 19 O 26 N 9 N 16 N 23 Cotton Bo J 1 (W) 1997 (11- Coach: Bil Final Ran S 6 S 13 S 27 O 4 O 11 O 18 O 25 N 1 N 8 N 15	Snyder		J 1 000 # Eddie I 2001 (6-6 Coach: Bi S 8 S 15 S 22 S 29 O 6 O 13 O 20 O 27 N 3 N 10 N 17 N 24 Insight. cc D 29 2002 (11- Coach: Bi Final Ran A 31 S 7 S 14 S 21 O 5 O 12 O 19	n (11) Tennessee (21)	
0 6 0 13 0 20 0 27 N 3 N 10 N 17 1991 (7-4 Coach: Bi S 7 S 14 S 21 S 28 O 12 O 19 O 26 N 2 N 9 N 16 N 23 1992 (5-6 Coach: Bi S 21 S 28 O 12 O 19 O 26 O 26 O 26 O 20 O 20 O 20 O 20 O 20 O 20 O 20 O 20	h New Mexico h Nebraska (8) h Oklahoma State a Missouri a Kansas h Iowa State [hc] a Oklahoma a Colorado (2) 4/4-3 Big 8) ill Snyder h Indiana State h Idaho State h Northern Illinois a Washington (4) h Kansas [hc] a Nebraska (9) h Colorado (16) a Oklahoma (21) a Iowa State h Missouri a Oklahoma State h Montana h Temple h New Mexico State a Kansas a Utah State a Colorado (9)	38-6 W 8-45 L 23-17 W 10-31 L 24-27 L 28-14 W 7-34 L 3-64 L 26-25 W 41-7 W 34-17 W 3-56 L 16-12 W 31-38 L 0-10 L 7-28 L 37-7 W 32-0 W 36-26 W 27-12 W 35-14 W 19-0 W 7-31 L 16-28 L 7-54 L	Coach: Bil Final Ran A 31 S 7 S 14 S 21 O 5 O 12 O 19 O 26 N 9 N 16 N 23 Cotton Bo J 1 (W) 1997 (11- Coach: Bil Final Ran S 6 S 13 S 27 O 4 O 11 O 18 O 25 N 1 N 8 N 15 N 22	Snyder		J 1 000 # Eddie I 2001 (6-6 Coach: Bi S 8 S 15 S 22 S 29 O 6 O 13 O 20 O 27 N 3 N 10 N 17 N 24 Insight. cc D 29 2002 (11- Coach: Bi Final Ran A 31 S 7 S 14 S 21 O 5 O 12 O 19 O 26	n (11) Tennessee (21)	
0 6 0 13 0 20 0 27 N 3 N 10 N 17 1991 (7-4 Coach: Bi S 7 S 14 S 21 S 28 O 12 O 19 O 26 N 2 N 9 N 16 N 23 1992 (5-6 Coach: Bi S 21 S 28 O 12 O 19 O 26 O 26 O 26 O 20 O 20 O 20 O 20 O 20 O 20 O 20 O 20	h New Mexico h Nebraska (8) h Oklahoma State a Missouri a Kansas h Iowa State [Inc] a Oklahoma a Colorado (2) 4/4-3 Big 8) iill Snyder h Indiana State h Idaho State h Northern Illinois a Washington (4) h Kansas (hc] a Nebraska (9) h Colorado (16) a Oklahoma (21) a Iowa State h Missouri a Iowa State h Montana h Temple h New Mexico State a Lidah State a Colorado (9) a Oklahoma h Iowa State [hc]	38-6 W 8-45 L 23-17 W 10-31 L 24-27 L 28-14 W 7-34 L 3-64 L 26-25 W 41-7 W 34-17 W 34-17 W 33-138 L 0-10 L 7-28 L 37-7 W 32-0 W 36-26 W 27-12 W 35-14 W 19-0 W 7-31 L 16-28 L 7-54 L 11-6-28 L 7-54 L 14-16 L 22-13 W	Coach: Bil Final Ran A 31 S 7 S 14 S 21 O 5 O 12 O 19 O 26 N 9 N 16 N 23 Cotton Bo J 1 (W) 1997 (11- Coach: Bil Final Ran S 6 S 13 S 27 O 4 O 11 O 18 O 25 N 1 N 8 N 15 N 22	Snyder	21-14 W	J 1 000 # Eddie I 2001 (6-6 Coach: Bi S 8 S 15 S 22 S 29 O 6 O 13 O 20 O 27 N 3 N 10 N 17 N 24 Insight Coach: Bi Final Ran A 31 S 7 S 14 S 21 O 5 O 12 O 19 O 26 N 9	n (11) Tennessee (21)	10-6 W ppd 64-0 W 37-38 L 6-16 L 19-38 L 24-31 L 40-6 W 24-3 W 21-31 L 40-7 W 24-3 W 21-31 L 40-7 W 24-3 W 31-35 L 44-9 W 14-17 L 44-10 W 64-0 W 66-0
0 6 0 13 0 20 0 27 N 3 N 10 N 17 1991 (7-4 Coach: Bi S 7 S 14 S 21 S 28 0 12 0 19 0 26 N 2 N 9 N 16 N 23 1992 (5-6 Coach: Bi S 7 S 19 S 26 O 3 O 10 O 31 N 17	h New Mexico h Nebraska (8) h Oklahoma State a Missouri a Kansas h Iowa State [hc] a Oklahoma a Colorado (2) 4/4-3 Big 8) iill Snyder h Indiana State h Northern Illinois a Washington (4) h Kansas [hc] a Nebraska (9) h Colorado (16) a Nebraska (9) h Colorado (16) a Oklahoma (21) a Iowa State h Missouri a Oklahoma State h Missouri a Oklahoma State h Missouri a Utah State h Missouri a Utah State a Colorado (9) a Kansas a Utah State a Colorado (9) a Oklahoma h Temple h New Mexico State a Colorado (9) a Missouri	38-6 W 8-45 L 23-17 W 10-31 L 24-27 L 28-14 W 7-34 L 3-64 L 26-25 W 41-7 W 34-17 W 34-17 W 31-38 L 0-10 L 7-28 L 37-7 W 32-0 W 36-26 W 27-12 W 35-14 W 19-0 W 7-31 L 16-28 L 7-54 L 14-16 L 22-13 W	Coach: Bil Final Ran A 31 S 7 S 14 S 21 O 5 O 12 O 19 O 26 N 9 N 16 N 23 Cotton Bo J 1 (W) 1997 (11- Coach: Bil Final Ran S 6 S 13 S 27 O 4 O 11 O 18 O 25 N 1 N 8 N 15 N 22 Fiesta Bo D 31 (W)	Snyder	21-14 W	J 1 000 # Eddie I 2001 (6-6 Coach: Bi S 8 S 15 S 22 S 29 O 6 O 13 O 20 O 27 N 3 N 10 N 17 N 24 Insight. cc D 29 2002 (11- Coach: Bi Final Ran A 31 S 7 S 14 S 21 O 5 O 12 O 19 O 26 N 2 N 9 N 16	n (11) Tennessee (21) Robinson Football Classic (Kansa Robins	
0 6 0 13 0 20 0 27 N 3 N 10 N 17 1991 (7-4 Coach: Bi S 7 S 14 S 21 S 28 O 12 O 19 O 26 N 2 N 9 N 16 N 23 1992 (5-6 Coach: Bi S 19 S 26 O 3 O 10 O 17 O 24 O 31 N 5 (TH) N 14 N 14 N 21	h New Mexico h Nebraska (8) h Oklahoma State a Missouri a Kansas h Iowa State [hc] a Oklahoma a Colorado (2) 4/4-3 Big 8) iill Snyder h Indiana State h Iodana State h Northern Illinois a Washington (4) h Kansas [hc] a Nebraska (9) h Colorado (16) a Oklahoma (21) a Iowa State h Missouri a Oklahoma State h Missouri a Oklahoma State h Missouri a Oklahoma State h Mexico State a Kansas a Utah State a Colorado (9) a Oklahoma h Iowa State [hc] a Iowa State h Missouri a Oklahoma State	38-6 W 8-45 L 23-17 W 10-31 L 24-27 L 28-14 W 7-34 L 3-64 L 26-25 W 41-7 W 34-17 W 34-17 W 33-56 L 16-12 W 31-38 L 0-10 L 7-28 L 37-7 W 32-0 W 36-26 W 27-12 W 35-14 W 19-0 W 7-31 L 16-28 L 7-54 L 14-16 L 22-13 W 14-27 L	Coach: Bil Final Ran A 31 S 7 S 14 S 21 O 5 O 12 O 19 O 26 N 9 N 16 N 23 Cotton Bo J 1 (w) 1997 (11- Coach: Bil Final Ran S 6 S 13 S 27 O 4 O 11 O 18 O 25 N 1 N 8 N 15 N 22 Fiesta Bo D 31 (w) 1998 (11-	Snyder	21-14 W	J 1 000 # Eddie 2001 (6-6 Coach: Bi S 8 S 15 S 22 S 29 O 6 O 13 O 20 O 27 N 3 N 10 N 17 N 24 Insight.cc D 29 2002 (11-Coach: Bi Final Ran A 31 S 7 S 14 S 21 O 5 O 12 O 19 O 26 N 2 N 9 N 16 N 23	n (11) Tennessee (21)	
0 6 0 13 0 20 0 27 N 3 N 10 N 17 1991 (7-4 Coach: Bi S 7 S 14 S 21 S 28 O 12 O 19 O 26 N 2 N 9 N 16 N 23 1992 (5-6 Coach: Bi S 1992 (5-6 Coach: Bi S 1993 (5-6 Coach: Bi S 1995 (h New Mexico h Nebraska (8) h Oklahoma State a Missouri a Kansas h Iowa State [hc] a Oklahoma a Colorado (2) 4/4-3 Big 8) iill Snyder h Indiana State h Northern Illinois a Washington (4) h Kansas [hc] a Nebraska (9) h Colorado (16) a Nebraska (9) h Colorado (16) a Oklahoma (21) a Iowa State h Missouri a Oklahoma State h Missouri a Oklahoma State h Missouri a Utah State h Missouri a Utah State a Colorado (9) a Kansas a Utah State a Colorado (9) a Oklahoma h Temple h New Mexico State a Colorado (9) a Missouri	38-6 W 8-45 L 23-17 W 10-31 L 24-27 L 28-14 W 7-34 L 3-64 L 26-25 W 41-7 W 34-17 W 34-17 W 33-56 L 16-12 W 31-38 L 0-10 L 7-28 L 37-7 W 32-0 W 36-26 W 27-12 W 35-14 W 19-0 W 7-31 L 16-28 L 7-54 L 14-16 L 22-13 W 14-27 L	Coach: Bil Final Ran A 31 S 7 S 14 S 21 O 5 O 12 O 19 O 26 N 9 N 16 N 23 Cotton Bo J 1 (W) 1997 (11- Coach: Bil Final Ran S 6 S 13 S 27 O 4 O 11 O 18 O 18 N 8 N 15 N 22 Fiesta Bo D 31 (W) 1998 (11- Coach: Bil	Snyder	21-14 W	J 1 000 # Eddie 2001 (6-6 Coach: Bi S 8 S 15 S 22 S 29 O 6 O 13 O 20 O 27 N 3 N 10 N 17 N 24 Insight.cc D 29 2002 (11-Coach: Bi Final Ran A 31 S 7 S 14 S 21 O 5 O 12 O 19 O 26 N 2 N 9 N 16 N 23	n (11) Tennessee (21)	10-6 W
0 6 0 13 0 20 0 27 N 3 N 10 N 17 1991 (7-4 Coach: Bi S 7 S 14 S 21 S 28 O 12 O 19 O 26 N 2 N 9 N 16 N 23 1992 (5-6 Coach: Bi S 1992 (5-6 Coach: Bi S 1993 (5-6 Coach: Bi S 1995 (h New Mexico h Nebraska (8) h Oklahoma State a Missouri a Colorado (2) a Colorado (2) a Nebraska (9) h Indiana State h Northern Illinois a Washington (4) h Kansas (hc) a Nebraska (9) h Colorado (16) a Oklahoma (21) a lowa State h Missouri a Oklahoma State h Missouri a Oklahoma State h New Mexico State h New Mexico State a Lansas a Utah State a Colorado (9) a Oklahoma h lowa State [hc] a Missouri a Oklahoma h lowa State [hc] a Nebraska (11) #	38-6 W 8-45 L 23-17 W 10-31 L 24-27 L 28-14 W 7-34 L 3-64 L 26-25 W 41-7 W 34-17 W 34-17 W 33-56 L 16-12 W 31-38 L 0-10 L 7-28 L 37-7 W 32-0 W 36-26 W 27-12 W 35-14 W 19-0 W 7-31 L 16-28 L 7-54 L 14-16 L 22-13 W 14-27 L	Coach: Bil Final Ran A 31 S 7 S 14 S 21 O 5 O 12 O 19 O 26 N 9 N 16 N 23 Cotton Bo J 1 (W) 1997 (11- Coach: Bil Final Ran S 6 S 13 S 27 O 4 O 11 O 18 O 25 N 1 N 8 N 15 N 22 Fiesta Bo D 31 (W) 1998 (11- Coach: Bil Big 12 No Final Ran	Snyder	21-14 W	J 1 000 # Eddie 2001 (6-6 Coach: Bi S 8 S 15 S 22 S 29 O 6 O 13 O 20 O 27 N 3 N 10 N 17 N 24 Insight ct D 29 2002 (11- Coach: Bi Final Ran A 31 S 7 S 14 S 21 O 5 O 12 O 19 O 26 N 2 N 9 N 16 N 23 Holiday B	n (11) Tennessee (21)	10-6 W
0 6 0 13 0 20 0 27 N 3 N 10 N 17 1991 (7-4 Coach: Bi S 7 S 14 S 21 S 28 O 12 O 19 O 26 N 2 N 9 N 16 N 23 1992 (5-6 Coach: Bi S 1992 (5-6 Coach: Bi S 1993 (5-6 Coach: Bi S 1995 (h New Mexico h Nebraska (8) h Oklahoma State a Missouri a Colorado (2) a Colorado (2) a Nebraska (9) h Indiana State h Northern Illinois a Washington (4) h Kansas (hc) a Nebraska (9) h Colorado (16) a Oklahoma (21) a lowa State h Missouri a Oklahoma State h Missouri a Oklahoma State h New Mexico State h New Mexico State a Lansas a Utah State a Colorado (9) a Oklahoma h lowa State [hc] a Missouri a Oklahoma h lowa State [hc] a Nebraska (11) #	38-6 W 8-45 L 23-17 W 10-31 L 24-27 L 28-14 W 7-34 L 3-64 L 26-25 W 41-7 W 34-17 W 34-17 W 33-56 L 16-12 W 31-38 L 0-10 L 7-28 L 37-7 W 32-0 W 36-26 W 27-12 W 35-14 W 19-0 W 7-31 L 16-28 L 7-54 L 14-16 L 22-13 W 14-27 L	Coach: Bil Final Ran A 31 S 7 S 14 S 21 O 5 O 12 O 19 O 26 N 9 N 16 N 23 Cotton Bo J 1 (W) 1997 (11- Coach: Bil Final Ran S 6 S 13 S 27 O 4 O 11 O 18 O 25 N 1 N 8 N 15 N 22 Fiesta Bo D 31 (W) 1998 (11- Coach: Bil Big 12 No Final Ran S 5	Snyder		J 1 000 # Eddie 2001 (6-6 Coach: Bi S 8 S 15 S 22 S 29 O 6 O 13 O 20 O 27 N 3 N 10 N 17 N 24 Insight ct D 29 2002 (11- Coach: Bi Final Ran A 31 S 7 S 14 S 21 O 5 O 12 O 19 O 26 N 2 N 9 N 16 N 23 Holiday B	n (11) Tennessee (21)	10-6 W
0 6 0 13 0 20 0 27 N 3 N 10 N 17 1991 (7-4 Coach: Bi S 7 S 14 S 21 S 28 O 12 O 19 O 26 N 2 N 9 N 16 N 23 1992 (5-6 Coach: Bi S 1992 (5-6 Coach: Bi S 1993 (5-6 Coach: Bi S 1995 (h New Mexico h Nebraska (8) h Oklahoma State a Missouri a Colorado (2) a Colorado (2) a Nebraska (9) h Indiana State h Northern Illinois a Washington (4) h Kansas (hc) a Nebraska (9) h Colorado (16) a Oklahoma (21) a lowa State h Missouri a Oklahoma State h Missouri a Oklahoma State h New Mexico State h New Mexico State a Lansas a Utah State a Colorado (9) a Oklahoma h lowa State [hc] a Missouri a Oklahoma h lowa State [hc] a Nebraska (11) #	38-6 W 8-45 L 23-17 W 10-31 L 24-27 L 28-14 W 7-34 L 3-64 L 26-25 W 41-7 W 34-17 W 34-17 W 33-56 L 16-12 W 31-38 L 0-10 L 7-28 L 37-7 W 32-0 W 36-26 W 27-12 W 35-14 W 19-0 W 7-31 L 16-28 L 7-54 L 14-16 L 22-13 W 14-27 L	Coach: Bil Final Ran A 31 S 7 S 14 S 21 O 5 O 12 O 19 O 26 N 9 N 16 N 23 Cotton Bo J 1 (W) 1997 (11- Coach: Bil Final Ran S 6 S 13 S 27 O 4 O 11 O 18 O 18 N 15 N 22 Fiesta Bo D 31 (W) 1998 (11- Coach: Bil Big 12 No Final Ran S 5 S 12	Snyder		J 1 000 # Eddie 2001 (6-6 Coach: Bi S 8 S 15 S 22 S 29 O 6 O 13 O 20 O 27 N 3 N 10 N 17 N 24 Insight ct D 29 2002 (11- Coach: Bi Final Ran A 31 S 7 S 14 S 21 O 5 O 12 O 19 O 26 N 2 N 9 N 16 N 23 Holiday B	n (11) Tennessee (21)	10-6 W
0 6 0 13 0 20 0 27 N 3 N 10 N 17 1991 (7-4 Coach: Bi S 7 S 14 S 21 S 28 O 12 O 19 O 26 N 2 N 9 N 16 N 23 1992 (5-6 Coach: Bi S 1992 (5-6 Coach: Bi S 1993 (5-6 Coach: Bi S 1995 (h New Mexico h Nebraska (8) h Oklahoma State a Missouri a Colorado (2) a Colorado (2) a Nebraska (9) h Indiana State h Northern Illinois a Washington (4) h Kansas (hc) a Nebraska (9) h Colorado (16) a Oklahoma (21) a lowa State h Missouri a Oklahoma State h Missouri a Oklahoma State h Montana h Temple h New Mexico State a Kansas a Utah State a Colorado (9) a Oklahoma h lowa State [hc] a Missouri a Oklahoma State h Nebraska (11) #	38-6 W 8-45 L 23-17 W 10-31 L 24-27 L 28-14 W 7-34 L 3-64 L 26-25 W 41-7 W 34-17 W 34-17 W 33-56 L 16-12 W 31-38 L 0-10 L 7-28 L 37-7 W 32-0 W 36-26 W 27-12 W 35-14 W 19-0 W 7-31 L 16-28 L 7-54 L 14-16 L 22-13 W 14-27 L	Coach: Bil Final Ran A 31 S 7 S 14 S 21 O 5 O 12 O 19 O 26 N 9 N 16 N 23 Cotton Bo J 1 (W) 1997 (11- Coach: Bil Final Ran S 6 S 13 S 27 O 4 O 11 O 18 O 25 N 1 N 8 N 15 N 22 Fiesta Bo D 31 (W) 1998 (11- Coach: Bil Big 12 No Final Ran S 5 S 12 S 19	Snyder Kings: 17th-AP, 17th-CNN/USA Toda h (21) Texas Tech # h (21) Indiana State h (21) Indiana State h (17) Cincinnati a (16) Rice h (16) Rebraska (6) a (22) Missouri a (21) Texas A&M h (16) Oklahoma a (13) Kansas a (9) Colorado (6) h (14) Iowa State [hc] wl (Dallas, Texas) n (14) Brigham Young (5) 1/7-1 Big 12) snyder kings: 8th-AP, 7th-ESPN/USA Today a (21) Northern Illinois h (20) Ohio h (20) Ohio h (20) Missouri h (22) Missouri h (22) Missouri h (22) Missouri h (22) Missouri h (20) Texas A&M (14) [hc] a (14) Oklahoma a (13) Texas Tech h (11) Kansas h (10) Colorado a (17) Nebraska (3) h (20) Texas A&M (14) [hc] a (14) Oklahoma a (13) Texas Tech h (10) Colorado a (19) Iowa State wl (Tempe, Arizona) n (10) Syracuse (14) 2/8-0 Big 12) Snyder th Division Champions kings: 10th-AP, 9th-ESPN/USA Toda h (6) Indiana State h (5) Northern Illinois h (5) Northern Illinois		J 1 000 # Eddie 2001 (6-6 Coach: Bi S 8 S 15 S 22 S 29 O 6 O 13 O 20 O 27 N 3 N 10 N 17 N 24 Insight ct D 29 2002 (11- Coach: Bi Final Ran A 31 S 7 S 14 S 21 O 5 O 12 O 19 O 26 N 2 N 9 N 16 N 23 Holiday B	n (11) Tennessee (21)	10-6 W

Description Continue Contin	21-52 24-41 28-56 38-30 21-17 15-17 9-23 49-7 24-23 14-66 62-14 20-6 30-42 17-10 12-38 3-17 31-22 48-24 27-20 17-13 13-48 59-7 42-47 14-24 39-14 28-38 36-44	
12 Conference Champions 12 Conference Champions 13 Conference Champions		W L W W L W W W W W W W W L
	28-56 38-30 21-17 15-17 9-23 49-7 24-23 14-66 62-14 20-6 30-42 17-10 12-38 3-17 31-22 48-24 27-20 17-13 13-48 59-7 42-47 14-24 39-14 28-38 36-44	W W L W W L W W W W W W W L W W W W W L W
22	38-3038-3021-1715-179-2349-724-2314-6662-1420-630-4217-1012-383-1731-2248-2427-2017-1313-4859-742-4744-4749-1439-1428-3836-44	W W L W W L W U L W
30 h	21-17 15-17 9-23 49-7 24-23 14-66 62-14 20-6 30-42 17-10 12-38 3-17 31-22 48-24 27-20 17-13 13-48 59-7 42-47 14-24 39-14 28-38 36-44	W L L W W L L W W W L L L
6		L W W U W U U W U U
13 h (7) Massachusetts.		L W W U W U U W U U
20 h (6) Marshall		L W W U W U U W U U
1	9-23 49-7 24-23 14-66 62-14 20-6 30-42 17-10 12-38 3-17 31-22 48-24 27-20 17-13 13-48 59-7 42-47 14-24 39-14 28-38 36-44	L W W L W L W U U
18		W W L W L L
25 h Kansas	24-23 14-66 62-14 20-6 30-42 17-10 12-38 3-17 31-22 48-24 27-20 17-13 13-48 59-7 42-47 14-24 39-14 28-38 36-44	W L W L U U W U L U
1		L W W L L U
8		W W L W L L
1 5 a Nebraska (18) 33-9 W 22 h (19) Missouri 24-14 W 12 Championship Game (Kanasa City, Missouri)		W L W L L
22 h (19) Missouri	30-42 17-10 12-38 3-17 31-22 48-24 27-20 17-13 13-48 59-7 42-47 14-24 39-14 28-38 36-44	W L L W W W W
	17-10 	W L L W W W W
N 14		L L W W W W
N 21	3-1731-2248-2427-2017-1313-4859-742-4714-2439-1428-3836-44	W W W W
# BCA Classic (Kansas City, Missouri) ## BCA Classic (Kansas City, Missouri State ## BCA Classic (Kansas	48-24 27-20 17-13 13-48 59-7 42-47 14-24 39-14 28-38 36-44	W W W L
Coach: Bill Snyder	48-24 27-20 17-13 13-48 59-7 42-47 14-24 39-14 28-38 36-44	W W W L
S	48-24 27-20 17-13 13-48 59-7 42-47 14-24 39-14 28-38 36-44	W W W L
	48-24 27-20 17-13 13-48 59-7 42-47 14-24 39-14 28-38 36-44	W W W L
1	27-20 17-13 13-48 59-7 42-47 14-24 39-14 28-38 36-44	W W L
11	17-13 13-48 59-7 42-47 14-24 39-14 28-38 36-44	W
18	13-48 59-7 42-47 14-24 39-14 28-38 36-44	L
2 a Texas A&M 30-42 L 0 14 (Fin) a Kansas 28-31 L 0 23 a Baylor 30 h Colorado 16 h Colorado 17 h Colorado 18 18 19 h Missouri ## 20-23 L 14 H North Texas 12-3 L 20 h North Texas 12-3 L Nort	59-7 42-47 14-24 39-14 28-38 36-44	
9	42-47 39-14 28-38 36-44	W
16 h Oklahoma (2)	14-24 39-14 28-38 36-44	ï
23 h Nebraska	39-14 28-38 36-44	Ĺ
30 h Texas Tech [hc]	28-38 36-44	W
6		L
13	49-41	L
D 30 (THO N Syracuse		W
2011 (10-3/7-2 Big 12) 2011 (10-3/7-2 Big 12) 2012 (11-3/7-2 Big 12) 2013 2014 (10-3/7-2 Big 12) 2014 (10-3/7-2 Big 12) 2015 (2000) 2000 2014 2015 (2000) 2015 (20	24.00	
	34-36	L
3		
10 a Marshall		
24 h North Texas	Coaches, 8th	-BCS
1		W
1		W
15	28-24	W
22		W
1		W
1		W
19 h Missouri# 36-28 W N 5 a (14) Oklahoma State (3) N 12 h (14) Texas A&M (40T) N 19 a (13) Texas (23) D 3 h (11) lowa State Cotton Bowl (Arlington, Texas) D 6(F) n (8) Arkansas (6) Coach: Ron Prince Cotton Bowl (Arlington, Texas) D 6(F) n (8) Arkansas (6) Coach: Bill Snyder Big 12 Conference Champions Coach: Bill Snyder Big 12 Conference Champion Coach: Bill Snyder Coach: Bil		W
# First Game in newly-named Bill Snyder Family Stadium N 12		Ļ
N 19 a (13) Texas (23)		L W
D 3 h (11) lowa State		W
Cotton Bowl (Arlington, Texas) 2 h Illinois State 24-23 W 9 h Florida Atlantic 45-0 W 16 h Marshall 23-7 W 23 h Louisville (8) 6-24 L 30 a Baylor 3-17 L 7 h Oklahoma State 31-27 W 14 h Nebraska (21) 3-21 L 21 a Missouri (24) 21-41 L 28 h lowa State [hc] 31-10 W 4 a Colorado 34-21 W 11 h Texas (4) 45-42 W 18 a Kansas 20-39 L 28 (TH) n Rutgers (16) 10-37 L 29 (TH) n Rutgers (15) (A) Texas (24) 28 (TH) n Rutgers (16) 10-37 L 29 (TH) n Rutgers (15) (A) Texas (24) 20 (TH) n Rutgers (16) 10-37 L 20 (TH) n Rutgers (15) (A) Texas (24)		w
2		
19	16-29	L
Coach: Bill Snyder Coach: Bill Snyder Big 12 Conference Champions Coach: B		
30 a Baylor		
7 h Oklahoma State		
14	on Eth DOC	
14		W
28 h lowa State [hc]. 31-10 W S 15 h (15) North Texas		W
4 a Colorado 34-21 W S 29 a (15) Oklahoma (6)		W
11 h Texas (4) 45-42 W 0 6 h (7) Kansas		w
18 a Kansas 20-39 L 0 13 a (6) lowa State		W
exas Bowl (Houston, Texas) 0 20 a (4) West Virginia (13)		W
28 (TH) n Rutgers (16) 10-37 L 0 27 h (4) Texas Tech (15) [hc]		W
N 3 h (2) Oklahoma State (24)	55-24	W
007 (5-7/3-5 Rig 12) N 10 a (2) TCU	44-30	W
00/ \J-1/J-J DIE 12/		W
coach: Ron Prince N 17 a (2) Baylor		L
1 a Auburn (14)	42-24	W
8 h San Jose State34-14 W Fiesta Bowl (Glendale, Arizona)	17.05	
15 h Missouri State		L
29 a Texas (7)	stanunigs tile	
0 0 11 Natisas24-30 L		
13 h Colorado		
20 a Unidifulla State		
27 II Baylor [IIC]		
10 a Nabraska 31-73 L A 30 (F) h North Dakota State	21-24	L
17 h Missouri (6) 32-40 L S 7 h Louisiana		W
24 a Fresno State 29-45 I S 14 h Massachusetts		W
S 21 a lexas	37-7	Ļ
008 (5-7/2-6 Big 12) 0 5 a Oklahoma State (21)	37-7 21-31	L
coach: Ron Prince U 12 n Baylor (15)	37-7 21-31 29-33	L
30 h North Texas 45-6 W U 26 h West Virginia [hc]	37-7 21-31 29-33 25-35	W
6 h Montana State 69_10 W N Z N IOWA STATE	37-7 21-31 29-33 25-35 35-12	W
5 17 (w) a Louisville29-38 L N 9 a lexas lech (25)	37-7 21-31 29-33 25-35 35-12 41-7	W
5 27 h Louisiana	37-7 21-31 29-33 25-35 35-12 41-7 49-26	W
) 4 h Texas Tech (7)28-58 L N 23 n UKlanoma (22)	37-7 21-31 29-33 25-35 35-12 41-7 49-26 33-31	
) 11 a lexas A&W	37-7 21-31 29-33 25-35 35-12 41-7 49-26 33-31	L
) 18 a Colorado	37-7 21-31 29-33 25-35 35-12 41-7 49-26 33-31	
υ 20 II MICHIGAN	37-7 21-31 29-33 25-35 35-12 41-7 49-26 33-31 31-41 31-10	L

2014 (9-4/7-2 Big 12) Coach: Bill Snyder Final Rankings: 18th-AP, 18th-Coaches, 11th-CFP A 30 h (20) Stephen F. Austin	32-28 4-20 58-28 55-13 31-30 .23-0 18-14
Final Rankings: 18th-AP, 18th-Coaches, 11th-CFP A 30 h (20) Stephen F. Austin	32-28 4-20 58-28 55-13 31-30 .23-0 18-14
A 30 h (20) Stephen F. Austin	32-28 4-20 58-28 55-13 31-30 .23-0 18-14
S 6 a (20) lowa State	32-28 4-20 58-28 55-13 31-30 .23-0 18-14
S 18 (TH) h (20) Auburn (5)	14-20 58-28 15-13 31-30 .23-0 18-14
S 27 h (25) UTEP	58-28 15-13 31-30 .23-0 18-14
0 4 h (23) Texas Tech	15-13 31-30 .23-0 18-14
0 18 a (14) Oklahoma (11)	31-30 .23-0 18-14
0 25 h (11) Texas [hc]	.23-0 18-14
N 1 h (11) Oklahoma State	18-14
N 8 a (9) TCU (6)	
N 20 (TH) a (12) West Virginia	n_/1
N 29 h (11) Kansas	
D 6 a (9) Baylor (5)	
Alamo Bowl (San Antonio, Texas) J 2 (F) n (11) UCLA (14)	1-13
J 2 (F) n (11) UCLA (14)	7-38
2015 (6-7/3-6 Big 12) Coach: Bill Snyder S 5 h South Dakota S 12 a UTSA S 19 h Louisiana Tech (30T) 3 0 3 a Oklahoma State (20) 3 0 10 h TOU (2) 4 0 17 h Oklahoma (19) 4	
Coach: Bill Snyder S 5 h South Dakota S 12 a UTSA S 19 h Louisiana Tech (30T)	5-40
S 5 h South Dakota	
S 12 a UTSA	
S 19 h Louisiana Tech (30T) 3 0 3 a Oklahoma State (20) 3 0 10 h TCU (2) 4 0 17 h Oklahoma (19) 4	
0 3 a Oklahoma State (20)	
0 10 h TCU (2) 0 17 h Oklahoma (19)	
0 17 h Oklahoma (19)	
0 24 a Tayas	
0 L1 u 10/40	
N 5 (TH) h Baylor (2)	1/1 21
N 14 a Texas Tech4	
N 21 h Iowa State3	
N 28 a Kansas4	14-59
D 5 h West Virginia2	14-59 38-35
Liberty Bowl (Memphis, Tenn.)	4-59 8-35 5-14
J 2 n Arkansas2	4-59 8-35 5-14

ALL-TIME BOWL RESULTS [7-12]

					-
Season*	Date	Bowl	Opponent	W/L	Score
1982	Dec. 11	Independence	Wisconsin	L	3-14
1993	Dec. 29	Copper ^	Wyoming	W	52-17
1994	Dec. 25	Aloha	Boston College	L	7-12
1995	Dec. 29	Holiday	Colorado State	W	54-21
1996	Jan. 1	Cotton	BYU	L	15-19
1997	Dec. 31	Fiesta	Syracuse	W	35-18
1998	Dec. 29	Alamo	Purdue	L	34-37
1999	Dec. 29	Holiday	Washington	W	24-20
2000	Jan. 1	Cotton	Tennessee	W	35-21
2001	Dec. 29	Insight.com^	Syracuse	L	3-26
2002	Dec. 27	Holiday	Arizona State	W	27-34
2003	Jan. 2	Fiesta	Ohio State	L	28-35
2006	Dec. 28	Texas	Rutgers	L	10-34
2010	Dec. 30	Pinstripe	Syracuse	L	34-36
2011	Jan. 6	Cotton	Arkansas	L	16-29
2012	Jan. 3	Fiesta	Oregon	L	17-35
2013	Dec. 28	Buffalo Wild Wings^	Michigan	W	14-31
2014	Jan. 2	Alamo	UCLA	L	35-40
2015	Jan. 2	Liberty	Arkansas	L	23-45
* Actual co	ocon not ourrant	year if played in January	· ·		

Actual season, not current year if played in January

BOWL BREAKDOWN

1998 Purdue 37, K-State 34	Alamo Bowl
Aloha Bowl	1998 Purdue 37, K-State 34
Aloha Bowl	2014 UCLA 40, K-State 35
Cactus Bowl. 2-1 1993 K-State 52, Wyoming 17 (Copper Bowl; Tucson, Ariz.) 2001 Syracuse 26, K-State 3 (Insight.com Bowl; Phoenix, Ariz.) 2013 K-State 31, Michigan 14 (Buffalo Wild Wings Bowl) 1-2 1996 BYU 19, K-State 15 2000 K-State 35, Tennessee 21 2011 Arkansas 29, K-State 16 1-2 1997 K-State 35, Syracuse 18 2003 Ohio State 35, K-State 28 2012 Oregon 35, K-State 17 3-0 1995 K-State 54, Colorado State 21 3-0 1999 K-State 24, Washington 20 2002 K-State 34, Arizona State 27 Independence Bowl. 0-1 1982 Wisconsin 14, K-State 3 1-1 Liberty Bowl 0-1 2010 Syracuse 36, K-State 34 0-1 2010 Syracuse 36, K-State 34 0-1 Texas Bowl 0-1	Aloha Bowl0-1
Cactus Bowl. 2-1 1993 K-State 52, Wyoming 17 (Copper Bowl; Tucson, Ariz.) 2001 Syracuse 26, K-State 3 (Insight.com Bowl; Phoenix, Ariz.) 2013 K-State 31, Michigan 14 (Buffalo Wild Wings Bowl) 1-2 1996 BYU 19, K-State 15 2000 K-State 35, Tennessee 21 2011 Arkansas 29, K-State 16 1-2 1997 K-State 35, Syracuse 18 2003 Ohio State 35, K-State 28 2012 Oregon 35, K-State 17 3-0 1995 K-State 54, Colorado State 21 3-0 1999 K-State 24, Washington 20 2002 K-State 34, Arizona State 27 Independence Bowl. 0-1 1982 Wisconsin 14, K-State 3 1-1 Liberty Bowl 0-1 2010 Syracuse 36, K-State 34 0-1 2010 Syracuse 36, K-State 34 0-1 Texas Bowl 0-1	1994 Boston College 12, K-State 7
2001 Syracuse 26, K-State 3 (Insight.com Bowl; Phoenix, Ariz.) 2013 K-State 31, Michigan 14 (Buffalo Wild Wings Bowl) Cotton Bowl	Cactus Bowl2-1
2013 K-State 31, Michigan 14 (Buffalo Wild Wings Bowl)	1993 K-State 52, Wyoming 17 (Copper Bowl; Tucson, Ariz.)
Cotton Bowl	2001 Syracuse 26, K-State 3 (Insight.com Bowl; Phoenix, Ariz.)
1996 BYU 19, K-State 15 2000 K-State 35, Tennessee 21 2011 Arkansas 29, K-State 16 Fiesta Bowl 1-2 1997 K-State 35, Syracuse 18 2003 Ohio State 35, K-State 28 2012 Oregon 35, K-State 17 Holiday Bowl 3-0 1995 K-State 54, Colorado State 21 1999 K-State 24, Washington 20 2002 K-State 34, Arizona State 27 Independence Bowl 0-1 1982 Wisconsii 14, K-State 3 Liberty Bowl 0-1 2015 Arkansas 45, K-State 23 Pinstripe Bowl 0-1 2010 Syracuse 36, K-State 34 Texas Bowl 0-1	
2000 K-State 35, Tennessee 21 2011 Arkansas 29, K-State 16 Fiesta Bowl	Cotton Bowl
2011	1996 BYU 19, K-State 15
Timesia Bowl	2000 K-State 35, Tennessee 21
1997 K-State 35, Syracuse 18 2003 Ohio State 35, K-State 28 2012 Oregon 35, K-State 17 Holiday Bowl 3-0 1995 K-State 54, Colorado State 21 1999 K-State 24, Washington 20 2002 K-State 34, Arizona State 27 Independence Bowl 0-1 1982 Wisconsin 14, K-State 3 Liberty Bowl 0-1 2015 Arkansas 45, K-State 23 Pinstripe Bowl 0-1 2010 Syracuse 36, K-State 34 Texas Bowl 0-1	2011 Arkansas 29, K-State 16
2003 Ohio State 35, K-State 28 2012 Oregon 35, K-State 17 Holiday Bowl 3-0 1995 K-State 54, Colorado State 21 1999 K-State 24, Washington 20 2002 K-State 34, Arizona State 27 Independence Bowl 0-1 1982 Wisconsin 14, K-State 3 Liberty Bowl 0-1 2015 Arkansas 45, K-State 23 Pinstripe Bowl 0-1 2010 Syracuse 36, K-State 34 Texas Bowl 0-1	Fiesta Bowl1-2
2012 Oregon 35, K-State 17 Holiday Bowl 3-0 1995 K-State 54, Colorado State 21 1999 K-State 24, Washington 20 2002 K-State 34, Arizona State 27 Independence Bowl 0-1 1982 Wisconsin 14, K-State 3 Liberty Bowl 0-1 2015 Arkansas 45, K-State 23 Pinstripe Bowl 0-1 2010 Syracuse 36, K-State 34 Texas Bowl 0-1	1997 K-State 35, Syracuse 18
Holiday Bowl	2003 Ohio State 35, K-State 28
1995 K-State 54, Colorado State 21 1999 K-State 24, Washington 20 2002 K-State 34, Arizona State 27 Independence Bowl. 0-1 1982 Wisconsiin 14, K-State 3 Liberty Bowl 0-1 2015 Arkansas 45, K-State 23 Pinstripe Bowl 0-1 2010 Syracuse 36, K-State 34 Texas Bowl 0-1	2012 Oregon 35, K-State 17
1999 K-State 24, Washington 20 2002 K-State 34, Arizona State 27 Independence Bowl. 0-1 1982 Wisconsin 14, K-State 3 Liberty Bowl. 0-1 2015 Arkansas 45, K-State 23 Pinstripe Bowl. 0-1 2010 Syracuse 36, K-State 34 Texas Bowl. 0-1	
2002 K-State 34, Arizona State 27 Independence Bowl	
Independence Bowl	1999 K-State 24, Washington 20
1982 Wisconsin 14, K-State 3 Liberty Bowl 0-1 2015 Arkansas 45, K-State 23 Pinstripe Bowl 0-1 2010 Syracuse 36, K-State 34 Texas Bowl 0-1	
Column	
Column	1982 Wisconsin 14, K-State 3
Pinstripe Bowl	Liberty Bowl
2010 Syracuse 36, K-State 34 Texas Bowl 0-1	
Texas Bowl	
Texas Bowl	2010 Syracuse 36, K-State 34
2006 Rutgers 34, K-State 10	Texas Bowl
	2006 Rutgers 34, K-State 10

BOWL HONORS

19	93	Copp	er	Во١	٧l

Andre Coleman, WR (Offensive MVP) Kenny McEntyre, CB (Defensive MVP)

1994 Aloha Bowl

Joe Gordon, CB (K-State MVP)

1995 Holiday Bowl

Brian Kavanagh, QB (Offensive MVP) Mario Smith, FS (Defensive MVP)

1997 Cotton Bowl

Kevin Lockett, WR (Co-Offensive MVP)

1997 Fiesta Bowl

Michael Bishop, QB (Offensive MVP) Travis Ochs, LB (Defensive MVP)

1998 Alamo Bowl

Jarrod Cooper, SS (Sportsmanship Award)

1999 Holiday Bowl Jonathan Beasley, QB (Offensive MVP) Darren Howard, DE (Defensive MVP)

2001 Cotton Bowl

Jonathan Beasley, QB (Offensive MVP) Chris Johnson, DE (Defensive MVP)

2001 Insight.com Bowl

Terry Pierce, LB (Sportsmanship Award)

2002 Holiday Bowl

Ell Roberson, QB (Offensive MVP)

Darren Sproles, RB (Sportsmanship Award)

2013 Fiesta Bowl

Collin Klein, QB (Sportsmanship Award)

2013 Buffalo Wild Wings Bowl

Tyler Lockett, WR (Offensive MVP) Dante Barnett, DB (Defensive MVP)

2015 Alamo Bowl

Tyler Lockett, WR (Sportsmanship Award)

2016 Liberty Bowl Kody Cook, QB (K-State Offensive MVP) Charmeachealle Moore, LB (K-State Def. MVP)

1982 INDEPENDENCE BOWL

WISCONSIN 14. K-STATE 3 INDEPENDENCE STADIUM • SHREVEPORT. LA. **DECEMBER 11, 1982 • 49,523**



FINAL SCORE	1	2	3	4		F
Kansas State	0	3	0	0	_	3
Wisconsin	0	7	7	0	_	14



Wisconsin quarterback Randy Wright tossed two touchdown passes and the Badgers overcame an early Kansas State lead for a hard-earned 14-3 victory over the Wildcats in the seventh annual Independence Bowl before an announced crowd of 49,523.

The low-scoring game was played in cold and wet conditions as a 23 mile-per-hour wind dropped temperatures to 10 below zero and made things difficult for both offenses.

After a scoreless first quarter, K-State took the game's first lead with 7:10 left in the second period

when Steve Willis booted a 29-yard field goal after defensive end Bob Daniels recovered a fumble at the Badger 18-yard line.

The Wildcats' lead was short-lived, however. On Wisconsin's ensuing drive, the Badgers marched 79 yards in eight plays, scoring a touchdown on a 16-yard pass from Wright to Michael Jones for a 7-3 halftime lead.

Wisconsin struck again midway through the third quarter, when game offensive MVP Wright connected with **Tim Stracka** on an 87-yard pass for a 14-3 Badger advantage.

K-State drove deep into Wisconsin territory on its next two possessions, but was unable to score. One opportunity ended when a Wildcat pass was intercepted in the Badger end zone while the other was stymied at the Wisconsin 26-yard line when K-State could not convert on fourth down.

Darrell Ray Dickey completed just 13 of 35 passes for 127 yards and one interception on the game for 1982 Big Eight Coach of the Year **Jim Dickey**'s Wildcat squad.

SCORING

SECOND QUARTER

KS – Willis 29 yd field goal, 7:10

UW - Jones 16 yd pass from Wright (Rohde kick), 4:51

THIRD QUARTER

UW - Stracka 87 yd pass from Wright (Rohde kick), 14:47

Rushing	Att.	Yds.	TD
Kilsimasi Taoluao	10	31	0
Isoefatu Faraimo	11	25	0
Darrell Dickey	5	6	0
Passing	A-C-I	Yds.	TD
Darrell Dickey	35-13-1	127	0
Receiving	Rec.	Yds.	TD
Greg Dageforde	4	30	0
Mike Wallace	3	51	0
Kilsimasi Taoluao	3	26	0


Now named Cactus Bowl

1993 COPPER BOWL

[20] **K-STATE** 52. **WYOMING** 17 ARIZONA STADIUM • TUCSON, ARIZ. **DECEMBER 29, 1993 • 49,075**



FINAL SCORE	1	2	3	4		F
Kansas State	9	15	14	14	_	52
Wyoming	3	7	0	7		17



Kansas State put the finishing touches on one of the finest football seasons in school history with a 52-17 domination of Wyoming before 49,075 in the 1993 Copper Bowl.

Wyoming took a quick 3-0 lead on a 35-yard field goal, but K-State put its high-powered offense into overdrive and scored on its first three possessions. J.J. Smith put K-State on the board with a two-yard TD run and Tate Wright added a 22-yard field goal before K-State drove 76 yards on its third possession to take a 16-3 edge on a **Chad May** TD plunge.

All-American Andre Coleman closed out the first

half with a 68-yard punt return to put K-State ahead 24-10 at the break then blew things open with a 61-yard touchdown catch just 54 seconds into the third quarter.

Freshman All-American Kevin Lockett put K-State ahead 38-10 midway through the third quarter with a 30-yard touchdown reception before reserve running back Leon Edwards added a 13-yard touchdown run and cornerback Kenny McEntyre provided the game's crowning moment with a 37-yard interception return for a score.

SCORING

FIRST QUARTER

WY – Sorensen 35 vd field goal, 8:13

KS - Smith 2 vd run (kick failed), 5:37

KS - Wright 22 yd field goal, 0:00

SECOND QUARTER

KS - May 2 yd run (Wright kick), 10:08

WY - Christopherson 3 yd run (Sorenson kick), 3:38

KS - Coleman 68 yd punt return (May run), 1:07

THIRD QUARTER

KS – Coleman 61 yd pass from May (Wright kick), 14:06

KS – Lockett 30 yd pass from May (Wright kick), 7:41

FOURTH QUARTER

WY - Pratt 14 yd pass from Gustin (Sorensen kick), 11:54

KS - Edwards 13 yd run (Claassen kick), 9:11

KS - McEntyre 37 yd int. return (Wright kick), 6:09

K-STATE STATISTICAL LEDERS


N OHNE OHNIOHONE EEDENO			
Rushing	Att.	Yds.	TD
J.J. Smith	20	133	1
Leon Edwards	9	65	1
Dederick Kelly	2	14	0
Passing	A-C-I	Yds.	TD
Chad May 28	3-19-0	275	2
Receiving	Rec.	Yds.	TD
Andre Coleman	8	144	1
Mitch Running		50	0
J.J. Smith	2	20	0

1994 ALOHA BOWL

BOSTON COLLEGE 12, [11] K-STATE 7 ALOHA STADIUM • HONOLULU. HAWAI'I **DECEMBER 25, 1994 • 44,862**



FINAL SCORE	1	2	3	4		F
Kansas State	7	0	0	0	_	7
Boston College	7	2	0	3	_	12



Kansas State played Boston College to a defensive standoff in the 1994 Aloha Bowl, but the Wildcat offense never got on track and fell 12-7 before 44,862 at Aloha Stadium.

The Eagles sacked K-State quarterback Chad May eight times, including a four-hit effort by end Mike Mamula, who was named the game's most valuable player.

BC couldn't distance itself from the Wildcats despite a 51-yard bolt by David Green on the game's second play. That carry led to an early 7-0 cushion for the Eagles but would be their only TD of the day.

K-State's lone score came with eight seconds left in the first quarter when Joe Gordon crashed the middle of BC's line and blocked a punt by Jeff Beckley. Chris Sublette recovered the ball on the first hop in the end zone and the game was tied, 7-7.

However, BC would answer with its own end zone patrol later in the half when Mamula applied the biggest of his hits on May for a safety with 2:37 left.

The Wildcats reached the BC 19 on their ensuing drive, but Eric Shorter intercepted a dropped pass in the flat on third-and-15 with 19 seconds left in the half.

Still, a defense that featured punter Eric Hardy, Gordon and a pair of 10-tackle performances from Chuck Marlowe and Mario Smith kept the Wildcats within striking distance until the end.

BC could only tack on a 35-yard field goal by **David Gordon** with 1:18 remaining in the second half.

SCORING

FIRST QUARTER

BC - Smith 2 yd run (Gordon kick), 10:35

KS – Sublette blocked punt return (Gramatica kick), 0:08

SECOND QUARTER

BC - Safety, May tackled by Mamula in endzone, 2:37

FOURTH QUARTER

BC - Gordon 35 yd field goal, 1:18

K-SIMIE SIMIISIIUME LEDEKS			
Rushing	Att.	Yds.	TD
J.J. Smith	9	18	0
Leon Edwards	4	7	0
Eric Hickson	1	-6	0
Passing	A-C-I	Yds.	TD
Chad May	31-13-2	185	0
Receiving	Rec.	Yds.	TD
Kevin Lockett	5	99	0
Mitch Running	3	39	0
Brian Lojka	1	19	0

1995 HOLIDAY BOWL

[10] K-STATE 54, [25] COLORADO STATE 21 JACK MURPHY STADIUM • SAN DIEGO, CALIF. DECEMBER 29, 1995 • 51,051



FINAL SCORE	1	2	3	4		F
Kansas State	7	19	21	7	_	54
Colorado State	7	0	14	0	_	21



For the second time in three years, Kansas State ran roughshod over the Western Athletic Conference's best as the Wildcats outran, outplayed and outscored Colorado State for a 54-21 win in front of 51,051 fans in the 1995 Plymouth Holiday Bowl at Jack Murphy Stadium.

K-State began the scoring on an **Eric Hickson** 4-yard run with 11:21 left in the first quarter. After CSU responded with a touchdown to knot the score at 7-7, it was all K-State.

The Wildcats outscored the Rams, 19-0, in the second guarter by virtue of an interception return by

safety Mario Smith and a blocked punt. Brian Kavanagh, who would earn the game's Offensive MVP award, came in for the injured Matt Miller in the second quarter and immediately put the ball in the end zone.

Kavanagh completed 18-of-24 passes for 242 yards and a Holiday Bowl-record tying four touchdowns. The junior signal-caller tossed scoring strikes to **Brian Lojka**, **Tyson Schwieger**, **Kevin Lockett** and **Mitch Running**.

On the defensive side of the ball, Smith's pair of interceptions earned him MVP honors.

SCORING

FIRST QUARTER

KS – Hickson 4 yd run (Gramatica kick), 11:21

CS – Blake 2 yd run (McDougal kick), 6:30

SECOND QUARTER

 $KS-Lawrence\ 5\ yd\ run\ (kick\ failed),\ 9:21$

KS - Kelly 18 yd run (pass failed), 6:37

KS-Lojka 12 yd pass from Kavanagh (Gramatica kick), 2:36

THIRD QUARTER

KS – Schwieger 18 yd pass from Kavanagh (Gramatica kick), 10:46

CS-Watson 3 yd run (McDougal kick), 8:03

KS - Lawrence 5 yd run (Gramatica kick), 6:24

CS – Washington 12 yd run (McDougal kick), 4:12

KS – Lockett 4 yd pass from Kavanagh (Gramatica kick), 00:50

FOURTH QUARTER

KS — Running 33 yd pass from Kavanagh (Gramatica kick), 7:46

K-STATE STATISTICAL LEDERS


Rushing	Att.	Yds.	TD
Eric Hickson	20	103	1
Mike Lawrence	7	33	2
Jimmy Dean	2	25	0
Passing	A-C-I	Yds.	TD
Brian Kavanagh		242	4
Matt Miller	8-6-0	82	0
Receiving	Rec.	Yds.	TD
Mitch Running	6	126	1
Eric Hickson	6	55	0
Tyson Schwieger	4	47	1

1997 COTTON BOWL

[5] **BYU** 19, [14] **K-STATE** 15 THE COTTON BOWL • DALLAS, TEXAS JANUARY 1, 1997 • 71,928



FINAL SCORE	1	2	3	4	F
Kansas State	0	8	7	0	 15
BYU	5	0	0	14	 19



An estimated 45,000 K-State fans descended on Dallas to watch the Wildcats in their first-ever New Year's Day Bowl and were witness to one of the most exciting games of the bowl season.

After taking a 15-5 lead following a 72-yard TD pass from **Brian Kavanagh** to **Kevin Lockett**, BYU quarterback **Steve Sarkisian** tossed two fourth-quarter touchdowns to lead No. 5 BYU to a 19-15 Cotton Bowl victory.

Following Sarkisian's 28-yard scoring strike to **K.O. Kealaluhi** with 3:39 remaining in the game, Kavanagh drove the Wildcats to the BYU 12-yard

line with about one minute remaining. But Kavanagh's pass to **Jimmy Dean** was picked off at the 3-yard line by **Omarr Morgan** to preserve BYU's win.

The game's first score came when Cotton Bowl Defensive MVP **Shay Muirbrook** tackled Kavanagh in the end zone for a safety in the first quarter. After the free kick, BYU scored again on an **Ethan Pochman** 39-yard field goal.

K-State had a hard time getting on track until the final play of the first half when Kavanagh heaved a Hail Mary into the end zone, where, after the ball was deflected by a BYU defender, K-State's **Andre Anderson** scooped the ball in for a touchdown. Following the PAT that gave K-State a 7-5 lead, a penalty on BYU forced the teams to return from the locker room, giving Wildcats a shot for two points. **Mike Lawrence** made it pay off giving K-State an 8-5 halftime lead.

SCORING

FIRST QUARTER

BY – Safety, Kavanagh tackled by Muirbrook in end zone, 3:34

BY - Pochman 39 yd field goal, 1:50

SECOND QUARTER

KS – Anderson 41 yd pass from Kavanagh (Lawrence run), 0:00

THIRD QUARTER

KS-Lockett 72 yd pass from Kavanagh (Rheem kick), 9:10

FOURTH QUARTER

BY - Dye 41 yd pass from Sarkisian (Pochman kick), 10:55

BY - Kealaluhi 28 yd pass from Sarkisian (Pochman kick), 3:39

IL CITILE CITILICATE ELDERIC			
Rushing	Att.	Yds.	TD
Michael Lawrence	23	54	0
Andre Anderson	1	5	0
Brian Kavanagh	8	-18	0
Passing	A-C-I	Yds.	TD
Brian Kavanagh	3-14-2	233	2
Receiving	Rec.	Yds.	TD
Kevin Lockett	7	135	1
Jarrett Grosdidier	3	26	0
Andre Anderson	2	50	1

1997 FIESTA BOWL

[9] **K-STATE** 35, [14] **SYRACUSE** 18 SUN DEVIL STADIUM • TEMPE, ARIZ. **DECEMBER 31, 1997 • 69,369**



FINAL SCORE	1	2	3	4		F
Kansas State	0	21	0	14	_	35
Syracuse	3	12	0	3	_	18



Kansas State capped one of its best seasons in school history with a 35-18 win over No. 14 Syracuse in the 1997 Fiesta Bowl.

Michael Bishop stole the show by throwing for four TDs on 14-of-23 passing for 317 yards.

Darnell McDonald was on the receiving end of seven Bishop passes and turned them into a school-record 206 yards and three scores. His 77yard reception in the fourth quarter was the longest in Fiesta Bowl history.

After allowing Syracuse to jump out to a 3-0 lead on the first of Nate Trout's three field goals, Bishop

led the Wildcats to three consecutive touchdown in the second quarter.

The first came following a failed fake field goal attempt by Syracuse, culminating in a 19-yard pass to McDonald. Bishop followed with a 12-yard TD dash on K-State's next possession, and wrapped up the first-half scoring with a 28-yard completion to Justin Swift on a tight end screen.

SU scored 12 points in the final 2:18 to close within 21-15 at the half. Following a scoreless third quarter, Bishop and the Wildcats put away the Orangemen behind 77-yard and 41-yard touchdowns to McDonald.

Bishop was named the Offensive Player of the Game, while Travis Ochs was Defensive Player of the Game.

SCORING

FIRST QUARTER

SU - Trout 27 yd field goal, 10:24

SECOND QUARTER

- KS McDonald 19 yd pass from Bishop (Gramatica kick), 11:02
- KS Bishop 12 yd run (Gramatica kick), 7:42
- KS Swift 28 yd pass from Bishop (Gramatica kick), 2:18
- SU Brown 24 yd run (Trout kick), 1:49
- SU Safety, ball batted out of end zone, 1:19
- SU Trout 33 yd field goal, 0:00

FOURTH QUARTER

- KS McDonald 77 yd pass from Bishop (Gramatica kick), 13:08
- SU Trout 40 yd field goal, 9:59
- KS McDonald 41 yd pass from Bishop (Gramatica kick), 3:17

K-STATE STATISTICAL LEDERS


Rushing A	tt.	Yds.	TD
Michael Bishop	15	77	1
Eric Hickson		26	0
Brian Goolsby	5	25	0
Passing A-C	:-I	Yds.	TD
Michael Bishop23-14	-1	317	4
Receiving Re	C.	Yds.	TD
Darnell McDonald	7	206	3
Justin Swift	5	98	1
Gavin Peries	2	13	0

1998 ALAMO BOWL

PURDUE 37. [4] **K-STATE** 34 ALAMODOME • SAN ANTONIO. TEXAS **DECEMBER 29, 1998 • 60,780**



FINAL SCORE	1	2	3	4		F
Kansas State	0	7	6	21		34
Purdue	0	17	10	10	_	37



With more than 30,000 purple-clad fans cheering the Wildcats on, unranked Purdue shocked No. 4 K-State, 37-34, in the sixth annual Builders Square Alamo Bowl.

After a scoreless first quarter, the teams exploded for 71 points over the final three periods. Purdue was the first to get things going, taking a 17-7 halftime lead courtesy of a pair of **Drew Brees** TD passes and a 25-yard **Travis Dorsch** field goal.

Fumble recoveries in the end zone by both squads and another Dorsch field goal with four seconds to go in the third staked Purdue to a 27-13

lead heading into the final stanza.

But the Wildcats put together a furious rally over the final 15 minutes. David Allen scored from three yards out to get things going before Michael Bishop hit Darnell McDonald for an Alamo Bowl record 88-yard touchdown strike that pulled the Cats within a field goal at 30-27. Then, with just 1:24 left in the game, Bishop connected with Justin Swift for a 2-yard touchdown and a 34-30 K-State lead.

Brees then engineered an 80-yard drive that ended with a 24-yard pass to Isaac Jones to put the Boilermakers ahead for good at 37-34 with 30 seconds remaining.

SCORING

SECOND QUARTER

- PU Daniels 5 yd pass from Brees (Dorsch kick), 14:47
- PU Dorsch 25 vd field goal, 13:03
- KS McDonald 1 yd pass from Bishop (Gramatica kick), 9:49
- PU Jones 30 yd pass from Brees (Dorsch kick), 8:36

THIRD QUARTER

- KS Havick 0 yd fumble return (kick failed), 8:06
- PU Nugent 0 yd fumble return (Dorsch kick), 0:52
- PU Dorsch 26 vd field goal, 0:04

FOURTH QUARTER

- KS Allen 3 vd run (Gramatica kick), 11:59
- PU Dorsch 37 yd field goal, 6:44
- KS McDonald 88 yd pass from Bishop (Gramatica kick), 6:23
- KS Swift 2 yd pass from Bishop (Gramatica kick), 1:24
- PU Jones 24 yd pass from Brees (Dorsch kick), 0:30


Rushing	Att.	Yds.	TD
David Allen	13	83	1
Eric Hickson	7	35	0
Michael Bishop	20	7	0
Passing	A-C-I	Yds.	TD
Michael Bishop	4-9-4	182	3
Receiving	Rec.	Yds.	TD
Darnell McDonald	5	124	2
Gavin Peries	1	52	0
David Allen	1	3	0

1999 HOLIDAY BOWL

[7] K-STATE 24, WASHINGTON 20 QUALCOMM STADIUM • SAN DIEGO, CALIF. DECEMBER 29, 1998 • 57,118



FINAL SCORE	1	2	3	4	F
Kansas State	7	3	7	7	 24
Washington	6	7	7	0	 20



Kansas State used a stiff defense and three rushing touchdowns by quarterback **Jonathan Beasley** to defeat Washington, 24-20, in the 1999 Holiday Bowl.

Trailing 20-17 late in the third quarter, the Wildcats embarked on a 20-play, 92-yard drive that took 9 minutes, 54 seconds off the clock to score the eventual game-winning touchdown. The drive was set up after senior **Lamar Chapman** picked off **Marques Tuiasosopo**.

K-State took a 17-13 lead on its first possession of the second half, scoring on an 11-yard run by

Beasley, the game's Offensive MVP. UW struck back with **Maurice Shaw** scoring on a 5-yard run to cap a 73-yard drive.

The first half was a back-and-forth affair that saw the Huskies take a 13-10 lead into the locker room.

Washington got on the board first when **John Anderson** booted his first of two first-half field goals just 3:32 into the contests. K-State quickly responded as Beasley drove the Cats 47 yards on the ensuing possession, calling his own number from one yard out to cap the eight-play drive.

A 41-yard **Jamie Rheem** field goal pushed K-State's lead to 10-6, but the Huskies would put the half's final points on the board on a **Pat Conniff** 3-yard touchdown run.

SCORING

FIRST QUARTER

 $\mathsf{UW}-\mathsf{Anderson}$ 39 yd field goal, 11:24

KS - Beasley 1 yd run (Rheem kick), 9:08

 ${\rm UW-Anderson}~47~{\rm yd~field~goal},~5{:}10$

SECOND QUARTER

KS – Rheem 41 yd field goal, 12:01

UW - Coniff 3 yd run (Anderson kick), 8:48

THIRD QUARTER

KS - Beasley 3 yd run (Rheem kick), 13:01

UW - Shaw 5 yd run (Anderson kick), 2:28

FOURTH QUARTER

KS - Beasley 1 yd run (Rheem kick), 5:58

K-STATE STATISTICAL LEDERS

Rushing	Att.	Yds.	TD
Jonathan Beasley	20	48	3
Frank Murphy	8	42	0
Joe Hall	11	40	0
Passing	A-C-I	Yds.	TD
Jonathan Beasley	31-15-1	216	0
Receiving	Rec.	Yds.	TD
Quincy Morgan	8	104	0
Frank Murphy	3	67	0
Martez Wesley	3	54	0

2001 COTTON BOWL

[11] K-STATE 35, [21] TENNESSEE 21 THE COTTON BOWL • DALLAS, TEXAS JANUARY 1, 2001 • 63,465



FINAL SCORE	1	2	3	4		F
Kansas State	7	14	14	0	_	35
Tennessee	0	14	0	7	_	21



Jonathan Beasley threw two touchdowns and rushed for another as Kansas State rolled to a 35-21 win over Tennessee in the 65th annual Southwestern Bell Cotton Bowl Classic.

Beasley, the game's Offensive MVP, had touchdown passes of 56 and 10 yards to **Quincy Morgan** to key a rally in the second quarter. The touchdown throws, which came three minutes apart, turned a 7-7 tie into a 21-7 Wildcat lead.

Tennessee pulled within seven points before halftime when **Jabari Greer** scored on a 78-yard interception return.

But Kansas State got two touchdown runs from **Josh Scobey** in the third quarter to regain its cushion. Scobey finished with 147 yards on a career-high 28 carries, the most yards ever by a Wildcat in a bowl game.

Travis Henry's 81-yard run late in the game was the final Volunteers score. Henry finished with 180 yards on 17 carries.

Beasley totaled 210 yards on a 13-for-27 passing. He also rushed for 98 yards on 17 carries and put the Wildcats on the scoreboard first with a 14-yard run late in the first quarter.

Senior defensive end **Chris Johnson** was the Defensive MVP after leading the Wildcats with four tackles, including two sacks of Tennessee quarterback **Casey Clausen**, who completed just seven passes while tossing three interceptions.

SCORING

FIRST QUARTER

KS - Beasley 14 yd run (Rheem kick), 5:46

SECOND QUARTER

UT – Martin 17 yd pass from Clausen (Walls kick), 14:26

KS – Morgan 56 yd pass from Beasley (Rheem kick), 13:36

KS – Morgan 10 vd pass from Beasley (Rheem kick), 10:33

UT – Greer 78 yd interception return (Walls kick), 4:13

THIRD QUARTER

KS – Scobey 12 yd run (Rheem kick), 13:18

KS – Scobey 6 yd run (Rheem kick), 10:14

FOURTH QUARTER

UT - Henry 81 yd run (Walls kick), 2:44

Rushing	Att.	Yds.	TD
Josh Scobey		147	2
•			
Jonathan Beasley		98	1
Ell Roberson	3	24	0
Passing P	N-C-I	Yds.	TD
Jonathan Beasley27-	13-1	210	2
	Rec.	Yds.	TD
Quincy Morgan	7	145	2
Aaron Lockett	3	22	0
Shad Meier	1	16	0

2001 INSIGHT.COM BOWL

[18] SYRACUSE 26, K-STATE 3 BANKONE BALLPARK • PHOENIX. ARIZ. **DECEMBER 29, 2001 • 40,028**



FINAL SCORE	1	2	3	4		F
Kansas State	3	0	0	0	_	3
Syracuse	7	12	0	7	_	26



Syracuse running back **James Mungro** rushed for 112 yards and three touchdowns to lead Syracuse to a 26-3 victory over Kansas State in the 2001 Insight.com Bowl at Phoenix's Bank One Ballpark.

Mungro scored on runs of 65, 1 and 1 yard to pace the Orange offense. SU added touchdown in the fourth quarter on a 52-yard pass from Robin Anderson to Johnnie Morant.

Junior Marc Dunn led the Wildcats with 151 yards passing in relief of starter Ell Roberson. Dunn completed 12-of-25 passes with one interception. Roberson was 2-for-15 for 70 yards for the

Wildcats, who were sacked five times.

Mungro opened the scoring on his 65-yard run midway through the first quarter. Kansas State responded just two minutes later with a 29-yard field goal by freshman Joe Rheem. The drive was sparked by a 47-yard pass from Roberson to Aaron Lockett and a 27-vard carry by Scobev.

Syracuse took advantage of a fumble deep in Wildcat territory early in the second quarter. Mungro scored from the 1-yard line to convert the turnover, but the extra-point was blocked by Josh Buhl.

On the next play from scrimmage, Willie Ford got the first of his two interceptions to set up the Orangemen again. Two plays later, Mungro went over from the 1-yard line again, but Buhl again blocked the extra-point.

SCORING

FIRST QUARTER

SU - Mungro 65 yd run (Barber kick), 6:38

KS - Rheem 29 yd field goal, 4:03

SECOND QUARTER

SU - Mungro 1 yd run (Barber kick blocked), 11:39

SU – Mungro 1 vd run (Barber kick blocked), 10:47

FOURTH QUARTER

SU - Morant 52 yd pass from Anderson (Barber kick), 3:22

K-STATE STATISTICAL LEDERS


Rushing	Att.	Yds.	TD
Josh Scobey	10	46	0
Ell Roberson	9	9	0
Marc Dunn	8	4	0
Passing	A-C-I	Yds.	TD
Marc Dunn	25-12-1	151	0
Ell Roberson	15-2-1	70	0
Receiving	Rec.	Yds.	TD
Aaron Lockett		83	0
Brandon Clark		38	0
Nick Warren	2	42	0

2002 HOLIDAY BOWL

161 K-STATE 34. ARIZONA STATE 27 QUALCOMM STADIUM • SAN DIEGO, CALIF. **DECEMBER 27, 2002 • 58,717**



FINAL SCORE	1	2	3	4		F
Kansas State	0	14	0	20	_	34
Arizona State	0	20	0	7		27



Derrick Evans caught a 10-yard touchdown pass from **EII Roberson** with 1:15 left in the game to lift Kansas State to its first and only lead as the Wildcats defeated Arizona State, 34-27, in the 2002 Pacific Life Holiday Bowl.

Evans' catch completed a K-State comeback from deficits of 10-0, 20-7 and 27-20. Roberson, voted the Offensive MVP of the game, rushed for 63 yards, including touchdowns of 32, 3 and 1 yards, and totaled 215 yards through the air on 11-for-28 passing.

Roberson's 32-yard sprint came with just 54

seconds left in the second half and pulled the Wildcats within 20-14. Just 31 seconds earlier, Mike Barth converted on a 39-yard field goal to give ASU its largest lead of the game at 20-7.

K-State tied the game at 20-20 early in the fourth quarter when Roberson went in from three yards out. But Sun Devil quarterback **Andrew Walter**, who threw for 293 yards on 28-for-57 passing, found Mike Williams for a 10-yard score to put ASU back ahead on its next possession.

The Wildcats responded with an 80-yard drive on its next opportunity, setting up Roberson's 1-yard touchdown dive that tied the game again at 27-27 with 6:41 left, then forced a Sun Devil punt that **Terence Newman** returned 27 yards. From there, K-State needed just seven plays to cover 59 yards for the game-winning touchdown.

SCORING

SECOND QUARTER

AS - Taplin 6 yd pass from Walter (Barth kick), 11:36

AS – Barth 26 yd field goal, 9:19

KS - Sproles 41 yd run (Rheem kick), 8:17

AS – Hill 9 yd run (Barth kick), 3:00

AS – Barth 39 yd field goal, 1:25

KS – Roberson 32 yd run, (Rheem kick), 0:54

FOURTH QUARTER

KS - Roberson 3 yd run (run failed), 12:16

AS – Williams 10 yd pass from Walter (Barth kick), 10:30

KS - Roberson 1 yd run (Rheem kick), 6:41

KS – Evans 10 yd pass from Roberson (Rheem kick), 1:15


Rushing	Att.	Yds.	TD
Darren Sproles	21	118	1
Ell Roberson	18	63	3
Terence Newman	2	26	0
Passing	A-C-I	Yds.	TD
Ell Roberson	28-11-0	215	1
Receiving	Rec.	Yds.	TD
James Terry		90	0
Terence Newman		47	0
Derrick Evans	2	37	1

2004 FIESTA BOWL

[7] OHIO STATE 35, [8] K-STATE 28 SUN DEVIL STADIUM • TEMPE, ARIZ. JANUARY 2, 2004 • 73,425



FINAL SCORE	1	2	3	4	F
Kansas State	0	7	7	14	 28
Ohio State	14	7	14	0	 35



Kansas State started slowly but finished with a fury in the 33rd Annual Tostitos Fiesta Bowl. But it wasn't enough to overcome a 21-point third-quarter deficit as the Wildcats lost a hard fought 35-28 decision to Ohio State in their first ever BCS bowl game at Sun Devil Stadium.

Trailing 35-14 heading into the fourth quarter, **Ayo Saba** scored from three yards out and closed the game to 14 points. **EII Roberson**'s second rushing touchdown with just 2:47 to go then pulled K-State within a touchdown.

After recovering the ensuing onside kick, the offside, forcing a re-kick. This time the Buckeyes

Wildcats were flagged for being offside, forcing a re-kick. This time the Buckeyes recovered at the K-State 36.

But the Wildcats held and got the ball back at their own 10-yard line with 1:12 to play. A 21-yard completion to **Davin Dennis** moved the ball to the K-State 26. On the next play Roberson connected with **Jermaine Moreira** for 26 yards to the OSU 48 to get Kansas State within striking distance.

However, Roberson's desperation pass from midfield was batted down at the 2, allowing Ohio State to escape with its second straight Fiesta Bowl victory.

SCORING

FIRST QUARTER

OS – Hollins 7 yd blocked punt return (Nugent kick), 6:41

OS – Holmes 6 yd pass from Krenzel (Nugent kick), 2:49

SECOND QUARTER

OS – Jenkins 17 yd pass from Krenzel (Nugent kick), 6:49

KS - Sproles 6 yd run (Rheem kick), 3:01

THIRD QUARTER

KS - Roberson 14 yd run (Rheem kick), 8:59

OS – Jenkins 8 yd pass from Krenzel (Nugent kick), 4:53

 $OS-Holmes\ 31\ yd\ pass\ from\ Krenzel\ (Nugent\ kick),\ 00:37$

FOURTH QUARTER

KS - Saba 3 yd run (Rheem kick), 13:25

KS - Roberson 1 yd run (Rheem kick), 2:47

K-STATE STATISTICAL LEDERS

Att.	Yds.	TD
13	38	1
16	32	2
1	13	0
A-C-I	Yds.	TD
20-1	294	0
Rec.	Yds.	TD
	113	0
4	58	0
3	59	0
	13 16 1 A-C-I 20-1 Rec. 7	13 38 16 32 1 13 1 13 14 20-1 294 294 7 113 7 113 4 58

2006 TEXAS BOWL

[16] RUTGERS 37, K-STATE 10 RELIANT STADIUM • HOUSTON, TEXAS DECEMBER 28, 2006 • 52,210



FINAL SCORE	1	2	3	4	F
Rutgers	14	3	14	6	 37
Kansas State	0	10	0	0	 10



Kansas State hung with No. 16 Rutgers for 30 minutes, but the Scarlet Knights scored 20 unanswered points in the second half to hand the Wildcats a 37-10 loss in the inagural Texas Bowl before 52,210 fans at Reliant Stadium.

Ray Rice, the Texas Bowl MVP, rushed for 170 yards and a touchdown and **Tim Brown** caught two touchdown passes, for the Scarlet Knights, who claimed their first bowl victory in 137 seasons of intercollegiate football.

Brown's two TD catches came in the opening period and staked Rutgers to a quick 14-0 lead.

Kansas State answered with a 44-yard field goal by **Jeff Snodgrass** and a 76-yard punt return for a touchdown by **Yamon Figurs** that was the longest in K-State bowl history to close the gap to 14-10 midway through the second quarter.

But **Jeremy Ito** connected on a 37-yard field goal to close the half and linebacker **Quintero Frierson** returned an interception 27 yards for a score on the first play from scrimmage of the second half to put RU ahead 24-10.

Rice sprinted 46 yards for his lone touchdown of the game on the Scarlet Knights' next posssession before Ito closed out the scoring with a pair of fourth-quarter field goals for the final margin.

SCORING

FIRST QUARTER

RU – Brown 14 yd pass from Teel (Ito kick), 7:12

RU – Brown 49 yd pass from Teel (Ito kick), 2:42

SECOND QUARTER

KS — Snodgrass 44 yd field goal, 13:32

KS - Figurs 76 yd punt return (Snodgrass kick), 9:37

RU - Ito 37 yd field goal, 0:49

THIRD QUARTER

RU - Frierson 27 yd interception return (Ito kick), 14:27

RU - Rice 46 yd run (Ito kick), 11:41

FOURTH QUARTER

 $RU-Ito\ 23$ yd field goal, $14{:}51$

RU – Ito 21 yd field goal, 8:06


Rushing	Att.	Yds.	TD
James Johnson	6	20	0
Leon Patton	6	14	0
Donnie Anders	1	2	0
Passing	A-C-I	Yds.	TD
Josh Freeman	1-10-2	129	0
Dylan Meier	. 3-2-0	2	0
Receiving	Rec.	Yds.	TD
Jordy Nelson		81	0
Rashaad Norwood	2	40	0
James Johnson	2	0	0

2010 PINSTRIPE BOWL

SYRACUSE 36. K-STATE 34 YANKEE STADIUM • BRONX, N.Y. **DECEMBER 30, 2010 • 38,274**



FINAL SCORE	1	2	3	4		F
Kansas State	7	7	7	13	_	34
Syracuse	7	7	13	9	_	36



The first Pinstripe Bowl turned into a home run

Delone Carter ran for 198 yards and two touchdowns, Marcus Sales caught three long touchdown passes and Syracuse got some help from a celebration penalty on Kansas State to beat the Wildcats 36-34 on Thursday at Yankee Stadium.

Adrian Hilburn slipped a tackle and raced to a 30-yard touchdown catch with 1:13 remaining to pull Kansas State within two. Hilburn saluted the crowd behind the visitor's dugout and was flagged 15 yards for unsportsmanlike conduct, which

pushed the 2-point conversion attempt back to the 17-yard line.

Carson Coffman overthrew Aubrey Quarles in the end zone, and when Kansas State couldn't come up with the onside kick, Syracuse only had to take a knee to win a bowl game for the first time since 2001.

Daniel Thomas ran for three touchdowns for Kansas State, which was making its first bowl appearance since 2006.

In a bowl season filled with blowouts, the first bowl game in New York in 48 vears turned out to be a hit.

SCORING

FIRST QUARTER

KS – Thomas 51 yd run (Cherry kick), 14:32

SU – Sales 52 vd pass from Nassib (Krautman kick), 3:17

SECOND QUARTER

SU – Sales 36 yd pass from Nassib (Krautman kick), 9:35

KS – Thomas 10 yd run (Cherry kick), 1:51

THIRD QUARTER

SU - Carter 7 vd run (Krautman kick), 12:11

KS – Harper 10 vd pass from Coffman (Cherry kick), 6:33

SU - Carter 15 yd run (Krautman kick failed), 2:11

FOURTH QUARTER

KS - Thomas 1 yd run (Cherry kick), 11:03

SU - Sales 44 yd pass from Nassib (pass failed), 7:52

SU - Krautman 40 yd field goal, 3:08

KS - Hilburn 30 yd pass from Coffman (pass failed), 1:13

K-STATE STATISTICAL LEDERS

tt.	Yds.	TD
22	90	3
8	26	0
1	4	0
-I	Yds.	TD
-1	228	2
C.	Yds.	TD
5	84	1
5	56	1
4	75	0
	22 8 1 -I -1 5 5	90 8 26 1 4 -I Yds. 1 228 c. Yds. 5 84 5 56

2012 COTTON BOWL

161 ARKANSAS 29, 181 K-STATE 16 **COWBOYS STADIUM • ARLINGTON. TEXAS** JANUARY 6, 2012 • 80,956



FINAL SCORE	1	2	3	4		F
Kansas State	0	9	7	0		16
Arkansas	3	16	7	3	_	29



Kansas State junior quarterback Collin Klein tied the Big 12 single-season for rushing touchdowns and the NCAA single season record by a quarterback but the No. 8 Wildcats came up short in the 2012 AT&T Cotton Bowl Classic in a 29-16 loss to No. 6 Arkansas.

Kansas State was trying to match its school record with 11 victories, but still finished a surprising season in Snyder's second Wildcats turnaround. K-State won 11 games six times during a seven-year span in Snyder's first tenure before his three-year retirement, and almost reached that

mark again in his third season back.

After being held to 15 yards on 12 carries in the first half, Klein finished the opening drive of the third guarter with a 6-yard touchdown run that got the Wildcats to 19-16. That came after Klein had a 15-yard run on the previous play.

That matched the Big 12 record for rushing touchdowns held by 1998 Heisman Trophy winner **Ricky Williams** of Texas. The only other FBS quarterback with 27 rushing touchdowns in a season was Ricky Dobbs for Navy in 2009.

The Cotton Bowl was the only non-BCS game with both teams in the top 10 of the Bowl Championship Series standings -- Arkansas came in sixth, Kansas State eighth. It also is the only bowl featuring the SEC vs. the Big 12, the top two conferences in the BCS computer rankings.

SCORING

FIRST QUARTER

UA - Hocker 26 yd field goal (4:19)

SECOND QUARTER

UA – Adams 51 yd punt return (Hocker kick), 14:27

UA - Hocker 22 yd field goal (9:20)

UA – Wright 45 vd pass from Wilson (Hocker kick blocked), 4:10

KS - Malone PAT return (4:10)

KS – McDonald 3 yd pass from Klein (Cantele kick), 0:26

THIRD QUARTER

KS - Klein 6 yd run (Cantele kick), 11:38

UA - Hamilton 9 yd pass from Wilson (Hocker kick), 3:57

FOURTH QUARTER

UA - Hocker 30 yd field goal (3:30)

Rushing	Att.	Yds.	TD
Collin Klein	24	42	1
John Hubert	12	37	0
Braden Wilson	2	8	0
Passing	A-C-I	Yds.	TD
Collin Klein	30-16-1	173	1
Receiving	Rec.	Yds.	TD
Sheldon Smith	5	50	0
Tramaine Thompson	3	57	0
Broderick Smith	2	29	0

2013 FIESTA BOWL

[5] OREGON 35, [7] K-STATE 17
UNIVERSITY OF PHOENIX STADIUM • GLENDALE, ARIZ.
JANUARY 3, 2013 • 70,242



FINAL SCORE	1	2	3	4		F
Oregon	15	7	10	3	_	35
Kansas State	0	10	0	7	_	17



Oregon's **De'Anthony Thomas** returned the opening kickoff 94 yards for the first of his two touchdowns, **Marcus Mariota** accounted for three scores, and No. 5 Oregon raced past No. 7 Kansas State 35-17 at the Fiesta Bowl.

Oregon jumped out to a 15-0 lead behind Thomas' opening return and 23-yard touchdown catch in the first quarter.

Kansas State tried to bull its way behind Heisman Trophy finalist **Collin Klein**, only to get overwhelmed by the speedy Ducks, who got some help with an obscure 1-point safety on a blocked

extra-point kick.

Mariota added a 24-yard touchdown pass to **Kenjon Barner** in the second quarter and ran for a 2-yard score in the third to give Oregon its second straight BCS bowl win after beating Wisconsin in last year's Rose Bowl.

Klein threw two interceptions and had 30 yards rushing on 13 carries.

SCORING

FIRST QUARTER

UO – Thomas 94 yd kickoff return (Jordan rush), 14:48

UO – Thomas 23 yd pass from Mariota (Maldonado kick), 3:46

SECOND QUARTER

KS – Klein 6 yd run (Cantele kick), 13:26

 $KS-Cantele\ 25\ yd\ field\ goal\ (5:21)$

UO - Barner 24 yd pass from Mariota (Maldonado kick), 0:14

THIRD QUARTER

 $\mathsf{UO}-\mathsf{Maldonado}$ 33 yd field goal (11:01)

UO – Mariota 2 yd run (Maldonado kick field, 1 pt safety), 8:03

FOURTH QUARTER

KS – Hubert 10 yd pass from Klein (Cantele kick), 11:35

UO - Maldonado 24 yd field goal (2:27)

K-STATE STATISTICAL LEDERS

Rushing	Att.	Yds.	TD
John Hubert	17	55	0
Angelo Pease	7	47	0
Collin Klein	13	30	1
Passing	A-C-I	Yds.	TD
Collin Klein	32-17-2	151	1
Receiving	Rec.	Yds.	TD
Chris Harper		71	0
Tyler Lockett		35	0
John Hubert	2	16	1

2013 BUFFALO WILD WINGS BOWL

K-STATE 31, MICHIGAN 14 SUN DEVIL STADIUM • TEMPE, ARIZ. DECEMBER 28, 2013 • 53,284



FINAL SCORE	1	2	3	4		F
Michigan	3	3	0	8	_	14
Kansas State	14	7	0	10	_	31



Jake Waters threw for 271 yards and connected with Tyler Lockett on three touchdowns, leading Kansas State to its first bowl victory in 11 years, 31-14, over Michigan in the Buffalo Wild Wings Bowl

K-State scored on its first three possessions, all passes from Waters to Lockett, and its defense dominated Michigan to end a five-game bowl losing streak. The Wildcats to their first bowl victory since the 2002 Holiday Bowl.

Michigan's defense had trouble stopping Kansas State most of the night, giving up 420 total yards.

Kansas State finished the season strong after some early difficulties by winning five of its final six games while scoring at least 31 points in each.

The Wildcats set the tone on their opening drive, grinding out 75 yards in 15 plays and 7:51 off the clock. Lockett capped it with a 6-yard touchdown catch after the Wildcats' line gave Waters just enough time to get the throw off against Michigan's blitz. Lockett set up the next drive with a 40-yard kickoff return and capped with a 29-yard touchdown catch, set up by Waters' pump fake that gave him separation behind Michigan's defense.

Kansas State raced down the field again on its next drive, setting up Lockett's third touchdown, an 8-yarder from Waters that put the Wildcats up 21-6 at halftime.

Following a scoreless third quarter, **lan Patterson** connected on a 22-yard field goal midway through the fourth quarter and running back **John Hubert** capped his career with a 1-yard touchdown run with less than three minutes remaining.

SCORING

FIRST QUARTER

KS – Lockett 6 yd pass from Waters (Patterson kick), 7:19

UM - Wile 22 yd field goal, 3:32

KS – Lockett 29 yd pass from Waters (Patterson kick), 0:43

SECOND QUARTER

UM — Wile 26 yd field goal

KS – Lockett 8 yd pass from Waters (Patterson kick), 4:30

FOURTH QUARTER

 $\mathsf{KS}-\mathsf{Patterson}$ 22 yd field goal, 8:09

KS - Hubert 1 yd run (Patterson kick), 2:25

UM - Toussaint 3 yd run (Hayes pass from Gallon), 1:15


Rushing	Att.	Yds.	TD
John Hubert	16	80	1
Jake Waters	12	42	0
Daniel Sams	4	23	0
Passing A	-C-I	Yds.	TD
Jake Waters	21-0	271	3
Receiving	Rec.	Yds.	TD
Tyler Lockett	10	116	3
Tramaine Thompson	4	56	0
Curry Sexton	3	37	0

2015 ALAMO BOWL

[14] **UCLA** 40. [11] **K-STATE** 35 ALAMODOME • SAN ANTONIO, TEXAS JANUARY 2, 2015 • 60,517



FINAL SCORE	1	2	3	4	F
Kansas State	0	6	15	14	 35
UCLA	17	14	3	6	 40



Kansas State faught back from a 31-6 halftime deficit by holding UCLA to just nine second-half points, but it wasn't enough as 14th-ranked Bruins held on for a 40-35 loss in the Alamo Bowl.

K-State scored 22 of the first 25 points in the second half, cutting it to 34-28 on quarterback Jake Waters' 1-yard run with 4:54 left.

Paul Perkins countered for UCLA with a 67-yard run with 2:20 to go. Waters threw a 29-yard touchdown pass to Tyler Lockett with 1:21 left, but UCLA recovered the onside kick and ran out the clock.

Perkins ran for 194 yards on 20 carries, while

Lockett had 13 catches for 164 yards for Kansas State.

Waters was 31-of-48 for 338 yards, but was sacked seven times and threw two interceptions.

K-State opened the second half with a 17-play drive, capped by Waters' 3-yard pass to Lockett and a successful 2-point conversion. After forcing a fumble by Perkins. K-State took over at UCLA's 21 and scored on **DeMarcus Robinson**'s 2-yard run.

SCORING

FIRST QUARTER

UCLA - Hundley 10 yd run (Fairbairn kick), 12:47

UCLA - Fairbairn 27 yd field goal, 8:03

UCLA - Hundley 28 yd run (Fairbairn kick), 1:25

SECOND QUARTER

KS - McCrane 47 yd field goal, 12:06

KS - McCrane 29 yd field goal, 10:05

UCLA - Perkins 32 vd run (Fairbairn kick), 7:29

UCLA - Lucien 7 yd pass from Hundley (Fairbairn kick), 0:19

THIRD QUARTER

KS – Lockett 3 yd pass from Waters (Lockett pass from Waters), 7:23

KS - Robinson 2 yd run (McCrane kick), 3:25

UCLA - Fairbairn 44 yd field goal, 0:33

FOURTH QUARTER

KS - Waters 1 yd run (McCrane kick), 4:54

UCLA - Perkins 67 yd run (Perkins rush failed), 2:20

KS – Lockett 29 yd pass from Waters (McCrane kick), 1:21

K-STATE STATISTICAL LEDERS

Rushing	Att.	Yds.	TD
Charles Jones	9	19	0
Jake Waters	15	13	1
DeMarcus Robinson	7	1	1
Passing	A-C-I	Yds.	TD
Jake Waters	48-31-1	338	2
Receiving	Rec.	Yds.	TD
Tyler Lockett	13	164	2
Curry Sexton	10	104	0
Kody Cook	3	26	0


2016 LIBERTY BOWL

ARKANSAS 45. K-STATE 23

LIBERTY BOWL MEMORIAL STADIUM • MEMPHIS, TENN. JANUARY 2, 2016 • 61,136



FINAL SCORE	1	2	3	4		F
Kansas State	10	3	10	0	_	23
Arkansas	14	10	7	14		45



Alex Collins ran for 185 yards and three touchdowns and Arkansas capped its late-season surge with a 45-23 victory over Kansas State in the Liberty Bowl.

Collins overwhelmed Kansas State's defense, as the Wildcats finished a season below .500 for the first time since 2008.

Arkansas' Brandon Allen was 20-of-26 for 315 vards with one touchdown and one interception. Kansas State's **Kody Cook**, starting at quarterback for the first time, went 12-of-24 for 163 yards with a touchdown.

Cook had been Kansas State's second-leading receiver during the regular season while also backing up quarterback Joe Hubener. He played well enough to keep Kansas State relatively close. But he couldn't do anything about the defense's inability to slow down Collins, who was largely responsible for helping Arkansas reach the end zone on three straight first-half drives.

Collins had touchdown runs of 22 yards and 13 yards in the first 17 minutes. He also had a 68-yard burst on his first kickoff return of the season, which set up Jared Cornelius' 13-yard touchdown on an end around.

SCORING

FIRST QUARTER

KS - Dimel 10 yd run (McCrane kick), 11:38

UA – Collins 22 yd run (Hedlund kick), 8:15

KS – McCrane 36 yd field goal, 3:50

UA - Cornelius 13 yd run (Hedlund kick), 2:22

SECOND QUARTER

UA - Collins 13 yd run (Hedlund kick), 13:05

UA - Hedlund 26 yd field goal, 2:08

KS - McCrane 21 vd field goal, 0:21

THIRD QUARTER

KS – Dimel 48 yd pass from Cook (McCrane kick), 12:44

UA - Sprinkle 6 yd pass from Allen (Hedlund kick), 7:54

KS - McCrane 32 yd field goal, 1:46

FOURTH QUARTER

UA - Collins 14 yd run (Hedlund kick), 12:04

UA – Walker 10 yd run (Hedlund kick), 4:46

Rushing	Att.	Yds.	TD
Charles Jones	6	40	0
Kody Cook	12	19	0
Winston Dimel	1	10	1
Passing	A-C-I	Yds.	TD
Kody Cook	24-12-0	163	1
Receiving	Rec.	Yds.	TD
Deante Burton		33	0
Zach Reuter	3	27	0
Winston Dimel	1	48	1

ALL-TIN	ME HOMECOMII	NG RESULTS [3	33-62-5]	7		A	LL-TIME TE	ELEVISION RESU	LTS [112-8	8]		
Date 10/23/15	Opponent Kansas	W/L	Score 7-19	ABC (22-25)			ESPN2 (3-2)			10/8/2005	Kansas	W, 12-3
11/11/16	Missouri	W	7-19 7-6	11/16/68	at Kansas	L, 29-38	9/10/2005	at Marshall	W, 21-19	9/16/2006	Marshall	W, 23-7
11/3/17	Kansas	L	0-9	10/25/80	Missouri	L, 3-13	10/13/2007	Colorado	W, 47-20	9/23/2006	Louisville	L, 7-24
1918 11/22/19	No Game Oklahoma	-	3-14	11/6/82	at Oklahoma	L, 24-10	11/24/2004	at Fresno State	L, 29-45	11/4/2006	at Colorado	W, 34-21
11/12/20	lowa State	Ĺ	0-17	10/15/94	Nebraska	L, 6-17	9/17/2008	at Louisville	L, 29-38	11/18/2006	at Kansas	L, 20-39
11/19/21	Oklahoma	W	14-7	12/25/94	vs. Boston College at Nebaska	L, 7-12 L, 25-49	11/6/2010	Texas	W, 39-14	10/6/2007 11/17/2007	Kansas Missouri	L, 24-30 L, 32-49
10/28/22 11/3/23	Kansas Missouri	T L	7-7 2-4	10/21/95 11/18/95	Colorado	L, 23-49 L, 17-27	ESPN3 (1-1)			10/18/2007	at Colorado	L, 32-49 L, 13-14
11/22/24	Nebraska	Ĺ	0-24	8/31/96	Texas Tech	W, 21-14	9/12/2009	at Louisiana	L, 15-17	10/25/2008	Oklahoma	L, 35-58
11/14/25	Nebraska	T W	0-0 27-0	-,,	First Big 12 Game	, == = .	11/27/2010	at North Texas	W, 49-41	11/1/2008	at Kansas	L, 21-52
10/16/26 11/19/27	Kansas Nebraska	W L	0-33	10/5/96	Nebraska	L, 3-39				11/8/2008	at MIssouri	L, 24-41
10/20/28	Kansas	L	0-7	10/18/97	Texas A&M	W, 36-17	ESPNU (2-0)			9/19/2009	at UCLA	L, 9-23
10/26/29 10/18/30	Oklahoma Kansas	L L	13-14 0-14	11/15/97 9/19/98	Colorado	W, 37-20	9/24/2011	at Miami	W, 28-24	10/10/2009	at Texas Tech	L, 66-14
11/14/31	Nebraska	Ĺ	3-6	10/17/98	Texas Oklahoma State	W, 48-7 W, 52-20	10/4/2014	Texas Tech	W, 45-13	10/31/2009	at Oklahoma	L, 30-42
11/19/32	Kansas	Ļ	0-19	11/14/98	Nebraska	W, 40-30	FOX (13-8)			9/18/2010 9/25/2010	vs. Iowa State UCF	W, 27-20 W, 17-13
10/21/33 10/20/34	Nebraska Kansas	L W	0-9 13-0	11/21/98	at Missouri	W, 31-25	10/19/96	at Texas A&M	W, 23-20	10/14/2010	at Kansas	W, 17-13 W, 59-7
10/19/35	Nebraska	T	0-0	12/5/98	vs. Texas A&M	L, 33-36	11/16/96	at Colorado	L, 0-12	10/30/2010	Oklahoma State	L, 14-24
10/24/36	Kansas	W	26-6	10/2/99	at Texas	W, 35-17	8/26/2000	vs. Iowa	W, 27-7	11/13/2010	at Missouri	L, 28-38
10/30/37 10/29/38	Oklahoma Kansas	L	0-19 7-27	11/13/99	at Nebraska	L, 15-41	9/2/2000	Louisiana Tech	W, 54-10	10/15/2011	at Texas Tech	W, 41-34
10/28/39	Nebraska	Ĺ	9-25	9/30/2000	at Colorado	W, 44-21	10/21/2000	Texas Tech	W, 28-23	10/22/2011	at Kansas	W, 59-21
10/26/40	Kansas Nebraska	W W	20-0 12-6	10/14/2000	Oklahoma	L, 31-41 L. 10-26	11/11/2000	Nebraska	W, 29-28	12/3/2011	Iowa State	W, 30-23
11/1/41 10/24/42	Kansas	ï.	7-19	10/28/2000 12/2/2000	at Texas A&M vs. Oklahoma	L, 10-26 L, 24-27	1/1/2001	vs. Tennessee	W, 35-21	9/15/2012	North Texas	W, 35-21
11/6/43	Nebraska	Ĺ	7-13	9/29/2001	at Oklahoma	L, 24-27 L, 37-38	9/8/2001 11/24/2001	at USC Missouri	W, 10-6 W, 24-3	11/16/2013 9/27/2014	TCU UTEP	W, 33-31 W, 58-28
11/11/44 11/10/45	Kansas Nebraska	W	18-14 0-24	11/10/2001	at Nebraska	L, 21-31	10/19/2002	Texas	W, 24-3 W, 17-14	9/19/2015	Louisiana Tech	W, 38-28 W, 39-33 (3ot)
11/16/46	Kansas	Ĺ	0-24	10/5/2002	at Colorado	L, 31-35	9/20/2003	Marshall	L, 20-27	3/13/2013	Louisiana icen	11, 00 00 (001)
10/25/47	Nebraska	L	7-14	11/23/2002	at Missouri	W, 38-0	9/11/2004	Fresno State	L, 21-45	FX (5-1)		
10/30/48 11/5/49	Missouri Oklahoma	L L	7-49 39-0	10/4/2003	at Texas	L, 20-24	10/30/2004	Texas Tech	L, 25-35	10/4/97	at Nebraska	L, 26-56
11/4/50	lowa State	Ĺ	7-13	11/15/2003	at Nebraska	W, 38-9	1/6/2012	vs. Arkansas	L, 16-29	10/10/98	at Colorado	W, 16-9
10/20/51	Colorado	Ļ	7-20	12/6/2003	vs. Oklahoma	W, 35-7	9/22/2012	at Oklahoma	W, 24-19	11/19/2011	at Texas	W, 17-13
10/4/52 10/31/53	Missouri Oklahoma	L L	0-26 0-34	1/2/2004	vs. Ohio State	L, 28-35	10/20/2012	at West Virginia	W, 55-14	9/8/2012	Miami	W, 52-13
11/13/54	Iowa State	w	12-7	10/16/2004 10/15/2005	Oklahoma at Texas Tech	L, 21-31 L, 20-59	10/27/2012	Texas Tech	W, 55-24	10/6/2012	Kansas	W, 56-16
10/29/55	Oklahoma	L	7-40	11/11/2006	Texas	W, 45-42	11/10/2012 10/12/2013	at TCU Baylor	W, 23-10 L, 25-35	10/13/2012	at Iowa State	W, 27-21
11/17/56 10/19/57	Iowa State Colorado	W	32-6 14-42	9/29/2007	at Texas	W, 41-21	11/8/2014	at TCU	L, 20-41	K-StateHD.TV	(5-0)	
10/18/58	Missouri	Ĺ	8-32	10/4/2008	Texas Tech	L, 28-58	10/10/2015	TCU	L, 45-52	9/3/2011	Eastern Kentucky	W, 10-7
11/7/59	Oklahoma Oklahoma State	L	0-36	9/4/2010	UCLA	W, 31-22	, ,		,	9/1/2012	Missouri State	W, 51-9
11/5/60 10/21/61	Oklahoma State Colorado	L	7-28 0-13	10/1/2011	Baylor	W, 36-35	FOX Sports 1	(11-6)		9/14/2013	UMass	W, 37-7
11/17/62	Iowa State	Ĺ	14-28	10/8/2011	Missouri	W, 24-17	8/30/2013	North Dakota State	L, 21-24	8/30/2014	Stephen F. Austin	W, 55-16
10/26/63	Oklahoma Kansas	L	9-34	11/5/2011	at Oklahoma State	L, 45-52	9/7/2013	Louisiana	W, 48-27	9/5/2015	South Dakota	W, 34-0
10/31/64 10/23/65	Oklahoma	Ĺ	0-7 0-27	11/12/2011 11/3/2012	Texas A&M Oklahoma State	W, 53-50 W, 44-30	10/26/2013	West Virginia	W, 35-12	Land Talana	± (0 1)	
10/29/66	Kansas	T	3-3	12/1/2012	Texas	W, 44-30 W, 42-24	11/2/2013 11/23/2013	lowa State Oklahoma	W, 41-7 L, 31-41	Local Telecas 10/28/39	Nebraska	L. 9-25
10/21/67 11/16/68	Oklahoma Kansas	L L	7-46 29-38	9/21/2013	at Texas	L, 21-31	11/23/2013	at Kansas	W, 31-10		· College Football Game	,
10/25/69	Oklahoma	w	59-21	10/5/2013	at Oklahoma State	L, 29-33	9/6/2014	at Iowa State	W, 32-28			
11/7/70	Oklahoma State	W	28-15	11/9/2013	at Texas Tech	W, 49-26	11/20/2014	at West Virginia	W, 26-20	NBC (1-2)		
10/16/71 11/11/72	lowa State Oklahoma State	L	0-24 14-45	11/1/2014	Oklahoma State	W, 48-14	11/29/2014	Kansas	W, 51-13	11/7/53	at Kansas	W, 7-0
10/27/73	Oklahoma	Ĺ	14-56	10/17/2015	Oklahoma	L, 0-55	9/12/2015	at UTSA	W, 30-3	9/19/64	at Wisconsin	L, 7-17
11/9/74	Oklahoma State	L	5-29	ODC (1 1)			10/3/2015	at Oklahoma State	L, 34-36	9/18/65	at Indiana	L, 7-19
10/18/75 11/13/76	Oklahoma Oklahoma State	L	3-25 21-45	CBS (1-1) 1/1/97	vs. BYU	I 15 10	10/24/2015	at Texas	L, 9-23	NFL (0-1)		
11/12/77	Iowa State	Ĺ	15-22	1/1/9/	vs. Syracuse	L, 15-19 W, 35-18	11/5/2015 11/14/2015	Baylor Texas Tech	L, 24-31 L, 44-59	12/28/2006	vs. Rutgers	L, 10-37
10/21/78	Missouri	L	14-56	12/01/01	vs. cyracusc	11, 55 10	11/21/2015	lowa State	W, 38-35	12/20/2000	vs. natgors	L, 10 07
10/13/79 10/25/80	Iowa State Missouri	Ĺ	3-7 3-13	ESPN (10-15)			11/28/2015	at Kansas	W, 45-14	PPV (1-2)		
10/31/81	Iowa State	W	10-7	12/11/82	vs. Wisconsin	L, 3-14	12/5/2015	West Virginia	W, 24-23	10/27/2001	Kansas	W, 40-6
10/9/82	Missouri Iowa State	Ţ	7-7 27-49		e College Football Game			· ·	,	10/14/2006	Nebraska	L, 3-21
11/12/83 10/20/84	Missouri	Ĺ	21-61	11/5/92	Iowa State	W, 22-13	FCS (6-0)			11/15/2008	Nebraska	L, 28-56
10/5/85	Oklahoma	L	6-41	12/29/93 10/6/94	vs. Wyoming at Kansas	W, 52-17 W, 21-13	9/6/2008	Montana State	W, 69-10	D (0.4)		
10/25/86 10/17/87	Missouri Oklahoma	L	6-17 10-59	10/0/94	at Colorado	W, 21-13 L, 21-35	11/22/2008	Iowa State	W, 38-30	Prime (0-1)	at Nabraaka	1 20 45
10/1/88	Louisiana Tech	Ĺ	28-31	12/29/95	vs. Colorado State	W, 54-21	11/3/2009	vs. Iowa State	W, 24-23	10/16/93	at Nebraska	L, 28-45
10/28/89	Kansas	L	16-21	12/29/98	vs. Purdue	L, 34-37	10/17/2009 10/24/2009	Texas A&M Colorado	W, 62-14 W, 20-6	TBS (4-1)		
11/3/90 10/12/91	Iowa State Kansas	W W	28-14 16-12	12/29/99	vs. Washington	W, 24-20	9/17/2011	Kent State	W, 37-0	10/23/82	Kansas	W, 36-7
11/5/92	Iowa State	w	22-13	12/29/2001	vs. Syracuse	L, 3-26	0/11/2011	none otato	11, 07 0	9/21/2002	USC	W, 27-20
10/30/93	Oklahoma	W	21-7	12/27/2002	vs. Arizona State	W, 34-27	FSN (26-18)			11/9/2002	Iowa State	W, 58-7
11/5/94 11/4/95	lowa State Oklahoma	W W	38-20 49-10	8/23/2003	vs. California	W, 42-28	9/14/96	Cincinnati	W, 35-0	11/22/2003	Missouri	W, 24-14
11/23/96	Iowa State	W	35-20	9/1/2007	at Auburn	L, 13-23	10/11/97	Missouri	W, 41-11	10/2/2004	at Texas A&M	L, 30-42
10/18/97	Texas A&M	W	36-17	11/21/2009 10/7/2010	at Nebraska Nebraska	L, 3-17 L, 13-48	11/1/97	at Texas Tech	W, 13-2	V (1 1)		
10/24/98 10/30/99	lowa State Baylor	W W	52-7 48-7	12/30/2010	vs. Syracuse	L, 13-46 L, 34-36	11/22/97	at Iowa State	W, 28-3	Versus (1-3) 11/3/2007	at Iowa State	L, 20-31
10/21/2000	Texas Tech	W	28-23	10/29/2011	Oklahoma	L, 17-58	9/12/98 10/31/98	Northern Illinois at Kansas	W, 73-7 W, 54-6	11/10/2007	at Nebraska	L, 31-73
10/27/2001	Kansas Iowa State	W W	40-6 58-7	11/17/2012	at Baylor	L, 24-52	9/25/99	at lowa State	W, 34-6 W, 35-28	11/4/2009	Kansas	W, 17-10
11/9/2002 11/1/2003	Baylor	W W	38-10	1/3/2013	vs. Oregon	L, 17-35	10/23/99	at Oklahoma State	W, 44-21	11/14/2009	Missouri	L, 12-38
10/30/2004	Texas Tech	L	25-35	12/28/2013	vs. Michigan	W, 31-14	11/6/99	Colorado	W, 20-14			
10/29/2005	Colorado	L W	20-23	9/18/2014	Auburn	L, 14-20	11/4/2000	Iowa State	W, 56-10			
10/28/2006 10/27/2007	lowa State Baylor	W W	31-10 51-14	10/18/2014	at Oklahoma	W, 31-30	11/18/2000	at Missouri	W, 28-24			
10/25/2008	Oklahoma	L	35-58	10/25/2014	Texas	W, 23-0	10/6/2001	Colorado	L, 6-16			
10/24/2009	Colorado Oklahoma State	W	20-6 14-24	12/6/2014 1/2/2015	at Baylor vs. UCLA	L, 27-38	10/20/2001	Texas A&M	L, 24-31			
10/30/2010 10/29/2011	Oklahoma State	L	14-24 17-58	1/2/2015	vs. UCLA vs. Arkansas	L, 35-40 L, 23-45	11/16/2002	Nebraska	W, 49-13			
10/27/2012	Texas Tech	w 	55-24	1, 4,4010	.o. manous	L, 20-40	10/11/2003	at Oklahoma State	L, 34-38			
10/26/2013 10/25/2014	West Virginia Texas	W W	35-12 23-0				11/6/2004 11/20/2004	at Missouri Iowa State	W, 35-24 L, 23-37			
10/23/2014	Oklahoma	ï	0-55				10/1/2005	at Oklahoma	L, 21-43			
									,			



Senior Bowl

- Ralph McFillen, E; Joe Provenzano, T 1964
- 1968 Dan Lankas, LB
- Mack Herron, HB; Lynn Larson, T
- Lynn Dickey, QB; Oscar Gibson, LB; Henry Hawthorne, HB; 1971 Clarence Scott CB
- Steve Beryle, C; Mo Latimore, OG 1972
- 1974 Isaac Jackson, RB
- 1981 Steve Clark, DE
- 1985 Barton Hundley, DB
- 1991 Elijah Alexander, DE
- 1992 Sean Snyder P
- 1993 Jaime Mendez, FS
- 1994 Chad May, QB; J.J. Smith, RB; Barrett Brooks, OT
- Percell Gaskins, LB 1995
- 1996 Jason Johnson, C; Kevin Lockett, WR
- Michael Bishop, QB; Martin Gramatica, PK 1998
- 1999 Darren Howard, DE; Mark Simoneau. LB
- 2000 David Allen, RB; Jarrod Cooper, SS; Quincy Morgan, WR; Jamie Rheem, PK; Mario Fatafehi, DT
- Jon McGraw, FS; Ben Leber, LB 2001
- 2003 Nick Leckey, C; Bryan Hickman, LB
- 2004 Darren Sproles, RB
- Thomas Clayton, RB 2006
- 2007 Jordy Nelson, WR
- 2010 Daniel Thomas, RB
- 2012 Chris Harper, WR; Arthur Brown, LB
- 2013 Marcus Heit, LS
- Tyler Lockett, WR 2014
- Cody Whitehair, OL; Glenn Gronkowski, TE 2015

East-West Shrine Game

- 1934 Ralph Graham, FB
- 1935 George Maddox, T
- Ralph Churchill, E 1936
- 1937 Maurice Elder, FB
- Bill Beezley, G; Don Crumbaker, E 1939
- 1940 Bill Beezley, G; Don Crumbaker, E
- 1941 Bernard Weiner, G
- 1950 Rollin Prather, E 1954 Veryl Switzer, HB
- 1955 Corky Taylor, HB
- 1956 Jim Furev. C
- Ron Dickerson, DHB; Dean Shaternick, T 1971
- 1977 Gary Spani, LB Eddy Whitley, TE 1980
- 1985
- Barton Hundley, DB
- 1991 Michael Smith, WR
- Jaime Mendez, FS; Thomas Randolph, CB; Quentin Neujahr, C 1993
- 1994 Chad May, QB; Barrett Brooks, OT.
- 1995 Tim Colston, DT; Percell Gaskins, LB Kevin Lockett, WR; Mario Smith, S 1996
- Todd Weiner, OT; Kendyl Jacox, C 1997
- 1998 Michael Bishon, OB: Martin Gramatica, PK: Darnell McDonald, WR
- 1999 Lamar Chapman, FS

- Dyshod Carter, CB; Shad Meier, TE; Jamie Rheem, PK;
 - Jonathan Beasley, QB
- Andy Eby, OL 2001
- Rashad Washington, DB 2003 2004 Cedrick Williams, DB
- 2005 Jeromey Clary, OL
- 2006 Brandon Archer, LB; Quintin Echols, DT
- 2009 Jeffrey Fitzgerald, DE, Jeron Mastrud, TE
- 2011 Tysyn Hartman, DB
- B.J. Finney, OL

Medal of Honor Bowl

- 2013 John Hubert, RB; Marcus Heit, LS
- 2014 Jake Waters, QB; Curry Sexton, WR; Ryan Mueller, DE

All-America Bowl*

- 1969 Dave Jones, FL
- 1970 Mack Herron, HB; Lynn Larson, T
- 1971 Mike Kuhn, DE; Ron Dickerson, DHB
- Larry Anding, T; Joe Colquitt, LB; Johnny Robertson, DHB 1972
- Joe Brandt, P. John Goerger, WR 1973 Isaac Jackson, RB; Bill Brittain, OG 1974
- 1975 Steve Grogan, QB

Blue-Gray Game*

- Tom O'Boyle, G
- Douglas Roether, FB
- 1968 Dan Lankas, LB
- Manuel Barrera, DE: Charlie Collins, FL: John Stucky, MG 1970
- Jim Carver, OT; Mike Kolich, DHB; Mike Kuhn, DE 1971
- 1972 Keith Best, LB; Steve Beyrle, C; Johnny Robertson, DHB
- Ron Coppenbarger, S; John Goerger, WR; Dennis Morrison, QB 1973
- 1974 Isaac Jackson, RB; Fred Rothwell, C; Henry Childs, TE
- 1975 Steve Grogan, QB; David Hernandez, OT
- 1979 Eddy Whitley TE
- 1980 Steve Clark, DE
- 1982 Darrell Dickey, QB; Will Cokeley, LB; Greg Best, CB; Dan Ruzich,
- 1983 Reggie Singletary, DT
- 1984 Eric Bailey, TE
- 1988 Mark Porter, PK
- 1989 Maurice Henry, DE
- 1991 Michael Smith, WR; Russ Campbell, TE
- Sean Snyder, P; Eric Gallon, RB

Challenge Bowl*

William Fisher, LB; Charlie Green, SE; Chester Jeffery, DT; Dan Manucci, QB

Coaches' All-America Game*

- 1964 Willis Crenshaw, FB
- Clarence Scott, DHB
- Bill Butler, HB 1972

College All-Star Game*

- 1935 George Maddox, T 1954 Veryl Switzer HB
- 1964 Willis Crenshaw FR
- Lynn Larson, T 1970
- Ron Dickerson, CB; Clarence Scott, CB 1971

Hula Bowl*

- 1971 Mike Montgomery, FB; Dean Shaternick, OT
- 1978 Gary Spani, LB
- James Walker, DF 1981
- 1983 Reggie Singletary, DT
- 1993 Andre Coleman, WR (MVP)
- 1994 Jim Hmielewski, OT
- 1996 Joe Gordon, CB
- Michael Bishop, QB 1998
- Jonathan Beasley, QB; Dyshod Carter, CB; Randall Cummins, C 2000
- 2001 Aaron Lockett, WR; Josh Scobey, RB; Jerry Togiai, DT
- 2003 Josh Buhl, LB; Jesse Keaulana-Kamakea, OL; Travis Wilson, FB
- Victor Mann, FB 2005
- 2006 Yamon Figurs, WR
- 2007 Rob Jackson, DE; Justin McKinney, DB

IntaJuice North South All-Star Classic*

2006 Zach Diles, LB

Japan Bowl*

- 1978 Gary Spani, LB
- 1992 Michael Smith, WR; Russ Campbell, TE

North-South Shrine Bowl*

- 1953 Ed Pence, E; Ken Gowdy, C; Bob Balderson, FB; Earl Meyer, T
- 1954 Ron Marciniak, G
- 1970 Mack Herron, HB; Lynn Larson, T
- Lynn Dickey, QB; Oscar Gibson, LB; Mike Montgomery, FB;
- Clarence Scott, CB; Ron Yankowski, DT
- Bill Butler, HB; Mo Latimore, OG
- Isaac Jackson, RB; Fred Rothwell, C 1974

Paradise Bowl*

2002 Thomas Barnet, T; Marc Dunn, QB

Texas vs. the Nation/NFLPA All-Star Game*

- Ian Campbell, DE
- Corey Adams, LS 2010

Villages Gridiron Classic*

- Eric Hickson, RB; Justin Swift, TE; Gerald Neasman, CB; Travis
- Ochs. LB
- Frank Murphy, RB; Damion McIntosh, OL; Darren Howard, DE 1999 2000
- Monty Beisel, DE; Chris Johnson, DE 2001 Rock Cartwright, FB; Josh Scobey, RB; Jerry Togiai, DT
- 2002 Tank Reese, DT; Henry Bryant, DE
- James McGill, DB 2003 Jermaine Berry, DT; Brian Casey, TE; Jon Doty, OT

Note: Year listed is the regular season in which the senior played.

* No longer in existence



GARY SPANI

Linebacker • 1977



A First Team All-America selection in 1976 by Football News prior to his consensus honor in 1977... A three-time All-Big Eight selection... Is the Wildcats'

career leader in tackles, while his 1977 total stood as a school record for over 25 years... Had 110 unassisted tackles in 1977 to set a school record... Was twice named the team's Most Valuable Player.... Recording at least 20 tackles in a single game four times in his career, including 25 against lowa State in 1977 to tie for third in school history.

CAREER DEFENSIVE STATS

Yr	Gms	UA-AT-TT	TFL	INT	FF-FR
1974	11	30-31-61	4.0	0	0-1
1975	11	52-101-153	10.0	0	0-2
1976	11	50-101-151	4.0	1	0-2
1977	11	68-110-178	11.0	1	0-5
TOTAL	44	200-343-543	29.0	2	0-10

SEAN SNYDER

Punter • 1992



An All-America selection in 1992 by Kodak, Associated Press and *Athlon's*... Twice named a First Team All-Big Eight Conference performer and was

the Defensive Newcomer of the Year in 1991... Named K-State's Special Teams MVP in 1991 and 1992... Holds K-State school records for season punting yards and season punting average... Had 12 punts for a 52.5-yard average against Colorado in 1992... Ranks second all-time at K-State in career punting average.

CAREER PUNTING STATS

Yr	Gms	Punts	Yards	Avg	Long
1991	11	55	2,228	40.5	64
1992	11	80	3,572	44.7	64
TOTAL	22	135	5,800	43.0	64

JAIME MENDEZ

Free Safety • 1993



A First Team All-American by the Associated Press, Kodak, Football News, Athlon's and NFL Draft Report... A three-time All-Big Eight selection at safety,

including first team honors in 1992 and 1993...
One of eight semifinalist for the 1993 Thorpe
Award as the nation's top defensive back... Owns
K-State records for interceptions in a game (4
vs. Temple, 1992) and a career... Had six interceptions in both 1990 and 1992, third most
on K-State's single-season chart... Ranks third
all-time at K-State in passes defended with 48.

CAREER DEFENSIVE STATS

Yr	Gms	UA-AT-TT	TFL	INT	FF-FR
1990	11	20-20-40	4.0	6	1-2
1991	11	47-32-79	1.0	1	0-0
1992	11	41-26-67	2.0	6	0-0
1993	11	69-58-127	2.0	2	2-0
TOTAL	44	177-136-313	7.0	15	3-2

CHRIS CANTY

Cornerback • 1995-96



Only two-time Consensus All-American in school history... A two-time finalist for the Jim Thorpe Award, given annually to the nation's top defensive

back, and the Nagurski Trophy as the nation's top defensive player... Named the Touchdown Club of Columbus Defensive Player of the Year in 1996 after tying for the Big 12 lead and ranking 14th nationally with five interceptions... Became the first sophomore in Kansas State history to be named a First Team All-American when he earned the nod in 1995... Tied for the national lead with a school record eight interceptions.

CAREER DEFENSIVE STATS

Yr	Gms	UA-AT-TT	TFL	INT	FF-FR
1994	11	43-20-63	2.0	1	1-1
1995	11	30-13-43	3.0	8	0-1
1996	11	43-11-54	3.0	5	2-0
TOTAL	33	116-44-160	8.0	14	3-2

MARTIN GRAMATICA

Placekicker • 1997



Winner of the 1997 Lou Groza Award as the nation's top kicker, the first major award winner in school history... First-Team All-America pick the by Football

Writers Association of American, Associated Press, *Sporting News* and *Football News...* Led the nation in field-goal accuracy, while he set the K-State single season record with 19 field goals... The only kicker in Kansas State history to boot two 50-yard field goals in the same game as he did so against Ohio... Also only kicker to make three 50-yard field goals in the same season... Broke the K-State career scoring record.

CAREER KICKING STATS

Yr	Gms	Made	Att	Pct	Long
1994	11	6	9	66.7	40
1995	11	7	10	70.0	32
1997	11	19	20	95.0	55
1998	12	22	31	71.0	65
TOTAL	45	54	70	77.1	65

DAVID ALLEN

Punt Returner • 1998



Named a First Team All-American by the Associated Press, Football Writers Associated of America and Sporting News... Led the nation in punt-return

average and four... First and only player in NCAA history to return punts for TDs in three consecutive games as he took one back against Indiana State, Northern Illinois and Texas... Tied NCAA record with four punt returns for touchdowns during the season... Broke own school and Big 12 record with 730 yards in punt returns... Broke his own K-State and Big 12 record with 172 yards in punt returns against Texas.

CAREER PUNT RETURN STATS

Yr	Gms	No.	Yds	Avg	TD	Lg
1997	9	30	403	13.4	1	70
1998	12	33	730	22.1	4	93
1999	10	28	390	13.9	2	94
2000	9	12	123	10.2	0	44
TOTAL	40	103	1,646	16.0	7	94

MARK SIMONEAU

Linebacker • 1999



A finalist for the 1999 Butkus Award... A First Team All-America pick by the AFCA, FWAA, Walter Camp and Sporting News... The 1999 Big 12 Defensive Play-

er of the Year... A three-time Big 12 Defensive Player of the Week for performances vs. Kansas, Texas and Colorado ... Finished his career third on the K-State all-time tackles chart, while he was third on the career tackle-for-loss list and left with the season and career school records for unassisted tackles... Named to the All-America strength team by the National Strength & Conditioning Association.

CAREER DEFENSIVE STATS

Gms	UA-AT-TT	TFL	INT	FF-FR
11	63-48-111	11.0	0	2-1
11	64-39-103	15.0	0	2-2
11	58-37-95	9.0	0	3-2
11	66-25-91	17.0	1	2-2
44	251-149-400	52.0	1	8-7
	11 11 11 11	11 63-48-111 11 64-39-103 11 58-37-95 11 66-25-91	11 63-48-111 11.0 11 64-39-103 15.0 11 58-37-95 9.0 11 66-25-91 17.0	11 63-48-111 11.0 0 11 64-39-103 15.0 0 11 58-37-95 9.0 0 11 66-25-91 17.0 1

TERENCE NEWMAN

Cornerback • 2002



The 2002 Thorpe Award Winner as top defensive back in the nation... An All-American selection by the Associated Press, the Football Writers of America.

Walter Camp, College Football News, American Football Coaches Association... Had five interceptions while he left school tied for sixth in career interceptions... Only the third Wildcat in history to have scored on both a kickoff return and punt return and only the second to have accomplished that feat in the same season... Led Wildcats with 10 tackles in the 2002 Pacific Life Holiday Bowl win.

CAREER DEFENSIVE STATS

Yr	Gms	UA-AT-TT	TFL	INT	FF-FI
1999	11	6-2-8	0.0	1	0-0
2000	13	15-6-21	0.0	1	0-0
2001	11	44-7-51	3.0	3	1-1
2002	13	43-11-54	2.5	5	1-0
TOTAL	48	108-26-134	5.5	10	2-1

JORDY NELSON

Wide Receiver • 2007



A former walk-on who started his career as a defensive back, before being named a Consensus All-American as a senior... One of three finalists for the Bilet-

nikoff Award as the nation's best wide receiver... Set school records for receptions in a game (15) and season, receiving yards in a game (214) and season and yards per game in a season (133.8)... Went on to be taken 36th overall by Green Bay in the 2008 NFL Draft.

CAREER RECEIVING STATS

Yr	Gms	No.	Yds	Avg	TD	Lg
2005	11	45	669	14.9	8	80
2006	13	39	547	14.0	1	74
2007	12	122	1,606	13.2	11	68
TOTAL	36	206	2,822	13.7	20	80

TYLER LOCKETT

All-Purpose • 2014




One of the top all-purpose players in school history who is K-State's first four-year All-American... Set 17 school records... Named the Big 12 Spe-

cial Teams Player of the Year in both 2013 and 2014... Led the nation in punt-return average, while he ranked third in total receiving yards, all-purpose yards and punt-return touchdowns, and seventh in receptions... Led the Big 12 in receiving yards in addition to all-purpose yards, bettering the player in second by 26.6 yards per game in the latter category.

CAREER ALL-PURPOSE STATS

Yr	Gms	Rush	Rec	PR	KR	Total	Avg
2011	9	110	246	38	563	957	106.3
2012	13	55	687	44	688	1,474	113.4
2013	12	10	1,262	4	583	1,859	154.9
2014	13	17	1,515	402	362	2,296	176.6
TOTAL	47	192	3.710	488	219	6.586	140.1




FIRST TEAM

- Ray Hahn, G (Grantland Rice)
- Henry Cronkite, E (UP, New York Sun, N.Y. World Telegram, NEA, Illustrated Football Annual, Frank O'Neill, N.Y. Journal, Charles Parker, College Humor, Dr. Lacy Lockert)
- 1934 George Maddox, T (All-America Board, Bill Corum, Illustrated Football Annual)
- 1953 Veryl Switzer, HB (Professional Football Coaches Association)
- 1970 Clarence Scott, CB (Sporting News, Look Magazine)
- 1976 Gary Spani, LB (Football News)
- Gary Spani, LB (UPI, Kodak, Football News, Kickoff Magazine) 1977
- 1992 Sean Snyder, P (AP, Kodak, Athlon)
- Jaime Mendez, FS (AP, Kodak, Football News, NFL Draft Report, 1993 Athlon); Thomas Randolph, CB (NFL Draft Report)
- 1994 Chad May, QB (NFL Draft Report)
- Chris Canty, CB (AP, UPI, FWAA, Football News, NFL Draft Re-1995 port); Tim Colston, DT (Walter Camp, AFCA, NFL Draft Report)
- 1996 Chris Canty, CB (Walter Camp, AP, FWAA, Football News, AFCA, Sporting News, American Football Quarterly)
- 1997 Martin Gramatica, PK (AP, Sporting News, FWAA, Football News, American Football Quarterly)
- David Allen, PR (AP, FWAA, Sporting News); Michael Bishop, QB 1998 (Football News, Sporting News); Martin Gramatica, PK (AFCA, Walter Camp); Jeff Kelly, LB (AP, FWAA)
- David Allen, PR (AFCA); Mark Simoneau, LB (AP, FWAA, Sporting News, AFCA, Walter Camp, All-American Football Foundation)
- 2000 Mario Fatafehi, DT (Football News); Quincy Morgan, WR (Football News); Jamie Rheem, PK (Football News, AFCA)
- Terence Newman, CB (AP, Sporting News, FWAA, AFCA, College 2002 Football News, Walter Camp, CNNSI.com, CBSsportsline.com); Nick Leckey, OL (CBSSportsline.com)
- 2003 Darren Sproles, RB (AP. Sports Illustrated, College Football News. Rivals.com); Josh Buhl, LB (Sporting News); Nick Leckey, OL (ESPN.com)
- Jordy Nelson, WR (AP, Sports Illustrated, FWAA, AFCA, ESPN.com, Rivals.com, Walter Camp, CNNSI.com, CBSsportsline.com)
- Corey Adams, LS (Phil Steele) 2010
- Tyler Lockett KR (Walter Camp) 2011
- 2012 Arthur Brown, LB (FWAA)
- Tyler Lockett, All-Purpose (AFCA, Sports Illustrated, ESPN.com, FOXSports.com, CBSSports.com, Scout.com), Tyler Lockett, PR (FWAA, Athlon, Phil Steele)
- Morgan Burns, KR (USA Today, CBS Sports, FOX Sports, Athlon)

SECOND TEAM


- H. Randels, E (Al Demaree); Zerlindon Pearson, T (Charles Crowley NY Times)
- Henry Cronkite, E (AP, Grantland Rice, NANA-Walter Trumball, 1931 INS-Hearst)
- 1933 Ralph Graham, FB (NEA)
- George Maddox, T (Dr. Lacy Lockert) 1934
- Veryl Switzer, CB (AP) 1951
- Veryl Switzer, HB (Newspaper Enterprise Association) 1952
- 1970 Michael Kuhn, DE (Sporting News)
- Gary Spani, LB (Newspaper Enterprise Association) 1977
- Thomas Randolph, CB (AP); Andre Coleman, KR (NFL Draft Report); Jaime Mendez, FS (UPI)
- 1994 Barrett Brooks, OT (NFL Draft Report)



- Tim Colston, DT (AP, UPI); Percell Gaskins, LB (Football News, NFL Draft Report)
- Todd Weiner, OT (Sporting News)
- Jarrod Cooper, SS (Sporting News); Martin Gramatica, PK (Sporting News, AP); Jeff Kelly, LB (Sporting News); Mark Simoneau, LB (AP)
- David Allen, PR (AP, Sporting News); Lamar Chapman, FS (Sporting News); Mark Simoneau, LB (Football News)
- Mario Fatafehi, DT (AP, College Football News); Aaron Lockett, All-Purpose (AP); Jamie Rheem, PK (AP)
- Darren Sproles, RB (Sporting News); Josh Buhl, LB (AP, Sports Illustrated, College Football News); Nick Leckey, OL (Sports Illustrated)
- Daniel Thomas RR (Rivals) 2010
- 2011 Tyler Lockett, KR (Sports Illustrated); Nigel Malone, DB (Walter
- Collin Klein, QB (Walter Camp, AP, Sports Illustrated, CBSSports. com. Scout.com): Arthur Brown, LB (AP. Walter Camp. Sports Illustrated, CBSSports.com, Scout.com); Ty Zimmerman, DB (CBSSnorts com)
- Tyler Lockett, WR (FWAA); Ryan Mueller, DE (FWAA, CBSSports. com); Ty Zimmerman, DB (USA Today)
- B.J. Finney, OL (USA Today); Tyler Lockett, WR (USA Today, Athlon, Walter Camp); Tyler Lockett, KR (Walter Camp, CBSSports. com): Tyler Lockett, All-Purpose (AP)
- Morgan Burns, KR (Sporting News); Morgan Burns, All-Purpose (Associated Press)

THIRD TEAM

- Ted Fleck, E (Walter Eckersall)
- Henry Cronkite, E (Bill Cunningham, Central Press)
- Ralph Graham, FB (Lawrence Perry)
- Ralph Graham, FB (Dr. Lacy Lockert)
- Maurice "Red" Elder, B (Red Williamson); Rolla Holland, G 1936 (NFA)
- 1971 Mo Latimore, G (UPI)
- 1977 Gary Spani, LB (AP)
- Michael Smith, WR (Football News)
- Michael Smith, WR (AP); Sean Snyder, P (Football News) 1991
- Andre Coleman, KR (AP); Quentin Neujahr, C (NFL Draft Report) 1993
- Tim Colston, DT (AP); Jim Hmielewski, OT (NFL Draft Report)
- Tim Colston, DT (NFL Draft Report); Percell Gaskins, LB (AP); Kevin Lockett, WR (NFL Draft Report); Chuck Marlowe, FS (NFL Draft Report)
- 1996 Kevin Lockett, WR (AP)
- Michael Bishop, QB (AP); Darnell McDonald, WR (AP); Ryan 1998 Young, OT (Sporting News)
- Lamar Chapman, FS (Football News); Darren Howard, DE (AP); Jamie Rheem, PK (AP, Sporting News, Football News)
- Randall Cummins, C (College Football News): Quincy Morgan. WR (Sporting News); Jamie Rheem, PK (Sporting News)
- 2001 Ben Leber, LB (AP); Andy Eby, OL (Football News)
- Deon Murphy, PR (College Football News) 2009 **Brandon Banks**, KR (Sporting News)
- William Powell, KR (Rivals) 2010
- Arthur Brown, LB (Phil Steele); Nigel Malone, DB (AP, Phil Steele) 2011
- 2012 Ty Zimmerman, DB (AP)
- 2013 Ty Zimmerman, DB (AP)
- B.J. Finney, OL (Athlon)



HONORABLE MENTION

- Clarence Scott, CB (AP, UPI)
- Matt Wallerstedt, LB (AP)
- 1989 Michael Smith, WR (AP, UPI)
- 1992 Sean Snyder, P (UPI)
- 1993 Chad May, QB (UPI); Thomas Randolph, CB (UPI); Kenny McEntyre, CB (NFL Draft Report)
- 1994 Chad May, QB (UPI, Football News); Tim Colston, DT (UPI, Football News); J.J. Smith, RB (UPI, NFL Draft Report)
- Joe Gordon, CB (NFL Draft Report); Kevin Lockett, WR (UPI, Football News); Matt Miller, QB (NFL Draft Report)
- 2001 Aaron Lockett, KR (CNNSI.com)
- Darren Sproles, RB (College Football News); Terence Newman, PR (College Football News)
- Ell Roberson, QB (College Football News); James Terry, WR (College Football News)
- 2006 lan Campbell, DE (CNNSI.com)
- 2007 Deon Murphy, PR (Sports Illustrated)
- Josh Freeman, QB (Pro Football Weekly)
- William Powell, KR (Phil Steele, Sports Illustrated); Daniel Thomas. RB (Sports Illustrated)
- Arthur Brown, LB (Sports Illustrated); Collin Klein, QB (Sports 2011 Illustrated); Nigel Malone, DB (Sports Illustrated)
- Anthony Cantele, PK (Sports Illustrated); Tyler Lockett, KR (Sports Illustrated); Nigel Malone, DB (Sports Illustrated); Travis Tannahill. TE (Sports Illustrated): Tv Zimmerman, DB (Sports Illustrated)
- Tyler Lockett, All-Purpose (Sports Illustrated); Ryan Mueller, DE (Sports Illustrated); Ty Zimmerman, DB (Sports Illustrated)
- B.J. Finney, OL (Sports Illustrated); Matthew McCrane, PK (Sports Illustrated)
- Morgan Burns, KR (Sports Illustrated)

PLAYBOY MAGAZINE AII-AMERICANS

- Mike Kolich, DB 1970
- Chris Canty. DB 1996
- Martin Gramatica, PK 1998 2000 David Allen PR
- Aaron Lockett, PR 2001
- Nick Leckey, OL
- Darren Sproles, RB

FRESHMAN ALL-AMERICANS [Since 2001]

- Brandon Harold, DE
- Tre Walker, LB 2010
- Tv 7immerman DR 2010 2011 B.I. Finney Ol.
- 2011 Tyler Lockett. KR
- 2014 Matthew McCrane, PK Dalton Risner, OL

Heisman Trophy

Nation's Most Outstanding Player Lynn Dickey, QB (10th) Chad May, QB (11th) Michael Bishop, QB (2nd) Darren Sproles, RB (5th) 2012 Collin Klein, QB (3rd)



College Player of the Year

Michael Bishop, QB (1 of 3 finalists)

Darren Sproles, RB (preseason candidate)

Collin Klein, QB (1 of 3 finalists)

John Hubert, RB (preseason candidate)

2014 Jake Waters, QB (1 of 20 semifinalists); Tyler Lockett, WR (preseason candidate)

Associated Press Player of Year

2003 Darren Sproles, RB (3rd)

Walter Camp Award

Nation's Most Outstanding Player

Collin Klein, QB (1 of 5 finalists); Arthur Brown, LB (preseason

candidate); Nigel Malone, DB (preseason candidate)

John Hubert, RB (preseason candidate) Tyler Lockett, WR (preseason candidate)

2015 Dante Barnett, DB (preseason candidate)

Davey O'Brien Award

Nation's Best Quarterback

Chad May (1 of 10 finalists)

Matt Miller (1 of 10 finalists)

Michael Bishop (Winner)

2012 Collin Klein (1 of 3 finalists)

2014 Jake Waters (1 of 16 semifinalists)

Johnny Unitas Golden Arm Award

Presented Annually to the Top Senior Quarterback

Chad May (1 of 6 finalists) 1998

Michael Bishop (1 of 4 finalists) 2012

Collin Klein (Winner) 2014

Jake Waters (preseason candidate)

Manning Award

Nation's Best Quarterback Following the Postseason

2012 Collin Klein (1 of 10 finalists)

2014 Jake Waters (preseason candidate)

Doak Walker Award

Nation's Premier Running Back

Eric Gallon (preseason candidate)

1993 J.J. Smith (preseason candidate)

1994 J.J. Smith (preseason candidate)

1997 Mike Lawrence (preseason candidate)

1998 Eric Hickson (preseason candidate)

2000 David Allen (preseason candidate)

2001 Josh Scobey (preseason candidate)

2003 Darren Sproles (1 of 3 finalists)

Darren Sproles (preseason candidate) 2004

2009 Daniel Thomas (midseason candidate)

2010 Daniel Thomas (1 of 10 semifinalists)

2012 John Hubert (preseason candidate) 2013 John Hubert (preseason candidate)

Biletnikoff Award

Nation's Outstanding College Receiver

Kevin Lockett (candidate)

1995 Kevin Lockett (candidate)

Kevin Lockett (1 of 10 semifinalists) 1996

1998 Darnell McDonald (candidate)

1999 Aaron Lockett (candidate)

Quincy Morgan (1 of 10 semifinalists); Aaron Lockett (candidate) 2000

Aaron Lockett (preseason candidate) 2001

Jordy Nelson (preseason candidate) 2006

Jordy Nelson (1 of 3 finalists) 2007

Tyler Lockett (candidate) 2013

Tyler Lockett (1 of 10 semifinalists) 2014

John Mackey Award

Nation's Most Outstanding Tight End

2004 Brian Casey (preseason candidate)

Jeron Mastrud (midseason candidate)

Rotary Lombardi Award

<u>College Lineman of the Year</u> 1995 Tim Colston, DT (semifinalist)

Nick Leckey, G (preseason candidate) 2002 Nick Leckey, C (preseason candidate) 2003

Jermaine Berry, DT (preseason candidate) Greg Wafford, OL (preseason candidate) 2004

2006

Ian Campbell, DE (preseason candidate)

lan Campbell, DE (preseason candidate)

Arthur Brown, LB (preseason candidate) 2012

2013 B.J. Finney, C (preseason candidate)

B.J. Finney, C (preseason candidate); Ryan Mueller (preseason candidate); Cody Whitehair, OT (preseason candidate)

Cody Whitehair, OT (candidate)

Outland Trophy

Nation's Most Outstanding Interior Lineman

2000 Randall Cummins, C (candidate)

Tank Reese, DT (candidate)

Nick Leckey, C (candidate)

Jeromey Clary, OT (candidate)

B.J. Finney, C (candidate); Cornelius Lucas, OT (candidate)

B.J. Finney, C (candidate); Cody Whitehair, OT (candidate) 2014

2015 Cody Whitehair, OT (candidate)

Rimington Trophy

Nation's Premier Center

Nick Leckey (1 of 6 finalists)

Jordan Bedore (candidate)

Wade Weibert (candidate)

B.J. Finney (candidate) B.J. Finney (candidate)

2014 B.J. Finney (1 of 6 finalists)

Burlsworth Trophy

Nation's Best Walk-On

2012 B.J. Finney (1 of 10 semifinalists)

2013 Ryan Mueller (1 of 10 semifinalists)

Bronko Nagurski Award

Nation's Outstanding Defensive Player by the FWAA

Chris Canty, CB (1 of 5 finalists)

Chris Canty, CB (1 of 5 finalists)

Jeff Kelly, LB (1 of 5 finalist, runner-up)

2002 Terence Newman, CB (1 of 5 finalists)

Brandon Archer, LB (preseason candidate)

2007 lan Campbell, DE (preseason candidate)

2008 lan Campbell, DE (preseason candidate)

2011 Arthur Brown, LB (preseason candidate)

Arthur Brown, LB (preseason candidate); Allen Chapman, DB (pre-

season candidate); Nigel Malone, DB (preseason candidate)

Ty Zimmerman, DB (preseason candidate)

Ryan Mueller, DE (preseason candidate) 2015 Dante Barnett, DB (preseason candidate)

Football News Defensive Player of the Year

1995 Percell Gaskins, LB (1 of 7 finalists)

Chris Canty, CB (semifinalist)

1999 Mark Simoneau, LB (semifinalist) 2000 Mario Fatafehi, DT (1 of 15 semifinalists)

Ted Hendricks Award

Nation's Most Outstanding Defensive End

2006 Ian Campbell (semifinalist)

lan Campbell (preseason candidate) Ian Campbell (preseason and midseason candidate)

2012 Meshak Williams (candidate)

2013 Ryan Mueller (midseason candidate) 2014 Ryan Mueller (preseason candidate)

Bednarik Award

College Defensive Player of the Year 1996 Chris Canty (1 of 3 finalists)

Arthur Brown, LB (1 of 16 semifinalists); Nigel Malone, DB (pre-

season candidate)

Ty Zimmerman, DB (preseason candidate)

Ryan Mueller, DE (preseason candidate) 2014 2015 Dante Barnett, DB (preseason candidate)

Lott IMPACT Trophy

Defensive Player of the Year who best exemplifies Integrity, Maturity,

Performance, Academic, Community & Tenacity

Arthur Brown (1 of 4 finalists) Ty Zimmerman (preseason candidate) 2013

Ryan Mueller (quarterfinalist)

2015 Dante Barnett (preseason candidate)

Butkus Award

Nation's Best Linebacker

Brooks Barta (preseason candidate)

Percell Gaskins (preseason candidate) 1994

Percell Gaskins (1 of 10 semifinalists) 1996

Travis Ochs (preseason candidate) Travis Ochs (preseason candidate); Mark Simoneau (preseason 1997

candidate) Travis Ochs (preseason candidate); Mark Simoneau (preseason candidate); Jeff Kelly (semifinalist)

1999 Mark Simoneau (runner-up)

Ben Leber (preseason candidate) 2000

Ben Leber (preseason candidate); Terry Pierce (preseason candidate)

Terry Pierce (preseason candidate)

Josh Buhl (semifinalist)

2004 Ted Sims (preseason candidate) Brandon Archer (preseason candidate)

Brandon Archer (preseason candidate)

Arthur Brown, LB (preseason candidate)

2012 Arthur Brown, LB (preseason candidate)

Jim Thorpe Award

Nation's Best Defensive Back

1992 Jaime Mendez, FS (preseason candidate) 1993 Jaime Mendez, FS (1 of 8 semifinalists)

Chris Canty, CB (1 of 3 finalists)

Chris Canty, CB (1 of 3 finalists)

Jarrod Cooper, SS (preseason candidate) Terence Newman, CB (1 of 10 semifinalists)

Terence Newman, CB (Winner)

Nigel Malone, DB (1 of 10 semifinalists)

Nigel Malone, DB (1 of 15 semifinalists)

Ty Zimmerman, DB (1 of 15 semifinalists) Dante Barnett, DB (preseason candidate)

Jack Tatum Award

Nation's Most Outstanding Defensive Back by the

Touchdown Club of Columbus 1996 Chris Canty, CB (Winner)

Lou Groza Award

Nation's Top Place-Kicker

1997 Martin Gramatica, PK (Winner)

Martin Gramatica, PK (runner-up) Jamie Rheem, PK (runner-up)

Jamie Rheem, PK (runner-up) 2000

2004 Joe Rheem, PK (semifinalist)

2007 Brooks Rossman , PK (candidate)

2012 Anthony Cantele, PK (1 of 20 semifinalists) 2014 Jake Cantele, PK (preseason candidate)

Matthew McCrane, PK (preseason candidate)

2015

Ray Guy Award College Punter of the Year

Tim Reyer (preseason candidate) Tim Reyer (1 of 10 semifinalist)

Ryan Doerr (preseason candidate)

Mark Krause (candidate) Nick Walsh (preseason candidate) 2015

Mosi Tatupu Award

Nation's Most Outstanding Special Teams Player

Martin Gramatica, PK (1 of 12 finalists) Martin Gramatica, PK (1 of 12 finalists)

David Allen, PR (1 of 6 finalists) 2001 Aaron Lockett, KR (1 of 10 finalists)

Earl Campbell Tyler Rose Award

Texas Offensive Player 2013 John Hubert (preseason candidate)

COACHING AWARDS

National Coach of the Year

Bill Snyder (ESPN)

Bill Snyder (CNN) 1994

Bill Snyder (Bear Bryant Award, Walter Camp Foundation, Bobby Dodd Foundation, Associated Press, Schutt Sports Group)

2011 Bill Snyder (Woody Hayes, Sporting News, Rivals, CBSSports)

Bill Snyder (Bobby Dodd Foundation) 2012

National Coach of the Year Finalist

Bill Snyder (Kodak, FWAA, Bear Bryant) Bill Snyder (Football News, FWAA, Bear Bryant)

Bill Snyder (FWAA, Football News) 1998

Bill Snyder (Liberty Mutual, Bryant, Eddie Robinson)
Bill Snyder (Eddie Robinson, Maxwell, Bryant, Liberty Mutual, Bobby Bowden Award)

Playboy Magazine Coach of the Year

National Coach of the Year Semifinalist

Bill Snyder (Football News) Bill Snyder (Football News)

2014 Bill Snyder (Maxwell Football Club)

1970 Vince Gibson 1998 Bill Snyder

District Coach of the Year 1993 Bill Snyder (Kodak, AFCA) 1998 Bill Snyder (AFCA)

Bill Snyder (AFCA)



MISSOURI VALLEY CONFERENCE

- 1913 Fred Loomis, T; Art Burkholder, G
- 1915 Lee Randels F
- Lee Randels, E; Eddie Wells, B 1916
- 1917 Carl Roda, G
- Joe Bogue, E; Johnnie Clarke, B; Ike Gatz, G; Cliff Gallagher, B; 1918
 - Dewey Huston, G; Ding Burton, B
- 1919 Dewey Huston, G; Carl Roda, G
- Dewey Huston, G 1920
- Ray Hahn, G; Ralph Nichols, T 1922
- 1923 Art Stark, B
- Lyle Munn, E 1924
- 1925 H.L. McGee, G
- Jerry Krysl, T 1926
- Ted Fleck, E; George Lyon, C 1927

BIG SIX CONFERENCE

- 1929 Orin Tackwell T. K.C. Bauman, G.
- Henry Cronkite, E; Alex Nigro, B 1930
- 1931 Henry Cronkite, E; Elden Auker, B; Ralph Graham, B
- 1932 Dougal Russell, B; Ralph Graham, B
- 1933 Dougal Russell, B; Ralph Graham, B; Homer Hanson, G
- Ralph Churchill, E; George Maddox, T; Leo Ayres, B; Oren Stoner, 1934 B; Maurice Elder, B; Gene Sundgren, G
- Paul Flenthrope, T; Rolla Holland, G; Leo Ayres, B 1935
- 1936 Rolla Holland, G; Maurice Elder, B
- Anthony Krueger, T; Howard Cleveland, B; Elmer Hackney, B 1937
- 1938 Shirley Davis, T; Elmer Hackney, B
- 1939 Don Crumbaker, E; Bernard Weiner, T; Bill Beezley, G
- 1940 Bernard Weiner, T
- Frank Barnhart, E; Lyle Wilkins, B 1941
- Russell Hardin, G 1945

BIG SEVEN CONFERENCE

- 1950 Harold Robinson, C
- Tom O'Boyle, G; Veryl Switzer, B 1951
- 1952 Veryl Switzer, B
- Veryl Switzer, B; Ed Pence, E; Tom O'Boyle, G 1953
- 1954 Ron Nery, T; Ron Marciniak, G; Corky Taylor, B
- 1955 Ron Nery, T; Doug Roether, B
- 1956 Ellis Rainsberger, G
- Don Zadnik, E; Jack Keelan, T; Ellis Rainsberger, C

BIG EIGHT CONFERENCE

- Dave Noblitt, G
- John Stolte, T
- 1964 Bill Matan, DE; Bob Mitts, MG
- 1965 Bill Matan DF
- 1966 Danny Lankas, LB
- 1967 Danny Lankas, LB; Dave Jones, E
- 1968 Dave Jones, E
- 1969 Lynn Dickey, QB; Mack Herron, HB; Manuel Barrera, DE; John Stucky, MG
- Lynn Dickey, QB; Mike Kuhn, DE; Ron Yankowski, DT; 1970 Oscar Gibson, LB; Clarence Scott, DHB
- 1971 Mo Latimore, OG
- Bill Brittain, OG; Isaac Jackson, HB

- 1975 Gary Spani, LB
- 1976 Gary Spani, LB
- 1977 Gary Spani, LB
- 1978 Charlie Green, SE
- James Walker, DE
- 1980 James Walker, DE
- Reggie Singletary, DT 1981
- 1982 Mike Wallace, SE; Greg Best, CB; Reggie Singletary, DT
- 1983 Reggie Singletary, DT
- Barton Hundley, DB 1984
- 1985 Barton Hundley, DB
- 1989 Michael Smith, WR
- Michael Smith, WR; Brooks Barta, LB; Jaime Mendez, FS 1991 Defensive Newcomer of the Year: Sean Snyder
- 1992 Sean Snyder, P; Jaime Mendez, FS
- Jaime Mendez, FS; Thomas Randolph, CB; Quentin Neujahr, C; 1993 Andre Coleman, WR; Chad May, QB
- Tim Colston, DT; Tyson Schwieger, WR; Chad May, QB; Joe Gordon, CB; Chuck Marlowe, FS; Nyle Wiren, DE; Barrett Brooks, OT
- Defensive Freshman of the Year: Chris Canty 1995 Chris Canty, CB; Tim Colston, DT; Percell Gaskins, LB; Joe Gordon,
 - CB; Kevin Lockett, WR; Chuck Marlowe, SS Defensive Freshman of the Year: Travis Ochs Defensive Player of the Year: Tim Colston

BIG 12 CONFERENCE

Coaches and/or AP teams; Both entities if not specified

1st Team: Chris Canty, CB; Nyle Wiren, DE; Mario Smith, FS (Coaches); Kevin Lockett, WR.

2nd Team: Jason Johnson, C; Mario Smith, FS (AP); Brian Kavanagh, QB

3rd Team: Todd Weiner, OT; Ryan Young, OT; Travis Ochs, LB (AP). Defensive Freshman of the Year: Mark Simoneau

1997

1st Team: Todd Weiner, OT; Martin Gramatica, PK; Jeff Kelly, LB; Mark Simoneau, LB (AP); Kendyl Jacox, C (Coaches).

2nd Team: Michael Bishop, QB (Coaches); Kendyl Jacox, C (AP); Darren Howard, DE; Jerome Evans, DT (Coaches); Mark Simoneau, LB (Coaches); Lamar Chapman, FS (Coaches); David Allen, PR (Coaches); Travis Ochs, LB (AP)

3rd Team: Ryan Young, OT (Coaches); Gavin Peries, WR (Coaches); James Garcia, P (Coaches).

Offensive Newcomer of the Year: Michael Bishop Defensive Newcomer of the Year: Jeff Kelly

1998

1st Team: Michael Bishop, QB; Ryan Young, OT; Darnell McDonald, WR; Martin Gramatica, PK; David Allen, PR; Jeff Kelly, LB; Darren Howard, DE; Jarrod Cooper, SS; Lamar Chapman, FS (Coaches); Mark Simoneau, LB

2nd Team: Damion McIntosh, DT (Coaches); Mark Simoneau, LB (Coaches); Lamar Chapman, FS (AP); Travis Ochs, LB (AP).

Defensive Player of the Year: Jeff Kelly

1999

1st Team: Quincy Morgan, WR; Randall Cummins, C (Coaches); Jamie Rheem, PK; David Allen, PR; Darren Howard, DE; Mark Simoneau, LB; Lamar Chapman, FS.

2nd Team (Coaches): Aaron Lockett, WR; Mario Fatafehi, DT; Jarrod Cooper, SS

Defensive Player of the Year: Mark Simoneau Defensive Newcomer of the Year: Mario Fatafehi

1st Team: Quincy Morgan, WR; Aaron Lockett, PR; Jamie Rheem, PK; Mario Fatafehi, DL; Randall Cummins, OL (Coaches); Jerametrius Butler, DB (Coaches): Monty Beisel, DL (AP).

2nd Team: Ben Leber, LB; Milford Stephenson, OL (Coaches); Dyshod Carter, CB; Monty Beisel, DE (Coaches); Chris Johnson, DL (AP); Randall Cummins, C (AP); Jerametrius Butler (AP).

3rd Team (Coaches): Jonathan Beasley, QB; Josh Scobey, RB; Chris Johnson, DE.

Defensive Newcomer of the Year: Derrick Yates Defensive Freshman of the Year: Terry Pierce

2001

1st Team: Ben Leber, LB.

2nd Team: Josh Scobey, RB; Tank Reese, DL (Coaches); Terence Newman, DB (Coaches): Aaron Lockett, KR (Coaches).

3rd Team (Coaches only): Nick Leckey, OL; Henry Bryant, DE; Jon Mc-

Defensive Newcomer of the Year: Tank Reese

2002

1st Team: Nick Leckey, C; Terence Newman, CB (both)/KR (Coaches); Tank Reese, DT; Terry Pierce, LB.

2nd Team: Darren Sproles, RB; Thomas Barnett, OL; Henry Bryant, DE

(Coaches); Andrew Shull, DE (AP); Josh Buhl, LB (AP). 3rd Team (Coaches only): Taco Wallace, WR; Ell Roberson, QB; Andrew Shull, DE: Josh Buhl, LB: Travis Brown, P.

Defensive Player of the Year: Terence Newman

2003

1st Team: Josh Buhl, LB; Nick Leckey, OL; Darren Sproles, RB. 2nd Team: Bryan Hickman, LB (AP); Ryan Lilja, OL; Justin Montgomery, DL (Coaches); Andrew Shull, DE; James Terry, WR; Rashad Washington, DB. 3rd Team (Coaches only): Randy Jordan, DB; Joe Rheem, PK; Ell Roberson, QB.

2004

1st Team: Darren Sproles, AP (AP).

2nd Team: Darren Sproles, RB; Brian Casey, TE (Coaches); Jeromey Clary, OL Honorable Mention: Brandon Archer, LB (AP); Jermaine Berry, DL; Brian Casey, TE (AP); Jeromey Clary, OL (AP); Jon Doty, OL (AP); Kevin Huntley, DL (Coaches), Mike Johnson (AP); Derek Marso, DL (Coaches), Tim Reyer, P (Coaches); Joe Rheem, PK.

2005

2nd Team: Jeromey Clary, OL.

Honorable Mention: Brandon Archer, LB; Victor Mann, FB (Coaches); Jordy Nelson, WR: Marcus Watts, DB.

2006

1st Team: Brandon Archer, LB (AP); Ian Campbell, DE; Yamon Figurs, KR/ PR (Coaches)

2nd Team: Brandon Archer, LB (Coaches); Marcus Watts, DB (Coaches) Honorable Mention: Yamon Figurs, WR (AP); Zach Diles; Quintin Echols, DT (AP); Rob Jackson (Coaches); Jermaine Moreira, WR (Coaches); Rashaad Norwood, TE (AP); Leon Patton, RB; Jeff Snodgrass, PK (Coaches); Greg Wafford, OL; Kyle Williams, DB (Coaches).

1st Team: Jordy Nelson, WR, Tim Reyer, P; Ian Campbell, DE (Coaches). 2nd Team: Justin McKinney, DB (Coaches); James Johnson, RB, Brooks Rossman, K. Ian Campbell, DE (AP).

Honorable Mention: Justin McKinney, DB (AP); Alesana Alesana, OL, Chris Carney, DB, Josh Freeman, QB, Rob Jackson, DE, Deon Murphy, WR/PR, Jordy Nelson, PR, Mike Pooschke, FB, Logan Robinson, OL, Brooks Rossman, K, Reggie Walker, LB.

Offensive Newcomer of the Year: Deon Murphy Defensive Newcomer of the Year: Gary Chandler

2nd Team: Ian Campbell, DE (Coaches).

Honorable Mention: Brandon Banks, WR/PR/KR; Jordan Bedore, OL; Eric Childs, DL; Brandon Harold, DL; Joshua Moore, DB; Brooks Rossman, K; Nick Stringer, OL (Coaches)

Offensive Newcomer of the Year: Brandon Banks

2009

1st Team: Daniel Thomas, RB, Brandon Banks, WR (AP)/PR/KR (Both); Nick Stringer, OL (Coaches).

2nd Team: Brandon Banks, WR (Coaches); Nick Stringer, OL (AP). Honorable Mention: Tysyn Hartman, DB; Jeron Mastrud, TE (AP); Jeffrey Fitzgerald, DE (Coaches); Joshua Moore, DB (Coaches). Offensive Newcomer of the Year: Daniel Thomas

2010

1st Team: William Powell, KR (Coaches), Daniel Thomas, RB (AP). 2nd Team: Daniel Thomas, RB (Coaches); Zach Kendall, OL, Wade Weibert, OL (AP), Ty Zimmerman, DB (Coaches).

Honorable Mention: Josh Cherry, K (Coaches), David Garrett, DB (AP), Stephen Harrison, DB; William Powell, KR (AP), Aubrey Quarles, WR (Coaches), Terrance Sweeney, DB (Coaches), Ty Zimmerman, DB (AP).

1st Team: Clyde Aufner, OL (Coaches); Arthur Brown, LB; Ray Kibble, DL (Coaches); Collin Klein, All-Purpose (AP); Nigel Malone, DB (Coaches) 2nd Team: Clyde Aufner, OL (AP); Zach Hanson, OL (Coaches); Tysyn Hartman, DB (Coaches); Tyler Lockett, KR/PR; Nigel Malone, DB (AP). Honorable Mention: Clyde Aufner (Offensive Lineman of the Year); Anthony Cantele, PK (Coaches); B.J. Finney, OL (AP); David Garrett, DB (Both); Zach Hanson, OL (AP); Ray Kibble (Defensive Lineman of the Year); Collin Klein, QB (Offensive Player of the Year); Emmanuel Lamur, LB (AP); Tyler Lockett (Special Teams Player of the Year); Meshak Williams, DE (AP); Ty Zimmerman, DB (Coaches).

Defensive Newcomer of the Year: Arthur Brown, LB Offensive Freshman of the Year: Tyler Lockett, WR

1st Team: Collin Klein, QB; John Hubert, RB (Coaches); Travis Tannahill, TE; Cornelius Lucas, OL (Coaches); Meshak Williams, DE; Arthur Brown, LB; Ty Zimmerman, DB; BJ Finney, OL (AP).

2nd Team: Anthony Cantele, PK; Adam Davis, DE; Chris Harper, WR (Coaches); Tyler Lockett, All-Purpose (AP); Cornelius Lucas, OL (AP); Vai Lutui, DL (Coaches); Nigel Malone, DB (AP).

Honorable Mention: Jarell Childs, LB; Ryan Doerr, P; B.J. Finney, Offensive Lineman of the Year (Coaches); Chris Harper, WR (AP); John Hubert, RB (AP); Tyler Lockett, WR; Tyler Lockett, Special Teams Player of the Year; Jared Loomis, Scholar-Athlete of the Year; Tavon Rooks, OL (AP); Tramaine Thompson, PR (Coaches); Cody Whitehair, OL (Coaches); Braden Wilson,

Offensive Player of the Year: Collin Klein Defensive Player of the Year: Arthur Brown Defensive Lineman of the Year: Meshak Williams

1st Team: B.J. Finney, OL (Coaches); Tyler Lockett, WR; Tyler Lockett, KR/PR (Coaches); Tyler Lockett, All-Purpose (AP); Ryan Mueller, DE; Ty 7immerman DB

2nd Team: B.J. Finney, OL (AP); Cornelius Lucas, OL (AP); Blake Slaughter, LB (AP); Cody Whitehair, OL (Coaches)

Honorable Mention (Coaches Only): Travis Britz, DL; Glenn Gronkowski, FB; John Hubert, RB; Tyler Lockett, Offensive Player of the Year; Cornelius Lucas, OL; Daniel Sams, QB; Blake Slaughter, LB; Tramaine Thompson, KR/ PR; Ty Zimmerman, Defensive Player of the Year

Special Teams Player of the Year: Tyler Lockett Defensive Lineman of the Year: Ryan Mueller

1st Team: Randall Evans, DB (Coaches); B.J. Finney, OL; Glenn Gronkowski, FB (Coaches); Tyler Lockett, WR; Tyler Lockett, KR (Coaches); Ryan Mueller, DE (Coaches)

2nd Team: Dante Barnett, DB (Coaches); Tyler Lockett, All-Purpose (AP); Danzel McDaniel, DB (Coaches); Ryan Mueller, DE (AP); Curry Sexton, WR; Jonathan Truman, LB; Jake Waters, QB (Coaches); Cody Whitehair, OL. Honorable Mention (Coaches Only): Travis Britz, DL; Elijah Lee, Defensive Freshman of the Year; Matthew McCrane, PK; Boston Stiverson, OL.

Special Teams Player of the Year: Tyler Lockett Co-Offensive Lineman of the Year: B.J. Finney Scholar-Athlete of the Year: Tyler Lockett

2015

1st Team: Morgan Burns, KR (Coaches); Jack Cantele, PK (Coaches); Winston Dimel, FB (Coaches); Will Geary, DL (AP); Cody Whitehair, OL

2nd Team: Travis Britz, DL (Coaches); Glenn Gronkowski, FB (AP); Elijah Lee, LB (Coaches); Cody Whitehair, OL (AP).

Honorable Mention (Coaches Only): Morgan Burns, DB; Jack Cantele, Special Teams Player of the Year; Will Geary, DL; Matthew McCrane, PK; Boston Stiverson, OL; Nick Walsh, P; Cody Whitehair, Offensive Lineman

Special Teams Player of the Year: Morgan Burns

CONFERENCE COACH OF THE YEAR

Big Eight/12 Coach of the Year

Vince Gibson Jim Dickey 1982 1990 Bill Snyder Bill Snyder 1991 Bill Snyder 1993 1998 Bill Snyder 2002 Bill Snyder (Coaches) 2011 Bill Snyder Bill Snyder

CONFERENCE PLAYER OF THE WEEK

Note: Date listed is date of recognition, not date of game.

Big Eight - Offensive

11/6/71 10/20/73 Dennis Morrison (Oklahoma St.) Isaac Jackson (Iowa State) 11/23/74 Steve Grogan (Colorado) 11/6/76 Wendell Henrikson (Oklahoma) 9/16/78 Dan Manucci (Auburn) 11/11/78 L.J. Brown (Colorado) 10/27/79 Darrell Dickey (Missouri) 10/31/81 Mark Hundley (Iowa State) 10/29/83 Stan Weber (Nebraska) 10/26/85 Gerald Alphin (Missouri) 10/1/89 Michael Smith (North Texas) 9/18/90 10/14/91 Patrick Jackson (New Mexico State) Paul Watson (Kansas) 9/28/92 Eric Gallon (Temple) 11/8/92 Eric Gallon (Iowa State) 9/27/93 J.J. Smith (UNLV) Chad May (Nebraska) 10/18/93 11/15/93 Andre Coleman (Missouri) Chad May (Oklahoma State) 11/22/93 Chad May (Kansas) 10/9/94 Chad May (Iowa State) 11/7/94 J.J. Smith (UNLV) 11/28/94 Kevin Lockett (Cincinnati) 9/9/95 11/4/95 Matt Miller (Oklahoma)

Big 12 - Offensive

Michael Bishop (Oklahoma State) 10/19/98 11/2/98 Michael Bishop (Kansas) 11/16/98 Michael Bishop (Nebraska) 10/25/99 9/25/2000 Jonathan Beasley (Oklahoma State) Jonathan Beasley (North Texas) Josh Scobey (USC) 9/8/2001 10/27/2001 Josh Scobey (Kansas) Josh Scobey (Iowa State) 11/3/2001 11/15/2003 11/22/2003 Ell Roberson (Nebraska) Darren Sproles (Missouri) 9/18/2004 Darren Sproles (Louisiana-Lafayette) 9/24/2005 Parrish Fisher (North Texas) Josh Freeman (Colorado) 11/4/2006 11/11/2006 Josh Freeman (Texas) 10/1/2007 Jordy Nelson (Texas) Josh Freeman (North Texas) 9/2/2008 10/5/2009 Grant Gregory (Iowa State) 9/7/2010 Daniel Thomas (UCLA) 11/14/2011 Collin Klein (Texas A&M) Collin Klein (Miami) 9/10/2012 Collin Klein (West Virginia) 10/22/2012 10/29/2012 Collin Klein (Texas Tech) 9/8/2014 lake Waters (Iowa State) Deante Burton (West Virginia) 12/7/2015

Big Eight - Defensive

Michael Kuhn (Utah State) 9/12/70 11/7/70 Michael Kuhn (Oklahoma State) Gary Spani (Missouri) 11/2/74 9/13/75 Carl Pennington (Tulsa) Gary Spani (Nebraska) 11/8/75 11/20/76 Gary Spani (Colorado) 9/17/77 Gary Spani (Florida State) 9/15/79 Brad Horchem (Auburn) Reggie Singletary (Kentucky) 9/11/82 10/30/82 Jim Bob Morris (Iowa State) 10/1/84 Barton Hundley (Oklahoma) 10/20/86 Grady Newton (Kansas) 9/30/89 Maurice Henry (North Texas) 10/1/90 Brooks Barta (New Mexico) 9/9/91 William Price (Indiana State) 10/14/91 Brooks Barta (Kansas) 10/21/91 C.J. Masters (Nebraska) 11/1/93 Dirk Ochs (Oklahoma) Tim Colston (Colorado) 10/23/94 10/30/94 Chris Canty (Oklahoma) 11/21/94 Laird Veatch (Oklahoma State) Dirk Ochs (Missouri)

10/28/95 Tim Colston (Kansas) Chris Canty (Oklahoma) 11/4/95 11/18/95 Chris Canty (Colorado)

Nyle Wiren (Texas Tech)

Big 12 - Defensive

9/2/96 9/23/96 Chris Canty (Rice) Nyle Wiren (Kansas) 11/11/96 10/13/97 Mark Simoneau (Missouri) Jeff Kelly (Texas A&M) 10/20/97 11/10/97 Jarrod Cooper (Kansas) Jeff Kelly (Texas) 9/21/98 9/13/99 Darren Howard (Temple) Mark Simoneau (Texas) 10/4/99 10/11/99 Mark Simoneau (Kansas) Mark Simoneau (Colorado) 11/8/99 11/22/99 Dyshod Carter (Missouri) 8/26/2000 Monty Beisel (Iowa) 11/4/2000 Monty Beisel (Iowa State) 11/18/2000 Chris Johnson (Missouri) 9/14/2002 Terence Newman (Eastern Illinois) 9/21/2002 Terry Pierce (Southern California) Bobby Walker (Iowa State) 11/9/2002 9/13/2003 Josh Buhl (Massachusetts) 11/15/2003 Bryan Hickman (Nebraska) Ian Campbell (Illinois State) 9/2/2006 10/1/2007 Ian Campbell (Texas) Courtney Herndon (Montana State) Tre Walker (Miami) 9/8/2008 9/26/2011 10/3/2011 10/22/2012 Arthur Brown (Baylor) Arthur Brown (West Virginia) Allen Chapman (Oklahoma State) 11/5/2012 11/12/2012 Meshak Williams (TCU) Kip Daily (Massachusetts) 9/16/2013 11/4/2013 Ryan Mueller (Iowa State) 11/11/2013 Ryan Mueller (Texas Tech) Dakorey Johnson (Auburn) 9/22/2014 10/27/2014 Dante Barnett (Texas) Charmeachealle Moore (West Virginia) 12/7/2015

Big 12 - Special Teams

9/15/97 Lamar Chapman (Ohio) 10/20/97 David Allen (Texas A&M) 11/17/97 Martin Gramatica (Colorado) Martin Gramatica (Northern Illinois) 9/14/98 9/21/98 David Allen (Texas) 10/12/98 Martin Gramatica (Colorado) 9/27/99 David Allen (Iowa State) 10/4/99 David Allen (Texas) 10/18/99 Jamie Rheem (Utah State) 9/2/2000 Aaron Lockett (Louisiana Tech) 9/16/2000 Aaron Lockett (Ball State) 11/18/2000 Aaron Lockett (Missouri) 9/22/2001 Aaron Lockett (New Mexico State) 9/7/2002 Terence Newman (Louisiana-Monroe) 11/23/2002 Terence Newman (Missouri) 10/25/2003 Darren Sproles (Kansas) Leon Patton (Oklahoma State) 10/7/2006 10/28/2006 Brandon Archer (Iowa State) 11/11/2006 Yamon Figurs (Texas) Brooks Rossman (Colorado) 10/15/2007 10/20/2008 Brooks Rossman (Colorado) 11/17/2008 Brandon Banks (Nebraska) Brandon Banks (Tennessee Tech) 9/28/2009 10/5/2009 Emmanuel Lamur (Iowa State) Brandon Banks (Oklahoma) 11/2/2009 11/16/2009 Josh Cherry (Missouri) Anthony Cantele (UCLA) 9/7/2010 9/20/2010 William Powell (Iowa State) 10/3/2011 Anthony Cantele (Baylor) 10/17/2011 Raphael Guidry (Texas Tech) 10/24/2011 Tyler Lockett (Kansas) Tyler Lockett (Oklahoma State) 11/7/2011 Anthony Cantele (Texas A&M) 11/14/2011 Anthony Cantele (Iowa State) 12/5/2011 9/15/2012 Tyler Lockett (North Texas) Ryan Doerr (Oklahoma) 9/29/2012 Tyler Lockett (Oklahoma State) 11/3/2012 9/9/2013 Tramaine Thompson (Louisiana) 11/18/2013 Jack Cantele (TCU) 11/25/2013 Tyler Lockett (Oklahoma) 9/29/2014 Tyler Lockett (UTEP) 11/24/2014 Tyler Lockett (West Virginia) 12/1/2014 Matthew McCrane (Kansas) 9/21/2015 Jack Cantele (Louisiana Tech) 11/16/2015 Morgan Burns (Texas Tech) 11/23/2015 Morgan Burns (Iowa State) 11/30/2015 Morgan Burns (Kansas) Morgan Burns (West Virginia)

Note: Morgan Burns became first player in Big 12 history with fourstraight player of the week honors.

CoSID	A Academic All-Americans
1953	Ken Gowdy, C
1956	Ellis Rainsberger, G
1966	David Langford, T
1970	John Acker, DE
1974	Don Lareau, LB
1975	Floyd Dorsey, OG
1977	Floyd Dorsey, OG
1981	Darren Gale, DB
1982	Darren Gale, SS; Mark Hundley, TB
1984	Stan Weber, QB
1985	Troy Faunce, P
1986	Troy Faunce, P
1987	Matt Garver, OG
1992	Brooks Barta, LB
1995	Kevin Lockett, WR (1st); Jason Johnson, C (2nd)
1996	Kevin Lockett, WR (1st); Jason Johnson, C (1st)
2000	Jon McGraw, FS (1st)
2001	Jon McGraw, FS (1st); Andy Eby, OL (2nd)
2003	Ryan Lilja, OL (2nd)
2008	Jeron Mastrud, TE (2nd)
2009	Jeron Mastrud, TE (2nd)
2011	Tysyn Hartman, DB (1st)
2014	Curry Sexton, WR (2nd)

National Football Foundation Postgraduate Scholarship

1991	Russ Campbell, TE
1992	Brooks Barta, LB
1996	Jason Johnson, C
0011	T 11 1 D

Tysyn Hartman, DB (Campbell Trophy Finalist) 2011 2014 Tyler Lockett, WR (Campbell Trophy Finalist)

NFF/CFA National Scholar-Athlete

1992	Brooks Barta, LB
1993	Quentin Neujahr, C
1994	Laird Veatch, LB
	Matt McEwen, DE
1995	Kevin Lockett, WR
	Dirk Ochs, DE
1996	Kevin Lockett, WR
	Jason Johnson, C
2011	Tysyn Hartman, DB
2014	Tyler Lockett, WR

NFF Hampshire Honor Society

Award began in 2007 Darrin Seiwert, TE Jeron Mastrud, TE; Adrian Stryker, DB 2010 2011 Corey Adams 15: Kevin Rohleder 1B 2012 Tysyn Hartman, DB; Alex Hrebec, LB; Payton Kirk, DE; Jordan Voelker, DE. Jonathan Coleman, DB; Evan Loomis, WR 2014 2015 Weston Hiebert (DB), Tyler Lockett (WR), Zach Nemechek (FB), Curry Sexton (WR), Jake Waters (QB) Jack Cantele (PK), Glenn Gronkowski (FB), Luke Hayes (OL), 2016 Stanton Weber (WR)

ARA National Sportsmanship Award

Jeron Mastrud TF

Hitachi/CFA Promise of Tomorrow Scholarship

Matt Garber, QB 1992 1993 Tom Byers, FS

2002

Honda National Scholar-Athlete of the Year

Laird Veatch, LB (finalist)

thlete

K-Stat	te Outstanding Scholar-At
1989	Brooks Barta, LB
1990	Russ Campbell, TE
1991	Russ Campbell, TE
1992	Brooks Barta, LB
1993	Quentin Neujahr, C
1994	Matt McEwen, DE; Jason Johnson, C
1995	Matt McEwen, DE
1996	Jason Johnson, C; Kevin Lockett, WR
1997	Jarrett Grosdidier, TE
1998	Travis Ochs, LB
2000	Brice Libel, WR; Monty Beisel, DE
2001	Jon McGraw, FS

Andy Klocke, LB

2004	Brian Casey, TE
2005	Jeromey Clary, OL
2006	Blake Seiler, DT
2007	Logan Robinson, OL
2008	Jeron Mastrud, TE
2009	Jeron Mastrud, TE
2010	Alex Hrebec, LB
2011	Tysyn Hartman, DB
2012	Jared Loomis, LB
2013	Stanton Weber, WR
2014	Stanton Weber, WR
2015	Stanton Weber, WR; Glenn Gronkowski, FB
First '	Team Academic All-Big Eight
1954	Frank Rodman, T.
1955	Frank Rodman, T; Charles Zickefoose, C.
1956	Ellis Rainsberger, G; Ken Nesmith, B.
1957	Richard Corbin, B.
1959	Max Falk, B.
1963	Joe Provenzano, T.
1964	Doug Dusenbury, B; Dave Langford, T.
1965	Dave Langford, T; Jim Grechus, DHB.
1966	Gary Pankratz, FB; Dave Langford, T; Mitch Borota, DHB.
1967	Mike Goyne, T; Danny Lankas, LB; Mitch Borota, DHB.
1968	Dave Jones, E; John Stucky, MG; Alan Steelman, LB.
1969	John Stucky, MG.
1970	Dave Creswell, OT; John Acker, DE.
1971	Bill Brittain, OT; Joe Colquitt, LB.
1972	Ron Coppenbarger, DB; Joe Brandt, P.
1973	Steve Grogan, QB.
1974	Steve Grogan, QB; David Spare, P; Don Lareau, LB.
1975	Floyd Dorsey, OG; Perry Viers, DE; Glenn Plotkin, OG.
1976 1977	Floyd Dorsey, OG; John Hafferty, C; Dennis Frazee, DB.
1978	Floyd Dorsey, OG; Paul Coffman, TE
1979	John Hafferty, OG; Don Birdsey, K; Tom Faerber, LB. John Liebe, SE; Keith Dearring, RB; Duane Dirk, DE; Tom Faerber,
13/3	LB; Brad Horchem, DB; Don Birdsey, K.
1980	Steve Schuster, CB; Jeff Stevens, OT.
1981	Darren Gale, DB; Mark Hundley, RB; Jeff Stevens, OT.
1982	Darren Gale, SS; Mark Hundley, TB; Bob Daniels, DT.
1983	Darrel Wild, SE; Stan Weber, QB; Scott Fulhage, P.
1984	Stan Weber, QB; Scott Fulhage, P; Bob Daniels, LB; Les Miller,
	DT; Brad Lambert, DB; Scott Wentzel, DB.
1985	Andy Harding, OG; Brad Lambert, DB; Ray Wilson, FB.
1986	Todd Moody, TB.
1987	Matt Garver, OG; Dan Goldner, DT; Brad Lambert, DB; Matt Wallerstedt, LB.
1988	Russ Campbell, TE; Jeff Allison, LB; Jim Oehm, DT; Danny Need-
	ham, DE; Alan Smith, DT; Shane Pouch, P.
1989	Brooks Barta, LB; Russ Campbell, TE.
1990	Brooks Barta, LB; Russ Campbell, TE.
1991	Brooks Barta, LB; Russ Campbell, TE; Quentin Neujahr, C.
1992	Brooks Barta, LB; Quentin Neujahr, C; Tom Byers, FS.
1993	Kevin Lockett, WR; Quentin Neujahr, C;
	Warren Claassen, PK; Laird Veatch, LB; John Butler, DE.
1994	Ross Greenwood, OG; Jason Johnson, C;
	Kevin Lockett, WR; Laird Veatch, LB; Matt McEwen, DE.
1995	Ross Greenwood, OG; Jason Johnson, C; Kevin Lockett, WR; Brian

Ryan Lilja, OL

Academic All-Big 12 Selections

First Team: Kevin Lockett, WR; Jason Johnson, C; Jarrett Grosdidier. TE. Honorable Mention: Jonathan Beasley, QB; Blake Frigon, C; James Garcia, P; Ross Greenwood, OG; Travis Ochs, LB; Casey Wehrman, LB.

Lojka, TE; Matt McEwen, DE; Dirk Ochs, DE; Travis Ochs, LB.

First Team: Jarrett Grosdidier, TE; Jacob Havick, DB; Brice Libel, WR; Travis Ochs, LB; Casey Wehrman, LB; J.W. Wight, WR. Honorable Mention: Troy Hackney, WR.

1998 First Team: Steve Altobello, DE; Monty Beisel, DE; Brice Libel, WR; Jonathan McGraw, S; Travis Ochs, LB.

Honorable Mention: Jacob Havick, DB; Troy Hackney, WR. First Team: Steve Altobello, DE; Dan Divilbiss, C; Andy Eby, OL; Andy Klocke, LB; Brice Libel, WR; Jon McGraw, S; Ryan Payne,

Second Team: Chris Bailes, OL; Monty Beisel, DE; Jarvis Miller, DL; Grant Reves, OL; Jamie Rheem, PK.

First Team: Steve Altobello, DE; Monty Beisel, DE; Zac Burton, QB; Dan Divilbiss, OL; Andy Eby, OL; C.W. Klebe, DL; Andy Klocke, LB; Brice Libel, WR; Jon McGraw, FS; Terry Pierce, LB. Second Team: Eric Everley, DL; Neil Gosch, LS; Jason Kazar, LB; Grant Reves, OL; Jamie Rheem, PK; Mike Ronsick, P/K; Nick First Team: Brian Casey, TE; Andy Eby, OL; Neil Gosch, LS; Andy Klocke, LB: Jon McGraw, FS: Terry Pierce, LB: Mike Ronsick, P. Second Team: Chris Devore, WR; Marc Dunn, QB; Nick Hoheisel, FB; Chad Wallerstedt, LB.

2002 First Team: Andy Klocke, LB; Chris Post, DB; Ryan Lilja, OL, Terry Pierce, LB; Brain Casey, TE; Ryan Schmuecker, OL. Second Team: Marc Dunn, QB; Eric Everley, DT; Ted Sims, LB.

First Team: Ryan Lilja, OL; Brain Casey, TE; David Rose, DB; 2003 Jeromey Clary, OL.

Second Team: Travis Horchem, DB.

First Team: Brian Casey, TE; Jeromey Clary, OL; Dylan Meier, 2004 QB; Marcus Perry, LB; David Rose, DB; Blake Seiler, DE. Second Team: Blaine Clark, DB.

First Team: Jeromey Clary, OL; Allan Evridge, QB; John McCar-2005 dle, DB; Brad Rooker, OL; Blake Seiler, DE. Second Team: Marcus Perry, LB; Logan Robinson, OL; Gerard

Spexarth, OL; Jacob Voegeli, OL. First Team: John McCardle, RB; Donald Raymer, TE; Blake 2006 Seiler, DT.

Second Team: Logan Robinson, OL; Brad Rooker, OL. 2007 First Team: Steve Cline, DT; John McCardle, RB; Jeron Mastrud, TE; Logan Robinson, OL.

> Second Team: Marcus Perry, LB; Brooks Rossman, K; Tim Schwerdt, K: Trevor Viers, OL.

First Team: Corey Adams, LS; Alex Hrebec, LB; Tysyn Hartman, 2008 DB; Jeron Mastrud, TE; Darrin Seiwert, TE.

2009 First Team: Corey Adams, LS; Ryan Doerr, P; Jeffrey Fitzgerald, DE; Gabe Gantz, TE; Tysyn Hartman, DB; Alex Hrebec, LB; Collin Klein, QB/WR; Kevin Rohleder, LB; Adrian Stryker, DB. Second Team: Logan Dold, DB: Payton Kirk, DE: Matt Wykes, WR

First Team: Corey Adams, LS; Logan Dold, DB; Gabe Gantz, TE; Lucas Hamm, FB; Tysyn Hartman, DB; Kevin Rohleder, LB; Jordan Voelker, DE.

Second Team: Colten Freeze, OL; Jay Hanley, FB; Rodney Kenner, WR; Payton Kirk, DE; Collin Klein, QB; William Powell, RB; Jarett Wright, LB.

First Team: Logan Dold, DB; Laton Dowling, DE; Tysyn Hartman, 2011 DB; Brian Hertzog, LB; Alex Hrebec, LB; Payton Kirk, DE; Jared Loomis, LB; Zach Nemechek, TE; Curry Sexton, WR; Travis Tannahill, TE; Jordan Voelker; DE.

Second Team: Cole Bachamp, WR; Colten Freeze, OL; Zach Hanson, OL; Collin Klein, QB; Jonathan Truman, LB.

First Team: Weston Hiebert, DB; Jared Loomis, LB; Zach Nemechek, FB; Curry Sexton, WR.

Second Team: Collin Klein, QB; Kyle Klein, WR; Tyler Lockett, WR. 2013 First Team: Jack Cantele, PK: Will Davis, LB: Glenn Gronkowski. FB: Ethan Hammes, P: Weston Hiebert, DB: Zach Nemecheck, FB; Curry Sexton, WR; Stanton Weber, WR.

Second Team: Tyler Lockett, WR; Cornelius Lucas, OL; Carl Miles, DB; Keenan Taylor, OL.

First Team: Joseph Bonugli, DB; Jack Cantele, PK; Will Davis; LB; Randall Evans, DB; B.J. Finney, OL; Will Geary, DL; Glenn Gronkowski, FB; Weston Hiebert, DB; Tyler Lockett, WR; Zach Nemechek, FB; Ian Patterson, PK; Collin Sexton, WR; Curry Sexton, WR; David Smith, LB; Trent Tanking, LB; Zach Trujillo, TE; Jonathan Truman, LB; Jake Waters, QB; Stanton Weber, WR; Tanner Wood, DE.

Second Team: Deante Burton, WR; Laton Dowling, DE; Charles Jones, RB; Drew Liddle, OL; Matthew McCrane, PK; Ryan Mueller, DE; DeAndre Roberts, DL; Nick Walsh, P; Cody Whitehair, OL.

First Team: Jack Cantele, PK; Dalton Converse, LS; Colborn Couchman, LB; Will Davis, LB; Winston Dimel, FB; Glenn Gronkowski, FB: Luke Haves, OL: Joe Hubener, QB: Matt Kleinsorge, OL; Ian Patterson, PK; Matt Seiwert, DL; Collin Sexton, WR; Cody Small, TE; Dayton Valentine, TE; Stanton Weber, WR; Dillon Wilson, PK; Cody Whitehair, OL; Tanner Wood, DE.

Second Team: Nate Jackson, DB; Jordan Kupersmith, DE; Elijah Lee, LB; Dalton Risner, OL; Sam Sizelove, LB; Boston Stiverson, OL: Dalvin Warmack, RB.

BILL SNYDER


Class of 2015

Bill Snyder, the architect of the "greatest turnaround in the history of college football," became just the fourth person in the history of college football to be inducted into the College Football Hall of Fame as an active coach as the legendary K-State coach was part of the National Football Foundation's College Football Hall of Fame Induction Class of 2015.

A five-time national coach of the year honoree and seven-time conference coach of the year recipient, Snyder has compiled an amazing 193-101-1 record in his 24 years as the helm of the Wildcat program. He ranks 29th all-time in victories among FBS coaches and continues to climb the ladder with each win. Called the "coach of the century" by hall of fame coach Barry Switzer, Snyder's accomplishments at K-State are nearly unthinkable considering what he inherited during his first tour of duty beginning in 1989. The Wildcat program was in the midst of an 0-26-1 run when he was hired and had been just one bowl game in its first 93 seasons. During a the span of 11-straight bowl seasons (1993-2003), Snyder's Wildcats won nearly 80 percent of their games, chalking up 109 victories – a staggering 10 wins per season – and making K-State the nation's second winningest program over that period. His first tenure included a Big 12 Championship in 2003 in a 35-7 win over No. 1 Oklahoma, while his 1998 team held a No. 1 ranking.

Following a three-year hiatus, Snyder returned to the sidelines in 2009, and it has been more of the same as his teams have accumulated a 53-31 record through seven seasons.

The Wildcats are in the midst of six-straight bowl seasons, including a pair of 10-win campaigns in 2011 (10-3) and 2012 (11-2). The 2012 Wildcats captured the program's second Big 12 Championship and held another No. 1 national ranking. After turning 75 years old on Oct. 7, 2014 – which qualified him to be included on the 2015 ballot - Snyder's team promptly traveled to No. 11 Oklahoma and pulled out a 31-30 victory, a key component of the Wildcats' nine-win season in 2014.



MARK SIMONEAU

Linebacker • 1996-99 • Class of 2012

Former Consensus All-American Mark Simoneau became just the second Wildcat football player and first under head coach Bill Snyder to be elected to the Hall of Fame. He was enshrined as a member of the Class of 2012.

Simoneau was a Consensus All-American and the Big 12 Defensive Player of the Year in 1999 en route to being the runner-up for the Butkus Award that same season. A K-State Ring of Honor inductee and a four-year starter for Snyder, Simoneau led the Wildcats to a 42-7 record during his career while totaling 400 career tackles and a school-record 251 unassisted stops. K-State also collected a 28-4 Big 12 record during Simoneau's career, won two Big 12 North titles and appeared in four straight bowl games.



GARY SPANI

Linebacker • 1974-77 • Class of 2002

Gary Spani became the first K-State player to be inducted to the College Football Hall of Fame in 2002. A member of the K-State Sports Hall of Fame (2000) and the Kansas Sports Hall of Fame (2004), Spani was Kansas State's

first-ever consensus All-America in 1977, and also was a three-time All-Big-8 Conference selection. Spani led the Wildcats in tackles three straight season and was twice named the team's most valuable player. To this day, he continues to dominate the K-State career record book as the program's all-time leader in career tackles (543), assisted tackles (343) and assists in a season (110).

Following graduation in 1978. Spani was chosen in the third round of the NFLDraft by the Kansas City Chiefs. He went on to play all nine years of his career with the Chiefs and led the organization in tackles four straight seasons.



CHARLES BACHMAN

Head Coach • 1920-27 • Class of 1978

Charles Bachman, who coached the K-State football team from 1920-27, was inducted into the College Football Hall of Fame on Jan. 8, 1978. Bachman began his coaching career at Great Lakes Naval Station in 1918 and led that

team to the 1918 Rose Bowl title and the national championship. He moved to Northwestern University in 1919 before joining the Wildcats in 1920. A member of the K-State Sports Hall of Fame (1995), Bachman's eight-year won-loss record at K-State was 33-23-9.

LYNN "PAPPY" WALDORF

Head Coach • 1934 • Class of 1966

Lynn O. "Pappy" Waldorf coached K-State to its first football championship in 1934 while posting a 7-2-1 record in the Big Six Conference with wins over Oklahoma, Nebraska and Kansas. He was elected into the National

Football Foundation Hall of Fame in 1966. A graduate of Syracuse, his coaching career included stops at Oklahoma City University (13-5-3, 1926-27), as assistant at Kansas in 1928, at Oklahoma A&M (34-10-7, 1929-33), Kansas State (7-2-1, 1934), Northwestern (49-45-7, 1935-46) and California (67-32-4, 1947-56).








The No. 11 jersey of quartebacks **Lynn Dickey** and **Steve Grogan** was retired by Kansas State to honor the pair, who each donned the number while leading the Wildcats during some of the school's most successful football seasons. It is the only time in school history that a number has been retired in any sport.

11 • LYNN DICKEY

Quarterback • 1968-70



Lynn Dickey, a native of Osawatomie, Kansas, spent most of his NFL career with the Green Bay Packers but also played several seasons with the Houston Oilers. He threw for more than 21,000 yards with the Packers, including 4,458 yards in 1983 which at the time ranked second in NFL history.

Dickey still holds numerous K-State passing records and ranks third on the Big Eight's all-time list with 6,208 career passing yards. He is also fifth on K-State's all-time total offense chart.


Dickey was chosen as the first-team quarterback on the all-time Big Eight football team in 1995 and is a charter member of the K-State Sports Hall of Fame (1990). He was inducted into the State of Kansas Sports Hall of Fame in 1997.

LYNN DICKEY'S CAREER STATISTICS

K-State (1968-70, 3 se	asons) Att	Cmp	Pct.	Yards	TD	Int	
1968	258	125	48.4	1,569	8	19	
1969	372	196	52.7	2,476	14	19	
1970	364	180	49.5	2,163	7	26	
K-STATE TOTALS	994	501	50.4	6,208	29	64	
NFL (1971-85, 15 seas	ons)						
Houston	294	145	49.3	1,953	8	28	
Green Bay	2,831	1,602	56.6	21,369	133	151	
NFL TOTALS	3.125	1.747	55.9	23.322	141	179	

11 • STEVE GROGAN

Quarterback • 1972-74



Steve Grogan retired from the NFL following the 1990 season after an illustrious career with the New England Patriots.

Grogan held nearly every New England career passing record, including yards (26,886) and touchdowns (182). He joined the team as a rookie in 1975 and led the franchise to its first Super Bowl appearance in 1986.

A native of Ottawa, Kansas, Grogan still ranks in the top 15 in many of K-State's career list statistical categories.

Grogan is a member of the K-State Sports Hall of Fame (1995) and was inducted into the State of Kansas Sports Hall of Fame in 1999.

STEVE GROGAN'S CAREER STATISTICS

ons) Att	Cmp	Pct.	Yards	TD	Int
63	27	42.9	329	2	5
164	72	43.9	1,050	4	15
144	67	46.5	834	6	6
371	166	44.7	2,213	12	26
s)					
3,593	1,879	52.3	26,886	182	208
	63 164 144	63 27 164 72 144 67 371 166	63 27 42.9 164 72 43.9 144 67 46.5 371 166 44.7	63 27 42.9 329 164 72 43.9 1,050 144 67 46.5 834 371 166 44.7 2,213	63 27 42.9 329 2 164 72 43.9 1,050 4 144 67 46.5 834 6 371 166 44.7 2,213 12

Alexander, Elijah - Tampa Bay Buccaneers 1992, Denver Broncos 1993-95, Indianapolis Colts 1996-98; Cleveland Browns 1999; Oakland Raiders

Allen, David - San Francisco 49ers 2001, Minnesota Vikings 2002, Jacksonville Jaguars 2003-04, St. Louis Rams 2005, Calgary Stampeders

Allen, Dennis - Winnipeg Blue Bombers 1986-87.

Alphin, Gerald - Montreal Alouettes 1987, Ottawa Roughriders 1988-89, New Orleans Saints 1990-91, Winnipeg Blue Bombers 1993-95, Baltimore Stallions 1996.

Archer, Brandon - Indianapolis Colts 2007, Denver Broncos 2008.

Bailey, Eric - Philadelphia Eagles 1987.

Banks, Brandon - Washington Redskins 2010-12, Hamilton Tiger-Cats 2013-16.

Beasley, Jonathan - Saskatchewan Roughriders 2001-02.

Bedore, Jordan - Tulsa Talons 2010-11

Beisel, Monty - Kansas City Chiefs 2001-04, New England Patriots 2005, Arizona Cardinals 2006-08, Kansas City Chiefs 2009, Arizona Cardinals

Bennett, Monte - New Orleans Saints 1981, Oakland Invaders 1983-85, Arizona Outlaws 1986, San Diego Chargers 1987.

Benton, Gerald - British Columbia Lions 1994.

Best, Greg - Pittsburgh Steelers 1983, Cleveland Browns 1984, Pittsburgh Gladiators 1987-88, New York Knights 1988.

Best, Keith - Kansas City Chiefs 1972.

Beyrle, Steve - British Columbia Lions 1973.

Bishop, Michael - New England 1999-2000, Frankfurt Galaxy 2001, Toronto Argonauts 2002-08, Grand Rapids Rampage 2004-05, Chicago Rush 2006, Kansas City Brigade 2007.

Blanchard, Joe - Edmonton Eskimos 1950-54.

Bradley, Ray - New Jersey Generals 1984.

Britz, Travis - Tampa Bay Buccaneers 2016.

Brooks, Barrett - Philadelphia Eagles 1995-98, Detroit Lions 1999-2001, Denver Broncos 2002, New York Giants 2003, Pittsburgh Steelers

Brown, Arthur - Baltimore Ravens 2013-16.

Brown, Bryce - Philadelphia Eagles 2012-13, Buffalo Bills 2014-15, Seattle Seahawks 2015.

Brown, Ron - Winnipeg Blue Bombers 1995.

Brown, Greg - Philadelphia Eagles 1981-86, Atlanta Falcons 1987.

Brown, Larry - Washington Redskins 1969-76.

Bryant, Henry - Austin Wranglers 2005-06, New Orleans VooDoo 2007-08, Bossier-Shreveport Battle Wings 2010.

Buhl, Josh - Cleveland Browns 2004, Tampa Bay Buccaneers 2005, Denver Broncos 2006, Saskatchewan Roughriders 2007.

Burks, Dralinn - San Diego Chargers 2003.

Bushby, Thomas - Cincinnati Reds 1934, Philadelphia Eagles 1935.

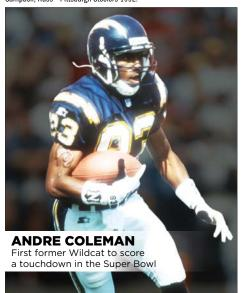
Butler, Bill - New Orleans Saints 1972-74.

Butler, Jerametrius - St. Louis Rams 2001-06, Washington Redskins 2007.

Calhoun, Don - Buffalo Bills 1974-75, New England Patriots 1975-81, Philadelphia Eagles 1982, New Jersey Generals 1984.

Campbell, Bryan - San Jose Sabercats 1995. Campbell, Ian - St. Louis Rams 2009.

Campbell, Russ - Pittsburgh Steelers 1992.



Canty, Chris - New England Patriots 1997-98, Seattle Seahawks, 1999-2000, New Orleans Saints 2000, Las Vegas Gladiators 2006.

Carter, Dyshod - Cleveland Browns 2001-02, 2005; New England Patriots 2003, Arizona Cardinals 2004, 2006.

Cartwright, Rock - Washington Redskins 2002-09, Oakland Raiders 2010-11; San Francisco 49ers 2012.

Casey, Brian - Atlanta Falcons 2005.

Chapman, Allen - Indianapolis Colts 2013, Arizona Rattlers 2014, 2016, Portland Thunder 2015.

Chapman, Lamar - Cleveland Browns 2000-02, Montreal Alouettes 2005. Childs, Henry - Atlanta Falcons 1974, New Orleans Saints 1974-80, Los Angeles Rams 1981, Green Bay Packers 1984.

Childs, Eric - Tulsa Talons 2011.

Clark, Steve - New England Patriots 1981.

Clary, Jeromey - San Diego Chargers 2006-14.

Clayton, Thomas - San Francisco 49ers 2007-09, New England Patriots

Coffman, Carson - Utah Blaze 2012, Chicago Rush 2013, Iowa Barnstormers 2014, Spokane Shock 2015.

Coffman, Paul - Green Bay Packers 1978-85, Kansas City Chiefs 1986-87, Minnesota Vikings 1988.

Cokeley, Will - Michigan Panthers 1983-84, Memphis Showboats 1985-86, Montreal Alouettes 1986, Buffalo Bills 1987.

Coleman, Andre - San Diego Chargers 1994-97, Pittsburgh Steelers 1997-98.

Colston, Tim - Carolina Panthers 1996-97, Portland Forest Dragons 1998, Nashville Kats 1999.

Cooper, Jarrod - Carolina Panthers 2001-04, Oakland Raiders 2005-08. Coppenbarger, Ron - Winnipeg Blue Bombers 1973.

Crenshaw, Willis - St. Louis Cardinals 1964-69, Denver Broncos 1970.

Crews, Tyrone - British Columbia Lions 1981-87.

Cronkite, Henry - Brooklyn Dodgers 1934. Cullars, Willie - Philadelphia Eagles 1974.

Darnell, Lawrence - Pittsburgh Americans 1937.

Davis, Daniel - Indianapolis Colts 2004.

Dennis, Davin - San Jose SaberCats 2008.

Dickey, Lynn - Houston Oilers 1971, 1973-75, Green Bay Packers 1976-77,

Diles, Zach - Houston Texans 2007-11, 2014, Tampa Bay Buccaneers 2011, Tennessee Titans 2012-13, Kansas City Chiefs 2013, Cleveland Browns 2014.

Doerr, Ryan - Denver Broncos 2013.

Douglass, Robert - Pittsburgh Americans, New York Yankees 1937, Pittsburgh Pirates 1938

Doty, Jon - Carolina Panthers 2005, Cologne Centurions 2006, New England

Dunn, Marc - Kansas City Chiefs, 2003-04, Berlin Thunder 2004.

Eby, Andy - St. Louis Rams 2003-04.

Echols, Quintin - Indianapolis Colts 2007

Elder, Maurice - Los Angeles Bulldogs 1937.

Epps, Jack - Kansas City Chiefs 1987.

Evans, Jay Dale - Denver Broncos 1961

Evans, Jerome - Carolina Panthers 1998, Arizona Rattlers 2004.

Evans, Randall - Philadelphia Eagles 2015-16. Everley, Eric - San Jose SaberCats 2004.

Faggins, DeMarcus - Houston Texans 2002-09.

Fatafehi, Mario - Arizona Cardinals 2001-02, Carolina Panthers 2003, Denver Broncos 2004-05, Hamilton Tiger-Cats 2006.

Feather, E.E. - Cleveland Bulldogs 1927, Detroit Wolverines 1928, New York Giants 1929-30, Staten Island Stapletons 1931, New York Giants 1931-33, Cincinnati Reds 1934.

Figurs, Yamon - Baltimore Ravens 2007-09, Oakland Raiders 2010. Finney, B.J. - Pittsburgh Steelers 2015-16.

Fitzgerald, Jeffrey - Kansas City Chiefs 2010, Philadelphia Soul 2011, Chicago Rush 2012.

Flenthrope, Donald - New York Yankees 1936.

1983-86, Ottawa Rough Riders 1989.

Fogle, DeShawn - Philadelphia Eagles 1997-98.

Freeman, Josh - Tampa Bay Buccaneers 2009-13, Minnesota Vikings 2013, Miami Dolphins 2015, Indianapolis Colts 2015.

Fulhage, Scott - Cincinnati Bengals 1987-88, Atlanta Falcons 1989-92. Furey, James - Calgary Stampeders 1958-60, New York Titans 1961, British Columbia Lions 1962.

Gaskins, Percell - St. Louis Rams 1996-97, Carolina Panthers 1998. George, Tearrius - Calgary Stampeders 2007, 2009-10, Dallas Cowboys 2008, Miami Dolphins 2009, Saskatchewan Roughriders 2011-15. Goodlow, Eugene - Winnipeg Blue Bombers 1980-82, New Orleans Saints Goolsby, Brian - Oklahoma Wranglers 2000-01, Orlando Predators 2002, Grand Rapids Rampage 2004.

Gordon, Ira - San Diego Chargers 1970-1975.

Gordon, Joe - St. Louis Rams 1997.

Gramatica, Martin - Tampa Bay Buccaneers 1999-2004, Indianapolis Colts 2004, Dallas Cowboys 2006-07, New Orleans Saints 2008-09.

Green, Rogerick - Tampa Bay Buccaneers 1992, 1994, Jacksonville Jaguars 1995, Barcelona Dragons 1997, Nashville Kats 1998.

Grogan, Steve - New England Patriots 1975-90.

Gronkowski, Glenn - Buffalo Bills 2016.

Hackney, Elmer - Philadelphia Eagles 1940, Pittsburgh Steelers 1941, Detroit Lions 1942-46.

Hahn, Raymond - Hammond Pros 1926.

Hall, Joe - Kansas City 2003-05, Oakland Raiders 2006.

Hanson, Homer - Cincinnati Reds 1934, Chicago Cardinals 1935, Philadelphia Eagles 1935, Chicago Cardinals 1936.

Harper, Chris - Seattle Seahawks 2013, San Francisco 49ers 2013, Green Bay Packers 2013-14, New York Giants 2014-15.

Hartman, Tysyn - Kansas City Chiefs 2012-13.

Hartshorn, Larry - Chicago Cardinals 1955.

Henry, Maurice - Philadelphia Eagles 1990, Ottawa Rough Riders, 1993.

Herron, Mack - Winnipeg Blue Bombers 1970-72, New England Patriots 1973-75, Atlanta Falcons 1975.

Hickman, Bryan - Cleveland Browns 2004.

Hill, Thomas - Green Bay Packers 2004.

Holloman, Cliff - Oklahoma City Yard Dawgz 2005-07.

Hoppock, Doug - Denver Gold 1983, Chicago Blitz 1984, Kansas City Chiefs

Houchin, Thomas - Indianapolis Colts 2004-05, Cologne Centurions 2006. Howard, Darren - New Orleans Saints 2000-05, Philadelphia Eagles 2006-09.

Hurd, Jeff - Dallas Cowboys 1987, Dallas Texans 1990-91.

Humphrey, Kevin - Toronto Argonauts 1987.

Huntley, Kevin - Oakland Raiders 2006-07, Washington Redskins 2008.

Jackson, Pat - Toronto Argonauts 1993-94.

Jackson, Rob - Washington Redskins 2008-14.

Jacox, Kendyl - San Diego Chargers 1998-2002, New Orleans Saints 2003-05.

Johnson, Clyde - Kansas City Chiefs 1997, Chicago Bears 1998. Johnson, Damian - New York Giants 1986-89, New England Patriots 1990.

Johnson, James - Cincinnati Bengals 2008-09, Pittsburgh Steelers 2010. Johnson, Jason - Indianapolis Colts 1997-99. Johnson, Mike - Kansas City Chiefs 2005, Amsterdam Admirals 2006,

Indianapolis Colts 2006 Jolley, Alvin - Akron Pros 1922, Dayton Triangles 1923, Oorang Indians 1923, Buffalo Bisons 1929, Brooklyn Dodgers 1930, Cleveland Indians

Jones, David - Cleveland Browns 1969-71.

Jones, Willie - Houston Oilers 1967, Cincinnati Bengals 1968, 1970-71.

Jordan, Randy - San Diego Chargers 2004.

Jordan, Tony - Phoenix Cardinals 1989-90.

Kazar, Jason - Berlin Thunder 2004.

Kelly, Jeff - Atlanta Falcons 1999-2002; Jacksonville Jaguars 2003, Toronto Argonauts 2006.

Koenning, Vic - Oklahoma Outlaws 1984, Arizona Outlaws 1985-86.

Krysl, Jerry - Cleveland Indians 1927.

Kuhn, Mike - Winnipeg Blue Bombers 1972-73

Lamur, Emmanuel - Cincinnati Bengals 2012-15, Minnesota Vikings 2016. Larson, Lynn - Baltimore Colts 1971, British Columbia Lions 1972. Latimore, Mo - Calgary Stampeders 1972-74, Hamilton Tiger-Cats 1974-75, Saskatchewan Roughriders 1974.

Leber, Ben - San Diego Chargers 2002-05, Minnesota Vikings 2006-10. Leckey, Nick - Arizona Cardinals 2004-07, St. Louis Rams 2008, New Orleans Saints 2010.

LeGault, Leonard - Saskatchewan Roughriders 1957-62.

Lilja, Ryan - Indianapolis Colts 2004-09, Kansas City Chiefs 2010-12. Lloyd, Ricky - Winnipeg Bluebombers 2004.

Lockett, Aaron - San Fransisco 49ers 2003, Ottawa Renegades 2004, British Columbia Lions 2005-06.

Lockett, Kevin - Kansas City Chiefs 1997-2000, Washington Redskins 2001-02, Jacksonville Jaguars 2003.

Lockett, Tyler - Seattle Seahawks 2015-16.

Lucas, Cornelius - Detroit Lions 2014-16.

Lyon, George - New York Giants 1929, Portsmouth Spartans 1930, Chicago Bears 1931, Cleveland Indians 1931, Brooklyn Dodgers 1932, St. Louis Gunners 1934, Brooklyn Tigers 1936.

M

Maddox, George - Green Bay Packers 1935. Madison, L.E. - Chicago Bruisers 1988. Malone, Nigel - Pittsburgh Steelers 2013. Mann, Victor - Kansas City Brigade 2011-12.

Manucci, Dan - Buffalo Bills 1979-80, Toronto Argonauts 1981-82, Arizona Wranglers 1983, Buffalo Bills 1987

Marciniak, Ron - Washington Redskins 1955, Toronto Argonauts 1956. Martin, Matt - Tennessee Titans 2002-04, Tampa Bay Buccaneers 2005. Mastrud, Jeron - Tampa Bay Buccaneers 2010, Miami Dolphins 2011-12, Oakland Raiders 2013, Chicago Bears 2014.

Matan, William - New York Giants 1966.

May, Chad - Minnesota Vikings 1995-96, Arizona Cardinals 1997, Frankfurt Galaxy 1997, Cincinnati Bengals 1998, Arizona Rattlers 1999-2001.

McBride, Derrick - St. Louis Stampede 1996.

McCloud, Jerry - Austin Wranglers 2004, Oklahoma City Yard Dawgz 2005. McDonald, Darnell - Tampa Bay Buccaneers 1999, Detroit Fury 2003, Calgary Stampeders 2004, Montreal Alouettes 2005, New Orleans VooDoo 2007.

McEntyre, Kenny - London Monarchs 1996, St. Louis Rams 1997, Orlando Predators 1998-2006, 2008-12, Kansas City Brigade 2007.

McGee, Harry - Cleveland Bulldogs 1927, Staten Island Stapletons 1929, Newark Tornadoes 1930, Staten Island Stapletons 1932.

McGill, James - Toronto Argonauts 2005.

McGraw, Jon - New York Jets 2002-04, Detroit Lions 2005-06, Kansas City Chiefs 2007-11.

McIntosh, Damion - San Diego Chargers 2000-03, Miami Dolphins 2004-06, Kansas City Chiefs 2007-09.

McKinney, Justin - St. Louis Rams 2008

Meier, Shad - Tennessee Titans 2001-03, New Orleans Saints 2005. Moore, Joshua - Chicago Bears 2010-11, Denver Broncos 2012.

Morgan, Quincy - Cleveland Browns 2001-04, Dallas Cowboys 2004, Pittsburgh Steelers 2005, Denver Broncos 2006-07.

Montgomery, Justin - Rhein Fire 2005.

Montgomery, Mike - San Diego Chargers 1971, Dallas Cowboys 1972-73, Houston Oilers 1974

Morris, Jim Bob - San Antonio Gunslingers 1984-86, Green Bay Packers 1987.

Morrison, Dennis - San Francisco 49ers 1974.

Mueller, Ryan - San Diego Chargers 2015.

Munn, Lyle - Kansas City Cowboys 1925-26, Cleveland Bulldogs 1927, Detroit Wolverines 1928, New York Giants 1929.

Murphy, Frank - Chicago Bears 2000, Tampa Bay Buccaneers 2001, Houston Texans 2003, Tampa Bay Buccaneers 2004-05, Miami Dolphins 2006, Toronto Argonauts 2007.

Nery, Ron - Los Angeles Chargers 1960, San Diego Chargers 1961-62, Denver Broncos 1963, Houston Oilers 1963. Neujahr, Quentin - Los Angeles Raiders 1994, Cleveland Browns 1995,

Baltimore Ravens 1996-97, Jacksonville Jaguars 1998-2000.

Nelson, Jordy - Green Bay Packers 2008-16.

Newman, Terence - Dallas Cowboys 2003-11, Cincinnati Bengals 2012-14, Minnesota Vikings 2015-16. Nichols, Ralph - Hartford Blues 1926.

Oltmanns, Chris - Jacksonville Jaguars 1997. Osborn, Mike - Philadelphia Eagles 1978.

Pearson, Madison - Chicago Bears 1929-34, Chicago Cardinals 1935-36.

Pfeifer, Ralph - Edmonton Eskimos 1958.

Pierce, Ernie - Utah Blaze 2011-12.

Pierce, Terry - Denver Broncos 2003-05, Houston Texans 2006.

Pease, Angelo - Green Bay Packers 2013.

Powell, William - Arizona Cardinals 2012-13, Ottawa REDBLACKS 2015-16. Prather, Rollin - Edmonton Eskimos 1950-54.

Raemer, Norbert - Brooklyn Dodgers 1942.

Randels, Horace - Kansas City Cowboys 1926, Cleveland Bulldogs 1927, Detroit Wolverines 1928.

Randolph, Thomas - New York Giants 1994-97, Cincinnati Bengals 1998, Indianapolis Colts 1999.

Reese, Tank - Kansas City Chiefs 2003, Indianapolis Colts 2004, Colorado Crush 2005.

Rheem, Jamie - Frankfurt Galaxy 2004.

Rheem, Joe - Buffalo Bills 2005.


Roberson, Ell - Montreal Alouettes 2004-05.

Roland, Justin - Philadelphia Eagles 2008, San Francisco 49ers 2009.

Romero, Raymond - Philadelphia Eagles 1951.

Rooks, Tavon - New Orleans Saints 2014, Kansas City Chiefs 2015.

Rothwell, Fred - Detroit Lions 1974.



Running, Mitch - Carolina Panthers 1997, Indianapolis Colts 1998, Winnipeg Blue Bombers 1998, Toronto Argonauts 1999.

Russell, Dougal - Chicago Cardinals 1934-39, Cleveland Rams 1939.

Scobey, Josh - Arizona Cardinals 2002-04, Seattle Seahawks 2005-06, Buffalo Bills 2007.

Scott, Clarence - Cleveland Browns 1971-83.

Searles, Joe - New York Giants 1967.

Sears, R.M. - Kansas City Cowboys 1924. Shaffer, Leland - New York Giants 1935-43, 1945.

Shull, Andrew - Detroit Lions 2004-05.

Simeta, Mike - Atlanta Falcons 1983, Birmingham Stallions 1985, Memphis Showboats 1986

Simoneau, Mark - Atlanta Falcons 2000-02, Philadelphia Eagles 2003-05, New Orleans Saints 2006-10.

Singletary, Reggie - Michigan Panthers 1984, Denver Gold 1985. Smith, J.J. - Kansas City Chiefs 1995-96.

Smith, Mario - Saskatchewan Roughriders 1998-99, Hamilton Tiger-Cats 1998-99, Toronto Phantoms 2001.

Smith, Michael - Kansas City Chiefs 1992, Calgary Stampeders 1994. Snyder, Sean - Phoenix Cardinals 1993, San Diego Chargers 1994. Spani, Gary - Kansas City Chiefs 1978-86.

Sproles, Darren - San Diego Chargers 2005-10, New Orleans Saints 2011-13, Philadelphia Eagles 2014-16.

Stephenson, Milford - San Francisco 49ers 2001.

Stiverson, Boston - Dallas Cowboys 2016.

Strozier, Art - San Diego Chargers 1970-71.

Stucky, John - British Columbia Lions 1970.

Swift, Justin - Houston Texans 2003; Atlanta Falcons 2004.

Switzer, Marvin - Buffalo Bills 1978.

Switzer, Veryl - Green Bay Packers 1954-55, Calgary Stampeders 1958, Montreal Alouettes 1959-61.

Tackwell, Charles - Minneapolis Redjackets 1930, Frankford Yellowjackets 1930-31, Chicago Bears 1931-33, Cincinnati Reds 1933-34. Tannahill, Travis - Cleveland Browns 2013

Taylor, Cecil (Corky) - Los Angeles Rams 1955, 1957.

Terry, James - San Diego Chargers 2004, Calgary Stampeders 2005. Thomas, Daniel - Miami Dolphins 2011-14, 2016, Chicago Bears 2015. Thompson, Bobby - Winnipeg Blue Bombers 1979-83, Hamilton Tiger-Cats

Thompson, Tramaine - Atlanta Falcons 2014.

Togiai, Jerry - Atlanta Falcons 2002.

Tuggle, Justin - Houston Texans 2014-15, Cleveland Browns 2016.

Wade, Dewey - San Francisco 49ers 1956

Walker, Bobby - Rhein Fire 2004.

Walker, James - Ottawa Rough Riders 1980-81, Kansas City Chiefs 1983, Calgary Stampeders 1985-86, Saskatchewan Roughriders 1986.

Waters, Jake - Seattle Seahaws 2015, Hamilton Tiger-Cats 2016. Walker, Reggie - Arizona Cardinals 2009-12, San Diego Chargers 2013-14, Denver Broncos 2015.

Wallace, Taco - Seattle Seahawks 2003-04, 2006, Green Bay Packers 2005. Edmonton Eskimos 2007

Washington, Rashad - New York Jets 2004-07.

Webber, Howard - Kansas City Cowboys 1924-25, Cleveland Bulldogs 1925, Hartford Blues, New York Giants, Kansas City Cowboys 1926, Cleveland Bulldogs 1927, Green Bay Packers 1928, Providence Steamroller 1930, Newark Tornadoes 1930,

Weiner, Bernard - Brooklyn Dodgers 1942.

Weiner, Todd - Seattle Seahawks 1998-2001, Atlanta Falcons 2002-08. Welch, John - Chicago Bruisers 1989.

Whitehair, Cody - Chicago Bears 2016.

Williams, Cedrick - Houston Texans 2005, Calgary Stampeders 2006-07. Williams, George - New Jersey Gladiators 2002, Las Vegas Gladiators 2003, Orlando Predators 2004, New York Dragons 2006.

Williams, Melvin - New Orleans Saints 2003-04, Miami Dolphins 2004, San Francisco 49ers 2004, Washington Redskins 2005, New Orleans VooDoo 2007-08.

Williams, Meshak - Baltimore Ravens 2013, Orlando Predators 2014-15. Wilson, Braden - Kansas City Chiefs 2013.

Wilson, Travis - San Diego Chargers 2004, Pittsburgh Steelers 2005, Nashville Kats 2006, Kansas City Chiefs 2006.

Wiren, Nyle - Tampa Bay Storm 1998-2008.

Yankowski, Ron - St. Louis Cardinals 1971-80. Yniguez, Paul - Birmingham Fire 1990-91.

Young, Ryan - New York Jets 1999-2001, Houston Texans 2002, Dallas Cowboys 2003.

Zickefoose, Charles - Calgary Stampeders 1957-58. Zimmerman, Ty - New Orleans Saints 2014.

NFL, NFL Europe, CFL, USFL and Arena League Active players as of June 27, 2016, in bold.



Year 1937	Name, Pos., NFL Team Maurice Elder, B, Boston		Overall 26	Year 1972	Name, Pos., NFL Team Bill Butler, RB, New Orleans		Overall 111	Year 2003	Name, Pos., NFL Team Terence Newman, CB, Dallas		Overall 5
	Rolla Holland, G, Boston		66		Joe Colquitt, DE, Pittsburgh		159		Terry Pierce, LB, Denver		51
	Paul Fanning, T, Philadelphia	9th	81		Mo Latimore, G, N.Y. Jets	8th	194		Melvin Williams, DE, New Orleans	5th	155
					Steve Beyrle, G, New England		195		Taco Wallace, WR, Seattle	7th	224
1940	Elmer Hackney, B, Philadelphia		102		John Robertson, DB, N.Y. Giants	11th	262				
	Don Crumbaker, E, Philadelphia		142	1072	Diel Ferman WD Dittelement	1046	220	2004	Nick Leckey, C, Arizona		167
	Bill Beezley, T, Philadelphia	ZUTN	193	1973	Rick Fergerson, WR, Pittsburgh Dennis Morrison, QB, San Francisco		336 357		Rashad Washington, DB, New York Jets	/tn	236
1941	Bernie Weiner, T, Brooklyn	11th	98		Dennis Morrison, QD, San Francisco	1401	337	2005	Darren Sproles, RB, San Diego	4th	130
1011	Bornio Homor, 1, Broomyn		50	1974	Henry Childs, TE, Atlanta	5th	109	2000	barron oprotoo, NB, oan blogo		100
1944	Mike Zeleznak, B, Boston	11th	131		Willie Cullars, DE, Philadelphia		167	2006	Jeromey Clary, OL, San Diego	6th	187
	Jack Bortka, B, Chicago Bears	22nd	249		Don Calhoun, RB, Buffalo	10th	249				
					Bill Brittain, C, Philadelphia		271	2007	Yamon Figurs, WR, Baltimore Ravens		74
1945	Earl Haury, T, Brooklyn		100		Fred Rothwell, C, Detroit		325		Thomas Clayton, RB, San Francisco		186
	Jim Ungles, B, Pittsburgh		155		John Wells, G, Detroit		377		Zach Diles, LB, Houston Texans	/th	218
	Mike Vargon, E, Chicago Bears	2181	238		Isaac Jackson, RB, Cincinnati	1510	385	2008	Jordy Nelson, WR, Green Bay	2nd	36
1946	Dale Cowan, T, L.A. Rams	29th	290	1975	Steve Grogan, QB, New England	5th	116	2000	Rob Jackson, DE, Washington		242
20.0	Date contain, 1, 23 a name illinois		200	20.0	John Tuttle, WR, Cincinnati		401				
1948	Rollin Prather, E, Baltimore	18th	115		Lee Chaves, DB, Detroit		406	2009	Josh Freeman, QB, Tampa Bay	1st	17
	Mike Zeleznak, B, N.Y. Yankees	25th	176								
				1976	Ira Gordon, G, Tampa Bay	(expansion)		2010	Joshua Moore, DB, Chicago	5th	141
1950	Rollin Prather, E, Chicago Bears	7th	87	1070	0 0 I.B. K 0:t-	04	Ε0.	0011	Devial Thomas DD Mismi	0-4	co
1052	lask Machulaki E N.V. Cianta	1246		1978	Gary Spani, LB, Kansas City	3ra	58	2011	Daniel Thomas, RB, Miami	2na	68
1953	Jack McShulski, E, N.Y. Giants	1311)	_	1979	Dan Manucci, QB. Buffalo	5th	116	2012	Bryce Brown, RB, Philadelphia	7th	229
1954	Veryl Switzer, B, Green Bay	1st	4	1070	Charlie Green. WR. Baltimore		306	2012	Diyoc Diowii, ND, i ililaacipilla	/ (11	223
1001	Toryr omizor, B, aroon bay		'		Onanio Groom, Wit, Balamoro	1201	000	2013	Arthur Brown, LB, Baltimore	2nd	56
1955	Corky Taylor, B, L.A. Rams	2nd	18	1980	Eddy Whitley, TE, Baltimore	11th	280		Chris Harper, WR, Seattle		123
	Ron Marciniak, G, Washington	7th	79						Braden Wilson, FB, Kansas City	6th	204
	Tom Ebert, E, Cleveland		228	1981	Steve Clark, DT, New England	5th	130				
	Dewey Wade, E, San Francisco	25th	297	1000	5 0 II WD N 0 I	2.1		2014	Tavon Rooks, OL, New Orleans	6th	202
1956	Pan Nany T NV Cianta	7+h	80	1982	Eugene Goodlow, WR, New Orleans	3rd	66	2015	Tyler Lockett, WR, Seattle	3rd	69
1330	Ron Nery, T, NY Giants Jim Furey, C, Cleveland		156	1986	Barton Hundley, DB, Chicago Bears	10th	277	2010	Randall Evans, DB, Philadelphia		196
	Jim Rusher, E, Baltimore		342	1300	Tim Stone, T, Cincinnati		289		nandan Erano, 25, i madoipmanii		100
	-, -, -, -, -, -, -, -, -, -, -, -, -, -							2016	Cody Whitehair, OL, Chicago	2nd	56
1958	Ralph Pfeifer, B, Detroit	7th	82	1988	Tony Jordan, RB, Phoenix	5th	132	0.0-4	abina Dunasti		
	John Keelan, T, Chicago Cardinals		97					Reas	shirt Draft		
	Gene Keady, B, Pittsburgh		222	1990	Maurice Henry, LB, Detroit	6th	147		DOLTO IN FIRST 400 D	101/0	
	Ted Stahura, T, San Francisco	30th	358	1000	Daniel Corre CD Trees Day	F4L	110		<u>wildcats in first 100 p</u>		
1959	John Stolte, T, Philadelphia	20th	339	1992	Rogerick Green, CB, Tampa Bay Russ Campbell, TE, Pittsburgh		118 179	Year	Name, Pos., NFL Team	Rd	Pick
1333	John Stoite, 1, 1 illiaueipilia	2301	333		Elijah Alexander, LB, Tampa Bay		254	1954	Veryl Switzer, B, Green Bay		4
1960	John Littlejohn, B, Green Bay (NFL)	16th	185		Enjan / novandor, 25, rampa 5aj		201	2003 1971	Terence Newman, CB, Dallas Clarence Scott, DB, Cleveland		5 14
	John Littlejohn, HB, Buffalo (AFL)		_	1994	Thomas Randolph, CB, NY Giants	2nd	47	2009	Josh Freeman, QB, Tampa Bay		17
	Joe Vader, E, Dallas Texans (AFL)		_		Andre Coleman, WR, San Diego	3rd	70	1955	Corky Taylor, B, Los Angeles Rams		18
								1937	Maurice Elder, B, Boston		26
1961	Dale Evans, B, St. Louis (NFL)		78	1995	Barrett Brooks, OT, Philadelphia		58	1997	Chris Canty, CB, New England		29
	Dale Evans, HB, Denver (AFL) Cedric Price, E, Dallas Texans (AFL)		_		Chad May, QB, Minnesota	4tn	111	2001	Quincy Morgan, WR, Cleveland		33
	Ocuric i fice, E, Dallas Texalis (Al E)		_	1996	Percell Gaskins, LB, St. Louis	Δth	105	2000	Darren Howard, DE, New Orleans		33
1963	Willis Crenshaw, B, St. Louis	9th	114	1000	1 010011 ddollario, ED, Ot. Eddio		100	2008 1994	Jordy Nelson, WR, Green Bay Thomas Randolph, CB, New York Giants		36 47
				1997	Chris Canty, CB, New England	1st	29	1997	Kevin Lockett, WR, Kansas City		47
1964	Joe Provenzano, T, Detroit	17th	229		Kevin Lockett, WR, Kansas City	2nd	47	1998	Todd Weiner, OT, Seattle		47
								2003	Terry Pierce, LB, Denver		51
1965	Ron Barlow, FB, NY Jets (AFL)			1998	Todd Weiner, OT, Seattle	2nd	47	2016	Cody Whitehair, OL, Chicago		56
	Doug Dusenbury, K, Pittsburgh Ron Barlow, T, Dallas		214 271	1999	Martin Gramatica, PK, Tampa Bay	2rd	80	2013	Arthur Brown, LB, Baltimore		56
	Non Barlow, 1, Ballas	2011	2/1	1000	Jeff Kelly, LB, Atlanta		198	1971	Lynn Dickey, QB, Houston		56
1966	Bill Matan, E, NY Giants (NFL)	8th	118		Ryan Young, OT, New York Jets		223	2002 1995	Jon McGraw, FS, New York Jets Barrett Brooks, OT, Philadelphia		57 58
	Bill Matan, DE, Miami (AFL)	9th	_		Michael Bishop, QB, New England	7th	227	1978	Gary Spani, LB, Kansas City		58
	Willie Jones, DE, St. Louis	18th	271		Justin Swift, TE, Denver		238	1971	Mike Montgomery, RB, San Diego		65
4000	D	100	101		Darnell McDonald, WR, Tampa Bay	7th	240	1937	Rolla Holland, G, Boston	7th	66
1968	Danny Lankas, LB, St. Louis	16th	421	2000	Darron Howard DE May Odeans	ار م	22	1982	Eugene Goodlow, WR, New Orleans		66
1969	Cornelius Davis, RB, Minnesota	E+h	121	2000	Darren Howard, DE, New Orleans Mark Simoneau, LB, Atlanta		33 67	2000	Mark Simoneau, LB, Atlanta		67
1303	Larry Brown, RB, Washington		191		Damion McIntosh, OL, San Diego		83	2011	Daniel Thomas, RB, Miami		68
	Dave Jones, FL, Cleveland		280		Lamar Chapman, DB, Cleveland		146	2015 1993	Tyler Lockett, WR, Seattle Andre Coleman, WR, San Diego		69 70
	Bob Coble, P, Chicago Bears		378		Frank Murphy, RB, Chicago		170	2002	Ben Leber, LB, San Diego		70 71
					•			2006	Yamon Figurs, WR, Baltimore		74
1970	Lynn Larson, T, Chicago Bears		79	2001	Quincy Morgan, WR, Cleveland		33	1970	Lynn Larson, T, Chicago Bears		79
	Manuel Barrera, LB, Pittsburgh		131		Shad Meier, TE, Tennessee		90	1955	Ron Marciniak, G, Washington		79
	Mack Herron, RB, Atlanta		143 190		Monty Beisel, DE, Kansas City		107	1999	Martin Gramatica, PK, Tampa Bay		80
	Ira Gordon, T, Philadelphia Charles Collins, WR, St. Louis		190 292		Mario Fatafehi, DT, Arizona Jarrod Cooper, DB, Carolina		133 143	1956	Ron Nery, T, New York Giants		80
	Randy Ross, LB, Kansas City		413		Jerametrius Butler, DB, St. Louis		145	1937	Paul Fanning, T, Philadelphia		81
	-, -, -, -, -, -, -, -, -, -, -, -, -, -	001						1958 2000	Ralph Pfeifer, B, Detroit Damion McIntosh, OL, San Diego		82 83
1971	Clarence Scott, DB, Cleveland		14	2002	Jon McGraw, FS, New York Jets		57	1950	Rollin Prather, E, Chicago Bears		87
	Lynn Dickey, QB, Houston		56		Ben Leber, LB, San Diego		71	2001	Shad Meier, TE, Tennessee		90
	Mike Montgomery, RB, San Diego	3rd	65		DeMarcus Faggins, CB, Houston	6th	173	1958	John Keelan, T, Chicago Cardinals	9th	97
	Daniel Chatamatal, T.O. F. 1	5.0	114		Inch Contain DD A 1	011	105				
	Dean Shaternick, T, San Francisco		114		Josh Scobey, RB, Arizona		185	1941	Bernie Weiner, T, Brooklyn	11th	98
	Dean Shaternick, T, San Francisco Ron Dickerson, DB, Miami Russell Harrison, RB, L.A. Rams	7th	114 178 331		Josh Scobey, RB, Arizona Aaron Lockett, WR, Tampa Bay Rock Cartwright, FB, Washington	7th	185 254 257			11th	98 100

A		Bartley, Derrill 1946	НВ	Brinery, Earl B. 1914	Т	Casey, Brian 2002-03-04	TF
Abana, Chidubamu 2007, 2009	DE	Bascom, George S. 1945		Brion, C.W. 1925-26	G	Cashman, Gerald 1951-52-53	НВ
Abramowitz, Alan 1984	DT	Bassetti, Eugene L. 1959 Bastian. Bob 1977		Brite, Jared 2000-01-02-03		Castille, Dwayne 1984-85-86 Castillo, Victor C. 1965-66	
Acker, Delton W. 1971-72		Batdorf, Harold G. 1973		Brittain, Billy A. 1971-72-73 Britz, Travis 2012-13-14-15		Cataldo, Nunzio A. 1958	
Acker, John L. 1968-69-70 Adams, Carlos 1982-83		Bates, Harry P. 1907-08-09-10	QB	Brock, James 1937-38-39	НВ	Cave, Russell 1905-06	
Adams, Corey 2007-08-09-10	LS	Bates, L. 1909 Bates, Roman 1979-80		Brodman, Wayne E. 1970 Brokenicky, Cole 2007		Cave, W.B. 1907 Chambliss, Dave 1974-75-76	DT
Adams, Kendall 2015 Adams, Troy 1985		Batten, Clifford 1943		Brookover, Paul E. 1930		Chambliss, Gordon A. 1972-73-74	
Addeo, Anthony G. 1954-55-56		Bauman, K.C. 1927-28-29		Brooks, Barrett 1991-92-93-94		Chandler, Gary 2007-08	
Agnew, Merrill 1912-13-14	QB/HB	Bayer, Henry B. 1914-15-16 Baziel, Dewayne 1986-87		Brooks, David 1988 Brouhard, Leo P. 1969-70-71		Chandler, John A. 1980-82-83 Chandler, Vic 1974-75-76	
Akin, Delmar 1896 Albacker, Carl 1952	OB	Beach, Ira 1901		Brown, Antonio J. (Toney) 1982		Channell, Glen L. 1949-50	
Alesana, Alesana 2007-08	0L	Bean, Geo. F. 1901	DD	Brown, Arthur 2011-12		Chapin, Christopher H. 1971	
Alexander, David L. 1965-66		Beard, Adrian 1998-99 Beasley, Jonathan 1996-97-99-2000		Brown, Carl J. 1961-62-64 Brown, Chris 2013		Chapman, Allan 2011-12 Chapman, Lamar 1996-97-98-99	
Alexander, Donald R. 1969-70-71 Alexander, Elijah, 1988-89-90-91		Becker, Robert H. 1961-63-64	G	Brown, Clark 1986		Charles, Marlon 1996-97-98	RB
Alexander, H.E. 1915		Bedore, Jordan 2005-06-07-08		Brown, David J. 1971-72-73		Chase, L.E. 1901	DD.
Alexander, Heath 2008		Beeler, Don 1934-36-37 Beezley, Bill 1937-38-39		Brown, Ed 2013 Brown, Ernest Lane 1950-51-52		Chaves, Leslie S. 1973 Cheatham, Ray 2006-07-08	
Allen, David 1997-98-99-2000 Allen, Dennis 1982-83		Beffa, Robert N. 1964-65	C	Brown, Gordon 1994-95	CB	Cherry, John 1975-76-77	0L
Allen, Martin W. 1966-67	E	Beisel, Monty 1997-98-99-2000		Brown, H.L. 1921	НВ	Cherry, Josh 2007-08-09-10	
Allen, Richard D. 1955		Bennett, Aaron 2014-15 Bennett, Monte 1977-78-79-80		Brown, I.E. 1904-05-06-07 Brown, Ira 1905-06-07		Cheves, David 1974 Childs, Eric 2006-07-08-09	
Allison, Jeff 1988Alphin, Gerald 1983-84-85		Benoit, Eric 2008-09	0L	Brown, John 1922		Childs, Henry 1971-72-73	TE
Alstatt, Brett 2005-07-08	TE	Bentley, Arthur 1910		Brown, Lamark 2007-08-09		Childs, Jarell 2009-10-11-12 Christensen, John L. 1963-64	
Alsup, Carlos 2002, 2005-06		Bentley, Hal 1981 Benton, Gerald 1991-92		Brown, Lawrence 1967-68 Brown, L.J. 1978-79-80		Christensen, John L. 1963-64 Christenson, Dennis 1976	
Altobello, Steve 1999-2000 Anders. Donnie 2003. 2005-06		Benton, Kerry 1979-80		Brown, Pete 1980-82		Christian, Robert V. 1906-07-08-10	
Anderson, Andre 1994, 96		Berard, Josh 2009-10		Brown, Prizell 2009-10		Christiansen, Galen 1947-49	
Anderson, C. 1900	01	Berger, Zeno 1941 Bergstrom, Reed 2014-15		Brown, Ron 1994 Brown, Terry D. 1971-72-73		Christlieb, Craig 1985-86 Christopolus, Thomas 1947	
Anderson, Don 1987 Anderson, Gary 1979-80		Bernard, Lawrence 1914		Brown, Tony 1976-77-78	FB	Churchill, Ralph 1933-34-35	E
Anderson, John L. 1966		Bernbeck, Thane 1999-2000		Brown, Travis 1999-2000-01-02	P/K	Claassen, Warren 1990-91-92-93	
Anderson, Joseph M. 1924-27		Berry, Jermaine 2003-04 Berry, Joel H. 1949	DL	Brown, William E. 1922 Bruhin, Michael J. 1967-68	NR	Clabaugh, Oscar 1950-51 Clair, Ronald K. 1952-53	
Anderson, Kenneth 1984 Anderson, Larry R. 1964-65		Berry, Robert J. 1942-46-47	G	Brumley, Keith 1972-73		Clarington, Charles 1970-72-73	
Anderson, Marvin 1952		Bertrand, Robert 1951		Bryan, Harold L. 1946-47-48		Clark, Blaine 2003-04	
Anderson, W.M. 1897		Bessert, Bob 1983-84-85-86 Best, Greg L. 1978-80-81-82		Bryan, Lewis J. 1921 Bryant, Henry 2001-02		Clark, Brandon 1998-2000-01 Clark, Davis 2015	
Anding, Larry C. 1970-71		Best, Keith A. 1969-70-71		Bryant, Marquel 2012-13-14-15		Clark, John Allen 1916-17	DE
Andrews, John 1974-75-76 Archer, Brandon 2003-04-05-06		Beyrle, Steve J. 1969-70-71		Bryant, Theopilis 1973-74-75-76		Clark, Lorne 2004	TE
Argo, Matt 1991	Р	Biggs, J. 1901 Birdsey, Donald 1977-78-79-80	D	Buchan, D. 1909 Buchanan, Tim 1978-79	DD	Clark, S.P. 1907 Clark, Steve 1978-79-80	DΤ
Armstrong, Richard 1934		Bishop, Michael 1997-98		Buhl, Josh 2000-01-02-03		Clarke, C.H. 1901	וע
Arreguin, Max M. 1968-69-70 Art, Oren 1943	QB/N	Black, Darryl 1977-78-79-80	FL	Bulman, Andrew 2002, 2004	DT	Clarke, John A. 1916-17	
Ash, Will 2013-14-15	0L	Black, Keith 1997-98		Burch, Steve 2005		Clary, Jeromey 2002-03-04-05	
Ashbrook, W.H. 1897		Blackbourne, Doug 1987-88 Blackwell, Denby L. 1962-63-64		Burkholder, Arthur L. 1911-12-13 Burks, Dralinn 2001-02		Clary, William J. 1944 Clawson, Kyle W. 1982-83-84	
Ast, David 1983-84-85 Atkins, Dana Mac 1944-47-48-49		Blackwell, Reggie 1989-90-91-92		Burnett, Everett 1997-98	WR	Clay, Keith 1979	CB
Atterberry, DeDe 1979		Blades, Eric 1986-87		Burns, Morgan 2012-13-14-15		Claybon, Chris 1998-99-2000	
Aubuchon, Martin W. 1963-65		Blaine, Dan 1931-32-33 Blake, Cool 1905-07		Burns, Oran 1934-36 Burris, Lynn E. 1949-50		Clayton, Eric 1990, 1991, 1993 Clayton, Thomas 2004-05-06	
Aufner, Clyde 2008-09-10-11 Auker, Elden L. 1929-30-31		Blanchard, Joseph E. 1947-48-49		Burtin, Hartzell 1918-19-20-21		Cleland, R.E. 1919-20-21	
Austin, Lon D. 1966-67-68		Blanke, Jack 1937-38	QB	Burton, Deante 2013-14-15		Clelland, G. Lynn 1913	RB
Austin, Mark 1987-88	WR	Blaylock, Ronald D. 1959-60 Bletscher, Rudolph 1955-56		Burton, Zac 2000 Bush, Rick 1995		Clements, Joe Bob 1995-96-97-98 Clements, Verne 1922	
Avery, H.P. 1896-98 Axline, A.A. 1920-22-23	HB/P	Bliss, Charles D. 1949		Bush, Mike 1996	DE	Clerihan, Patrick J. 1973-74	T
Aye, J.M. 1917C	ПD/Г	Bogina, August 1944-45		Bushby, Tom B. 1931-32-33		Cleveland, Howard W. 1935-36-37	
Ayers, Leo 1934-35-36	QB/P	Bogue, Doug A. 1980-82-83 Bogue, Gary 1975-76		Bussey, Malcom 1976-77 Butcher, Archie W. 1923-24		Clifford, Kerry F. 1955-56 Cliggett, Don 1984-85	
В		Bogue, J.A. 1917-18-19		Butler, Jerametrius 1998-99-2000		Cline, Steve 2005-06-07	
Bachamp, Cole 2010-11	WR	Bogue, Richard J. 1946-47-49-50		Butler, John 1990-91-92-93	DE	Clinkscales, Terrell 2014	DL
Bagshaw, Craig 1989		Bokenkroger, William 1928 Bolick, Mark P. 1965		Butler, Matt 2002-03-04-05 Butler, Ray 1977-78		Clowers, Richard 1944 Cobb, Chris 1988-89-90	
Bailey, Arthur 1974 Bailey, Eric R. 1982-83-84		Bonds, Rondell 1988		Butler, Troy 2009-10	DB	Coble, Robert J. 1966-67-68	
Bailey, Gregory F. 1970		Bonugli, Joseph 2012-14		Butler, William E. 1969-70-71	НВ	Cochrane, Owen L. 1924-25-26	
Baird, C.O. 1898		Boone, Joe 1989-90-91 Borota, Milan J. 1965-66-67		Byers, Henry 1914 Byers, Tom 1990-91-92-93	FQ.	Cochrun, Benny K. 1960-61-62 Coffman, Carson 2007-08-09-10	
Baird, H.E. 1915 Balderston, Robert E. 1951-53	G FR	Borre, LeRoy B. 1963		,,	13	Coffman, Paul 1975-76-77	
Balducci, Richard K. 1965-66-67		Bortka, John 1941-42		C		Cokeley, Will H. 1980-82	LB
Baldwin, Bryan 2004-05-06-07		Boss, Matt 2005 Boswell, Craig 2008		Cafferty, Danny M. 1971Cage, Marcellous 2005	DB RR	Cole, (Bud) Roy Everett 1948-49 Cole, Tim 1979-80	IR
Balkcom, Brandon 2006-07-08 Ballard, Charles R. 1962-65	DT	Bowen, Ronald L. 1967-68		Cain, Osmond 1965-66-67		Coleman, Andre 1990-91-92-93	
Ballard, J.W. 1923-24-25	Т	Bowlby, R. 1908		Cairl, John F. 1963-64-65		Coleman, Ernie 1980-81	
Bamberger, Chris 2007-08		Bowling, Chuck 1978-79 Bowman, David 1988		Calhoun, Donald C. 1971-72-73 Calvin, Daniel 2008-09		Coleman, Jonathan 2012 Coleman, Toney 2005	
Bandy, Alva 1945 Banks, Brandon 2008-09		Bowman, Phillip B. 1943		Campbell, Bryan 1993		Coleman, Valentino 2013-14	
Banks, Oree V. 1958		Boyd, Javonta 2011-12		Campbell, Donnie E. 1982-83-84		Colley, A.R. 1904	
Barber, Adrian 1983		Boyd, Richard 1989-90 Boyd, Richard D. 1957-58		Campbell, Ian 2005-06-07-08 Campbell, Russ 1988-89-90-91		Collins, 1899 Collins, Charles 1968-69	WR
Barger, Phillip G. 1961 Barlow, Ronald L. 1963-64		Boydston, Brent 2000	0L	Cantele, Anthony 2010-11-12		Collins, Richard V. 1943	
Barnes Reniamin F 1914		Bradford, Emmett 1987-88		Cantele, Jack 2013-14-15		Collins, Scott 1994-95	
Barnes, J. Bert 1914-15-16	НВ	Brager, Ajahne 2014-15 Brame, Da'Von 1999-2000		Canty, Chris 1994-95-96 Carbone, Ronald E. 1959-60		Colquitt, Joe H. 1969-70-71 Colston, Tim 1992-93-94-95	
Barnes, Thomas K. 1966 Barnett, Dante 2012-13-14-15		Branch, Clarence 1947	E	Cardarelli, Augustus C. 1934-35	G	Compton, Steve 1986	DB
Barnett, R.J. 1898		Brandley, C.A. 1922	НВ	Carlson, John W. 1955-56-57	G	Condit, Gerald L. 1962-63-64	НВ
Barnett, Thomas 1998-99-2000-02	T	Brandt, Joseph R. 1971-72 Brandt, Robert G. 1973-74		Carney, Chris 2006-07-08-09 Carrier, Alax 2001-02		Condit, Lawrence E. 1962-63-64 Conley, David 1995-96-98	
Barnhart, Frank 1939-40-41 Barr, Kenneth 1950-51-52	F	Branson, Carl E. 1965	T	Carrington, William C. 1954-55-56	E	Conley, John F. 1946-47-48	C
Barre, H.J. 1928	C	Branson, Richard L. 1962-63-64		Carter, Dyshod 1997-98-99-2000		Converse, Dalton 2013-14-15	
Barrera, Manuel T. 1968-69		Breen, Emmett 1931-32 Brettschneider, Thomas 1959-60-62		Carter, George 1951 Cartwright, Rock 2000-01		Converse, Verne 1946-47-48 Conwell, Herman H. 1906	I
Barry, Brogan 2015 Barry, Ron 2004		Bridges, William A. 1969	K	Carson, Alton 1974-75	DT	Conwell, Kenneth 1935	
Barta, Brooks 1989-90-91-92		Briggs, Robert A. 1937-38 Briney, Nick 2012		Carver, James M. 1968-69-70 Case, Glenn I. 1937-38		Cook, Jerry L. 1963-64-65 Cook, Kody 2014-15	
		DITHEY, INION 2012	LD	oase, aleilli i. 1337-30	UL	000h, Nuuy 2014-1J	

		Dickerson, Ronald L. 1968-69-70	НВ	Evans, H. 1904		Gaskins, Percell 1993-94-95	LB
Cooley, A. Ralph 1904-05-10	G	Dickerson, W.E. 1971		Evans, Jay Dale 1958-59-60		Gatz, Ike F. 1917-18-19-20	T
Cooper, James K. 1961-63		Dickey, Clifford Lynn 1968-69-70		Evans, Jerome 1996-97		Geary, Will 2014-15	
Cooper, Jarrod 1997-98-99-2000		Dickey, Darrell Ray 1979-80-81-82		Evans, Justin 2005		Gehlbach, Walter R. 1948-49-50	
Cooper, John 2003		Diehl, Ross 2006-07 Diles, Zach 2005-06		Evans, T. Marion 1927-28-29 Evans, Randall 2011-12-13-14		Gentry, Austin P. 1951-52-53 George, Chester A. 1958	
Cooper, William 2012-13		Dillon, Tom 1987-88		Evans, Randan 2011-12-13-14		George, Tearrius 2004-05	
Coppenbarger, Ronnie 1970-71-72		Dimel, Dana 1985-86		Everley, Eric 1999-2000-02		Gerla, Rick 2002	
Copping, Farley D. 1898		Dimel, Winston 2015		Evridge, Allan 2005		Gibson, Oscar J. 1968-69-70	
Corbin, Richard W. 1955-56-57	QB	Dimmitt, H.A. 1928		0,		Gill, Howard Eugene 1948-50	
Cordelli, Anthony M. (Tito) 1954-56		Dirk, Duane 1976-77-79		F		Gilles, Fred N. 1899-1900	
Corrigan, Lawrence T. 1961-62-63		Divilbiss, Dan 2000		Faerber, Tom 1978-79		Gingery, Howard L. 1916-19	
Corrigan, Richard E. 1959-60-61		Dodrill, J.M. 1915-16		Faggins, DeMarcus 2000-01	CB	Gingery, J.B. 1907-08-09	
Cottle, Charles F. 1963-64-65		Doerr, Ryan 2009-10-11-12		Fagler, Paul 1937-38		Ginther, Jim 1978-79	
Cotton, Brent 1985-86-87		Dold, Logan 2008-09-10-11		Fair, Eugene 1939-40		Givens, Hoyt 1950	
Couch, James 1974-76 Couchman, Colborn 2013-14-15		Doll, Raymond 1931-33 Donaldson, Amos R. 1978-79-80-82		Fairbank, Paul E. 1930-31 Fairman, Charles 1938-40		Glatz, Gary F. 1970-71-72 Glaze, Raymond C. 1955-56-57	
Cowan, Dale 1943-44-45-46		Doolen, Arthur H. 1922-24		Fairman, H. 1917		Gleue, David 1990-91	
Cowan, Jered 2003		Dorsey, Floyd 1974-75-76-77		Falk, Max C. 1958-59		Godfrey, Gary L. 1968	
Cowell, E.R. 1919-20		Dotson, Lin 1996		Fanning, Paul K. 1934-35-36		Godinet, Randall 1985	
Cowell, Warren C. 1919-20-21		Doty, Jon 2002-03-04		Fanshier, Robert 1942-46-47		Godinet, Taylor 2014	
Cowings, Todd 1986-87		Douglas, Ethan 2012		Faraimo, losefatu 1981-82		Goerger, John M. 1970-71-72	
Cox, Clayton 2007		Douglas, James M. 1925-26-27		Farinella, Charles 1952	T	Goerke, D.A. 1920	
Cox, Kerwin 1975-76		Douglass, Robert 1936		Fatafehi, Mario 1999-2000		Goff, John H. 1948-49-50	
Cox, Michael 1980-81-82		Dowell, Russell T. 1960-61-62		Faubion, Hiram Henry 1949-50-51		Goforth, John 1944	
Coxen, Harry H. 1912-14		Dowling, Laton 2011-12-13-14		Faubion, J. William 1943-44		Goldner, Dan 1986-87	
Crandell, Paul H. 1953		Draper, Brent 2008		Faubus, C.L. 1970		Gonzalez, Daniel 2006-07	
Crawford, Charles G. 1981-82-83-85 Crawford, John 1988-89		Draper, Terry M. 1968-69-70		Faulkner, Chad 1986-87-88-89 Faunce, Troy 1985-86		Gonzalez, Tony 1990-91 Goode, Rob 1985-86-87-88	
Crawford, John C. 1936-37		Dresser, Henry D. 1913 Drew, John A. 1961		Faustin, Vlad 2006-07-08		Gooden, Eric 1998	
Creed, Lloyd Michael 1969-70-71		Drinkgern, Kaleb 2008, 2011		Feather, Elwin E. 1924-25-26		Goodnow, Mike 1999	
Crenshaw, Willis C. 1960-62-63		Drouillard, Jeff 1986		Felder, Antonio 2008-09-10		Goodpasture, Donald T. 1959-61-62	
Creswell, David M. 1971		Drown, James 1944	G	Feldman, Joe 1988		Goolsby, Brian 1995-96-97-98	FB
Creviston, Elmer G. 1949-50-52	FB	Dubois, Norman P. 1969-70-71	DE	Felps, Clemens I. 1911-12	C	Gordon, Joe 1993-94-95-96	CB
Crews, Gabe 2007-08	DT	Duckers, John W. 1969-70	WR	Fergerson, Rick B. 1970-72		Gordon, Ira C. 1968-69	T
Crews, Tyrone 1976-77-78-79	LB	Dudley, Bernard C. 1951-52-53-54		Ferguson, Clayton Jr. 1971-72		Gosch, Neil 1999-2000-01	
Crim, George 1946		Dukelow, James D. 1968-69-70		Ferguson, Thomas 2009-10-11-12		Gowdy, Kenneth K. 1951-52-53	C
Crist, Gwinn 1943		Dulan, Antoine 1988-89		Fields, Roman 2012		Gowing, Tommy L. 1955	
Cromleigh, James 1976-77		Duncan, James M. 1966-67		Figurs, Yamon 2004-05-06		Goyne, Richard M. 1965-66-67	
Cronkite, Henry O. 1929-30-31 Crosby, William E. 1973		Duncan, Lawrence 1940-41-42		File, Lee 2003		Gragg, Dennis L. 1973-74	
Crosby, William E. 1973 Croyle, George S. 1907-08-09-10		Duncan, Roosevelt 1976-77-78-79 Dunlap, C.E. 1926		Finan, T.J. 2005 Finau, Alauna 2012-13		Graham, Ralph M. 1931-32-33 Gramatica, Martin 1994-95-97-98	
Crumbaker, Don 1937-38-39		Dunn, Marc 2001-02		Finfrock, John R. 1960		Graves, Roy R. 1906	N
Cuba, Jayson 2008		Dunnigan, James 2001-02		Finley, John L. 1948		Gray, Rickey E. 1973-74-75	DT
Cullars, Willie 1972-73		Durant, Edwin Irwin 1899		Finney, B.J. 2011-12-13-14	0L	Gray, Ty 1988	
Culver, Chuck 1991-92		Dusenbury, Douglas K. 1962-63-64	НВ	Fiser, Doug 1984		Grechus, James W. 1963-64-65	
Cummins, Randall 1998-99-2000	C	Duwe, Kent 1939-40-41	FB	Fiser, Lud 1929-30	НВ	Green, Charlie 1976-77-78	
Cunningham, J.C. 1901-04		Dvorak, Rockey 1985-86	T	Fisher, Parrish 2005		Green, Mack 1977-78	TB
Cunningham, James 1972		-		Fisher, William 1977-78		Green, Mont 1904	
Cunningham, Sol Whitney 1904-07		E		Fitzgerald, Jeffrey 2009		Green, Rogerick 1988-89-90-91	
Curry, Brian 1985		Eagle, Ray 1994-95		Fitzgerald, L.D. 1954		Green, Travis 2014	
Curry, Robert 1947 Cusic. W.D. 1912-13		Easterwood, Robert 1986-87-88 Eaton, Stephan L. 1971-72		Fleck, Theodore 1925-26-27 Fleming, Jack K. 1935-36		Greene, Kelly 1991-92-93-94 Greenwood, Ross 1993-94-95-96	
GUSIC, W.D. 1912-13	UL	Ebert, Thomas E. 1951-54		Fleming, Jack K. 1935-36Fleming, Shawn 1988-89		Gregory, Grant 2009	
D		Eby, Andy 1999-2000-01		Flenthorpe, Don 1933-34-35	DI	Greve, William B. 1965-66-67	
Dabney, Sean 1990-91, 1993	DT	Echols, Quintin 2003-04-05-06		Fogle, DeShawn 1993-94-95-96		Griffing, O. Dean 1933-34	
Dageforde, Greg L. 1982-83		Eckardt, Kenneth A. 1966-67-68		Foketi, Manase 2010		Griffith, Ekwensi 1989-90-91-92	
Dahnke, Robert E. 1952-53-54	QB	Edmonds, Scott 2003-04-05	DE	Foote, Mitch 1980	LB	Griffith, Tony 2005	DB
Daily, Kip 2012-13	DB	Edwards, Albert R. 1925-26-27	E	Forbes, Blair C. 1933	G	Grimes, James Theodore 1945-47	FB
Dalton, Lloyd H. 1931-32		Edwards, E.J. 1909	HR	Foret Dort 1004		Crocon Ctouon I 1072 72 74	
				Forst, Dart 1994		Grogan, Steven J. 1972-73-74	
Damiani, Richard 1951	G	Edwards, Jim B. 1934-35	FB	Fowler, George G. 1981-84-85	DT	Gronkowski, Glenn 2013-14-15	FB
Damon, David 1995	G LB	Edwards, Jim B. 1934-35 Edwards, L.T. 1974-75	FB TB	Fowler, George G. 1981-84-85		Gronkowski, Glenn 2013-14-15 Grosdidier, Jarrett 1994-95-96-97	FB TE
Damon, David 1995 Danieley, Edward L. 1963-64-65	G LB QB/FB	Edwards, Jim B. 1934-35 Edwards, L.T. 1974-75 Edwards, Leon 1992-93-94	FB TB	Fowler, George G. 1981-84-85 Fox, Phil 1896 Frankenhoff, C.A. 1917		Gronkowski, Glenn 2013-14-15 Grosdidier, Jarrett 1994-95-96-97 Grosse, Ben E. 1956-57-58	FB TE HB
Damon, David 1995 Danieley, Edward L. 1963-64-65 Daniels, Robert M. 1981-82-83-84	G LB QB/FB LB	Edwards, Jim B. 1934-35 Edwards, L.T. 1974-75 Edwards, Leon 1992-93-94 Edwards, Lewis Sidney 1899	FB TB	Fowler, George G. 1981-84-85 Fox, Phil 1896 Frankenhoff, C.A. 1917 Franks, 1899	T	Gronkowski, Glenn 2013-14-15 Grosdidier, Jarrett 1994-95-96-97 Grosse, Ben E. 1956-57-58 Grush, Doug 1990-91	FB TE HB T
Damon, David 1995 Danieley, Edward L. 1963-64-65 Daniels, Robert M. 1981-82-83-84 Daniels, William 1928-29-30	GQB/FBLBLB	Edwards, Jim B. 1934-35 Edwards, L.T. 1974-75 Edwards, Leon 1992-93-94 Edwards, Lewis Sidney 1899 Ehret, Delbert 1948	FB TB RB	Fowler, George G. 1981-84-85 Fox, Phil 1896 Frankenhoff, C.A. 1917	T	Gronkowski, Glenn 2013-14-15 Grosdidier, Jarrett 1994-95-96-97 Grosse, Ben E. 1956-57-58	FBTEHBT
Damon, David 1995 Danieley, Edward L. 1963-64-65 Daniels, Robert M. 1981-82-83-84		Edwards, Jim B. 1934-35 Edwards, L.T. 1974-75 Edwards, Leon 1992-93-94 Edwards, Lewis Sdiney 1899 Ehret, Delbert 1948 Ehrlick, Al 1926 Ehrsam, A.W. 1897	FB TB RB	Fowler, George G. 1981-84-85	T T LB E	Gronkowski, Glenn 2013-14-15 Grosdidier, Jarrett 1994-95-6-97. Grosse, Ben E. 1956-57-58. Grush, Doug 1990-91. Guice, Gracen 1975. Guidry, Raphael 2008-09-10-11.	FBHBTSS
Damon, David 1995		Edwards, Jim B. 1934-35 Edwards, LT. 1974-75 Edwards, Leon 1992-93-94 Edwards, Lewis Sidney 1899 Ehret, Delbert 1948 Ehrlick, Al 1926 Ehrsam, A.W. 1897 Eisenhauer, Terry 1983	FBRBE	Fowler, George G. 1981-84-85	TLBE	Gronkowski, Glenn 2013-14-15 Grosdidier, Jarrett 1994-95-96-97 Grosse, Ben E. 1956-57-58 Grush, Doug 1990-91 Guice, Gracen 1975 Guidry, Raphael 2008-09-10-11.	FBHBTSS
Damon, David 1995 Danieley, Edward L. 1963-64-65 Daniels, Robert M. 1981-82-83-84 Daniels, William 1928-29-30 Dansel, Jonathan 2003 Darland, Kirk 1974-75-76 Darnell, Lawrence A. 1933 Darter, Don A. 1959		Edwards, Jim B. 1934-35 Edwards, L.T. 1974-75. Edwards, Leon 1992-93-94 Edwards, Lewis Sidney 1899 Ehret, Delbert 1948 Ehrlick, Al 1926. Ehrsam, A.W. 1897 Eisenhauer, Terry 1983. Ekeler, Mike 1991-92-93-94		Fowler, George G. 1981-84-85	TLBEDL	Gronkowski, Glenn 2013-14-15. Grosdidier, Jarrett 1994-95-96-97. Grosse, Ben E. 1956-57-58. Grush, Doug 1990-91. Guice, Gracen 1975. Guidry, Raphael 2008-09-10-11. Gump, Robert H. 1930. Gwinn, Francis 1942.	FB TE HB TE SS DL RB
Damon, David 1995. Danieley, Edward L. 1963-64-65. Daniels, Robert M. 1981-82-83-84. Daniels, William 1928-29-30. Dansel, Jonathan 2003. Darland, Kirk 1974-75-76. Darnell, Lawrence A. 1933 Darter, Don A. 1959. Davenport, Clinton 1977.		Edwards, Jim B. 1934-35	FBTBEEEEEE	Fowler, George G. 1981-84-85	TLBEDLT	Gronkowski, Glenn 2013-14-15. Grosdidier, Jarrett 1994-95-96-97. Grosse, Ben E. 1956-57-58. Grush, Doug 1990-91. Guice, Gracen 1975. Guidry, Raphael 2008-09-10-11. Gump, Robert H. 1930. Gwinn, Francis 1942.	FB TE HB TE SS DL RB
Damon, David 1995 Danieley, Edward L. 1963-64-65 Daniels, Robert M. 1981-82-83-84 Daniels, William 1928-29-30 Dansel, Jonathan 2003 Darland, Kirk 1974-75-76 Darmell, Lawrence A. 1933 Darter, Don A. 1959 Davenport, Clinton 1977 Davenport, Ramon 1989		Edwards, Jim B. 1934-35 Edwards, L. T. 1974-75 Edwards, Leon 1992-93-94 Edwards, Lewis Sidney 1899 Ehret, Delbert 1948 Ehrlick, Al 1926 Ehrsam, A.W. 1897 Eisenhauer, Terry 1983 Ekeler, Mike 1991-92-93-94 Elder, Darrell K. 1960-61-62 Elder, Maurice L. 1934-35-36	FBTBEEEEEEEEEFB	Fowler, George G. 1981-84-85	T T LB E DL T QB QB OL	Gronkowski, Glenn 2013-14-15 Grosdidier, Jarrett 1994-95-96-97. Grosse, Ben E. 1956-57-58. Grush, Doug 1990-91. Guice, Gracen 1975. Guidry, Raphael 2008-09-10-11. Gump, Robert H. 1930. Gwinn, Francis 1942	FB TE HB TE SS DL RB
Damon, David 1995. Danieley, Edward L. 1963-64-65. Daniels, Robert M. 1981-82-83-84. Daniels, William 1928-29-30. Dansel, Jonathan 2003. Darland, Kirk 1974-75-76. Darnell, Lawrence A. 1933 Darter, Don A. 1959. Davenport, Clinton 1977. Davenport, Ramon 1989. Davidson, Jamie 1975-77-78.		Edwards, Jim B. 1934-35 Edwards, L.T. 1974-75 Edwards, Leon 1992-93-94 Edwards, Lewis Sidney 1899 Ehret, Delbert 1948 Ehrlick, Al 1926 Ehrsam, A.W. 1897 Eisenhauer, Terry 1983 Ekeler, Mike 1991-92-93-94 Elder, Darrell K. 1960-61-62 Elder, Maurice L. 1934-35-36 Elder, Todd 1984-85-86	FB TB RB RB RB	Fowler, George G. 1981-84-85	T T LB E E DL T QB OL E E	Gronkowski, Glenn 2013-14-15. Grosdidier, Jarrett 1994-95-96-97. Grosse, Ben E. 1956-57-58. Grush, Doug 1990-91. Guice, Gracen 1975. Guidry, Raphael 2008-09-10-11. Gump, Robert H. 1930. Gwinn, Francis 1942 H Hagg, Chris 1975-76 Haas, Harvey W. 1944-45.	FB TE HB TE SS DL RB
Damon, David 1995 Danieley, Edward L. 1963-64-65 Daniels, Robert M. 1981-82-83-84 Daniels, William 1928-29-30 Dansel, Jonathan 2003 Darland, Kirk 1974-75-76 Darnell, Lawrence A. 1933 Darter, Don A. 1959 Davenport, Clinton 1977 Davenport, Ramon 1989 Davidson, Jamie 1975-77-78 Davis, Adam 2011-12		Edwards, Jim B. 1934-35 Edwards, L.T. 1974-75. Edwards, Leon 1992-93-94 Edwards, Lewis Sidney 1899 Ehret, Delbert 1948 Ehrlick, Al 1926. Ehrsam, A.W. 1897 Eisenhauer, Terry 1983. Ekeler, Mike 1991-92-93-94 Elder, Darrell K. 1960-61-62 Elder, Maurice L. 1934-35-36 Eldler, Todd 1984-85-86 Elliot, George R. 1909-10	FBEFBFBFEFBFEFEFBFEFEFEFEFEFEFE	Fowler, George G. 1981-84-85	T T LB E E DL T OL	Gronkowski, Glenn 2013-14-15 Grosdidier, Jarrett 1994-95-96-97 Grosse, Ben E. 1956-57-58 Grush, Doug 1990-91 Guice, Gracen 1975 Guidry, Raphael 2008-09-10-11 Gump, Robert H. 1930 Gwinn, Francis 1942 H Hagg, Chris 1975-76 Haas, Harvey W. 1944-45 Habiger, Frank J. 1898	FB TE HB TE SS DL RB
Damon, David 1995 Danieley, Edward L. 1963-64-65 Daniels, Robert M. 1981-82-83-84 Daniels, William 1928-29-30 Dansel, Jonathan 2003 Darland, Kirk 1974-75-76 Darnell, Lawrence A. 1933 Datter, Don A. 1959 Davenport, Clinton 1977 Davenport, Ramon 1989 Davidson, Jamie 1975-77-78 Davis, Adam 2011-12 Davis, Andre 2014-15		Edwards, Jim B. 1934-35 Edwards, L.T. 1974-75. Edwards, Leon 1992-93-94 Edwards, Lewis Sidney 1899 Ehret, Delbert 1948 Ehrlick, Al 1926. Ehrsam, A.W. 1897 Eisenhauer, Terry 1983 Ekeler, Mike 1991-92-93-94 Elder, Darrell K. 1960-61-62 Elder, Maurice L. 1934-35-36. Elder, Todd 1984-85-86 Elliot, Eoerge R. 1909-10. Elliott, Earl 1944.	FBTBEEEEE	Fowler, George G. 1981-84-85	T T LB E DL T QB OL E E T	Gronkowski, Glenn 2013-14-15. Grosdidier, Jarrett 1994-95-96-97. Grosse, Ben E. 1956-57-58. Grush, Doug 1990-91 Guice, Gracen 1975. Guidry, Raphael 2008-09-10-11. Gump, Robert H. 1930 Gwinn, Francis 1942. H Hagg, Chris 1975-76. Haas, Harvey W. 1944-45. Habiger, Frank J. 1898 Hackl, Frank 1913	FB TE HB TE SS DL RB
Damon, David 1995 Danieley, Edward L. 1963-64-65 Daniels, Robert M. 1981-82-83-84 Daniels, William 1928-29-30 Dansel, Jonathan 2003 Darland, Kirk 1974-75-76 Darnell, Lawrence A. 1933 Darter, Don A. 1959 Davenport, Clinton 1977 Davenport, Ramon 1989 Davidson, Jamie 1975-77-78 Davis, Adam 2011-12 Davis, Andre 2014-15 Davis, Arrison 2011		Edwards, Jim B. 1934-35 Edwards, L.T. 1974-75 Edwards, Lewis Sidney 1899 Ehret, Delbert 1948 Ehrlick, Al 1926 Ehrsam, A.W. 1897 Eisenhauer, Terry 1983 Ekeler, Mike 1991-92-93-94 Elder, Darrell K. 1960-61-62 Elder, Maurice L. 1934-35-36. Elder, Todd 1984-85-86 Elliot, George R. 1909-10 Elliott, Earl 1944 Elliott, Larry A. 1954	FBEEEEE	Fowler, George G. 1981-84-85 Fox, Phil 1896 Frankenhoff, C.A. 1917. Franks, 1899 Franz, John E. 1922. Frazee, Dennis 1974-75-76 Freeland, James R. 1933-34. Freeman, A.H. 1927-28-29. Freeman, Gary L. 1972-73-74. Freeman, Josh 2006-07-08 Freeze, Cotten 2008-09-10-11. French, John R. 1958-59 Friedrich, Alan 1987-88-89. Frieson, Michael 2006	T T LB E DL T T OB OL E E TE OL OL OL OL	Gronkowski, Glenn 2013-14-15 Grosdidier, Jarrett 1994-95-96-97 Grosse, Ben E. 1956-57-58 Grush, Doug 1990-91 Guice, Gracen 1975 Guidy, Raphael 2008-09-10-11 Gump, Robert H. 1930 Gwinn, Francis 1942 H Hagg, Chris 1975-76 Haas, Harvey W. 1944-45 Habiger, Frank J. 1898 Hackl, Frank 1913 Hackney, Elmer 1937-38-39	FBTETTSSDLRBTTF
Damon, David 1995 Danieley, Edward L. 1963-64-65 Daniels, Robert M. 1981-82-83-84 Daniels, William 1928-29-30 Dansel, Jonathan 2003 Darland, Kirk 1974-75-76 Darnell, Lawrence A. 1933 Datter, Don A. 1959 Davenport, Clinton 1977 Davenport, Ramon 1989 Davidson, Jamie 1975-77-78 Davis, Adam 2011-12 Davis, Andre 2014-15		Edwards, Jim B. 1934-35 Edwards, L.T. 1974-75. Edwards, Leon 1992-93-94 Edwards, Lewis Sidney 1899 Ehret, Delbert 1948 Ehrlick, Al 1926. Ehrsam, A.W. 1897 Eisenhauer, Terry 1983 Ekeler, Mike 1991-92-93-94 Elder, Darrell K. 1960-61-62 Elder, Maurice L. 1934-35-36. Elder, Todd 1984-85-86 Elliot, Eoerge R. 1909-10. Elliott, Earl 1944.		Fowler, George G. 1981-84-85	T T LB LB E DL T T QB OL E E E OL CC C C C C C C C C C C C C C C C C C	Gronkowski, Glenn 2013-14-15. Grosdidier, Jarrett 1994-95-96-97. Grosse, Ben E. 1956-57-58. Grush, Doug 1990-91 Guice, Gracen 1975. Guidry, Raphael 2008-09-10-11. Gump, Robert H. 1930 Gwinn, Francis 1942. H Hagg, Chris 1975-76. Haas, Harvey W. 1944-45. Habiger, Frank J. 1898 Hackl, Frank 1913	FB TE
Damon, David 1995 Danieley, Edward L. 1963-64-65 Daniels, Robert M. 1981-82-83-84 Daniels, William 1928-29-30. Dansel, Jonathan 2003 Darland, Kirk 1974-75-76 Darnell, Lawrence A. 1933 Darter, Don A. 1959 Davenport, Clinton 1977 Davenport, Ramon 1989 Davidson, Jamie 1975-77-78 Davis, Adam 2011-12 Davis, Arrison 2011 Davis, Cornelius G. 1966-67-68		Edwards, Jim B. 1934-35 Edwards, L. T. 1974-75 Edwards, Leon 1992-93-94 Edwards, Leewis Sidney 1899 Ehret, Delbert 1948 Ehrlick, Al 1926 Ehrsam, A.W. 1897 Eisenhauer, Terry 1983 Ekeler, Mike 1991-92-93-94 Elder, Maurice L. 1934-35-36 Elder, Todd 1984-85-86 Elliot, George R. 1909-10 Elliott, Larry A. 1954 Elliott, Larry A. 1954 Ellis, Harlan 1943 Ellis, Rarlan 1943 Ellis, Rarlan 1943 Ellis, Rarlan 1943	FB TB RB	Fowler, George G. 1981-84-85 Fox, Phil 1896 Frankenhoff, C.A. 1917 Franks, 1899 Franz, John E. 1922 Frazee, Dennis 1974-75-76 Freeland, James R. 1933-34. Freeman, A.H. 1927-28-29. Freeman, Gary L. 1972-73-74. Freeman, Josh 2006-07-08 Freeze, Colten 2008-09-10-11. French, John R. 1958-59 Frick, Forris 1944 Friedrich, Alan 1987-88-89 Frisson, Michael 2006 Frigon, Blake 1995-96	T T LB LB E DL T C DL E E E E TE C C C P	Gronkowski, Glenn 2013-14-15 Grossdidier, Jarrett 1994-95-6-97. Grosse, Ben E. 1956-57-58. Grush, Doug 1990-91. Guice, Gracen 1975. Guidry, Raphael 2008-09-10-11. Gump, Robert H. 1930. Gwinn, Francis 1942. H Hagg, Chris 1975-76. Haas, Harvey W. 1944-45. Habiger, Frank J. 1898. Hackl, Frank 1913. Hackney, Elmer 1937-38-39. Hackney, Gerald E. 1948-49. Hackney, Greal G. 1948-49. Hackney, Troy 1996-97-98.	FB TE HB
Damon, David 1995 Danieley, Edward L. 1963-64-65 Daniels, Robert M. 1981-82-83-84 Daniels, William 1928-29-30 Dansel, Jonathan 2003 Darland, Kirk 1974-75-76 Darnell, Lawrence A. 1933 Darter, Don A. 1959 Davenport, Clinton 1977 Davenport, Ramon 1989 Davidson, Jamie 1975-77-78 Davis, Adam 2011-12 Davis, Adam 2011-12 Davis, Arrison 2011 Davis, Cornelius G. 1966-67-68 Davis, Daniel 2002 Davis, Shirley 1937-38 Davis, Surrell 2004-05		Edwards, Jim B. 1934-35 Edwards, L.T. 1974-75 Edwards, Leon 1992-93-94 Edwards, Lewis Sidney 1899 Ehret, Delbert 1948 Ehrlick, Al 1926 Ehrsam, A.W. 1897 Eisenhauer, Terry 1983 Ekeler, Mike 1991-92-93-94 Elder, Darrell K. 1960-61-62 Elder, Todd 1984-85-86 Elder, Todd 1984-85-86 Elliott, Ceorge R. 1909-10 Elliott, Larry A. 1954 Ellis, Donald J. 1961 Ellis, Ray 1936-37 Engelland, William 1941-42		Fowler, George G. 1981-84-85. Fox, Phil 1896 Frankenhoff, C.A. 1917. Franks, 1899 Franz, John E. 1922. Frazee, Dennis 1974-75-76. Freeland, James R. 1933-34. Freeman, A.H. 1927-28-29. Freeman, Gary L. 1972-73-74. Freeman, Josh 2006-07-08. Freeze, Cotten 2008-09-10-11 French, John R. 1958-59 Frick, Forris 1944. Friedrich, Alan 1987-88-89 Frieson, Michael 2006. Frigon, Blake 1995-96. Fulhage, D.J. 2008-09 Fulhage, Scott A. 1981-82-83-84. Fulner, Brad 1985.	T T LB E E DL T T OB OB OL E E TE OL C C P P DT	Gronkowski, Glenn 2013-14-15 Grosdidier, Jarrett 1994-95-96-97 Grosse, Ben E. 1956-57-58 Grush, Doug 1990-91 Guice, Gracen 1975 Guidy, Raphael 2008-09-10-11 Gump, Robert H. 1930 Gwinn, Francis 1942 H Hagg, Chris 1975-76 Haas, Harvey W. 1944-45 Habiger, Frank J. 1898 Hack, IFrank 1913 Hackney, Elmer 1937-38-39 Hackney, Gerald E. 1948-49 Hakflerty, John J. 2004-05-06 Hafferty, John 1976-77-78	FB TE HB
Damon, David 1995 Danieley, Edward L. 1963-64-65 Daniels, Robert M. 1981-82-83-84 Daniels, William 1928-29-30 Dansel, Jonathan 2003 Darfand, Kirk 1974-75-76 Darnell, Lawrence A. 1933 Darfer, Don A. 1959 Davenport, Clinton 1977 Davenport, Ramon 1989 Davidson, Jamie 1975-77-78 Davis, Adam 2011-12 Davis, Arrison 2011 Davis, Cornelius G. 1966-67-68 Davis, Daniel 2002 Davis, Shirley 1937-38 Davis, Surrell 2004-05 Davis, Surrell 2004-05 Davis, Surrell 2004-05 Davis, Will 2013-14-15		Edwards, Jim B. 1934-35 Edwards, L.T. 1974-75 Edwards, Leon 1992-93-94 Edwards, Lewis Sidney 1899 Ehret, Delbert 1948 Ehrlick, Al 1926 Ehrsam, A.W. 1897 Eisenhauer, Terry 1983 Ekeler, Mike 1991-92-93-94 Elder, Darrell K. 1960-61-62 Elder, Maurice L. 1934-3-36 Elder, Todd 1984-85-86 Elliott, George R. 1909-10. Elliott, Earl 1944 Elliott, Larry A. 1954 Ellis, Danald J. 1961 Ellis, Ray 1936-37 Engelland, William 1941-42 Enin-Okut, James 1987-88-89-90		Fowler, George G. 1981-84-85	T T LB E E DL T T OB OB OL E E TE OL C C P P DT	Gronkowski, Glenn 2013-14-15. Grosdidier, Jarrett 1994-95-96-97. Grosse, Ben E. 1956-57-58. Grush, Doug 1990-91. Guice, Gracen 1975. Guidry, Raphael 2008-09-10-11. Gump, Robert H. 1930. Gwinn, Francis 1942. H Hagg, Chris 1975-76 Haas, Harvey W. 1944-45. Habiger, Frank J. 1898. Hackney, Elmer 1937-38-39. Hackney, Elmer 1937-38-39. Hackney, Gerald E. 1948-49. Hackney, Troy 1996-97-98. Hafferty, John J. 2004-05-06. Hafferty, John 1976-77-78.	FB TE HB TE TE TE TE TE TE TE T
Damon, David 1995 Danieley, Edward L. 1963-64-65 Daniels, Robert M. 1981-82-83-84 Daniels, William 1928-29-30 Dansel, Jonathan 2003 Darland, Kirk 1974-75-76 Darnell, Lawrence A. 1933 Darter, Don A. 1959 Davenport, Clinton 1977 Davenport, Ramon 1989 Davidson, Jamie 1975-77-78 Davis, Ardam 2011-12 Davis, Arrison 2011 Davis, Cornelius G. 1966-67-68 Davis, Daniel 2002 Davis, Shirley 1937-38 Davis, Surrell 2004-05 Davis, Will 2013-14-15 Davis, LeRoy M. 1946-47		Edwards, Jim B. 1934-35 Edwards, L.T. 1974-75. Edwards, Leon 1992-93-94 Edwards, Lewis Sidney 1899 Ehret, Delbert 1948 Ehrlick, Al 1926. Ehrsam, A.W. 1897 Eisenhauer, Terry 1983. Ekeler, Mike 1991-92-93-94 Elder, Darrell K. 1960-61-62 Elder, Maurice L. 1934-35-36. Elliot, George R. 1909-10. Elliott, Earl 1944 Elliott, Larry A. 1954 Elliis, Harlan 1943. Elliis, Ray 1936-37. Engelland, William 1941-42. Enin-Okut, James 1987-88-89-90. Enlow, Charles R. 1916-17-19		Fowler, George G. 1981-84-85. Fox, Phil 1896 Frankenhoff, C.A. 1917. Franks, 1899 Franz, John E. 1922. Frazee, Dennis 1974-75-76. Freeland, James R. 1933-34. Freeman, A.H. 1927-28-29. Freeman, Gary L. 1972-73-74. Freeman, Josh 2006-07-08. Freeze, Cotten 2008-09-10-11. French, John R. 1958-59. Frick, Forris 1944. Friedrich, Alan 1987-88-89. Frieson, Michael 2006. Frigon, Blake 1995-96. Fulhage, D.J. 2008-09. Fulhage, Scott A. 1981-82-83-84. Fulner, Brad 1985. Furey, James A. 1953-54-55.	T T LB E E DL T T OB OB OL E E TE OL C C P P DT	Gronkowski, Glenn 2013-14-15. Grosdidier, Jarrett 1994-95-96-97. Grosse, Ben E. 1956-57-58. Grush, Doug 1990-91. Guice, Gracen 1975. Guidry, Raphael 2008-09-10-11. Gump, Robert H. 1930. Gwinn, Francis 1942. H Hagg, Chris 1975-76 Haas, Harvey W. 1944-45. Habiger, Frank J. 1898. Hackney, Elmer 1937-38-39. Hackney, Gerald E. 1948-49. Hackney, Gerald E. 1948-49. Hafferty, John J. 2004-05-06. Hafferty, John J. 2004-05-06. Hafferty, John 1976-77-78. Haggman, 1901.	FB TE HB TE TE TE TE TE TE TE T
Damon, David 1995 Danieley, Edward L. 1963-64-65 Danieley, Edward L. 1963-64-65 Daniels, Robert M. 1981-82-83-84 Daniels, William 1928-29-30 Dansel, Jonathan 2003 Darland, Kirk 1974-75-76 Darnell, Lawrence A. 1933 Darter, Don A. 1959 Davenport, Clinton 1977 Davenport, Clinton 1977 Davenport, Ramon 1989 Davidson, Jamie 1975-77-78 Davis, Adam 2011-12 Davis, Arrison 2011 Davis, Cornelius G. 1966-67-68 Davis, Daniel 2002 Davis, Shirley 1937-38 Davis, Surrell 2004-05 Davis, Will 2013-14-15 Dawson, LeRoy M. 1946-47 Dayhoff, Harold J. 1924-25-27		Edwards, Jim B. 1934-35. Edwards, L. T. 1974-75. Edwards, Lewis Sidney 1899 Ehret, Delbert 1948 Ehrlick, Al 1926. Ehrsam, A.W. 1897 Eisenhauer, Terry 1983. Ekeler, Mike 1991-92-93-94 Elder, Darrell K. 1960-61-62 Elder, Maurice L. 1934-35-36. Elder, Todd 1984-85-86. Elliot, George R. 1909-10. Elliott, Earl 1944 Elliott, Larry A. 1954. Ellis, Donald J. 1961. Ellis, Harlan 1943. Ellis, Ray 1936-37 Engelland, William 1941-42. Enin-Okut, James 1987-88-89-90. Enlow, Charles R. 1916-17-19 Enns, Karl C. 1925-26-27.		Fowler, George G. 1981-84-85. Fox, Phil 1896 Frankenhoff, C.A. 1917. Franks, 1899 Franz, John E. 1922. Frazee, Dennis 1974-75-76. Freeland, James R. 1933-34. Freeman, A.H. 1927-28-29. Freeman, Gary L. 1972-73-74. Freeman, Josh 2006-07-08. Freeze, Cotten 2008-09-10-11 French, John R. 1958-59 Frick, Forris 1944 Friedrich, Alan 1987-88-89 Frieson, Michael 2006. Frigon, Blake 1995-96. Fulhage, D.J. 2008-09 Fulhage, Scott A. 1981-82-83-84 Fulner, Brad 1985. Furey, James A. 1953-54-55	T T LB LB E DL T T OL C C C C C C C C C C C C C C C C C C	Gronkowski, Glenn 2013-14-15 Grosdidier, Jarrett 1994-95-96-97 Grosse, Ben E. 1956-57-58 Grush, Doug 1990-91 Guice, Gracen 1975 Guidy, Raphael 2008-09-10-11 Gump, Robert H. 1930 Gwinn, Francis 1942 H Hagg, Chris 1975-76 Haas, Harvey W. 1944-45 Habiger, Frank J. 1898 Hackl, Frank 1913 Hackney, Elmer 1937-38-39 Hackney, Gerald E. 1948-49 Hackney, Troy 1996-97-98 Hafferty, John J. 2004-05-06 Hafferty, John 1976-77-78 Haggman, EA. 1905-06 Hangman, EA. 1905-06	FB TE HB
Damon, David 1995 Danieley, Edward L. 1963-64-65 Daniels, Robert M. 1981-82-83-84 Daniels, William 1928-29-30. Dansel, Jonathan 2003 Darland, Kirk 1974-75-76 Darnell, Lawrence A. 1933 Darter, Don A. 1959 Davenport, Clinton 1977 Davenport, Ramon 1989 Davidson, Jamie 1975-77-78 Davis, Adam 2011-12 Davis, Arrison 2011 Davis, Cornelius G. 1966-67-68 Davis, Daniel 2002 Davis, Shirley 1937-38 Davis, Surrell 2004-05 Davis, Will 2013-14-15 Davson, LeRoy M. 1946-47 Dayhoff, Harold J. 1924-25-27 Daylimmy 1995-96	G LB	Edwards, Jim B. 1934-35 Edwards, L.T. 1974-75 Edwards, Leon 1992-93-94 Edwards, Lewis Sidney 1899 Ehret, Delbert 1948 Ehrlick, Al 1926 Ehrsam, A.W. 1897 Eisenhauer, Terry 1983 Ekeler, Mike 1991-92-93-94 Elder, Darrell K. 1960-61-62 Elder, Maurice L. 1934-35-36 Elder, Todd 1984-85-86 Elliot, George R. 1909-10 Elliott, Earl 1944 Ellis, Donald J. 1961 Ellis, Harlan 1943 Ellis, Ray 1936-37 Engelland, William 1941-42 Enin-Okut, James 1987-88-89-90 Enlow, Charles R. 1916-17-19 Enns, Karl C. 1925-26-27 Enns, Nicholas 1913-14		Fowler, George G. 1981-84-85. Fox, Phil 1896 Frankenhoff, C.A. 1917. Franks, 1899 Franz, John E. 1922. Frazee, Dennis 1974-75-76. Freeland, James R. 1933-34. Freeman, A.H. 1927-28-29. Freeman, Gary L. 1972-73-74. Freeman, Josh 2006-07-08. Freeze, Cotten 2008-09-10-11 French, John R. 1958-59 Frick, Forris 1944. Friedrich, Alan 1987-88-89 Frieson, Michael 2006. Frigon, Blake 1995-96. Fulhage, D.J. 2008-09 Fulhage, Cott A. 1981-82-83-84. Fulner, Brad 1985. Furey, James A. 1953-54-55. Gale, J. Darren 1980-81-82.	T LB E E DL T T OL C C P P DT C C SS	Gronkowski, Glenn 2013-14-15 Grosdidier, Jarrett 1994-95-96-97 Grosse, Ben E. 1956-57-58 Grush, Doug 1990-91 Guice, Gracen 1975 Guidry, Raphael 2008-09-10-11 Gump, Robert H. 1930 Gwinn, Francis 1942 H Hagg, Chris 1975-76 Haas, Harvey W. 1944-45 Habiger, Frank J. 1898 Hackl, Frank 1913 Hackney, Elmer 1937-38-39 Hackney, Gerald E. 1948-49 Hackney, Troy 1996-97-98 Hafferty, John J. 2004-05-06 Hafferty, John 1976-77-78 Hageman, 1901 Haggman, E.A. 1905-06 Hahn, Isaac 1911 Hahn, Ray 1918-20-21-22	FB TE HB HB FB FB FB GG GG GG GG FB TE
Damon, David 1995 Danieley, Edward L. 1963-64-65 Daniels, Robert M. 1981-82-83-84 Daniels, Robert M. 1981-82-83-84 Daniels, William 1928-29-30 Dansel, Jonathan 2003 Darland, Kirk 1974-75-76 Dannell, Lawrence A. 1933 Darter, Don A. 1959 Davenport, Clinton 1977 Davenport, Clinton 1977 Davenport, Ramon 1989 Davidson, Jamie 1975-77-78 Davis, Adam 2011-12 Davis, Arrison 2011 Davis, Cornelius G. 1966-67-68 Davis, Daniel 2002 Davis, Shirley 1937-38 Davis, Shirley 1937-38 Davis, Surrell 2004-05 Davis, Will 2013-14-15 Dawson, LeRoy M. 1946-47 Dayhoff, Harold J. 1924-25-27 Dean, Jimmy 1995-96 Dean, Kent 1984-85-687	G LB	Edwards, Jim B. 1934-35 Edwards, L.T. 1974-75 Edwards, Leon 1992-93-94 Edwards, Lewis Sidney 1899 Ehret, Delbert 1948 Ehrlick, Al 1926 Ehrsam, A.W. 1897 Eisenhauer, Terry 1983 Ekeler, Mike 1991-92-93-94 Elder, Darrell K. 1960-61-62 Elder, Maurice L. 1934-35-36 Elder, Todd 1984-85-86 Elliott, George R. 1909-10 Elliott, Earl 1944 Ellis, Donald J. 1961 Ellis, Ray 1936-37 Engelland, William 1941-42 Enin-Okut, James 1987-88-89-90 Enlow, Charles R. 1916-17-19 Enns, Karl C. 1925-26-27 Enns, Nicholas 1913-14 Epps, Aderius 2013		Fowler, George G. 1981-84-85. Fox, Phil 1896 Frankenhoff, C.A. 1917. Franks, 1899 Franz, John E. 1922. Frazee, Dennis 1974-75-76. Freeland, James R. 1933-34. Freeman, A.H. 1927-28-29. Freeman, Gary L. 1972-73-74. Freeman, Josh 2006-07-08. Freeze, Cotten 2008-09-10-11. French, John R. 1958-59. Frick, Forris 1944. Friedrich, Alan 1987-88-89. Frieson, Michael 2006. Frigon, Blake 1995-96. Fulhage, D.J. 2008-09. Fulhage, Cott A. 1981-82-83-84. Fulner, Brad 1985. Furey, James A. 1953-54-55. Gale, J. Darren 1980-81-82. Gallagher, Cliff 1918-19.	T T LB LB E DL T T QB C C C C C C C C C C C C C C C C C C	Gronkowski, Glenn 2013-14-15 Grosdidier, Jarrett 1994-95-96-97 Grosse, Ben E. 1956-57-58 Grush, Doug 1990-91 Guice, Gracen 1975 Guidry, Raphael 2008-09-10-11 Gump, Robert H. 1930 Gwinn, Francis 1942 H Hagg, Chris 1975-76 Haas, Harvey W. 1944-45 Habiger, Frank J. 1898 Hackney, Elmer 1937-38-39 Hackney, Gerald E. 1948-49 Hackney, Gerald E. 1948-49 Hackney, Troy 1996-97-98 Hafferty, John 1976-77-78 Hageman, 1901 Haggman, E.A. 1905-06 Hahn, Isaac 1911 Hahn, Ray 1918-20-21-22 Hall, Joe 1999-2001	FB TE HB HB FB FB FB WR C C C G G RB RB
Damon, David 1995 Danieley, Edward L. 1963-64-65 Daniels, Robert M. 1981-82-83-84 Daniels, William 1928-29-30 Dansel, Jonathan 2003 Darfand, Kirk 1974-75-76 Darnell, Lawrence A. 1933 Darter, Don A. 1959 Davenport, Clinton 1977 Davenport, Ramon 1989 Davidson, Jamie 1975-77-78 Davis, Adam 2011-12 Davis, Arrison 2011 Davis, Cornelius G. 1966-67-68 Davis, Daniel 2002 Davis, Shirley 1937-38 Davis, Surrell 2004-05 Davis, Will 2013-14-15 Davos, LeRoy M. 1946-47 Dayhoff, Harold J. 1924-25-27 Dean, Jimmy 1995-96 Dean, Kent 1984-85-86-87 DeArmond, Will 1899-1900	G LB	Edwards, Jim B. 1934-35 Edwards, L. T. 1974-75 Edwards, Lewis Sidney 1899 Ehret, Delbert 1948 Ehrlick, Al 1926 Ehrsam, A.W. 1897 Eisenhauer, Terry 1983 Ekeler, Mike 1991-92-93-94 Elder, Darrell K. 1960-61-62 Elder, Maurice L. 1934-35-36 Elder, Todd 1984-85-86 Elliot, George R. 1909-10 Elliott, Earl 1944 Elliott, Larry A. 1954 Ellis, Donald J. 1961 Ellis, Ray 1936-37 Engelland, William 1941-42 Enin-Okut, James 1987-88-89-90 Enlow, Charles R. 1916-17-19 Enns, Karl C. 1925-26-27 Enns, Nicholas 1913-14 Epps, Aderius 2013 Epps, Aderius 2013 Enps, Frederick Wm. 1898	FB TB RB	Fowler, George G. 1981-84-85 Fox, Phil 1896 Frankenhoff, C.A. 1917 Franks, 1899 Franz, John E. 1922 Frazee, Dennis 1974-75-76 Freeland, James R. 1933-34 Freeman, Janes R. 1933-34 Freeman, AH. 1927-28-29 Freeman, Gary L. 1972-73-74 Freeman, Josh 2006-07-08 Freeze, Cotten 2008-09-10-11 French, John R. 1958-59 Frick, Forris 1944 Friedrich, Alan 1987-88-89 Frieson, Michael 2006 Frigon, Blake 1995-96 Fulhage, D.J. 2008-09 Fulhage, Scott A. 1981-82-83-84 Fulner, Brad 1985 Furey, James A. 1953-54-55 Gale, J. Darren 1980-81-82 Gallagher, Cliff 1918-19 Gallagher, William J. 1958-59-61	T T LB LB E E DL T T OL C C C C C C C C C C C C C C C C C C	Gronkowski, Glenn 2013-14-15. Grosdidier, Jarrett 1994-95-96-97. Grosse, Ben E. 1956-57-58. Grush, Doug 1990-91. Guice, Gracen 1975. Guidry, Raphael 2008-09-10-11. Gump, Robert H. 1930. Gwinn, Francis 1942. H Hagg, Chris 1975-76. Haas, Harvey W. 1944-45. Habiger, Frank J. 1898. Hackney, Elmer 1937-38-39. Hackney, Gerald E. 1948-49. Hackney, Gerald E. 1948-49. Hafferty, John J. 2004-05-06. Hafferty, John 1976-77-78. Haggman, 1901. Haggman, E.A. 1905-06. Hahn, Isaac 1911. Hahn, Ray 1918-20-21-22. Hall, Jole 1999-2001. Hall, Jole 1999-2001.	FB TE HB TE
Damon, David 1995 Danieley, Edward L. 1963-64-65 Daniels, Robert M. 1981-82-83-84 Daniels, Robert M. 1981-82-83-84 Daniels, William 1928-29-30 Dansel, Jonathan 2003 Darland, Kirk 1974-75-76 Dannell, Lawrence A. 1933 Darter, Don A. 1959 Davenport, Clinton 1977 Davenport, Clinton 1977 Davenport, Ramon 1989 Davidson, Jamie 1975-77-78 Davis, Adam 2011-12 Davis, Arrison 2011 Davis, Cornelius G. 1966-67-68 Davis, Daniel 2002 Davis, Shirley 1937-38 Davis, Shirley 1937-38 Davis, Surrell 2004-05 Davis, Will 2013-14-15 Dawson, LeRoy M. 1946-47 Dayhoff, Harold J. 1924-25-27 Dean, Jimmy 1995-96 Dean, Kent 1984-85-687	G LB	Edwards, Jim B. 1934-35 Edwards, L.T. 1974-75 Edwards, Leon 1992-93-94 Edwards, Lewis Sidney 1899 Ehret, Delbert 1948 Ehrlick, Al 1926 Ehrsam, A.W. 1897 Eisenhauer, Terry 1983 Ekeler, Mike 1991-92-93-94 Elder, Darrell K. 1960-61-62 Elder, Maurice L. 1934-35-36 Elder, Todd 1984-85-86 Elliott, George R. 1909-10 Elliott, Earl 1944 Ellis, Donald J. 1961 Ellis, Ray 1936-37 Engelland, William 1941-42 Enin-Okut, James 1987-88-89-90 Enlow, Charles R. 1916-17-19 Enns, Karl C. 1925-26-27 Enns, Nicholas 1913-14 Epps, Aderius 2013	FB TB RB	Fowler, George G. 1981-84-85. Fox, Phil 1896 Frankenhoff, C.A. 1917. Franks, 1899 Franz, John E. 1922. Frazee, Dennis 1974-75-76. Freeland, James R. 1933-34. Freeman, A.H. 1927-28-29. Freeman, Gary L. 1972-73-74. Freeman, Josh 2006-07-08. Freeze, Cotten 2008-09-10-11. French, John R. 1958-59. Frick, Forris 1944. Friedrich, Alan 1987-88-89. Frieson, Michael 2006. Frigon, Blake 1995-96. Fulhage, D.J. 2008-09. Fulhage, Cott A. 1981-82-83-84. Fulner, Brad 1985. Furey, James A. 1953-54-55. Gale, J. Darren 1980-81-82. Gallagher, Cliff 1918-19.	T T LB LB E DL T T QB OL C C C P P P DT C C C SS SS HB HB RB	Gronkowski, Glenn 2013-14-15 Grosdidier, Jarrett 1994-95-96-97 Grosse, Ben E. 1956-57-58 Grush, Doug 1990-91 Guice, Gracen 1975 Guidry, Raphael 2008-09-10-11 Gump, Robert H. 1930 Gwinn, Francis 1942 H Hagg, Chris 1975-76 Haas, Harvey W. 1944-45 Habiger, Frank J. 1898 Hackney, Elmer 1937-38-39 Hackney, Gerald E. 1948-49 Hackney, Gerald E. 1948-49 Hackney, Troy 1996-97-98 Hafferty, John 1976-77-78 Hageman, 1901 Haggman, E.A. 1905-06 Hahn, Isaac 1911 Hahn, Ray 1918-20-21-22 Hall, Joe 1999-2001	FB TE HB
Damon, David 1995 Danieley, Edward L. 1963-64-65 Daniels, Robert M. 1981-82-83-84 Daniels, Robert M. 1981-82-83-84 Daniels, William 1928-29-30 Dansel, Jonathan 2003 Darland, Kirk 1974-75-76 Dannell, Lawrence A. 1933 Darter, Don A. 1959 Davenport, Clinton 1977 Davenport, Ramon 1989 Davidson, Jamie 1975-77-78 Davis, Adam 2011-12 Davis, Andre 2014-15 Davis, Arrison 2011 Davis, Cornelius G. 1966-67-68 Davis, Daniel 2002 Davis, Shirley 1937-38 Davis, Shirley 1937-38 Davis, Surrell 2004-05 Davis, Will 2013-14-15 Dawson, LeRoy M. 1946-47 Dayhoff, Harold J. 1924-25-27 Dean, Jimmy 1995-96 Dean, Kent 1984-85-86-87 DeArmond, Will 1899-1900 DeBitetto, George, L. 1954-55 DeBord, Joe W. 1938-39 DeLaHunt, Tom 1975-76	G LB	Edwards, Jim B. 1934-35 Edwards, L.T. 1974-75 Edwards, Leon 1992-93-94 Edwards, Lewis Sidney 1899 Ehret, Delbert 1948 Ehrlick, Al 1926 Ehrsam, A.W. 1897 Eisenhauer, Terry 1983 Ekeler, Mike 1991-92-93-94 Elder, Darrell K. 1960-61-62 Elder, Maurice L. 1934-35-36 Elder, Todd 1984-85-86 Elliott, George R. 1909-10. Elliott, Earl 1944 Elliott, Earl 1944 Elliist, Danald J. 1961 Ellis, Ray 1936-37 Engelland, William 1941-42 Enin-Okut, James 1987-88-89-90 Enlow, Charles R. 1916-17-19 Enns, Karl C. 1925-26-27 Enns, Nicholas 1913-14 Epps, Aderius 2013 Epps, Frederick Wm. 1898 Epps, Jack 1983-84-85 Erickson, Oscar Jr. 1941-46 Erickson, William 1941-	FB	Fowler, George G. 1981-84-85. Fox, Phil 1896 Frankenhoff, C.A. 1917. Franks, 1899 Franz, John E. 1922. Frazee, Dennis 1974-75-76. Freeland, James R. 1933-34. Freeman, A.H. 1927-28-29. Freeman, Gary L. 1972-73-74. Freeman, Josh 2006-07-08. Freeze, Cotten 2008-09-10-11. French, John R. 1958-59. Frick, Forris 1944. Friedrich, Alan 1987-88-89. Frieson, Michael 2006. Frigon, Blake 1995-96. Fulhage, D.J. 2008-09. Fulhage, Scott A. 1981-82-83-84. Fulner, Brad 1985. Furey, James A. 1953-54-55. G Gale, J. Darren 1980-81-82. Gallagher, Cliff 1918-19. Gallagher, William J. 1958-59-61. Gallon, Eric 1989-91-92. Gangwish, Matt 1996-97. Ganety, Gabe 2008.	T T LB LB E E DL TT OL C C C C C C C C C C C C C C C C C C	Gronkowski, Glenn 2013-14-15 Grosdidier, Jarrett 1994-95-96-97 Grosse, Ben E. 1956-57-58 Grush, Doug 1990-91 Guice, Gracen 1975 Guidry, Raphael 2008-09-10-11 Gump, Robert H. 1930 Gwinn, Francis 1942 H Hagg, Chris 1975-76 Haas, Harvey W. 1944-45 Habiger, Frank J. 1898 Hackl, Frank 1913 Hackney, Elmer 1937-38-39 Hackney, Gerald E. 1948-49 Hackney, Troy 1996-97-98 Hafferty, John J. 2004-05-06 Hahn, Isaac 1911 Haggman, E.A. 1905-06 Hahn, Isaac 1911 Hahn, Ray 1918-20-21-22 Hall, Joe 1999-2001 Hall, Olu 2008 Hall, Pat 1983-84-85 Halliburton, Willie 1986-87 Hamel, David 2003	FB TE HB FB FB FB WR OL C G G RB LB FS SD DB DB P P
Damon, David 1995 Danieley, Edward L. 1963-64-65 Daniels, Robert M. 1981-82-83-84 Daniels, William 1928-29-30 Dansel, Jonathan 2003 Darland, Kirk 1974-75-76 Darnell, Lawrence A. 1933 Darter, Don A. 1959 Davenport, Clinton 1977 Davenport, Ramon 1989 Davidson, Jamie 1975-77-78 Davis, Adam 2011-12 Davis, Arrison 2011-12 Davis, Arrison 2011 Davis, Cornelius G. 1966-67-68 Davis, Daniel 2002 Davis, Shirley 1937-38 Davis, Surrell 2004-05 Davis, Will 2013-14-15 Davson, LeRoy M. 1946-47 Dayhoff, Harold J. 1924-25-27 Dean, Jimmy 1995-96 Dean, Kent 1984-85-86-87 DeArmond, Will 1899-1900 DeBitetto, George, L. 1954-55 DeBord, Joe W. 1938-39 DeLaHunt, Tom 1975-76 Delarue, Frank 2008, 2010	G LB	Edwards, Jim B. 1934-35 Edwards, L. T. 1974-75 Edwards, Lewis Sidney 1899 Ehret, Delbert 1948 Ehrlick, Al 1926 Ehrsam, A.W. 1897 Eisenhauer, Terry 1983 Ekeler, Mike 1991-92-93-94 Elder, Darrell K. 1960-61-62 Elder, Maurice L. 1934-35-36 Elder, Todd 1984-85-86 Elliot, George R. 1909-10 Elliott, Earl 1944 Elliott, Larry A. 1954 Ellis, Donald J. 1961 Ellis, Harlan 1943 Ellis, Ray 1936-37 Engelland, William 1941-42 Enin-Okut, James 1987-88-89-90 Enlow, Charles R. 1916-17-19 Enns, Karl C. 1925-26-27 Enns, Nicholas 1913-14 Epps, Aderius 2013 Epps, Frederick Wm. 1898 Epps, Jack 1983-84-85 Erickson, Oscar Jr. 1941-46 Erickson, William 1942 Erker, Andrew 2006-07-08	FB TB RB	Fowler, George G. 1981-84-85. Fox, Phil 1896 Frankenhoff, C.A. 1917. Franks, 1899 Franz, John E. 1922. Frazee, Dennis 1974-75-76. Freeland, James R. 1933-34. Freeman, A.H. 1927-28-29. Freeman, Gary L. 1972-73-74. Freeman, Josh 2006-07-08. Freeze, Cotten 2008-09-10-11. French, John R. 1958-59. Frick, Forris 1944. Friedrich, Alan 1987-88-89. Frieson, Michael 2006. Frigon, Blake 1995-96. Fulhage, D.J. 2008-09. Fulhage, D.J. 2008-09. Fulner, Brad 1985. Furey, James A. 1953-54-55. Gale, J. Darren 1980-81-82. Gallagher, Cliff 1918-19. Gallagher, William J. 1958-59-61. Gallagher, William J. 1958-59-61. Gallon, Eric 1989-91-92. Gangwish, Matt 1996-97. Gantz, Gabe 2008. Garber, Matt 1990-91-92.	T T LB LB E E DL T T OL C C C C C C C C C C C C C C C C C C	Gronkowski, Glenn 2013-14-15 Grosdidier, Jarrett 1994-95-96-97 Grosse, Ben E. 1956-57-58 Grush, Doug 1990-91 Guice, Gracen 1975 Guidry, Raphael 2008-09-10-11 Gump, Robert H. 1930 Gwinn, Francis 1942 H Hagg, Chris 1975-76 Haas, Harvey W. 1944-45 Habiger, Frank J. 1898 Hackl, Frank 1913 Hackney, Elmer 1937-38-39 Hackney, Gerald E. 1948-49 Hackney, Troy 1996-97-98 Hafferty, John J. 2004-05-06 Hafferty, John 1976-77-78 Haggman, 1901 Hahn, Ray 1918-20-21-22 Hall, Jue 1999-2001 Hall, Jue 1999-2001 Hall, Jue 1998-84-85 Halliburton, Willie 1986-87 Hamel, David 2003 Hamler, R.E. 1926-27	FB TE HB
Damon, David 1995 Danieley, Edward L. 1963-64-65 Daniels, Robert M. 1981-82-83-84 Daniels, William 1928-29-30. Dansel, Jonathan 2003 Darland, Kirk 1974-75-76 Damnell, Lawrence A. 1933 Darter, Don A. 1959 Davenport, Clinton 1977 Davenport, Clinton 1977 Davenport, Ramon 1989 Davidson, Jamie 1975-77-78 Davis, Adar 2011-12 Davis, Ardre 2014-15 Davis, Arrison 2011 Davis, Cornelius G. 1966-67-68 Davis, Daniel 2002 Davis, Shirley 1937-38 Davis, Surrell 2004-05 Davis, Will 2013-14-15 Dawson, LeRoy M. 1946-47 Dayhoff, Harold J. 1924-25-27 Dean, Jimmy 1995-96 Dean, Kent 1984-85-86-87 DeArmond, Will 1899-1900 DeBitetto, George, L. 1954-55 DeBord, Joe W. 1938-39 DeLaHunt, Tom 1975-76 Delarue, Frank 2008, 2010 Demby, Reggie 1985	G LB	Edwards, Jim B. 1934-35 Edwards, L.T. 1974-75 Edwards, Leon 1992-93-94 Edwards, Lewis Sidney 1899 Ehret, Delbert 1948 Ehrlick, Al 1926. Ehrsam, A.W. 1897 Eisenhauer, Terry 1983. Ekeler, Mike 1991-92-93-94 Elder, Darrell K. 1960-61-62 Elder, Maurice L. 1934-35-36. Elder, Todd 1984-85-86 Elliot, George R. 1909-10. Elliott, Earl 1944. Elliott, Larry A. 1954 Ellis, Donald J. 1961 Ellis, Harlan 1943. Ellis, Ray 1936-37 Engelland, William 1941-42. Enin-Okut, James 1987-88-89-90. Enlow, Charles R. 1916-17-19 Enns, Karl C. 1925-26-27 Enns, Nicholas 1913-14 Epps, Aderius 2013 Epps, Frederick Wm. 1898 Epps, Jack 1983-84-85 Erickson, Oscar Jr. 1941-46 Erickson, William 1942. Errier, Andrew 2006-07-08 Errington, C. Hugh 1928-29	FB TB RB	Fowler, George G. 1981-84-85. Fox, Phil 1896 Frankenhoff, C.A. 1917. Franks, 1899 Franz, John E. 1922. Frazee, Dennis 1974-75-76. Freeland, James R. 1933-34. Freeman, A.H. 1927-28-29. Freeman, Gary L. 1972-73-74. Freeman, Josh 2006-07-08. Freeze, Cotten 2008-09-10-11. French, John R. 1958-59. Friedz, Forris 1944. Friedrich, Alan 1987-88-89. Frieson, Michael 2006. Frigon, Blake 1995-96. Fulhage, D.J. 2008-09. Fulhage, Scott A. 1981-82-83-84. Fulner, Brad 1985. Furey, James A. 1953-54-55. Galla, J. Darren 1980-81-82. Gallagher, Killiam J. 1958-59-61. Gallon, Fric 1989-91-92. Gangwish, Matt 1996-97. Garber, Matt 1990-91-92. Garber, Matt 1990-91-92. Garber, Matt 1990-91-92. Garber, Matt 1990-91.	T LB E E DL T T OL C C C P P DT C C C SS HB FB FB FB TE QB WR	Gronkowski, Glenn 2013-14-15 Grosdidier, Jarrett 1994-95-96-97 Grosse, Ben E. 1956-57-58 Grush, Doug 1990-91 Guice, Gracen 1975 Guidy, Raphael 2008-09-10-11 Gump, Robert H. 1930 Gwinn, Francis 1942 H Hagg, Chris 1975-76 Haas, Harvey W. 1944-45 Habiger, Frank J. 1898 Hackl, Frank 1913 Hackney, Elmer 1937-38-39 Hackney, Gerald E. 1948-49 Hackney, Troy 1996-97-98 Hagferty, John 1, 2004-05-06 Hafferty, John 1976-77-78 Hageman, 1901 Haggman, E.A. 1905-06 Hahn, Isaac 1911 Hahn, Ray 1918-20-21-22 Hall, Joe 1999-2001 Hall, Olu 2008 Hall, Pat 1983-84-85 Halliburton, Willie 1986-87 Hamler, R.E. 1926-27 Hamlin, Howard E. 1942-45	FB TE HB
Damon, David 1995 Danieley, Edward L. 1963-64-65 Daniels, Robert M. 1981-82-83-84 Daniels, William 1928-29-30 Dansel, Jonathan 2003 Darfard, Kirk 1974-75-76 Darnell, Lawrence A. 1933 Darter, Don A. 1959 Davenport, Clinton 1977 Davenport, Ramon 1989 Davidson, Jamie 1975-77-78 Davis, Andre 2014-15 Davis, Arrison 2011 Davis, Cornelius G. 1966-67-68 Davis, Daniel 2002 Davis, Shirley 1937-38 Davis, Surrell 2004-05 Davis, Will 2013-14-15 Dawson, LeRoy M. 1946-47 Dayhoff, Harold J. 1924-25-27 Dean, Jimmy 1995-96 Dean, Kent 1984-85-86-87 DeArmond, Will 1899-1900 DeBitetto, George, L. 1954-55 DeBord, Joe W. 1938-39 DeLaHunt, Tom 1975-76 Delarue, Frank 2008, 2010 Demby, Reggie 1985.	G LB	Edwards, Jim B. 1934-35 Edwards, L.T. 1974-75 Edwards, Leon 1992-93-94 Edwards, Lewis Sidney 1899 Ehret, Delbert 1948 Ehrlick, Al 1926 Ehrsam, A.W. 1897 Eisenhauer, Terry 1983 Ekeler, Mike 1991-92-93-94 Elder, Darrell K. 1960-61-62 Elder, Maurice L. 1934-35-36 Elder, Todd 1984-85-86 Elliot, George R. 1909-10 Elliott, Earl 1944 Ellis, Donald J. 1961 Ellis, Harlan 1943 Ellis, Ray 1936-37 Engelland, William 1941-42 Enin-Okut, James 1987-88-89-90 Enlow, Charles R. 1916-17-19 Enns, Karl C. 1925-26-27 Enns, Nicholas 1913-14 Epps, Aderius 2013 Epps, Frederick Wm. 1898 Epps, Jack 1983-84-85 Erickson, Oscar Jr. 1941-46 Erickson, William 1942 Erker, Andrew 2006-07-08 Errington, C. Hugh 1928-29 Ertz, Jesse 2014	FB TB RB	Fowler, George G. 1981-84-85. Fox, Phil 1896 Frankenhoff, C.A. 1917. Franks, 1899 Franz, John E. 1922. Frazee, Dennis 1974-75-76. Freeland, James R. 1933-34. Freeman, Al. 1927-28-29. Freeman, Gary L. 1972-73-74. Freeman, Josh 2006-07-08. Freeze, Colten 2008-09-10-11. French, John R. 1958-59. Frick, Forris 1944. Friedrich, Alan 1987-88-89. Frieson, Michael 2006. Frigon, Blake 1995-96. Fulhage, D.J. 2008-09. Fulhage, Cott A. 1981-82-83-84. Fulner, Brad 1985. Furey, James A. 1953-54-55. G Gale, J. Darrien 1980-81-82. Gallagher, William J. 1958-59-61. Gallagher, William J. 1958-59-61. Gallon, Eric 1989-91-92. Gangwish, Matt 1996-97. Gantz, Gabe 2008. Garber, Matt 1990-91-92. Garner, Laird 1990-91-93-93-98.	T T LB E DL T T OB TE DL T T T T T T T T T T T T T T T T T T	Gronkowski, Glenn 2013-14-15 Grosdidier, Jarrett 1994-95-96-97 Grosse, Ben E. 1956-57-58 Grush, Doug 1990-91 Guice, Gracen 1975 Guidry, Raphael 2008-09-10-11 Gump, Robert H. 1930 Gwinn, Francis 1942 H Hagg, Chris 1975-76 Haas, Harvey W. 1944-45 Habiger, Frank J. 1898 Hackl, Frank 1913 Hackney, Elmer 1937-38-39 Hackney, Gerald E. 1948-49 Hackney, Gerald E. 1948-49 Hackney, Troy 1996-97-98 Hafferty, John 1976-77-78 Haggman, E.A. 1905-06 Hahn, Isaac 1911 Hahn, Ray 1918-20-21-22 Hall, Joe 1999-2001 Hall, Olu 2008 Hall, Pat 1983-84-85 Halliburton, Willie 1986-87 Hamler, R.E. 1926-27 Hamlin, Howard E. 1942-45 Hamlin, Howard E. 1942-45 Hamlin, Howard E. 1942-45 Hamlin, Henneth 1939-40	FB TE HB HB FB FB FB FB LB FB LB FF FD CC CC
Damon, David 1995 Danieley, Edward L. 1963-64-65 Daniels, Robert M. 1981-82-83-84 Daniels, William 1928-29-30. Dansel, Jonathan 2003 Darland, Kirk 1974-75-76 Darnell, Lawrence A. 1933 Darter, Don A. 1959 Davenport, Clinton 1977 Davenport, Clinton 1977 Davenport, Ramon 1989 Davidson, Jamie 1975-77-78 Davis, Adam 2011-12 Davis, Andre 2014-15 Davis, Arrison 2011 Davis, Cornelius G. 1966-67-68 Davis, Daniel 2002 Davis, Shirley 1937-38 Davis, Shirley 1937-38 Davis, Surrell 2004-05 Davis, Will 2013-14-15 Davis, Will 2013-14-15 Davis, Mill 2013-14-15 D	G LB	Edwards, Jim B. 1934-35 Edwards, L.T. 1974-75 Edwards, Leon 1992-93-94 Edwards, Lewis Sidney 1899 Ehret, Delbert 1948 Ehrlick, Al 1926 Ehrsam, A.W. 1897 Eisenhauer, Terry 1983 Ekeler, Mike 1991-92-93-94 Elder, Darrell K. 1960-61-62 Elder, Maurice L. 1934-35-36 Elder, Todd 1984-85-86 Elliott, George R. 1909-10. Elliott, Earl 1944 Elliist, Danald J. 1961 Ellis, Harlan 1943 Ellis, Ray 1936-37 Engelland, William 1941-42 Enin-Okut, James 1937-88-89-90 Enlow, Charles R. 1916-17-19 Enns, Karl C. 1925-26-27 Enns, Nicholas 1913-14 Epps, Aderius 2013 Epps, Frederick Wm. 1898 Epps, Jack 1983-84-85 Erickson, Oscar Jr. 1941-46 Erickson, William 1942 Erker, Andrew 2006-07-08 Errington, C. Hugh 1928-29 Ertz, Jesse 2014 Estes, Loyd D. 1949	FB	Fowler, George G. 1981-84-85. Fox, Phil 1896 Frankenhoff, C.A. 1917. Franks, 1899 Franz, John E. 1922. Frazee, Dennis 1974-75-76. Freeland, James R. 1933-34. Freeman, AH. 1927-28-29. Freeman, Gary L. 1972-73-74. Freeman, John E. 1922. Freeze, Cotten 2008-09-10-11. French, John R. 1958-59. Frick, Forris 1944. Friedrich, Alan 1987-88-89. Frieson, Michael 2006. Frigon, Blake 1995-96. Fulhage, D.J. 2008-09. Fulhage, Cott A. 1981-82-83-84. Fulner, Brad 1985. Furey, James A. 1953-54-55. G Gale, J. Darren 1980-81-82. Gallagher, William J. 1958-59-61. Gallon, Eric 1989-91-92. Gangwish, Matt 1996-97. Gantz, Gabe 2008. Garber, Matt 1990-91-92. Garner, Laird 1990-91. Garcia, James 1995-96-97-98. Garrett, David 2009-10-11.	T T LB LB E DL T T QB C C C C C C C C C C C C C C C C C C	Gronkowski, Glenn 2013-14-15 Grosdidier, Jarrett 1994-95-96-97 Grosse, Ben E. 1956-57-58 Grush, Doug 1990-91 Guice, Gracen 1975 Guidry, Raphael 2008-09-10-11 Gump, Robert H. 1930 Gwinn, Francis 1942 H Hagg, Chris 1975-76 Haas, Harvey W. 1944-45 Habiger, Frank J. 1898 Hackl, Frank 1913 Hackney, Elmer 1937-38-39 Hackney, Gerald E. 1948-49 Hackney, Troy 1996-97-98 Hafferty, John J. 2004-05-06 Hahn, Isaac 1911 Haggman, E.A. 1905-06 Hahn, Isaac 1911 Hahn, Ray 1918-20-21-22 Hall, Joe 1999-2001 Hall, Olu 2008 Hall, Pat 1983-84-85 Hamler, David 2003 Hamler, R.E. 1926-27 Hamlin, Howard E. 1942-45 Hamlin, Howard E. 1942-45 Hamlin, Howard E. 1942-45 Hamlin, Kenneth 1939-40 Hamm, Lucas 2010	FB TE HB HB FB FB FB FS FS DB DB DB FB CC CC FF FB
Damon, David 1995 Danieley, Edward L. 1963-64-65 Daniels, Robert M. 1981-82-83-84 Daniels, William 1928-29-30. Dansel, Jonathan 2003 Darland, Kirk 1974-75-76 Darnell, Lawrence A. 1933 Darter, Don A. 1959 Davenport, Clinton 1977 Davenport, Clinton 1977 Davenport, Ramon 1989. Davidson, Jamie 1975-77-78 Davis, Adam 2011-12 Davis, Arrison 2011 Davis, Cornelius G. 1966-67-68 Davis, Daniel 2002 Davis, Shirley 1937-38 Davis, Surrell 2004-05 Davis, Will 2013-14-15 Dawson, LeRoy M. 1946-47 Dayhoff, Harold J. 1924-25-27 Dean, Jimmy 1995-96 Dean, Kent 1984-85-86-87 DeArmond, Will 1899-1900 DeBitetto, George, L. 1954-55 DeBord, Joe W. 1938-39 DeLaHunt, Tom 1975-76 Delarue, Frank 2008, 2010 Demby, Reggie 1985 Denmark, Demetric 1996-97 Dennis, Davin 2002-03-04-05 Dem H. 1899	G LB	Edwards, Jim B. 1934-35 Edwards, L. T. 1974-75 Edwards, Lewis Sidney 1899 Ehret, Delbert 1948 Ehrlick, Al 1926 Ehrsam, A.W. 1897 Eisenhauer, Terry 1983 Ekeler, Mike 1991-92-93-94 Elder, Darrell K. 1960-61-62 Elder, Maurice L. 1934-35-36 Elder, Todd 1984-85-86 Elliot, George R. 1999-10 Elliott, Earl 1944 Elliott, Larry A. 1954 Ellis, Donald J. 1961 Ellis, Harlan 1943 Ellis, Ray 1936-37 Engelland, William 1941-42 Enin-Okut, James 1987-88-89-90 Enlow, Charles R. 1916-17-19 Enns, Karl C. 1925-26-27 Enns, Nicholas 1913-14 Epps, Frederick Wm. 1898 Epps, Jack 1983-84-85 Erickson, William 1942 Erirker, Andrew 2006-07-08 Errington, C. Hugh 1928-29 Ertz, Jesse 2014 Estes, Lloyd D. 1949 Estes, Eloss D. 1945-48-49-50	FB TB RB	Fowler, George G. 1981-84-85. Fox, Phil 1896 Frankenhoff, C.A. 1917. Franks, 1899 Franz, John E. 1922. Frazee, Dennis 1974-75-76. Freeland, James R. 1933-34. Freeman, A.H. 1927-28-29. Freeman, Gary L. 1972-73-74. Freeman, Josh 2006-07-08. Freeze, Cotten 2008-09-10-11. French, John R. 1958-59 Frick, Forris 1944. Friedrich, Alan 1987-88-89 Frieson, Michael 2006. Frigon, Blake 1995-96. Fulhage, D.J. 2008-09. Fulhage, Scott A. 1981-82-83-84. Fulner, Brad 1985. Furey, James A. 1953-54-55. G Gale, J. Darren 1980-81-82. Gallagher, Cliff 1918-19. Gallagher, William J. 1958-59-61. Gallagher, William J. 1958-59-61. Gallon, Eric 1989-91-92. Gangwish, Matt 1996-97. Gartz, Gabe 2008. Garber, Matt 1990-91-92. Garmer, Laird 1990-91. Garcia, James 1995-96-97-98. Gararet, David 2009-10-11. Garst, Kyle 1992.	T T LB LB E DL T T OLD T T T T T T T T T T T T T T T T T T T	Gronkowski, Glenn 2013-14-15 Grosdidier, Jarrett 1994-95-96-97 Grosse, Ben E. 1956-57-58 Grush, Doug 1990-91 Guice, Gracen 1975 Guidy, Raphael 2008-09-10-11 Gump, Robert H. 1930 Gwinn, Francis 1942 H Hagg, Chris 1975-76 Haas, Harvey W. 1944-45 Habiger, Frank J. 1898 Hackler, Frank 1913 Hackney, Elmer 1937-38-39 Hackney, Gerald E. 1948-49 Hackney, Troy 1996-97-98 Hadsey, Troy 1996-97-98 Haggman, E.A. 1905-06 Hafferty, John J. 2004-05-06 Hafferty, John 1976-77-78 Haggman, E.A. 1905-06 Hall, Pat 1983-84-85 Halliburton, Willie 1986-87 Hamel, David 2003 Hamler, R.E. 1926-27 Hamlin, Howard E. 1942-45 Hamlin, Howard E. 1942-45 Hamlin, Kenneth 1939-40 Hamm, Lucas 2010 Hamms, Ethan 2013	FB
Damon, David 1995 Danieley, Edward L. 1963-64-65 Daniels, Robert M. 1981-82-83-84 Daniels, William 1928-29-30. Dansel, Jonathan 2003 Darland, Kirk 1974-75-76 Darnell, Lawrence A. 1933 Darter, Don A. 1959 Davenport, Clinton 1977 Davenport, Clinton 1977 Davenport, Ramon 1989. Davidson, Jamie 1975-77-78 Davis, Andre 2014-15 Davis, Arrison 2011 Davis, Cornelius G. 1966-67-68 Davis, Daniel 2002 Davis, Shirley 1937-38 Davis, Surrell 2004-05 Davis, Will 2013-14-15 Dawson, LeRoy M. 1946-47 Dayhoff, Harold J. 1924-25-27 Dean, Jimmy 1995-96 Dean, Kent 1984-85-86-87 DeArmond, Will 1899-1900 DeBitetto, George, L. 1954-55 DeBord, Joe W. 1938-39 DeLaHunt, Tom 1975-76 Delarue, Frank 2008, 2010 Demby, Reggie 1985 Denmark, Demetric 1996-97 Dennis, Davin 2002-03-04-05 Demr, Arlan W. 1956	G LB	Edwards, Jim B. 1934-35 Edwards, L.T. 1974-75 Edwards, Leon 1992-93-94 Edwards, Lewis Sidney 1899 Ehret, Delbert 1948 Ehrlick, Al 1926 Ehrsam, A.W. 1897 Eisenhauer, Terry 1983 Ekeler, Mike 1991-92-93-94 Elder, Darrell K. 1960-61-62 Elder, Maurice L. 1934-35-36. Elder, Todd 1984-85-86 Elliot, George R. 1909-10. Elliott, Earl 1944 Ellis, Donald J. 1961 Ellis, Rarlan 1943 Ellis, Ray 1936-37 Engelland, William 1941-42 Enin-Okut, James 1987-88-89-90 Enlow, Charles R. 1916-17-19 Enns, Karl C. 1925-26-27 Enns, Nicholas 1913-14 Epps, Aderius 2013 Epps, Frederick Wm. 1898 Epps, Jack 1983-84-85 Erickson, Oscar Jr. 1941-46 Errickson, William 1942 Erker, Andrew 2006-07-08 Errington, C. Hugh 1928-29 Ertz, Jesse 2014 Estes, Ross O. 1945-48-49-50 Eteuini, Malo 1978	FB	Fowler, George G. 1981-84-85. Fox, Phil 1896 Frankenhoff, C.A. 1917. Franks, 1899 Franz, John E. 1922. Frazee, Dennis 1974-75-76. Freeland, James R. 1933-34. Freeman, A.H. 1927-28-29. Freeman, Gary L. 1972-73-74. Freeman, Josh 2006-07-08. Freeze, Cotten 2008-09-10-11. French, John R. 1958-59. Frick, Forris 1944. Friedrich, Alan 1987-88-89. Frieson, Michael 2006. Frigon, Blake 1995-96. Fulhage, D.J. 2008-09. Fulhage, Scott A. 1981-82-83-84. Fulner, Brad 1985. Furey, James A. 1953-54-55. Gale, J. Darren 1980-81-82. Gallagher, Killiam J. 1958-59-61. Gallon, Eric 1989-91-92. Gangwish, Matt 1996-97. Garter, Matt 1990-91-92. Garner, Laird 1990-91. Garcia, James 1995-96-97-98. Garrett, David 2009-10-11. Garst, Kyle 1992. Garrett, David 2009-10-11. Garst, Kyle 1992. Garrett, 1992.	T LB E E DL T T OLD T T T T T T T T T T T T T T T T T T T	Gronkowski, Glenn 2013-14-15 Grosdidier, Jarrett 1994-95-96-97 Grosse, Ben E. 1956-57-58 Grush, Doug 1990-91 Guice, Gracen 1975 Guidry, Raphael 2008-09-10-11 Gump, Robert H. 1930 Gwinn, Francis 1942 H Hagg, Chris 1975-76 Haas, Harvey W. 1944-45 Habiger, Frank J. 1898 Hackl, Frank 1913 Hackney, Elmer 1937-38-39 Hackney, Gerald E. 1948-49 Hackney, Troy 1996-97-98 Hafferty, John 1976-77-78 Haggman, E.A. 1905-06 Hafferty, John 1976-77-78 Haggman, E.A. 1905-06 Hall, Pat 1983-84-85 Halliburton, Willie 1986-87 Hamle, David 2003 Hamer, R.E. 1926-27 Hamlin, Howard E. 1942-45 Hamlin, Kenneth 1939-40 Hammes, Ethan 2013 Hammond, A.L. 1909-10	FB TE HB HB FB FB FB FS FS FS C C C FB FB FB FFB FS
Damon, David 1995 Danieley, Edward L. 1963-64-65 Daniels, Robert M. 1981-82-83-84 Daniels, William 1928-29-30 Dansel, Jonathan 2003 Darfand, Kirk 1974-75-76 Dannell, Lawrence A. 1933 Darfer, Don A. 1959 Davenport, Clinton 1977 Davenport, Ramon 1989 Davidson, Jamie 1975-77-78 Davis, Adam 2011-12 Davis, Cornelius G. 1966-67-68 Davis, Arrison 2011 Davis, Cornelius G. 1966-67-68 Davis, Daniel 2002 Davis, Shiridey 1937-38 Davis, Surrell 2004-05 Davis, Will 2013-14-15 Dawson, LeRoy M. 1946-47 Dayhoff, Harold J. 1924-25-27 Dean, Jimmy 1995-96 Dean, Kent 1984-85-86-87 DeArmond, Will 1899-1900 DeBitetto, George, L. 1954-55 DeBord, Joe W. 1938-39 DeLaHunt, Tom 1975-76 Delarue, Frank 2008, 2010 Demby, Reggie 1985 Denmark, Demetric 1996-97 Dennis, Davin 2002-03-04-05 Derm, H.L. 1899 Dettmer, Arlan W. 1956 Devore, Chris 2001	G LB	Edwards, Jim B. 1934-35 Edwards, L. T. 1974-75 Edwards, Lewis Sidney 1899 Ehret, Delbert 1948 Ehrlick, Al 1926 Ehrsam, A.W. 1897 Eisenhauer, Terry 1983 Ekeler, Mike 1991-92-93-94 Elder, Darrell K. 1960-61-62 Elder, Maurice L. 1934-35-36 Elder, Todd 1984-85-86 Elliot, George R. 1999-10 Elliott, Earl 1944 Elliott, Larry A. 1954 Ellis, Donald J. 1961 Ellis, Harlan 1943 Ellis, Ray 1936-37 Engelland, William 1941-42 Enin-Okut, James 1987-88-89-90 Enlow, Charles R. 1916-17-19 Enns, Karl C. 1925-26-27 Enns, Nicholas 1913-14 Epps, Frederick Wm. 1898 Epps, Jack 1983-84-85 Erickson, William 1942 Erirker, Andrew 2006-07-08 Errington, C. Hugh 1928-29 Ertz, Jesse 2014 Estes, Lloyd D. 1949 Estes, Eloss D. 1945-48-49-50	FB	Fowler, George G. 1981-84-85. Fox, Phil 1896 Frankenhoff, C.A. 1917. Franks, 1899 Franz, John E. 1922. Frazee, Dennis 1974-75-76. Freeland, James R. 1933-34. Freeman, A.H. 1927-28-29. Freeman, Gary L. 1972-73-74. Freeman, Josh 2006-07-08. Freeze, Cotten 2008-09-10-11. French, John R. 1958-59 Frick, Forris 1944. Friedrich, Alan 1987-88-89 Frieson, Michael 2006. Frigon, Blake 1995-96. Fulhage, D.J. 2008-09. Fulhage, Scott A. 1981-82-83-84. Fulner, Brad 1985. Furey, James A. 1953-54-55. G Gale, J. Darren 1980-81-82. Gallagher, Cliff 1918-19. Gallagher, William J. 1958-59-61. Gallagher, William J. 1958-59-61. Gallon, Eric 1989-91-92. Gangwish, Matt 1996-97. Gartz, Gabe 2008. Garber, Matt 1990-91-92. Garmer, Laird 1990-91. Garcia, James 1995-96-97-98. Gararet, David 2009-10-11. Garst, Kyle 1992.	T T LB LB E DL T T OLD T T T T T T T T T T T T T T T T T T T	Gronkowski, Glenn 2013-14-15 Grosdidier, Jarrett 1994-95-96-97 Grosse, Ben E. 1956-57-58 Grush, Doug 1990-91 Guice, Gracen 1975 Guidy, Raphael 2008-09-10-11 Gump, Robert H. 1930 Gwinn, Francis 1942 H Hagg, Chris 1975-76 Haas, Harvey W. 1944-45 Habiger, Frank J. 1898 Hackler, Frank 1913 Hackney, Elmer 1937-38-39 Hackney, Gerald E. 1948-49 Hackney, Troy 1996-97-98 Hadsey, Troy 1996-97-98 Haggman, E.A. 1905-06 Hafferty, John J. 2004-05-06 Hafferty, John 1976-77-78 Haggman, E.A. 1905-06 Hall, Pat 1983-84-85 Halliburton, Willie 1986-87 Hamel, David 2003 Hamler, R.E. 1926-27 Hamlin, Howard E. 1942-45 Hamlin, Howard E. 1942-45 Hamlin, Kenneth 1939-40 Hamm, Lucas 2010 Hamms, Ethan 2013	FB TE HB FB FB FB FS FS FS C C C C FB FB HB
Damon, David 1995 Danieley, Edward L. 1963-64-65 Daniels, Robert M. 1981-82-83-84 Daniels, William 1928-29-30. Dansel, Jonathan 2003 Darland, Kirk 1974-75-76 Darnell, Lawrence A. 1933 Darter, Don A. 1959 Davenport, Clinton 1977 Davenport, Clinton 1977 Davenport, Ramon 1989. Davidson, Jamie 1975-77-78 Davis, Andre 2014-15 Davis, Arrison 2011 Davis, Cornelius G. 1966-67-68 Davis, Daniel 2002 Davis, Shirley 1937-38 Davis, Surrell 2004-05 Davis, Will 2013-14-15 Dawson, LeRoy M. 1946-47 Dayhoff, Harold J. 1924-25-27 Dean, Jimmy 1995-96 Dean, Kent 1984-85-86-87 DeArmond, Will 1899-1900 DeBitetto, George, L. 1954-55 DeBord, Joe W. 1938-39 DeLaHunt, Tom 1975-76 Delarue, Frank 2008, 2010 Demby, Reggie 1985 Denmark, Demetric 1996-97 Dennis, Davin 2002-03-04-05 Demr, Arlan W. 1956	G LB	Edwards, Jim B. 1934-35 Edwards, L.T. 1974-75 Edwards, Leon 1992-93-94 Edwards, Lewis Sidney 1899 Ehret, Delbert 1948 Ehrlick, Al 1926 Ehrsam, A.W. 1897 Eisenhauer, Terry 1983 Ekeler, Mike 1991-92-93-94 Elder, Darrell K. 1960-61-62 Elder, Maurice L. 1934-35-36 Elder, Todd 1984-85-86 Elliot, Ceorge R. 1909-10 Elliott, Earl 1944 Ellis, Donald J. 1961 Ellis, Harlan 1943 Ellis, Ray 1936-37 Engelland, William 1941-42 Enin-Okut, James 1987-88-89-90 Enlow, Charles R. 1916-17-19 Enns, Karl C. 1925-26-27 Enns, Nicholas 1913-14 Epps, Aderius 2013 Epps, Frederick Wm. 1898 Epps, Jack 1983-84-85 Erickson, Oscar Jr. 1941-46 Erickson, William 1942 Erker, Andrew 2006-07-08 Errington, C. Hugh 1928-29 Ertz, Jesse 2014 Estes, Lloyd D. 1949 Estes, Ross O. 1945-48-49-50 Eteuini, Malo 1978 Eubanks, Willone E. 1972-73	FB	Fowler, George G. 1981-84-85. Fox, Phil 1896 Frankenhoff, C.A. 1917. Franks, 1899 Franz, John E. 1922. Frazee, Dennis 1974-75-76. Freeland, James R. 1933-34. Freeman, A.H. 1927-28-29. Freeman, Gary L. 1972-73-74. Freeman, Josh 2006-07-08. Freeze, Colten 2008-09-10-11. French, John R. 1958-59. Frick, Forris 1944. Friedrich, Alan 1987-88-89. Frieson, Michael 2006. Frigon, Blake 1995-96. Fulhage, D.J. 2008-09. Fulhage, Cott A. 1981-82-83-84. Fulner, Brad 1985. Furey, James A. 1953-54-55. Gale, J. Darrien 1980-81-82. Gallagher, William J. 1958-59-61. Gallon, Eric 1989-91-92. Gangwish, Matt 1996-97. Gantz, Gabe 2008. Garber, Matt 1990-91. Garcia, James 1995-96-97-98. Garrett, David 2009-10-11. Garty, Matt 1986-87. Garver, Matt 1986-87.	T T LB LB E DL T T OLD T T T T T T T T T T T T T T T T T T T	Gronkowski, Glenn 2013-14-15 Grosdidier, Jarrett 1994-95-96-97 Grosse, Ben E. 1956-57-58 Grush, Doug 1990-91 Guice, Gracen 1975 Guidry, Raphael 2008-09-10-11 Gump, Robert H. 1930 Gwinn, Francis 1942 H Hagg, Chris 1975-76 Haas, Harvey W. 1944-45 Habiger, Frank J. 1898 Hackl, Frank 1913 Hackney, Elmer 1937-38-39 Hackney, Gerald E. 1948-49 Hackney, Gerald E. 1948-49 Hackney, Troy 1996-97-98 Hafferty, John 1976-77-78 Hageman, 1901 Haggman, E.A. 1905-06 Hahn, Isaac 1911 Hahn, Ray 1918-20-21-22 Hall, Joe 1999-2001 Hall, Jolu 2008 Hall, Pat 1983-84-85 Halliburton, Willie 1986-87 Hamel, David 2003 Hammer, E. 1926-27 Hamlin, Howard E. 1942-45 Hamlin, Kenneth 1939-40 Hamm, Lucas 2010 Hammend, Le 1926-27	FB TE HB FB FB FB FS FS FS C C C C FB FB HB

Handy, Caleb 2005-06	
Hanley, Brien 1997-98.	
Hannaĥ, Paul 1938-39 C Holakeituai, Peni 2003 OL Johnston, Kenneth K. 1948-49-50 FB Krebs, Donald E. 1962-63 Hanney, Paul W. 1967-68-69 LB Holland, Rolla B. 1934-35-36 C Jolley, Alvin 1918 Krizan, Robert L. 1957 Hanson, Tim 1986-87 QB Hollis, Kevin 2006 DB Jones, Al 1988-89-90-91 TE Krueger, Anthony F. 1935-36-37 Hanson, Tach 2009-10-11 OL Holloman, Cliff 1999 DT Jones, Charles 2014-15 RB Krull, Jon 1987-88-89-90. Harbert, Darrell 1991-92-93-94 DT Holman, William M. 1971-72-73 BB Jones, David R. 1966-67-68 WR Krull, Jon 1987-88-89-90. Harding, Andrew L. 1981-83-84-85 G Holmbeck, John M. 1971 DE Jones, Charles 2014-15 RB Krull, Leslis E. 1957-58 Harding, Andrew L. 1981-83-84-85 G Holmbeck, John M. 1971 DE Jones, Gregory E. 1971-72-73 LB Kuhn, Michael J. 1968-69-70. Hardy, Eric 1994 P Hood, Demonte 2013-14-15 DL Jones, Kerivas, 18-71-72 TE Haresnape, David 1990 G Hood, Richard 1945 C Jones, Learny C. 1959 Harper, Chris 2010-11-12 WR Hoppas, Dean 1945 RB Jones, Marion J. 1945 DB Hopper, George 1911 DE Hops, David 1968-69-70. RB Harrison, Old 1935-6 DL Hopper, George 1911 Jones, Marion J. 1945 Des, Namion J. 1946-47 Des Laddish, George P. 1955-56-	FB
Hanney, Paul W. 1967-68-69	
Hanson, Tim 1986-87. QB Hollis, Kevin 2006. DB Jones, Bret 2004. DB Kruger, David 1987-89. Hanson, Zach 2009-10-11. OL Holloman, Cliff 1999. DT Jones, Charles 2014-15. RB Krull, Jon 1987-88-89-90. Harbert, Darrell 1991-92-93-94. DT Holman, William M. 1971-72-73. FB Jones, Daniel C. 1956-57-58. FB Krull, Leslie E. 1957-88-89. DB Holmes, Jacob C. 1910-11. T Jones, Gregory E. 1971-72-73. LB Kuhn, Michael J. 1968-69-70. Hardwick, Conrad E. 1960-61-62. G Holmbes, Jacob C. 1910-11. T Jones, Gregory E. 1971-72-73. LB Kuhn, Michael J. 1968-69-70. Hardwick, Conrad E. 1960-61-62. G Holsinger, Joe F. 1925-26-27. HB Jones, Judah 2014. WR Kuklenski, Dave 1976-77-78. Hardy, Eric 1994. P Hood, Demonte 2013-14-15. DL Jones, Kevin S. 1971-72. TE Kupersmith, Jordan 2015. Harson, Pavid 1990. G Hood, Richard 1945. C Jones, Larry C. 1959. Harns, Huston 2004. LB Hooper, Frank G. 1950. RB Jones, Lee 1941. B Harold, Brandon 2008, 2010. DE Hopkins, Larry P. 1971-72. G Jones, Marion J. 1945. Lacy, Ronald F. 1961-62. Harper, Chris 2010-11-12. WR Hoppas, Dean 1945. RB Jones, Nate 1977. DB Laddish, George P. 1955-56-57. Harris, Chard 1945. FB Hopper, George 1911. Jones, Oliver 1975. NG Lafferty, Gary Lee 1959-60. Harris, Chard 1945. FB Hoppock, Douglas G. 1978-79-80-82. T Jones, Norny Ray 1988. TB Laffin, R.D. 1910. Harrison, John 1935-36. DL Horchem, Brad 1976-77-78-79. FS Jones, Victor 1946-47. QB Lambert, Brad 1984-85-86-87. Harrison, Stephen 2009-10. DB Horchem, Travis 2003. DB Jones, Willie Lee 1963-66-65. T Lambing, Rajph M. 1957-58-59. Harrison, Stephen 2009-10. DB Horchem, Travis 2003. DB Jones, Millie Lee 1963-66-65. T B Lambing, Rajph M. 1957-58-59. Lamur, Emmanuel 2001-01. Lambing, Rajph M. 1957-77-78-79. DT Jordan, Tony 1984-85-68-87. T B Lamur, Emmanuel 2001-01. Lambing, Rajph M. 1957-77-78-79. DE Julian, Robert E. 1949-50. G Lamur, Sammuel 2010-11.	
Hanson, Zach 2009-10-11. OL Holloman, Cliff 1999. DT Jones, Charles 2014-15. RB Krull, Jon 1987-88-89-90. Harbert, Darrell 1991-92-93-94. DT Holman, William M. 1971-72-73. FB Jones, David R. 1966-67-68. WR Krysl, Jerry 1924-25-26. Harding, Andrew L. 1981-83-84-85. G Holmbeck, John M. 1971. DE Jones, Gregory E. 1971-72-73. LB Kuhn, Michael J. 1968-69-70. Hardwick, Conrad E. 1960-61-62. G Holsinger, Joe F. 1925-26-27. HB Jones, Judah 2014. WR Kuklenski, Dave 1976-77-78. Hardy, Eric 1994. P Hood, Demonte 2013-14-15. DL Jones, Kevin S. 1971-72. TE Kupersmith, Jordan 2015. Harsnape, David 1990. G Hook, Richard 1945. C Jones, Larry C. 1959. Harlord, Brandon 2008, 2010. DE Hopkins, Larry P. 1971-72. G Jones, Marion J. 1945. Laddish, George P. 1955-66-57. Harper, Chris 2010-11-12. WR Hoppas, Dean 1945. RB Jones, Nate 1977. DB Laddish, George P. 1955-66-57. Harris, Richard 1945. FB Hopper, George 1911 Jones, Sonny Ray 1988. TB Laffin, R. D. 1910. Harrison, John 1935-36. DL Horchem, Brad 1976-77-78-79. FS Jones, Wictor 1946-47. QB Lambert, Brad 1984-85-86-87. Harrison, Russell 1988-69-70. TB Horchem, Travis 2003. DB Jones, Wille Lee 1963-64-65. T Lambing, Ralph M. 1957-58-59. Harrison, Glen 1390-31. Houchin, Rob 1976-77-78-9. DT Jordan, Rondy 2002. CB Lamone, Brian 2000-10-21. Harshberger, Gary 1985-86. TE Houchin, Thomas 2001-02-03. DE Julian, Robert E. 1949-50. G Lamor, Sammuel 2010-11.	
Harbert, Darrell 1991-92-93-94. DT Holman, William M. 1971-72-73. FB Jones, Daniel C. 1956-57-58. FB Krull, Leslie E. 1957-58. Harding, Russell 1944-45. G Holmbeck, John M. 1971 DE Jones, David R. 1966-67-68. WR Krysl, Jerry 1924-25-26. Harding, Andrew L. 1981-83-84-85. G Holmes, Jacob C. 1910-11. T Jones, Gregory E. 1971-72-73. LB Kuhn, Michael J. 1968-69-70. Hardwick, Conrad E. 1960-61-62. G Holsinger, Joe F. 1925-26-27. HB Jones, Judah 2014. WR Kuklenski, Dave 1976-77-78. Hardy, Eric 1994. P Hood, Demonte 2013-14-15. DL Jones, Kevin S. 1971-72. TE Kupersmith, Jordan 2015. Hardshappen, David 1990. G Hook, Richard 1945. C Jones, Larry C. 1959. Harding, Brandon 2008, 2010. DE Hopkins, Larry P. 1971-72. G Jones, Marion J. 1945. Lacy, Ronald F. 1961-62. Harper, Chris 2010-11-12. WR Hoppas, Dean 1945. RB Jones, Nate 1977. DB Laddish, George P. 1955-56-57. Harper, Erick 1986-87-88-89. DB Hopper, George 1911. Jones, Sonny Ray 1988. TB Lafflin, R. D. 1910. Harrison, John 1935-36. DL Horchem, Brad 1976-77-78-79. FS Jones, Victor 1946-47. QB Lambert, Brad 1984-85-86-87. Harrison, Russell 1968-69-70. TB Horchem, Travis 2003. DB Jones, Willie Lee 1963-64-65. T Lambing, Ralph M. 1957-58-59. Harrison, Richard 2009-10. DB Hostrup, Kason 2014. OL Jordan, Randy 2002. CB Lamone, Bran 2000-01-02. Harrison, Robert E. 1949-50. G Lamor, Sammuel 2010-11.	
Hardin, Russell 1944-45. G Holmbeck, John M. 1971. DE Jones, David R. 1966-67-68. WR Krysl, Jerry 1924-25-26. Harding, Andrew L. 1981-83-84-85. G Holmes, Jacob C. 1910-11 T Jones, Gregory E. 1971-72-73 LB Kuhn, Michael J. 1968-69-70. Hardwick, Conrad E. 1960-61-62 G Holsinger, Joe F. 1925-26-27. HB Jones, Judah 2014. WR Kuklenski, Dave 1976-77-78. Hardwick, Conrad E. 1960-61-62 G Hood, Richard 1945. DL Jones, Kevin S. 1971-72 TE Kupersmith, Jordan 2015. Haresnape, David 1990. G Hood, Richard 1945. C Jones, Larry C. 1959 Jones, Larry C. 1959 Jones, Larry C. 1959 Jones, Marion J. 1945 Lacy, Ronald F. 1961-62. Harper, Chris 2010-11-12. WR Hoppas, Dean 1945. RB Jones, Nate 1977. DB Laddish, George P. 1955-56-57. Harper, Erick 1986-87-88-89. DB Hopper, George 1911 Jones, Sonny Ray 1988. TB Lafflin, R.D. 1910. Harrison, John 1935-36 DL Horchem, Brad 1976-77-78-79. FS Jones, Victor 1946-47. QB Lambert, Brad 1984-85-86-87. Harrison, Russell 1968-69-70. TB Horchem, Travis 2003. DB Jones, Willie Lee 1963-64-65. T Lambing, Ralph M. 1957-58-59. Harrison, Glen 1930-31. Houchin, Rob 1976-77-78-79. DT Jordan, Tony 1984-85-86-87. TB Lamure, Sammuel 2010-11. Harshberger, Gary 1985-86. TE Houchin, Thomas 2001-02-03. DE Julian, Robert E. 1949-50. G Lamour, Sammuel 2010-11.	
Hardwick, Conrad E. 1960-61-62	
Hardy, Eric 1994	
Haresnape, David 1990 G Hood, Richard 1945 C Jones, Larry C. 1959 Harms, Huston 2004 LB Hooper, Frank G. 1950 RB Jones, Lee 1941 B Lacy, Ronald F. 1961-62 Harold, Brandon 2008, 2010 DE Hopkins, Larry P. 1971-72 G Jones, Marion J. 1945 Laddish, George P. 1955-56-57 Harper, Erick 1986-87-88-89 DB Hopper, George 1911 Jones, Oliver 1975 NG Lafferty, Gary Lee 1959-60 Harris, Richard 1945 FB Hoppck, Douglas G. 1978-79-80-82 T Jones, Sonny Ray 1988 TB Lafflin, R.D. 1910 Harrison, John 1935-36 DL Horchem, Brad 1976-77-78-79 FS Jones, Victor 1946-47 QB Lambert, Brad 1984-85-86-87 Harrison, Russell 1968-69-70 TB Horchem, Travis 2003 DB Jones, Willie Lee 1963-64-65 T Lambing, Ralph M. 1957-58-59 Harrison, Stephen 2009-10 DB Hostrup, Kason 2014 OL Jordan, Randy 2002 CB Lamone, Brian 2000-10-20 Harsh, Glen 1930-31 Houchin, Rob 1976-77-78-79 DT Jordan, Tony 1984-85-86-87 TB Lamur, Emmanuel 2001-01-11 Harshberger, Gary 1985-86 TE Houchin, Thomas 2001-02-03 DE Julian, Robert E. 1949-50 G Lamur, Sammuel 2010-11	
Harold, Brandon 2008, 2010. DE Hopkins, Larry P. 1971-72. G Jones, Marion J. 1945 Lacy, Ronald F. 1961-62. Harper, Chris 2010-11-12. WR Hoppas, Dean 1945. RB Jones, Nate 1977. DB Laddish, George P. 1955-56-57. Harper, Erick 1986-87-88-89. DB Hopper, George 1911 Jones, Oliver 1975. NG Lafferty, Gary Lee 1959-60. Harrison, John 1935-36. DL Horchem, Brad 1976-77-78-79. FS Jones, Sonny Ray 1988. TB Laflin, R. D. 1910. Harrison, Russell 1968-69-70. TB Horchem, Travis 2003. DB Jones, Wiltie Lee 1963-64-65. T Lambing, Ralph M. 1957-58-59. Harrison, Stephen 2009-10. DB Hostrup, Kason 2014. OL Jordan, Randy 2002. CB Lamone, Brian 2000-10-20. Harsh, Glen 1930-31. Houchin, Rob 1976-77-78-79. DT Jordan, Tony 1984-85-86-87. TB Lamur, Emmanuel 2000-10-11. Harshberger, Gary 1985-86. TE Houchin, Thomas 2001-02-03. DE Julian, Robert E. 1949-50. G Lamur, Sammuel 2010-11.	
Harper, Chris 2010-11-12	
Harper, Erick 1986-87-88-89. DB Hopper, George 1911 Jones, Oliver 1975. NG Lafferty, Gary Lee 1959-60. Harris, Richard 1945. FB Hoppock, Douglas G. 1978-79-80-82 T Jones, Sonny Ray 1988. TB Laffin, R.D. 1910. Harrison, John 1935-36. DL Horchem, Brad 1976-77-78-79 FS Jones, Victor 1946-47. QB Lambert, Brad 1984-85-86-87. Harrison, Russell 1968-69-70 TB Horchem, Travis 2003. DB Jones, Willie Lee 1963-64-65 T Lambing, Ralph M. 1957-58-59. Harrison, Stephen 2009-10 DB Hostrup, Kason 2014. OL Jordan, Randy 2002. CB Lamone, Brian 2000-10-12. Harsh, Glen 1930-31 Houchin, Rob 1976-77-78-79. DT Jordan, Tony 1984-85-86-87. TB Lamur, Emmanuel 2001-01-11. Harshberger, Gary 1985-86. TE Houchin, Thomas 2001-02-03. DE Julian, Robert E. 1949-50. G Lamur, Sammuel 2010-11.	
Harris, Richard 1945	
Harrison, Russell 1968-69-70 TB Horchem, Travis 2003 DB Jones, Willie Lee 1963-64-65 T Lambing, Ralph M. 1957-58-59 Harrison, Stephen 2009-10 DB Hostrup, Kason 2014 OL Jordan, Randy 2002 CB Lamone, Brian 2000-01-02 Harsh, Glen 1930-31 Houchin, Rob 1976-77-78-79 DT Jordan, Tony 1984-85-86-87 TB Lamur, Emmanuel 2009-10-11 Harshberger, Gary 1985-86 TE Houchin, Thomas 2001-02-03 DE Julian, Robert E. 1949-50 G Lamur, Sammuel 2010-11	C
Harrison, Stephen 2009-10 DB Hostrup, Kason 2014 OL Jordan, Randy 2002 CB Lamone, Brian 2000-01-02 Harsh, Glen 1930-31 Houchin, Rob 1976-77-78-79 DT Jordan, Tony 1984-85-86-87 TB Lamur, Emmanuel 2009-10-11 Harshberger, Gary 1985-86 TE Houchin, Thomas 2001-02-03 DE Julian, Robert E. 1949-50 G Lamur, Sammuel 2010-11	
Harsh, Glen 1930-31 Houchin, Rob 1976-77-78-79 DT Jordan, Tony 1984-85-86-87 TB Lamur, Emmanuel 2009-10-11 Harshberger, Gary 1985-86 TE Houchin, Thomas 2001-02-03 DE Julian, Robert E. 1949-50 G Lamur, Sammuel 2010-11	
Harter, Bernard C. 1922-23-24	
Hartman, Tysyn 2008-09-10-11	
Hartshorn, Larry L. 1951-52-53-54T Howard, Darren 1996-97-98-99DE Kane, Dennis F. 1949-52G Langford, David J. 1964-65-66	
Hartwig, Charles 1911	
Hartwig, Fred 1913-14-15	
Harvey, Robert 1943. G Hraba, Adolph R. 1929-30-31. G Keady, Lloyd E. (Gene). 1956-57. HB Larson, Lyndon A. 1968-69	T
Harwood, Nathan D. 1915-16-17	НВ
100101, 100101 E. 1020 E-1	
Hasler, Harry 1930-31-32 Hubener, Joe 2014-15	
Haun, Harold L. 1960	
Haury, Earl 1943-44	
Hausman, Casey 2005	
Havley Chester 1924 HB Hughes Curtis 1983-84-85 DT Kelly Howard 1948 Lavender, Louis 2003-04	
Hawthorne, Henry E. 1969-70	
Hayes, Edward M. 1937	
Tayles, Jerry L. 1393-30	FB
Haymaker, H.H. 1913-14	
Hayries, 1912 Humphrey, Nevin 1980-80	
Talys, Barniey A. 1934-30-30	C
Heath, Clarence "Huck" 1941-2/46-7	
Heath, Dominique 2015WK Hunter, O.W. 1907-08	
Heath, RICHARO M. 1969-70-71. UL HUMBEY, KEVIN 2003-04 DE KODIE, KRY 2010-11. UL Lehman, Gale L. 1947	НВ
Hedberg, Axel 1974	DB
Hedges, Donald E. 1954 E. Husted, A. 1918	
Heinrichs, M.A. 1906-08-09 C Husted, H. 1916 Kilgore, Charles W. 1973-74-75 NG Leverett, Jarvis 2014	
Hot Margue 2011 12 12 Le Hitchine Affred 100E LD Villourh Pohoet 1042 42 OD LeWIS, LdIIIy 2002	
Helm, Adam 1998-99	
Hemmerling, Dwight F. 1968	WR
U	
Henderson, Shelby 1974-75	
Hennesy, Matt 1989 LB Irvin, Braden 2004	E
Henricks, Jordan 2006	
Henry, Maurice 1986-87-88-89	
Herds, Tyreese 1986-87-88-89FB Lindsey Robert 1980	
Hernandez, David C. 1971-73-74T Jackson, Andre 2013TE Kirk, Clarence B. 1904-05HB/QB Lininger, James H. 1950-51	E
Herndon, Courtney 2006-07-08-09	
Herrick, Eric 1989	
Herron, Mack W. 1968-69	0L
Hertzog, Brian 2008-09-10-11 LB Jackson, Nate 2014-15 DB Klaassen, Matt 1978 LB Lloyd, Ricky 2001 Lloyd, Ricky 2001 Hess, Chris 1995-96-97 LS Jackson, Pat 1989-90 RB Klawiter, Warren D. 1963-64-65 T Lockett, Aaron 1998-99-2000-01	
Heter, Richard 1979. DT Jackson, Rob 2006-07. DE Klebe, C.W. 2000. DT Lockett, Kevin 1993-94-59-96.	
Heun, Scott 1994-95 T Jackson, Tim 1985CB Klocke, Andy 1999-2000-01-02LB Lockett, Tyler 2011-12-13-14	WR
Hickman, Bryan 2001-02-03	
Hiebert, Weston 2012-13-14	
Hilburn, Adrian 2009-10	WR
Hilgendorf, Harold Lyster 1945	
Hill, T.N. 1896-97 Johnson, Chris 1997-98-99-2000DE Knowles, Brandon 1995-96-97-98LS Loomis, Jared 2011-12	
Hill, Thomas 2001-02-03	G
Hilliard, Don 1990	
Hilliard, Robert G. 1953-54	
Hitch, Ken 1977-78-79	LB
Hite, Don 1946 Johnson, Douglas 1982-83	LB/TE
Hixson, R.W. 1918-19	
Hmielewski, Jim 1991-92-93-94T Johnson, Jason 1993-94-95-96C Kovar, Ray E. 1959-60E Lutui, Vai 2011-12	DL
Hocutt, Kirby 1991-92-93-94	
Hoffman, Cory 2001-02	I

M		Meek, Donald 1924-25-26	НВ	Nery, Ronald D. 1953-54-55	Т	Peddicord, George 1944	
MacDonald, Tim 1984-85-87	DT	Mehner, David Lee 1961-62		Nesmith, Kenneth L. 1954-55-56		Peluso, Ralph D. 1957-58-59	
Machen, James 1943		Meier, Dylan 2003-04, 2006		Neujahr, Quentin 1990-91-92-93	C	Pemberton, Greg 1981-82-83	
Mack, Eric 1980-81-82-83	FL	Meier, Gene R. 1956-57-58		Nevius, Harold 1948 Newell, Jack 1944	-	Pence, Edward L. 1951-52-53	E
Mack, James 1975		Meier, Shad 1997-98-99-2000 Meissenger, W.H. 1928-29		Newlan, Sean 2014-15		Pence, Royce 1946-47 Pennington, Carl 1973-74-75-76	IR
Mack, Jesse 2015		Melcher, Gary W. 1970-71-72		Newman, Terence 1999-2000-01-02		Penrod, Michael D. 1962-63-64	
Mack, Maurice 2003-04-05-06 Mack, Ryan 2015		Melody, William 1947		Newton, Grady 1983-84-86-87		Peries, Gavin 1997-98	
Mackey, Mark 1981		Menas, Thomas 1980-81-82		Newton, Mark K. 1981-82-83-84		Perry, James C. 1962-64-65	
Madden, Curtis 1988-89-90-91		Mendenhall, George 1942		Nichols, Ralph E. 1921-22-23		Perry, Marcus 2004-05-06-07	
Maddox, George 1932-33-34		Mendez, Jaime 1990-91-92-93		Nichols, Robert B. 1963-64-65		Peters, Chester 1942	
Madison, L.E. 1980-81-82-83		Menke, George G. 1896 Merrifield, Thomas 1974-75		Nichols, William 1939-40 Nicholson, Rodney O. 1965		Peters, Richard 1939-40-41 Peters, Stu 1982-84	
Madison, Tony 2004		Merrill. Fred L. 1971-73		Nickerson, Nelson 1981-82-83-84		Peterson, Gerald 1977	
Magee, Travon 2002		Merriman, Harry 1942-46-47		Nielson, H.T. 1897-1900-01		Peterson, George P. "Bud" 1972-74	
Magrath, L.A. 1918 Majeski, Bob 1983		Mersch, Ron 1975-76		Nieman, Elmer 1938-39	НВ	Peterson, Richard 1942	
Makalous, Clifford 1942		Meschke, David G. 1966		Niemoller, Al 1939-40		Petrie, Terry 2006-07	
Makalous, Kenneth 1939-40		Meyer, Derek 2006		Nigro, Alex 1928-29-30		Petrus, Arvyd P. 1968-69	
Mallon, Carl 1904-05-06	НВ	Meyer, Earl H. 1951-52-53 Meyers, Alfred 1929		Noblitt, David D. 1958-60-61 Noblitt, Robert L. 1961		Pfeifer, Ralph J. 1955-56-57 Pickard, Phil 1978-79	
Malone, Nigel 2011-12	DB	Meyers, Jeff 1979-80-81		Noel, Phillip 1976-77		Pickett, Lee 1987-88	
Manges, Harry L. 1945	FD	Michael, Lloyd 1930-31-32		Norby, Marvin 1944-45-46		Pierce, Ernie 2007-08	
Mann, Victor 2002-03-04-05 Manning, Rick 1981-82		Michenko, Dave 1981		Nordstrom, Kenneth 1936-37-38		Pierce, Robert 1945	
Manu, Moses 2006-07		Mickens, Charlie 1986		Norman, Josef F. 1951		Pierce, Terry 2000-01-02	LB
Manucci, Dan 1977-78		Mildrexter, John L. 1923-24		Norris, Charles L. 1956		Piersol, Paul Du Challu 1898-99	
Marble, A.L. 1912-13-14		Miles, Jr. Carl 2012-13		Northcutt, Jim 1981-82-83	C	Pierson, D.C. 1897	
Marciniak, Ronald J. 1951-52-53-54		Miles, Donald W. 1957 Miller, 1899		Norton, Lawrence H. 1929-30 Norwood, Rashaad 2005-06-07	TE	Pierson, George 2008-09 Pierson, Michael W. 1981-82	
Marcoline, John J. 1958-59	НВ	Miller, Billy 2001-02	OI	Nossek, William L. 1966-67-68		Pilcher, L.B. 1931	ГВ
Margrove, 1901	0L	Miller, Jarvis 2001		Novosel, John M. 1965		Pitts, Staley 1936-37-38	G
Mariner, Tomasi 2011-12 Marlowe, Chuck 1993-94-95		Miller, Jim 1977-78-79		Noyce, Richard 1945-46		Plank, Gregg 1984	G
Marn. Gregory A. 1966-67-68		Miller, J.J. 1977		Nutt, Grover P. 1946-47-48		Platt, W.E. "Tad" 1928	
Marshall, T. 1920		Miller, L. 1918		Nutter, Douglas R. 1962-64-65		Plotkin, Glenn 1975	
Marso, Derek 2003-04-05	DL	Miller, Les 1983-84-85		Nystrom, Amer B. 1905-06	НВ	Polite, Antoine 2003-04	
Martin, Don A. 1956-58		Miller, Marcus 1986-87-88-89 Miller, Matt 1994-95		0		Pollock, Wendell 1947 Pollom, Joe 1944	
Martin, Jeremy 1995-96-97-98		Miller, Rick 1986		O'Boyle, Thomas J. 1951-52-53	G	Pollom, Lester B. 1912	
Martin, Matt 2000-01 Martin, Max F. 1963-64-65	I	Miller, Torell 2009-11-12-13		O'Brien, Daniel J. 1956-57		Pomele, Ulla 2008-09	
Martin, Roy 1907		Milo, Jarard 2011-12		O'Connor, Jon J. 1949		Poole, Jerry 1983-84-85	
Martin, Tom 1943		Milne, Jeremy 1999-2001	QB	O'Hara, Larry Joe 1960		Pooschke, Michael 2006-07	
Martinez, Jesse 2004, 2006	P/WR	Minis, J. 1900		O'Neil, Brian 1994-95-96		Porter, Mark 1985-86-87-88	
Marxen, E. 1910		Mintner, Joseph R. (Jr.) 1968		O'Neil, Paul 2002		Porter, Maurice 2004-05	
Massieon, Richard J. 1966		Mitts, Robert I. 1962-63-64 Molitor, Bill 1997		O'Neill, John C. 1970-71-72 Ochs, Dirk 1992-93-94-95		Post, Chris 2002 Poston, Leonard 1896-97	DB
Masters, C.J. 1989-90-91-92		Montgomery, James Michael 1968-70		Ochs, Kenneth C. 1968		Potoski, Robert J. 1957	C
Masters, Claude 1897-98		Montgomery, Joseph S. 1904-07		Ochs, Travis 1995-96-97-98		Potter, Luther E. 1896	
Masters, Richard D. 1960-61 Mastrud, Jeron 2006-07-08-09		Montgomery, Justin 2001-02-03		Oehm, Jim 1985-86-87-88	DT	Potterf, A.J. 1896	
Matan, William D. 1963-64-65		Moody, Joe Bill 1954		Oettmeier, Bert W. 1971-72-73	DT	Pouch, Shane 1987-88	
Mathias, Steve 2007		Moody, Todd 1983-84-85-86		Olander, Morgan 1979	G	Powell, Orson L. 1968	
Matney, Clayton 1936-37	НВ	Mooney, Robert 1944		Oldham, Arthur Loy 1943	ED.	Powell, William 2010	RB
Matthews, Kendrick 2007		Moore, Antwon 2006-07-08 Moore, Charmeachealle 2012-13-15		Oldham, Carvel C. 1950-51-52 Oliver, G.W. 1915		Powierza, Richard J. 1971 Prather, Raymond 1911-12	ED
Maughlin, 1910-11		Moore, Colby 2015		Oliver, G.W. 1915 Oltmanns, Chris 1993-94-95		Prather, Rollin W. 1946-47-48-49	
Maupin, Theodore E. 1949-50-51		Moore, Cre 2014		Orr, Mike 1989-90-91-92		Pratt. Harold 1896-97	L
May, Chad 1993-94 Mayfield, Kenneth 2008-09-10		Moore, James M. 1967	G	Osborn, Patrick R. 1973-74-75		Prentup, Frank B. 1929	QB
Mayer, Robert C. 1950		Moore, Joshua 2006-08-09	DB	Osborn, Michael 1975-76-77		Prewett, Kaleb 2014-15	
McBride, Derrick 1992		Moore, Mike 1990		Osborne, Verlyn D. 1958-59		Price, Cedric L. 1958-59	
McBurney, Ed C. 1927-28		Moore, T.E. 1915		Ostlund, A.J. 1905-06-07-08	G	Price, Charles L. 1972-73	
McCain, Will 1987-88-89		Moran, Alphonso 2005-06 Moreira, Jermaine 2003-04-05-06		Otto, Jim 1978-79	WK	Price, James 1925 Price, Leo 1909	
McCardle, John 2005-06-07		Morgan, John C. 1965		Otto, Louis 1943 Overton, Steven P. 1965-67	IR	Price, William 1988-89-90-91	
McCarthy, John C. 1971-72-73 McClellan, Billy 2008-09		Morgan, Lee T. 1932-33		Owen, Sam 1977-78-79		Prince, Edward 2008	
McCloud, Jerry 2002		Morgan, Quincy 1999-2000		Owens, David H. 1968-69		Pritchard, William R. 1945	0L
McConnell, Vernon K. 1958-59		Morrill, Gary B. 1979-80-81-82		В		Proctor, Milton 1998-99-2000-01	
McCoy, Nilijah 1999		Morris, Danny 2000-01-02-03		<u>P</u>		Provenzano, Joseph S. 1961-62-63	
McCrane, Matthew 2014-15		Morris, James Robert 1980-82		Pacchioli, Bob 1988 Pace, Talton Eames 1948-49-50		Ptacek, E.H. 1915-16-17 Ptacek, L.D. 1916-17-19	
McCutchen, Elvis 1938-39		Morrison, Dennis C. 1971-72 Mortimer, Jeff 2004-05-06		Pace, Taiton Eames 1948-49-50 Palmer, Robert 1946	ს	Puetz. Nick 2011-12	
McDaniel, Danzel 2014 McDonald, Andre 2010-11-12-13		Moses, lan 1996-98-99		Pangburn, C. 1898-99		Pulford, William J. 1957	
McDonald, Darnell 1997-98		Moten, Steve 1990-91-92		Pangburn, E.S. 1900		Puls, Spencer A. 1961-62-63	
McDonald, Harry E. 1968		Mudge, Ben 1898-1900		Parham, Don 1974		Purvis, Tony 2006-07-08	
McDonald, Ronald T. 1960-61-62		Mueller, Ryan 2011-12-13-14		Pankratz, Gary F. 1963-66		Q	
McEntyre, Kenny 1992-93		Muhlheim, Wilson 1935-36-37 Munn, Lyle 1922-23-24		Paris, Sheldon 1978-79 Parker, Jared 2006-07-08		Quarles, Aubrey 2008, 2010	WD
McEwen, Matt 1993-94-95		Munsell. E. 1904	С	Parks, F.T. 1909	FN	Quick, William 1940-41-42	
McFall, Zach 2010-11-12		Munzer, Don 1938-39-40	F	Partner, Dan 1933-34-35	G	Quinlan, A.W. 1919	
McFillen, Ralph W. 1961-62-63 McGalliard, E.R. 1915		Murphy, D.D. 1921		Patee, Ervin A. 1945		. ,	
McGee, H.L. 1924-25		Murphy, Deon 2007-08	WR	Patterson, Chris 1989-90-91-92	LB	R	
McGhee, Davyon 2007		Murphy, Frank 1998-99		Patterson, Chris 2007		Raemer, Norbert 1939-40-41	
McGill, James 2002-03		Murphy, Jonathan 2002		Patterson, Greg 1990-91-92		Raemer, Wilfrid M. 1949-50	
McGraw, Jon 1998-99-2000-01		Murray, Michael Joseph 1964-67		Patterson, Ian 2013-14-15		Rainman, Joseph 1951-52	
McIntosh, Damion 1996-97-98-99		Murray, Tim 1980-81 Muscolino, Sam 1947		Patton, Leon 2006-07 Patton, Marcus 2002-03-04		Rainsberger, Ellis D. 1955-56-57 Randalls, C.E. 1907-08	
McIntyre, David 1996-97-98		•		Patton, Pat V. 1965		Randels, H.M. 1918-19-20	
McLane, Timothy P. 1969-70-71 McKinney, Justin 2005-06-07		N		Paulus, Timothy L. 1973		Randels, Horace 1925	
McKinnis, Chad 1988		Nash, Kenneth H. 1960-61-62		Payne, David A. 1968-69-70	G	Randels, Lee W. 1915-16-17	E
McKinnon, Stuart 1980-81		Navarro, Ernie 1976-77-78		Payne, Donald A. 1968-69		Randolph, Thomas 1990-91-92-93	
McMillin, Ray J. 1929-30-31		Nearhouse, John M. 1982-83		Payne, Ryan 1998-99		Rankin, George C. 1935-36-37	
McMurray, Craig 1980-81		Neasman, Gerald 1997-98 Needham, Danny 1988-89-90		Payton, Jay 1944 Pearl, Ivan W. 1980-81-82-83		Rapp, James A. 1966	
McNeely, Melvin 1982		Needham, Danny 1988-89-90 Neely, Shelby M. 1927-31-32		Pearl, Ivan W. 1980-81-82-83 Pearson, M. Bert 1926-27-28		Rasetar, Edward 1946 Ratliff, G.T. 1910	
McNeese, Rimmon 2006		Neill, Hobart 1942		Pearson, Matthew 2010-11		Rawlings, Kitt 1990-91-92-93	
McNeil, Edgar 1942-46-47-48 McNorton, Kent 1979-80		Nelms, Keith 1976-77		Pearson, Robert 1992		Ray, Martin E. 1959-60-61	Τ
McShulski, John 1952		Nelson, Joe 2002	RB	Pearson, Zerlindon 1925-26	T	Raymer, Donald 2006	TE
Mears, Rick 1988		Nelson, Jordy 2005-06-07		Pease, Angelo 2011-12		Reed, Chaquil 2012-13	
		Nemechek, Zach 2011-12-13-14	IŁ/FB	Peck, Leslie Dean 1951-52-53	G	Reed, Jack 2008-09	LB

Section Color Co	Reed, Myron W. 1924-25-26	G	Schmuecker, Ryan 2003	0L	Smith, Scott 1990	TF	Switzer, Calvin S. 1981-82-83-84	G
Description 100 10								
Section Proceedings Procedings Proceedings Procedings Proceedings Procee								
South No. 1992				DB			Switzer, Veryl A. 1951-52-53	НВ
Benk St. 2005-06-06-06-06-06-06-06-06-06-06-06-06-06-				DB			T	
Section 1980			Schuster, W.A. 1911-12					
Security Proceedings Proceedings Process Proce				DI/				
Bitters Des 1995-99-19-99 Standard Des 1995-99-19-99 Standard Des 1995-99-19-99 Bitters Des 1995-99-19-99 Des						r		
Blooks 1.00			Schwinn, Jeff 2002-03	QB		C		
Select Control 1986 1987 1988 1 1 1 1 1 1 1 1 1								
Section 1986 F Section 1996								
Sept. Sept. 196-20 196 2000								
State Stat		НВ			Spani, Gary 1974-75-76-77	LB		WR
Schulm, Lang 1988 201 10 1 10 10 10 10 10 10 10 10 10 10 10	,					K		DD.
Section James C 1995-77		ТВ				DT		
Boosts, 1980 1982-93-45 19 Sours, 24th 1992-12-22-3 19 Sours, 24th 1992-12-22-3 19 Sours, 24th 1992-12-22-3 19 Sours, 24th 1992-13-22-3 19 Sours, 24th 1992-23-22-3 19 Sours, 24th 1992-23-23-3 19 Sours, 24th 1992-23-3 19 Sours, 24th 19	Richardson, James O. 1976-77	FB	Scott, Robert L. 1969	DB			Thomas, Daniel 2009-10	RB
Section 1875 1 Section 1875 5 Section 1875								
Beater, Bread 1977 18 Seche Philip 1912. 5 Seche Charles 1201-25. 7 Despite Set 1910-04. 1201-25.								
Bigs, Technol. 1987-9-9-44 DE Serpe, Merco 1987-9-39-30 DE								
Bobb. Int 1984	Riggs, Richard A. 1962-63-64	T						
Patents 1200 01 07 02 01 01 Sinet David 95 05 01 01								LB
Black District D						0L		WR
Robert, Misson, 1997-207-201. Septiment, Printers (1996-201. Septiment, Printers (1997-201.					Spiller, Monty 1995-96-97	FS		
Reborton, Description 1986 70 1988 70 1988 70 1988 70 1988 70 1988 70 1988 70 1988 70 70 70 70 70 70 70								
Selection, June 1992-070-0-01 G Severia Authory 5 (1964-9)								
Reactions, Allowy M. 1959-19-71 B8 Searth, Read 1955 G S-Feith, Mach 2011 B8 Temmon, Max 1946-41 Reactions, Descript 197-93 WR Searth, Called 197-94 WR Searth, Called 197-95 FR Searth, Cal								
Rebinson, Optimizer 2013-14 88 Sation, Curry 2013-12-14 Will Spanner, Delaware 1999-2000			Sewell, Ken 1985	G	St. Felix, Mark 2011	LB		
Substance, Name A 1965-99-2000.								
Robinson, Name 1549-5.90 C Stuffer, (stanisk (1933) 27-24 B Stange, Ross (1958) C Stuffer, (stanisk (1935) 27-24 C Stuffer, (stanisk (1935) 2				WR				
Section Company Comp				НВ				
Robot Deck 1974 1975	Robinson, James 1978-79-81	DB	Shaffer, R.W. 1911-12-13	E	Stansell, Roderick 1986	DL	Toluao, Kilisimasi 1981-82	
Redoil, EN 1927 Solvelle, Debt 2015 Solvelle, The 1927 Solvelle, Debt 2015 Solvelle, The 1928 Solvelle, Debt 2015 Solvelle, Solvelle, Debt 2015 Solvelle,								
Redell Et. 1927								
Routine Dougles D 1953-94-55 78 Stockey, Richard 1951 William Stockey Routine 1951								
Regers, final 1976 G Study, Anderway (2010-01-02-03)								E
Signate 1976 Company								סר
Finding New Found 7007-08-09-10. 18 Sicks, Frank 1991-12.13 HB Fingile, Zach 2011-12-13-14 TE Finding, Nature 1994-14 Finding, Parts 1991-12.13 HB Finding, Parts 1991-13.13 HB				DE				
Relate, Reynord 1940-41 Sidorfsky, Herry 1989-1940-91 Seinhord, Reynor 1940-41 Sidorfsky, Herry 1989-1940-91 Seinhord, Reynor 1947-7-7-5. B8 Seinhord, John 1971-7-7-5.				В				
Floating Justin 2006-07 LB Simm, Justin 2015- RB Steiner, Carl Regard 1973-74-75. RB Tugge, Justin 2011-12 LB Romano, Chall 1993-94-95-95 P Simm, Justin 2004- LB Steiner, Justin 1901 Use Steiner, Justin 1907-93-93-01 Use Use Steiner, Justin 1907-93-93-01 Use		FB		НВ		FB		
Roman, Chad 1993-94-95-96	Rokey, Raymond 1940-41	I D		DD		DD		
								LD
Rose, Rand 2005-06-07	Romero, Ray R. 1947-48-49	G	Simmons, Marvin 2004		Steinhur, 1901		Tullos, W.G. 1898	
Robert Park 2005-06-07								
Dooks Name 2012-13								
Roots Harvey G. 1908-09-10.								
Rose, Robert 2002-03-04 DB				LB			u.	
Rose, Robort 2011-13. RB Simpson, Evan 1990-91 NT Stewart, Andrew 1.957. G Underwoof, Alan K, 1961. HB				_				
Ross, Stan 1914-75-76 WR Sims, Fed 1936-37 WB Rossman, Brooks, 2007-08 PK Rossman, Brooks, 2007-09 PK								
Rossand, Ronald A. 1968. FB Singletary, Reggie L. 1981-82-83 DT					Stewart, David 1979	WR	Underwood, Todd 1983	G
Rossman, Brooks 2007-08						DT		
Rothwell, D. Fred 1971-72-73						C		
Running, Mitch 1992-39-34-9-5. WR Sirials, Paul A 1958. T Stote, John A 1958-59. T Vader, Jaseph N 1957-58-9. E Russerl, Dougal 1932-33 B Signero, Robert D. 1962-63-64 HB Stone, Tire 1998. OL Vader, Joseph N 1957-58-9. E Russell, Dougal 1932-33 B Signero, Robert D. 1962-63-64 HB Stone, Tire 1983-84-85. T Valent, Joseph N 1957-58-99. E Russell, Dougal 1932-33 B Signero, Robert D. 1962-63-64 HB Stone, Tire 1983-84-85. T Valentin, Dayton 2015. TE Va							,	N
Russell, Dougal 1932-33 B Sigren, Robert D. 1962-63-64 HB Stone, Ting B. 1988.					Stocks, Wilbur A. 1953-54-55	E		
Russell, Diugal 1932-33 B Signgen, Robert D. 1962-63-64 HB Russell, Mike 1983-84 TE Skaer, Dean A. 1957-58 C Stoner, Chen P. 1933-34 HB Vale, De 1910 E Ruzich, Dan M. 1980-81-82 LB Skinner, Emmett W. 1914-15-16 E Stoner, Chen P. 1933-34 HB Vale, De 1910 E Valentine, Dayton 2015 TE Valentin								
Ruszich, Dam M. 1980-81-82								
Ruzich, Mike 1979-80	Russell, Mike 1983-84	TE	Skaer, Dean A. 1957-58	C				
Stage Stag								
Solution		I						
Saba, Ayo 2002-03-04-05. FB Small, Cody 2014-15. TE Straw, Carl 1988-89-90. .0B Vanover, Russ 2002-03-04 .LS Saba, Ayo 2002-03-04-05. FB Smargiasso, Jason 1990-91-92. .QB Stringer, Nick 2006-07-08-09 .QL Vargon, Michael 1942-46 .E Saey, Tom 1980. K Smedley, 1897 Strozier, Athur 1965-66-67 .TE Vay, Allen R. 1971. .G Salat, Leo W. 1965-66-67. .DT Smerchek, John F. 1926. .HB Strozier, Noah 2006. .WR Veatch, Laird 1990-91-93-94. .LB Salmans, Oliver 1991-92 .FB Smith, Alan 1987-88. .DT Stryker, Adrian 2008-09 .DB Venables, Brent 1991-92 .LB Sams, Daniel 2012-13. .QB Smith, Billy Ray 1990 .DE Stucky, John R. 1968-69. .NG Vidricksen, Casey 1997. .QB Sand, Gerald A. 1956-57 .T Smith, Brodrick 2010-11 .WR Stucky, Roger N. 1972-74 .DE Viers, Ferry 1974-75-76. .DE Sanders, Robert E. 1927. .C Smith, David 2013-14 .LB Subjette, Chris 1991-92-94 .SS .Scanders, RF. 1930 .Smith, David 2013-14 .LB Subjette, Chris 1991-92-94 .SS .Scanders, RF. 1930 .Smith, David 2013-14 .LB Subjette, Chris 1991-92-94 .SS .Scanders, M. J. 1913-14 .C .Smith, David 2013-14 .LB .Subjette, Chris 1991-92-94 .SS .Scanders, M. J. 1913-14 .C .Smith, J. 1991-92-93-94 .RB .Sura, Patrick 1980. .C .Smith, J. 1991-92-39-94 .RB .Sura, Patrick 1980. .C .Smith, J. 1991-92-39-94 .RB .Sura, Patrick 1980. .C .Smith, J. 1991-92-93-94 .RB .Smith, J. 1991-93-94-95-96 .SR .Swarer, Thad 1995-96-97-98 .BE .Smith, Pade, David 1986-90-91 .Swarer, Tinad 1995-96-97-98 .TE .Smith, Pade, David 1985-96-97-98 .TE .Smith, Pade, David 1985-96-97-98 .TE .Smith, Pade, David 1983-95-96 .SR .Smith, Pade,								
Saey, Tom 1980. K Smedley, 1897 Strozier, Arthur 1965-66-67 TE Vay, Allen R. 1971. G Salat, Leo W. 1965-66-67 DT Smerchek, John F. 1926 HB Strozier, Noah 2006. WR Veatch, Laird 1990-91-93-94 LB Salmans, Oliver 1991-92 FB Smith, Alan 1987-88 DT Stryker, Adrian 2008-09 DB Venables, Brent 1991-92 LB Sams, Daniel 2012-13 QB Smith, Billy Ray 1990 DE Stucky, John R. 1968-69 NG Vidricksen, Casey 1997 QB Sand, Gerald A. 1956-57 T Smith, Brodrick 2010-11 WR Stucky, Roger N. 1972-74 DE Viers, Perry 1974-75-76 DE Sander, Charles 1984-85 C Smith, David 1983-84 FB Sua, John 2011-12 DL Villareal, Raul 1981-82 G Sanders, R.F. 1930 Smith, David 2013-14 LB Sublette, Chris 1991-92-94 SS Voegeli, Jacob 2005 G Sanft, Vii 1990 RB Smith, George Lee 1947-48-49 QB Sullivan, G.J. 1915-17 HB Voelker, Jordan 2010-11 DE Sanler, Monty R. 1972 DE Smith, Jein 1994-44 HB Sura, Patrick 1980 C Vohoska, Kevin R. 1971-72-73 SS Schellenberg, Dylan 2013-14 DB Smith, Jeff 1992 C Swanson, Wallace 1933-40 E Swanzon, Wallace 1939-90-9-9-39-4 FB Smith, Kenny 1980 RB Swartz, M. Burdette 1921-22-23 G Smith, Linus Burr 1921 OL Swartz, Price K. 1928-29-30 FB/E Schrimtz, Burlow 1946-47 G Smith, Mario 1933-94-95-96 FS Swazer, Thad 1995-96 DE Waddick, 1898 Schmidt, Robert L. 1957 G Smith, Mario 1933-94-55 G Smith, Michael 1988-89-90-19 WR Swedberg, Tyler 1992 Wade, Jay 1985 FL Schmidt, Burton W. 1953-56-57 G Smith, Michael 1988-89-90-19 WR Swedberg, Tyler 1995 Schmidt, Burton W. 1953-56-57 G Smith, Mario 1934-24-55 BC/H Swift, Justin 1995-96-97-98 TE Wade, Jay 1985 FL Schmidt, Burton W. 1953-56-97-98 TE Wade, Jay 1985 FL Schmidt, Burton W. 1953-56-97-98 TE Wade, Jay 1985 FL Schmidt, Burton W. 1953-56-97-98 TE Wade, Jay 1985 FL Schmidt, Burton W. 1953-56-97-98 TE Wade, Jay 1985 FL Schmidt, Burton W. 19			Small, Cody 2014-15	TE	Straw, Carl 1988-89-90		Vanover, Russ 2002-03-04	LS
Salat, Leo W. 1965-66-67				QB				
Salmans, Oliver 1991-92. FB Smith, Alan 1987-88. DT Stryker, Adrian 2008-09. DB Venables, Brent 1991-92. LB Sams, Daniel 2012-13. QB Smith, Billy Ray 1990. DE Stucky, John R. 1968-69. NG Vidricksen, Casey 1997. QB Sander, Gharles 1984-85. C Smith, Brodrick 2010-11. WR Stucky, Roger N. 1972-74. DE Viers, Perry 1974-75-76. DE Sanders, Rebert E. 1927. C Smith, David 1983-84. FB Sua, John 2011-12. DL Villarreal, Raul 1981-82. G Sanders, R.F. 1930 Smith, David 2013-14. LB Sublivette, Chris 1991-92-94. SS Voegeli, Jacob 2005. G Sanner, Monty R. 1972. DE Smith, David 2013-14. LB Sublivette, Chris 1991-92-94. SS Voeglei, Jacob 2005. G Scanlon, W. J. 1913-14. C Smith, July 1991-92-93-94. RB Sundgren, Eugene 1933-34. G Voelker, Randall L. 1981-82-83. DT Schiller, Rod 1990-92-93-94. FB Smith, Jeff 1992. C Swartz, M. Burdette 1921-22-23. E Volokak, Revi				HR				
Sand, Gerald A. 1956-57. T Smith, Brodrick 2010-11 WR Stucky, Roger N. 1972-74 DE Viers, Perry 1974-75-76 DE Sander, Charles 1984-85 C Smith, Chris 1986. D8 Stull, Robert W. 1965-66-67 C Viers, Trevor 2007, 2009-10. OL Sanders, Robert E. 1927. C Smith, David 1983-84 FB Sua, John 2011-12 DL Villarreal, Raul 1981-82. G Sanft, Vili 1990. RB Smith, George Lee 1947-48-49. QB Sullivan, G.J. 1915-17. HB Voeglki, Jacob 2005. G Sanner, Monty R. 1972. DE Smith, J. J 1991-92-93-94 RB Sundgren, Eugene 1933-34 .G Voelker, Randall L. 1981-82-83 .DT Schellelenberg, Dylan 2013-14 DB Smith, J. 19144 HB Sura, Patrick 1980 C Voloska, Kevin R. 1971-72-73 SS Schiller, Rod 1990-92-93-94 PB Smith, Jeff 1992 C Swanson, Wallace 1939-40 E Vrosman, John L. 1965-66 LB Schindler, Ira 1921-22-23 G Smith, Linus Burr 1921 .OL Swartz, M. Burdette 1921-22-23 .DB <td></td> <td></td> <td></td> <td></td> <td></td> <td></td> <td></td> <td></td>								
Sander, Charles 1984-85 C Smith, Chris 1986 DB Stull, Robert W. 1965-66-67 C Viers, Trevor 2007, 2009-10 OL								
Sanders, Robert E. 1927. C Smith, David 1983-84 FB Sua, John 2011-12 DL Villarreal, Raul 1981-82. G Sanders, R.F. 1930 Smith, David 2013-14 LB Sublette, Chris 1991-92-94. SS Voegeli, Jacob 2005 G Sanft, Vili 1990. RB Smith, George Lee 1947-48-49. QB Sullivan, GJ. 1915-17. HB Voelker, Jordan 2010-11. DE Sanner, Monty R. 1972 DE Smith, JJ. 1991-92-93-94 RB Sundgren, Eugene 1933-34 G Voelker, Randall L. 1981-82-83 DT Scanlon, W. J. 1913-14. .C Smith, Jeff 1992. C Swanson, Wallace 1939-40. E Vohoska, Kevin R. 1971-72-73. SS Schlieller, Rod 1990-92-93-94 FB Smith, Kenny 1980. RB Swartz, M. Burdette 1921-22-23 QB Schindler, Ira 1921-22-23 G Smith, Linus Burr 1921. OL Swartz, Price K. 1928-29-30 FB/E Schrimdt, Burton W. 1953-54-55. G Smith, Michael 1988-89-90-91 WR Sweeter, Treence 2009-10 DB Wade, Jonzo 1974. WR Schmidt, Robert L. 1957. .G								
Sanders, R.F. 1930 Smith, David 2013-14.								
Sanner, Monty R. 1972. DE Smith, J. 1991-92-93-94 RB Sundgren, Eugene 1933-34 G Voelker, Randall L. 1981-82-83 DT Scanlon, W. J. 1913-14. C Smith, Jean 1944 HB Sura, Patrick 1980 C Voboska, Kevin R. 1971-72-73 SS Schiller, Rod 1990-92-93-94 FB Smith, Jean 1992 C Swanson, Wallace 1939-40 E Vrooman, John L. 1965-66 LB Schindler, Ira 1921-22-23 G Smith, Linus Burr 1921 OL Swartz, M. Burdette 1921-22-23 OB Schirmer, David 1946-47 G Smith, Mario 1993-94-95-96 FS Swazer, Thad 1995-96 DE Waddick, 1898 Schmidt, Burton W. 1953-54-55 G Smith, Michael 1988-89-90-91 WR Swedberg, Tyler 1992 Wade, Alonzo 1974 WR Schmidt, Robert L. 1957 G Smith, Paul Robert 1972-73-74-75 CB Sweeney, Terrence 2009-10 DB Wade, Alonzo 1974 WR Schmidt, Elmer 1985 C Smith, Raymond 1924-25 DB/HB Swift, Justin 1995-96-97-98 TE Wade	Sanders, R.F. 1930		Smith, David 2013-14	LB	Sublette, Chris 1991-92-94	SS	Voegeli, Jacob 2005	G
Scanlon, W. J. 1913-14. C Smith, Jean 1944. HB Sura, Patrick 1980. C Vohoska, Kevin R. 1971-72-73. SS Schellenberg, Dylan 2013-14. DB Smith, Jeff 1992. C Swanson, Wallace 1939-40. E Vrooman, John L. 1965-66. LB Schildler, Ira 1990-92-93-94. FB Smith, Kenny 1980. RB Swartz, M. Burdette 1921-22-23. QB Schindler, Ira 1921-22-23 G Smith, Linus Burr 1921. OL Swartz, Price K. 1928-29-30. FB/E Schirmer, David 1946-47 G Smith, Mario 1993-94-95-96. FS Swazer, Thad 1995-96. DE Waddick, 1898 Schmidt, Burton W. 1953-54-55. G Smith, Michael 1988-89-90-91. WR Swedberg, Tyler 1992 Wade, Alonzo 1974. WR Schmidt, Robert L. 1957. G Smith, Paul Robert 1972-73-74-75. CB Sweeney, Terrence 2009-10. DB Wade, Dewey 1951-52. FB Schmidt, Elmer 1985. C Smith, Raymond 1924-25. OB/HB Swift, Justin 1995-96-97-98. TE Wade, July 1985. FL			Smith, George Lee 1947-48-49	QB				
Schellenberg, Dylan 2013-14. DB Smith, Jeff 1992. C Swanson, Wallace 1939-40. E Vrooman, John L. 1965-66. LB								
Schiller, Rod 1990-92-93-94 FB Smith, Kenny 1980 RB Swartz, M. Burdette 1921-22-23 QB Schindler, Ira 1921-22-23 .G Smith, Linus Burr 1921. .OL Swartz, Price K. 1928-29-30 .FB/E W Schimidt, Burton W. 1953-94-75 .G Smith, Mario 1993-94-95-96 .FS Swazer, Thad 1995-96 .DE Waddick, 1898 Schmidt, Burton W. 1953-54-55 .G Smith, Michael 1988-89-90-91 WR Swedberg, Tyler 1992 Wade, Aloxzo 1974 .WR Schmidt, Robert L. 1957 .G Smith, Paul Robert 1972-73-74-75 .CB Sweeney, Terrence 2009-10 .DB Wade, Devey 1951-52 .FB Schmitz, Elmer 1985 .C Smith, Raymond 1924-25 .QB/HB Swift, Justin 1995-96-97-98 .TE Wade, Jay 1985 .FL					Swanson, Wallace 1939-40	E		
Schirmer, David 1946-47 G Smith, Mario 1993-94-95-96 FS Swazer, Thad 1995-96 DE Waddick, 1898 Schmidt, Burton W. 1953-54-55 G Smith, Michael 1988-89-90-91 WR Swedberg, Tyler 1992 Wade, Alonzo 1974 WR Schmidt, Robert L 1957 G G Smith, Paul Robert 1972-73-74-75 CB Sweeney, Terrence 2009-10 DB Wade, Dewey 1951-52 FB Schmitz, Elmer 1985 C Smith, Raymond 1924-25 0B/HB Swirt, Justin 1995-96-97-98 TE Wade, Jay 1985 FL	Schiller, Rod 1990-92-93-94	FB	Smith, Kenny 1980	RB	Swartz, M. Burdette 1921-22-23	QB	,	
Schmidt, Burton W. 1953-54-55 G Smith, Michael 1988-89-90-91 WR Swedberg, Tyler 1992 Wade, Alonzo 1974 WR Schmidt, Robert L. 1957 G Smith, Paul Robert 1972-73-74-75 CB Sweeney, Terrence 2009-10 DB Wade, Dewey 1951-52 FB Schmitz, Elmer 1985 C Smith, Raymond 1924-25 QB/HB Swift, Justin 1995-96-97-98 TE Wade, Jay 1985 FL								
Schmidt, Robert L. 1957 G Smith, Paul Robert 1972-73-74-75 CB Sweeney, Terrence 2009-10 DB Wade, Dewey 1951-52 FB Schmitz, Elmer 1985 C Smith, Raymond 1924-25 QB/HB Swift, Justin 1995-96-97-98 TE Wade, Jay 1985						UE		WR
	Schmidt, Robert L. 1957	G	Smith, Paul Robert 1972-73-74-75	CB	Sweeney, Terrence 2009-10		Wade, Dewey 1951-52	FB
OCHIMIC, NEINY W. 1220-21								
	SCHITTILZ, HEITY W. 1920-21	I	SHIILII, KODELL E. 1951-52-53	I	əwiii, bary 198/-89	QB	vvalioru, Greg 2005-06	UI

Wagner, George S. "Doc" 1896-97	
Wagner, Bradley 1976-77	T
Wakefield, Mike 1975-76-77	G
Walczak, Alexander M. 1966-67	
Walker, Bobby 2001-02	
Walker, Carroll 1904-05-06	
Walker, James 1977-78-79-80	
Walker, Jonathon L. 1955	LT
Walker, Ken 1930	ш
Walker, Lance 1990-92	
Walker, Reggie 2005-06-07-08	LB
Walker, Tre 2010-11-12-13	
Wall, William 1950 Wallace, David 1983-85-86-87	
Wallace, Jack P. 1949-50	LD
Wallace, Mike K. 1981-82-83-84	I
Wallace, Lawrence "Taco" 2002 Wallerstedt, Chad 2001	I R
Wallerstedt, Matt 1984-85-86-87	I R
Walling, Thurman 1942	
Walsh, Nick 2014-15	
Walters, Ralph E. 1960	
Ward, Nick 2011	
Warmack, Dalvin 2015	RB
Warren, Dick 1983-84-85	FL
Warren, Doug 1988-89-90-91	G
Warren, Kenneth W. 1934-35-36	
Warren, Nick 1998-99-2000-01	
Wasemiller, Timothy G. 1973-74-75	C
Washington, Greg 1988	
Washington, Rashad 2000-01-02-03	
Washington, Steve 1999-2000-01-02	0L
Wassberg, Ivan 1934-35-36	C
Waters, Jake 2013-14	
Watkins, James 1940-41	
Watkins, John W. 1967	G
Watson, John 1945	0.0
Watson, Paul 1988-89-90-91	
Watts, Freddie 1961 Watts, Marcus 2004-05-06-07	QB
Watts, Marcus 2004-05-07 Weatherby, David J. 1944	. WIT/DD
Webb, Allen 2004-05	
Webber, Henry G. 1922-23	
Weber, Adam 2014	
Weber, Stanley J. 1980-83-84	
Weber, Stanton 2012-13-14-15	
Webster, Ronnie 1944-47	
Wecker, Michael A. 1973	
Wegerer, Louis W. 1973-74-75	DE
Wehrle, L.P. 1911-12-13	G
Wehrman, Casey 1995-96-97	
Wehrman, Shelby 1996-97-98-99 Weibert, Wade 2009-10	
weller William 1945	
Weiler, William 1945 Weiner, Bernard 1938-39-40	
Weiner, William 1945 Weiner, Bernard 1938-39-40 Weiner, Michael 2004	G
Weiner, Bernard 1938-39-40 Weiner, Michael 2004 Weiner, Todd 1995-96-97	G G
Weiner, Bernard 1938-39-40 Weiner, Michael 2004 Weiner, Todd 1995-96-97 Weinhold, Dennis G. 1972	G T T
Weiner, Bernard 1938-39-40 Weiner, Michael 2004. Weiner, Todd 1995-96-97 Weinhold, Dennis G. 1972. Welch, John 1984-85-86.	G T T
Weiner, Bernard 1938-39-40	G T T
Weiner, Bernard 1938-39-40	G T T QB QB/HB
Weiner, Bernard 1938-39-40 Weiner, Michael 2004 Weiner, Todd 1995-96-97. Weinhold, Dennis G. 1972 Welch, John 1984-85-86. Weller, Harold R. 1928-29-33 Wells, Eddie D. 1916 Wells, Forrest N. 1968-69	G T T QB QB/HB
Weiner, Bernard 1938-39-40	G T T QB QB/HB
Weiner, Bernard 1938-39-40	GTQBQB/HBWRGDT
Weiner, Bernard 1938-39-40	GTQBQB/HBWRGDT
Weiner, Bernard 1938-39-40 Weiner, Michael 2004 Weiner, Todd 1995-96-97 Weinhold, Dennis G. 1972 Welch, John 1984-85-86 Weller, Harold R. 1928-29-33 Wells, Eddie D. 1916 Wells, Forrest N. 1968-69 Wells, John J. 1971-72-73 Wentling, Wade A. 1978-79-80-82 Wentzel, Mark 1985-86 Wentzel, Scott W. 1981-82-84-85	GTQBQB/HBWRGDT
Weiner, Bernard 1938-39-40	GTQBQB/HBWRGDTWR
Weiner, Bernard 1938-39-40	GT TQBQB/HBWRDTWRWR
Weiner, Bernard 1938-39-40. Weiner, Michael 2004. Weiner, Todd 1995-96-97. Weinhold, Dennis G. 1972. Welch, John 1984-85-86. Weller, Harold R. 1928-29-33. Wells, Eddie D. 1916 Wells, Forrest N. 1968-69. Wells, John J. 1971-72-73. Wentling, Wade A. 1978-79-80-82. Wentzel, Mark 1985-86. Wentzel, Scott W. 1981-82-84-85. Wertzberger, Melvin H. 1931-32-33 Wesley, Martez 1998-99-2000. West, Steven 2014-15.	G T QB QB WR G DT WR SS WR
Weiner, Bernard 1938-39-40	GGGG
Weiner, Bernard 1938-39-40	GGGG
Weiner, Bernard 1938-39-40 Weiner, Michael 2004 Weiner, Todd 1995-96-97 Weinhold, Dennis G. 1972 Welch, John 1984-85-86 Weller, Harold R. 1928-29-33 Wells, Eddie D. 1916 Wells, Forrest N. 1968-69 Wells, John J. 1971-72-73 Wentling, Wade A. 1978-79-80-82 Wentzel, Mark 1985-86 Wentzel, Kott W. 1981-82-84-85 Wertzberger, Melvin H. 1931-32-33 Wesley, Martez 1998-99-2000 West, Steven 2014-15 Weybrew, Neil 1930-31-32	GGGG
Weiner, Bernard 1938-39-40. Weiner, Michael 2004. Weiner, Todd 1995-96-97. Weinhold, Dennis G. 1972. Welch, John 1984-85-86. Weller, Harold R. 1928-29-33. Wells, Eddie D. 1916. Wells, Forrest N. 1968-69. Wells, John J. 1971-72-73. Wentling, Wade A. 1978-79-80-82. Wentzel, Mark 1985-86. Wertzberger, Melvin H. 1931-32-33. Westly, Martez 1998-99-2000. West, Steven 2014-15. Weybrew, Neil 1930-31-32. Whearly, Riley R. 1935-36. Whedon, Edwin F. 1916-17. Wheeler, Mike 1989. Whipple, C.E. 1905.	G G G G G G G G G G G G G G G G G G G
Weiner, Bernard 1938-39-40. Weiner, Michael 2004. Weiner, Todd 1995-96-97. Weinhold, Dennis G. 1972. Welch, John 1984-85-86. Weller, Harold R. 1928-29-33. Wells, Eddie D. 1916. Wells, Forrest N. 1968-69. Wells, John J. 1971-72-73. Wentling, Wade A. 1978-79-80-82. Wentzel, Mark 1985-86. Wertzberger, Melvin H. 1931-32-33. Westly, Martez 1998-99-2000. West, Steven 2014-15. Weybrew, Neil 1930-31-32. Whearly, Riley R. 1935-36. Whedon, Edwin F. 1916-17. Wheeler, Mike 1989. Whipple, C.E. 1905.	G G G G G G G G G G G G G G G G G G G
Weiner, Bernard 1938-39-40. Weiner, Michael 2004. Weiner, Todd 1995-96-97. Weinhold, Dennis G. 1972. Welch, John 1984-85-86. Weller, Harold R. 1928-29-33. Wells, Eddie D. 1916 Wells, Forrest N. 1968-69. Wells, John J. 1971-72-73. Wentling, Wade A. 1978-79-80-82. Wentzel, Mark 1985-86. Wentzel, Mark 1985-86. Wentzel, Scott W. 1981-82-84-85. Wertzberger, Melvin H. 1931-32-33 Wesley, Martez 1998-99-2000. West, Steven 2014-15. Weybrew, Neil 1930-31-32. Whearty, Riley R. 1935-36. Whedon, Edwin F. 1916-17. Wheeler, Mike 1989. Whipple, C.E. 1905. Whipple, G.E. 1905. Whipple, G.E. 1908-09-10. White, Corey 2001-02.	
Weiner, Bernard 1938-39-40. Weiner, Michael 2004. Weiner, Todd 1995-96-97. Weinhold, Dennis G. 1972. Welch, John 1984-85-86. Weller, Harold R. 1928-29-33. Wells, Eddie D. 1916 Wells, Forrest N. 1968-69. Wells, John J. 1971-72-73. Wentling, Wade A. 1978-79-80-82. Wentzel, Mark 1985-86. Wentzel, Mark 1985-86. Wentzel, Weinstein H. 1931-32-33 Wesley, Martez 1998-99-2000. West, Steven 2014-15. Weybrew, Neil 1930-31-32. Whearty, Riley R. 1935-36. Whedon, Edwin F. 1916-17. Wheeler, Mike 1989. Whipple, C.E. 1905 Whipple, G.E. 1908-09-10. White, Corey 2001-02. White, Lindbergh 1972.	G G T T T T T T T T T T T T T T T T T T
Weiner, Bernard 1938-39-40. Weiner, Michael 2004. Weiner, Todd 1995-96-97. Weinhold, Dennis G. 1972. Welch, John 1984-85-86. Weller, Harold R. 1928-29-33. Wells, Eddie D. 1916 Wells, Forrest N. 1968-69. Wells, John J. 1971-72-73. Wentling, Wade A. 1978-79-80-82. Wentzel, Mark 1985-86. Wentzel, Mark 1985-86. Wertzberger, Melvin H. 1931-32-33 Wesley, Martez 1998-99-2000. West, Steven 2014-15. Weybrew, Neil 1930-31-32. Whearty, Riley R. 1935-36. Whedon, Edwin F. 1916-17. Wheeler, Mike 1989. Whipple, C.E. 1905. Whipple, G.E. 1908-09-10. White, Corey 2001-02. White, Michael D. 1965.	
Weiner, Bernard 1938-39-40. Weiner, Michael 2004. Weiner, Todd 1995-96-97. Weinhold, Dennis G. 1972. Welch, John 1984-85-86. Weller, Harold R. 1928-29-33. Wells, Eddie D. 1916 Wells, Forrest N. 1968-69. Wells, John J. 1971-72-73. Wentling, Wade A. 1978-79-80-82. Wentzel, Mark 1985-86. Wentzel, Mark 1985-86. Wentzel, Scott W. 1981-82-84-85. Wertzberger, Melvin H. 1931-32-33 Wesley, Martez 1998-99-2000. West, Steven 2014-15. Weybrew, Neil 1930-31-32. Whearty, Riley R. 1935-36. Whedon, Edwin F. 1916-17. Wheeler, Mike 1989. Whipple, C.E. 1905 Whipple, G.E. 1908-09-10. White, Corey 2001-02. White, Lindbergh 1972. White, Michael D. 1965.	
Weiner, Bernard 1938-39-40. Weiner, Michael 2004. Weiner, Todd 1995-96-97. Weinhold, Dennis G. 1972. Welch, John 1984-85-86. Weller, Harold R. 1928-29-33. Wells, Eddie D. 1916. Wells, Forrest N. 1968-69. Wells, John J. 1971-72-73. Wentling, Wade A. 1978-79-80-82. Wentzel, Mark 1985-86. Wentzel, Mark 1985-86. Wertzeberger, Melvin H. 1931-32-33 Wesley, Martez 1998-99-2000. West, Steven 2014-15. Weybrew, Neil 1930-31-32. Whearty, Riley R. 1935-36. Whedon, Edwin F. 1916-17. Wheeler, Mike 1989. Whipple, G.E. 1905. White, Corey 2001-02. White, Lindbergh 1972. White, Michael D. 1965. White, Scott 1983-86-86. White, Koct 1983-86-86. White, Koct 1983-86-86. White, Koct 1983-86-86. White, Koct 1983-86-86.	
Weiner, Bernard 1938-39-40. Weiner, Michael 2004. Weiner, Todd 1995-96-97. Weinhold, Dennis G. 1972. Welch, John 1984-85-86. Weller, Harold R. 1928-29-33. Wells, Eddie D. 1916 Wells, Forrest N. 1968-69. Wells, John J. 1971-72-73. Wentling, Wade A. 1978-79-80-82. Wentzel, Mark 1985-86. Wentzel, Mark 1985-86. Wentzel, Mark 1985-86. Wertzberger, Melvin H. 1931-32-33 Wesley, Martez 1998-99-2000. West, Steven 2014-15. Weybrew, Neil 1930-31-32. Whearty, Riley R. 1935-36. Whedon, Edwin F. 1916-17. Wheeler, Mike 1989. Whipple, C.E. 1905 Whipple, G.E. 1908-09-10. White, Corey 2001-02. White, Michael D. 1965. White, Scott 1983-85-86. Whitehal, Cody 2012-13-14-15. Whitehead, Robert T. 1953-54-55.	
Weiner, Bernard 1938-39-40. Weiner, Michael 2004. Weiner, Todd 1995-96-97. Weinhold, Dennis G. 1972. Welch, John 1984-85-86. Weller, Harold R. 1928-29-33. Wells, Eddie D. 1916. Wells, Forrest N. 1968-69. Wells, John J. 1971-72-73. Wentling, Wade A. 1978-79-80-82. Wentzel, Mark 1985-86. Wentzel, Mark 1985-86. Wertzberger, Melvin H. 1931-32-33. Wesley, Martez 1998-99-2000. West, Steven 2014-15. Weybrew, Neil 1930-31-32. Whearty, Riely R. 1935-36. Whedon, Edwin F. 1916-17. Wheeler, Mike 1989. Whipple, C.E. 1905. Whipple, G.E. 1908-09-10. White, Corey 2001-02. White, Scott 1983-85-86. Whitehair, Cody 2012-13-14-15. Whiteled, Kerr 1924.	
Weiner, Bernard 1938-39-40. Weiner, Michael 2004. Weiner, Todd 1995-96-97. Weinhold, Dennis G. 1972. Welch, John 1984-85-86. Weller, Harold R. 1928-29-33. Wells, Eddie D. 1916 Wells, Forrest N. 1968-69. Wells, John J. 1971-72-73. Wentling, Wade A. 1978-79-80-82. Wentzel, Mark 1985-86. Wentzel, Mark 1985-86. Wentzel, Scott W. 1981-82-84-85. Wertzberger, Melvin H. 1931-32-33 Wesley, Martez 1998-99-2000. West, Steven 2014-15. Weybrew, Neil 1930-31-32. Whearty, Riley R. 1935-36. Whedon, Edwin F. 1916-17. Wheeler, Mike 1989. Whipple, C.E. 1905 Whipple, G.E. 1908-09-10. White, Corey 2001-02. White, Lindbergh 1972. White, Michael D. 1965. Whitehead, Robert T. 1953-54-55. Whittehead, Robert T. 1953-54-55. Whittel, Eddy 1976-77-78-79.	
Weiner, Bernard 1938-39-40. Weiner, Michael 2004. Weiner, Todd 1995-96-97. Weinhold, Dennis G. 1972. Welch, John 1984-85-86. Weller, Harold R. 1928-29-33. Wells, Eddie D. 1916. Wells, Forrest N. 1968-69. Wells, John J. 1971-72-73. Wentling, Wade A. 1978-79-80-82. Wentzel, Mark 1985-86. Wentzel, Mark 1985-86. Wentzel, Mark 1985-86. Wertzberger, Melvin H. 1931-32-33 Wesley, Martez 1998-99-2000. West, Steven 2014-15. Weybrew, Neil 1930-31-32. Whearty, Riley R. 1935-36. Whedon, Edwin F. 1916-17. Wheeler, Mike 1989. Whipple, G.E. 1905. White, Grey 2001-02. White, Lindbergh 1972. White, Michael D. 1965. White, Scott 1983-86. Whitehair, Cody 2012-13-14-15. Whitehead, Robert T. 1953-54-55. Whitfield, Kerr 1924. Whitley, Eddy 1976-77-78-79. Whitley, Merle 1938.	G G G G G G G G G G G G G G G G G G G
Weiner, Bernard 1938-39-40. Weiner, Michael 2004. Weiner, Todd 1995-96-97. Weinhold, Dennis G. 1972. Welch, John 1984-85-86. Weller, Harold R. 1928-29-33. Wells, Eddie D. 1916 Wells, Forrest N. 1968-69. Wells, John J. 1971-72-73. Wentling, Wade A. 1978-79-80-82. Wentzel, Mark 1985-86. Wentzel, Scott W. 1981-82-84-85. Wertzberger, Melvin H. 1931-32-33 Wesley, Martez 1998-99-2000. West, Steven 2014-15. Weybrew, Neil 1930-31-32. Whearty, Riley R. 1935-36. Whedon, Edwin F. 1916-17. Wheeler, Mike 1989. Whipple, C.E. 1905 Whipple, G.E. 1908-09-10. White, Corey 2001-02. White, Michael D. 1965. White, Scott 1983-88-86. Whitehair, Cody 2012-13-14-15. Whitehair, Cody 2012-13-14-15. Whitfield, Kerr 1924. Whittley, Eddy 1976-77-78-79 Whitley, George C. 1957-58-59.	G G G G G G G G G G G G G G G G G G G
Weiner, Bernard 1938-39-40. Weiner, Michael 2004. Weiner, Todd 1995-96-97. Weinhold, Dennis G. 1972. Welch, John 1984-85-86. Weller, Harold R. 1928-29-33. Wells, Eddie D. 1916 Wells, Forrest N. 1968-69. Wells, John J. 1971-72-73. Wentling, Wade A. 1978-79-80-82. Wentzel, Mark 1985-86. Wentzel, Mark 1985-86. Wertzel, Kott W. 1981-82-84-85. Wertzberger, Melvin H. 1931-32-33 Wesley, Martez 1998-99-2000 West, Steven 2014-15. Weybrew, Neil 1930-31-32. Whearty, Riey R. 1935-36. Whedon, Edwin F. 1916-17. Wheeler, Mike 1989. Whipple, C.E. 1905 Whipple, G.E. 1908-09-10. White, Corey 2001-02. White, Lindbergh 1972. White, Michael D. 1965. White, Scott 1983-88-86. Whitehair, Cody 2012-13-14-15. Whitehead, Robert T. 1953-54-55. Whitfled, Kerr 1924. Whitley, Eddy 1976-77-78-79. Whitlock, Merle 1938. Whittle, Loren 1987-88.	
Weiner, Bernard 1938-39-40. Weiner, Michael 2004. Weiner, Todd 1995-96-97. Weinhold, Dennis G. 1972. Welch, John 1984-85-86. Weller, Harold R. 1928-29-33. Wells, Eddie D. 1916 Wells, Forrest N. 1968-69. Wells, John J. 1971-72-73. Wentling, Wade A. 1978-79-80-82. Wentzel, Mark 1985-86. Wentzel, Mark 1985-86. Wentzel, Scott W. 1981-82-84-85. Wertzberger, Meivin H. 1931-32-33 Wesley, Martez 1998-99-2000. West, Steven 2014-15. Weybrew, Neil 1930-31-32. Whearty, Riley R. 1935-36. Whedon, Edwin F. 1916-17. Wheeler, Mike 1989. Whipple, C.E. 1905 Whipple, C.E. 1905 Whipple, G.E. 1908-09-10. White, Corey 2001-02. White, Lindbergh 1972. White, Michael D. 1965. White, Michael D. 1965. Whitehair, Cody 2012-13-14-15. Whitehead, Robert T. 1953-54-55 Whitfled, Kerr 1924. Whitele, Gdy 1976-77-78-79 Whitle, Loren 1987-88. Wiggins, George 1929-30-31.	
Weiner, Bernard 1938-39-40. Weiner, Michael 2004. Weiner, Todd 1995-96-97. Weinhold, Dennis G. 1972. Welch, John 1984-85-86. Weller, Harold R. 1928-29-33. Wells, Eddie D. 1916 Wells, Forrest N. 1968-69. Wells, John J. 1971-72-73. Wentling, Wade A. 1978-79-80-82. Wentzel, Mark 1985-86. Wentzel, Mark 1985-86. Wertzel, Kott W. 1981-82-84-85. Wertzberger, Melvin H. 1931-32-33 Wesley, Martez 1998-99-2000 West, Steven 2014-15. Weybrew, Neil 1930-31-32. Whearty, Riey R. 1935-36. Whedon, Edwin F. 1916-17. Wheeler, Mike 1989. Whipple, C.E. 1905 Whipple, G.E. 1908-09-10. White, Corey 2001-02. White, Lindbergh 1972. White, Michael D. 1965. White, Scott 1983-88-86. Whitehair, Cody 2012-13-14-15. Whitehead, Robert T. 1953-54-55. Whitfled, Kerr 1924. Whitley, Eddy 1976-77-78-79. Whitlock, Merle 1938. Whittle, Loren 1987-88.	
Weiner, Bernard 1938-39-40. Weiner, Michael 2004. Weiner, Todd 1995-96-97. Weinhold, Dennis G. 1972. Welch, John 1984-85-86. Weller, Harold R. 1928-29-33. Wells, Eddie D. 1916 Wells, Forrest N. 1968-69. Wells, John J. 1971-72-73. Wentling, Wade A. 1978-79-80-82. Wentzel, Mark 1985-86. Wentzel, Scott W. 1981-82-84-85. Wertzberger, Melvin H. 1931-32-33 Wesley, Martez 1998-99-2000. West, Steven 2014-15. Weybrew, Neil 1930-31-32. Whearty, Riley R. 1935-36. Whedon, Edwin F. 1916-17. Wheeler, Mike 1989. Whipple, C.E. 1905 Whipple, C.E. 1905 Whipple, G.E. 1908-09-10. White, Corey 2001-02. White, Lindbergh 1972. White, Michael D. 1965. White, Michael D. 1965. White, Michael D. 1965. Whitehad, Robert T. 1953-54-55. Whitfledd, Kerr 1924. Whiteled, Kerr 1924. Whiteled, Kerr 1924. Whiteled, George 1929-30-31. Wight, J. W. 1996-97. Wilbur, B. N. 1905-07. Wilbur, B. N. 1905-07. Wild, Darrel E. 1982-83.	
Weiner, Bernard 1938-39-40. Weiner, Michael 2004. Weiner, Todd 1995-96-97. Weinhold, Dennis G. 1972. Welch, John 1984-85-86. Weller, Harold R. 1928-29-33. Wells, Eddie D. 1916 Wells, Forrest N. 1968-69. Wells, John J. 1971-72-73. Wentling, Wade A. 1978-79-80-82. Wentzel, Mark 1985-86. Wentzel, Scott W. 1981-82-84-85. Wertzberger, Melvin H. 1931-32-33 Wesley, Martez 1998-99-2000. West, Steven 2014-15. Weybrew, Neil 1930-31-32. Whearty, Riley R. 1935-36. Whedon, Edwin F. 1916-17. Wheeler, Mike 1989. Whipple, C.E. 1905 Whipple, C.E. 1905 Whipple, G.E. 1908-09-10. White, Corey 2001-02. White, Lindbergh 1972. White, Michael D. 1965. White, Michael D. 1965. White, Michael D. 1965. Whitehad, Robert T. 1953-54-55. Whitfledd, Kerr 1924. Whiteled, Kerr 1924. Whiteled, Kerr 1924. Whiteled, George 1929-30-31. Wight, J. W. 1996-97. Wilbur, B. N. 1905-07. Wilbur, B. N. 1905-07. Wild, Darrel E. 1982-83.	
Weiner, Bernard 1938-39-40. Weiner, Michael 2004. Weiner, Todd 1995-96-97. Weinhold, Dennis G. 1972. Welch, John 1984-85-86. Weller, Harold R. 1928-29-33. Wells, Eddie D. 1916 Wells, Forrest N. 1968-69. Wells, John J. 1971-72-73. Wentling, Wade A. 1978-79-80-82. Wentzel, Mark 1985-86. Wentzel, Mark 1985-86. Wentzel, Mark 1985-86. Wertzberger, Melvin H. 1931-32-33 Wesley, Martez 1998-99-2000. West, Steven 2014-15. Weybrew, Neil 1930-31-32. Whearty, Riley R. 1935-36. Whedon, Edwin F. 1916-17. Wheeler, Mike 1989. Whipple, C.E. 1905 Whipple, G.E. 1908-09-10. White, Corey 2001-02. White, Lindbergh 1972. White, Michael D. 1965. White, Soott 1983-85-86. Whitehair, Cody 2012-13-14-15. Whitehad, Robert T. 1953-54-55. Whitfield, Kerr 1924. Whittley, Eddy 1976-77-78-79 Whitley, Eddy 1976-77-78-79 Whitley, Eddy 1976-77-78-9. Whittle, Loren 1987-88. Wiggins, George 1929-30-31. Wight, J.W. 1996-97. Wildu, Parsell P. 1914-15-16. Wilkins, Lysle 1939-40-41.	G G G G G G G G G G G G G G G G G G G
Weiner, Bernard 1938-39-40. Weiner, Michael 2004. Weiner, Todd 1995-96-97. Weinhold, Dennis G. 1972. Welch, John 1984-85-86. Weller, Harold R. 1928-29-33. Wells, Eddie D. 1916 Wells, Forrest N. 1968-69. Wells, John J. 1971-72-73. Wentling, Wade A. 1978-79-80-82. Wentzel, Mark 1985-86. Wentzel, Scott W. 1981-82-84-85. Wertzberger, Melvin H. 1931-32-33 Wesley, Martez 1998-99-2000. West, Steven 2014-15. Weybrew, Neil 1930-31-32. Whearty, Riley R. 1935-36. Whedon, Edwin F. 1916-17. Wheeler, Mike 1989. Whipple, C.E. 1905. Whipple, G.E. 1908-09-10. White, Corey 2001-02. White, Michael D. 1965. White, Scott 1983-85-86. Whitehair, Cody 2012-13-14-15. Whitehadr, Robert T. 1953-54-55. Whitfield, Kerr 1924. Whittey, Eddy 1976-77-78-79. Whitle, Loren 1987-88. Wiggns, George 1929-30-31. Wight, J.W. 1996-97. Wild, Darrel E. 1982-83. Wilder, Marshall P. 1914-15-16. Wilkins, Usle 1939-40-41. Wilkinson, Richard K. 1964-65-66.	G G G G G G G G G G G G G G G G G G G
Weiner, Bernard 1938-39-40. Weiner, Michael 2004. Weiner, Todd 1995-96-97. Weinhold, Dennis G. 1972. Welch, John 1984-85-86. Weller, Harold R. 1928-29-33. Wells, Eddie D. 1916 Wells, Forrest N. 1968-69. Wells, John J. 1971-72-73. Wentling, Wade A. 1978-79-80-82. Wentzel, Mark 1985-86. Wentzel, Scott W. 1981-82-84-85. Wertzberger, Melvin H. 1931-32-33 Wesley, Martez 1998-99-2000. West, Steven 2014-15. Weybrew, Neil 1930-31-32. Whearty, Riley R. 1935-36. Whedon, Edwin F. 1916-17. Wheeler, Mike 1989. Whipple, C.E. 1905 Whipple, C.E. 1905 Whipple, G.E. 1908-09-10. White, Corey 2001-02. White, Lindbergh 1972. White, Michael D. 1965. White, Michael D. 1965. White, Michael D. 1965. White, Michael D. 1953-54-55. Whitthead, Robert T. 1953-54-55. Whitthead, Robert T. 1953-54-55. Whitthey, Gorge 1924. White, Loren 1937-88. Wiggins, George 1929-30-31. Wight, J. W. 1996-97. Wild, Jarrel E. 1982-83. Wilder, Marshall P. 1914-15-16. Wilkinson, Richard K. 1964-65-66. Wilkinson, W.J. 1904.	
Weiner, Bernard 1938-39-40. Weiner, Michael 2004. Weiner, Todd 1995-96-97. Weinhold, Dennis G. 1972. Welch, John 1984-85-86. Weller, Harold R. 1928-29-33. Wells, Eddie D. 1916. Wells, Forrest N. 1968-69. Wells, John J. 1971-72-73. Wenttling, Wade A. 1978-79-80-82. Wentzel, Mark 1985-86. Wentzel, Mark 1985-86. Wentzel, Scott W. 1981-82-84-85. Wertzberger, Melvin H. 1931-32-33 Wesley, Martez 1998-99-2000. West, Steven 2014-15. Weybrew, Neil 1930-31-32. Whearty, Riley R. 1935-36. Whedon, Edwin F. 1916-17. Wheeler, Mike 1989. Whipple, C.E. 1905. Whipple, G.E. 1908-09-10. White, Corey 2001-02. White, Lindbergh 1972. White, Michael D. 1965. Whitehard, Robert T. 1953-54-55. Whitfield, Kerr 1924. Whitely, Eddy 1976-77-78-79. Whitley, Eddy 1976-77-78-79. Whitle, Loren 1987-88. Wiggins, George 1929-30-31. Wight, J.W. 1996-97. Wilder, Marshall P. 1914-15-16. Wilkinson, Richard K. 1964-65-66. Wilkinson, Anthony 1989-90.	G G G G G G G G G G G G G G G G G G G
Weiner, Bernard 1938-39-40. Weiner, Michael 2004. Weiner, Todd 1995-96-97. Weinhold, Dennis G. 1972. Welch, John 1984-85-86. Weller, Harold R. 1928-29-33. Wells, Eddie D. 1916 Wells, Forrest N. 1968-69. Wells, John J. 1971-72-73. Wentling, Wade A. 1978-79-80-82. Wentzel, Mark 1985-86. Wentzel, Scott W. 1981-82-84-85. Wertzberger, Melvin H. 1931-32-33 Wesley, Martez 1998-99-2000. West, Steven 2014-15. Weybrew, Neil 1930-31-32. Whearty, Riley R. 1935-36. Whedon, Edwin F. 1916-17. Wheeler, Mike 1989. Whipple, C.E. 1905 Whipple, C.E. 1905 Whipple, G.E. 1908-09-10. White, Corey 2001-02. White, Lindbergh 1972. White, Michael D. 1965. White, Michael D. 1965. White, Michael D. 1965. White, Michael D. 1953-54-55. Whitthead, Robert T. 1953-54-55. Whitthead, Robert T. 1953-54-55. Whitthey, Gorge 1924. White, Loren 1937-88. Wiggins, George 1929-30-31. Wight, J. W. 1996-97. Wild, Jarrel E. 1982-83. Wilder, Marshall P. 1914-15-16. Wilkinson, Richard K. 1964-65-66. Wilkinson, W.J. 1904.	G G G G G G G G G G G G G G G G G G G

Williams, Dean 1973-74	WR
Williams, Earl E. 1941-42-48	
Williams, George 1999	
Williams, Jabbar 1995	
Williams, John 1986-87	WR
Williams, Kyle 2005-06	
Williams, Lucillious 1970	
Williams, Melvin 1999-2000-01-02	
Williams, Meshak 2011-12	
Williams, Randy 1984-85	
Williams, Robert E. 1906	
Williams, Tony 1990-91-92	DT
Williams, Turelle 1996-98-99-2000	LB
Williamson, Jack 1980-82	
Willis, Jordan 2013-14-15	
Willis, Larry 1983	
Willis, Steve P. 1981-82-83-84	
Wilson, Braden 2009-10-11-12	
Wilson, Cedric 2006-07-08	
Wilson, Cletis L. 1952-53-54	
Wilson, Dillon 2015	PK
Wilson, Ira A. 1907	ш
Wilson, Keith 1955-56-57	
Wilson, Kerry 1979-80	
Wilson, Mike 2002-03	
Wilson, Otis 1923-24-25	
Wilson, Ray 1984-85-86-87	
Wilson, Travis 2002-03 Winchell, Tom 1974	
Winfray Poppis B 1062-63	
Winters, M.S. 1018, 10, 20	
Winters, M.S. 1918-19-20 Wiren, Nyle 1993-94-95-96	
Witherspoon, James 1982-83-84-85	
Wolford, Eric 1990-91-92-93	
Wolgast, Richard 1940	u
Wood, Tanner 2014-15	DE
Woodard, Jesse 1996-97	
Woods, Justin 2008	
Woodside-Heit, Marcus 2012	
Woodward, Daniel F. 1963-64-65	G
Woodward, Daniel F. 1963-64-65 Woodv. Forrest 1923	G
Woody, Forrest 1923	
Woody, Forrest 1923 Wooldridge, Malcom 2004	
Woody, Forrest 1923	
Woody, Forrest 1923 Wooldridge, Malcom 2004 Wright, 1899	G
Woody, Forrest 1923 Wooldridge, Malcom 2004Wright, 1899 Wright, Dale 1946	G
Woody, Forrest 1923 Wooldridge, Malcom 2004 Wright, 1899 Wright, Dale 1946 Wright, Jarett 2010	G LB K
Woody, Forrest 1923 Wooldridge, Malcom 2004 Wright, 1899 Wright, Dale 1946 Wright, Jarett 2010 Wright, Tate 1990-91-92-93 Wright, W.W. 1914-15-16.	G K C
Woody, Forrest 1923 Wooldridge, Malcom 2004 Wright, 1899 Wright, Dale 1946 Wright, Jarett 2010 Wright, Tate 1990-91-92-93 Wright, W.W. 1914-15-16. Wunderly, Fred 1991 Wyatt Darrell 1988	GKCLB
Woody, Forrest 1923 Wooldridge, Malcom 2004 Wright, 1899 Wright, Dale 1946 Wright, Jarett 2010 Wright, Tate 1990-91-92-93 Wright, W.W. 1914-15-16.	GKCLB
Woody, Forrest 1923 Wooldridge, Malcom 2004 Wright, 1899 Wright, Dale 1946 Wright, Jarett 2010 Wright, Tate 1990-91-92-93 Wright, W.W. 1914-15-16. Wunderly, Fred 1991 Wyatt, Darrell 1988 Wywadis, Walt 1977-78-79	GKCLBR
Woody, Forrest 1923 Wooldridge, Malcom 2004 Wright, 1899 Wright, Dale 1946 Wright, Jarett 2010 Wright, Tate 1990-91-92-93 Wright, W.W. 1914-15-16 Wunderly, Fred 1991 Wyatt, Darrell 1988 Wywadis, Walt 1977-78-79	GKCLBLBT
Woody, Forrest 1923 Wooldridge, Malcom 2004 Wright, 1899 Wright, Dale 1946 Wright, Jarett 2010 Wright, Tate 1990-91-92-93 Wright, W.W. 1914-15-16. Wunderly, Fred 1991. Wyatt, Darrell 1988. Wywadis, Walt 1977-78-79	GLBKCLBWRT
Woody, Forrest 1923 Wooldridge, Malcom 2004 Wright, 1899 Wright, Dale 1946 Wright, Jarett 2010 Wright, Tate 1990-91-92-93. Wright, W.W. 1914-15-16. Wunderly, Fred 1991 Wyatt, Darrell 1988 Wywadis, Walt 1977-78-79. Y Yandell, Don 1922 Yandell, Kenneth 1924.	G
Woody, Forrest 1923 Wooldridge, Malcom 2004 Wright, 1899 Wright, Dale 1946 Wright, Jarett 2010 Wright, Tate 1990-91-92-93. Wright, W.W. 1914-15-16 Wunderly, Fred 1991 Wyatt, Darrell 1988 Wywadis, Walt 1977-78-79 Y Yandell, Don 1922 Yandell, Kenneth 1924. Yankowski, Ronald W. 1969-70	G
Woody, Forrest 1923 Wooldridge, Malcom 2004 Wright, 1899 Wright, Dale 1946 Wright, Jarett 2010 Wright, Tate 1990-91-92-93 Wright, W.W. 1914-15-16. Wunderly, Fred 1991. Wyatt, Darrell 1988. Wywadis, Walt 1977-78-79. Yandell, Don 1922 Yandell, Kenneth 1924. Yankowski, Ronald W. 1969-70 Yarnell, Llovd P. 1969-70-71	GGKCLBWRT
Woody, Forrest 1923 Wooldridge, Malcom 2004 Wright, 1899 Wright, Dale 1946 Wright, Jarett 2010 Wright, Tate 1990-91-92-93 Wright, Tate 1990-91-92-93 Wright, W.W. 1914-15-16. Wyantelly, Fred 1991 Wyatt, Darrell 1988 Wywadis, Walt 1977-78-79 Y Yandell, Don 1922 Yandell, Kenneth 1924 Yankowski, Ronald W. 1969-70 Yarnell, Lloyd P. 1969-70-71 Yates, Derrick 2000	G LB K C LB WR T
Woody, Forrest 1923 Wooldridge, Malcom 2004 Wright, 1899 Wright, Dale 1946 Wright, Jarett 2010 Wright, Tate 1990-91-92-93. Wright, W.W. 1914-15-16. Wunderly, Fred 1991 Wyatt, Darrell 1988. Wywadis, Walt 1977-78-79. Y Yandell, Don 1922 Yandell, Kenneth 1924 Yankowski, Ronald W. 1969-70 Yarnell, Lloyd P. 1969-70-71 Yates, Derrick 2000 Yeager, James 1928-29-30.	
Woody, Forrest 1923 Wooldridge, Malcom 2004 Wright, 1899 Wright, Dale 1946 Wright, Jarett 2010 Wright, Tate 1990-91-92-93 Wright, W. 1914-15-16 Wunderly, Fred 1991 Wyatt, Darrell 1988 Wywadis, Walt 1977-78-79 Yandell, Don 1922 Yandell, Kenneth 1924 Yankowski, Ronald W. 1969-70 Yarnell, Lloyd P. 1969-70-71 Yates, Derrick 2000 Yeager, James 1928-29-30 Yemm, Pete 2008	
Woody, Forrest 1923 Wooldridge, Malcom 2004 Wright, 1899 Wright, Dale 1946 Wright, Jarett 2010 Wright, Jarett 2010 Wright, Tate 1990-91-92-93 Wright, W.W. 1914-15-16 Wunderly, Fred 1991 Wyatt, Darrell 1988 Wywadis, Walt 1977-78-79 Y Yandell, Don 1922 Yandell, Kenneth 1924 Yankowski, Ronald W. 1969-70-71 Yates, Derrick 2000 Yeager, James 1928-29-30 Yemm, Pete 2008 Yniguez, Paul 1987-88-89	
Woody, Forrest 1923 Wooldridge, Malcom 2004 Wright, 1899 Wright, Dale 1946 Wright, Jarett 2010 Wright, Tate 1990-91-92-93 Wright, W.W. 1914-15-16. Wunderly, Fred 1991. Wyatt, Darrell 1988. Wywadis, Walt 1977-78-79. Y Yandell, Don 1922 Yandell, Kenneth 1924. Yankowski, Ronald W. 1969-70 Yarnell, Ligod P. 1969-70-71 Yates, Derrick 2000 Yeager, James 1928-29-30. Yenm, Pete 2008. Yeniguez, Paul 1987-88-89 Young, F. 1918	
Woody, Forrest 1923 Wooldridge, Malcom 2004 Wright, 1899 Wright, Dale 1946 Wright, Jarett 2010 Wright, Tate 1990-91-92-93 Wright, W. 1914-15-16 Wunderly, Fred 1991 Wyatt, Darrell 1988 Wywadis, Walt 1977-78-79 Y Yandell, Don 1922 Yandell, Kenneth 1924 Yankowski, Ronald W. 1969-70 Yarnell, Lloyd P. 1969-70-71 Yates, Derrick 2000 Yeager, James 1928-29-30 Yemm, Pete 2008 Yniguez, Paul 1987-88-89 Young, Eoorge A. 1911	
Woody, Forrest 1923 Wooldridge, Malcom 2004 Wright, 1899 Wright, Dale 1946 Wright, Jarett 2010 Wright, Tate 1990-91-92-93 Wright, W. 1914-15-16 Wunderly, Fred 1991. Wyatt, Darrell 1988 Wywadis, Walt 1977-78-79 Yandell, Don 1922 Yandell, Kenneth 1924. Yankowski, Ronald W. 1969-70 Yarnell, Lloyd P. 1969-70-71 Yates, Derrick 2000 Yeager, James 1928-29-30. Yeager, James 1928-29-30. Yenm, Pete 2008 Yniguez, Paul 1987-88-89 Young, F. 1918 Young, George A. 1911 Young, Mark 1988.	
Woody, Forrest 1923 Wooldridge, Malcom 2004 Wright, 1899 Wright, Dale 1946 Wright, Jarett 2010 Wright, Jarett 2010 Wright, Tate 1990-91-92-93 Wright, W.W. 1914-15-16 Wunderly, Fred 1991 Wyatt, Darrell 1988 Wywadis, Walt 1977-78-79 Yandell, Don 1922 Yandell, Kenneth 1924 Yankowski, Ronald W. 1969-70 Yarnell, Lloyd P. 1969-70-71 Yates, Derrick 2000 Yeager, James 1928-29-30 Yemm, Pete 2008 Yniguez, Paul 1987-88-89 Young, F. 1918 Young, George A. 1911 Young, Mark 1988 Young, Regie 1977-78-79	
Woody, Forrest 1923 Wooldridge, Malcom 2004 Wright, 1899 Wright, Dale 1946 Wright, Jarett 2010 Wright, Tate 1990-91-92-93 Wright, W. 1914-15-16 Wunderly, Fred 1991. Wyatt, Darrell 1988 Wywadis, Walt 1977-78-79 Yandell, Don 1922 Yandell, Kenneth 1924. Yankowski, Ronald W. 1969-70 Yarnell, Lloyd P. 1969-70-71 Yates, Derrick 2000 Yeager, James 1928-29-30. Yeager, James 1928-29-30. Yenm, Pete 2008 Yniguez, Paul 1987-88-89 Young, F. 1918 Young, George A. 1911 Young, Mark 1988.	
Woody, Forrest 1923 Wooldridge, Malcom 2004 Wright, 1899 Wright, Dale 1946 Wright, Jarett 2010 Wright, Tate 1990-91-92-93 Wright, W. 1914-15-16 Wunderly, Fred 1991 Wyatt, Darrell 1988 Wywadis, Walt 1977-78-79 Yandell, Don 1922 Yandell, Kenneth 1924 Yankowski, Ronald W. 1969-70 Yarnell, Lloyd P. 1969-70-71 Yates, Derrick 2000 Yeager, James 1928-29-30 Yemm, Pete 2008 Yniguez, Paul 1987-88-89 Young, George A. 1911 Young, Mark 1988 Young, Reggie 1977-78-79 Voung, Ryan 1995-96-97-98	
Woody, Forrest 1923 Wooldridge, Malcom 2004 Wright, 1899 Wright, Dale 1946 Wright, Jarett 2010 Wright, Jarett 2010 Wright, Tate 1990-91-92-93 Wright, W.W. 1914-15-16 Wunderly, Fred 1991 Wyatt, Darrell 1988 Wywadis, Walt 1977-78-79 Yandell, Don 1922 Yandell, Kenneth 1924 Yandell, Kenneth 1924 Yankowski, Ronald W. 1969-70 Yarnell, Lloyd P. 1969-70-71 Yates, Derrick 2000 Yeager, James 1928-29-30 Yenm, Pete 2008 Yniguez, Paul 1987-88-89 Young, E. 1918 Young, Mark 1988. Young, Reggie 1977-78-79 Young, Ryan 1995-96-97-98	
Woody, Forrest 1923 Wooldridge, Malcom 2004 Wright, 1899 Wright, Dale 1946 Wright, Jarett 2010 Wright, Jarett 2010 Wright, Tate 1990-91-92-93 Wright, W.W. 1914-15-16 Wunderly, Fred 1991 Wyatt, Darrell 1988 Wywadis, Walt 1977-78-79 Yandell, Don 1922 Yandell, Kenneth 1924 Yankowski, Ronald W. 1969-70 Yarnell, Lloyd P. 1969-70-71 Yates, Derrick 2000 Yeager, James 1928-29-30 Yemm, Pete 2008 Yniguez, Paul 1987-88-89 Young, F. 1918 Young, George A. 1911 Young, Mark 1988 Young, Ryan 1995-96-97-98 Z Zabelin, Eric 1987-88-89.	
Woody, Forrest 1923 Wooldridge, Malcom 2004 Wright, 1899 Wright, Dale 1946 Wright, Tate 1990-91-92-93 Wright, Wt. 1914-15-16 Wunderly, Fred 1991 Wyatt, Darrell 1988 Wywadis, Walt 1977-78-79 Y Yandell, Don 1922 Yandell, Kenneth 1924. Yankowski, Ronald W. 1969-70 Yarnell, Lloyd P. 1969-70-71 Yates, Derrick 2000 Yeager, James 1928-29-30 Yemm, Pete 2008 Yniguez, Paul 1987-88-89 Young, F. 1918 Young, George A. 1911 Young, Mark 1988. Young, Reggie 1977-78-79 Young, Ryan 1995-96-97-98 Z Zabelin, Eric 1987-88-89. Zadnik, Donald E. 1955-56-57.	
Woody, Forrest 1923 Wooldridge, Malcom 2004 Wright, 1899 Wright, Dale 1946 Wright, Jarett 2010 Wright, Jarett 2010 Wright, Tate 1990-91-92-93 Wright, W. 1914-15-16 Wunderly, Fred 1991 Wyatt, Darrell 1988 Wywadis, Walt 1977-78-79 Yandell, Don 1922 Yandell, Kenneth 1924 Yankowski, Ronald W. 1969-70 Yarnell, Lloyd P. 1969-70-71 Yates, Derrick 2000 Yeager, James 1928-29-30 Yemm, Pete 2008 Yniguez, Paul 1987-88-89 Young, George A. 1911 Young, Mark 1988. Young, Reggie 1977-78-79 Young, Ryan 1995-96-97-98 Zabelin, Eric 1987-88-89. Zabelin, Eric 1987-88-89. Zadnik, Donald E. 1955-56-57 Zeckser, Walter 1930-31-32	
Woody, Forrest 1923 Wooldridge, Malcom 2004 Wright, 1899 Wright, Dale 1946 Wright, Jarett 2010 Wright, W.W. 1914-15-16. Wunderly, Fred 1991. Wyatt, Darrell 1988. Wywadis, Walt 1977-78-79. Y Yandell, Don 1922 Yandell, Kenneth 1924. Yankowski, Ronald W. 1969-70-71 Yares, Derrick 2000 Yeager, James 1928-29-30. Yeager, James 1928-29-30. Yremm, Pete 2008. Yniguez, Paul 1987-88-89 Young, F. 1918 Young, Mark 1988. Young, Reggie 1977-78-79. Young, Ryan 1995-96-97-98 Z Zabelin, Eric 1987-88-89. Zadnik, Donald E. 1955-56-57. Zeckser, Walter 1930-31-32. Zele, Scott 1988.	
Woody, Forrest 1923 Wooldridge, Malcom 2004 Wright, 1899 Wright, Dale 1946 Wright, Jarett 2010 Wright, Jarett 2010 Wright, Tate 1990-91-92-93 Wright, W.W. 1914-15-16 Wunderly, Fred 1991 Wyatt, Darrell 1988 Wywadis, Walt 1977-78-79 Y Yandell, Don 1922 Yandell, Kenneth 1924 Yankowski, Ronald W. 1969-70 Yarnell, Lloyd P. 1969-70-71 Yates, Derrick 2000 Yeager, James 1928-29-30 Yemm, Pete 2008 Yniguez, Paul 1987-88-89 Young, F. 1918 Young, George A. 1911 Young, Mark 1988 Young, Ryan 1995-96-97-98 Z Zabelin, Eric 1987-88-89. Zadnik, Donald E. 1955-56-57 Zeckser, Walter 1930-31-32 Zele, Scott 1988. Zeleznak, Michael 1941-42-46-47.	
Woody, Forrest 1923 Wooldridge, Malcom 2004 Wright, 1899 Wright, Dale 1946 Wright, Tate 1990-91-92-93. Wright, W.W. 1914-15-16. Wunderly, Fred 1991. Wyatt, Darrell 1988 Wywadis, Walt 1977-78-79. Y Yandell, Don 1922 Yandell, Kenneth 1924. Yankowski, Ronald W. 1969-70 Yarnell, Lloyd P. 1969-70-71 Yates, Derrick 2000. Yeager, James 1928-29-30. Yemm, Pete 2008. Yniguez, Paul 1987-88-89 Young, George A. 1911 Young, Mark 1988. Young, Reggie 1977-78-79. Young, Ryan 1995-96-97-98. Z Zabelin, Eric 1987-88-89. Zadnik, Donald E. 1955-56-57. Zeckser, Walter 1930-31-32. Zele, Scott 1988. Zeleznak, Michael 1941-42-46-47. Zeller, Eldon W. 1953.	
Woody, Forrest 1923 Wooldridge, Malcom 2004 Wright, 1899 Wright, Dale 1946 Wright, Jarett 2010 Wright, Jarett 2010 Wright, Tate 1990-91-92-93 Wright, W.W. 1914-15-16 Wunderly, Fred 1991 Wyatt, Darrell 1988 Wywadis, Walt 1977-78-79 Y Yandell, Don 1922 Yandell, Benneth 1924 Yankowski, Ronald W. 1969-70-71 Yates, Derrick 2000 Yeager, James 1928-29-30 Yemm, Pete 2008 Yniguez, Paul 1987-88-89 Young, F. 1918 Young, George A. 1911 Young, Mark 1988 Young, Reggie 1977-78-79 Young Ryan 1995-96-97-98 Z Zabelin, Eric 1987-88-89 Zadnik, Donald E. 1955-56-57 Zeckser, Walter 1930-31-32 Zele, Scott 1988 Zeleznak, Michael 1941-42-46-47 Zeller, Eldon W. 1953 Zickefoose, Charles E. 1953-54-55 Zickefoose, Charles E. 1953-54-55 Zickefoose, Charles E. 1953-54-55	
Woody, Forrest 1923 Wooldridge, Malcom 2004 Wright, 1899 Wright, Dale 1946 Wright, Jarett 2010 Wright, Jarett 2010 Wright, Tate 1990-91-92-93 Wright, W.W. 1914-15-16 Wunderly, Fred 1991 Wyatt, Darrell 1988 Wywadis, Walt 1977-78-79 Y Yandell, Don 1922 Yandell, Benneth 1924 Yankowski, Ronald W. 1969-70-71 Yates, Derrick 2000 Yeager, James 1928-29-30 Yemm, Pete 2008 Yniguez, Paul 1987-88-89 Young, F. 1918 Young, George A. 1911 Young, Mark 1988 Young, Reggie 1977-78-79 Young Ryan 1995-96-97-98 Z Zabelin, Eric 1987-88-89 Zadnik, Donald E. 1955-56-57 Zeckser, Walter 1930-31-32 Zele, Scott 1988 Zeleznak, Michael 1941-42-46-47 Zeller, Eldon W. 1953 Zickefoose, Charles E. 1953-54-55 Zickefoose, Charles E. 1953-54-55 Zickefoose, Charles E. 1953-54-55	
Woody, Forrest 1923 Wooldridge, Malcom 2004 Wright, 1899 Wright, Dale 1946 Wright, Jarett 2010 Wright, Jarett 2010 Wright, Tate 1990-91-92-93 Wright, W. 1914-15-16 Wunderly, Fred 1991. Wyatt, Darrell 1988 Wywadis, Walt 1977-78-79 Yandell, Don 1922 Yandell, Kenneth 1924. Yankowski, Ronald W. 1969-70 Yarnell, Lloyd P. 1969-70-71 Yates, Derrick 2000 Yeager, James 1928-29-30 Yeager, James 1928-29-30 Yenm, Pete 2008 Yniguez, Paul 1987-88-89 Young, George A. 1911 Young, Mark 1988. Young, Reggie 1977-78-79 Young, Ryan 1995-96-97-98 Zabelin, Eric 1987-88-89. Zadnik, Donald E. 1955-56-57. Zeckser, Walter 1930-31-32 Zeller, Scott 1988. Zeller Jeldon W. 1953. Zickefoose, Charles E. 1953-54-55.	
Woody, Forrest 1923 Wooldridge, Malcom 2004 Wright, 1899 Wright, Dale 1946 Wright, Jarett 2010 Wright, Jarett 2010 Wright, Jarett 2010 Wright, Tate 1990-91-92-93 Wright, W.W. 1914-15-16 Wunderly, Fred 1991 Wyatt, Darrell 1988 Wywadis, Walt 1977-78-79 Yandell, Lonneth 1924 Yandell, Kenneth 1924 Yankowski, Ronald W. 1969-70 Yarnell, Lloyd P. 1969-70-71 Yates, Derrick 2000 Yeager, James 1928-29-30 Yemm, Pete 2008 Yniguez, Paul 1987-88-89 Young, George A. 1911 Young, Mark 1988 Young, Reggie 1977-78-79 Young, Ryan 1995-96-97-98 Zabelin, Eric 1987-88-89 Zadnik, Donald E. 1955-56-57 Zeckser, Walter 1930-31-32 Zele, Scott 1988 Zelernak, Michael 1941-42-46-47 Zeller, Eldon W. 1953 Zickefoose, Charles E. 1953-54-55 Zier, Mark B. 1973-74-75 Zimmerman, Ty 2010-11-12-13 Zitnik, Joseph 1935 Zollars, Eldon 1948	
Woody, Forrest 1923 Wooldridge, Malcom 2004 Wright, 1899 Wright, Dale 1946 Wright, Jarett 2010 Wright, Tate 1990-91-92-93 Wright, W. 1914-15-16 Wunderly, Fred 1991 Wyatt, Darrell 1988 Wywadis, Walt 1977-78-79 Yandell, Don 1922 Yandell, Kenneth 1924 Yankowski, Ronald W. 1969-70 Yarnell, Lloyd P. 1969-70-71 Yates, Derrick 2000 Yeager, James 1928-29-30 Yemm, Pete 2008 Yniguez, Paul 1987-88-89 Young, George A. 1911 Young, Mark 1988. Young, Reggie 1977-78-79 Young, Ryan 1995-96-97-98 Zabelin, Ericc 1987-88-89. Zadnik, Donald E. 1955-56-57 Zeckser, Walter 1930-31-32 Zele, Scott 1988. Zeleznak, Michael 1941-42-46-47 Zeller, Eldon W. 1953. Zickefoose, Charles E. 1953-54-55 Zicr, Mark B. 1973-74-75. Zimmerman, Ty 2010-11-12-13 Zftnik, Joseph 1935	
Woody, Forrest 1923 Wooldridge, Malcom 2004 Wright, 1899 Wright, Dale 1946 Wright, Jarett 2010 Wright, Jarett 2010 Wright, Jarett 2010 Wright, Tate 1990-91-92-93 Wright, W.W. 1914-15-16 Wunderly, Fred 1991 Wyatt, Darrell 1988 Wywadis, Walt 1977-78-79 Yandell, Lonneth 1924 Yandell, Kenneth 1924 Yankowski, Ronald W. 1969-70 Yarnell, Lloyd P. 1969-70-71 Yates, Derrick 2000 Yeager, James 1928-29-30 Yemm, Pete 2008 Yniguez, Paul 1987-88-89 Young, George A. 1911 Young, Mark 1988 Young, Reggie 1977-78-79 Young, Ryan 1995-96-97-98 Zabelin, Eric 1987-88-89 Zadnik, Donald E. 1955-56-57 Zeckser, Walter 1930-31-32 Zele, Scott 1988 Zelernak, Michael 1941-42-46-47 Zeller, Eldon W. 1953 Zickefoose, Charles E. 1953-54-55 Zier, Mark B. 1973-74-75 Zimmerman, Ty 2010-11-12-13 Zitnik, Joseph 1935 Zollars, Eldon 1948	
Woody, Forrest 1923 Wooldridge, Malcom 2004 Wright, 1899 Wright, 19ale 1946 Wright, Jarett 2010 Wright, Jarett 2010 Wright, Jarett 2010 Wright, Tate 1990-91-92-93 Wright, W.W. 1914-15-16. Wunderly, Fred 1991. Wyatt, Darrell 1988. Wywadis, Walt 1977-78-79. Y Yandell, Don 1922 Yandell, Kenneth 1924. Yankowski, Ronald W. 1969-70-71 Yares, Derrick 2000 Yeager, James 1928-29-30. Yemm, Pete 2008. Yniguez, Paul 1987-88-89 Young, F. 1918 Young, Mark 1988. Young, Reggie 1977-78-79. Young, Ryan 1995-96-97-98 Z Zabelin, Eric 1987-88-89. Zadnik, Donald E. 1955-56-57. Zeckser, Walter 1930-31-32. Zele, Scott 1988. Zeleznak, Michael 1941-42-46-47. Zeller, Eldon W. 1953. Zickefoose, Charles E. 1953-54-55. Zier, Mark B. 1973-74-75. Zimmerman, Ty 2010-11-12-13 Zitnik, Joseph 1935 Zollars, Eldon 1948. Zoller, C.L. 1907-08-09-10.	

ALL-TIME TEAM CAPTAINS						
1896	Leonard Poston	1975	Louis Wegerer	1999	Mark Simoneau	
1897	George Wagner		Paul Smith		Lamar Chapman	
1898 1899	George Tulloss R. Thompson		Carl Pennington Timothy Wassemiller		Jarrod Cooper Jonathan Beasley	
1900	E.E. Pangborn	1976	Carl Pennington	2000	Aaron Lockett	
1901	W.H. Spencer	1077	Gary Spani		Jarrod Cooper	
1902 1903	N.L. Towne R. Thompson	1977	Gary Spani Wendell Henrikson		Ben Leber Randall Cummins	
1904	Carroll Walker	1978	none		Jonathan Beasley	
1905	W.T. Scholz	1979	Tyrone Crews	2001	Aaron Lockett	
1906 1907	Carl Mallon J.S. Montgomery		Roosevelt Duncan Tim Buchanan		Ben Leber Terry Pierce	
1908	O.W. Hunter		Brad Horchem		Josh Scobey	
1909	J.B. Gingery	1980	James Walker		Jon McGraw	
1910 1911	G.S. Croyle Jacob Hunter		John Liebe Don Birdsey	2002	Marc Dunn Nick Leckev	
1912	C.I. Phelps	1981	none		Terence Newman	
1913	F.H. Loomis	1982	Jim Kennedy		Terry Pierce	
1914 1915	M.E. Agnew E.W. Skinner		Vic Koenning Dan Ruzich	2003	Josh Buhl Nick Leckey	
1916	John Barnes	1983	Eric Mack		Ell Roberson	
1917	J.A. Clark		L.E. Madison		Andrew Shull	
1918 1919	L.W. Randels L.A. Bogue		Jim Northcutt Reggie Singletary	2004	Rashad Washington Jermaine Berry	
1920	Ike Gatz	1984	Stan Weber	2004	Brian Casey	
1921	R.E. Cleland		Damian Johnson		Victor Mann	
1922 1923	Ray Hahn Ralph Nichols	1985	Bob Daniels Barton Hundley		Darren Sproles Jesse Tetuan	
1924	Lynn Munn	1303	Tim Stone	2005	Brandon Archer	
1925	H.L. McGee	1986	Kevin Humphrey		Jeromey Clary	
1926 1927	S.J. Tombaugh Jim Douglas		Jeff Hurd Bob Bessert	2006	Victor Mann Brandon Archer	
1928	M.B. Pearson		Todd Moody	2000	Jordy Nelson	
1929	A.H. Freeman	1987	Rick Lewis		Blake Seiler	
1930 1931	Alex Nigro Henry Cronkite		Tony Jordan Matt Garver	2007	Greg Wafford Ian Campbell	
1932	Walter Zeckser		Grady Newton	2007	Josh Freeman	
1933	Ralph Graham		Matt Wallerstedt		Jordy Nelson	
1934 1935	George Maddox	1988	Tom Dillon Jim Oehm	2008	Justin Roland	
1936	Ralph Churchill Rolla Holland		Lee Pickett	2000	Jordan Bedore Ian Campbell	
1937	A. Krueger		Mark Porter		Chris Carney	
1938	Staley Pitts	1989	Chad Faulkner	2009	Josh Freeman	
1939 1940	Don Crumbaker Chris Langvardt		Erick Harper Carl Straw	2009	Carson Coffman Alex Hrebec	
1941	Lysie Wilkins		Maurice Henry		Jeron Mastrud	
1942	Francis Gwin	1990	Brooks Barta	0010	Nick Stringer	
1943	James Machen Phillip Lane		Danny Needham Michael Smith	2010	Carson Coffman Tysyn Hartman	
1944	Jean Smith		Carl Straw		Alex Hrebec	
1945	Russ Hardin Clarence Heath	1991	Elijah Alexander		Zach Kendall Collin Klein	
1946 1947	Harold Bryan		Paul Watson Brooks Barta		Emmanuel Lamur	
1948	none		Russ Campbell	2011	Clyde Aufner	
1949	Rollin Prather Joseph Blanchard	1002	Michael Smith		Arthur Brown	
1950	Kenneth Johnson	1992	Brooks Barta Eric Gallon		Tysyn Hartman Alex Hrebec (honorary)	
	Lauren R. Johnson		Matt Garber		Collin Klein	
1951	none		Jaime Mendez	0010	Emmanuel Lamur	
1952 1953	none Tom O'Boyle		Chris Patterson Reggie Blackwell	2012	Arthur Brown B.J. Finney	
1954	Ronald Marciniak		Quentin Neujahr		Collin Klein	
1055	Corky Taylor	1993	John Butler	0010	Ty Zimmerman	
1955 1956	Jim Furey Ellis Rainsberger		Andre Coleman Jaime Mendez	2013	B.J. Finney Tyler Lockett	
1957	Ellis Rainsberger		Quentin Neujahr		Blake Slaughter	
1958	Gene Meier	1994	Barrett Brooks		Tre Walker	
1959 1960	Joe Vader Dale Evans		Kirby Hocutt J.J. Smith	2014	Ty Zimmerman Jonathan Truman	
1961	Al Kouneski		Laird Veatch		B.J. Finney	
1962	Jack King Willia Cranabaw	1995	Mitch Running		Tyler Lockett	
1963	Willis Crenshaw Dennis Winfrey		Matt Miller Dirk Ochs		Ryan Mueller Jake Waters	
1964	Robert Mitts		Percell Gaskins		Weston Hiebert	
100-	Bob Sjogren		Dederick Kelly		(special teams)	
1965	James Grechus Bill Matan	1996	Kevin Lockett Brian Kavanagh		Dante Barnett (honorary) Curry Sexton (honorary)	
	Willie Jones		Mario Smith	2015	Cody Whitehair	
1966	none		Jason Johnson		Dante Barnett	
1967 1968	Danny Lankas Dave Jones	1997	Joe Gordon Eric Hickson		Travis Britz Morgan Burns	
1969	John Stucky	1331	Travis Ochs		Stanton Weber	
1970	Lynn Dickey		Todd Weiner	2016	Dante Barnett	
1971	Oscar Gibson Keith Best		Mark Simoneau Ryan Young		Jesse Ertz Jordan Willis	
13/1	William Butler	1998	Michael Bishop		Dalton Risner	
1972	Dennis Morrison		Eric Hickson			
1973	Gary Melcher John Wells		Jeff Kelly Mark Simoneau			
	Greg Jones		Travis Ochs			
1974	Steve Grogan		Ryan Young			
	Leslie Chaves Gordon Chambliss					
	dordon onambiliss					

Assistant Coach	Year(s)
Anderson, "Swede"	1931
Barnes, Nelson	
Bates, Jim	1975-76
Bennett, Phil	1999-2001
Bielema, Bret	2002-03
Bocchi, Don	1981-84
Bowman, Ken	
Boyce, Jerry	
Branch, Jesse	
Breen, Emmett	
Brock, Dave	
Brouhard, Leo	
Buda, Sandy	
Bumpas, Dick	
Burns, Greg	
Burns, Keith	
Cavanugh, Ed	
Cochrane, O.L. "Chili"	
Coe, Charlie	
Cole, LC	
Coleman, Andre	
Cope, Bob	
Cormack, Herb	
Cosh, Chris	
Cox, Bill	
Cox, Mike	
Crawley, John	
Cudmore, John	
Darnell, Gary	
Davie, Jim	1979-83
Deal, Mark	1986-88
Deal, Mike	1986-88
Dickerson, Ron	
Dickey, Charlie	
Dimel, Dana	
Dimitroff, Tom	
Dissinger, Ed	
Donnan, Jim	
Driesbach, Chuck	
Dunn, Paul	
Dunkelberger, Dave	
Elliott, Bob	
Elliott, Jerry	
Emerson, J.W	
Fabris, Jon	
Faiman, John	
Falks, Frank	
Fello, Bob	
Fiser, Lud	
Flegal, Dave	
Franchione, Dennis	
Franklin, James	
Frazier, Bob	
Gilstrap, Jim	
Griffith, Ben	
Grogan, Tom	



	-02 55 - 19
Assistant Coach	Year(s)
	1999-2001
• • • • • • • • • • • • • • • • • • • •	1960-66
	1986-88
•	1928-38
	1931
Heatth, Ted	1973-74
	1991-92
	1973-74
	1929-31
	1995-2002
	1994
,	1970-74
	2008
	2006
	1960-65
	1955-57
	1995-97
LaRue, Jim	1951, 1954
	1960-66
	1978-85; 1994-2016 1964-65
	1990-95
	2007-2008
	1959
	1983-85
• • • • • • • • • • • • • • • • • • • •	2006-08
	1970-73
	1983-85
	1984-85
	1983-85
	1972
	1928-31
	1994-98
IVIAISAKIS. IVIAIIIIV	
Mertes, Bus	1953-54
Mertes, BusMiller, Del	
Mertes, Bus	1953-54 1989-94, 2002-2005, 2009-16 1999-2005 1929 1967-71 1975 2006 1929 1955-58 1942-43 1989 1947 1949-50 1984-85 1947 1975 1995-2005 1947 1947 1967-72
Mertes, Bus	1953-54 1989-94, 2002-2005, 2009-16 1999-2005 1929 1967-71 1975 2006 1929 1955-58 1942-43 1989 1947 1947-50 1984-85 1947 1975 1995-2005 1947 1967-72 1951-54
Mertes, Bus	1953-54 1989-94, 2002-2005, 2009-16 1999-2005 1929 1967-71 1975 2006 1929 1955-58 1942-43 1989 1947 1949-50 1984-85 1947 1995-2005 1995-2005 1947 1967-72 1951-54 1967-69
Mertes, Bus	
Mertes, Bus. Miller, Del. Miller, Matt. Moll, C.S. Moran, Lee Morris, Raheem Myers, Frank Naughton, Pat. Nelson, Carl. Nelson, Mike Neve, Norvall. O'Boyle, Tommy Otto, Jim Owens, Frank Pendry, Joe Peterson, Greg Pitts, Staley Powell, Don. Price, Royal Pryor, Dean. Quartaro, Nick Rachel, Rich Rahne, Ricky.	1953-54 1989-94, 2002-2005, 2009-16 1999-2005 1929 1967-71 1975 2006 1929 1955-58 1942-43 1989 1947 1947 1949-50 1984-85 1947 1975 1995-2005 1984-85 1947 1967-72 1967-72 1967-69 1989-93 1986-88 1986-88
Mertes, Bus. Miller, Del. Miller, Matt. Moll, C.S. Morsomery, Leroy Moran, Lee Morris, Raheem Myers, Frank Naughton, Pat. Nelson, Carl. Nelson, Mike Neve, Norvall O'Boyle, Tommy Otto, Jim Owens, Frank Pendry, Joe Peterson, Greg Pitts, Staley. Powell, Don. Price, Royal Pryor, Dean. Quartaro, Nick Rachel, Rich Rahne, Ricky. Ramsey, Kevin	
Mertes, Bus	1953-54 1989-94, 2002-2005, 2009-16 1999-2005 1929 1967-71 1975 2006 1929 1955-58 1942-43 1989 1947 1947 1949-50 1984-85 1947 1975 1995-2005 1947 1967-72 1951-54 1967-69 1989-93 1989-93 1986-88 2007-10 1988-90
Mertes, Bus. Miller, Del. Miller, Matt. Moll, C.S. Montgomery, Leroy Moran, Lee Morris, Raheem Myers, Frank Naughton, Pat. Nelson, Carl Nelson, Mike Neve, Norvall O'Boyle, Tommy Otto, Jim Owens, Frank Pendry, Joe Peterson, Greg Pitts, Staley Powell, Don. Price, Royal Pryor, Dean. Quartaro, Nick Rachel, Rich Rahne, Ricky Ramsey, Kevin Reynolds, Bob Robertson, Sam Robinson, Bobby	1953-54 1989-94, 2002-2005, 2009-16 1999-2005 1929 1967-71 1975 2006 1929 1955-58 1942-43 1989 1947 1947 1949-50 1984-85 1947 1975 1995-2005 1947 1967-72 1951-54 1967-72 1988-93 1986-88 2007-10 1988-90 1988-90 1988-90 1988-90 1988-90
Mertes, Bus. Miller, Del. Miller, Matt. Moll, C.S. Moran, Lee Morris, Raheem Myers, Frank Naughton, Pat. Nelson, Carl. Nelson, Mike Neve, Norvall O'Boyle, Tommy Otto, Jim Owens, Frank Pendry, Joe Peterson, Greg Pitts, Staley Powell, Don. Price, Royal Pryor, Dean. Quartaro, Nick Rachel, Rich Rahne, Ricky. Ramsey, Kevin Reynolds, Bob Robertson, Sam Robinson, Bobby Rodgers, Jeff	1953-54 1989-94, 2002-2005, 2009-16 1999-2005 1929 1967-71 1975 2006 1929 1955-58 1942-43 1989 1947 1947 1949-50 1984-85 1947 1947 1947 1947 1947 1967-72 1951-54 1967-69 1988-93 1988-93 1986-88 2007-10 1988-90 1955-88
Mertes, Bus	1953-54 1989-94, 2002-2005, 2009-16 1999-2005 1929 1967-71 1975 2006 1929 1955-58 1942-43 1989 1947 1947 1949-50 1984-85 1947 1947 1947 1951-54 1967-72 1951-54 1967-69 1988-93 1988-88 2007-10 1988-90 1988-90 1988-90 1998-90 1998-90 1998-90 1998-90 1998-90 1998-90 1998-90 1998-90 1998-90 1998-90 1998-90 1998-90 1998-90 1998-90 1998-90 1998-90 1998-90 1998-90 1998-90
Mertes, Bus. Miller, Del. Miller, Matt. Moll, C.S. Morgomery, Leroy Moran, Lee Morris, Raheem Myers, Frank Naughton, Pat. Nelson, Carl. Nelson, Mike Neve, Norvall O'Boyle, Tommy Otto, Jim Owens, Frank. Pendry, Joe Peterson, Greg Pitts, Staley. Powell, Don. Price, Royal Pryor, Dean. Quartaro, Nick Rachel, Rick Rahne, Ricky. Ramsey, Kevin Reynolds, Bob Robertson, Sam Robinson, Bobby Rodgers, Jeff Romaine, Gib Root, Frank.	1953-54 1989-94, 2002-2005, 2009-16 1999-2005 1929 1967-71 1975 2006 1929 1955-58 1942-43 1989 1947 1947 1949-50 1984-85 1947 1975 1995-2005 1947 1967-72 1951-54 1967-72 1951-54 1989-93 1988-90 1988-90 1988-90 1988-90 1958 1967-77 2008 1971-72 2008
Mertes, Bus. Miller, Del. Miller, Matt. Moll, C.S. Morgomery, Leroy Moran, Lee Morris, Raheem. Myers, Frank. Naughton, Pat. Nelson, Carl. Nelson, Mike. Neve, Norvall. O'Boyle, Tommy. Otto, Jim. Owens, Frank. Pendry, Joe. Peterson, Greg. Pitts, Staley. Powell, Don. Price, Royal. Pryor, Dean. Quartaro, Nick. Rachel, Rich. Rahne, Ricky. Ramsey, Kevin. Reynolds, Bob. Robertson, Sam. Robinson, Bobby. Rodgers, Jeff. Romaine, Gib. Rowden, Jake.	1953-54 1989-94, 2002-2005, 2009-16 1999-2005 1929 1967-71 1975 2006 1929 1955-58 1942-43 1989 1947 1947 1949-50 1984-85 1947 1947 1947 1951-54 1967-72 1951-54 1967-69 1988-93 1988-88 2007-10 1988-90 1988-90 1988-90 1998-90 1998-90 1998-90 1998-90 1998-90 1998-90 1998-90 1998-90 1998-90 1998-90 1998-90 1998-90 1998-90 1998-90 1998-90 1998-90 1998-90 1998-90 1998-90
Mertes, Bus. Miller, Del. Miller, Matt. Moll, C.S. Montgomery, Leroy Moran, Lee Morris, Raheem Myers, Frank Naughton, Pat. Nelson, Carl Nelson, Mike Neve, Norvall O'Boyle, Tommy Otto, Jim Owens, Frank Pendry, Joe Peterson, Greg Pitts, Staley Powell, Don. Price, Royal Pryor, Dean Quartaro, Nick Rachel, Rich Rahne, Ricky Ramsey, Kevin Reynolds, Bob Robertson, Sam Robinson, Bobby Rodgers, Jeff Romaine, Gib Rowden, Jake Ruggiero, Warren	1953-54 1989-94, 2002-2005, 2009-16 1999-2005 1929 1967-71 1975 2006 1929 1955-58 1942-43 1989 1947 1947 1949-50 1984-85 1947 1975 1995-2005 1947 1967-72 1951-54 1967-69 1988-90 1988-90 1988-90 1988-90 1958-71 1977 2008 1971-72
Mertes, Bus. Miller, Del. Miller, Matt. Moll, C.S. Moran, Lee Morris, Raheem Myers, Frank Naughton, Pat. Nelson, Mike Neve, Norvall O'Boyle, Tommy Otto, Jim Owens, Frank Pendry, Joe Peterson, Greg Pitts, Staley Powell, Don. Price, Royal Pryor, Dean Quartaro, Nick Rachel, Rich Rahne, Ricky Ramsey, Kevin Reynolds, Bob. Robertson, Sam Robinson, Bobby Rodgers, Jeff Romaine, Gib Rov, Warren Russell, Dougal Sandahl, Al	1953-54 1989-94, 2002-2005, 2009-16 1999-2005 1929 1967-71 1975 2006 1929 1955-58 1942-43 1989 1947 1947 1949-50 1984-85 1947 1947 1947 1955-58 1984-85 1947 1947 1967-72 1951-54 1967-69 1989-93 1988-93 1986-88 2007-10 1988-90 1957-71 1977 2008 1971-72 1928-31 1971-72 1928-31 1951-52 2008 1946
Mertes, Bus. Miller, Del. Miller, Matt. Moll, C.S. Morlgomery, Leroy Moran, Lee Morris, Raheem Myers, Frank Naughton, Pat. Nelson, Mike Neve, Norvall O'Boyle, Tommy Otto, Jim Owens, Frank. Pendry, Joe Peterson, Greg Pitts, Staley Powell, Don. Price, Royal Pryor, Dean. Quartaro, Nick Rachel, Rich Rahne, Ricky Ramsey, Kevin Reynolds, Bob. Robertson, Sam Robinson, Bobby Rodgers, Jeff Romaine, Gib Root, Frank Rowden, Jake. Ruggiero, Warren Russell, Dougal Sandahl, Al Schutte, Bill	1953-54 1989-94, 2002-2005, 2009-16 1999-2005 1929 1967-71 1975 2006 1929 1955-58 1942-43 1989 1947 1947 1949-50 1984-85 1995-2005 1984-85 1995-2005 1995-2005 1995-2005 1995-2005 1995-2005 1997-72 1951-54 1967-72 1951-54 1967-69 1988-93 1988-88 2007-10 1988-90 1958 1967-71 1977 2008 1971-72 1928-31 1971-72 1928-31 1951-52 2008 1946 1995
Mertes, Bus. Miller, Del. Miller, Matt. Moll, C.S. Moran, Lee Morris, Raheem Myers, Frank Naughton, Pat. Nelson, Carl. Nelson, Mike Neve, Norvall O'Boyle, Tommy Otto, Jim Owens, Frank. Pendry, Joe Peterson, Greg Pitts, Staley Powell, Don. Price, Royal Pryor, Dean Quartaro, Nick Rachel, Rich Rahne, Ricky Ramsey, Kevin Reynolds, Bob. Robertson, Sam Robinson, Bobby Rodgers, Jeff Romaine, Gib Root, Frank Rowden, Jake. Ruggiero, Warren Russell, Dougal Sandahl, Al Schutte, Bill Seiler, Blake.	1953-54 1989-94, 2002-2005, 2009-16 1999-2005 1929 1967-71 1975 2006 1929 1955-58 1942-43 19489 1947 1949-50 1984-85 1997-2005 1995-2005 1997-2005 1997-2005 1998-93 1989-93 1988-98 1988-98 1986-88 2007-10 1988-90 1958 1967-72 1951-54 1967-72 1951-54 1967-72 1951-54 1967-72 1951-54 1967-72 1951-54 1967-72 1951-54 1967-72 1951-54 1967-72 1988-93 1988-88 2007-10 1988-90 1958 1967-71 2008 1971-72 2008 1971-72 1928-31 1951-52 2008 1946 1985
Mertes, Bus. Miller, Del. Miller, Matt. Moll, C.S. Montgomery, Leroy Moran, Lee Morris, Raheem Myers, Frank Naughton, Pat. Nelson, Carl Nelson, Mike Neve, Norvall O'Boyle, Tommy Otto, Jim Owens, Frank Pendry, Joe Peterson, Greg Pitts, Staley Powell, Don. Price, Royal Pryor, Dean Quartaro, Nick Rachel, Rich Rahne, Ricky Ramsey, Kevin Reynolds, Bob. Robertson, Sam Robinson, Bobby Rodgers, Jeff Romaine, Gib Rowden, Jake Ruggiero, Warren Russell, Dougal Sandahl, Al Schutte, Bills Seiler, Blake Selcer, Dick	1953-54 1989-94, 2002-2005, 2009-16 1999-2005 1929 1967-71 1975 2006 1929 1955-58 1942-43 1989 1947 1947 1949-50 1984-85 1947 1995-2005 1947 1995-2005 1947 1967-72 1951-54 1967-72 1951-54 1967-72 1951-54 1967-72 1951-54 1967-72 1951-54 1967-71 1977 2008 1988-90 1958-90 1958-91
Mertes, Bus. Miller, Del. Miller, Matt. Moll, C.S. Montgomery, Leroy Moran, Lee Morris, Raheem Myers, Frank Naughton, Pat. Nelson, Carl. Nelson, Mike Neve, Norvall. O'Boyle, Tommy. Otto, Jim Owens, Frank. Pendry, Joe Peterson, Greg Pitts, Staley. Powell, Don. Price, Royal Pryor, Dean. Quartaro, Nick Rachel, Rich Rahne, Ricky. Ramsey, Kevin Reynolds, Bob Robertson, Sam Robinson, Bobby Rodgers, Jeff Romaine, Gib Rowden, Jake. Ruggiero, Warren Russell, Dougal Sandahl, Al Schutte, Bill. Seiler, Blake. Seller, Dick Selmer, Carl.	1953-54 1989-94, 2002-2005, 2009-16 1999-2005 1929 1967-71 1975 2006 1929 1955-58 1942-43 19489 1947 1949-50 1984-85 1997-2005 1995-2005 1997-2005 1997-2005 1998-93 1989-93 1988-98 1988-98 1986-88 2007-10 1988-90 1958 1967-72 1951-54 1967-72 1951-54 1967-72 1951-54 1967-72 1951-54 1967-72 1951-54 1967-72 1951-54 1967-72 1951-54 1967-72 1988-93 1988-88 2007-10 1988-90 1958 1967-71 2008 1971-72 2008 1971-72 1928-31 1951-52 2008 1946 1985
Mertes, Bus. Miller, Del. Miller, Matt. Moll, C.S. Morgomery, Leroy Moran, Lee Morris, Raheem Myers, Frank Naughton, Pat. Nelson, Mike Neve, Norvall O'Boyle, Tommy Otto, Jim Owens, Frank Pendry, Joe Peterson, Greg Pitts, Staley Powell, Don. Price, Royal Pryor, Dean. Quartaro, Nick Rachel, Rich Rahne, Ricky. Ramsey, Kevin Reynolds, Bob. Robortson, Sam Robinson, Bobby Rodgers, Jeff Romaine, Gib Root, Frank Rowden, Jake. Rugsiero, Warren Russell, Dougal Sandahl, Al Schutte, Bill Seiler, Blake. Selerr, Carl Singler, Bill Slocum, R.C.	1953-54 1989-94, 2002-2005, 2009-16 1999-2005 1929 1967-71 1975 2006 1929 1955-58 1942-43 1989 1947 1947 1949-50 1984-85 1994-2005 1995-2005 1995-2005 1995-2005 1995-2005 1995-2005 1997-20 1997-20 1951-54 1967-72 1951-54 1967-69 1988-90 1988-90 1988-90 1988-90 1971-72 1928-31 1967-71 1977-2 1928-31 1967-72 1928-31 1951-52 2008 1940-41, 1946 2013-16 1975-77 1975-80 1985-80 1985-1995-77 1975-77 1975-70 1975-77 1975-70 1975-77 1975-70 1975-77 1975-70 1975-77 1975-80
Mertes, Bus. Miller, Del. Miller, Matt. Moll, C.S. Morgomery, Leroy Moran, Lee Morris, Raheem Myers, Frank Naughton, Pat. Nelson, Carl. Nelson, Mike Neve, Norvall. O'Boyle, Tommy. Otto, Jim Owens, Frank. Pendry, Joe Peterson, Greg Pitts, Staley Powell, Don. Price, Royal Pryor, Dean. Quartaro, Nick Rachel, Rich Rahne, Ricky. Ramsey, Kevin Reynolds, Bob. Robertson, Sam Robinson, Bobby Rodgers, Jeff Romaine, Gib Root, Frank Rowden, Jake. Ruggiero, Warren Russell, Dougal Sandahl, Al Schutte, Bill Seiler, Blake. Selerr, Carl. Singler, Bill Slocum, R.C. Smith, Michael.	1953-54 1989-94, 2002-2005, 2009-16 1999-2005 1929 1967-71 1975 2006 1929 1955-58 1942-43 1989 1947 1947 1949-50 1984-85 1947 1947 1947 1947 1955-2005 1984-85 1947 1967-72 1951-54 1967-72 1951-54 1967-69 1988-93 1986-88 2007-10 1988-90 1988-93 1986-88 2007-10 1977 2008 1971-72 2008 1971-72 2008 1971-72 2008 1971-72 2008 1940-41, 1946 1985-52 20008 1940-41, 1946 1985-77 1977-77 1985-77 1985-77 1985-77 1985-77 1985-77 1985-77 1985-77 1985-77 1977-80

ALL-TIME HEAD COACHING RECORDS Head Coach Years W-L-T Pct. Ira Pratt 1896 0-1-1 .250 A.W. Ehrsam 1897 1-2-1 .375 O.K. Williamson 1898 .500 1-1-2 Albert Hansen 1899 2-3-0 .400 1900 Fay Moulton 2-4-0 .333 Wade Moore 1901 3-4-1 .438 Cyrus E. Dietz 1902 2-6-0 .250 1903 G.O. Dietz .438 3-4-1 1904 1-6-0 .143 Reuben Booth 1905-10 Mike Ahearn 39-12-0 .765 Guy Lowman 1911-14 17-15-3 .529 John Bender 1915 3-4-1 .438 Z.G. Clevenger 1916-19 19-9-2 .667 Charles Bachman 1920-27 33-23-9 .577 Bo McMillin 1928-33 29-21-1 .578 Lynn Waldorf .750 1934 7-2-1 Wes Fry 1935-39 18-21-6 .467 Hobbs Adams 1940-41,46 4-21-2 .185 Ward Haylett 1942-44 6-20-2 .250 1945 Lud Fiser 1-7-0 .125 Sam Francis 1947 0-10-0 .000 Ralph Graham 1948-50 4-26-1 .145 1951-54 Bill Meek 14-24-1 .372 Bus Mertes 1955-59 15-34-1 .310 **Doug Weaver** 1960-66 8-60-1 .123 Vince Gibson 1967-74 33-52-0 .388 Ellis Rainsberger 1975-77 6-27-0 .182

1978-85

1986-88

2006-2008

1989-2005, 2009-15

1985

120 years 509-631-41

25-53-2

1-8-0

2-30-1

17-20

193-101-1

.325

.111

.076

.656

.459

.448

Jim Dickey

Lee Moon

Stan Parrish

Bill Snyder

Ron Prince

Totals

Assistant Coach	Year(s)
Socolofsky, Charles	1942-44
Stanley, Bob	2003-2005
Steele, Dale	1987-88
Stehley, Don	1952-53
Steinberg, Dick	1967-69
Stoops, Bob	1989-95
Stoops, Mike	1992-98
Strahm, Dick	1973-74
Sucic, Steve	1955-57
Swanson, Wally	1945-46
Taylor, Corky	1959-63
Taylor, Sherwood	1984-85
Tenuta, Jon	1988
Thompson, Bobby	1978
Thompson, Jerry	1966
Tibesar, Tim	2006-08
Tonish, Ed	1946
Towers, Dick	1964-65
Van Sickle, Clyde	1951-54
Venables, Brent	
Wade, Dewey	1972
Walker, Micky	1966
Walker, Paul	
Wallerstedt, Matt	
Walsh, Bill	
Walstad, George	
Warren, Dewey	
Warren, Ted	
Washburn, L.P.	
Washington, Pat	
Weber, Bob	1973-76
White, Bob	
Williams, Ivy	
Williamson, Stan	1935-39
Worley, Bill	1966



Renamed in honor of legendary head football coach Bill Snyder by a proclamation of the Kansas Board of Regents on Nov. 16, 2005, Bill Snyder Family Stadium will host its 48th season of Wildcat football this fall.

Originally named KSU Stadium, the facility was built at a cost of \$1.6 million and financed from student fees, athletics gate receipts and contributions. The stadium opened its doors Sept. 21, 1968, with a 21-0 shutout of Colorado State. The original seating capacity was set at 35,000, and an expansion in the summer of 1970 added 4,000 permanent bleachers on the east side and 3,000 temporary bleachers on the west side.

Following the 1998 season, the addition of a deck and sky suites on the east side of the stadium increased capacity to more than 50,000. On Nov. 11, 2000, 53,811 fans witnessed Kansas State's 29-28 win over Nebraska. It remains the largest crowd ever to witness a sporting event in the state of Kansas.

Multi-million dollar upgrades to the Vanier Sports Complex, the installation of new video and message boards, including a 23' X 61' ProStar VideoPlus display in the south end zone in 2006, and a complete upgrade of the lower bowl seating for 2007 are some of the major additions to the facility over the last several years.

Bill Snyder Family Stadium's most recent changes include a new playing surface - AstroTurf's Gameday Grass 3D infill system - and new restroom additions to the east side view level in 2011, a \$75 million project to construct the new West Stadium Center in 2013, while the most recent change is the new Vanier Football Complex, with substantial completion in time for the 2015 season.

The following is a rundown of the other facelifts that have been added during the 44-year history of the stadium:

1970: A statewide spring fund-raising drive raised \$250,000 for the installation of Astroturf, replacing the original natural grass.

1972: The office/dressing room complex at the north end of the stadium was added. It houses all the K-State football offices and has dressing facilities for the Wildcats and their opponents.

1980: New artificial turf was installed prior to the season.

1983: Permanent stadium lights were added allowing the Wildcats to play night games.

1987: An addition to the office/dressing room complex was made in the summer of 1987, which provided more dressing and training room facilities.

1989-1992: A \$2 million renovation project was undertaken to revamp the entire football complex. The result is one of the most spectacular football complexes in the country, complete with plush locker rooms, a 6,500-square foot weight room, state of the art classrooms equipped with the latest video equipment, a training room, a players' lounge and the picturesque Big Eight Room. The

structure now carries the title "Vanier Football Complex" in honor of the Vanier family of Brookville. Kan.

1991: New Astroturf was laid down prior to the 1991 season, and the field was named "Wagner Field" in honor of Dave and Carol Wagner of Dodge City.

1993: K-State put the finishing touches on its facility improvements with a \$3.3 million five-level press box, including suites, and a \$2.2 million indoor facility.

1996: The \$1 million Academic Learning Center became a part of the Vanier Complex, hosting study facilities for all K-State student-athletes. A \$2.6 million project added a 20x26 foot JumboTron, new scoreboards and marquis messageboard.

1999: Following the 1998 season, the facility underwent a \$12.8 million expansion project. An additional 8,000 permanent seats were added, including a club seating area and 31 additional sky suites. The project raised the total capacity of KSU Stadium to over 50.000 with temporary seating.

2002: A new FieldTurf playing surface is installed. The \$850,000 project was completed in late May of 2002 and features an innovative sand and rubber infill mixture and is the newest technology in competitive field products.

2003-07: The Vanier Football Complex received a complete makeover that includes a new training facility, weight room, equipment room, coaches' offices, meeting rooms, locker room and permanent seating in the north end zone.

2006: New video and message boards are installed at the north and south ends of Bill Snyder Family Stadium at a cost of \$1.7 million. The south end of the stadium receives a fully integrated ProStar VideoPlus display system that measures a whopping 23' X

2007: The seating in the lower bowl of Bill Snyder Family Stadium is completely upgraded, including new chairbacks below the press box on the west side of the stadium and aluminium benches throughout the balance of the lower bowl. A new stadium sound system was also installed.

2011: Phase I of the Bill Snyder Family Stadium master renovation plan began. A new AstroTurf Gameday Grass 3D infill playing surface was installed as well as construction of additional restroom facilities on the east side view level of the stadium.

2012: Construction began on Phase II of the Bill Snyder Family Stadium master plan - the West Stadium Center. The new \$75 million WSC includes new amenities for all fans at Bill Snyder Family Stadium. New concessions, restrooms, press level, suites, club and loge seating and ticket offices will replace the current west side facilities. Additionally, a new Team Fan Store and Hall of Honor will be included on the main Concourse Level.

2013: Construction on Phase II of the Bill Snyder Family Stadium master plan - West Stadium Center completed in time for the start of the season.

2014: Construction began on Phase III of the Bill Snyder Family Stadium master plan - the new Vanier Football Complex - following the completion of the season.

2015: Construction on Phase III of the Bill Snyder Family Stadium master plan – the new \$65 million Vanier Football Complex – completed in time for the season.

2016: Phase IIIB of the Bill Snyder Family Stadium master plan, which features a new video board, showcase stage for the marching band and visiting locker room, was completed in time for the season.

Note: Prior to the opening of Bill Snyder Family Stadium, the Wildcats played in Memorial Stadium, which opened in 1924 and still stands on the main campus.

LARGEST K-STATE CROWDS

1. 53,811	
2. 53,746	Oklahoma State - Nov. 1, 2014
3. 53,671	TCU - Oct. 10, 2015
4. 53,540	Louisiana Tech - Sept. 19, 2015
5. 53,439	Kansas - Nov. 29, 2014
6. 53,351	
7. 53,310	Oklahoma - Oct. 16, 2004
8. 53,297	lowa State - Nov. 21, 2015
53,297	South Dakota - Sept. 5, 2015
10. 53,073	Louisiana - Sept. 7, 2013
11. 53,046	Auburn - Sept. 18, 2014
12. 53,011	Oklahoma - Oct. 14, 2000
13. 52,958	Massachusetts - Sept. 14, 2013
14. 52,918	West Virginia - Dec. 5, 2015
15. 52,899	UTEP - Sept. 27, 2014
16. 52,898	
17. 52,879	Texas - Oct. 25, 2014
18. 52,867	Oklahoma - Oct. 17, 2015
19. 52,830	Stephen F. Austin - Aug. 30, 2014
20. 52,803	Baylor - Oct. 12, 2013
21. 52,773	Oklahoma - Nov. 23, 2013
22. 52,726	Texas Tech - Oct. 4, 2014
23. 52,697	TCU - Nov. 16, 2013
24. 52,542	lowa State - Nov. 2, 2013
25. 52,254	Kansas - Oct. 9, 1999

	YEAR-BY-YEAR	ATTENDANCE [since	1968]
Year	Home-Average	Road-Average	Total-Average
1968		198,611-39,722	332,790-33,279
1969	135,947-33,987	252,850-42,142	388,797-38,880
1970	190,012-38,002	254,147-42,358	444,159-40,378
	170,169-34,034	219,537-36,590	389,706-35,428
1972	188,981-31,497	253,604-50,721	442,585-40,235
1973	150,821-30,164	264,076-44,013	414,897-37,718
1974		202,601-50,650	383,074-34,825
1975	161,953-32,391	252,785-42,131	414,738-37,703
1976	154,186-25,698	271,214-54,243	425,400-38,673
1977	136,681-27,336	269,331-44,889	406,012-36,910
1978	164,454-27,409	266,939-53,388	431,393-39,218
1979	158,810-31,762	264,902-44,150	423,712-38,519
1980	168,483-28,081	299,754-59,951	468,237-42,567
1981		248,154-41,359	384,722-34,975
	208,266-29,752	265,178- 66,295	522,967-43,580
1983	183,311-30,552	229,020-45,804	409,331-37,212
	136,856-27,371	332,470 -55,412	469,326-42,666
	155,512-22,216	151,998-38,000	307,510-27,955
	113,693-18,949	247,072-49,414	360,765-32,797
	126,100-21,017	258,244-51,649	384,344-34,940
	125,850-20,975	187,454-37,491	313,304-28,482
		296,303-59,261	456,659-41,514
	141,303-23,551	226,525-45,305	367,828-33,439
	174,367-29,061	264,861-52,972	439,228-39,930
1992		207,730-41,546	396,597-36,054
1993	217,742-31,106	166,907-41,702	384,649-34,968
1994	229,395-38,233	207,862-41,572	437,257-39,751
1995	271,400-38,771	158,315-39,578	429,715-39,065
1996	257,882-42,980	231,416-46,283	489,298-44,481
1997	258,545-43,091	233,526-46,705	492,071-44,734
1998	300,633-42,948	200,972-50,243	623,183-47,937
1999	357,951-51,136	249,381-62,346	664,450-55,371
2000	351,820-50,260	230,332-57,583	802,420- 57,315
2001	291,245-48,541	310,403-62,080	601,648-54,695
2002		163,338-40,834	547,992-45,666
2003	376,878-47,110	247,868-61,967	828,445 -55,230
2004		229,741-57,435	568,574-51,689
	275,767-45,961	292,675-58,535	568,442-51,676
	373,547-46,693	189,926-47,482	615,683-47,360
	284,296-47,383	377,915-62,986	662,211-55,184
		293,555-58,711	609,882-50,824
	280,579-46,763	301,143-60,229	622,573-51,881
	298,897-49,816	214,027-42,805	589,667-45,359
		381,241-63,540	724,450-55,727
	351,943-50,278	217,256-43,451	639,441-49,188
		305,592-61,118	728,687-56,053
	371,565-53,081	343,967-57,328	715,532-55,041
		314,136-52,356	685,834-52,756
		, ,	, , ,



ATTENDANCE HIGHS vs. BIG 12 SCHOOLS

				
Opponent	Home	Date	Road	Date
Baylor	52,803	Oct. 12, 2013	47,934	Dec. 6, 2014
Iowa State	53,297	Nov. 21, 2015	56,800	Oct. 13, 2012
Kansas	53,439	Nov. 29, 2014	54,480	Nov. 1, 1975
Oklahoma	53,310	Oct. 16, 2004	85,276	Sept. 29, 2012
Oklahoma State	53,746	Nov. 1, 2014	58,895	Nov. 5, 2011
TCU	53,671	Oct. 10, 2015	48,012	Nov. 8, 2014
Texas	52,879	Oct. 25, 2014	100,705	Nov. 19, 2011
Texas Tech	52,726	Oct. 4, 2014	54,609	Nov. 9, 2013
West Virginia	52,918	Dec. 5, 2015	60,101	Oct. 20, 2012

LARGEST ROAD GAME ATTENDANCE

Rk	Crowd	at Opponent, Date
1.	100,705	at Texas, Nov. 19, 2011
2.	95,248	at Texas, Sept. 21, 2013
3.	88,283	at Texas, Oct. 24, 2015
4.	86,439	at Auburn, Sept. 1, 2007
5.	85,998	at Nebraska, Nov. 21, 2009
6.	85,276	at Oklahoma, Sept. 29, 2012
7.	85,018	at Oklahoma, Oct. 18, 2014
8.	84,864	at Texas, Sept. 29, 2007
9.	84,665	at Nebraska, Nov. 10, 2007
10.	84,501	at Oklahoma, Oct. 1, 2005



WILDCAT NICKNAME

Through its first 19 seasons of athletic competition, Kansas State had used "Aggies" as its nickname. But prior to the 1915 season, new coach John "Chief" Bender gave his squad the nickname "Wildcats."

K-STATE COLORS

The school color Royal Purple was adopted in the fall of 1896 by a committee of "Miss Minnie L. Copeland, Jr. and Miss Winnifred Houghton and Miss Ina E. Holyrod, of the senior class, and perhaps one or more others." Although K-State's only official color is purple, white has been used as a complimentary color for many years. Silver is also a common second or third color. Former head basketball coach Cotton Fitzsimmons incorprated gold during his two-year stint (1968-70), but gold or yellow has not been used since that time. The term "Purple Pride," which is often used in association with K-State athletics, was given rise during the tenure of head football coach Vince Gibson (1967-74).

K-STATE SONGS

The Alma Mater was selected as a result of a 1903 campus contest. H.W. Jones ('88) was responsible for K-State's prized result. Jones' original work was four stanzas including the chorus. His version has been slightly altered over the years to include just two stanzas and the changing of the words from Kansas State Agricultural College to Kansas State University.

Alma Mater

"I know a spot that I love full well, 'Tis not in forest nor yet in dell, ever it holds me with magic spell, I think of thee Alma Mater.

"KSU, we'll carry the banner high, KSU long, long may thy colors fly. Loyal to thee thy children shall swell the cry.

"Hail, Hail, Hail Alma Mater."

Wildcat Victory

"Fight you K-State Wildcats. For Alma Mater fight-fight-fight.

"Glory in the combat for the purple and white. Faithful to our colors, we shall ever be, fighting ever fighting for a Wildcat Victory!"

FIRST GAME

History has forgotten the actual score of the first football game played at the school now called Kansas State University.

On Dec. 2, 1892, a team from Kansas State Agricultural College played its first game. At "quarter back" was a sophomore from Colfax, III., named A.D. Benson. Benson had introduced his schoolmates to football when he arrived at KSAC in 1891.

The sport, however, was quickly banned by the college. Five years later, the school's newspaper, the K-State Industrialist, remarked, "It is hoped that our students have the good sense to play even football without violence, but the game as sometimes played is next to barbarism."

In 1896, KSAC played the first game now recorded in K-State's list of all-time scores. A team coached by Ira Pratt traveled to Fort Riley on Thanksgiving Day and lost to a squad comprised of soldiers, 14-0. Later that fall, KSAC played Fort Riley again, and this time the game ended in a 6-6 tie. It was during the 1896 season that KSAC adopted the mascot "Aggies," and selected Royal Purple as the school's official color.

FIRST NIGHT GAME

On Oct. 7, 1932, Kansas State played its first night football game in school history. The team traveled to Salina, Kan., to play Kansas Wesleyan on a Friday evening and won 52-6, before a crowd of about 4,000. All-time great Ralph Graham, known as The Rammer, scored 28 points on four touchdowns and four extra points.

Fifteen years later, on Sept. 20, 1947, K-State played its first night game in Manhattan, losing 12-0 to Oklahoma State at Memorial Stadium.

K-STATE SLOGANS

Several chants and slogans are used in association with the team. "Purple Pride" and "Eat 'Em Up, Eat 'Em Up K-S-U" are just a few. The slogan "Every Man A Wildcat" was popular in the '50s, '60s and early '70s, and once adorned the front of the Ahearn Field House press box.

Kansas State, itself, is referred to in many different shortened versions. The most popular is "K-State," which is used by alums, friends and journalists from coast to coast.



POWERCAT LOGO

One of the most recognizable athletic logos in the nation is the Powercat. The logo was introduced by Bill Snyder shortly after his arrival in Manhattan as the attitude of the entire



athletics department and university changing.

Manhattan native Tom Bookwalter, in cooperation with head coach Bill Snyder, created the powerful logo that is a prominent feature on the K-State football helmet, at Wagner Field, on the back of the Dev Nelson Pressbox, clothing, flags, bottled water, vanity plates for cars and just about anywhere in Manhattan.

Previous logos used by the athletics department included a line drawing of a wildcat head and the "Willie the Wildcat" that is used today by the Alumni Association.

WILLIE WILDCAT

Willie, a student bedecked in an oversized Wildcat head, is Kansas State's No. 1 fan. Willie Wildcats are selected yearly by a panel appointed by the cheerleading coach. The mascot is a central part of athletic contests, but also attends functions around the state as an ambassador. Traditionally, the identity of the student portraying Willie is kept secret.

TOUCHDOWN I-XI

In 1922, Hall-of-Famer Charles Bachman asked alumni to consider donating an actual Wildcat to the school to serve as a mascot. KSAC alumni Herbert R. Groome and John E. McCoy, both veterinarians in Twin Falls, Idaho, donated "Touchdown I" to the school shortly after the animal was nursed back to health under their care. The bobcat had an encounter with a porcupine, and his face and throat were punctured by numerous quills. Unfortunately, Touchdown I never fully recovered from its fight, dying of pneumonia shortly after arriving in Manhattan.

Although several bobcats served as Kansas State's wildcat mascot since being introduced in 1922, the animals no longer attend K-State games. Touchdown XI, the 11th in the line, was kept at Manhattan's Sunset Zoo.

WABASH CANNONBALL

Everyone knows that familiar tune Wabash Cannonball. In fact, Wabash and K-State are almost synonymous. What many people do not know is how the song became an integral part of K-State athletics. In the fall of 1968, the department of music burnt down. Every piece of music in the building was destroyed. The only thing that was salvaged was what was in the band director's brief case. That included a piece of music titled the Wabash Cannonball. With an upcoming basketball game and no music, that left only one thing to do. The band members played the song loud and often. A song that originally had no connection to KSU became a second fight song.

TROPHY GAME

The Governor's Trophy Game between Kansas State University and the University of Kansas was initiated in 1969 by Gov. Robert Docking. The original traveling trophy was retired following the 1996 K-State victory. A new trophy was introduced following the 48-16 win at Manhattan in 1997. The trophy is presented to the winning team and coaches in the winner's dressing room immediately following each year's game.

GOOD FOR A WILDCAT ... FIRST DOWN!

It was 1993 and the first year of the new \$3.3 million press box. K-State's public address announcer began what would become a K-State tradition. After a Wildcat first down, he would say, "Good for a Wildcat first down." Throughout the 1993 season, the P.A. announcer did this ritual alone. However, at the beginning of the 1994 season the crowd started to join in on the catchy phrase and began to shout it with him. Now, with the addition of the first down and touchdown arm motions, K-State's P.A. announcer no longer even needs to finish the phrase as the Wildcat fans finish it for him.

ROBINSON BREAKS COLOR BARRIER

In 1948, Harold Robinson graduated from Manhattan High and prepared to become K-State's first black student-athlete. After sitting out the 1948 season as all freshmen were required, K-State head coach Ralph Graham in 1949 made Robinson the first African-American to receive an athletic scholarship in the Big Seven Conference.

Robinson, who passed away in May 2006, was named an all-conference center in 1950, his junior season, despite playing for a 1-9-1 team. Robinson gained the considerable respect of opponents and fans despite the smoldering racism that was so pervasive during his playing days. He wasn't allowed to stay at the same hotel as his teammates on many road trips, instead staying in private residences. Hoyt Givens did not play in 1949, but joined Robinson on the varsity in 1950 as a non-scholarship player.

Following Robinson as a barrier breaker in Big Seven baseball in 1952 was Earl Woods, the father of golf superstar Tiger Woods. Other K-Staters instrumental in breaking down the color barrier were Gene Wilson in basketball in 1952, Veryl Switzer, Norman Mills, Clifford Bizek and Herman Wilson in track in 1953 and Don Harris in tennis in 1952. Switzer earned All-America honors in football and went on to be the fourth player selected in the NFL draft by the Green Bay Packers in 1954.



RING OF HONOR

Kansas State started a new tradition in 2002, as the football program announced the inaugural Ring of Honor Class. The distinction is designed to recognize those in the football program who have distinguished themseleves on and off the field. Among the criteria considered is graduation from Kansas State with a student-athlete having been out of school for at least five years, quality of character, whether the person is an excellent representative of K-State and whether a person has achieved performance that warrents consensus All-America level status at K-State.

KEN OCHS COURAGE AWARD

Ken Ochs was a 6-foot, 208-pound long shot to make the K-State football team in 1966. The La Crosse, Kan., native made the K-State team but suffered a leg injury during that spring's drills. After his leg didn't respond to treatment, it was discovered that Ochs had a malignant bone tumor. His leg was amputated six inches above the knee. Ochs returned to K-State and earned his degree in the spring of 1969. By then, he was a manager for the football team, and the program had named an honor for personal courage in his name. Ochs died of cancer Oct. 3, 1969.

HARLEY DAY

A creation of former athletic director Max Urick, Harley Day, is one of the most popular days of the year for Wildcat fans. Led by Willie Wildcat, Harley Day participants, with their engines blaring, take the short ride around the playing surface of Bill Snyder Family Stadium, where they are greeted by a boisterous crowd.




GOLDEN CATS


One of the truly unique aspects of Kansas State football is the Golden Cats Program - a group of former K-State football players, managers, trainers, coaches and support staff who make contributions directly to the football program. The primary purpose is to bring together all of the past members of the football program, to provide opportunities for them to reunite and spend time with teammates of the past, support the student-athletes who presently represent their program and help unite Kansas State in a way never accomplished before.

The Golden Cat program was developed in 1990 with each Golden Cat making a financial contribution to help assist with capital improvements related to football. The Golden Cat Club is the strongest team-sport support group at K-State. The club has provided strong financial assistance through the purchase of such things as weight equipment, rehab equipment and computers for the Academic Learning Center.

For the Golden Cats, it's a great opportunity to give back to the program, plus they can witness first-hand how their contributions have enhanced the opportunities of football student-athletes. In turn, the Golden Cats truly remain a part of the program, while receiving various privileges such as the brass name plates, pregame tailgate parties, Golden Cat clothing, video tapes, game program recognition and other memorabilia.







Colleges of Kansas State University

Agriculture
Architecture, Planning & Design
Arts & Sciences
Business Administration
Education
Engineering
Human Ecology
Technology & Aviation
Veterinary Medicine



t's a great time to be a K-Stater! From **residence halls** to **athletics facilities** to **academic buildings**,

the Manhattan campus is in the midst of a **building boom**. K-State will soon look considerably different in many exciting ways.

KANSAS STATE UNIVERSITY



The next five years are shaping up to be a whirlwind of activity as K-State gains visibility and recognition within the state and nation. Currently, the university is working toward becoming a Top 50 public research university by 2025. To accomplish this, we are ramping up our total research and development expenditures, the total endowment and the number of undergraduate students involved in research, among other goals. K-State is well on its way; check out our progress at k-state.edu/2025.

History and Location

Established in 1863, K-State was the nation's first operational land-grant university. As such, the university's mission has always been rooted in the principles set forth in the Morrill Act: to provide teaching, research and service to the citizens of Kansas and beyond. K-State is governed by the Kansas Board of Regents.

Located in central Manhattan, Kansas, the 644-acre main campus is known for its historic limestone buildings. This classic college town of more than 56,000 residents is growing steadily, attracting local and national businesses.

Manhattan is 125 miles west of Kansas City in the rolling Flint Hills of northeast Kansas. The university also has a campus an hour west in Salina — Kansas State Polytechnic — offering master's, bachelor's and associate degrees.

K-State's newest campus in Olathe, in the Kansas City metro area, offers master's and doctoral degrees and research for professionals seeking career advancement in a variety of science-based fields. K-State also has numerous extension fields, offices and other facilities in Kansas and Nebraska.

K-State's Global Campus, home to online and distance programs, puts the power of a K-State education at your fingertips. Professional development workshops and enrichment programs are also offered through this campus.

K-State is proud to host the prestigious Landon Lectures, honoring the late Kansas statesman Alfred M. Landon. Since 1966, the series has featured more than 170 nationally prominent speakers. Past speakers have included U.S. presidents, world leaders, Supreme Court justices, CEOs and other prominent figures.

Student Achievement

K-State students have an outstanding record when it comes to winning national competitions. K-Staters have placed in the top five in areas like robotics, debate, forensics, aviation, construction science, architecture, engineering, leadership and more.

The university also ranks highly in its total of prestigious scholarship winners, including Goldwater and Truman scholarships.

K-STATE **2025**

ACADEMIC RECOGNITION

NATIONALLY-RECOGNIZED

HALE LIBRARY


- Kansas State University is a program site for First Scholars, a national program aimed at increasing graduation rates among first-generation students. The Suder Foundation awarded the university \$850,000 to cover student scholarships and start-up costs to launch the program.
- For the fifth year in a row, the College of Business Administration's sales program was named one of the top programs in the country by the Sales Education Foundation. The program is offered through the college's National Strategic Sales Institute.
- The College of Human Ecology is home to the nation's first graduate certificate in financial therapy in the nation. The personal financial planning program provides training for both financial and mental health professionals.
- For the 18th time in the last 19 years, the quarter-scale tractor design team won or placed in the top three at the American Society of Agricultural and Biological Engineers International Quarter-Scale Tractor Student Design Competition.
- Two programs offered by the College of Architecture, Planning & Design (below) are rated among the Top 10 in the nation in a survey by *DesignIntelligence*. The graduate program in interior architecture and product design is No. 4 in the nation. The graduate landscape architecture program ranks No. 6 in the nation.





BUILDING THE FUTURE

- The \$75 million expansion of Seaton Hall is underway. The project will renovate 80,000 square feet and add 114,000 square feet of new construction, including Regnier Hall.
- Wefald Hall, a new residence hall on the west side of campus, holds 540 beds, and the connecting dining center serves 1,850 students.
- The new 150,000-square-foot College of Business Administration building features classroom space, financial trading rooms and areas for professional development.
- A \$40 million expansion finished in early 2016 added Engineering Hall to the engineering complex that already included Durland, Fielder and Rathbone halls.
- The K-State Student Union is undergoing a \$31 million renovation and expansion.
- The new Berney Family Welcome Center at Memorial Stadium centralizes services for incoming students, serves as a campus gateway, and features interactive technology and customized information for visitors.



University Research and Accolades

- The Princeton Review, Forbes magazine and U.S. News & World Report all rank Kansas State University as one of America's best public universities.
- The university's Hale Library ranks as the No. 4 most amazing college library in the nation, according to the Collegerank.net.
- K-State's "highest research activity" classification is the highest level possible from the Carnegie Classifications of Institutions of Higher Education.
- K-State is home to more than 90 centers and institutes that produce groundbreaking research. This includes four Feed the Future Innovation Labs funded by the U.S. Agency for International Development.
- More than \$230 million in financial assistance is distributed to students each year and \$29 million in scholarships.
- Manhattan is becoming the world's global food systems center alongside Kansas State University's
 expertise. The Kansas Department of Agriculture offices are co-located at the university's research park,
 and the National Bio and Agro-defense Facility is being constructed adjacent to K-State.
- K-State is the No. 1 choice for Kansas high school seniors, and it pays dividends. Ninety-four percent of recent bachelor's degree graduates indicated they were employed or continuing education.













STUDENT LIFE

- Diversity at Kansas State continues to increase. Students come from all 50 states and more than 100 countries.
- The university offers more than 475 student clubs and organizations, including honors, academic and multicultural organizations.
- The newly established Confucius Institute at Kansas State University is the 102nd Confucius Institute in the U.S. and the second in Kansas. These institutes promote, enhance and elevate understanding of Chinese language and culture, as well as pave the way for academic exchange.
- The Princeton Review ranks Kansas State University No. 4 in the nation for happiest students, No. 12 for excellent campus and community relations, and No. 6 for best quality of life.
- Eight times in the last 11 years, Kansas State University's Black Student Union has been named the most outstanding black student government council in the Big 12 Conference.
- Twenty percent of K-State's undergraduate population is involved in the university's sororities and fraternities, which provide academic, philanthropic and leadership opportunities.
- The student-run, nationally recognized K-State Proud philanthropy has raised more than \$1 million to date to help fellow students in need.

COLLEGE OF AGRICULTURE

Dean: John Floros - 785.532.7137: Email: floros@k-state.edu

- · With a 97 percent student job placement rate, the college prepares students to enter an industry demanding more agricultural graduates than the university can supply. Faculty provide one-on-one student advising and hands-on learning opportunities that range from research and food laboratories to 15 teaching units and research facilities within a mile of campus.
- The College of Agriculture annually awards more than \$1 million in scholarships and had 3,265 undergraduate and 566 graduate students in fall 2015, the second highest enrollment ever.



John Floros

· Majors: agribusiness; agricultural communications and journalism; agricultural economics; agricultural education; agricultural technology management; agronomy; animal sciences and industry; bakery science and management; feed science and management; food science and industry; horticulture (fruit and vegetable production, golf course management, greenhouse and nursery management, horticultural science, landscape design, landscape management, and sports turf operations management); general agriculture (undeclared); milling science and management; park management and conservation (interpretation, law enforcement ranger, park manager and recreation business); pre-veterinary medicine; and wildlife and outdoor enterprise management.

COLLEGE OF ARCHITECTURE, PLANNING & DESIGN

Dean: Tim de Noble - 785.532.5950; Email: tdenoble@k-state.edu

- . Two of the college's programs are among the Top 10 in the nation, according to the annual survey by DesignIntelligence magazine. The graduate program in interior architecture and product design is No. 4 in the nation, while the graduate program in landscape architecture ranks No. 6 in the nation.
- The program in architecture has been ranked in the Top 10 three times in the past five years. · Majors: architecture; interior architecture and product design; landscape architecture; and



Tim de Noble

COLLEGE OF ARTS & SCIENCES

regional and community planning.

Interim Dean: Amit Chakrabarti - 785.532.6900; Email: amitc@k-state.edu

- The College of Arts & Sciences has long been the home to many award-winning students on a national level, including 19 who have received Rhodes and Marshall scholarships, as well as 7 Udall, 29 Truman and 64 Goldwater scholars.
- · Majors: American ethnic studies; anthropology; art; biochemistry (molecular biophysics and medical biochemistry); biology; chemistry; communication studies (legal, organizational, Amit Chakrabarti political and relational); economics; English; fisheries, wildlife and conservation biology; geography; geology; history; interdisciplinary majors (humanities, life science, physical science and social science); journalism and mass communications (advertising, electronic, print and public relations); mathematics (actuarial and applied); microbiology; modern languages (French, German and Spanish); music; music education; philosophy; physics; political science; pre-law; psychology; social work; sociology (criminology); statistics;
- Health professions: clinical laboratory science (medical technology); pre-chiropractic; pre-dentistry; pre-health information management; pre-medicine; pre-nursing; pre-occupational therapy; pre-optometry; pre-pharmacy; pre-physical therapy; pre-physician assistant; pre-respiratory therapy; and pre-veterinary medicine.

COLLEGE OF BUSINESS ADMINISTRATION

theatre: and gender, women, and sexuality studies.

Dean: Kevin Gwinner - 785.532.7227; Email: kgwinner@k-state.edu

• The College of Business Administration was ranked as the 39th best public business school in Bloomberg BusinessWeek's 2016 rankings. K-State ranked 28th among public universities in Bloomberg's employer survey, which asked employers to rank schools they recruit from based on the quality of students at those schools.





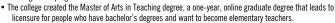
Debbie Mercer

· Majors: accounting; entrepreneurship; finance (controllership, financial management and financial services); management (general management, human resources management, and operations and supply chain management); management information systems; and marketing.

COLLEGE OF EDUCATION

Dean: Debbie Mercer - 785.532.5525; Email: dmercer@k-state.edu

- The College of Education prepares more teachers annually than any other program in Kansas.
- Approximately 1,400 of the U.S. Army's highest-ranking officers earned graduate degrees from the College of Education's Adult and Continuing Education program while attending the Command and General Staff College at Fort Leavenworth.
- ullet The College of Education has won $1\bar{2}$ prestigious annual awards since 2010 including the Association of Teacher Educators naming the college's elementary education program a distinguished program in the nation.

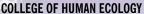


· Majors: elementary education and secondary education. The college recently added physical education/health to its list of secondary education content areas: art, biological sciences, business, chemistry, earth science, English, English/journalism, journalism, mathematics, modern languages, physics, physical education/health, social studies and speech.



Dean: Darren Dawson - 785.532.5590; Email: dmdawson@k-state.edu

- · With its land-grant roots, the College of Engineering was the first and remains the largest engineering program in Kansas, featuring nationally prominent research in high-performance computing, cybersecurity, the environment, advanced manufacturing, nuclear engineering, transportation, energy and STEM education.
- The college's Academic Success Center advocates for students and supports them in developing their individual strengths and negotiating challenges encountered in realizing their **Darren Dawson** potential as educated members of society. Services offered include tutoring, mentoring, learning centers, first-year instruction, academic advising and career awareness.
- · Majors: architectural engineering; biological systems engineering (biological, environmental and machinery); chemical engineering; civil engineering (construction, environmental, general and structures); computer engineering: computer science: construction science and management: electrical engineering: industrial engineering information systems; and mechanical engineering (nuclear engineering)



Dean: John Buckwalter - 785.532.5500; Email: jbb3@k-state.edu

- The college offers a professional mentoring program that pairs juniors, seniors and graduate students, as well as some dedicated freshmen and sophomores, with professionals in their fields. This fall, more than 200 students will have professional mentors. For more information, contact program coordinator Pamela Erickson at 785-532-5225 or perickson@k-state.edu.

 Majors: apparel and textiles (apparel design and production, and apparel marketing); athletic training; communication sciences and disorders; dietetics (coordinated and didactic); early John Buckwalter childhood education; family and consumer sciences education; family studies and human services; gerontology; hospitality management; human ecology (general); interior design; kinesiology; nutrition and kinesiology; nutritional sciences (pre-medicine and other health sciences); nutrition and health; and personal financial planning.

KANSAS STATE UNIVERSITY POLYTECHNIC CAMPUS

Dean: Verna Fitzsimmons - 785.826.2601; Email: vfitzsimmons@k-state.edu

 Kansas State University Polytechnic campus, or Kansas State Polytechnic for short, in Salina has been named No. 2 in the "Top 20 Unmanned Aerial Systems Colleges in the United States" by Drone Training HQ. The unmanned aircraft systems, or UAS, program has had a monumental year in 2015, expanding the bachelor's degree offering to include an option in UAS design and integration as well as adding a UAS minor; building a UAS flight pavilion that is the first of its kind in the country; and becoming the first entity in the nation to receive Verna Fitzsimmons approval from the FAA to provide unmanned commercial flight training.



- Kansas State Polytechnic's aviation program is the only one in the nation to have two alumni currently flying on the elite U.S. Navy Blue Angels demonstration squadron.
- Majors: airport management: applied business: aviation maintenance management: computer systems technology; digital media technology; electronic and computer engineering technology; mechanical engineering technology; professional pilot; technology management; unmanned aircraft systems; and web development technology. Social work is offered through the College of Arts & Sciences, and family studies and human services is offered through the College of Human Ecology.

COLLEGE OF VETERINARY MEDICINE

Dean: Tammy Beckham - 785.532.5660; Email: vetdean@k-state.edu

• The College of Veterinary Medicine added two new Centers of Excellence in 2015: The Center for Outcomes Research and Education and the Center of Excellence for Vector-Borne Diseases. Each center supports advanced research in animal health with potential effects on relevant human health issues.



• The college houses a full-service teaching hospital that provides basic and specialty care and 24-hour emergency service for large and small animals. The clinical sciences department's Tammy Beckham new Mobile Surgery Unit is a service-based learning opportunity for students to provide medical care and perform pre-adoption spay/neuter procedures under faculty supervision to enhance the health

and adoptability of shelter animals at nonprofit and municipal animal shelter organizations. In its first year, the unit served 11 shelters and performed 3,500 surgeries.

. Degrees: Doctor of Veterinary Medicine; Master of Public Health; master's in biomedical sciences, and doctorates in pathobiology, and anatomy and physiology.

GRADUATE SCHOOL

Dean: Carol Shanklin - 785.532.7927; Email: shanklin@k-state.edu

· The Graduate School offers advanced degree programs that help further your education, develop new skills and provide greater career advancement. Some new online graduate programs include: the Master of Arts in Teaching, 31 credit hours, is designed for second-career adults who have previously attained a bachelor's degree and would like to become elementary teachers; the data analytics certificate program, 15 credit hours, brings together courses that are foundational to knowledge and skill development in both data sciences and applied data analytics; and the new Professional Science Master's degree at K-State Olathe, 30 credit hours, is designed for individuals seeking to build their technical and professional expertise to advance



Students have access to more than 40 doctoral programs, 70 master's programs and 30 certificate programs.

KANSAS STATE UNIVERSITY OLATHE

Interim Dean: Ralph Richardson - 913.541.1220; Email: rcr@k-state.edu

· As a driving force for research, economic growth and workforce development for Johnson County and the Greater Kansas City area, K-State Olathe extends the mission of Kansas State University by fostering new ways of learning and discovery through education and training that meet the needs of today's employers. K-State Olathe is a flourishing hub integrating education, research and entrepreneurship focused on animal health, food and related sectors.

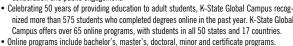


- K-State Olathe is developing strategic partnerships with industry leaders and regional en- Ralph Richardson trepreneurs. By creating innovative and profitable industry relationships, K-State is the university of choice to tackle critical business questions, collaborate on leading-edge research and position students for stellar careers.
- · K-State Olathe offers graduate degrees in food science, agribusiness, veterinary biomedical science, horticulture with an emphasis in urban food systems, adult and continuing education, industrial and manufacturing systems engineering, and applied science and technology.

KANSAS STATE UNIVERSITY GLOBAL CAMPUS

Dean: Sue Maes - 785.532.5644; Email: scmaes@k-state.edu

· Newly launched online programs for the working professional include a Master of Arts in Teaching, or MAT, graduate certificate in data analytics and graduate certificate in dialogue, deliberation and public engagement.










CRAIG BOLERJACK B.S. Journalism '77 Voice of the Utah Jazz



SAM BROWNBACK B.S. Economics '79 Governor of Kansas



DR. JIM ISCH B.A., Accounting '72 Former COO, NCAA



PAT ROBERTS B.S. Journalism '58 U.S. Senator



WARREN STALEY B.S. Electrical Engineering '65 Chairman Emeritus of Cargill. Inc.

Kirstie Alley, actress in "Cheers," "Veronica's Closet" and "Dancing with the Stars"

Thane Baker, Olympic gold medalist in track and field

John Bilbrey, president and CEO, Hershey North America

Rolando Blackman, former NBA All-Star and current Dallas Mavericks director of basketball development

Joseph Boakai, vice president of Liberia

Craig Bolerjack, play-by-play announcer, FOX Sports and "Voice of the Utah Jazz"

Erin Brockovich, environmental activist, the movie "Erin Brockovich" is patterned after her life

Sam Brownback, current governor of Kansas and former Republican candidate for the 2008 U.S. presidency

Susan Buchanan, co-founder of Aurum Software

Bill Buzenberg, executive director of the Center for Public Integrity

John Carlin, former governor of Kansas and former archivist of the United States

Jim Colbert, retired professional golfer, leading money winner on the 1995 and 1996 Champions Tour

Del Close, premier influence on modern improvisational theater

Hashim Dabbas, former energy minister of Jordan

Herbert Dimond, inventor of the snooze alarm clock

DeLoss Dodds, retired athletics director at the University of Texas

Paul Edgerley, former managing director of Boston's Bain Capital

Paul C. Fisher, former president of Fisher Pen Co., which invented space pen for NASA

Marlin Fitzwater, press secretary for presidents Reagan and George H.W. Bush

Margaret Grosh, lead economist for human development, Latin American and Caribbean region, The World Bank

Kenny Harrison, 1996 Olympic gold medalist in the triple jump

Kirby Hocutt, athletics director, Texas Tech University

John Hofmeister, founder and CEO, Citizens for Affordable Energy

Velina Houston, award-winning playwright and screenwriter for PBS and 20th Century Fox

Carl Ice, president and CEO, Burlington Northern Santa Fe Railway

Jim Isch, former COO and interim president of the NCAA

Ed King, retired chairman of the board, King Radio Corp.

Scott Kraft, deputy managing editor, Los Angeles Times

Lon Kruger, head basketball coach, University of Oklahoma Erik Kynard, 2012 Olympic silver medalist in the high jump

Jim Latham, former commander, U.S. Air Force Thunderbirds

Lynn Markel, retired executive vice president and CFO, Koch Industries Inc.

Virgil Miller, film special effects pioneer; Academy Award nominee

Richard Myers, interim president of Kansas State, former chairman of the Joint Chiefs of Staff

Bud Newell, inventor of Med Bed Medical Rescue Unit, used in the movie "Any Given Sunday"

Tim Orindgreff, multi-instrumentalist for the Black Eyed Peas

Gary Patterson, head football coach at Texas Christian University

Richard Pearson, former president and COO of TWA and former senior vice president of American Airlines

George Peterson, president, Georgia Institute of Technology

Bill Porter, founder and chairman emeritus, E-Trade

Donald G. Prigmore, former president, GTE-Sprint

Samuel Ramey, former basso cantante with the New York City Opera

Constance Ramos, former architect on the ABC show, "Extreme Makeover: Home Edition"

John Rhodes, former minority leader of the U.S. House of Representatives

Pat Roberts, current U.S. senator from Kansas

Bernard Rogers, former NATO supreme allied commander

Neera Singh, pioneer in the development of cellular technology

John Slaughter, former president of Occidental College and former head of the National Science Foundation

Austra Skujyte, 2004 Olympic silver medalist in the heptathlon

Pete Souza, White House photographer

Warren Staley, chairman emertius of Cargill Inc.

Eric Stonestreet, Emmy Award-winning actor on ABC sitcom "Modern Family"

Bob Stull, athletics director, University of Texas-El Paso


Jay Ungar, Grammy Award-winning composer and performer

Jerry Wexler, influential producer at Atlantic Records, inducted into Rock and Roll HOF in 1987

Sheahon Zenger, athletics director, University of Kansas



JIM COLBERT Retired professional golfer





The **MYERS** File

EDUCATION

Kansas State University (1965) B.S. Mechanical Engineering

Auburn University (1977)
Master of Business Administration

Air Command and Staff College (1977) Maxwell Air Force Base

U.S. Army War College (1981) Carlisle Barracks

John F. Kennedy School of Government, Harvard University (1991) Senior Executives in National and International Security Program

Find out more about interim President Myers: k-state.edu/president

GEN. RICHARD B. MYERS

Interim University President

RETIRED FOUR-STAR GENERAL, U.S.A.F.
15TH CHAIRMAN OF THE JOINT CHIEFS OF STAFF

Kansas State, 1965

General Richard B. Myers was appointed interim president of Kansas State University on April 14, 2016, by the Kansas Board of Regents.

A retired U.S. Air Force general, Myers graduated from K-State in 1965 with a bachelor's degree in mechanical engineering and joined the Air Force through the university's Air Force ROTC program.


The native Kansan from Merriam has served his country well and retired as a four-star general. From 2001-2005, he was the 15th chairman of the Joint Chiefs of Staff. As chairman, Myers was the highest-ranking uniformed officer of U.S. military forces and served as the principal military adviser to **President George W. Bush**, Secretary of Defense **Donald Rumsfeld** and the National Security Council.

As a command pilot, he has logged more than 4,100 flying hours, including 600 combat hours. His largest commands included U.S. Forces Japan and 5th Air Force at Yokota Air Base, Japan; Pacific Air Forces at Hickam Air Force Base, Hawaii; and the North American Aerospace Defense Command, U.S. Space Command and Air Force Space Command at Peterson Air Force Base in Colorado. He has received numerous awards and decorations for his service, which include Legion of Merit, French Legion of Honor and Presidential Medal of Freedom.

Myers also is a Kansas State University Foundation professor of military history and leadership. He received a master's degree in business administration from Auburn University in 1977. He also graduated from Air Command and Staff College at Maxwell Air Force Base in 1977; U.S. Army War College at Carlisle Barracks in 1981; and the John F. Kennedy School of Government at Harvard University, where he completed a program for Senior Executives in National and International Security, in 1991.

Throughout Myers' active duty and world travels, he continued relationships with his friends back home. He has provided instruction, insight and inspiration to current students and the K-State community. In 2000, he presented the 118th Landon Lecture at Kansas State University, where he spoke about the military's role in international relations. Kansas State University named Gen. Richard B. Myers Hall — the military science building and home of the Army ROTC and Air Force ROTC programs — in honor of his service and dedication.

Before becoming interim university president, Myers was chairman of the Kansas State University Foundation Board of Trustees. He and his wife, Mary Jo, serve as co-chairs of the Kansas State University Innovation and Inspiration Campaign to raise \$1 billion.



PRESIDENT'S CABINET



APRIL MASON Provost and Senior Vice President



CINDY BONTRAGER

Vice President for

Administration and Finance



PAT BOSCO VP for Student Life and Dean of Students



JOHN CURRIE Director of Athletics



PETER DORHOUT

Vice President

for Research



JACKIE HARTMAN Chief of Staff/Director of Community Relations



CHERYL JOHNSON Vice President for Human Capital Services



JEFF MORRIS

VP for Communication:
and Marketing



Dir. of Governmental Relations



GREG WILLEMS
President/CEO, KSU
Foundation



AMY BUTTON RENZ President/CEO, K-State Alumni Association



The **CURRIE** File

PERSONAL

Year at K-State: Eighth Date Hired: May 18, 2009 Date of Birth: April 1, 1971 Spouse: Mary Lawrence Children: Jack, Virginia, Mary-Dell

EDUCATION

Wake Forest (1993): B.A. History

Tennessee (2003): M.S. Sports Management

Send John Your Thoughts:

kstatead@kstatesports.com

Follow John on Social Media:

Twitter: @john currie Instagram: john curriead Snapchat: iohncurriead

JOHN CURRIE

Since John Currie's introduction as director of athletics in May 2009. K-State has experienced a tremendous turnaround.

unprecedented athletic and academic accomplishments and perhaps the most successful seven-year period in department history. Driving toward the vision of a Model Intercollegiate Ath-

letics Program, Currie's rebuilt senior leadership team turned an inherited deficit into national acclaim as one of the NCAA's

most financially solvent programs and by August 2016 will have

completed \$210 million in comprehensive facility improvements

benefitting all 16 Wildcat teams, including the Vanier Family

Football Complex, West Stadium Center, Basketball Training

Director of Athletics

Wake Forest, 1993

tuition dollars or subsidies.

2013 UNDER ARMOUR AD OF THE YEAR AND BOBBY DODD AWARD RECIPIENT

EIGHTH YEAR

☆K-STATE

A Model Intercollegiate Athletics Program

- A world-class student-athlete experience.
- Value to our University, community and state.
- · Integrity and transparency in matters of ethics, finance and NCAA compliance.
- Championship athletic performances.

Facility, Intercollegiate Rowing Facility, Mike Goss Tennis Stadium and soccer competition/football practice fields, all privately • The best fan experience in the Big 12 Conference. funded with zero state tax or university tuition dollars. Currie leads one of the most productive and efficient programs in the country, and his seven-year tenure has included team Big 12 Championships in football (2012), men's basketball (2013) and baseball (2013), 16 team NCAA tournament appearances in men's and women's basketball, volleyball and baseball, and 50 individual Big 12 and nine individual NCAA Championships. K-State student-athletes have shined academically as well, with three sports, including football, currently leading the Big 12 in APR rating and an all-sports graduation rate exceeding that of the general student body. Record attendance across all sports, including a current streak of 27 consecutive football sellouts, and careful stewardship help provide a tremendous home-field advantage for 450 Wildcat student-athletes, while adding value to the university, community and state as the only university in Kansas and one of just two dozen nationally to operate in the black without any state tax or university

Athletically Currie's tenure has been marked by across the board success including a 2015-16 year that saw K-State football participate in its sixthstraight bowl game and volleyball advance to the NCAA Tournament for the fourth time in five years. Highlighted by three NCAA Champions in track and field, the women's team went on to finish tied for seventh at the NCAA Outdoor Championships and eighth at the national indoor meet while also finishing third both indoor and outdoor at this year's Big 12 Championships. Also, a total of eight track and field student-athletes claimed a total of 12 individual Big 12 Championships in 2015-16, while Jeff Mittie's second year at the helm of the women's basketball program saw the Wildcats return to the NCAA Tournament for the first time in four years. The 2012-13 campaign was also one for the ages as K-State became just the fourth BCS school since 1998 to win league titles in football, men's basketball and baseball the same year, while K-State has held a 52-39 record since 2009 in head-to-head competition against in-state rival KU.

With the tag line of "Welcome to K-State" symbolizing the goal of providing The Best Fan Experience in the Big 12, K-State's marketing and fundraising efforts have been completely overhauled in Currie's tenure. K-State supporters have pushed attendance to new heights, while more than \$200 million in total gifts have been raised for K-State Athletics in Currie's seven years. Meanwhile, history was made as Currie and his staff worked hand in hand with then-President Kirk Schulz and the KSU Foundation to secure the largest individual donation in university history, a \$60 million gift benefitting various academic and athletic initiatives, while the department reached its \$50 million private gifts goal for the new Vanier Football Complex in just 13 months. Currie's award-winning Fan Experience staff, which was named the national 2014 NACMA Marketing Team of the Year, has created new ticket initiatives that have led to 36 sellout crowds since 2009 at Bill Snyder Family Stadium - named in 2016 as one of five national finalists for the prestigious Sports-Business Journal Sports Facility of the Year award - including a current streak of 27 straight.

The recipient of the 2013 Bobby Dodd AD Award and a 2013 UnderArmour AD of the Year, Currie served as chair of the Big 12 ADs in 2013-14 and is a member of the NCAA Division I Administrative Cabinet. He was one of only two intercollegiate ADs named to SportsBusiness Journal's 2011 prestigious Forty Under 40 list of national sports leaders.



K-STATE'S HIGHLIGHTS UNDER CURRIE

- · All programs remain above the NCAA .930 APR standard with eight teams leading the Big 12 in last two years.
- In the past seven years, 137 student-athletes have earned All-American distinction, while Wildcats have won nine NCAA individual titles and 50 Big 12 titles.
- · Brand new facilities include the Vanier Football Complex and West Stadium Center, Basketball Training Facility, Intercollegiate Rowing Center, Mike Goss Tennis Stadium and the soccer competition/football practice facility.
- Fundraising has been completely overhauled with more than \$200 million in cash contributions raised for athletics in seven years as the department has raised more money over that period than it had in the previous 48 years combined.
- · FY14's cash contributions total of \$46 million almost quadrupled the annual total prior to Currie's arrival and was the third highest nationally behind Texas A&M and Michigan.
- · Operated with a budget surplus in each of the last seven years, allowing for annual investments and budget growth from \$44 million to \$73 million.

- K-State donors have stepped up with 27 private gifts in excess of \$1 million since fall 2009, while grassroots Ahearn Fund membership has reached all 50 states.
- · Implemented a complete phase-out of direct university funding as a source of revenue, enabling K-State to redirect those funds to critical academic needs.
- New ticket initiatives have led to 36 football sellouts since 2009, including a streak of 27 straight heading into 2016.
- · Also have set new season total and average attendance records in baseball while selling a record number of season tickets for volleyball and baseball.
- . Hired 300-game winner Bruce Weber as the head MBB coach, who captured Big 12 Coach of the Year honors in his first season while leading the Cats to their first conference title in 30 years, while recent hires of veteran head coaches Jeff Mittie (WBB), Grant Robbins (MGolf), Ryun Godfrey (CC) and Danielle Steinberg (WTEN) have brought instant credibility and national recognition.



LINDSEY BABCOCK Senior Associate AD for Compliance



SCOTT GARRETT Senior Associate AD for External Operations



ANDREW HAMOR
Associate AD
for Development



JERRY KILL
Associate AD
for Administration



KENNY LANNOU Associate AD for Communications



CASEY SCOTT
Senior Assoc. AD for Operations
and Event Management



JILL SHIELDS

Executive Assoc. AD for Student
Services/Senior Woman Administrator



BRUCE SHUBERT
Associate AD for
Business Administration



CHARLIE THOMAS Senior Associate AD for Capital Project Development



LAIRD VEATCH
Deputy
Athletics Director

K-STATE ATHLETICS, INC. BOARD OF DIRECTORS

John Currie Chairman and Chief Executive Officer Director of Athletics Cindy Bontrager Secretary-Treasurer Vice President for Admin. & Finance Pat Bosco Vice President of Student Life/ Dean of Students Jackie Hartman
Director of Community Relations
Chief of Staff for the President

April Mason Provost and Senior Vice President **Dr. Be Stoney**Faculty Athletic Representative





MIKE DIBBINI Women's Soccer | First Year



SUZIE FRITZ Women's Volleyball | 17th Year



RYUN GODFREY Cross Country | Third Year



BRAD HILL Baseball | 14th Year



KRISTI KNIGHT Women's Golf | 22nd Year



JEFF MITTIE Women's Basketball | Third Year



GRANT ROBBINS Men's Golf | Third Year



CLIFF ROVELTO Track and Field | 29th Year

NCAA



BILL SNYDER Football | 25th Year



DANIELLE STEINBERG Women's Tennis | Third Year

Overall Big 12

2015-16 K-STATE ATHLETICS YEAR IN REVIEW

Team	W-L	W-L	Finish	Postseason	Postseason
Baseball	26-31	8-16	8th	Division 1 [0-2]	
[M] Basketball	17-16	5-13	8th	Quarterfinals [1-1]
[W] Basketball	19-13	8-10	t-6th	First Round [0-1]	NCAA Second Round [1-1]
[M] Cross Country				6th	Midwest Regional [21st]
[W] Cross Country				7th	Midwest Regional [16th]
[W] Equestrian	5-11	1-5	4th	4th	NCEA Championships [1-1]
Football	6-7	3-6	8th	A	utoZone Liberty Bowl [L, 23-45]
[M] Golf				t-6th	
[W] Golf				8th N	CAA Regional Individual Qualifer
[M] Indoor Track				3rd	NCAA Championships [40th]
[W] Indoor Track				3rd	NCAA Championships [8th]
[M] Outdoor Track				5th	NCAA Championships [t-26th]
[W] Outdoor Track				3rd	NCAA Championships [t-7th]
[W] Rowing				4th	
[W] Tennis	11-14	1-8	9th	Quarterfinals [1-1]
[W] Volleyball	17-12	9-7	t-4th		NCAA First Round [0-1]

All-Americans (13):

Katie Brand (Volleyball), Christoff Bryan (Indoor High Jump), Morgan Burns (Football), Akela Jones (Pentathlon, Heptathlon), Janee' Kassanavoid (Hammer Throw), Shadae Lawrence (Discus), A'Keyla Mitchell (Indoor 200 meter), Brett Neelly (Outdoor Shot Put), Ifeanyichukwu Otyonye (Indoor Long Jump), Josh Rolette (Baseball [Freshman AA]), Sara Savatovic (Hammer Throw), Kim Williamson (Indoor & Outdoor High Jump), Dani Winters (Outdoor Shot Put).

All-Big 12 selections (22):

Baseball -3, Men's Basketball -1, Women's Basketball -2, Women's Cross Country -1, Football -11, Rowing -1, Volleyball -3.

National Individual Champions (3):

Akela Jones (Indoor High Jump), Kim Williamson (Outdoor High Jump), Dani Winters (Indoor Shot Put).

Big 12 Individual Champions (9):

Christoff Bryan (Indoor High Jump), Akela Jones (Indoor 60 Meter Hurdles, Indoor High Jump, Indoor & Outdoor Long Jump), Sonia Gaskin (600 Yard Run), Brady Grunder (Indoor Weight Throw), Shadae Lawrence (Discus), Shardia Lawrence (Outdoor Triple Jump), Ifeanyichukwu Otyonye (Indoor Long Jump), Kim Williamson (Outdoor High Jump), Dani Winters (Outdoor Shot Put)

Academic All-Big 12 selections (126):

 $Baseball-7, Men's\ Basketball-1, Women's\ Basketball-7, Men's\ Cross\ Country-4, Women's\ Cross\ Country-6, Equestrian-13, Men's\ Cross\ Country-6, Equestrian-14, Men's\ Cross\ Cross\ Country-6, Equestrian-14, Men's\ Cross\ Cross\$ Football – 25, Men's Golf – 1, Women's Golf – 3, Rowing – 27, Women's Tennis – 4, Men's Track & Field – 6, Women's Track & Field – 15, Volleyball - 7.

Speciality Awards:

Katie Brand - AVCA All-Midwest Region First Team, CoSIDA Academic All-District; Morgan Burns - Big 12 Special Teams Player of the Year; Jack Cantele – CoSIDA Academic All-District; Jeremy Gandon – All-Big 12 Tournament Team; Glenn Gronkowski – CoSIDA Academic All-District; Akela Jones - Big 12 Femal Indoor Track & Field Performer of the Year, USTFCCCA Midwest Women's Indoor Field Athlete of the Year, USTFCCCA National Women's Field Athlete of the Year; Kersten Kober - Big 12 Volleyball Scholar-Athlete of the Year, CoSIDA Academic All-District; Shadae Lawrence - Big 12 Track & Field Outstanding Freshman of the Year; Casie Maxwell - Big 12 Equestrian Coach of the Year; Brian Rohleder - CoSIDA Academic All-District; Jake Scudder - Big 12 Baseball Newcomer of the Year; Sean Snyder - National Special Teams Coordinator of the Year; Madison Talley – All-Big 12 Tournament Team; Kindred Wesemann – Big 12 Women's Basketball Scholar-Athlete of the Year; Dani Winters - Big 12 Women's Track & Field Scholar-Athlete of the Year, CoSIDA Academic All-District.



PATRICK SWEENEY Women's Rowing | 14th Year

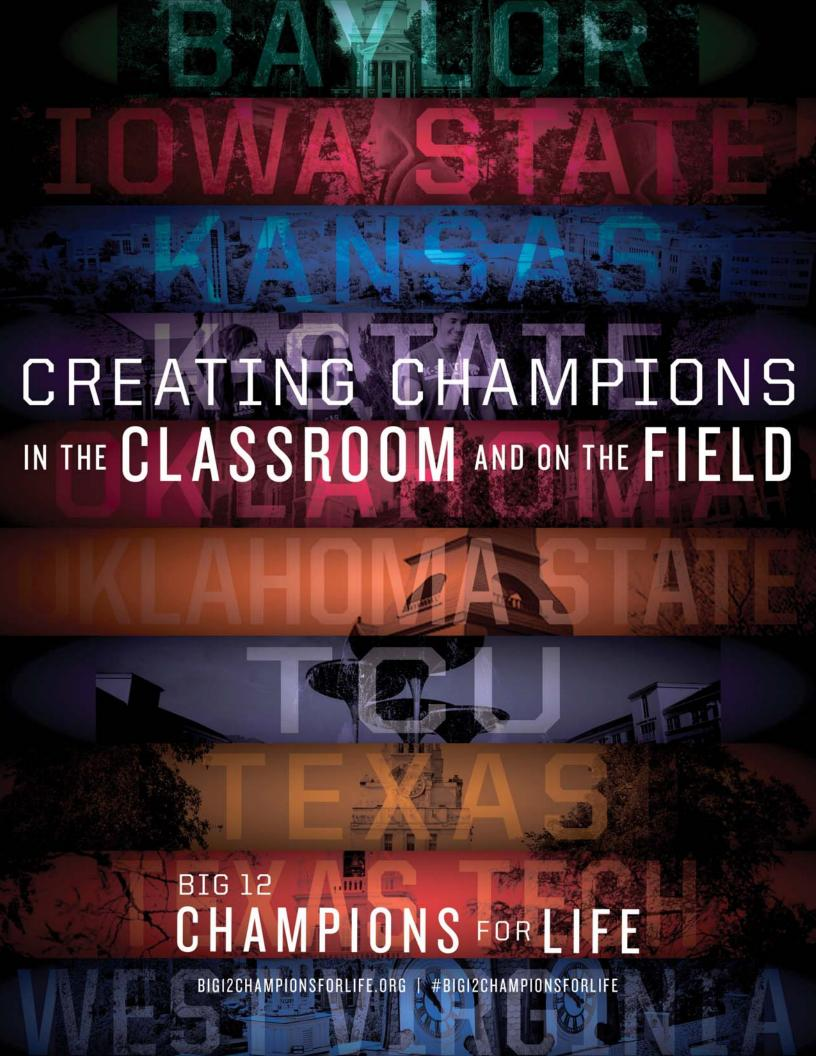


BRUCE WEBER Men's Basketball | Fifth Year



DR. BE STONEY **Faculty Athletics Representative**

ATHLETICS DIRECTOR'S OFFICE Vanier Family Football Complex, Third Floor Phone: (785) 532-6910	Fax: (785) 532-2340	LICENSING Bramlage Coliseum, Suite 138	
John Currie	(785) 532-6910	Tami Breymeyer	(785) 532-626
Director of Athletics Laird Veatch	kstatead@kstatesports.com (785) 532-7954	Director of Licensing	tbreymeyer@kstatesports.com
Deputy Athletic Director/Chief of Stoff	hungah @katataanarta aam	POWERCAT VISION/K-STATEHD.TV	
Charlie Thomas Sr. Associate Athletic Director/Capital Project Development		West Stadium Center, Dev Nelson Press Level Phone: (785) 532-75180	(705) 500 510
Jerry Kill	(785) 532-6910	Brian Smoller Sportscasting/Director of Video Services	bsmoller@kstatesports.con
Associate Athletic Director for Administration	(705) 500 0010	Wyatt Thompson	(785) 532-798
Vicki Jones	vjones@kstatesports.com	Director of Sportscasting/Voice of the Wildcats Norm Burge	wthompson@kstatesports.com (785) 532-270
Linda Grubbs	(785) 532-6910	Senior Video Engineer	nburge@kstatesports.com
Athletics Department Receptionist Mike Schmidt	lgrubbs@kstatesports.com	Andy Liebsch	
Courier	mschmidt@kstatesports.com	Assistant Director of Video Services Preston Koerner	aliebsch@kstatesports.com (785) 532-270
ATHURTIO OPERATIONS FACILITIES AND FUENTS		Video Producer	pkoerner@kstatesports.com
ATHLETIC OPERATIONS, FACILITIES AND EVENTS Bramlage Coliseum, Suite 37 Phone: (785) 532-7276	Fax: (785) 532-2761	Jay Moline	(785) 532-272; jmoline@kstatesports.con
Casey Scott		ASSISTANT VIGEO I TOUGET	jiiloiliic@kstatesports.com
Senior Associate Athletics Director for Operations and Event Management Jim Muller	cscott@kstatesports.com	SPORTS MEDICINE	
Director of Facilities Maintenance	jmuller@kstatesports.com	Vanier Football Complex/Ice Family Basketball Center/Ahearn Field House Phone: (785) 532-6384	Fax: (785) 532-286
R.J. Bokelman	(785) 532-7601	Matt Thomason	(785) 532-638
Director of Facility Operations Brian Cordill.	rbokelman@kstatesports.com (785) 532-7713	Director of Sports Medicine/Head Athletic Trainer Mindy Hoffman	mthomason@kstatesports.com
Director of Event Management	bcordill@kstatesports.com	Associate Athletic Trainer	mhoffman@kstatesports.con
Mary Lough		Blaine Burris	(785) 532-698
Accountant Nick Pecenka	mlough@kstatesports.com (785) 532-7490	Assistant Athletic Trainer (Baseball) Casey Carlson	bburris@kstatesports.com (785) 532-724
Senior Maintenance Supervisor	npecenka@kstatesports.com	Assistant Athletic Trainer (Soccer)	ccarlson@kstatesports.com
Ken Kary	(785) 532-7600 kkary@kstatesports.com	Tom Hammett	
r dominy maintenantee Supervisor for this stryder i annity Statululli	nnai y@notatespui to.culli	Assistant Athletic Trainer (Track and Field) Alex Moran	thammett@kstatesports.com (785) 532-705
AHEARN FUND		Assistant Athletic Trainer (Women's Basketball)	amoran@kstatesports.com
Vanier Family Football Complex, Third Floor Phone: (785) 532-7882 Andrew Hamor	Fax: (785) 532-2340 (785) 532-6901	Luke Sauber	
Associate Athletic Director for Development	ahamor@kstatesports.com	Emily Schueth	(785) 532-115
Mike Clark		Assistant Athletic Trainer (Volleyball) Simeon Seiler.	eschueth@kstatesports.com
Senior Director of Development Josh McCowan	mclark@kstatesports.com (785) 532-7881	Assistant Athletic Trainer	(785) 532-579. sseiler@kstatesports.con
Senior Director of Development	jmccowan@kstatesports.com	lan Connole	(785) 532-353
Eric Buda	(785) 532-7715 ebuda@kstatesports.com	Director of Sport Psychology Scott Trausch	iconnole@kstatesports.com (785) 532-683
Austin Schilling		Sport Dietitian/Nutritionist	strausch@kstatesports.com
Associate Director of Development	aschilling@kstatesports.com	OTDENATU AND CONDITIONING	
Matt Giller	mgiller@kstatesports.com	STRENGTH AND CONDITIONING Vanier Football Complex/Ice Family Basketball Center	
Susan Shipman	(785) 532-7763	Phone: (785) 532-6835	Fax: (785) 532-388
Senior Director of Hospitality & Special Events Chelsey Frihart	sshipman@kstatesports.com	Chris Dawson	
Assistant Director, Hospitality & Special Events	cbarnes@kstatesports.com	Director of Strength and Conditioning Danny Cavender	cdawson@kstatesports.com (785) 532-715
Katie Larson		Head Strength & Conditioning Coach for Olympic Sports	dcavender@kstatesports.com
Gift Processing Assistant	klarson@kstatesports.com	Evan Coachman Assistant Strength and Conditioning Coach	(785) 532-280. ecoachman@kstatesports.con
BUSINESS OPERATIONS		Darren Honeycutt	(785) 395-267
Vanier Family Football Complex, Third Floor Phone: (785) 532-6910	Fax: (785) 532-5630	Assistant Strength and Conditioning Coach	dhoneycutt@kstatesports.com
Bruce Shubert	bshubert@kstatesports.com	Corey Meredith	cmeredith@kstatesports.con
Andrew Shimon	(785) 532-7712	Ben O'Donnell	(785) 532-273
Director of Information Technology Jason Toews	ashimon@kstatesports.com (785) 532-6587	Assistant Strength and Conditioning Coach Kevin Schadt	bodonnell@kstatesports.con (785) 532-146-
Senior Accountant	jtoews@kstatesports.com	Assistant Strength and Conditioning Coach	kschadt@kstatesports.com
April Stoddard		OTUDENT ATHERE OF DUOCE OF THE	
Accountant Cindy Williams	astoddard@kstatesports.com (785) 532-6586	STUDENT-ATHLETE SERVICES OFFICE Student-Athlete Enhancement Center, Vanier Family Football Complex	
Human Resource Manager	cwilliams@kstatesports.com	Phone: (785) 532-5190	Fax: (785) 532-519
Karen Biehler		Jill Shields	
Aaron Lane	kbiehler@kstatesports.com (785) 532-7158	Executive Associate Athletics Director for Student Services/Senior Woman Administrator Liane Fowler	
Computer Information Specialist	alane@kstatesports.com	Assistant Director of Student Academic Services	lfowler@kstatesports.com
COMPLIANCE		Bill Banks Program Director for Football	(785) 532-519 bbanks@kstatesports.con
Vanier Family Football Complex, Second Floor Phone: (785) 532-3990	Fax: (785) 532-2296	Cori Pinkett	
Lindsey Babcock	(785) 532-7969	Life Skills Director	cpinkett@kstatesports.com
Senior Associate Athletics Director for Compliance Daren Koudele	lbabcock@kstatesports.com (785) 532-7678	Kristin Waller Associate Director of Student-Athlete Enhancement	(785) 532-540. kwaller@kstatesports.con
Senior Director of Compliance	dkoudele@kstatesports.com	Jamie Hamor	(785) 532-509
Brady Fritz Assistant Director of Compliance	(785) 532-6089 bfritz@kstatesports.com	Academic Counselor Marissa Edwards	jhamor@kstatesports.com (785) 532-698
Paul Pierce		Academic Counselor	medwards@kstatesports.con
Coordinator of Compliance	nniarca@ketataenarte.com	Arin Dunn	(785) 532-529
Vera White	(785) 532-3990 vwhite@kstatesports.com	Academic Counselor Jana Buehler	adunn@kstatesports.con (785) 410-933
		Director of Specialized Learning	jbuehler@kstatesports.com
FAN EXPERIENCE AND SALES	F /360 500 30	Maryclare Wheeler	(785) 532-519 mwheeler@kstatesports.con
Bramlage Coliseum, Suite 138 Phone: (785) 532-6911 Joni Smoller	Fax: (785) 532-7289 (785) 532-5769	neaueinie seivices cuulunalui	niwneeler@kstatesports.com
Assistant Athletics Director for Fan Experience and Sales	jsmoller@kstatesports.com	TICKET OPERATIONS	
Ron Cook.		Bramlage Coliseum, Suite 146 Phone: (800) 221-CATS	Fax: (785) 532-768
Director of Graphic Design Austin Anderson	rcook@kstatesports.com (785) 532-5379	Scott Garrett	sgarrett@kstatesports.con
Coordinator of Fan Experience and Sales	aanderson@kstatesports.com	Leon Jackson III	(785) 532-558
		Director of Ticket Operations Tony Cappellin	ljackson@kstatesports.com (785) 532-768
		Assistant Director of Ticket Operations	tcappellin@kstatesports.com
		Adam Prough	(785) 532-665
		Assistant Director of Fan Strategies	aprough@kstatesports.com



CONTACT INFORMATION

ADDRESSKansa	s State Athletics Communications		
	Dev Nelson Press Level		
	1800 College Avenue		
	Manhattan, Kan. 66502		
ATHLETICS COMMUNICATIONS PHO	DNE 785.532.6735		
ATHLETICS COMMUNICATIONS FAX	785.532.6093		
DEV NELSON PRESS BOX	785.539.3423		
OFFICIAL WEBSITE	www.k-statesports.com		

ATHLETICS COMMUNICATIONS DIRECTORY

Kenny Lannou, Associate AD for Communications Administration/Football

Office: 785.532.7977 Mobile: 785.587.7867

Email: klannou@kstatesports.com

Tom Gilbert, Associate Director Men's Basketball/Football Game Program

Office: 785.532.7979 Mobile: 785.587.7868 Email: tgilbert@kstatesports.com

Ryan Lackey, Assistant Director Football/Men's and Women's Golf

Office: 785.532.7708 Mobile: 785.587.7865 Email: rlackey@kstatesports.com

Randy Peterson, Assistant Director Women's Basketball/Soccer/Equestrian

Office: 785.532.7975 Mobile: 785.587.7769

Email: rpeterson@kstatesports.com

Chris Kutz, Assistant Director Volleyball/Baseball/Tennis Office: 785.532.7976 Mobile: 785.307.5931

Email: ckutz@kstatesports.com

Josh Brunner, Graduate Assistant Track and Field/Cross Country/Rowing

Office: 785.532.6735

Email: jbrunner@kstatesports.com

Dave Smoller, Director of Internet Services

 $\pmb{\text{Office:}}\ 785.532.0912$

Email: dsmoller@kstatesports.com

Ella Henton, Publications Coordinator

 $\pmb{\text{Office:}}\ 785.532.7692$

 $\pmb{Email: ehenton@kstatesports.com}$

Mary Gorman, Office Manager

Office: 785.532.6735

Email: mgorman@kstatesports.com

Photographer

Scott Weaver Mobile: 816.260.0426

Email: scott@scottweaverphotos.com

Student Assistants

Cal Ballou (Women's Tennis)
Taylor Czajkowski (Women's Golf)
Braxton Jones (Men's Golf)
Braxton Jones (Men's Golf)
Trenton Miller (Staff Writer)
Stephen Brunson
Hunter Cornelisen
Andrew Dodderidge
Katherine Hiebert
Maddie Howard

Jaden Jeffrey Elena Joseph Kyle Kubovcik Brendan Mousley Emily Norberg Sarah O'Neill Sara Savatovic Eliza Scott Mitchell Tyler

K-STATE ATHLETICS COMMUNICATIONS



KENNY LANNOU Assoc. AD for Communications



TOM GILBERT
Associate Director



RANDY PETERSON
Assistant Director



RYAN LACKEY
Assistant Director



CHRIS KUTZ
Assistant Director



JOSH BRUNNER
Graduate Assistant



MARY GORMAN Office Manager

OFFICIAL WEBSITE - K-STATESPORTS.COM



K-State Athletics and **SportsLabs** — one of the nation's leading sports technology providers — have partnered on k-statesports.com, mobile/tablet applications and a full digital platform. Industry-leading features and enhanced mobile and video experiences provide the ultimate home for Wildcat fans. The full digital platform will continue to provide unsurpassed content for fans in 2016-17, while utilizing the latest internet technology to provide a seamless, robust experience for fans that is unique to K-State.

The K-State Gameday mobile application is the perfect companion for Wildcat fans on the go, and adds several new and unique features, including in-venue live video, for the 2016-17 season.

FOLLOW K-STATE ON SOCIAL MEDIA







K-STATESPORTS



🔼 @KSTATESPORTS



The K-State Athletics Communications Office was named to the 2015 Football Writers Association of America "Super 11" field of sports information departments, which recognizes the best in the NCAA Football Bowl Subdivision.

ON THE ROAD WITH THE CATS

STANFORD [Sept. 2]

San Mateo Marriott San Francisco Airport 1770 South Amphlett Blvd San Mateo, CA 94402 Phone: (650) 653-6000

WEST VIRGINIA [Oct. 1]

Bridgeport Conference Center 300 Conference Center Way Brigdeport, WV 26330 Phone: (304) 808-3000



OKLAHOMA [Oct. 15]

Embassy Suites 2501 Conference Drive Norman, OK 73069 Phone: (405) 364-8040



IOWA STATE [Oct. 29]

Quality Inn & Suites 2601 East 13th Street Ames, IA 50010 Phone: (515) 232-9260



BAYLOR [Nov. 19]

Hilton Garden Inn 1749 Scott Boulevard Temple, TX 76504 Phone: (254) 773-0200



TCU [Dec. 3]

Worthington Renaissance 200 Main Street Fort Worth, TX 76102 Phone: (817) 870-1000





GETTING AROUND MANHATTAN

MAIN ATHLETICS COMPLEX [A] - k-statesports.com

UNIVERSITY CAMPUS [B] - k-state.edu

AGGIEVILLE [C] - aggieville.org

DOWNTOWN [D] - downtownmanhattanks.com

AIRPORT [E] - flymhk.com

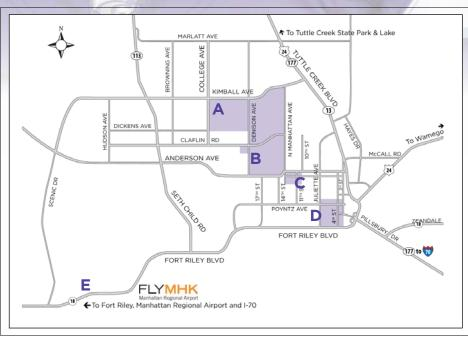
DIRECTIONS TO KANSAS STATE

From the West (Manhattan Airport)

Take Kansas Highway 18 East into Manhattan. Exit at Kansas 113 (Seth Childs Road, heading North). Stay on Seth Childs Road until reaching the Kimball Ave. exit. Turn right onto Kimball Ave. and follow it one mile to College Ave. Bill Snyder Family Stadium will be on the right.

From the East (Kansas City)

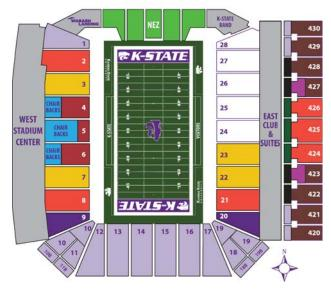
Exit I-70 at Highway 177 (exit 313) and head North on 177 until reaching Manhattan. Turn left on Tuttle Creek Blvd. Head North on Tuttle Creek Blvd. until reaching Kimball Ave. Turn left on Kimball Ave. and go two miles to College Ave. Bill Snyder Family Stadium will be on the left.



Best Western	
601 E Poyntz Avenue	785.537.8300
Bluemont Hotel	
1212 Bluemont Avenue	785.473.7091
Candlewood Suites	
210 Blue Earth Place	785.320.7995
Comfort Suites	
1020 Hostetler Drive	785.539.9449
Courtyard By Marriott - Junction City	
310 Hammons	785.210.1500
Fairfield Inn	
300 Colorado Street	785.539.2400
Four Points by Sheraton	
530 Richards Drive	785.539.5311
Hampton Inn	
501 E. Poyntz Avenue	785.539.5000
Hilton Garden Inn & Manhattan Confe	rence Center
410 South 3rd Street	785.532.9116
Holiday Inn at the Campus	
1641 Anderson Avenue	785.539.7531
Holiday Inn Express & Suites	
115 Blue Earth Place	785.320.7454
Motel 6	
510 Tuttle Creek Boulevard	785,537,1022
Super 8	
200 Tuttle Creek Boulevard	785 537 8468
Parkwood Inn and Suites	, 55.557.0400
505 South 17th Street	785 320 5440
555 55dai 17 di 56000	/ 00.020.0440
TOANCOODTATION	
TRANSPORTATION	
Manhattan Regional Airport	
TRANSPORTATION Manhattan Regional Airport 5500 Skyway Drive	
Manhattan Regional Airport	785.587.4597
Manhattan Regional Airport 5500 Skyway Drive American AirlinesArrow Stage Lines	785.587.4597 www.aa.com
	785.587.4597 www.aa.com
Manhattan Regional Airport 5500 Skyway Drive American Airlines Arrow Stage Lines 225 McCall Road Enterprise Rent-A-Car	785.587.4597 www.aa.com 800.243.7476
Manhattan Regional Airport 5500 Skyway DriveAmerican Airlines Arrow Stage Lines 225 McCall Road	785.587.4597 www.aa.com 800.243.7476
Manhattan Regional Airport 5500 Skyway Drive American Airlines Arrow Stage Lines 225 McCall Road Enterprise Rent-A-Car 5500 Skyway Drive	785.587.4597 www.aa.com 800.243.7476
Manhattan Regional Airport 5500 Skyway Drive American Airlines Arrow Stage Lines 225 McCall Road Enterprise Rent-A-Car 5500 Skyway Drive	785.587.4597 www.aa.com 800.243.7476 785.537.0557
Manhattan Regional Airport 5500 Skyway Drive American Airlines Arrow Stage Lines 225 McCall Road Enterprise Rent-A-Car 5500 Skyway Drive Hertz Rent-A-Car	785.587.4597 www.aa.com 800.243.7476 785.537.0557
Manhattan Regional Airport 5500 Skyway Drive American Airlines Arrow Stage Lines 225 McCall Road Enterprise Rent-A-Car 5500 Skyway Drive Hertz Rent-A-Car	785.587.4597 800.243.7476 785.537.0557 785.539.0261
Manhattan Regional Airport 5500 Skyway Drive American Airlines 225 McCall Road Enterprise Rent-A-Car 5500 Skyway Drive Hertz Rent-A-Car 5500 Skyway Drive RESTAURANTS	785.587.4597 800.243.7476 785.537.0557 785.539.0261
Manhattan Regional Airport 5500 Skyway Drive American Airlines Arrow Stage Lines 225 McCall Road Enterprise Rent-A-Car 5500 Skyway Drive Hertz Rent-A-Car 5500 Skyway Drive RESTAURANTS 4 Olives Wine Bar	785.587.4597 800.243.7476 785.537.0557 785.539.0261
Manhattan Regional Airport 5500 Skyway Drive American Airlines Arrow Stage Lines 225 McCall Road. Enterprise Rent-A-Car 5500 Skyway Drive Hertz Rent-A-Car 5500 Skyway Drive RESTAURANTS 4 Olives Wine Bar 121 South 4th Street	785.587.4597 800.243.7476 785.537.0557 785.539.0261
Manhattan Regional Airport 5500 Skyway Drive American Airlines Arrow Stage Lines 225 McCall Road. Enterprise Rent-A-Car 5500 Skyway Drive Hertz Rent-A-Car 5500 Skyway Drive RESTAURANTS 4 Olives Wine Bar 121 South 4th Street	785.587.4597 800.243.7476 785.537.0557 785.539.0261
Manhattan Regional Airport 5500 Skyway Drive American Airlines Arrow Stage Lines 225 McCall Road. Enterprise Rent-A-Car 5500 Skyway Drive Hertz Rent-A-Car 5500 Skyway Drive RESTAURANTS 4 Olives Wine Bar 121 South 4th Street	
Manhattan Regional Airport 5500 Skyway Drive	
Manhattan Regional Airport 5500 Skyway Drive	785.587.4597 800.243.7476 785.537.0557 785.539.0261 785.539.1295 785.587.0700
Manhattan Regional Airport 5500 Skyway Drive	785.587.4597 800.243.7476 785.537.0557 785.539.0261 785.539.1295 785.587.0700
Manhattan Regional Airport 5500 Skyway Drive	785.587.4597 800.243.7476 785.537.0557 785.539.0261 785.539.1295 785.587.0700 785.537.0909
Manhattan Regional Airport 5500 Skyway Drive	785.587.4597 800.243.7476 785.537.0557 785.539.0261 785.539.1295 785.587.0700 785.537.0909

Carlos O'Kelly's Mexican Cafe	
622 Tuttle Creek Boulevard Chick-fil-A	785.537.4688
636 Tuttle Creek Boulevard	785 537 2130
Chili's Grill & Bar	, 00.00 , .2.200
213 Fort Riley Boulevard	785 537 1250
Chipotle Mexican Grill	700.007.1200
606 North Manhattan Avenue	785 587 8029
Coco Bolos	700.007.0020
1227 Bluemont Avenue	785 537 4700
Colbert's at Colbert Hills	/ 03.33/.4/00
5200 Colbert Hills Drive	705 776 6475
Cox Bros. BBQ	/ 03./ / 0.04/ 3
223 McCall Road	705 520 0770
	/ 63.339.0//0
Early Edition (Breakfast)	705 500 0055
3210 Kimball Avenue	
600 South 4th Street	/85.53/.0000
Fuzzy's Taco Shop	
606 North 12th Street	785.320.5331
Harry's	
418 Poyntz Avenue	785.537.1300
Hibachi Hut	
429 Poyntz Avenue	785.320.5757
Houlihan's	
1641 Anderson Avenue	785.776.5909
Keltic Star	
1215 Moro Street	785.320.7456
Little Apple Brewing Company	
Little Apple Brewing Company 1110 Westloop	785.539.5500
1110 Westloop	785.539.5500
1110 Westloop Longhorn Steakhouse	
1110 Westloop Longhorn Steakhouse 505 Tuttle Creek Boulevard	
1110 Westloop Longhorn Steakhouse 505 Tuttle Creek Boulevard Mr. K's Cafe	785.532.9061
1110 Westloop Longhorn Steakhouse 505 Tuttle Creek Boulevard Mr. K's Cafe 3901 Vanesta Drive	785.532.9061
1110 Westloop Longhorn Steakhouse 505 Tuttle Creek Boulevard 707 Nr. K's Cafe 3901 Vanesta Drive Old Chicago	785.532.9061 785.320.2730
1110 Westloop Longhorn Steakhouse 505 Tuttle Creek Boulevard Mr. K's Cafe 3901 Vanesta Drive Old Chicago 2001 Clock Tower Place	785.532.9061 785.320.2730
1110 Westloop	785.532.9061 785.320.2730 785.537.3322
1110 Westloop	785.532.9061 785.320.2730 785.537.3322
1110 Westloop	785.532.9061 785.320.2730 785.537.3322 785.537.2445
1110 Westloop	785.532.9061 785.320.2730 785.537.3322 785.537.2445
1110 Westloop	785.532.9061 785.320.2730 785.537.3322 785.537.2445 785.320.4662
1110 Westloop	785.532.9061 785.320.2730 785.537.3322 785.537.2445 785.320.4662
1110 Westloop	785.532.9061 785.320.2730 785.537.3322 785.537.2445 785.320.4662 785.539.8033
1110 Westloop	785.532.9061 785.320.2730 785.537.3322 785.537.2445 785.320.4662 785.539.8033
1110 Westloop	785.532.9061 785.320.2730 785.537.3322 785.537.2445 785.320.4662 785.539.8033 785.537.9292
1110 Westloop	785.532.9061 785.320.2730 785.537.3322 785.537.2445 785.320.4662 785.539.8033 785.537.9292
1110 Westloop	785.532.9061 785.320.2730 785.537.3322 785.537.2445 785.320.4662 785.539.8033 785.537.9292
1110 Westloop	


BILL SNYDER FAMILY STADIUM



FLY MHK - TRAVEL SIMPLIFIED



Manhattan Regional Airport (www.flymhk.com) provides commercial and general aviation services. American Airlines offers daily round-trip flights between Dallas/Fort Worth International Airport (DFW) Chicago O'Hare International Airport (ORD), and Manhattan Regional Airport (MHK).



elcome to K-State! Thank you for your interest in Kansas State football. The K-State Athletics Communications Office has produced the 2016 media guide to assist in your coverage of the Wildcats. Please feel free to contact any member of our staff with questions, requests or concerns. We look forward to working with you throughout the season.

COVERING K-STATE

Weekly News Conference

Head coach Bill Snyder hosts a weekly news conference each Tuesday at the Vanier Family Football Complex beginning with lunch at 12 p.m. Snyder will address the media at 12:30 p.m., with requested players available from 1 to 2 p.m. To request players for the weekly news conference, media should contact either Associate AD for Communications **Kenny Lannou** (klannou@kstatesports.com) or Assistant Director of Athletics Communications **Ryan Lackey** (rlackey@kstatesports.com) each Monday. Quotes from the news conference are available on **www.k-statesports.com** each Tuesday afternoon.

News Conference Video

Broadcast-quality video files for television newscasts of each weekly news conference are available for download on Tuesday afternoons. Contact the K-State Athletics Communications for FTP access instructions.

Other Availability

Bill Snyder: In addition to K-State's Tuesday news conference, head coach Bill Snyder is available to the media each Monday morning on the Big 12 Conference's weekly teleconference. Coach Snyder is also available via telephone for out-of-town media outlets on Wednesday evenings. Please contact the K-State Athletics Communications Office for those opportunities.

Assistant Coaches: Please contact the K-State Athletics Communications Office for information relating to assistant coach media opportunities.

Players: All player interviews MUST be arranged through the K-State Athletics Communications Office. During the season, Wildcat players are available to the media at Tuesday news conferences. No player interviews will be arranged after Tuesday on the week of a game.

GAMEDAY INFO

Working Credentials

Media outlets interested in covering Kansas State football on either a season or individual-game basis are requested to submit all applications for credentials through the K-State Athletics Communications football credential application website. To access the website, please visit www.k-statesports.com/media. K-State is unable to process written requests for football credentials. Please be sure and review the department's credential policies on page 213 as new restrictions were put in place prior to the 2013 season.

Because of inconsistent mail delivery service on tight deadlines, media passes may not be mailed in some instances. If this is the case, passes may be picked up at the Will Call window located on the west side of Bill Snyder Family Stadium beginning two hours prior to kickoff. Individuals picking up credentials will be required to furnish positive identification. All credentials are non-transferable and are issued based on Kansas State's credential policy.

Admission to the press level is for working media only. Only those media with official K-State credentials will be admitted. Friends, spouses, children under the age of 16 and non-workers are not welcome in the press area.

Press Parking

Press parking is limited and will be issued upon request on a first-come, first-served basis as available. Contact the Kansas State Athletics Communications Office regarding details and directions to press parking areas.

Photographers

Only accredited photographers on assignment from recognized media outlets will be issued sideline credentials. All photographers must obtain and wear a K-State Athletics vest (available in the press box on gamedays) and a media pass to shoot inside Bill Snyder Family Stadium. NCAA rules limit shooting to outside the restraining line enclosing the playing field and outside the 25-yard lines (the team areas). Children under 16 years old are not permitted on the sideline.

Photographers are asked to stay behind the second dotted line on the field (purple line) to allow access for cameras of broadcast crews covering the game.

Visiting Radio Stations

To inquire about access to Kansas State's existing radio courtesy lines, visiting radio stations should contact **Ben Boyle**, K-State Sports Network General Manager, at 785.532.2702. Only those stations recognized as the official originator for the visiting team will be afforded broadcast facilities. For national networks, a rights fee is charged. National networks are also required to protect the broadcast footprint of the K-State Sports Network. Broadcast facilities for national networks are available on the photo deck on a first-come, first-served basis.

Websites

K-State reserves the right to deny media credentials to any individual whose website is not affiliated with an official news-gathering organization or publication. Credentials will be issued to official online services of national, over-the-air or cable networks or established publications which are staffed by full-time employees whose primary function is to produce content from the game.

Credentials will not be granted to any online agency operating sites that are in any way affiliated with gambling, or to "freelance" or "fan-based" sites that are not affiliated with a legitimate news gathering organization or publication.

Membership in a writer's association does not automatically qualify an agency for credentials.

Road Credentials

Obtaining media credentials for K-State road games is the sole responsibility of each media outlet. Credentials are granted at the discretion of the host institution. Please be specific when requesting the type of credential needed. Opponent SID telephone numbers are listed on pages 54-55.

MEDIA SERVICES

Weekly Release

The K-State Athletics Communications Office provides its weekly football release via email. Updated notes and statstics are posted on www.k-statesports.com Monday morning in both text and PDF (Adobe Acrobat) formats. To receive K-State's weekly notes package via email, please either contact Kenny Lannou (klannou@kstatesports.com) or Ryan Lackey (rlackey@kstatesports.com).

Working Space

K-State provides work space for media outlets in the Athletics Communications Office following each Tuesday news conference. The office is located on the sixth level of the West Stadium Center at Bill Snyder Family Stadium and is fully equipped with wireless internet access. Telephone lines, a copier and archived materials are also available to working media members.

Dev Nelson Press Level

The Dev Nelson Press Level includes a working area for print media, home and visiting radio networks, home and visiting coaches' booths, opposing athletics director booth, TV booth, radio spots, coaches' video and a photo deck.

Press Box Services

Packets including statistics, pregame notes, flipcards and programs will be available for media in the press box prior to each game. Quarter, halftime and final statistics, a running play-by-play and postgame quotes from coaches and players of both teams also will be provided. Live running statistics are also available on TVs throughout the press box and on the Internet at kstate.statebroadcast.com during the game. Final statistics, notes and quotes will be made available to the media following the game and are posted on the official K-State Athletics website shortly after the conclusion of each contest.

Internet Access

The Dev Nelson Press Level is equipped with high-speed wireless Internet. Media wishing to file stories electronically as well as photographers may access the network with a wireless internet card. Please contact a member of the K-State Athletics Communications Office for access and usage instructions.

Postgame Policy

Kansas State's locker room is closed. Media in the press box will be asked to submit a list of player requests to Kenny **Lannou** at the start of the fourth quarter. Coach Snyder and requested players will be available in the team theater on the third floor of the new Vanier Family Football Complex following a brief cooling off period.

Postgame news conferences for visiting teams will take place in the designated visiting team interview area, which is accessible through the visiting team tunnel in the northeast corner of the stadium.

Postgame Highlights

The Kansas State Athletics Department produces broadcast-quality files of highlights for use in newscasts following all non-televised home games. Please contact the K-State Athletics Communications Office or K-StateHD.TV staff for FTP access instructions and information.

Telephones

All media or broadcast crews wishing to have phone lines installed in the press box are responsible for making their own arrangements. Phones may be ordered through KSU Telecommunications at 785.532.7001. Please provide the following address to telephone service personnel when requesting phone line installation: Bill Snyder Family Stadium Press Level, 1800 Kimball Avenue, Manhattan, KS 66502. The stadium press row phone number is 785.539.3423.

Media Meals

A pregame meal is served in the Dev Nelson Press Level 90 minutes prior to each game. The meal is reserved for working members of the media with proper credentials. Milk and ice cream are also provided for all games courtesy of Hiland Dairy of Manhattan.

K-STATE CREDENTIAL POLICY

Credentials and working space for media members are issued at the sole and exclusive discretion of the Kansas State Athletics Communications Office based on the following priorities and guidelines:

- 1. Originating radio and television personnel involved in a live broadcast.
- 2. Daily newspapers regularly covering Kansas State University, the current-game opponent or another Big 12 school. Wire services, regional and national publications are also afforded this priority.
- 3. Non-originating radio and television personnel producing reports on the game. Only local radio stations with a full-time sports director conducting a regular sports show receive
- 4. Officially recognized Kansas State University student publications or electronic media
- 5. Non-daily newspapers reporting on the game.

OTHER CREDENTIAL GUIDELINES

- 1. With the exception of beat writers covering Kansas State daily, all passes are issued on a game-by-game basis with consideration of available working space.
- 2. Passes are non-transferable and are subject to immediate revocation if transferred to non-working members of a media outlet.
- 3. Kansas State University and the NCAA prohibit the issuance of credentials to representatives of organizations that regularly publish gambling information, such as "tout" or "tip"
- 4. Websites that sponsor "message boards" or "chat rooms" where people are allowed to post anonymous information or rumors are ineligible for credentials or access to media functions.
- 5. If a news-gathering medium has an online website that sponsors anonymous forums, it may continue to request credentials under its traditional medium (newspaper, magazine, radio or television), but will not be granted additional passes or access for online staff.
- 6. Kansas State University reserves the right to deny media credentials to any individual whose website is not affiliated with a recognized news-gathering organization.
- 7. All persons picking up credentials will be required to furnish positive identification. All credentials are non-transferable
- 8. Spouses, dates, non-workers and anyone under 16 years of age are not permitted in the working press area.
- 9. Restrictions have been made on the usage of internet video of K-State Athletic events. Highlights of game action and/or press conferences from K-State events are limited to and cannot excede three (3) minutes in length per event.
- 10. Each outlet requesting credentials will be permitted a MAXIMUM of TWO "on-field" passes which can be designated for still photography or video use. These two passes MUST be utilized in a working fashion and each user must check out a PHOTO VEST from the press level (which must be worn on the field at all times).

2016 BIG 12 MEDIA TELECONFERENCE

The Big 12 Conference hosts individual media teleconferences with each Big 12 head coach throughout each football season. The briefings



are conducted between 9:50 a.m. and 11:30 a.m. each Monday from the league's headquarters in Irving, Texas, and are available to local and national media outlets. To participate in the teleconference, please contact Joni Lehmann in the Big 12 Communications Office at 469.524.1000 for details on how to join the weekly call. The weekly call-in schedule for 2016 season is as follows:

9:50 a.m. - Charlie Strong, Texas

10:00 a.m. - David Beaty, Kansas

10:10 a.m. - Bob Stoops, Oklahoma

10:20 a.m. - Mike Gundy, Oklahoma State

10:30 A.M. - BILL SNYDER, KANSAS STATE

10:40 a.m. - Dana Holgorsen, West Virginia

10:50 a.m. - Kliff Kingsbury, Texas Tech

11:00 a.m. - Art Briles, Baylor

11:10 a.m. - Matt Campbell, Iowa State

11:20 a.m. - Gary Patterson, TCU

PRINT

WIRE SERVICE

The Associated Press (Kansas City)

215 W. Pershing Road Kansas City, MO 64108 PHONE: 816 421 4844 FAX: 816.421.3590 SPORTS EDITOR: Dave Skretta

NEWSPAPERS

Manhattan Mercury

318 North Fifth St Manhattan, KS 66502 PHONE: 785.776.2300 ext. 244 FAX: 785.776.8807 ONLINE: www.themercury.com INTERIM SPORTS EDITOR: Joel Jellison K-STATE BEAT WRITER: Josh Kinder SPORTS WRITER: Grant Guggisburg

Topeka Capital-Journal

616 SE Jefferson Topeka, KS 66607 PHONE: 800.777.7171 ext. 1159 **FAX:** 785.295.1230 ONLINE: www.cionline.com SPORTS EDITOR: Tim Bisel K-STATE BEAT WRITER: Ken Corbitt COLUMNIST: Kevin Haskin

Kansas City Star 1729 Grand Blvd.

Kansas City, MO 64108 PHONE: 816.234.4355 FAX: 816.234.4360 ONLINE: www.kansascity.com Sports Editor: Jeff Rosen K-State Beat Writer: Kellis Robinett COLLEGE WRITER: Blair Kerkhoff COLUMNISTS: Sam Mellinger, Vahe Gregorian

Wichita Eagle

Wichita, KS 67201 **PHONE:** 316.268.6251 **FAX:** 316.268.6536 ONLINE: www.kansas.com SPORTS EDITOR: Kirk Seminoff
K-STATE BEAT WRITER: Kellis Robinett COLUMNIST: Bob Lutz

Salina Journal

333 South Fourth Street Salina, KS 67401 PHONE: 785.823.6363 FAX: 785.827.6060 ONLINE: www.saljournal.com SPORTS EDITOR: Bob Davidson K-STATE BEAT WRITER: Arne Green

Hutchinson News

PO Box 190 Hutchinson, KS 67504 PHONE: 800.766.5742 FAX: 620.662.4186 ONLINE: www.hutchnews.com SPORTS EDITOR: Brad Hallier

K-State Collegian

Kedzie Hall Manhattan, KS 66506 PHONE: 785.532.6556 FAX: 785.532.6456 ONLINE: www.kstatecollegian.com SPORTS EDITOR: Tim Everson

SPECIALITY PUBLICATIONS

Powercat Illustrated

1125 Moro Manhattan, KS 66502 PHONE: 785.539.8041 FAX: 785.539.8067 ONLINE: www.gopow

PUBLISHER: Tim Fitzgerald
ASSOCIATE PUBLISHER/EDITOR: Becky Fitzgerald

ASSISTANT EDITOR: Scott Fritchen MANAGING EDITOR: Jason Walker

BEAT WRITERS: Brett Regan, Andrew Hammond, Riley Gates

Kansas Pregame Magazine

ONLINE: www.kansaspregame.com PUBLISHER: John Baetz

TELEVISION

WORLD-WIDE

K-StateHD.TV

West Stadium Center 1800 College Avenue Manhattan, KS 66502 PHONE: 785.532.5180 ONLINE: www.k-statehd.tv DIRECTOR: Brian Smoller PRODUCER/DIRECTOR: Andy Liebsch VIDEO PRODUCERS: Preston Koerner, Jay Moline

TOPEKA

KSNT-Kansas First News (NBC Affiliate Channel 27)

6835 NW HWY 24 Topeka, KS 66618 PHONE: 785.582.4000 FAX: 785 582 5283 ONLINE: www.ksnt.com

SPORTS DIRECTOR/ANCHOR: Matt Gasper

REPORTER: Zaldy Doyungan

KTKA-Kansas First News (ABC Affiliate Channel 49)

6835 NW HWY 24 Topeka, KS 66618 PHONE: 785.582.4000 **FAX:** 785.582.5283 ONLINE: www.ksnt.com SPORTS DIRECTOR/ANCHOR: Matt Gasper REPORTER: Zaldy Doyungan

WIBW (CBS Affiliate Channel 13)

631 SW Commerce Place Topeka, KS 66615 PHONE: 785.272.6397 FAX: 785.272.1363 ONLINE: www.wibw.com SPORTS DIRECTOR: Chris Lilly REPORTER: Jonathan Deutsch

KANSAS CITY

KMBC (ABC Affiliate Channel 9)

6455 Winchester Avenue Kansas Citv. MO 64133 PHONE: 816.221.9999 FAX: 816.421.4163 ONLINE: www.kmbc.com SPORTS DIRECTOR: Len Jennings REPORTERS: Len Dawson, Karen Kornacki

KCTV (CBS Affiliate Channel 5)

4500 Shawnee Mission Parkway Fairway, KS 66205 PHONE: 913.677.5555 FAX: 913.677.7243 ONLINE: www.kctv5.com SPORTS DIRECTOR: Michael Coleman REPORTERS: Nathan Vickers, Danilynn Welniak

KSHB (NBC Affiliate Channel 41)

4720 Oak Street Kansas City, MO 64112 **PHONE:** 816.753.4141 FAX: 816.932.4201 ONLINE: www.nbcactionnews.com SPORTS DIRECTOR: Frank Boal REPORTERS: Dee Jackson, Ryan Marshall

WDAF (FOX Affiliate Channel 4)

3030 Summit Kansas City, MO 64108 PHONE: 816.753.4567 FAX: 816.561.4184 ONLINE: www.fox4kc.com SPORTS DIRECTOR: Al Wallace RFPORTER: lason Lamb

TIME WARNER SPORTS CHANNEL (Kansas City)

6550 Winchester Avenue Kansas City, MO 64133 PHONE: 816.222.5500 FAX: 816.358.5479

ONLINE: www.twcsportschannel.com

ANCHORS/REPORTERS: Leif Lisec, Mick Shaffer, Brad Porter, Dave Stewart, Kennetra Pulliams, Chris Gough

WICHITA

KAKE (ABC Affiliate Channel 10)

1500 N. West Street Wichita, KS 67203 PHONE: 316.946.1397 FAX: 316.943.5374 ONLINE: www.kake.com SPORTS DIRECTOR: Shane Ewing REPORTERS: Jake Schlegel, Rachel Kilmer

KSN (NBC Affiliate Channel 3)

833 N. Main Street Wichita, KS 67203 PHONE: 316.265.3333: 316.292.1111 FAX: 316.292.1195 ONLINE: www.ksn.com SPORTS DIRECTOR: Emily Gagnon REPORTERS: Eric Naktin

KWCH (CBS Affiliate Channel 12)

2815 E. 37th North Wichita, KS 67219 PHONE: 316.838.1212 FAX: 316.831.6180 ONLINE: www.kwch.com

ANCHORS/REPORTERS: Will Kunkel, Jacob Albracht, Reggie

RADIO

K-State Sports Network

1800 College Avenue Manhattan, KS 66502 PHONE: 785.532.1000 FAX: 785 532 2004 GENERAL MANAGER: Ben Boyle PLAY-BY-PLAY: Wyatt Thompson ANALYST: Stan Weber SIDELINE REPORTER: Matt Walters PREGAME HOST: Bruce Haertl

KMAN/K-ROCK (1350 AM/101.5 FM) 2414 Casement Road

Manhattan, KS 66502 PHONE: 785.776.1350 FAX: 785.539.1000 ONLINE: www.1350kman.com PROGRAM DIRECTOR: Dave Lewis SPORTS DIRECTOR: John Kurtz

KQLA/KJCK (103.5 FM/94.5 FM/1420AM)

PO Box 789 Junction City, KS 66441 PHONE: 785.587.0103; 785.762.5525 FAX: 785.762.5387 ONLINE: www.kgla.com/www.kick.com PROGRAM DIRECTOR: Jerry Brecheisen NEWS DIRECTOR: Dewey Terrill

KCSP (610 AM)

4935 Belinder Road Westwood, KS 66205 PHONE: 913.677.8998 FAX: 913.677.8080 ONLINE: www.610sports.com PROGRAM DIRECTOR: John Hanson

KGSO (1410 AM)

1632 South Maize Road Wichita, KS 67209 PHONE: 316.721.4407 FAX: 316 721 8276 SPORTS DIRECTOR: Chris Solwecki

KSAL (1150 AM)

Box 80 Salina, KS 67402 PHONE: 785.823.1111 FAX: 785.823.2034 ONLINE: www.ksallink.com SPORTS DIRECTOR: Mike Hammett

WHB (810 AM)

6721 W. 121st Street Overland Park, KS 66209 PHONE: 913.344.1500 FAX- 913 344 1599 ONLINE: www.810whb.com SPORTS DIRECTOR: Kevin Kietzman

WIBW (580 AM)

Box 1818 Topeka, KS 66601 PHONE: 785.272.3456 FAX: 785.228.7282 ONLINE: www.580wibw.com SPORTS DIRECTOR: Jake Lebahn REPORTERS: Alex Gold, Pat Strathman

WYATT THOMPSON

Voice of the Wildcats

The 2014 and 2012 Kansas Sportscaster of the Year and 2011 recipient of the Hod Hummiston Award, play-by-play announcer **Wyatt Thompson** serves as the anchor of the K-State Sports Network and returns for his 15th season behind the mic as "Voice of the Wildcats."

K-State's Director of Sportscasting, Thompson also serves as host of the **Bill Snyder** and **Bruce Weber** shows on both television and radio. In addition, he is involved in various Catbacker Club, alumni and athletic department functions, frequently serving as a keynote speaker.



Thompson came to K-State from Colorado State, where he was the play-by-play voice for the Rams' football and men's basketball teams for five years. An accomplished broadcaster, he won the Colorado Broadcasting Association award for best play-by-play in 2000. In addition to his duties at CSU, he was also a sports reporter for Clear Channel Denver, the "Countdown to Kickoff" host for the Denver Broncos on KOA Radio and hosted the "Zone Sports Insiders" show on 760 The Zone in Denver.

Thompson started his broadcasting career in 1976 as a sportscaster for various high schools, colleges and universities in Kansas, spending time at stations in Hays and Goodland. He was recognized with the Kansas Association of Broadcasters Play-by-Play Award in 1982 and the Oscar Stauffer Sportscaster of the Year Award in 1989. He and his wife **Karen** reside in Manhattan.

STAN WEBER

Analyst

Providing the color analysis is former Kansas State quarterback Stan Weber. Now in his 30th year in the booth, Weber has passed legendary broadcaster Dev Nelson, who called games for 25 years, for the longest tenure of a K-State radio broadcaster.

In addition to these duties, Weber provides color commentary for men's basketball games on the K-State Sports Network as well on FOX Sports Kansas City television broadcasts. He is also a host of a college football show on network affiliate Sports Radio 810 WHB in Kansas City.



A native of Goddard, Kansas, he served as captain of the 1984 team and led the Wildcats in rushing while earning Academic All-American honors.

Weber, who graduated magna cum laude, received his bachelor's and master's degrees in accountancy from Kansas State and currently serves as Vice President-CoO & CFO of Tower Properties, in addition to his broadcast duties. Weber was also a 2009 inductee into the K-State Accounting Hall of Fame and a 2014 inductee to the Kansas Shrine Bowl Hall of Fame.

Weber and his wife, **Nancy** (Freshnock), a former K-State cheerleader, have four children - **Brittani**, **Stanton**, **McKenzi** and **Landry**. Stanton was a five-year member of the K-State football program and served as the 2015 special teams captain. The Webers reside in Lenexa, Kansas.

MATT WALTERS

Sideline Reporter, Pregame and Postgame Host

Matt Walters is in his 12th year as the Wildcats' sideline reporter and host of the network's postgame show, and will add pregame show duties in 2016. The 2013 Kansas Sportscaster of the Year is also a 22-year veteran of K-State baseball broadcasts, while he also previously hosted the popular 'Powercat Gameday' football pregame show on KMAN and KMKF. Walters also serves as an analyst for a portion of the men's basketball broadcasts on the K-State Sports Network as well as some play-by-play duties for women's basketball.



A 1992 graduate of Kansas State and native of Russell, Kansas,

Walters spent 20 years at KMAN before being named Vice President/Business Development Consultant at Manhattan's Commerce Bank in July 2014.

In addition to being named the Kansas Sportscaster of the Year by the National Sportscasters and Sportswriters Association (NSSA) in 2013, Walters also received the prestigious Oscar Stauffer Sportscaster of the Year in 2005.

K-STATE FOOTBALL IS ON THE AIR

ildcat football is on the air! The 2016 football season marks the 12th year of the K-State Sports Network, a joint venture of Kansas State Athletics and Learfield Communications. Learfield Communications is a national leader in collegiate sports broadcasting and marketing, owning the rights for over 120 of the nation's top collegiate programs.



Bill Snyder Radio Show

Affiliates on the K-State Sports Network carry the **Bill Snyder Show** each Thursday night during the season. The show originates from the Vanier Family Football Complex from 7-8 p.m., during the season and is open to the public.

Network Affiliates [as of June 27, 2016]

MARKET	CALL LETTERS	FREQUENC
Beloit	KVSV	105.5 FM
Chanute	KINZ	95.3 FM
Clay Center	KCLY	100.9 FM
Coffeyville	KGGF	690 AN
Colby/Goodland	KRDQ	100.3 FM
Concordia	KNCK	1390 AN
Concordia	KNCK	98.3 FM
Dodge City	KAHE	95.5 FM
Emporia	KV0E	101.7 FM
Great Bend	KZRS	107.9 FM
Hays/Ness City	KKDT	93.5 FM
Hiawatha	KNZA	103.9 FM
Hutchinson/Wichita	KHMY	93.1 FI
	KICK	
	WHB	
	KSMM	
Manhattan	KMAN	1350 AN
Manhattan	KMKF	101.5 FM
Marvsville	KNDY	1570 AN
	KQZQ	
North Fort Riley	KBLS	102.5 FM
	KQNK	
Norton	KQNK	106.7 FM
	KKAN	
	KQMA	
	KSEK	
	KRSL	
Salina	KSÅL	1150 AN
Scott City	KSKL	94.5 FI
	KMZA	
	WIBW	
	WIBW	
	KQAM	
	KWLS	

For an up-to-date list of stations on the K-State Sports Network and for a list of FAQ's, please visit www.k-statesports.com. LIVE FREE audio of Wildcat football games will also be available again in 2015 - go to www.k-statesports.com to listen!

K-State Sports Properties Staff



BEN BOYLE General Manager

JEFF BLOOMER

Manager



BRETT FOLTZ Senior Manager Business Development



SEAN WOLLENBERG

Manager

Business Development



SETH ALBERG Senior Manager Business Development




GREG GOODMAN

Coordinator

Partnership Services



K-State Sports Properties took home three trophies, including Property of the Year at the company's annual awards show, the CLYDES, in April at the College Football Hall of Fame in Atlanta. K-State was selected as the winner of its division based on annual sponsorship revenue dollars. Individually, **Ben Boyle** received the Coach of the Year Award, given annually to one of Learfield's general managers from its portfolio of more than 120 collegiate properties.



1 - FedExField; Landover, Md. | 2 - AT&T Stadium; Arlington, Texas | 3 - NRG Stadium; Houston, Texas | 4 - Cotton Bowl; Dallas, Texas

2016 BIG 12 CONFERENCE COMPOSITE SCHEDULE

Friday, September 2

Northwestern State at Baylor, 6:30 p.m. (FSN) K-State at Stanford, 8 p.m. (FS1)

Saturday, September 3

Missouri at West Virginia, 11 a.m. (FS1) Oklahoma vs. Houston, 11 a.m. (ABC) NRG Stadium; Houston, Texas Southeast La. at Oklahoma State, 2:30 p.m. (FSN) Rhode Island at Kansas, 6 p.m. (JTV) Northern Iowa at Iowa State, 7 p.m. (Cyclones.tv) South Dakota State at TCU, 7 p.m. (FSN) Stephen F. Austin at Texas Tech, 7 p.m. (FSN)

Sunday, September 4

Notre Dame at Texas, 6:30 p.m. (ABC)

Saturday, September 10

Central Michigan at Oklahoma State, 11 a.m. (FS1) Youngstown State at West Virginia, 1 p.m. Ohio at Kansas, 1:30 p.m. (FSN) SMU at Baylor, 2:30 p.m. (FS1) Arkansas at TCU, 6 p.m. (ESPN or ESPN2) lowa State at Iowa, 6 p.m. (BTN) ULM at Oklahoma, 6 p.m. (PPV) UTEP at Texas, 6 p.m. (LHN) Texas Tech at Arizona State, 9 p.m. (FS1)

Friday, September 16 Baylor at Rice, 7 p.m. (ESPN)

Saturday, September 17

lowa State at TCU, 11 a.m. (FS1) Kansas at Memphis, 11 a.m. (ESPNU) Florida Atlantic at K-State, 1:30 p.m. (FSN) Pittsburgh at Oklahoma State, 2:30 p.m. (ESPN) Louisiana Tech at Texas Tech, 6 p.m. (FSN) Ohio State at Oklahoma, 6:30 p.m. (FOX) Texas at California, 9:30 p.m. (ESPN or ESPN2)

Friday, September 23

TCU at SMU, 7 p.m. (ESPN)

Saturday, September 24

San Jose State at Jowa State 11 a.m. (ESN) Missouri State at K-State, 6:10 p.m. (K-StateHD.TV) Oklahoma State at Baylor West Virginia vs. BYU FedExField; Landover, Md.

Thursday, September 29

Kansas at Texas Tech. 7:30 p.m. (FS1)

Saturday, October 1

K-State at West Virginia Baylor at Iowa State Oklahoma at TCIJ Texas at Oklahoma State

Saturday, October 8

Texas Tech at K-State Iowa State at Oklahoma State TCU at Kansas Oklahoma vs. Texas (FS1) Cotton Bowl: Dallas, Texas

Saturday, October 15

K-State at Oklahoma Iowa State at Texas (LHN/Cyclones.tv) Kansas at Baylor West Virginia at Texas Tech

Saturday, October 22

Oklahoma at Texas Tech Oklahoma State at Kansas TCII at West Virginia Texas at K-State

Saturday, October 29

K-State at Iowa State Baylor at Texas Kansas at Oklahoma Texas Tech at TCU West Virginia at Oklahoma State

Thursday, November 3

Oklahoma at Iowa State, 6:30 p.m. (ESPN)

Saturday, November 5

Oklahoma State at K-State Kansas at West Virginia TCU at Baylor Texas at Texas Tech

Saturday, November 12

Baylor at Oklahoma Iowa State at Kansas Texas Tech at Oklahoma State West Virginia at Texas

Saturday, November 19

K-State at Baylor Oklahoma at West Virginia Oklahoma State at TCU Texas at Kansas Texas Tech at Iowa State

Friday, November 25

TCU at Texas, 2:30 p.m. (FOX or FS1) Baylor vs. Texas Tech. 5 p.m. (ESPN) AT&T Stadium; Arlington, Texas

Saturday, November 26

Kansas at K-State West Virginia at Iowa State

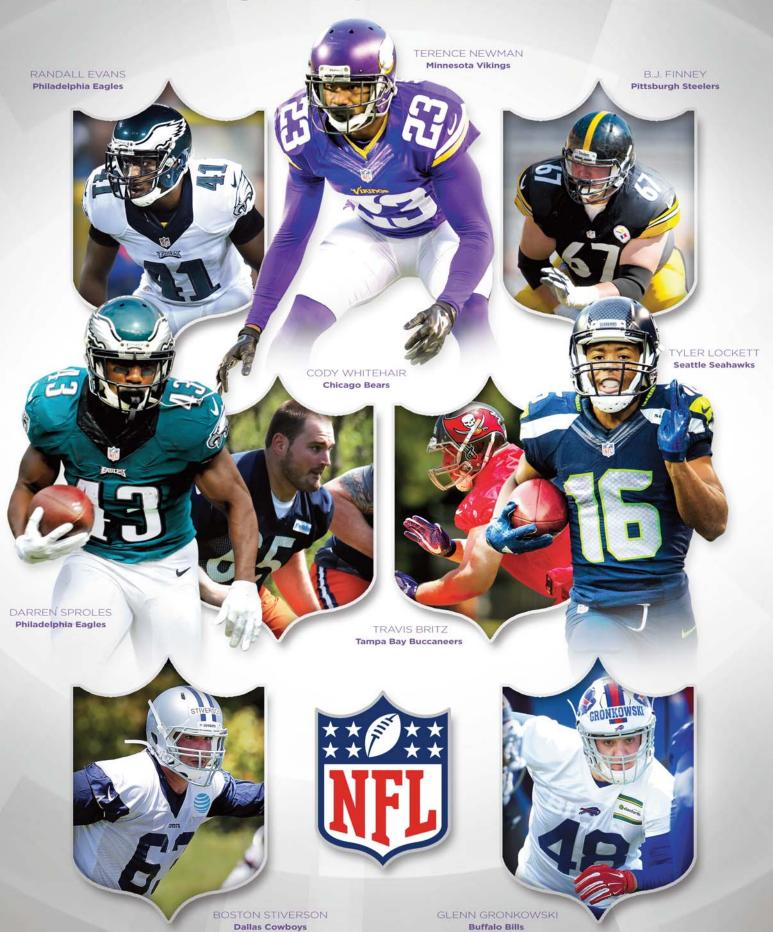
Saturday, December 3

K-State at TCU Baylor at West Virginia Oklahoma State at Oklahoma

All Times Central



WILDCATS IN THE NFL



SEPT 2

a STANFORD



OCT 22

SEPT 17



STAN

OCT 29

a IOWA STATE

SEPT 24 MISSOURI STATE





NOV 5 OKLAHOMA STATE

OCT 1

@ WEST VIRGINIA





NOV 19

OCT 8
TEXAS TECH





NOV 26

OCT 15

a OKLAHOMA





DEC 3

