Overview

HP ProDesk 400 G6 Desktop Mini PC



- Type-C[®] SuperSpeed USB 10Gbps signaling rate port (charge 4. support up to 5V/3A)
 5.
- 2. Type-A SuperSpeed USB 10Gbps signaling rate port
- 3. Type-A SuperSpeed USB 5Gbps signaling rate port (charge support up to 5V/1.5A)
- Combo Audio Jack with CTIA and headset support
- 5. Dual-state power button
- 6. Hard drive activity light

<u>Not Shown</u>

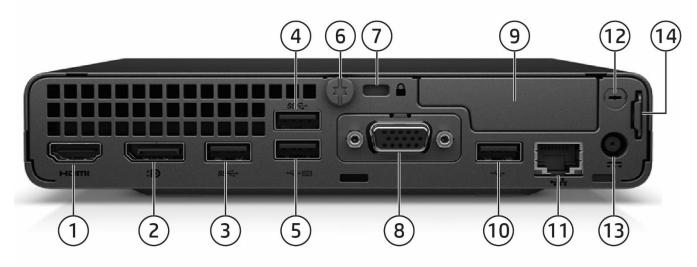
(2) M.2 (1 as M.2 2230 socket for WLAN/BT and 1 as M.2 2280 socket for storage)

(1) 2.5" internal storage drive bay



Overview

HP ProDesk 400 G6 Desktop Mini PC



- 1. HDMI 1.4
- 2. Dual-Mode DisplayPort[™] 1.4 (DP++)
- 3. Type-A SuperSpeed USB 5Gbps signaling rate port
- 4. Type-A SuperSpeed USB 5Gbps signaling rate port (Supporting wake from S4/S5 with keyboard/mouse connected and enabled in BIOS)
- Type-A Hi-Speed USB 480Mbps signaling rate or SuperSpeed 12.
 USB 10Gbps signaling rate port¹ (Supporting wake from s4/S5 with keyboard/mouse connected and enabled in BIOS)
- 6. Cover release thumbscrew
- 7. Standard cable lock slot (10 mm)
- 8. Flex Port 1, choice of:
 - DisplayPort[™] VGA
 - HDMI 2.0a Serial²
 - Type-C[®] SuperSpeed USB 10Gbps signaling rate port w/ DisplayPort[™] Alt Mode and power intake via USB Type-C[®] Power Delivery up to 100W

1. Upgradeable to SuperSpeed USB 10Gbps signaling rate port if configured with additional digital video port via Flex Port 1 and/or Intel® vPro™.

- 2. Sold separately or as an optional feature.
- 3. Must be configured at time of purchase.

- 9. Flex Port 2³, choice of:
 - 2x Type-A Hi-Speed USB 480Mbps signaling rate port
 Serial
- 10. Type-A Hi-Speed USB 480Mbps signaling rate or SuperSpeed USB 10Gbps signaling rate port¹
- 11. RJ45 network connector
- 12. External WLAN antenna opening³
- 13. Power connector
- 14. Retractable Padlock loop



(2) Type-A Hi-Speed USB 480Mbps signaling rate port

Combo Audio Jack with CTIA and headset support


Dual-state power button

Hard drive activity light

QuickSpecs

Overview

HP ProDesk 400 G7 Small Form Factor PC



4.

5.

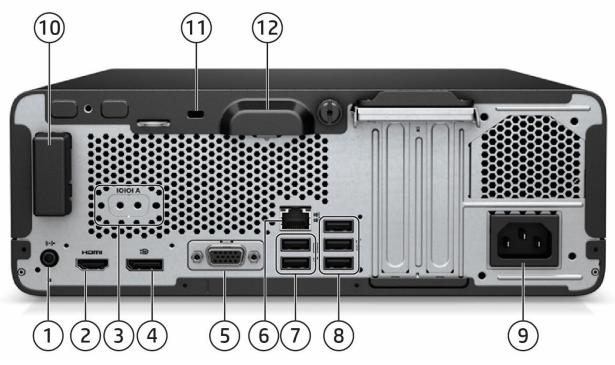
6. 7.

- 1. Slim optical drive (optional)
- 2. SD card 4.0 reader (optional)
- 3. (2) Type-A SuperSpeed USB 10Gbps signaling rate port
 - <u>Not Shown</u>
 - (1) PCI Express x16
 - (1) PCI Express x1
 - (2) M.2 (1 as M.2 2230 socket for WLAN/BT/storage¹ and 1 as M.2 2280 socket for storage)

1. Optional

Overview

HP ProDesk 400 G7 Small Form Factor PC



- 1. Audio-out connector
- 2. HDMI 1.4
- 3. Serial Port (Optional)
- 4. Dual-Mode DisplayPort[™] 1.4 (DP++)
- 5. Flex Port, choice of:
 - DisplayPort[™]1.4 •VGA
 - HDMI 2.0a Serial
 - Dual Type-A SuperSpeed USB 5Gbps signaling rate
 - Type-C[®] SuperSpeed USB 10Gbps signaling rate with DisplayPort[™] Alt mode
- 6. RJ45 network connector

<u>Not Shown</u>

Port

Optional PS/2 (2 ports) & serial port card¹ (connected with mainboard via flyer cable)

Optional parallel port¹

Optional 4 Serial Port PCIe Card¹ (1 to 4 serial port dongle)

1. Each of the legacy options will occupy one rear slot.

- (2) Type-A Hi-Speed USB 480Mbps signaling rate port (Supporting wake from S4/S5 with keyboard/mouse connected and enabled in BIOS)
- 8. (3) Type-A SuperSpeed USB 5Gbps signaling rate port
- 9. Power cord connector
- 10. Internal WLAN antenna cover (optional)
- 11. Standard cable lock slot
- 12. Integrated accessory cable lock

Bay

(1) 9.5mm internal optical drive bay


(1) 3.5" internal storage drive bay or (2) 2.5" internal storage drive bays²

2. SFF can be configured with either (1) 3.5" or (2) 2.5" internal storage drive (2.5-inch drive needs adapter that can only be purchased when configuring the PC from factory with a 2.5" drive)



Overview

HP ProDesk 400 G7 Microtower PC



- 1. Slim optical drive (optional)
- 2. Hard drive activity light
- 3. Dual-state power button

<u>Not Shown</u>

- (1) PCI Express x16
- (2) PCI Express x1

(2) M.2 (1 as M.2 2230 socket for WLAN/BT/storage¹ and 1 as M.2 2280 socket for storage)

1. Optional



4.

5.

6.

7.


Combo Audio Jack with CTIA headset support

SD card 4.0 reader (optional)

(2) Type-A Hi-Speed USB 480Mbps signaling rate port

(2) Type-A SuperSpeed USB 10Gbps signaling rate port

Overview



HP ProDesk 400 G7 Microtower PC

- 1. Audio-out connector
- 2. HDMI 1.4
- 3. Dual-Mode DisplayPort[™] 1.4 (DP++)
- 4. Flex Port, choice of:
 - DisplayPort[™]1.4 •VGA
 - HDMI 2.0a Serial
 - Dual Type-A SuperSpeed USB 5Gbps signaling rate
 - Type-C[®] SuperSpeed USB 10Gbps signaling rate with DisplayPort[™] Alt mode)

<u>Not Shown</u>

Port

Optional PS/2 (2 ports) & serial port card (connected with mainboard via flyer cable)¹

Optional parallel port¹

Optional 4 Serial Port PCIe Card¹ (1 to 4 serial port dongle)

- (2) Type-A Hi-Speed USB 480Mbps signaling rate
 (Supporting wake from S4/S5 with keyboard/mouse connected and enabled in BIOS)
- 6. (3) Type-A SuperSpeed USB 5Gbps signaling rate port
- 7. Internal WLAN antenna cover (optional)
- 8. RJ45 network connector
- 9. Serial port (optional)
- 10. Integrated accessory cable lock
- 11. Power cord connector
- 12. Standard cable lock slot

Bay

(1) 9.5mm internal optical drive bay

(1) 3.5" internal storage drive bay or (1) 2.5" internal

storage drive bay


- (1) 3.5" internal storage drive bay
- (1) 2.5" internal storage drive bay

1. Each of the legacy options will occupy one rear slot



Overview

HP ProDesk 480 G7 PCI Microtower PC



- 1. Slim optical drive (optional)
- 2. Hard drive activity light
- 3. Dual-state power button

<u>Not Shown</u>

(1) PCI Express x16

(1) PCI Express x1

(1) PCI x1

(2) M.2 (1 as M.2 2230 socket for WLAN/BT/storage¹ and 1 as M.2 2280 socket for storage)

1. Optional

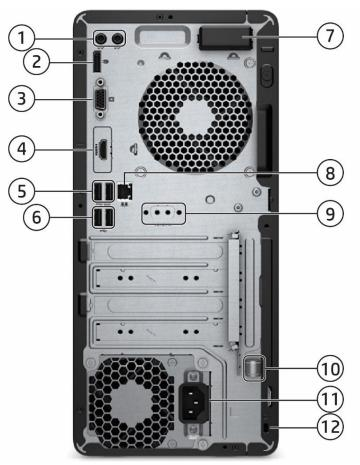
hp)

4. Combo Audio Jack with CTIA and headset support

- 5. (4) Type-A SuperSpeed USB 5Gbps signaling rate port
- 6. (2) Type-A SuperSpeed USB 10Gbps signaling rate port
- 7. SD card 4.0 reader (optional)

Overview

HP ProDesk 480 G7 PCI Microtower PC



- 1. Audio-in/out connector
- 2. Dual-Mode DisplayPort[™] 1.4 (DP++)
- 3. VGA port
- 4. Flex Port, choice of:
 - DisplayPort™ 1.4 VGA
 - HDMI 2.0a Serial
- 5. (2) Type-A Hi-Speed USB 480Mbps signaling rate port (Supporting wake from S4/S5 with keyboard/mouse connected and enabled in BIOS)

<u>Not Shown</u>

Port

Optional PS/2 (2 ports) & serial port card (connected with mainboard via flyer cable) ¹

Optional parallel port¹

Optional 4 Serial Port PCIe Card¹ (1 to 4 serial port dongle)

- 6. (2) Type-A Hi-Speed USB 480Mbps signaling rate port
- 7. Internal WLAN antenna cover (optional)
- 8. RJ45 network connector
- 9 Serial port (optional)
- 10. Integrated accessory cable lock
- 11. Power cord connector
- 12. Standard cable lock slot

Bay

(1) 9.5mm internal optical drive bay

(1) 3.5" internal storage drive bay or (1) 2.5" internal

storage drive bay

- (1) 2.5" internal storage drive bay
- (1) 3.5" internal storage drive bay


1. Each of the legacy options will occupy one rear slot



HP ProDesk 400 G6 DM / AIO – G7 MT / SFF

QuickSpecs

Overview

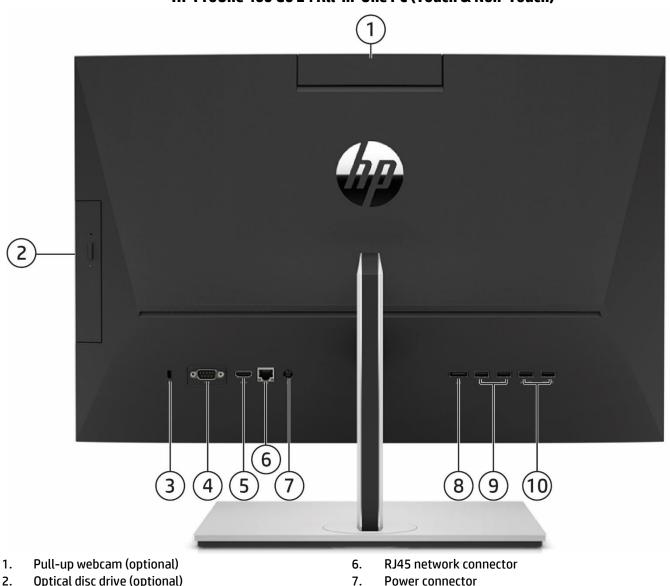


Not all configuration components are available in all regions/countries. c06640086 – DA 16665 – Worldwide — Version 21 — August 19, 2021



Overview

QuickSpecs



HP ProOne 400 G6 24 All-in-One PC (Touch & Non-Touch)¹

- Optical disc drive (optional) 2.
- 3. Standard cable lock slot
- 4. Flex Port, choice of:
 - DisplayPort[™] Serial • HDMI 2.0a
- 5. HDMI-in

1. Availability may vary by country

- Power connector
- Dual-Mode DisplayPort[™] 1.4 (DP++) 8.
- (2) Type-A SuperSpeed USB 5Gbps signaling rate port 9.
- (2) Type-A SuperSpeed USB 5Gbps signaling rate port 10. (Supporting wake in from S4/S5 with keyboard/mouse connected and enabled BIOS)



HP ProDesk 400 G6 DM / AIO – G7 MT / SFF

QuickSpecs

Overview



- 2. Webcam privacy shutter (optional)
- 3. HD webcam (optional)
- 4. Webcam light
- 5. Combo Audio Jack with CTIA and OMTP headset support
- 6. Speakers (optional)

- 8. On-screen display (OSD) buttons
- 9. Power activity light.
- 10. Power button
- 11. Type-A SuperSpeed USB 10Gbps signaling rate port (charge support up to 5V/1.5A)
- 12. Type-C[®] SuperSpeed USB 10Gbps signaling rate port (charge support up to 5V/3A)



HP ProDesk 400 G6 DM / AIO – G7 MT / SFF

Overview

QuickSpecs

HP ProOne 400 G6 20 All-in-One PC (Non-Touch)¹



- 1. Optical disc drive (optional)
- 2. Standard cable lock slot
- 3. Flex Port, choice of:
 - •DisplayPort™ •Serial •HDMI 2.0a
- 4. HDMI-in
- 5. RJ45 network connector
- 1. Availability may vary by country

- 6. Power connector
- 7. Dual-Mode DisplayPort[™] 1.4 (DP++)
- 8. (2) Type-A SuperSpeed USB 5Gbps signaling rate port
- 9. (2) Type-A SuperSpeed USB 5Gbps signaling rate port (Supporting wake from S4/S5 with keyboard/mouse connected and enabled in BIOS)

AT A GLANCE

- Choice of four form factors: Microtower, Small Form Factor, Desktop Mini, and All-in-One
- HP developed and engineered UEFI V2.7 BIOS supporting security, manageability and software image stability
- Latest commercial class Intel[®] 400 Series chipsets supporting latest Intel[®] 10th Generation Core[™] processors¹, featuring integrated Intel[®] UHD Graphics
 - o Intel Standard Manageability (ISM) comes standard for Intel® Core™ and Pentium™ configurations
 - Optional Intel[®] vPro[™] Technology upgrade with selected Core[™] i5 and Core[™] i7 processors (vPro[™] is optional and requires factory configuration)⁴
- Processor support up to 65W for MT/SFF/AiO and up to 35W for Desktop Mini
- Intel[®] Optane[™] memory available as optional feature
- Choice of Windows 10 Professional, Windows 10 Home, and FreeDOS
- Integrated 10/100/1000 Ethernet Controller, with optional Wi-Fi 6 (802.11ax) and Wi-Fi 5 (802.11ac) and Bluetooth®
- Up to 64GB of DDR4 Synchronous Dynamic Random Access Memory (SDRAM)
- Support for up to three video outputs via two standard video connectors and an optional third video port connector which provides the following choices: DisplayPort[™], HDMI, VGA, or USB Type-C[®] with DisplayPort[™] Output on MT/SFF/DM
- Reduce clutter on DM with single cable connection for power and video through USB Type-C[®] enabled displays with the optional USB- Type-C[®] port w/ DisplayPort Alt Mode and power intake via USB Type-C[®] Power Delivery up to 100W; reduce desktop footprint with the DM mounted behind a USB-C[™] enabled display or enable a "All-in-One" experience by docking into HP Mini-in-One 24 Display
- New flexibility is delivered by the All-in-One that can be used as a full PC or as an additional display for another desktop or laptop PC via the new HDMI in functionality
- Optional Serial port available on all form factors
- Multiple HDD data drives set up in a SATA RAID array for MT/SFF and support RAID 1 configured from factory
- Optimized chassis design for SFF enabling dual 2.5" internal storage drives
- Integrated accessory cable lock helps secure cabled mouse and keyboard on MT/SFF
- Trusted Platform Module (TPM) 2.0²
- HP BIOSphere Gen6
- HP Client Security Manager Gen6
- HP Sure Click
- HP Manageability Integration Kit Gen4
- HP Image Assistant Gen5
- HP Support Assistant
- High efficiency energy saving power supply
- ENERGY STAR[®] certified. EPEAT [®] 2019 registered where applicable. EPEAT [®] registration varies by country. See http://www.epeat.net for registration status by country.⁵
- TUV Low Blue Light certified for All-in-One. To reach maximum performance, Low Blue Light setting should be enabled in On-screen display (OSD) settings and Night light mode should be turned on in Windows[®]
- Optimized for Microsoft Teams for All-in-One
- Low halogen³
- All form factors undergo up to 13 MIL-STD tests⁶
- Dust filter available for MT/SFF/DM
- Protected by HP Services, including limited warranties up to 3-3-3 (terms and conditions vary by country; certain restrictions and exclusions apply); Care Packs available with up to 5 years Next Business Day Onsite Hardware Support
- Compliance with CE (Class B) / FCC (Class B) / UL (UL60950-1 / UL62368-1) / CSA (CSA C22.2 No.60950-1-07 / CSA C22.2 No. 62368-1-14) / ICES-003 / CCC / VCCI (Class B) / KCC (Class B)

1. Multi core is designed to improve performance of certain software products. Not all customers or software applications will necessarily benefit from use of this technology. Performance and clock frequency will vary depending on application workload and your hardware and software configurations. Intel's numbering, branding and/or naming is not a measurement of higher performance

2. In some scenarios, machines pre-configured with Windows OS or FreeDOS might ship with TPM turned off

3. External power supplies, power cords, cables and peripherals are not low halogen. Service parts obtained after purchase may not be low halogen.



Some functionality of vPro technology, such as Intel Active management technology and Intel Virtualization technology, requires additional 3rd party software in order to run. Availability of future "virtual appliances" applications for Intel vPro technology is dependant on 3rd party software providers. Compatibility of this generation of Intel vPro technology-based hardware with future "virtual appliances" is yet to be determined.
 Based on US EPEAT® registration according to IEEE 1680.1-2018 EPEAT®. Status varies by country. Visit http://www.epeat.net for more information.

6. MIL-STD drop test not performed for All-in-Ones. MIL-STD testing is not intended to demonstrate fitness for U.S. Department of Defense contract requirements or for military use. Test results are not a guarantee of future performance under these test conditions. Accidental damage requires an optional HP Accidental Damage Protection Care Pack.

NOTE: See important legal disclosures for all listed specs in their respective features sections.

PRODUCT NAME

HP ProDesk 400 G6 Desktop Mini PC HP ProDesk 400 G7 Small Form Factor PC HP ProDesk 400 G7 Microtower PC HP ProDesk 480 G7 PCI Microtower PC HP ProOne 400 G6 20 All-in-One PC HP ProOne 400 G6 24 All-in-One PC

OPERATING SYSTEM

Preinstalled	Windows [®] 10 Pro 64 – HP recommends Windows 10 Pro ¹ Windows [®] 10 Pro 64 (National Academic License) ^{1,2} Windows [®] 10 Home 64 ¹ FreeDOS
Web Support	Windows [®] 10 Enterprise 64 (Web Support) ¹

1. Not all features are available in all editions or versions of Windows. Systems may require upgraded and/or separately purchased hardware, drivers, software or BIOS update to take full advantage of Windows functionality. Windows 10 is automatically updated, which is always enabled. ISP fees may apply and additional requirements may apply over time for updates. See http://www.windows.com/.

2. Some devices for academic use will automatically be updated to Windows 10 Pro Education with the Windows 10 Anniversary Update. Features vary; see https://aka.ms/ProEducation for Windows 10 Pro Education feature information.

NOTE: Your product does not support Windows 8 or Windows 7. In accordance with Microsoft's support policy, HP does not support the Windows[®] 8 or Windows 7 operating system on products configured with Intel[®] and AMD[®] 7th generation and forward processors or provide any Windows[®] 8 or Windows 7 drivers on http://www.support.hp.com. A full list of HP products and the Windows 10 versions tested is available on the HP support website. https://support.hp.com/us-en/document/c05195282

CHIPSET

	<u>DM</u>	<u>SFF</u>	<u>MT</u>	<u>Ai0</u>
Intel [®] Q470	X	X	X	X



PROCESSORS

Intel® 10 th Generation Core™ Processors	DM	<u>SFF</u>	<u>MT</u>	AiO
Intel [®] Core [™] i7-10700 Processor ¹ 65W 2.9 GHz base frequency Up to 4.8 GHz max. turbo frequency with Intel [®] Turbo Boost Technology ² 16 MB cache, 8 cores, 16 threads Intel [®] UHD Graphics 630 Supports DDR4 memory up to 2933 MT/s data rate Supports Intel [®] vPro [™] Technology and Intel [®] Stable Image Platform Program (SIPP) ³		x	X	X
Intel® Core™ i7-10700T Processor ¹ 35W 2.0 GHz base frequency Up to 4.5 GHz max. turbo frequency with Intel® Turbo Boost Technology ² 16 MB cache, 8 cores, 16 threads Intel® UHD Graphics 630 Supports DDR4 memory up to 2933 MT/s data rate Supports Intel® vPro™ Technology and Intel® Stable Image Platform Program (SIPP) ³	X			x
Intel® Core™ i5-10600 Processor ¹ 65W 3.3 GHz base frequency Up to 4.8 GHz max. turbo frequency with Intel® Turbo Boost Technology ² 12 MB cache, 6 cores, 12 threads Intel® UHD Graphics 630 Supports DDR4 memory up to 2666 MT/s data rate Supports Intel® vPro™ Technology and Intel® Stable Image Platform Program (SIPP) ³		x	x	x
Intel® Core™ i5-10600T Processor ¹ 35W 2.4 GHz base frequency Up to 4.0 GHz max. turbo frequency with Intel® Turbo Boost Technology ² 12 MB cache, 6 cores, 12 threads Intel® UHD Graphics 630 Supports DDR4 memory up to 2666 MT/s data rate Supports Intel® vPro™ Technology and Intel® Stable Image Platform Program (SIPP) ³	x			x



	<u>DM</u>	<u>SFF</u>	<u>MT</u>	AiO
Intel [®] Core [™] i5-10500 Processor ¹ 65W 3.1 GHz base frequency Up to 4.5 GHz max. turbo frequency with Intel [®] Turbo Boost Technology ² 12 MB cache, 6 cores, 12 threads Intel [®] UHD Graphics 630 Supports DDR4 memory up to 2666 MT/s data rate Supports Intel [®] vPro [™] Technology and Intel [®] Stable Image Platform Program (SIPP) ³		x	x	x
Intel [®] Core [™] i5-10500T Processor ¹ 35W 2.3 GHz base frequency Up to 3.8 GHz max. turbo frequency with Intel [®] Turbo Boost Technology ² 12 MB cache, 6 cores, 12 threads Intel [®] UHD Graphics 630 Supports DDR4 memory up to 2666 MT/s data rate Supports Intel [®] vPro [™] Technology and Intel [®] Stable Image Platform Program (SIPP) ³	x			x
Intel [®] Core [™] i5-10400 Processor ¹ 65W 2.9 GHz base frequency Up to 4.3 GHz max. turbo frequency with Intel [®] Turbo Boost Technology ² 12 MB cache, 6 cores, 12 threads Intel [®] UHD Graphics 630 Supports DDR4 memory up to 2666 MT/s data rate		x	X	x
Intel [®] Core [™] i5-10400T Processor ¹ 35W 2.0 GHz base frequency Up to 3.6 GHz max. turbo frequency with Intel [®] Turbo Boost Technology ² 12 MB cache, 6 cores, 12 threads Intel [®] UHD Graphics 630 Supports DDR4 memory up to 2666 MT/s data rate	x			x
Intel® Core™ i3 10325 processor ¹ 65W 3.9 GHz Base frequency 8MB cache, 4 cores Intel® UHD Graphics 630		x	x	

	<u>DM</u>	<u>SFF</u>	<u>MT</u>	<u>Ai0</u>
Intel® Core™ i3-10320 Processor ¹ 65W 3.8 GHz base frequency Up to 4.6 GHz max. turbo frequency with Intel® Turbo Boost Technology ² 8 MB cache, 4 cores, 8 threads Intel® UHD Graphics 630 Supports DDR4 memory up to 2666 MT/s data rate		X	x	x
Intel® Core™ i3 10305 processor ¹ 65W 3.8 GHz base frequency 8MB cache, 4 cores with Intel® UHD Graphics 630		x	x	
Intel® Core™ i3 10305T processor ¹ 35W 3.0 GHz base frequency 8MB cache, 4 cores with Intel® UHD Graphics 630	x			x
Intel® Core™ i3-10300 Processor ¹ 65W 3.7 GHz base frequency Up to 4.4 GHz max. turbo frequency with Intel® Turbo Boost Technology ² 8 MB cache, 4 cores, 8 threads Intel® UHD Graphics 630 Supports DDR4 memory up to 2666 MT/s data rate	x	x	x	x
Intel® Core™ i3 10105 processor ¹ 65W 3.7 GHz base frequency 6MB cache, 4 cores with Intel® UHD Graphics 630		x	x	
Intel® Core™ i3 10105T processor ¹ 35W 3.0 GHz base frequency 6MB cache, 4 cores with Intel® UHD Graphics 630	x			x
Intel [®] Core [™] i3-10300T Processor ¹ 35W 3.0 GHz base frequency Up to 3.9 GHz max. turbo frequency with Intel [®] Turbo Boost Technology ² 8 MB cache, 4 cores, 8 threads Intel [®] UHD Graphics 630 Supports DDR4 memory up to 2666 MT/s data rate	x			x



	DM	SFF	МТ	AiO
Intel® Core™ i3-10100 Processor ¹ 65W 3.6 GHz base frequency Up to 4.3 GHz max. turbo frequency with Intel® Turbo Boost Technology ² 6 MB cache, 4 cores, 8 threads Intel® UHD Graphics 630 Supports DDR4 memory up to 2666 MT/s data rate		x	x	x
Intel® Core™ i3-10100T Processor ¹ 35W 3.0 GHz base frequency Up to 3.8 GHz max. turbo frequency with Intel® Turbo Boost Technology ² 6 MB cache, 4 cores, 8 threads Intel® UHD Graphics 630 Supports DDR4 memory up to 2666 MT/s data rate	X			X

Intel [®] Pentium [®] Processors	DM	<u>SFF</u>	<u>MT</u>	<u>Ai0</u>
Intel® Pentium® Gold G6605 processor ¹ 65W 4.3GHz base frequency 4 MB cache, 2 cores with Intel® UHD Graphics 630		x	x	
Intel® Pentium® Gold G-6600 Processor ¹ 58W 4.2 GHz base frequency 4 MB cache, 2 cores, 4 threads Intel® UHD Graphics 630 Supports DDR4 memory up to 2666 MT/s data rate		x	x	x
Intel® Pentium® Gold G6505 processor ¹ 65W 4.2GHz base frequency 4 MB cache, 2 cores with Intel® UHD Graphics 630		x	x	
Intel® Pentium® Gold G6505T processor ¹ 35W 3.6GHz base frequency 4 MB cache, 2 cores with Intel® UHD Graphics 630	x			x
Intel® Pentium® Gold G-6500 Processor ¹ 58W 4.1 GHz base frequency 4 MB cache, 2 cores, 4 threads Intel® UHD Graphics 630 Supports DDR4 memory up to 2666 MT/s data rate		x	x	x



	DM	<u>SFF</u>	<u>MT</u>	<u>Ai0</u>
Intel® Pentium® Gold G-6500T Processor ¹ 35W 3.5 GHz base frequency 4 MB cache, 2 cores, 4 threads Intel® UHD Graphics 630 Supports DDR4 memory up to 2666 MT/s data rate	x			x
Intel® Pentium® Gold G6405 processor ¹ 65W 4.1GHz base frequency 4 MB cache, 2 cores with Intel® UHD Graphics 610		x	x	
Intel® Pentium® Gold G6405T processor ¹ 35W 3.5GHz base frequency 4 MB cache, 2 cores with Intel® UHD Graphics 610	x			x
Intel® Pentium® Gold G-6400 Processor ¹ 58W 4.0 GHz base frequency 4 MB cache, 2 cores, 4 threads Intel® UHD Graphics 610 Supports DDR4 memory up to 2666 MT/s data rate		x	x	
Intel® Pentium® Gold G-6400T Processor ¹ 35W 3.4 GHz base frequency 4 MB cache, 2 cores, 4 threads Intel® UHD Graphics 610 Supports DDR4 memory up to 2666 MT/s data rate	x			x

1: Multi-core is designed to improve performance of certain software products. Not all customers or software applications will necessarily benefit from use of this technology. Performance and clock frequency will vary depending on application workload and your hardware and software configurations. Intel's numbering, branding and/or naming is not a measurement of higher performance.

2. Intel[®] Turbo Boost technology requires a PC with a processor with Intel Turbo Boost capability. Intel Turbo Boost performance varies depending on hardware, software and overall system configuration. See www.intel.com/technology/turboboost for more information.

3. Some functionality of vPro technology, such as Intel Active management technology and Intel Virtualization technology, requires additional 3rd party software in order to run. Availability of future "virtual appliances" applications for Intel vPro technology is dependent on 3rd party software providers. Compatibility with future "virtual appliances" is yet to be determined.

NOTE: Memory speed 2666 and 2933 MT/s can be achieved via two UDIMMs per channel (2DPC) when populated with the same part number.



GRAPHICS

Integrated Graphics	DM	<u>SFF</u>	<u>MT</u>	<u>Ai0</u>
Intel® UHD Graphics 630 (integrated on 10 th gen Core i7/i5/i3 processors and Pentium® Gold G-6600, G-6500 and G-6500T)	X	X	x	X
Intel® UHD Graphics 610 (integrated on Pentium® Gold G-6400, G-6400T)	X	X	X	X
Optional Discrete Graphics Solutions	DM	<u>SFF</u>	<u>MT</u>	<u>Ai0</u>
AMD [®] Radeon™ R7 430 2GB 2DP		X	X	
AMD [®] Radeon™ R7 430 2GB DP+VGA		X	X	
AMD [®] Radeon™ 520 1GB VGA +DP			X	
AMD [®] Radeon™ RX 550X 4GB DP+HDMI		X	X	
AMD [®] Radeon™ 630 with 2GB GDDR5*				X
*AMD® Radeon™ 630 with 2GB GDDR5 must be configured at purchase				
*AMD® Radeon™ 630 with 2GB GDDR5 must be configured at purchase Adapters and Cables	DM	<u>SFF</u>	<u>MT</u>	<u>Ai0</u>
	<u>DM</u> X	<u>SFF</u> X	<u>мт</u> Х	<u>Ai0</u> X
Adapters and Cables				
Adapters and Cables HP DisplayPort™ Cable	X	X	X	X
Adapters and Cables HP DisplayPort™ Cable HP DisplayPort™ to DVI-D Adapter	X X	X X	X X	X X
Adapters and Cables HP DisplayPort™ Cable HP DisplayPort™ to DVI-D Adapter HP DisplayPort™ to HDMI True 4K Adapter	X X X	X X X X	X X X	X X X
Adapters and Cables HP DisplayPort™ Cable HP DisplayPort™ to DVI-D Adapter HP DisplayPort™ to HDMI True 4K Adapter HP DisplayPort™ to VGA Adapter	x x x x x	X X X X X X	X X X X	x x x x
Adapters and Cables HP DisplayPort™ Cable HP DisplayPort™ to DVI-D Adapter HP DisplayPort™ to HDMI True 4K Adapter HP DisplayPort™ to VGA Adapter HP USB to Serial Port Adapter	x x x x x	X X X X X X	X X X X	x x x x
Adapters and Cables HP DisplayPort™ Cable HP DisplayPort™ to DVI-D Adapter HP DisplayPort™ to HDMI True 4K Adapter HP DisplayPort™ to VGA Adapter HP USB to Serial Port Adapter STORAGE	x x x x x x	X X X X X X X X	X X X X X X X	X X X X X X X
Adapters and Cables HP DisplayPort™ Cable HP DisplayPort™ to DVI-D Adapter HP DisplayPort™ to HDMI True 4K Adapter HP DisplayPort™ to VGA Adapter HP USB to Serial Port Adapter STORAGE 3.5 inch SATA Hard Disk Drives (HDD)	x x x x x x	X X X X X X X SFF	<u>x</u> x x x x x x	X X X X X X X

2.5 inch SATA Hard Disk Drives (HDD)	<u>DM</u>	<u>SFF</u>	<u>MT</u>	<u>Ai0</u>
500GB 7200RPM 2.5in SATA HDD	Х	X	X	X
1TB 7200RPM 2.5in SATA HDD	X	X	X	X
2TB 5400RPM 2.5in SATA HDD	X	X	X	X
500GB 7200RPM 2.5in Self Encrypted OPAL2 SATA HDD*	X	X	X	X
500GB 7200RPM 2.5in Self Encrypted Federal Information Processing Standard SATA HDD*	x	X	x	x

2 PCIe NMVe Solid State Drives (SSD)	DM	<u>SFF</u>	<u>MT</u>	<u>Ai0</u>
256GB M.2 2280 PCIe NVMe SSD	X	X	X	Х
512GB M.2 2280 PCIe NVMe SSD	X	X	X	Х
128GB M.2 2280 PCIe NVMe Three Layer Cell SSD	X	X	X	Х
256GB M.2 2280 PCIe NVMe Three Layer Cell SSD	X	X	X	Х
512GB M.2 2280 PCIe NVMe Three Layer Cell SSD	X	X	X	Х



1TB M.2 2280 PCIe NVMe Three Layer Cell SSD	X	X	X	X
2TB M.2 2280 PCIe NVMe Three Layer Cell SSD	X	X	X	X
256GB M.2 2280 PCIe NVMe Self Encrypted OPAL2 Three Layer Cell SSD*	X	X	X	X
512GB M.2 2280 PCIe NVMe Self Encrypted OPAL2 Three Layer Cell SSD*	X	X	X	X
256GB Intel [®] Optane™ Memory H10 with Solid State Storage*	X	X	X	X
512GB Intel [®] Optane™ Memory H10 with Solid State Storage*	X	X	X	X

Optical Disc Drives	DM	<u>SFF</u>	<u>MT</u>	<u>Ai0</u>
HP 9.5mm Slim DVD-ROM Drive ¹		X	X	X
HP 9.5mm Slim DVD Writer Drive ²		X	X	X
HP 9.5mm Slim Blu-Ray Writer Drive ³		X	X	X

1. HD-DVD disks cannot be played on this drive. No support for DVD-RAM. Actual speeds may vary. Don't copy copyright-protected materials. Double Layer discs can store more data than single layer discs. Discs burned with this drive may not be compatible with many existing single-layer DVD drives and players.

2. Don't copy copyright-protected materials.

3. With Blu-Ray, certain disc, digital connection, compatibility and/or performance issues may arise, and do not constitute defects in the product. Flawless playback on all systems is not guaranteed. In order for some Blu-ray titles to play, they may require a DVI or HDMI digital connection and your display may require HDCP support. HD-DVD movies cannot be played on this Desktop PC.

Media Card Reader	<u>DM</u>	<u>SFF</u>	<u>MT</u>	<u>Ai0</u>
SD 4.0 with 5-in-1 Interface (Supports SD, SDXC, SDHC, UHS-I, UHS-II)		X	Х	
SD 3.0 with 4-in-1 Interface (Supports SD, SDXC, SDHC, UHS-I)				X

NOTE: For hard drives and solid state drives, GB = 1 billion bytes. TB = 1 trillion bytes. Actual formatted capacity is less. Up to 36 GB (for Windows 10) of system disk is reserved for the system recovery software.

MEMORY

	<u>DM</u>	<u>SFF</u>	<u>MT</u>	<u>Ai0</u>
DDR4-2666 (Transfer rates up to 2666 MT/s), 64 GB, 2 SODIMM	X			X
DDR4-2666 (Transfer rates up to 2666 MT/s), 64 GB, 2 DIMM		X	X	
DDR4-3200 (Transfer rates up to 3200 MT/s), 64 GB, 2 SODIMM	Х			X
DDR4-3200 (Transfer rates up to 3200 MT/s), 64 GB, 2 DIMM		Х	X	

Memory Configuration

4 GB (4 GB x 1)	X	X	X	Х
8 GB (4 GB x 2)	X	X	X	X
8 GB (8 GB x 1)	X	X	X	X
16 GB (8 GB x 2)	X	X	X	X
16 GB (16 GB x 1)	X	X	X	X
32 GB (16 GB x 2)	X	X	X	X
32 GB (32 GB x 1)	X	X	X	X
64 GB (32 GB x 2)	X	X	X	X

NOTE: For systems configured with more than 3 GB of memory and a 32-bit operating system, all memory may not be available due to system resource requirements. Addressing memory above 4 GB requires a 64-bit operating system.



NOTE: Memory modules support data transfer rates up to 2666 MT/s and 3200 MT/s respectively depending on memory module used; actual data rate is determined by the system's configured processor. See processor specifications for supported memory data rate. **NOTE:** All memory slots are customer accessible / upgradeable.

NOTE: Memory speed 2666 and 2933 MT/s can be achieved via two UDIMMs per channel (2DPC) when populated with the same part number.

NETWORKING/COMMUNICATIONS

Ethernet (RJ-45)		<u>SFF</u>	<u>MT</u>	<u>Ai0</u>
Intel [®] I219-LM 1 Gigabit Network Connection LOM (vPro)	X	X	X	X
Intel® I210-T1 PCIe x1 Gigabit Network Interface Card (optional)		X	X	
Wireless ¹				
Intel® Wi-Fi 6 AX201 802.11ax 2x2 with Bluetooth® M.2 Combo Card vPro™	X	X	X	X
Intel® Wi-Fi 6 AX201 802.11ax 2x2 with Bluetooth® M.2 Combo Card non- vPro™	X	X	X	X
Realtek RTL8822CE 802.11ac 2x2 with Bluetooth® M.2 Combo Card	X	X	X	X
Realtek RTL8821CE 802.11ac 1x1 with Bluetooth® M.2 Combo Card	X	X	X	X

1. Wireless access point and Internet service required and not included. Availability of public wireless access points limited.

KEYBOARDS AND POINTING DEVICES

Keyboards	DM	<u>SFF</u>	<u>MT</u>	<u>Ai0</u>
HP PS/2 Business Slim Standalone Wired Keyboard		X	X	
HP Wired Desktop 320K Keyboard	X	X	X	X
HP USB Business Slim Wired SmartCard CCID Keyboard	X	X	X	X
HP USB & PS/2 Washable Standalone Wired Keyboard	X	X	X	X
HP USB Wired Keyboard	X	X	X	X
HP Universal USB Wired Keyboard	X	X	X	X
Keyboard & Mouse Combo	DM	<u>SFF</u>	MT	<u>AiO</u>
HP Business Slim Wireless Keyboard and Mouse	X	X	X	X
HP USB PS/2 Washable Keyboard and Mouse Wired	X	X	X	X
	-			
Mouse	DM	<u>SFF</u>	MT	<u>Ai0</u>
HP PS/2 Mouse		X	X	
HP Wired Desktop 320M Mouse	X	X	X	X
HP USB Optical Wired Mouse	X	X	X	X

HP USB Hardened Optical Wired Mouse	X	X	X	X
HP USB 1000dpi Laser Mouse	X	X	X	X
HP USB & PS/2 Washable Wired Mouse Standalone	X	X	X	X
HP USB Fingerprint Mouse	X	X	X	X

NOTE: Availability may vary by country

SECURITY



	DM	<u>SFF</u>	MT	<u>Ai0</u>
TPM 2.0 (FW: 7.85) endpoint security controller (Infineon SLB9670) shipped with Windows 10. Common Criteria EAL4+ Certified. FIPS 140-2 Level 2 Certified.	x	x	x	x
Intrusion Sensor (Optional)		X	X	
Intrusion Sensor (integrated in the system board, can be enabled/disabled through BIOS)	x			X
Support for chassis cable lock devices	X (10 mm barrel or smaller)	x	x	x
Support for chassis padlocks devices	X	X	X	
Support for table lock				X
SATA port disablement (via BIOS)	X	X	X	X
Serial, USB enable/disable (via BIOS)	X	X	X	X
Intel [®] Identify Protection Technology (IPT) ¹	X	X	X	X
Removable media write/boot control	X	X	X	X
Power-on password (via BIOS)	X	X	X	X
Setup password (via BIOS)	X	X	X	X

1. Models configured with Intel[®] Core[™] processors have the ability to utilize advanced security protection for online transactions. IPT, used in conjunction with participating web sites, provides double identity authentication by adding a hardware component in addition to the usual user name and password. IPT is initialized through an HP Client Security module



PORTS

ernal Slots and Ports	DM	<u>SFF</u>	N	<u>1T</u>	<u>Ai0</u>
			<u>400</u>	<u>480 PCI</u>	
M.2 PCIe	(1) M.2 PCIe	(1) M.2 PCle x1	(1) M.2	PCle x1	(1) M.2 PCIe
	x1 2230 (for	-		0 (for	x1 2230 (for
	WLAN/BT)	WLAN/BT/storage ¹)	WLAN/BT	/storage ¹)	WLAN)
	(1) M.2 PCIe	(1) M.2 PCIe x4	(1) M.2	PCIe x4	(1) M.2 PCIe
	x4 2280 (for	2280 (for storage)	2280 (fo	r storage)	x4 2280 (for
	storage)				storage)
PCI Express v3.0 x1		1	2	1	
PCI Express v3.0 x16		1		1	
PCI x1				1	
SATA port		3		3	
Integrated SATA storage connector	1				1

NOTE: For Desktop Mini with M.2 Storage config, there will be no SATA drive bracket. If you plan to use or upgrade the storage with any 2.5" SATA drive, please select a DM SATA Drive Bracket (available as both factory configured and after market option). 1. Optional.

Bays	DM	<u>SFF</u>	<u>MT</u>	<u>Ai0</u>
9.5mm Slim Optical Disc Drive (ODD)		1	1	1 ¹
SD Card Reader		1	1	1
2.5" Internal Storage Drive	1	2 ²	1	1
3.5" Internal Storage Drive		1 ²	2 ³	

1. Must be configured at time of purchase

2. SFF can be configured with either (1) 3.5" or (2) 2.5" internal storage drive (2.5-inch drive needs adapter that can only be purchased when configuring the PC from factory with a 2.5" drive.)

3. MT's one of the 3.5" bay can be configured as either (1) 3.5" internal storage drive bay or (1) 2.5" internal storage drive bay (2.5-inch drive needs an adapter that can only be purchased when configuring the PC from factory with a 2.5" drive.)

Standard User Accessible	DM	<u>SFF</u>	<u>1</u>	<u>1T</u>	<u>Ai0</u>
Ports			<u>400</u>	<u>480 PCI</u>	
Type-A Hi-Speed USB 480Mbps signaling rate port	21 (rear)	2 (front) 2 (rear)	2 (front) 2 (rear)	4 (rear)	
Type-A SuperSpeed USB 5Gbps signaling rate port	1 (front) 2 (rear)	3 (rear)	3 (rear)	4 (front)	4 (rear)
Type-A SuperSpeed USB 10Gbps signaling rate port	1 (front)	2 (front)	2 (front)	2 (front)	1 (side)
Type-C [®] SuperSpeed USB 10Gbps signaling rate port	1 (front)				1 (side)
Video	1 DisplayPort™ 1.4 (rear) 1 HDMI 1.4 (rear)	1 DisplayPort™ 1.4 (rear) 1 HDMI 1.4 (rear)	1 DisplayPort™ 1.4 (rear) 1 HDMI 1.4 (rear)	1 DisplayPort™ 1.4 (rear) 1 VGA (rear)	1 DisplayPort™ 1.4 (rear) 1 HDMI 1.4 in (rear)



Standard Features and Configurable Components (availability may vary by country)

Audio		1 Combo Audio Jack with CTIA and headset support (front)	1 Combo Audio Jack with CTIA and headset support (front)	1 Combo Audio Jack with CTIA and OMTP headset support (side)
Network Interface	1 RJ45 (rear)	1 RJ45 (rear)	1 RJ45 (rear)	1 RJ45 (rear)

1. Upgradeable to SuperSpeed USB 10Gbps signaling rate port if configured with additional digital video port via Flex Port 1 and/or Intel® vPro™

Rear Configurable Non-PCIe/PCI Slot User Accessible Ports Flexible Port 1, choice of one MT AiO DM <u>SFF</u> of the following: 400 480 PCI Type-A USB 2 Type-A SuperSpeed 2 Type-A USB 5Gbps signaling SuperSpeed rate port USB 5Gbps signaling rate port Type-C[®] USB 1 SuperSpeed USB 1 SuperSpeed USB 1 10Gbps signaling rate 10Gbps signaling rate SuperSpeed port w/ DisplayPort™ port w/ DisplayPort™ USB 10Gbps Alt Mode and power Alt Mode signaling intake via USB Type-C® rate port w/ DisplayPort™ Power Delivery up to 100W Alt Mode 1 DisplayPort[™] 1.4 <u>or</u> 1 DisplayPort[™] 1.4 <u>or</u> 1 DisplayPort[™] 1.4 <u>or</u> Video 1 DisplayPort[™] 1.4 or HDMI 2.0a <u>or</u> VGA HDMI 2.0a or VGA HDMI 2.0a or VGA HDMI 2.0a Serial (RS-232) **1**¹ 1 1 1 1. Sold separately or as an optional feature

(1) Flexible Port 2, choice of one of the following:	DM	<u>SFF</u>	<u>MT</u>	AiO
Type-A USB	2 Hi-Speed USB 480Mbps signaling rate port ¹			
Serial (RS-232)	1 ¹	1 ¹	1 ¹	

1. Must be configured at time of purchase

USB SPECIFICATION AND MARKETING NAME MAPPING TABLE

Marketing Name	Technical Terminology
Hi-Speed USB 480Mbps signaling rate	USB 2.0
SuperSpeed USB 5Gbps signaling rate	USB 3.2 Gen 1
SuperSpeed USB 10Gbps signaling rate	USB 3.2 Gen 2
SuperSpeed USB 20Gbps signaling rate	USB 3.2 Gen 2x2



SOFTWARE COMPONENTS AND APPLICATIONS WITH WINDOWS

Preinstalled Software

HP BIOSphere Gen6¹ HP Secure Erase² HP DriveLock & Automatic DriveLock³ BIOS Update via Network Absolute Persistence Module⁴ Pre-boot Authentication

Software

HP Desktop Support Utility HP JumpStarts HP Privacy Settings HP Setup Integrated OOBE HP Support Assistant⁵ HP Noise Cancellation Software Buy Office (sold separately) Xerox[®] DocuShare[®] (30 day free trial offer)⁶ HP Smart Support⁷

Manageability Features

HP Driver Packs⁸ HP System Software Manager (SSM) (download) HP BIOS Config Utility (BCU) (download) HP Cloud Recovery⁹ HP Client Catalog (download) HP Manageability Integration Kit for Microsoft System Center Configuration Management Gen4¹⁰ HP Image Assistant Gen5 Ivanti Management Suite (download)¹¹

Client Security Software

HP Client Security Manager Gen6¹² HP Power On Authentication Windows Defender¹³

Security Management

Trusted Platform Module TPM 2.0 Embedded Security Chip shipped with Windows 10. (Common Criteria EAL4+ Certified) Serial, USB enable/disable (via BIOS) Power-on password (via BIOS) Setup password (via BIOS) HP Sure Sense¹⁴ HP Sure Click¹⁵

1. HP BIOSphere Gen6 is available on select HP Pro and Elite PCs. Features may vary depending on the platform and configurations. 2. Secure Erase for the methods outlined in the National Institute of Standards and Technology Special Publication 800-88. "Clear" sanitation method. HP Secure Erase does not support platforms with Intel[®] Optane[™].

3. Storage DriveLock does not work with Self Encrypting or Optane based storage

4. Absolute agent is shipped turned off, and will be activated when customers activate a purchased subscription. Subscriptions can be purchased for terms ranging multiple years. Service is limited, check with Absolute for availability outside the U.S. The Absolute Recovery Guarantee is a limited warranty. Certain conditions apply. For full details visit: http://www.absolute.com/company/legal/agreements/computrace-agreement. Data Delete is an optional service provided by Absolute Software. If utilized, the Recovery Guarantee is null and void. In order to use the Data Delete service, customers must first sign a Pre-Authorization Agreement and either obtain a PIN or purchase one or more RSA SecurID tokens from Absolute Software.

5. HP Support Assistant requires Windows and Internet access.

6. Simply sign up and start using Xerox[®] DocuShare[®] Go. No credit card. No obligation. Data will become unavailable unless a subscription is entered before the end of the 30 day free trial period. See visit http://www.xerox.com/docusharego for details.



Standard Features and Configurable Components (availability may vary by country)

7. HP Smart Support is available to commercial customers through your HP Service Representative and HP Factory Configuration Services; or it can be downloaded at: http://www.hp.com/smart-support. HP Smart Support automatically collects the telemetry necessary upon initial boot of the product to deliver device-level configuration data and health insights.

8. HP Driver Packs not preinstalled, however available for download at http://www.hp.com/go/clientmanagement.

9. HP Cloud Recovery is available for HP Elite and Pro desktops and laptops PCs with Intel® or AMD processors and requires an open, wired network connection (DM/AiO). Note: You must back up important files, data, photos, videos, etc. before use to avoid loss of data. Detail please refer to: https://support.hp.com/us-en/document/c05115630.

10. HP Manageability Integration Kit can be downloaded from http://www8.hp.com/us/en/ads/clientmanagement/overview.html 11. Ivanti Management Suite subscription required.

12. HP Client Security Manager Gen6 requires Windows and is available on the select HP Elite and Pro PCs.

13. Windows Defender Opt In, Windows 10, and internet connection required for updates.

14. HP Sure Sense is available on select HP PCs and is not available with Windows10 Home.

15. HP Sure Click requires Windows 10 and supports Microsoft Internet Explorer, Google Chrome™, and Chromium™. Supported attachments include Microsoft Office (Word, Excel, PowerPoint) and PDF files in read only mode, when Microsoft Office or Adobe Acrobat are installed.



UNIT ENVIRONMENT AND OPERATING CONDITIONS

General Unit Operating Guidelines

- Keep the computer away from excessive moisture, direct moisture and the extremes of heat and cold, to ensure that unit is operated within the specified operating range.
- Leave a 10.2 cm (4 in) clearance on all vented sides of the computer to permit the required airflow.
- Never restrict airflow into the computer by blocking any vents or air intakes.
- Do not stack computers on top of each other or place computers so near each other that they are subject to each other's re-circulated or preheated air.
- Occasionally clean the air vents on the front, back, and any other vented side of the computer. Lint, dust and other foreign matter can block the vents and limit the airflow.
- If the computer is to be operated within a separate enclosure, intake and exhaust ventilation must be provided on the enclosure, and the same operating guidelines listed above will still apply.

Temperature Range	Operating: 5° to 35° C ¹ Non-Operating for AiO: -20° to 60° C ¹ Non-Operating for MT/SFF/DM: -30° to 60° C ¹
Relative Humidity	Operating: 5% to 90% (non-condensing at ambient) Non-operating: 5% to 90% (non-condensing at ambient)
Maximum Altitude (unpressurized)	Operating: 5000m Non-operating: 50000ft (15240 m)

1. Operating temperature is de-rated 1.0 deg C per 300 m (1000 ft) to 3000 m (10,000 ft) above sea level, no direct sustained sunlight. Maximum rate of change is 10 deg C/Hr. The upper limit may be limited by the type and number of options installed.

ENVIRONMENTAL & INDUSTRY

HP ProDesk 400 G6 Desktop Mini PC

Eco-Label Certifications & declarations	This product has received or is in the process of being certified to the following approvals and may be labeled with one or more of these marks: • IT ECO declaration • US ENERGY STAR® certified • EPEAT® 2019 registered where applicable. EPEAT® registration varies by country. See http://www.epeat.net for registration status in your country*. Search keyword generator on HP's 3rd party option store for solar generator accessories at http://www.hp.com/go/options. • TCO Certified 8.0 *Based on US EPEAT® registration according to IEEE 1680.1-2018 EPEAT®. Status varies by country. Visit http://www.epeat.net for more information.			
System Configuration	The configuration used for the Ener Desktop model is based on a Typica		d Noise Emissions data for the	
Energy Consumption (in accordance with US ENERGY STAR® test method)	115VAC, 60Hz	230VAC, 50Hz	100VAC, 60Hz	
Normal Operation (Short idle)	4.52 W	4.55 W	4.49 W	
Normal Operation (Long idle)	3.85 W	3.86 W	3.84 W	
Sleep	0.62 W	0.67 W	0.60 W	
Off	0.55 W	0.55 W	0.55 W	
Heat Dissipation*	disk drive, a high efficiency power supp 115VAC, 60Hz		a typically configured PC featuring a hard erating system. 100VAC, 50Hz	
Normal Operation (Short idle)	15 BTU/hr	16 BTU/hr	15 BTU/hr	
Normal Operation (Long idle)	13 BTU/hr	13 BTU/hr	13 BTU/hr	
Sleep	2 BTU/hr	2 BTU/hr	2 BTU/hr	
Off	2 BTU/hr	2 BTU/hr	2 BTU/hr	
	NOTE: Heat dissipation is calculated ba hour.	sed on the measured watts, assu	uming the service level is attained for one	
Declared Noise Emissions (in accordance with ISO 7779 and ISO 9296)	Sound Power (LwAd, bels)Sound Pressure (LpAm, decibels)			
Typically Configured – Idle	2.9		19	
Fixed Disk – Random writes	3.2		21.4	
Longevity and Upgrading	This product can be upgraded, possibly extending its useful life by several years. Upgradeable features and/or components contained in the product may include: • 2 SODIMM memory slots • Interchangeable M.2 PCIe NVME SSD & 2.5" SATA HDD			



	Spare parts are available throughout the warranty period and or for up to "5" years after the end of production.				
Batteries	This battery	This battery(s) in this product comply with EU Directive 2006/66/EC			
	Mercury grea Cadmium gre	Batteries used in the product do not contain: Mercury greater than 1ppm by weight Cadmium greater than 20ppm by weight Battery size: CR2032 (coin cell)			
	Battery type				
Additional Information	 This produce 2011/65/EC. This HP produce Directive – 2 This produce This produce Plastics pare This produce 10% ITE-derion This produce 	 This product is in compliance with the Restrictions of Hazardous Substances (RoHS) directive - 2011/65/EC. This HP product is designed to comply with the Waste Electrical and Electronic Equipment (WEEE) Directive – 2002/96/EC. This product is in compliance with California Proposition 65 (State of California; Safe Drinking Water and Toxic Enforcement Act of 1986). Plastics parts weighing over 25 grams used in the product are marked per IS011469 and IS01043. This product contains a minimum of 35% post-consumer recycled (PCR) plastic (by wt.); including 10% ITE-derived post-consumer recycled plastic.* This product is 95.1% recycle-able when properly disposed of at end of life. 			
		stic content percentage is based on the definition set in t			
Packaging Materials	External:	PAPER/Paper	562g		
(vary by country)	Internal:	PAPER/Molded Pulp	79g		
Material Usage	the HP Generi http://www. • Asbestos • Certain Azo • Certain Bro • Cadmium • Chlorinated • Chlorinated • Chlorinated • Halogenate • Lead carbo • Lead and Lo • Mercuric Ox • Nickel – fin carried by th • Ozone Depl • Polybromir • Polybromir • Polybromir • Polybromir • Polychlorin • Polyvinyl C	 Certain Azo Colorants Certain Brominated Flame Retardants – may not be used as flame retardants in plastics 			



Packaging Usage	
Packagilig Usage	HP follows these guidelines to decrease the environmental impact of product packaging:
	• Eliminate the use of heavy metals such as lead, chromium, mercury and cadmium in packaging materials.
	 Eliminate the use of ozone-depleting substances (ODS) in packaging materials.
	 Design packaging materials for ease of disassembly.
	 Maximize the use of post-consumer recycled content materials in packaging materials.
	 Use readily recyclable packaging materials such as paper and corrugated materials.
	 Reduce size and weight of packages to improve transportation fuel efficiency. Plastic packaging materials are marked according to ISO 11469 and DIN 6120 standards.
End-of-life Management and Recycling	HP Inc. offers end-of-life HP product return and recycling programs in many geographic areas. To recycle your product, please go to: http://www.hp.com/go/reuse-recycle or contact your nearest HP sales office. Products returned to HP will be recycled, recovered or disposed of in a responsible manner.
	The EU WEEE directive (2002/95/EC) requires manufacturers to provide treatment information for each product type for use by treatment facilities. This information (product disassembly instructions) is posted on the Hewlett Packard web site at: http://www.hp.com/go/recyclers. These instructions may be used by recyclers and other WEEE treatment facilities as well as HP OEM customers who integrate and re-sell HP equipment. Global Citizenship Report
	http://www.hp.com/hpinfo/globalcitizenship/gcreport/index.html
	Eco-label certifications
	http://www8.hp.com/us/en/hp-information/environment/ecolabels.html ISO 14001 certificates:
	http://www.hp.com/hpinfo/globalcitizenship/environment/pdf/PC_GBU_Product_Design_ISO_14K_ Certificate.pdf
	and
	http://www.hp.com/hpinfo/globalcitizenship/environment/pdf/cert.pdf



HP ProDesk 400 G7 Small Form Factor PC

	This product has received or is in t		following approvals and may be	
& declarations	labeled with one or more of these marks: • IT ECO declaration			
	US ENERGY STAR [®] certified EPEAT [®] 2019 registered where a	nnlicable EDEAT® registration vari	os hu countru. Soo	
	http://www.epeat.net for registration			
	party option store for solar genera • TCO Certified 8.0 ²			
	1. Based on US EPEAT® registration according to IEEE 1680.1-2018 EPEAT®. Status varies by country. Visit http://www.epeat.net for more information 2. A USB-C adapter is required to be compliant with TCO 8.0			
System Configuration	The configuration used for the Ene Desktop model is based on a Typic		ise Emissions data for the	
Energy Consumption (in accordance with US ENERGY STAR® test method)	115VAC, 60Hz	230VAC, 50Hz	100VAC, 60Hz	
Normal Operation (Short idle)	4.6735 W	4.7122 W	4.68 W	
Normal Operation (Long idle)	4.265 W	4.307 W	4.27 W	
Sleep	0.85 W	0.859 W	0.84 W	
Off	0.71 W	0.71 W	0.71 W	
Heat Dissipation*	STAR® certified configurations, then e disk drive, a high efficiency power sup			
Normal Operation		-		
	15.936 BTU/hr 16.069 BTU/hr 15.959 B		15 959 RTH/hr	
(Short idle)			15.555 010/11	
Normal Operation (Long idle)	14.544 BTU/hr	14.687 BTU/hr	14.561 BTU/hr	
Normal Operation (Long idle) Sleep	2.899 BTU/hr	2.929 BTU/hr	14.561 BTU/hr 2.864 BTU/hr	
Normal Operation (Long idle)	-	2.929 BTU/hr 2.421BTU/hr	14.561 BTU/hr 2.864 BTU/hr 2.421BTU/hr	
Normal Operation (Long idle) Sleep	2.899 BTU/hr 2.421 BTU/hr NOTE: Heat dissipation is calculated by	2.929 BTU/hr 2.421BTU/hr	14.561 BTU/hr 2.864 BTU/hr 2.421BTU/hr	
Normal Operation (Long idle) Sleep Off Declared Noise Emissions (in accordance with ISO 7779 and ISO 9296) Typically Configured – Idle	2.899 BTU/hr 2.421 BTU/hr NOTE: Heat dissipation is calculated by hour. Sound Power	2.929 BTU/hr 2.421BTU/hr	14.561 BTU/hr 2.864 BTU/hr 2.421BTU/hr the service level is attained for one Sound Pressure	
Normal Operation (Long idle) Sleep Off Declared Noise Emissions (in accordance with ISO 7779 and ISO 9296) Typically Configured –	2.899 BTU/hr 2.421 BTU/hr NOTE: Heat dissipation is calculated by hour. Sound Power (LwAd, bels)	2.929 BTU/hr 2.421BTU/hr	14.561 BTU/hr 2.864 BTU/hr 2.421BTU/hr 9 the service level is attained for one Sound Pressure (L _{pAm} , decibels)	



	Spare parts a production.				
Batteries	This battery	This battery(s) in this product comply with EU Directive 2006/66/EC			
	Batteries used in the product do not contain: Mercury greater than 1ppm by weight Cadmium greater than 20ppm by weight				
	-	CR2032 (coin cell)			
Additional Information	This produce 2011/65/EC. This HP pro Directive – 2	 Battery type: Lithium This product is in compliance with the Restrictions of Hazardous Substances (RoHS) directive - 2011/65/EC. This HP product is designed to comply with the Waste Electrical and Electronic Equipment (WEEE) Directive – 2002/96/EC. 			
	and Toxic En • Plastics par • This produce 10% ITE-der • This produce	 This product is in compliance with California Proposition 65 (State of California; Safe Drinking Water and Toxic Enforcement Act of 1986). Plastics parts weighing over 25 grams used in the product are marked per ISO11469 and ISO1043. This product contains a minimum of 35% post-consumer recycled (PCR) plastic (by wt.); including 10% ITE-derived post-consumer recycled plastic.* This product is 95.1% recycle-able when properly disposed of at end of life. *Recycled plastic content percentage is based on the definition set in the IEEE 1680.1-2018 standard. 			
Packaging Materials	External:	PAPER/Corrugated	1019g		
(vary by country)	Internal:	PAPER/Confugated PAPER/Molded pulp	414g		
(vary by country)	internat.				
Material Usage	the HP Gener http://www. • Asbestos • Certain Azo • Certain Bro • Cadmium • Chlorinated • Chlorinated • Halogenate • Lead carbo • Lead and Lu • Mercuric Os • Nickel – fin carried by th • Ozone Dep • Polybromir • Polybromir • Polybromir • Polybromir • Polybromir • Polychlorin • Polyvinyl C	 Certain Azo Colorants Certain Brominated Flame Retardants – may not be used as flame retardants in plastics 			



Packaging Usage	HP follows these guidelines to decrease the environmental impact of product packaging:
	• Eliminate the use of heavy metals such as lead, chromium, mercury and cadmium in packaging materials.
	 Eliminate the use of ozone-depleting substances (ODS) in packaging materials.
	 Design packaging materials for ease of disassembly.
	 Maximize the use of post-consumer recycled content materials in packaging materials.
	 Use readily recyclable packaging materials such as paper and corrugated materials.
	 Reduce size and weight of packages to improve transportation fuel efficiency. Plastic packaging materials are marked according to ISO 11469 and DIN 6120 standards.
End-of-life Management and Recycling	HP Inc. offers end-of-life HP product return and recycling programs in many geographic areas. To recycle your product, please go to: http://www.hp.com/go/reuse-recycle or contact your nearest HP sales office. Products returned to HP will be recycled, recovered or disposed of in a responsible manner.
	The EU WEEE directive (2002/95/EC) requires manufacturers to provide treatment information for each product type for use by treatment facilities. This information (product disassembly instructions) is posted on the Hewlett Packard web site at: http://www.hp.com/go/recyclers. These instructions may be used by recyclers and other WEEE treatment facilities as well as HP OEM customers who integrate and re-sell HP equipment.
HP Inc. Corporate	For more information about HP's commitment to the environment:
Environmental	
Information	Global Citizenship Report
	http://www.hp.com/hpinfo/globalcitizenship/gcreport/index.html Eco-label certifications
	http://www8.hp.com/us/en/hp-information/environment/ecolabels.html
	ISO 14001 certificates:
	http://www.hp.com/hpinfo/globalcitizenship/environment/pdf/PC_GBU_Product_Design_ISO_14K_ Certificate.pdf
	and
	http://www.hp.com/hpinfo/globalcitizenship/environment/pdf/cert.pdf

HP ProDesk 400 G7 Microtower Series

Eco-Label Certifications & declarations System Configuration	labeled with one or more of these r • IT ECO declaration • US ENERGY STAR® certified	narks: ted States. See http://ww erator on HP's 3rd party o /go/options. rding to IEEE 1680.1-2018 El ation.	PEAT®. Status varies by country. Visit	
Energy Consumption (in accordance with US ENERGY STAR® test method)	Desktop model is based on a Typica 115VAC, 60Hz	ally Configured Desktop. 230VAC, 50Hz	100VAC, 60Hz	
Normal Operation (Short idle)	11.81 W	12.1 W	11.77 W	
Normal Operation (Long idle)	10.66 W	10.79 W	10.48 W	
Sleep	0.69 W	0.68 W	0.68 W	
Off	0.88 W	0.86 W	0.86 W	
Heat Dissipation*	disk drive, a high efficiency power supp 115VAC, 60Hz		for a typically configured PC featuring a hard [®] operating system. 100VAC, 60Hz	
Normal Operation (Short idle)	40.27 BTU/hr	41.26 BTU/hr	40.14 BTU/hr	
Normal Operation (Long idle)	36.35BTU/hr	36.8 BTU/hr	35.74 BTU/hr	
Sleep	2.35 BTU/hr	2.32 BTU/hr	2.31 BTU/hr	
Off	3.00 BTU/hr	2.95 BTU/hr	2.93 BTU/hr	
	NOTE: Heat dissipation is calculated based on the measured watts, assuming the service level is attained for hour.			
Declared Noise Emissions (in accordance with ISO 7779 and ISO 9296)	Sound Power Sound Pressure (L _{wAd} , bels) (L _{pAm} , decibels)			
Typically Configured – Idle	3.24		22.5	
Fixed Disk – Random writes	3.32		23.4	
Longevity and Upgrading	This product can be upgraded, possibly extending its useful life by several years. Upgradeable features and/or components contained in the product may include: • 2 DIMM memory slots • Interchangeable M.2 PCIe NVME SSD & 2.5"/3.5" SATA HDD			



	Spare parts are available throughout the warranty period and or for up to "5" years after the end of production.			
Batteries	ries This battery(s) in this product comply with EU Directive 2006/66/EC			
	Batteries used in the product do not contain:			
		ter than 1ppm by weight		
		ater than 20ppm by weight		
	Caumum greater than 20ppm by weight			
		CR2032 (coin cell)		
	Battery type: Lithium • This product is in compliance with the Restrictions of Hazardous Substances (RoHS)			
Additional Information	• This product 2011/65/EC.	t is in compliance with the Restrictions of Hazardous	Substances (RoHS) directive -	
		duct is designed to comply with the Waste Electrical a	and Electronic Equipment (WEEE)	
	Directive – 20		and Electronic Equipment (WEEE)	
		t is in compliance with California Proposition 65 (Stat	e of California: Safe Drinking Water	
		forcement Act of 1986).	e or canornia, sare srinking water	
		t is in compliance with the IEEE 1680.1 (EPEAT) stand	lard at the <gold> level, see</gold>	
	www.epeat.r	•		
	 Plastics par 	ts weighing over 25 grams used in the product are ma	arked per ISO11469 and ISO1043.	
	• This product contains 44.4% post-consumer recycled plastic (by wt.)			
	 This produce 	t is 95.0% recycle-able when properly disposed of at	end of life.	
Packaging Materials	External:	PAPER/Corrugated	1110 g	
(vary by country)		PAPER/Molded Pulp	620 g	
	Internal:	PLASTIC/Polyethylene low density - LDPE	32 g	
Material Usage	This product does not contain any of the following substances in excess of regulatory limits (refer to			
	the HP General Specification for the Environment at			
	http://www.hp.com/hpinfo/globalcitizenship/environment/pdf/gse.pdf):			
	• Asbestos			
	Certain Azo Colorants			
	• Certain Brominated Flame Retardants – may not be used as flame retardants in plastics			
	Cadmium Chloringtod Undressrehens			
	Chlorinated Hydrocarbons Chlorinated Paraffing			
	Chlorinated Paraffins Formaldebyde			
	Formaldehyde Halogenated Diphenyl Methanes			
	Lead carbonates and sulfates			
	Lead and Lead compounds			
	Mercuric Oxide Batteries			
	 Nickel – finishes must not be used on the external surface designed to be frequently handled or 			
	carried by the user.			
	Ozone Depleting Substances			
	Polybrominated Biphenyls (PBBs)			
	Polybrominated Biphenyl Ethers (PBBEs)			
	Polybrominated Biphenyl Oxides (PBBOs)			
	Polychlorinated Biphenyl (PCB)			
	Polychlorinated Terphenyls (PCT)			
	• Polyvinyl Chloride (PVC) – except for wires and cables, and certain retail packaging has been			
	voluntarily removed from most applications.			
	Radioactive Substances Tributul Tin (TDT) Tributul Tin Ouida (TDTO)			
	• Tributyl Tin (TBT), Triphenyl Tin (TPT), Tributyl Tin Oxide (TBTO)			



Packaging Usage	HP follows these guidelines to decrease the environmental impact of product packaging:
	• Eliminate the use of heavy metals such as lead, chromium, mercury and cadmium in packaging materials.
	• Eliminate the use of ozone-depleting substances (ODS) in packaging materials.
	 Design packaging materials for ease of disassembly.
	• Maximize the use of post-consumer recycled content materials in packaging materials.
	 Use readily recyclable packaging materials such as paper and corrugated materials.
	 Reduce size and weight of packages to improve transportation fuel efficiency. Plastic packaging materials are marked according to ISO 11469 and DIN 6120 standards.
End-of-life Management and Recycling	HP Inc. offers end-of-life HP product return and recycling programs in many geographic areas. To recycle your product, please go to: http://www.hp.com/go/reuse-recycle or contact your nearest HP sales office. Products returned to HP will be recycled, recovered or disposed of in a responsible manner.
	The EU WEEE directive (2002/95/EC) requires manufacturers to provide treatment information for each product type for use by treatment facilities. This information (product disassembly instructions) is posted on the Hewlett Packard web site at: http://www.hp.com/go/recyclers. These instructions may be used by recyclers and other WEEE treatment facilities as well as HP OEM customers who integrate and re-sell HP equipment.
HP Inc. Corporate Environmental	For more information about HP's commitment to the environment:
Information	Global Citizenship Report
	http://www.hp.com/hpinfo/globalcitizenship/gcreport/index.html
	Eco-label certifications
	http://www8.hp.com/us/en/hp-information/environment/ecolabels.html ISO 14001 certificates:
	http://www.hp.com/hpinfo/globalcitizenship/environment/pdf/PC_GBU_Product_Design_ISO_14K_ Certificate.pdf
	and
	http://www.hp.com/hpinfo/globalcitizenship/environment/pdf/cert.pdf

HP ProDesk 480 G7 PCI Microtower PC

	Microtower PC This product has received or is in the process of being certified to the following approvals and may be labeled with one or more of these marks: IT ECO declaration US ENERGY STAR® certified EPEAT® Gold registered in the United States. See http://www.epeat.net for registration status in your country*. Search keyword generator on HP's 3rd party option store for solar generator accessories at http://www.epeat.net for registration status in your country*. Search keyword generator on HP's 3rd party option store for solar generator accessories at http://www.epeat.net for solar generator accessories at http://www.hp.com/go/options . * TCO Certified 8.0 * Based on US EPEAT® registration according to IEEE 1680.1-2018 EPEAT®. Status varies by country. Visit http://www.epeat.net for more information.		
System Configuration	The configuration used for the Energy Consumption and Declared Noise Emissions data for the Desktop model is based on a Typically Configured Desktop.		
Energy Consumption (in accordance with US ENERGY STAR® test method)	115VAC, 60Hz	230VAC, 50Hz	100VAC, 60Hz
Normal Operation (Short idle)	14.43 W	14.52 W	14.28 W
Normal Operation (Long idle)	12.22 W	12.36 W	12.17 W
Sleep	0.99 W	0.98 W	0.98 W
Off	0.88 W	0.8 W	0.88 W
	STAR [®] certified configurations then e	nergy efficiency data listed is for a type	pically configured PC featuring a hard
Heat Dissipation*	disk drive, a high efficiency power sup		pically configured PC featuring a hard ting system. 100VAC, 60Hz
Normal Operation (Short idle)	disk drive, a high efficiency power sup	ply, and a Microsoft Windows® operat	ting system.
Normal Operation (Short idle) Normal Operation (Long idle)	disk drive, a high efficiency power sup 115VAC, 60Hz 49.21 BTU/hr 41.66BTU/hr	230VAC, 50Hz 49.50 BTU/hr 42.16 BTU/hr	ting system. 100VAC, 60Hz 48.70BTU/hr 41.48BTU/hr
Normal Operation (Short idle) Normal Operation (Long idle) Sleep	disk drive, a high efficiency power sup 115VAC, 60Hz 49.21 BTU/hr 41.66BTU/hr 3.37 BTU/hr	230VAC, 50Hz 49.50 BTU/hr 42.16 BTU/hr 3.35 BTU/hr	ting system. 100VAC, 60Hz 48.70BTU/hr 41.48BTU/hr 3.33 BTU/hr
Normal Operation (Short idle) Normal Operation (Long idle)	disk drive, a high efficiency power sup 115VAC, 60Hz 49.21 BTU/hr 41.66BTU/hr	230VAC, 50Hz 49.50 BTU/hr 42.16 BTU/hr	ting system. 100VAC, 60Hz 48.70BTU/hr 41.48BTU/hr
Normal Operation (Short idle) Normal Operation (Long idle) Sleep Off	disk drive, a high efficiency power sup 115VAC, 60Hz 49.21 BTU/hr 41.66BTU/hr 3.37 BTU/hr	230VAC, 50Hz 49.50 BTU/hr 42.16 BTU/hr 3.35 BTU/hr 2.74 BTU/hr	ting system. 100VAC, 60Hz 48.70BTU/hr 41.48BTU/hr 3.33 BTU/hr 3.0 BTU/hr
Normal Operation (Short idle) Normal Operation (Long idle) Sleep	disk drive, a high efficiency power sup 115VAC, 60Hz 49.21 BTU/hr 41.66BTU/hr 3.37 BTU/hr 3.0 BTU/hr NOTE: Heat dissipation is calculated b	230VAC, 50Hz 49.50 BTU/hr 42.16 BTU/hr 3.35 BTU/hr 2.74 BTU/hr	ting system. 100VAC, 60Hz 48.70BTU/hr 41.48BTU/hr 3.33 BTU/hr 3.0 BTU/hr
Normal Operation (Short idle) Normal Operation (Long idle) Sleep Off Declared Noise Emissions (in accordance with ISO 7779 and ISO 9296) Typically Configured – Idle	disk drive, a high efficiency power sup 115VAC, 60Hz 49.21 BTU/hr 41.66BTU/hr 3.37 BTU/hr 3.0 BTU/hr NOTE: Heat dissipation is calculated b hour. Sound Power	230VAC, 50Hz 49.50 BTU/hr 42.16 BTU/hr 3.35 BTU/hr 2.74 BTU/hr	100VAC, 60Hz 48.70BTU/hr 41.48BTU/hr 3.33 BTU/hr 3.0 BTU/hr ng the service level is attained for one Sound Pressure
Normal Operation (Short idle) Normal Operation (Long idle) Sleep Off Declared Noise Emissions (in accordance with ISO 7779 and ISO 9296) Typically Configured –	disk drive, a high efficiency power sup 115VAC, 60Hz 49.21 BTU/hr 41.66BTU/hr 3.37 BTU/hr 3.0 BTU/hr NOTE: Heat dissipation is calculated b hour. Sound Power (L _{WAd} , bels)	230VAC, 50Hz 49.50 BTU/hr 42.16 BTU/hr 3.35 BTU/hr 2.74 BTU/hr ased on the measured watts, assumir	100VAC, 60Hz 48.70BTU/hr 41.48BTU/hr 3.33 BTU/hr 3.0 BTU/hr ng the service level is attained for one Sound Pressure (LpAm, decibels) 22.5 23.4



ubstances (RoHS) directive - d Electronic Equipment (WEEE) of California; Safe Drinking Water rd at the <gold> level, see ked per ISO11469 and ISO1043. t.) nd of life. 1110 g</gold>	
d Electronic Equipment (WEEE) of California; Safe Drinking Water rd at the <gold> level, see ked per ISO11469 and ISO1043. t.) nd of life. 1110 g</gold>	
d Electronic Equipment (WEEE) of California; Safe Drinking Water rd at the <gold> level, see ked per ISO11469 and ISO1043. t.) nd of life. 1110 g</gold>	
d Electronic Equipment (WEEE) of California; Safe Drinking Water rd at the <gold> level, see ked per ISO11469 and ISO1043. t.) nd of life. 1110 g</gold>	
d Electronic Equipment (WEEE) of California; Safe Drinking Water rd at the <gold> level, see ked per ISO11469 and ISO1043. t.) nd of life. 1110 g</gold>	
d Electronic Equipment (WEEE) of California; Safe Drinking Water rd at the <gold> level, see ked per ISO11469 and ISO1043. t.) nd of life. 1110 g</gold>	
of California; Safe Drinking Water rd at the <gold> level, see ked per ISO11469 and ISO1043. t.) nd of life. 1110 g</gold>	
rd at the <gold> level, see ked per ISO11469 and ISO1043. t.) nd of life. 1110 g</gold>	
ked per ISO11469 and ISO1043. t.) nd of life. 1110 g	
t.) nd of life. 1110 g	
1110 g	
32 g	
PAPER/Molded Pulp 620 g Internal: PLASTIC/Polyethylene low density - LDPE 32 g This product does not contain any of the following substances in excess of regulatory limits (refer to the HP General Specification for the Environment at http://www.hp.com/hpinfo/globalcitizenship/environment/pdf/gse.pdf): 32 g • Asbestos • Certain Azo Colorants • Certain Azo Colorants • Certain Brominated Flame Retardants – may not be used as flame retardants in plastics • Cadmium • Chlorinated Hydrocarbons • Chlorinated Paraffins • Formaldehyde • Halogenated Diphenyl Methanes • Lead carbonates and sulfates • Lead and Lead compounds • Mercuric Oxide Batteries • Nickel – finishes must not be used on the external surface designed to be frequently handled or carried by the user. • Ozone Depleting Substances • Polybrominated Biphenyls (PBBs) • Polybrominated Biphenyl Chres (PBBes) • Polybrominated Biphenyl (PCB) • Polychlorinated Biphenyl (PCB) • Polychlorinated Terphenyls (PCT) • Polyvinyl Chloride (PVC) – except for wires and cables, and certain retail packaging has been	
 Halogenated Diphenyl Methanes Lead carbonates and sulfates Lead and Lead compounds Mercuric Oxide Batteries Nickel – finishes must not be used on the external surface designed to be frequent carried by the user. Ozone Depleting Substances Polybrominated Biphenyls (PBBs) Polybrominated Biphenyl Ethers (PBBEs) Polybrominated Biphenyl Oxides (PBBOs) Polychlorinated Biphenyl (PCB) Polychlorinated Terphenyls (PCT) 	

Packaging Usage	HP follows these guidelines to decrease the environmental impact of product packaging:
	• Eliminate the use of heavy metals such as lead, chromium, mercury and cadmium in packaging materials.
	• Eliminate the use of ozone-depleting substances (ODS) in packaging materials.
	 Design packaging materials for ease of disassembly.
	• Maximize the use of post-consumer recycled content materials in packaging materials.
	 Use readily recyclable packaging materials such as paper and corrugated materials.
	 Reduce size and weight of packages to improve transportation fuel efficiency. Plastic packaging materials are marked according to ISO 11469 and DIN 6120 standards.
End-of-life Management and Recycling	HP Inc. offers end-of-life HP product return and recycling programs in many geographic areas. To recycle your product, please go to: http://www.hp.com/go/reuse-recycle or contact your nearest HP sales office. Products returned to HP will be recycled, recovered or disposed of in a responsible manner.
	The EU WEEE directive (2002/95/EC) requires manufacturers to provide treatment information for each product type for use by treatment facilities. This information (product disassembly instructions) is posted on the Hewlett Packard web site at: http://www.hp.com/go/recyclers. These instructions may be used by recyclers and other WEEE treatment facilities as well as HP OEM customers who integrate and re-sell HP equipment.
HP Inc. Corporate Environmental	For more information about HP's commitment to the environment:
Information	Global Citizenship Report
	http://www.hp.com/hpinfo/globalcitizenship/gcreport/index.html
	Eco-label certifications
	http://www8.hp.com/us/en/hp-information/environment/ecolabels.html ISO 14001 certificates:
	http://www.hp.com/hpinfo/globalcitizenship/environment/pdf/PC_GBU_Product_Design_ISO_14K_ Certificate.pdf
	and
	http://www.hp.com/hpinfo/globalcitizenship/environment/pdf/cert.pdf

HP ProOne 400 G6 24 All-in-One PC

	This product has received or is in the process of being certified to the following approvals and may labeled with one or more of these marks: • IT ECO declaration • US ENERGY STAR® certified • EPEAT® 2019 registered where applicable. EPEAT® registration varies by country. See http://www.epeat.net for registration status in your country*. Search keyword generator on HP's 3 party option store for solar generator accessories at http://www.hp.com/go/options. • TCO Certified *Based on US EPEAT® registration according to IEEE 1680.1-2018 EPEAT®. Status varies by country. Visit http://www.epeat.net for more information.		
System Configuration	The configuration used for the Energy Consumption and Declared Noise Emissions data for the Desktop model is based on a "Typically Configured Desktop".		
Energy Consumption (in accordance with US ENERGY STAR® test method)	115VAC, 60Hz		
Normal Operation (Short idle)	17.85 W	19.04 W	17.25 W
Normal Operation (Long idle)	5.63 W	6.47 W	4.51 W
Sleep	0.92 W	1.00 W	0.85 W
Off	0.73 W	0.74 W	0.64 W
	Protection Agency (EPA) ENERGY STAR	® specifications for computers. If a more specification of the specif	odel family does not offer ENERGY
Heat Dissipation*	Protection Agency (EPA) ENERGY STAR STAR® certified configurations, then er disk drive, a high efficiency power supp 115VAC, 60Hz	nergy efficiency data listed is for a typ	ically configured PC featuring a hard
Normal Operation (Short idle)	STAR [®] certified configurations, then er disk drive, a high efficiency power supp	nergy efficiency data listed is for a typ oly, and a Microsoft Windows® operati	ically configured PC featuring a hard ing system.
Normal Operation	STAR [®] certified configurations, then er disk drive, a high efficiency power supp 115VAC, 60Hz	nergy efficiency data listed is for a typ oly, and a Microsoft Windows® operati 230VAC, 50Hz	ically configured PC featuring a hard ing system. 100VAC, 60Hz
Normal Operation (Short idle) Normal Operation (Long idle) Sleep	STAR® certified configurations, then er disk drive, a high efficiency power supp 115VAC, 60Hz 60.8685 BTU/hr	hergy efficiency data listed is for a typ oly, and a Microsoft Windows® operati 230VAC, 50Hz 64.9264 BTU/hr	ically configured PC featuring a hard ing system. 100VAC, 60Hz 58.8225 BTU/hr 15.3791BTU/hr 2.8985 BTU/hr
Normal Operation (Short idle) Normal Operation (Long idle)	STAR® certified configurations, then er disk drive, a high efficiency power supp 115VAC, 60Hz 60.8685 BTU/hr 19.1983 BTU/hr	hergy efficiency data listed is for a typ oly, and a Microsoft Windows® operati 230VAC, 50Hz 64.9264 BTU/hr 22.0627 BTU/hr	ically configured PC featuring a hard ing system. 100VAC, 60Hz 58.8225 BTU/hr 15.3791BTU/hr
Normal Operation (Short idle) Normal Operation (Long idle) Sleep Off Declared Noise	STAR® certified configurations, then er disk drive, a high efficiency power supp 115VAC, 60Hz 60.8685 BTU/hr 19.1983 BTU/hr 3.1372 BTU/hr 2.4893 BTU/hr NOTE: Heat dissipation is calculated ba hour.	hergy efficiency data listed is for a typ oly, and a Microsoft Windows® operati 230VAC, 50Hz 64.9264 BTU/hr 22.0627 BTU/hr 3.41 BTU/hr 2.5234 BTU/hr	ically configured PC featuring a hard ing system. 100VAC, 60Hz 58.8225 BTU/hr 15.3791BTU/hr 2.8985 BTU/hr 2.1824 BTU/hr g the service level is attained for one
Normal Operation (Short idle) Normal Operation (Long idle) Sleep Off	STAR® certified configurations, then er disk drive, a high efficiency power supp 115VAC, 60Hz 60.8685 BTU/hr 19.1983 BTU/hr 3.1372 BTU/hr 2.4893 BTU/hr NOTE: Heat dissipation is calculated backs	hergy efficiency data listed is for a typ oly, and a Microsoft Windows® operati 230VAC, 50Hz 64.9264 BTU/hr 22.0627 BTU/hr 3.41 BTU/hr 2.5234 BTU/hr	ically configured PC featuring a hard ing system. 100VAC, 60Hz 58.8225 BTU/hr 15.3791BTU/hr 2.8985 BTU/hr 2.1824 BTU/hr
Normal Operation (Short idle) Normal Operation (Long idle) Sleep Off Declared Noise Emissions (in accordance with	STAR® certified configurations, then er disk drive, a high efficiency power supp 115VAC, 60Hz 60.8685 BTU/hr 19.1983 BTU/hr 3.1372 BTU/hr 2.4893 BTU/hr NOTE: Heat dissipation is calculated ba hour. Sound Power	hergy efficiency data listed is for a typ oly, and a Microsoft Windows® operati 230VAC, 50Hz 64.9264 BTU/hr 22.0627 BTU/hr 3.41 BTU/hr 2.5234 BTU/hr	ically configured PC featuring a hard ing system. 100VAC, 60Hz 58.8225 BTU/hr 15.3791BTU/hr 2.8985 BTU/hr 2.1824 BTU/hr g the service level is attained for one Sound Pressure
Normal Operation (Short idle) Normal Operation (Long idle) Sleep Off Declared Noise Emissions (in accordance with ISO 7779 and ISO 9296) Typically Configured –	STAR® certified configurations, then er disk drive, a high efficiency power supp 115VAC, 60Hz 60.8685 BTU/hr 19.1983 BTU/hr 3.1372 BTU/hr 2.4893 BTU/hr NOTE: Heat dissipation is calculated ba hour. Sound Power (LwAd, bels)	hergy efficiency data listed is for a typ oly, and a Microsoft Windows® operati 230VAC, 50Hz 64.9264 BTU/hr 22.0627 BTU/hr 3.41 BTU/hr 2.5234 BTU/hr	ing system. 100VAC, 60Hz 58.8225 BTU/hr 15.3791BTU/hr 2.8985 BTU/hr 2.1824 BTU/hr g the service level is attained for one Sound Pressure (LpAm, decibels)



Batteries	This battery(s) in this product comply with EU Directive 2006/66/EC			
	Batteries used in the product do not contain:			
		ter than 1ppm by weight		
	Cadmium gre	eater than 20ppm by weight		
		CR2032 (coin cell)		
	Battery type: Lithium			
Additional Information	• This product 2011/65/EC.	t is in compliance with the Restrictions of Hazardou	s Substances (RoHS) directive -	
	• This HP pro Directive – 20	duct is designed to comply with the Waste Electrical D02/96/EC.	l and Electronic Equipment (WEEE)	
	• This produc	t is in compliance with California Proposition 65 (Sta forcement Act of 1986).	ate of California; Safe Drinking Water	
		ts weighing over 25 grams used in the product are r	narked per ISO11469 and ISO1043.	
		t contains a minimum of 50% post-consumer recycl		
		ved post-consumer recycled plastic.*		
	 This produce 	t is 95.1% recycle-able when properly disposed of a	it end of life.	
	*Recycled plas	tic content percentage is based on the definition set in th	e IEEE 1680.1-2018 standard.	
Packaging Materials	External:	PAPER/Corrugated	1605 g	
(vary by country)	Internal:	PLASTIC/Polyethylene Expanded - EPE	683 g	
(vary by country)	incernat.	PLASTIC/Polyethylene low density - LDPE	42 q	
Material Usage	This product does not contain any of the following substances in excess of regulatory limits (refer to			
Hatellat Usage	the HP General Specification for the Environment at			
	http://www.hp.com/hpinfo/globalcitizenship/environment/pdf/gse.pdf):			
	• Asbestos			
	ASDESTOS Certain Azo Colorants			
	 Certain Brominated Flame Retardants – may not be used as flame retardants in plastics Cadmium 			
	• Cadmium • Chlorinated Hydrocarbons			
	Chlorinated Hydrocarbons Chlorinated Paraffins			
	• Formaldehyde			
	Halogenated Diphenyl Methanes			
	Lead carbonates and sulfates			
	Lead and Lead compounds			
	Mercuric Oxide Batteries			
	• Nickel – finishes must not be used on the external surface designed to be frequently handled or			
	carried by the user.			
	Ozone Depleting Substances			
	Polybrominated Biphenyls (PBBs)			
	Polybrominated Biphenyl Ethers (PBBEs)			
	Polybrominated Biphenyl Oxides (PBBOs)			
	Polychlorinated Biphenyl (PCB)			
	Polychlorinated Terphenyls (PCT)			
	• Polyvinyl Chloride (PVC) – except for wires and cables, and certain retail packaging has been			
	voluntarily removed from most applications.			
	Radioactive Substances			
	• Tributyl Tin (TBT), Triphenyl Tin (TPT), Tributyl Tin Oxide (TBTO)			



Packaging Usage	 HP follows these guidelines to decrease the environmental impact of product packaging: Eliminate the use of heavy metals such as lead, chromium, mercury and cadmium in packaging materials. Eliminate the use of ozone-depleting substances (ODS) in packaging materials. Design packaging materials for ease of disassembly. Maximize the use of post-consumer recycled content materials in packaging materials. Use readily recyclable packaging materials such as paper and corrugated materials. Reduce size and weight of packages to improve transportation fuel efficiency. Plastic packaging materials are marked according to ISO 11469 and DIN 6120 standards.
End-of-life Management and Recycling	HP Inc. offers end-of-life HP product return and recycling programs in many geographic areas. To recycle your product, please go to: http://www.hp.com/go/reuse-recycle or contact your nearest HP sales office. Products returned to HP will be recycled, recovered or disposed of in a responsible manner. The EU WEEE directive (2002/95/EC) requires manufacturers to provide treatment information for each product type for use by treatment facilities. This information (product disassembly instructions) is posted on the Hewlett Packard web site at: http://www.hp.com/go/recyclers. These instructions may be used by recyclers and other WEEE treatment facilities as well as HP OEM customers who integrate and re-sell HP equipment. Global Citizenship Report http://www.hp.com/us/en/hp-information/environment/ecolabels.html ISO 14001 certificates: http://www.hp.com/us/en/hp-information/environment/pdf/PC_GBU_Product_Design_ISO_14K_Certificate.pdf and http://www.hp.com/hpinfo/globalcitizenship/environment/pdf/cert.pdf

HP ProOne 400 G6 20 All-in-One PC

HP ProOne 400 G6 20 All Eco-Label Certifications	This product has received or is in the process of being certified to the following approvals and may be				
& declarations	 labeled with one or more of these marks: IT ECO declaration US ENERGY STAR[®] certified EPEAT[®] 2019 registered where applicable. EPEAT[®] registration varies by country. See 				
	http://www.epeat.net for registration status in your country*. Search keyword generator on HP's 3r				
	party option store for solar generator accessories at http://www.hp.com/go/options. • TCO Certified				
	*Based on US EPEAT® registration according to IEEE 1680.1-2018 EPEAT®. Status varies by country. Visit http://www.epeat.net for more information.				
System Configuration	The configuration used for the Energy Consumption and Declared Noise Emissions data for the Desktop model is based on a "Typically Configured Desktop".				
Energy Consumption (in accordance with US ENERGY STAR® test method)	115VAC, 60Hz				
Normal Operation (Short idle)	14.62 W	15.84 W	14.12 W		
Normal Operation (Long idle)	5.41 W	6.23 W			
Sleep	0.91 W	0.98 W	0.83 W		
Off	0.71 W	0.73 W	0.65 W		
Heat Dissipation*	Protection Agency (EPA) ENERGY STAR [®] specifications for computers. If a model family does not offer STAR [®] certified configurations, then energy efficiency data listed is for a typically configured PC featu disk drive, a high efficiency power supply, and a Microsoft Windows [®] operating system.		or a typically configured PC featuring a hard		
Normal Operation (Short	115VAC, 60Hz 230VAC, 50Hz				
idle)	49.8542 BTU/hr 51.0144 BT		48.1492 BTU/hr		
Normal Operation (Long idle)	18.4481 BTU/hr 21.2443 BT		14.4925 BTU/hr		
Sleep	3.0690 BTU/hr	3.3418 BTU/hr	2.8303 BTU/hr		
Off	2.4211 BTU/hr	2.4893 BTU/hr	2.2165 BTU/hr		
	NOTE: Heat dissipation is calculated based on the measured watts, assum hour.		ssuming the service level is attained for one		
Declared Noise Emissions			Cound Processing		
Emissions (in accordance with	Sound Power		Sound Pressure (L _D Am, decibels)		
ISO 7779 and ISO 9296)	(L _{WAd} , bels)		(Lpam, decidets)		
Typically Configured – Idle	2.8		16.5		
Fixed Disk – Random writes	3		19.5		
Longevity and Upgrading	This product can be upgraded, possibly extending its useful life by several years. Upgradeable features and/or components contained in the product may include: • 2 SODIMM memory slots • Interchangeable M.2 PCIe NVME SSD & 2.5" SATA HDD				
	Spare parts are available throughout the warranty period and or for up to "5" years after the production.				



Batteries	This battery(s) in this product comply with EU Directive 2006/66/EC				
	Batteries used in the product do not contain:				
	Mercury greater than 1ppm by weight				
		Cadmium greater than 20ppm by weight			
	Battory sizo:	CR2032 (coin cell)			
Additional Information	Battery type: Lithium • This product is in compliance with the Restrictions of Hazardous Substances (RoHS) directive -				
	2011/65/EC.				
		duct is designed to comply with the Waste Electrical ar	nd Electronic Equipment (WEEE)		
	Directive – 20		of Colifornia, Cofe Duinking Water		
		t is in compliance with California Proposition 65 (State forcement Act of 1986).	of California; Safe Drinking Water		
		ts weighing over 25 grams used in the product are main	rked per IS011469 and IS01043		
		t contains a minimum of 50% post-consumer recycled			
		ved post-consumer recycled plastic.*			
	This produce	t is 95.1% recycle-able when properly disposed of at e	end of life.		
Dackacine Materiale		tic content percentage is based on the definition set in the IE			
Packaging Materials (vary by country)	External: Internal:	PAPER/Corrugated PLASTIC/Polyethylene Expanded - EPE	1446 g 447 g		
(vary by country)	miternat.	PLASTIC/Polyethylene low density - LDPE	36 q		
Material Usage		does not contain any of the following substances in ex			
Hateriat Obage	the HP General Specification for the Environment at				
	http://www.hp.com/hpinfo/globalcitizenship/environment/pdf/gse.pdf):				
	• Asbestos				
	Certain Azo Colorants				
	Certain Brominated Flame Retardants – may not be used as flame retardants in plastics				
	• Cadmium				
	Chlorinated Hydrocarbons Chlorinated Paraffins				
	• Enformated Parattins • Formaldehyde				
	Halogenated Diphenyl Methanes				
	Lead carbonates and sulfates				
	Lead and Lead compounds				
	Mercuric Oxide Batteries				
	• Nickel – finishes must not be used on the external surface designed to be frequently handled or				
	carried by the user.				
	Ozone Depleting Substances Polybrominated Biphenyls (PBBs)				
	Polybrominated Biphenyls (PBBS) Polybrominated Biphenyl Ethers (PBBEs)				
	Polybrominated Biphenyl Oxides (PBBOs)				
	Polychlorinated Biphenyl (PCB)				
	Polychlorinated Terphenyls (PCT)				
	• Polyvinyl Chloride (PVC) – except for wires and cables, and certain retail packaging has been				
	voluntarily removed from most applications.				
	Radioactive Substances Tributed Tip Ouida (TDTO)				
	• Tributyl Tin (TBT), Triphenyl Tin (TPT), Tributyl Tin Oxide (TBTO)				

Packaging Usage	HP follows these guidelines to decrease the environmental impact of product packaging:
	 Eliminate the use of heavy metals such as lead, chromium, mercury and cadmium in packaging materials.
	 Eliminate the use of ozone-depleting substances (ODS) in packaging materials.
	 Design packaging materials for ease of disassembly.
	 Maximize the use of post-consumer recycled content materials in packaging materials.
	 Use readily recyclable packaging materials such as paper and corrugated materials.
	 Reduce size and weight of packages to improve transportation fuel efficiency. Plastic packaging materials are marked according to ISO 11469 and DIN 6120 standards.
End-of-life Management and Recycling	HP Inc. offers end-of-life HP product return and recycling programs in many geographic areas. To recycle your product, please go to: http://www.hp.com/go/reuse-recycle or contact your nearest HP sales office. Products returned to HP will be recycled, recovered or disposed of in a responsible manner.
	The EU WEEE directive (2002/95/EC) requires manufacturers to provide treatment information for each product type for use by treatment facilities. This information (product disassembly instructions) is posted on the Hewlett Packard web site at: http://www.hp.com/go/recyclers. These instructions may be used by recyclers and other WEEE treatment facilities as well as HP OEM customers who integrate and re-sell HP equipment.
HP Inc. Corporate Environmental	For more information about HP's commitment to the environment:
Information	Global Citizenship Report
	http://www.hp.com/hpinfo/globalcitizenship/gcreport/index.html
	Eco-label certifications
	http://www8.hp.com/us/en/hp-information/environment/ecolabels.html
	ISO 14001 certificates: http://www.hp.com/hpinfo/globalcitizenship/environment/pdf/PC_GBU_Product_Design_ISO_14K_
	Certificate.pdf
	and http://www.hp.com/hpinfo/globalcitizenship/environment/pdf/cert.pdf

SERVICE AND SUPPORT

On-site Warranty¹: Three-year (3-3-3) or one-year (1-1-1) limited warranty delivers three years or one year of on-site, next business day² service for parts and labor and includes free support 24 x 7³. Three-year onsite and labor are not available in all countries. Service offers terms up to 5 years by choosing an optional HP Care Pack. To choose the right level of service for your HP product, visit HP Care Pack Central: http://www.hp.com/go/cpc.⁴

1. Terms and conditions may vary by country. Certain restrictions and exclusions apply. Other warranty variations may be offered in your region. 2. On-site service may be provided pursuant to a service contract between HP and an authorized HP third-party provider, and is not available in certain countries. Global service response times are based on commercially reasonable best effort and may vary by country.

3. Technical telephone support applies only to HP-configured and third-party HP qualified hardware and software. Toll-free calling and 24 x 7 support may not be available in some countries.

4. Service levels and response times for HP Care Packs may vary depending on your geographic location. Service starts on date of hardware purchase. Restrictions and limitations apply. For details, visit www.hp.com/go/cpc. HP services are governed by the applicable HP terms and conditions of service provided or indicated to Customer at the time of purchase. Customer may have additional statutory rights according to applicable local laws, and such rights are not in any way affected by the HP terms and conditions of service or the HP Limited Warranty provided with your HP Product.



Technical Specifications - Processors

PROCESSORS

Intel[®] 10th Generation Core[™] Processors

All HP ProDesk & ProOne 400 Business PC models featuring this technology include processors that are part of the Intel[®] Stable Image Platform Program (SIPP) designed to ensure the stability promise inherent in the value proposition of the HP ProDesk and ProOne 400 Business PC.

Intel[®] Advanced Management Technology (AMT) v12¹ – An advanced set of remote management features and functionality which provides network administrators the latest and most effective tools to remotely discover, heal, and protect networked client systems regardless of the system's health or power state. AMT 12 includes the following advanced management functions:

- Support for configuration of Intel AMT 12.0 capabilities
- No reset after provisioning
- Support for Intel Enterprise Digital Fence
- The Platform Discovery Utility can now discover these additional Intel products:
 - o Intel Identity Protection Technology with One Time Password
 - Public Key Infrastructure
 - Multi Factor Authentication
- Profile Editor and Profile Editor Plugin Interface
- Required Permissions for Solutions Framework

1. Intel[®] Active Management Technology requires an Intel[®] AMT-enabled chipset, network hardware and software, as well as connection with a power source and a corporate network connection. Setup requires configuration by the purchaser and may require scripting with the management console or further integration into existing security frameworks to enable certain functionality. It may also require modifications of implementation of new business processes.



Technical Specifications – Display Panel Specifications

DISPLAY PANEL SPECIFICATIONS¹

HP ProOne 400 G6 All in-One PC

23.8" diagonal IPS widescreen WLED backlit anti-glare LCD (1920 x 1080)

Non-touch or optional touch Projected Capacitive Touch supports up to 10 touch-points Non-touch supports HW bluelight feature

IPS WLED Backlit LCD
527.04 x 296.46
1920 x 1080
60 Hz @ 1920 x 1080
16:9
0.2745 x 0.2745
1000:1
250nits
178° x 178°
30,000 hours minimum
Up to 16.7 million colors with the use of FRC technology
NTSC 72%
Yes
14ms (typical)
Warm (6500K)
Available on non-touch variant

20" diagonal widescreen WLED backlit anti-glare LCD (1920 x 1080) Non-touch

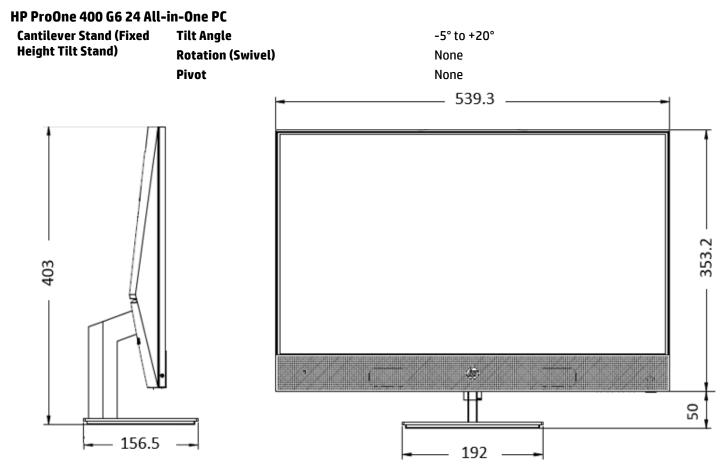
Туре	VA WLED Backlit LCD
Active area (mm)	434.88 x 238.68
Native Resolution (HxV)	1920 x 1080
Refresh Rate	60 Hz @ 1920 x 1080
Aspect ratio	16:9
Pixel pitch (HxV)(mm)	0.2265 x 0.221
Contrast ratio (typical)	3000:1
Brightness (typical)	250nits
Viewing angle (typical) (HxV)	178° x 178°
Backlight lamp life (to half brightness)	30,000 hours minimum
Color support	Up to 16.7 million colors
Color gamut (typical)	NTSC 72%
Anti-glare	Yes
Response Time	25ms (typical)
Default color temperature	Warm (6500K)

1. All specifications represent the typical specifications provided by HP's component manufacturers; actual performance may vary either higher or lower.



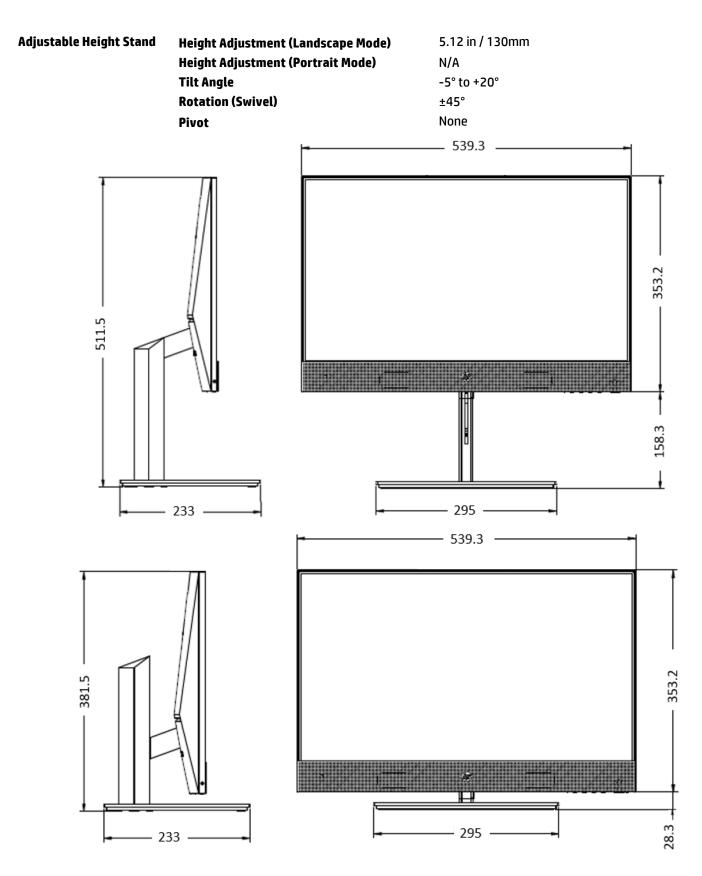
Technical Specifications – All-in-One Stand Specifications

ALL-IN-ONE STAND SPECIFICATIONS





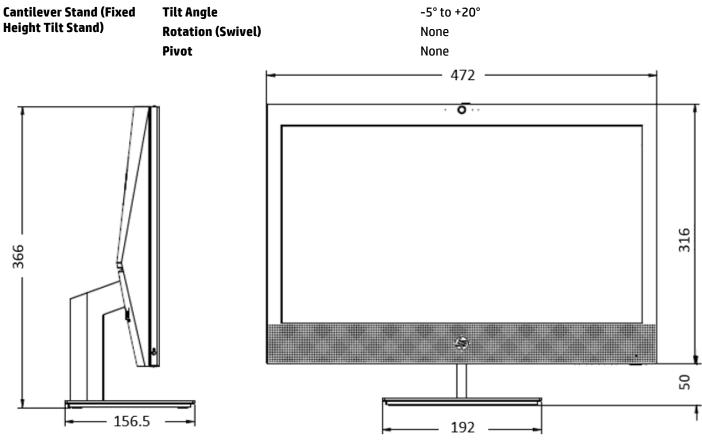
Technical Specifications – All-in-One Stand Specifications



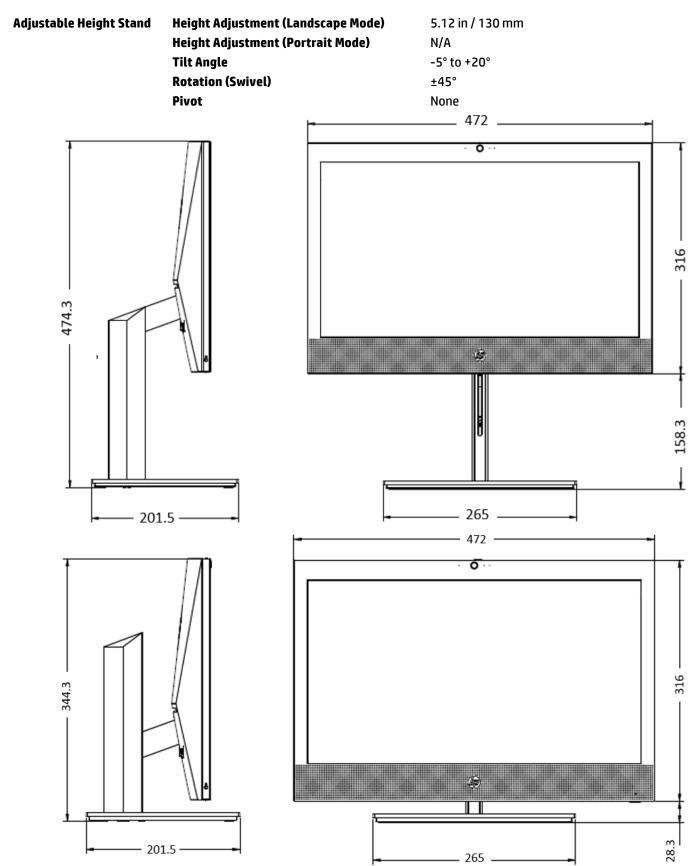


Technical Specifications – All-in-One Stand Specifications





Technical Specifications – All-in-One Stand Specifications





Technical Specifications – Graphics

GRAPHICS

Intel® UHD Graphics (integ	rated)
Graphics Controller	Integrated
DisplayPort™	Multimode capable; supports HDCP, Display Port Audio (2 streams), HBR2 link rates and Multi- Stream Technology for a maximum of 3 displays connected to any output controlled by Intel® Graphics
НДМІ	Supports HDMI 2.0a features Supports HDCP 2.2 Supports audio over HDMI
VGA	VGA output
USB-C™ DP Alt Mode	DisplayPort™ over the USB-C™ module
Memory	The actual amount of maximum graphics memory can be >4GB. System memory is allocated for graphics as needed using Intel's Dynamic Video Memory Technology (DVMT), to provide an optimal balance between graphics and system memory use.
Maximum Color Depth	up to 10 bits/color
Graphics/Video API Support	HEVC 10b Enc/Dec HW VP9 10b Dec HW HDR Rec. 2020 DX12
Max. Resolution (VGA)	2048 x 1536@60Hz
Max. Resolution (HDMI)	4096 x 2160@60Hz
Max. Resolution (DP)	4096 x 2160@60Hz

AMD® Radeon™ RX 550X 4 GB FH 2DP+HDMI

Engine Clock	1183MHz
Memory Clock	6 Gbps
Memory Size(width)	4 GB(128-bit)
Memory Type	GDDR5
Max. Resolution(HDMI)	4096x2160 @ 60Hz
Max. Resolution(DP)	5120x2880 @ 60Hz
Multi Display Support	2 displays
HDCP Compliance	Yes
Rear I/O connectors(bracket)	HDMI, DP
Cooling(active/passive)	Active fan-sink (Active cooling with dynamic speed)
Total power consumption(W)	<50W
PCB form-factor with bracket	LP (low profile) PCB with FH/LP bracket

AMD[®] Radeon™ R7 430 2GB VGA+DP 64bit Graphics Card

Engine Clock	780 MHz
Memory Clock	1100 MHz
Memory Size(width)	2 GB(64-bit)
Memory Type	256M x 32 GDDR5
Max. Resolution(HDMI)	2048x1536
Max. Resolution(DP)	4096x2160@60Hz



Technical Specifications – Graphics

Multi Display Support	2 displays
HDCP Compliance	Yes
Rear I/O connectors(bracket)	VGA+DP
Cooling(active/passive)	Active fan-sink (Active cooling with dynamic speed)
Total power consumption(W)	<50W
PCB form-factor with bracket	LP PCB with FH/LP bracket

AMD® Radeon™ R7 430 2GB GDDR5 2DP 64 bit Graphics Card

Engine Clock	780 MHz
Memory Clock	1100 MHz
Memory Size(width)	2 GB(64-bit)
Memory Type	256M x 32 GDDR5
Max. Resolution(DP)	4096x2160@60Hz
Multi Display Support	2 displays
HDCP Compliance	yes
Rear I/O connectors(bracket)	DPx2
Cooling(active/passive)	Active fan-sink (Active cooling with dynamic speed)
Total power consumption(W)	<50W
PCB form-factor with bracket	LP PCB with FH/LP bracket

AMD Radeon™ 630 with 2 GB GDDR5

Memory	2 GB 64-bit wide frame buffer operating at 1125MHz.
Controller Clock Speed	AMD Radeon™ 630 GPU operating at 1024 MHz
Architecture	Hybrid Graphics AMD GPU uses Intel® graphics controller for display control
Bus Connection	PCIE 3.0 x8
Graphics /API support	DIRECTX 12, Open GL 4.5, Open CL2.0, UVD, , Mantle, AMD LiquidVR™
Display support	Same as for the Intel [®] integrated graphics solution
Max. Resolution (HDMI)	4096 X 2160@60Hz
Max. Resolution (DP)	4096 X 2160@60Hz

AMD Radeon™ 520 1GB Graphics Card

Engine Clock	780 MHz
Memory Clock	1150 MHz
Memory Size(width)	1 GB (32-bit)
Memory Type	256M x 32 GDDR5
Max. Resolution(DP)	2048x1536@60Hz
Multi Display Support	2 displays
HDCP Compliance	Yes
Rear I/O connectors(bracket)	VGA+DP
Cooling(active/passive)	Active fan-sink (Active cooling with dynamic speed)
Total power consumption(W)	<50W
PCB form-factor with bracket	PCB with FH bracket



Technical Specifications – Storage

STORAGE

500GB 7200RPM 3.5in SATA HDD		
Capacity	500GB	
Rotational Speed	7,200 rpm	
Interface	SATA 6.0 Gb/s	
Buffer Size	32MB	
Logical Blocks	976,773,168	
Seek Time	11 ms (Average)	
Height	1in/2.54cm	
Width	Media diameter: 3.5 in/8.89 cm Physical size: 4 in/10.2 cm	
Operating Temperature	41° to 131° F (5° to 55° C)	

NOTE: For hard drives and solid state drives, GB = 1 billion bytes. TB = 1 trillion bytes. Actual formatted capacity is less. Up to 36 GB (for Windows 10) of system disk is reserved for the system recovery software.

1TB 7200RPM 3.5in SATA HDD

Capacity	1TB
Rotational Speed	7,200 rpm
Interface	SATA 6 Gb/s
Buffer Size	64MB
Logical Blocks	1,953,525,168
Seek Time	11 ms (Average)
Height	1in/2.54cm
Width (nominal)	Media diameter: 3.5 in/8.89 cm Physical size: 4 in/10.2 cm
Operating Temperature	41° to 131° F (5° to 55° C)

NOTE: For hard drives and solid state drives, GB = 1 billion bytes. TB = 1 trillion bytes. Actual formatted capacity is less. Up to 36 GB (for Windows 10) of system disk is reserved for the system recovery software.

2TB 7200RPM 3.5in SATA HDD

Capacity	2ТВ
Rotational Speed	7,200 rpm
Interface	SATA 6 Gb/s
Buffer Size	64MB
Logical Blocks	3,907,029,168
Seek Time	11 ms (Average)
Height	1.028in/26.11mm
Width (nominal)	Media diameter: 3.5 in/8.89 cm Physical size: 4 in/10.2 cm
Operating Temperature	41° to 131° F (5° to 55° C)

NOTE: For hard drives and solid state drives, GB = 1 billion bytes. TB = 1 trillion bytes. Actual formatted capacity is less. Up to 36 GB (for Windows 10) of system disk is reserved for the system recovery software.



Technical Specifications – Storage

500GB 7200RPM 2.5in SATA HDD

Capacity	500GB
Rotational Speed	7,200 rpm
Interface	SATA 6 Gb/s
Buffer Size	Up to 128MB
Logical Blocks	976,773,168
Seek Time	12 ms (Average)
Height	0.283in/7.2mm (Max)
Width (nominal)	2.75 in/70 mm (nominal)
Operating Temperature	41° to 131° F (5° to 55° C)

NOTE: For hard drives and solid state drives, GB = 1 billion bytes. TB = 1 trillion bytes. Actual formatted capacity is less. Up to 36 GB (for Windows 10) of system disk is reserved for the system recovery software.

1TB 7200RPM 2.5in SATA HDD

Capacity	1TB
Rotational Speed	7,200 rpm
Interface	SATA 6 Gb/s
Buffer Size	Up to 128MB
Logical Blocks	1,953,525,168
Seek Time	12 ms (Average)
Height	0.283 in/7.2 mm (Max)
Width (nominal)	2.75 in/70 mm (nominal)
Operating Temperature	41° to 131° F (5° to 55° C)

NOTE: For hard drives and solid state drives, GB = 1 billion bytes. TB = 1 trillion bytes. Actual formatted capacity is less. Up to 36 GB (for Windows 10) of system disk is reserved for the system recovery software.

1TB 5400RPM 2.5in SATA HDD

Capacity	1TB
Rotational Speed	5,400 rpm
Interface	SATA 6 Gb/s
Buffer Size	Up to 128MB
Logical Blocks	1,953,525,168
Seek Time	12ms (Average)
Height	0.283in/7.2mm (Max.)
Width (nominal)	2.75in/70mm (nominal)
Operating Temperature	41° to 131° F (5° to 55° C)

NOTE: For hard drives and solid state drives, GB = 1 billion bytes. TB = 1 trillion bytes. Actual formatted capacity is less. Up to 36 GB (for Windows 10) of system disk is reserved for the system recovery software.

2TB 5400RPM 2.5in SATA HDD

Capacity	2TB
Rotational Speed	5,400 rpm
Interface	SATA 6 Gb/s
Buffer Size	128MB



Technical Specifications – Storage

Logical Blocks	3,907,050,336
Seek Time	12 ms (Average)
Height	0.374in/9.5mm (Max.)
Width (nominal)	2.75in/70mm (nominal)
Operating Temperature	41° to 131° F (5° to 55° C)

NOTE: For hard drives and solid state drives, GB = 1 billion bytes. TB = 1 trillion bytes. Actual formatted capacity is less. Up to 36 GB (for Windows 10) of system disk is reserved for the system recovery software.

500GB 7200RPM 2.5in Self Encrypted OPAL2 SATA HDD

Capacity	500GB
Architecture	Self-Encrypting (SED) Solid State Drive with SATA interface
Interface	SATA 6 Gb/s
Buffer Size	128MB
Logical Blocks	976,773,168
Seek Time	12 ms (Average)
Height	0.283in/7.2mm (Max.)
Width	2.75in/70mm (nominal)
Operating Temperature	41° to 131° F (5° to 55° C)

NOTE: For hard drives and solid state drives, GB = 1 billion bytes. TB = 1 trillion bytes. Actual formatted capacity is less. Up to 36 GB (for Windows 10) of system disk is reserved for the system recovery software.

500GB 7200RPM 2.5in Self Encrypted Federal Information Processing Standard SATA HDD

Capacity	500GB
Architecture	Self-Encrypting (SED) Solid State Drive with SATA interface
Interface	SATA 6 Gb/s
Buffer Size	128MB
Logical Blocks	976,773,168
Seek Time	12 ms (Average)
Height	0.283in/7.2mm (Max.)
Width	2.75in/70mm (nominal)
Operating Temperature	41° to 131° F (5° to 55° C)

NOTE: For hard drives and solid state drives, GB = 1 billion bytes. TB = 1 trillion bytes. Actual formatted capacity is less. Up to 36 GB (for Windows 10) of system disk is reserved for the system recovery software.

256GB M.2 2280 PCIe NVMe SSD

< 10g
256GB
2.38mm
80mm
22mm
PCIE Gen3
Up to 1600MB/s
Up to 780MB/s
500,118,192



Technical Specifications – Storage

Operating Temperature	0° to 70°C (32° to 158°F) [ambient temp]
Features	APST; ASPM L1.2; NVME spec 1.2

NOTE: For hard drives and solid state drives, GB = 1 billion bytes. TB = 1 trillion bytes. Actual formatted capacity is less. Up to 36 GB (for Windows 10) of system disk is reserved for the system recovery software.

512GB M.2 2280 PCIe NVMe SSD

Drive Weight	< 10g
Capacity	512GB
Height	2.38mm
Length	80mm
Width	22mm
Interface	PCIE Gen3
Maximum Sequential Read	Up to 1600MB/s
Maximum Sequential Write	Up to 860MB/s
Logical Blocks	1,000,215,216
Operating Temperature	0° to 70°C (32° to 158°F) [ambient temp]
Features	APST; ASPM L1.2; NVME spec 1.2

NOTE: For hard drives and solid state drives, GB = 1 billion bytes. TB = 1 trillion bytes. Actual formatted capacity is less. Up to 36 GB (for Windows 10) of system disk is reserved for the system recovery software.

128GB M.2 2280 PCIe NVMe Three Layer Cell SSD

Drive Weight	< 10g
Capacity	128GB
Height	2.38mm
Length	80mm
Width	22mm
Interface	PCIE Gen3
Maximum Sequential Read	Up to 2800MB/s
Maximum Sequential Write	Up to 600MB/s
Logical Blocks	250,069,680
Operating Temperature	0° to 70°C (32° to 158°F) [ambient temp]
Features	APST; ASPM L1.2; NVME spec 1.2

NOTE: For hard drives and solid state drives, GB = 1 billion bytes. TB = 1 trillion bytes. Actual formatted capacity is less. Up to 36 GB (for Windows 10) of system disk is reserved for the system recovery software.

256GB M.2 2280 PCIe NVMe Three Layer Cell SSD

Drive Weight	< 10g
Capacity	256GB
Height	2.38mm
Length	80mm
Width	22mm
Interface	PCIE Gen3
Maximum Sequential Read	Up to 2700MB/s
Maximum Sequential Write	Up to 1000MB/s



Technical Specifications – Storage

Logical Blocks	500,118,192
Operating Temperature	0° to 70°C (32° to 158°F) [ambient temp]
Features	APST; ASPM L1.2; NVME spec 1.2

NOTE: For hard drives and solid state drives, GB = 1 billion bytes. TB = 1 trillion bytes. Actual formatted capacity is less. Up to 36 GB (for Windows 10) of system disk is reserved for the system recovery software.

512GB M.2 2280 PCIe NVMe Three Layer Cell SSD

Drive Weight	< 10g
Capacity	512GB
Height	2.38mm
Length	80mm
Width	22mm
Interface	PCIE Gen3
Maximum Sequential Read	Up to 2900MB/s
Maximum Sequential Write	Up to 1100MB/s
Logical Blocks	1,000,215,216
Operating Temperature	0° to 70°C (32° to 158°F) [ambient temp]
Features	APST; ASPM L1.2; NVME spec 1.2

NOTE: For hard drives and solid state drives, GB = 1 billion bytes. TB = 1 trillion bytes. Actual formatted capacity is less. Up to 36 GB (for Windows 10) of system disk is reserved for the system recovery software.

1TB M.2 2280 PCIe NVMe Three Layer Cell SSD

Drive Weight	< 10g
Capacity	1TB
Height	2.38mm
Length	80mm
Width	22mm
Interface	PCIE Gen3
Maximum Sequential Read	Up to 3480MB/s
Maximum Sequential Write	Up to 3037MB/s
Logical Blocks	2,000,409,264
Operating Temperature	0° to 70°C (32° to 158°F) [ambient temp]
Features	TRIM; ASPM L1.2

NOTE: For hard drives and solid state drives, GB = 1 billion bytes. TB = 1 trillion bytes. Actual formatted capacity is less. Up to 36 GB (for Windows 10) of system disk is reserved for the system recovery software.

2TB M.2 2280 PCIe NVMe Three Layer Cell SSD

< 10g
2TB
2.38mm
80mm
22mm
PCIE Gen3
Up to 3500MB/s



Technical Specifications – Storage

Maximum Sequential Write	Up to 3000MB/s
Logical Blocks	3,907,029,168
Operating Temperature	0° to 70°C (32° to 158°F) [ambient temp]
Features	TRIM; ASPM L1.2

NOTE: For hard drives and solid state drives, GB = 1 billion bytes. TB = 1 trillion bytes. Actual formatted capacity is less. Up to 36 GB (for Windows 10) of system disk is reserved for the system recovery software.

256GB M.2 2280 PCIe NVMe Self Encrypted OPAL2 Three Layer Cell SSD

Drive Weight	< 10g
Capacity	256GB
Height	2.38mm
Length	80mm
Width	22mm
Interface	PCIE Gen3
Maximum Sequential Read	Up to 2700MB/s
Maximum Sequential Write	Up to 1000MB/s
Logical Blocks	500,118,192
Operating Temperature	0° to 70°C (32° to 158°F) [ambient temp]
Features	APST; ASPM L1.2; NVME spec 1.2; TCG-OPAL2 security

NOTE: For hard drives and solid state drives, GB = 1 billion bytes. TB = 1 trillion bytes. Actual formatted capacity is less. Up to 36 GB (for Windows 10) of system disk is reserved for the system recovery software.

512GB M.2 2280 PCIe NVMe Self Encrypted OPAL2 Three Layer Cell SSD

Drive Weight	< 10g
Capacity	512GB
Height	2.38mm
Length	80mm
Width	22mm
Interface	PCIE Gen3
Maximum Sequential Read	Up to 2900MB/s
Maximum Sequential Write	Up to 1100MB/s
Logical Blocks	1,000,215,216
Operating Temperature	0° to 70°C (32° to 158°F) [ambient temp]
Features	APST; ASPM L1.2; NVME spec 1.2; TCG-OPAL2 security

NOTE: For hard drives and solid state drives, GB = 1 billion bytes. TB = 1 trillion bytes. Actual formatted capacity is less. Up to 36 GB (for Windows 10) of system disk is reserved for the system recovery software.

256GB Intel® PCIe® NVMe™ QLC + 16GB Intel® Optane™

Drive Weight	< 10g
Capacity	256GB
Height	2.38mm
Length	80mm
Width	22mm
Interface	PCIe Gen3



Technical Specifications – Storage

Maximum Sequential Read	Up to 1450MB/s
Maximum Sequential Write	Up to 500MB/s
Logical Blocks	500,118,192
Operating Temperature	0° to 70°C (32° to 158°F) [ambient temp]
Features	TRIM; ASPM L1.2

NOTE: For hard drives and solid state drives, GB = 1 billion bytes. TB = 1 trillion bytes. Actual formatted capacity is less. Up to 36 GB (for Windows 10) of system disk is reserved for the system recovery software.

512GB Intel® PCIe® NVMe™ QLC + 32GB Intel® Optane™

Drive Weight	< 10g
Capacity	512GB
Height	2.38mm
Length	80mm
Width	22mm
Interface	PCIe Gen3
Maximum Sequential Read	Up to 2400MB/s
Maximum Sequential Write	Up to 1300MB/s
Logical Blocks	1,000,215,215
Operating Temperature	0° to 70°C (32° to 158°F) [ambient temp]
Features	TRIM; ASPM L1.2

NOTE: For hard drives and solid state drives, GB = 1 billion bytes. TB = 1 trillion bytes. Actual formatted capacity is less. Up to 36 GB (for Windows 10) of system disk is reserved for the system recovery software.

HP 9.5mm Slim DVD-ROM Drive

Height	9.5 mm height
Orientation	Either horizontal or vertical
Interface type	SATA/ATAPI
Dimensions (W x H x D)	5.04 x 0.37 x 5.0 in (128 x 9.5 x 127 mm) without bezel
Weight (max)	Up to 0.31 lb (140g) without bezel
Read Speeds	DVD+R/-R/+RW/ -RW/+R DL /-R DL Up to 8X DVD-ROM Up to 8X CD-ROM, CD-R Up to 24X CD-RW Up to 24X
Access time (typical reads, including settling)	Random: DVD-ROM: 170 ms (typical), CD-ROM: 170 ms (typical) Full stroke: DVD-ROM: 320 ms (typical), CD-ROM: 320 ms (typical) Source Slimline SATA DC power receptacle
Power	DC Power Requirement 5 VDC ± 5%-100 mV ripple p-p DC Current 5 VDC (< 1000 mA typical, 1600 mA maximum)
Environmental conditions (operating - non-condensing)	Temperature 41° to 122° F (5° to 50° C) Relative Humidity 10% to 80% Maximum Wet Bulb Temperature 84° F (29° C)



Technical Specifications – Storage

HP 9.5mm Slim DVD Writer Drive

Height	9.5 mm height
Orientation	Either horizontal or vertical
Interface type	SATA/ATAPI
Disc recording capacity	Up to 8.5 GB DL or 4.7 GB standard
Dimensions (W x H x D)	5.04 x 0.37 x 5.0 in (128 x 9.5 x 127 mm) without bezel
Weight (max)	0.31 lb (140 g)
Write Speeds	DVD-R DL - Up to 6X DVD+R - Up to 8X DVD+RW - Up to 8X DVD+R DL - Up to 6X DVD-R - Up to 8X DVD-RW - Up to 6X CD-R - Up to 24X CD-RW - Up to 10X
Read Speeds	DVD-RW, DVD+RW - Up to 8X DVD-R DL, DVD+R DL - Up to 8X DVD+R, DVD-R - Up to 8X DVD-ROM DL, DVD-ROM - Up to 8X CD-ROM, CD-R - Up to 24X CD-RW - Up to 24X
Access time (typical reads, including settling)	Random DVD-ROM: 170 ms (typical), CD-ROM: 170 ms (typical) Full Stroke DVD-ROM: 320 ms (typical), CD-ROM: 320 ms (typical) Stop Time 6 seconds (typical)
Power	Source Slimline SATA DC power receptacle DC Power Requirement 5 VDC ± 5%-100 mV ripple p-p DC Current 5 VDC (< 1000 mA typical, 1600 mA maximum)
Environmental conditions (operating - non-condensing)	Temperature 41° to 122° F (5° to 50° C) Relative Humidity 10% to 80% Maximum Wet Bulb Temperature 84° F (29° C)

HP 9.5mm Slim Blu-Ray Writer Drive

9.5 mm height	
Either horizontal or vertical	
SATA/ATAPI	
Up to 128 GB QL, 100 GB TL, 50 GB DL or 25 GB standard SL	
5.04 x 0.37 x 5.0 in (128 x 9.5 x 127 mm) without bezel	
0.29 lb (132 g)	
BD-R SL/DL Up to 6X BD-R TL/QL Up to 4X BD-RE Up to 2X DVD-R Up to 8X DVD-R DL - Up to 6X DVD-RW Up to 6X DVD+R Up to 8X DVD+R DL - Up to 6X DVD+RW Up to 8X DVD-RAM Up to 5X CD-R Up to 24X	



Technical Specifications – Storage

	CD-RW Up to 10X
Read Speeds	BD-ROM Up to 6X BD-R Up to 6X BD-RE SL/DL Up to 6X BD-RE TL Up to 4X DVD-ROM Up to 8X DVD-R SL/DL Up to 8X DVD-R Up to 8X DVD-RW Up to 8X DVD+R SL/DL Up to 8X DVD+R SL/DL Up to 8X DVD+R Up to 8X BDMV (AACS Compliant Disc) Up to 6x/2x (Read/Play) DVD-RAM Up to 5x DVD-Video (CSS Compliant Disc) Up to 8x/4x (Read/Play) CD-R/RW/ROM Up to 24x CD-DA (DAE) Up to 24X/10X (Read/Play)
Access time (typical reads, including settling)	Random BD-ROM: 205 ms (typical), DVD-ROM: 185 ms (typical), CD-ROM: 165 ms (typical) Full Stroke BD-ROM: 350 ms (typical), DVD-ROM: 345 ms (typical), CD-ROM: 340 ms (typical)
Power	Source Slimline SATA DC power receptacle DC Power Requirement 5 VDC ± 5%-100 mV ripple p-p DC Current 5 VDC -1200 mA typical, 2000 mA maximum
Environmental conditions (operating - non-condensing)	Temperature 41° to 122° F (5° to 50° C) Relative Humidity 10% to 80% Maximum Wet Bulb Temperature 84° F (29° C)



NETWORKING AND COMMUNICATIONS

Intel® I219-LM 1 Gigabit	Network Connection LOM (vPro)
Connector	RJ-45
System Interface	PCI (Intel proprietary) + SMBus
Data rates supported	10 Mbit/s operation (10BASE-T; IEEE 802.3i; IEEE 802.3 clauses 13-14)
	100 Mbit/s operation (100BASE-TX; IEEE 802.3u; IEEE 802.3 clauses 21-30)
	1000 Mbit/s operation (1000BASE-T; IEEE 802.3ab; IEEE 8023 clauses 40)
	Auto-Negotiation (Automatic Speed Selection)
	Full Duplex Operation at all Speeds, Half Duplex operation at 10 and 100 Mbit/s
IEEE Compliance	IEEE 802.1p QoS (Quality of Service) Support
	IEEE 802.1q VLAN support
	IEEE 802.3x Flow Control (IEEE 802.3 clauses 31-32; configurable)
	IEEE 802.3az EEE (Energy Efficient Ethernet)
Performance	TCP/IP/UDP Checksum Offload (configurable)
	Protocol Offload (ARP & NS)
	Large send offload and Giant send offload
	Receiving Side Scaling (Hash Mode Only)
	Jumbo Frame 9K
Power consumption	Cable Disconnetion: 25mW
	100Mbps Full Run: 450mW
	1000bp Full Run: 1000mW
	WoL Enable(S3/S4/S5): 50mW
	WoL Disable(S3/S4/S5): 25mW
Power	ACPI compliant – multiple power modes
Management	Situation-sensitive features reduce power consumption
	Advanced link down power saving for reducing link down power consumption
Management Interface	Auto MDI/MDIX Crossover cable detection
IT Manageability	Wake-on-LAN from modern standby or sleep state (Magic Packet and Microsoft Wake-Up Frame);
	Wake-on-LAN from off (Magic Packet only)
	PXE 2.1 Remote Boot
	Statistics Gathering (SNMP MIB II, Ethernet-like MIB, Ethernet MIB (802.3x, clause 30))
	Comprehensive diagnostic and configuration software suite
	Virtual Cable Doctor for Ethernet cable status
Security & Manageability	Intel® vPro® support with appropriate Intel® chipset components

Intel [®] Ethernet Controlle	r I210-AT Add-On Card	
Connector	RJ-45	
System Interface	PCIe + SMBus	
Data rates supported	10 Mbit/s operation (10BASE-T; IEEE 802.3i; IEEE 802.3 clauses 13-14)	
	100 Mbit/s operation (100BASE-TX; IEEE 802.3u; IEEE 802.3 clauses 21-30)	
	1000 Mbit/s operation (1000BASE-T; IEEE 802.3ab; IEEE 8023 clauses 40)	
	Auto-Negotiation (Automatic Speed Selection)	
	Full Duplex Operation at all Speeds, Half Duplex operation at 10 and 100 Mbit/s	
IEEE Compliance	IEEE 802.1p QoS (Quality of Service) Support	
	IEEE 802.1q VLAN support	
	IEEE 802.3x Flow Control (IEEE 802.3 clauses 31-32; configurable)	
	IEEE 802.3az EEE (Energy Efficient Ethernet)	
Performance	TCP/IP/UDP Checksum Offload (configurable)	
	Protocol Offload (ARP & NS)	
	Large send offload and Giant send offload	
	Receiving Side Scaling	
	Jumbo Frame 9K	



Power consumption	Cable Disconnection: 25mW
-	100Mbps Full Run: 450mW
	1000bp Full Run: 1000mW
	WoL Enable(S3/S4/S5): 50mW
	WoL Disable(S3/S4/S5): 25mW
Power	ACPI compliant – multiple power modes
Management	Situation-sensitive features reduce power consumption
	Advanced link down power saving for reducing link down power consumption
Management Interface	Auto MDI/MDIX Crossover cable detection
IT Manageability	Wake-on-LAN from standby and hibernation (Magic Packet and Microsoft Wake-Up Frame);
	Wake-on-LAN from off (Magic Packet only)
	PXE 2.1 Remote Boot
	Statistics Gathering (SNMP MIB II, Ethernet-like MIB, Ethernet MIB (802.3x, clause 30))
	Comprehensive diagnostic and configuration software suite
	Virtual Cable Doctor for Ethernet cable status
Security & Manageability	Intel [®] vPro™ support with appropriate Intel [®] chipset components

Wireless LAN Standards	IEEE 802.11a
	IEEE 802.11b
	IEEE 802.11g
	IEEE 802.11n
	IEEE 802.11ac
	IEEE 802.11ax
	IEEE 802.11d
	IEEE 802.11e
	IEEE 802.11h
	IEEE 802.11i
	IEEE 802.11k
	IEEE 802.11r
	IEEE 802.11v
Interoperability	Features Wi-Fi 6 technology
Frequency Band	802.11b/g/n/ax
	• 2.402 – 2.482 GHz
	802.11a/n/ac/ax
	• 4.9 – 4.95 GHz (Japan)
	• 5.15 – 5.25 GHz
	• 5.25 – 5.35 GHz
	• 5.47 – 5.725 GHz
	• 5.825 – 5.850 GHz
Data Rates	802.11b: 1, 2, 5.5, 11 Mbps
	• 802.11g: 6, 9, 12, 18, 24, 36, 48, 54 Mbps
	• 802.11a: 6, 9, 12, 18, 24, 36, 48, 54 Mbps
	• 802.11n: MCS 0 ~ MCS 15, (20MHz, and 40MHz)
	• 802.11ac : MCS0 ~ MCS9, (1SS, and 2SS) (20MHz, 40MHz, ,80MHz & 160MHz)
	• 802.11ax : MCS0 ~ MCS11, (1SS and 2SS) (20MHz, 40MHz, ,80MHz & 160MHz)
Modulation	Direct Sequence Spread Spectrum
	OFDM, BPSK, QPSK, CCK, 16-QAM, 64-QAM, 256-QAM, 1024QAM



. .		
Security	• IEEE compliant 64 / 128 bit WEP encryption for a/b/g mode only	
	AES-CCMP: 128 bit in hardware	
	802.1x authentication	
	WPA, WPA2: 802.1x. WPA-PSK, WPA2-PSK, TKIP, and AES.	
	WPA2 certification	
	• IEEE 802.11i	
	• WAPI	
Network Architecture	Ad-hoc (Peer to Peer)	
Models	Infrastructure (Access Point Required)	
Roaming	IEEE 802.11 compliant roaming between access points	
Output Power	• 802.11b : +18.5dBm minimum	
	• 802.11g : +17.5dBm minimum	
	• 802.11a : +18.5dBm minimum	
	• 802.11n HT20(2.4GHz) : +15.5dBm minimum	
	• 802.11n HT40(2.4GHz) : +14.5dBm minimum	
	• 802.11n HT20(5GHz) : +15.5dBm minimum	
	• 802.11n HT40(5GHz) : +14.5dBm minimum	
	• 802.11ac VHT80(5GHz) : +11.5dBm minimum	
	• 802.11ac VHT160(5GHz) : +11.5dBm minimum	
	• 802.11ax HT40(2.4GHz) : +10dBm minimum	
	• 802.11ax VHT160(5GHz) : +10dBm minimum	
Power Consumption	Transmit mode 2.0 W	
	Receive mode 1.6 W	
	Idle mode (PSP) 180 mW (WLAN Associated)	
	Idle mode 50 mW (WLAN unassociated) Connected Standburg 10 mW	
	Connected Standby 10mW Radio disabled 8 mW	
	• Radio disabled 8 mw	
Power Management	ACPI and PCI Express compliant power management	
2	802.11 compliant power saving mode	
Receiver Sensitivity	802.11b, 1Mbps : -93.5dBm maximum	
-	802.11b, 11Mbps : -84dBm maximum	
	802.11a/g, 6Mbps : -86dBm maximum	
	802.11a/g, 54Mbps : -72dBm maximum	
	802.11n, MCS07 : -67dBm maximum	
	802.11n, MCS15 : -64dBm maximum	
	802.11ac, MCS0 : -84dBm maximum	
-	802.11ac, MCS9 : -59dBm maximum	
Antenna type	High efficiency antenna with spatial diversity, mounted in the display enclosure	
	Two embedded dual band 2.4/5 GHz antennas are provided to the card to support WLAN	
	MIMO communications and Bluetooth communications	
Form Factor	PCI-Express M.2 MiniCard with CNVi Interface	
Dimensions	1. Type 2230 : 2.3 x 22.0 x 30.0 mm 2. Type 1216: 1.67 x 12.0 x 16.0 mm	
Weight	1. Type 2230 : 2.8g	
	2. Type 126: 1.3g	
Operating Voltage	3.3v +/- 9%	
Temperature	Operating 14° to 158° F (–10° to 70° C)	
	Non-operating -40° to 176° F (-40° to 80° C)	
Humidity	Operating 10% to 90% (non-condensing)	
· ····································	Non-operating 5% to 95% (non-condensing)	
Altitude	Operating 0 to 10,000 ft (3,048 m)	
	Non-operating 0 to 50,000 ft (15,240 m)	



Bluetooth [®] Specification	4.0/4.1/4.2/5.0/5.1 Compliant	
Frequency Band	2402 to 2480 MHz	
Number of Available Channels	Legacy: 0~79 (1 MHz/CH)	
	BLE: 0~39 (2 MHz/CH)	
Data Rates and Throughput	Legacy: 3 Mbps data rate; throughput up to 2.17 Mbps	
	BLE: 1 Mbps data rate; throughput up to 0.2 Mbps	
	Legacy: Synchronous Connection Oriented links up to 3, 64 kbps, voice channels Legacy: Asynchronous Connection Less links 2178.1 kbps/177.1 kbps asymmetric (3-DH5) or 864 kbps symmetric (3-EV5)	
Transmit Power	The Bluetooth [®] component shall operate as a Class II Bluetooth device with a maximum transmit power of + 9.5 dBm for BR and EDR.	
Power Consumption	Peak (Tx) 330 mW	
	Peak (Rx) 230 mW	
	Selective Suspend 17 mW	
Topology	i nk Microsoft Windows Bluetooth® Software	
Power Management	Microsoft Windows ACPI, and USB Bus Support	
Certifications	FCC (47 CFR) Part 15C, Section 15.247 & 15.249	
Power Management	ETS 300 328, ETS 300 826	
Certifications	Low Voltage Directive IEC60950-1/IEC62368-1	
	UL, CSA, and CE Mark	
Bluetooth Profiles Supported	BT4.1-ESR 5/6/7 Compliance	
	LE Link Layer Ping	
	LE Dual Mode	
	LE Link Layer LE Low Duty Cycle Directed Advertising	
	LE L2CAP Connection Oriented Channels	
	Train Nudging & Interlaced Scan	
	BT4.2 ESR08 Compliance	
	LE Secure Connection- Basic/Full	
	LE Privacy 1.2 –Link Layer Privacy	
	LE Privacy 1.2 –Extended Scanner Filter Policies	
	LE Data Packet Length Extension	
	FAX Profile (FAX)	
	Basic Imaging Profile (BIP)2	
	Headset Profile (HSP) Hands Free Profile (HFP)	
	Advanced Audio Distribution Profile (A2DP)	

Intel Wi-Fi 6 AX201 + BT5 (802.11ax 2x2, vPro, supporting gigabit file transfer speeds)		
Wireless LAN Standards	IEEE 802.11a	
	IEEE 802.11b	
	IEEE 802.11g	
	IEEE 802.11n	
	IEEE 802.11ac	
	IEEE 802.11ax	
	IEEE 802.11d	
	IEEE 802.11e	



	IEEE 802.11h	
	IEEE 802.11i	
	IEEE 802.11k	
	IEEE 802.11r	
	IEEE 802.11v	
Interoperability	Features Wi-Fi 6 technology	
Frequency Band	802.11b/g/n/ax	
	• 2.402 – 2.482 GHz	
	802.11a/n/ac/ax	
	• 4.9 – 4.95 GHz (Japan)	
	• 5.15 – 5.25 GHz	
	• 5.25 – 5.35 GHz	
	• 5.47 – 5.725 GHz	
	• 5.825 – 5.850 GHz	
Data Rates	• 802.11b: 1, 2, 5.5, 11 Mbps	
	• 802.11g: 6, 9, 12, 18, 24, 36, 48, 54 Mbps	
	• 802.11a: 6, 9, 12, 18, 24, 36, 48, 54 Mbps	
	• 802.11n: MCS 0 ~ MCS 15, (20MHz, and 40MHz)	
	• 802.11ac : MCS0 ~ MCS9, (1SS, and 2SS) (20MHz, 40MHz, ,80MHz & 160MHz)	
	• 802.11ax : MCS0 ~ MCS11, (1SS and 2SS) (20MHz, 40MHz, 80MHz & 160MHz)	
Modulation	Direct Sequence Spread Spectrum	
	OFDM, BPSK, QPSK, CCK, 16-QAM, 64-QAM, 256-QAM, 1024QAM	
Security	• IEEE compliant 64 / 128 bit WEP encryption for a/b/g mode only	
	• AES-CCMP: 128 bit in hardware	
	• 802.1x authentication	
	WPA, WPA2: 802.1x. WPA-PSK, WPA2-PSK, TKIP, and AES.	
	• WPA2 certification	
	• IEEE 802.11i	
	• WAPI	
Network Architecture	Ad-hoc (Peer to Peer)	
Models	Infrastructure (Access Point Required)	
Roaming	IEEE 802.11 compliant roaming between access points	
Output Power	• 802.11b : +18.5dBm minimum	
output rower	• 802.11g : +17.5dBm minimum	
	• 802.11a : +18.5dBm minimum	
	• 802.11n HT20(2.4GHz) : +15.5dBm minimum	
	 802.11n HT40(2.4GHz) : +14.5dBm minimum 802.11n HT20(5GHz) : +15.5dBm minimum 	
	• 802.11n H120(SGH2) : +15.5dBm minimum • 802.11n HT40(SGHz) : +14.5dBm minimum	
	• 802.11n H140(SGHZ) : +14.5dBm minimum • 802.11ac VHT80(5GHz) : +11.5dBm minimum	
	• 802.11ac VH180(5GHz) : +11.5dBm minimum • 802.11ac VHT160(5GHz) : +11.5dBm minimum	
	• 802.11ac VH1160(SGH2) : +11.5dBm minimum • 802.11ax HT40(2.4GHz) : +10dBm minimum	
	• 802.11ax H140(2.4GHz) : +10dBm minimum • 802.11ax VHT160(5GHz) : +10dBm minimum	
Rower Concumption	• 802.1 Tax VH1160(SGH2) : +10dBm minimum • Transmit mode :2.0 W	
Power Consumption	Receive mode :1.6 W	
	Idle mode (PSP) 180 mW (WLAN Associated)	
	Idle mode :50 mW (WLAN unassociated)	
	Connected Standby/Modern Standby: 10mW	
	Radio disabled: 8 mW	
Power Management	ACPI and PCI Express compliant power management	
	802.11 compliant power saving mode	
Receiver Sensitivity	•802.11b, 1Mbps : -93.5dBm maximum	
-	•802.11b, 11Mbps : -84dBm maximum	



	• 902 11a/a 5/Mh	-72dBm maximum	
	• 802.11a/g, 54Mbps : -72dBm maximum • 802.11n, MCS07 : -67dBm maximum		
		: -64dBm maximum	
		: -84dBm maximum	
	-	: -59dBm maximum	
	-	(HT40): -59dBm maximum	
		(VHT160): -58.5dBm maximum	
Antenna type	High efficiency antenna with spatial diversity, mounted in the display enclosure		
Antenna type	ngh emelency diferind with spatial diversity, modified in the display enclosure		
	Two embedded du	al band 2.4/5 GHz antennas are provided to the card to support WLAN	
	MIMO communications and Bluetooth communications		
Form Factor		iniCard with CNVi Interface	
Dimensions	1. Type 2230 : 2.3 x 22.0 x 30.0 mm		
	2. Type 1216: 1.67		
Weight	1. Type 2230 : 2.80		
	2. Type 126: 1.3g		
Operating Voltage	3.3v +/- 9%		
Temperature	Operating	14° to 158° F (–10° to 70° C)	
	Non-operating	-40° to 176° F (-40° to 80° C)	
Humidity	Operating	10% to 90% (non-condensing)	
	Non-operating	5% to 95% (non-condensing)	
Altitude	Operating	0 to 10,000 ft (3,048 m)	
	Non-operating	0 to 50,000 ft (15,240 m)	
LED Activity		o OFF; LED White – Radio ON	
· · · · · · · · · · · · · · · · · · ·			
HP Integrated Module with Bluetooth	4.0/4.1/4.2/5.0/5.1	I WIRELESS TECHNOLOGY	
Bluetooth [®] Specification	4.0/4.1/4.2/5.0/5.1	Compliant	
Frequency Band	2402 to 2480 MHz		
Number of Available Channels			
	BLE: 0~39 (2 MHz/CH)		
Data Rates and Throughput	Legacy: 3 Mbps data rate; throughput up to 2.17 Mbps		
	BLE: 1 Mbps data rate; throughput up to 0.2 Mbps		
	-		
	Legacy: Synchronous Connection Oriented links up to 3, 64 kbps, voice channe Legacy: Asynchronous Connection Less links 2178.1 kbps/177.1 kbps asymme		
	864 kbps symmetri		
Tuonomit Douron			
Transmit Power		nponent shall operate as a Class II Bluetooth® device with a maximum	
		-9.5 dBm for BR and EDR.	
Power Consumption	Peak (Tx) 330 mW		
	Peak (Rx) 230 mW	17 mW	
	Selective Suspend 1		
Bluetooth [®] Software Supported Link	Microsoft Windows	Bluetooth® Software	
Topology			
Power Management		ACPI, and USB Bus Support	
Certifications	FCC (47 CFR) Part 1	5C, Section 15.247 & 15.249	
Power Management	ETS 300 328, ETS 3	00 826	
_	,		
Certifications	Low Voltage Directi	ve IEC60950-1/IEC62368-1	
	UL, CSA, and CE Mar	k FCC (47 CFR) Part 15C, Section 15.247 & 15.249	
Bluetooth Profiles Supported	BT4.1-ESR 5/6/7 Co		
	LE Link Layer Ping		
	LE Dual Mode		
L			



Security & Manageability	Intel® vPro™ support with appropriate Intel® chipset components
	Advanced Audio Distribution Profile (A2DP)
	Hands Free Profile (HFP)
	Headset Profile (HSP)
	Basic Imaging Profile (BIP)2
	FAX Profile (FAX)
	LE Data Packet Length Extension
	LE Privacy 1.2 – Extended Scanner Filter Policies
	LE Privacy 1.2 –Link Layer Privacy
	LE Secure Connection- Basic/Full
	BT4.2 ESR08 Compliance
	Train Nudging & Interlaced Scan
	LE L2CAP Connection Oriented Channels
	LE Low Duty Cycle Directed Advertising
	LE Link Layer

Realtek RTL8821CE 802.11ac 1	Ix1 Wi-Fi® and Bluetooth® 4.2 Combo
Wireless LAN Standards	IEEE 802.11a
	IEEE 802.11b
	IEEE 802.11g
	IEEE 802.11n
	IEEE 802.11ac
	IEEE 802.11d
	IEEE 802.11e
	IEEE 802.11h
	IEEE 802.11i
	IEEE 802.11k
	IEEE 802.11r
	IEEE 802.11v
Interoperability	Wi-Fi [®] certified
Frequency Band	802.11b/g/n
	• 2.402 – 2.482 GHz
	802.11a/n/ac
	• 4.9 – 4.95 GHz (Japan)
	• 5.15 – 5.25 GHz
	• 5.25 – 5.35 GHz
	• 5.47 – 5.725 GHz
	• 5.825 – 5.850 GHz
Data Rates	• 802.11b: 1, 2, 5.5, 11 Mbps
	• 802.11g: 6, 9, 12, 18, 24, 36, 48, 54 Mbps
	• 802.11a: 6, 9, 12, 18, 24, 36, 48, 54 Mbps
	• 802.11n: MCS 0 ~ MCS 15, (20MHz, and 40MHz)
	• 802.11ac : MCS0 ~ MCS9, (1SS, and 2SS) (20MHz, 40MHz, and 80MHz)
Modulation	Direct Sequence Spread Spectrum
	BPSK, QPSK, CCK, 16-QAM, 64-QAM, 256-QAM
Security	 IEEE and WiFi compliant 64 / 128 bit WEP encryption for a/b/g mode only
	AES-CCMP: 128 bit in hardware
	802.1x authentication
	WPA, WPA2: 802.1x. WPA-PSK, WPA2-PSK, TKIP, and AES.
	WPA2 certification
	• IEEE 802.11i
	• WAPI
Network Architecture	Ad-hoc (Peer to Peer)
Models	Infrastructure (Access Point Required)
Roaming	IEEE 802.11 compliant roaming between access points



Output Douror	- 002 11b - 14 /D		
Output Power	• 802.11b : +14dBm minimum		
	• 802.11g : +12dBm minimum • 802.11a : +12dBm minimum		
	 802.11n HT20(2.4GHz) : +12dBm minimum 802.11n HT40(2.4GHz) : +12dBm minimum 		
	• 802.11n HT20(5GHz) : +10dBm minimum		
	• 802.11n HT40(5GHz) : +10dBm minimum		
	• 802.11ac VHT80(5GHz) : +10dBm minimum		
Power Consumption	• Transmit mode2.0 W		
r ower consumption	Receive mode 1.6 W		
	• Idle mode (PSP) 180 mW (WLAN Associated)		
	• Idle mode 50 mW (WLAN unassociated)		
	• Connected Standby 10mW		
	• Radio disabled 8 mW		
Power Management	ACPI and PCI Express compliant power management		
		02.11 compliant power saving mode	
Receiver Sensitivity		802.11b, 1Mbps: -93.5dBm maximum	
	802.11b, 11Mbps: -84dBm maximum		
	802.11a/g, 6Mbps: -86dBm maximum		
	802.11a/g, 54Mbps: -72dBm maximum		
	802.11n, MCS07: -67dBm maximum		
	802.11n, MCS15: -64dBm maximum 802.11ac, MCS0: -84dBm maximum		
	802.11ac, MCS9: -59dBm maximum		
Antenna type	High efficiency antenna.		
	One embedded dual band 2.4/5 GHz antenna is provided to the card to support WLAN		
	communications and Bluetooth communications		
Form Factor	PCI-Express M.2 MiniCard		
Dimensions	Type 2230: 2.3 x 22.0 x 30.0 mm		
Weight	Туре 2230: 2.8g		
Operating Voltage	3.3v +/- 9%		
Temperature	Operating	14° to 158° F (–10° to 70° C)	
	Non-operating	–40° to 176° F (–40° to 80° C)	
Humidity	Operating	10% to 90% (non-condensing)	
	Non-operating	5% to 95% (non-condensing)	
Altitude	Operating	0 to 10,000 ft (3,048 m)	
	Non-operating	0 to 50,000 ft (15,240 m)	
LED Activity	LED Amber – Radio OFF; LED Off – Radio ON		
HP Integrated Module with Blueto	oth 4.0/4.1/4.2 Wirele	ess Technology	
Bluetooth [®] Specification	4.0/4.1/4.2 Compliant		
Frequency Band	2402 to 2480 MHz		
Number of Available Channels	Legacy: 0~79 (1 MHz/CH) BLE: 0~39 (2 MHz/CH)		
Data Rates and Throughput	Legacy: 3 Mbps data rate; throughput up to 2.17 Mbps		
	BLE: 1 Mbps data rate; throughput up to 0.2 Mbps		
	Legacy: Synchronous Connection Oriented links up to 3, 64 kbps, voice channels		
		bus Connection Less links 2178.1 kbps/177.1 kbps asymmetric (3-DH5) or	
	864 kbps symmetric (3-EV5)		
Transmit Power	The Bluetooth component shall operate as a Class II Bluetooth device with a maximum		
		ransmit power of + 4 dBm for BR and EDR.	
Power Consumption	Peak (Tx) 330 mW Peak (Rx) 230 mW Selective Suspend 17 mW		
Electrical Interface	•		
	USB 2.0 compliant		
Bluetooth [®] Software Supported	d Microsoft Windows Bluetooth [®] Software		



Technical Specifications – Networking

Link Topology		
Power Management	Microsoft Windows ACPI, and USB Bus Support	
Certifications	FCC (47 CFR) Part 15C, Section 15.247 & 15.249	
Power Management	ETS 300 328, ETS 300 826	
Certifications	Low Voltage Directive IEC60950-1/IEC62368-1	
	UL, CSA, and CE Mark FCC (47 CFR) Part 15C, Section 15.247 & 15.249	
Bluetooth Profiles Supported	BT4.1-ESR 5/6/7 Compliance	
	LE Link Layer Ping	
	LE Dual Mode	
	LE Link Layer	
	LE Low Duty Cycle Directed Advertising	
	LE L2CAP Connection Oriented Channels	
	Train Nudging & Interlaced Scan	
	BT4.2 ESR08 Compliance	
	LE Secure Connection- Basic/Full	
	LE Privacy 1.2 –Link Layer Privacy	
	LE Privacy 1.2 –Extended Scanner Filter Policies	
	LE Data Packet Length Extension	
	FAX Profile (FAX)	
	Basic Imaging Profile (BIP)2	
	Headset Profile (HSP)	
	Hands Free Profile (HFP)	
	Advanced Audio Distribution Profile (A2DP)	

Realtek RTL8822CE 802.11ac 2x2	Realtek RTL8822CE 802.11ac 2x2 Wi-Fi® + BT5		
Wireless LAN Standards	IEEE 802.11a		
	IEEE 802.11b		
	IEEE 802.11g		
	IEEE 802.11n		
	IEEE 802.11ac		
	IEEE 802.11d		
	IEEE 802.11e		
	IEEE 802.11h		
	IEEE 802.11i		
	IEEE 802.11k		
	IEEE 802.11r		
	IEEE 802.11v		
Interoperability	Wi-Fi [®] certified		
Frequency Band	802.11b/g/n		
	• 2.402 – 2.482 GHz		
	802.11a/n/ac		
	• 4.9 – 4.95 GHz (Japan)		
	• 5.15 – 5.25 GHz		
	• 5.25 – 5.35 GHz		
	• 5.47 – 5.725 GHz		
	• 5.825 – 5.850 GHz		
Data Rates	• 802.11b: 1, 2, 5.5, 11 Mbps		
	• 802.11g: 6, 9, 12, 18, 24, 36, 48, 54 Mbps		
	• 802.11a: 6, 9, 12, 18, 24, 36, 48, 54 Mbps		
	• 802.11n: MCS 0 ~ MCS 15, (20MHz, and 40MHz)		
	• 802.11ac : MCS0 ~ MCS9, (1SS, and 2SS) (20MHz, 40MHz & 80MHz)		



Technical Specifications – Networking

Modulation	Direct Sequence Spread Spectrum		
	BPSK, QPSK, CCK, 16-QAM, 64-QAM, 256-QAM		
Security	• IEEE and WiFi compliant 64 / 128 bit WEP encryption for a/b/g mode only		
-	AES-CCMP: 128 bit in hardware		
	802.1x authentication		
	WPA, WPA2: 802.1x. WPA-PSK, WPA2-PSK, TKIP, and AES.		
	WPA2 certification		
	• IEEE 802.11i		
	• WAPI		
Network Architecture	Ad-hoc (Peer to Peer)		
Models	Infrastructure (Access Point Required)		
Roaming	IEEE 802.11 compliant roaming between access points		
Output Power	• 802.11b : +18.5dBm minimum		
	• 802.11g : +17.5dBm minimum		
	• 802.11a : +18.5dBm minimum		
	• 802.11n HT20(2.4GHz) : +15.5dBm minimum		
	• 802.11n HT40(2.4GHz) : +14.5dBm minimum		
	• 802.11n HT20(5GHz) : +15.5dBm minimum		
	• 802.11n HT40(5GHz) : +14.5dBm minimum		
	• 802.11ac VHT80(5GHz) : +11.5dBm minimum		
	• 802.11ac VHT160(5GHz) : +11.5dBm minimum		
Power Consumption	• Transmit mode :2.0 W		
	Receive mode :1.6 W		
	• Idle mode (PSP) 180 mW (WLAN Associated)		
	• Idle mode :50 mW (WLAN unassociated)		
	Connected Standby/Modern Standby: 10mW		
	Radio disabled: 8 mW		
Power Management	ACPI and PCI Express compliant power management		
rower Hanagement	802.11 compliant power saving mode		
Receiver Sensitivity	802.11b, 1Mbps : -93.5dBm maximum		
	802.11b, 11Mbps : -84dBm maximum		
	802.11a/g, 6Mbps : -86dBm maximum		
	802.11a/q, 54Mbps : -72dBm maximum		
	802.11n, MCS07 : -67dBm maximum		
	802.11n, MCS15 : -64dBm maximum		
	802.11ac, MCS0 : -84dBm maximum		
	802.11ac, MCS9 : -59dBm maximum		
Antenna type	High efficiency antenna with spatial diversity, mounted in the display enclosure		
	Two embedded dual band 2.4/5 GHz antennas are provided to the card to support WLAN		
	MIMO communications and Bluetooth communications		
Form Factor	PCI-Express M.2 MiniCard with CNVi Interface		
Dimensions	1. Type 2230 : 2.3 x 22.0 x 30.0 mm		
Dimensions	2. Type 1216: 1.67 x 12.0 x 16.0 mm		
Weight	1. Type 2230 : 2.8g		
weight			
Operating Voltage	2. Type 126: 1.3g 3.3v +/- 9%		
Temperature	Operating 14° to 158° F (–10° to 70° C)		
i emperature			
U.m.iditu	Non-operating -40° to 176° F (-40° to 80° C)		
Humidity	Operating 10% to 90% (non-condensing)		
Als:4	Non-operating 5% to 95% (non-condensing)		
Altitude Operating 0 to 10,000 ft (3,048 m)			
	Non-operating 0 to 50,000 ft (15,240 m)		
LED Activity	LED Amber – Radio OFF; LED Off – Radio ON		



Technical Specifications – Networking

Bluetooth [®] Specification	4.0/4.1/4.2/5.0 Compliant	
Frequency Band	2402 to 2480 MHz	
Number of Available Channels	Legacy: 0~79 (1 MHz/CH) BLE: 0~39 (2 MHz/CH)	
Data Rates and Throughput	Legacy: 3 Mbps data rate; throughput up to 2.17 Mbps BLE: 1 Mbps data rate; throughput up to 0.2 Mbps	
	Legacy: Synchronous Connection Oriented links up to 3, 64 kbps, voice channels Legacy: Asynchronous Connection Less links 2178.1 kbps/177.1 kbps asymmetric (3-DH5) or 864 kbps symmetric (3-EV5)	
Transmit Power	The Bluetooth® component shall operate as a Class II Bluetooth® device with a maximum transmit power of +4 dBm for BR and EDR.	
Power Consumption	Peak (Tx) 330 mW Peak (Rx) 230 mW Selective Suspend 17 mW	
Electrical Interface	USB 2.0 compliant	
Bluetooth [®] Software Supported Link Topology	Microsoft Windows Bluetooth® Software	
Power Management	Microsoft Windows ACPI, and USB Bus Support	
Certifications	FCC (47 CFR) Part 15C, Section 15.247 & 15.249	
Power Management	ETS 300 328, ETS 300 826	
Certifications	Low Voltage Directive IEC60950-1/IEC62368-1	
	UL, CSA, and CE Mark	
Bluetooth Profiles Supported	BT4.1-ESR 5/6/7 Compliance	
	LE Link Layer Ping	
	LE Dual Mode	
	LE Link Layer	
	LE Low Duty Cycle Directed Advertising LE L2CAP Connection Oriented Channels	
	Train Nudging & Interlaced Scan	
	BT4.2 ESR08 Compliance	
	LE Secure Connection- Basic/Full	
	LE Privacy 1.2 –Link Layer Privacy	
	LE Privacy 1.2 –Extended Scanner Filter Policies	
	LE Data Packet Length Extension	
	FAX Profile (FAX) Basic Imaging Profile (BIP)2	
	Headset Profile (HSP)	
	Hands Free Profile (HFP)	
	Advanced Audio Distribution Profile (A2DP)	

Technical Specifications – Input/Output Devices

I/O DEVICES

HP Business Slim Standal	one Wired Keyboard	
Physical Characteristics	Keys	104, 105, 106, 107, 109 layout (depending upon country)
	Dimensions (L x W x H)	171.97 x 68.35 x 8.27 in (436.8± 1.5 x 137.6± 1.0 x 21.0± 1.0 cm)
	Weight	1.32 lb (0.6± 0.08 kg)
Electrical	Operating voltage	4.4-5.25VDC
	Power consumption	50-mA maximum (with 5 VDC power supplied and three LEDs ON)
	System interface	USB or PS/2
	ESD	Contact Discharge: 2, 4,6,8KV Air Discharge: 2, 4, 8,10,12.5KV
	EMI - RFI	Conforms to FCC rules for a Class B computing device
Mechanical	Keycaps	Low-profile design
	Switch actuation	60±12.5g nominal peak force with tactile feedback
	Switch life	10 million keystrokes (Life tester)
	Switch type	Contamination-resistant switch membrane
	Key-leveling mechanisms	For all double-wide and greater-length keys
	Cable length	6 ft (1.8 m)
Environmental	Acoustics	43-dBA maximum sound pressure level
	Operating temperature	50° to 122° F (10° to 50° C)
	Non-operating temperature	Minus 30 degress to 60 degress Celsius
	Operating humidity	10% to 90% (non-condensing at ambient)
	Non-operating humidity	20% to 80% (non-condensing at ambient)
	Operating shock	40 g, six surfaces
	Non-operating shock	80 g, six surfaces
	Operating vibration	2-g peak acceleration
	Non-operating vibration	4-g peak acceleration
	Drop (out of box)	26 in (66 cm) on carpet, six-drop sequence
	Drop (in box)	30 in (76.2 cm) on concrete, 16-drop sequence
Approvals	UL, FCC, CE Mark, TUV GS, VCCI	, BSMI, RCM, KCC
Ergonomic compliance	ANSI HFS 100, ISO 9241-4, and	I TUVGS

HP USB Business Slim Wired SmartCard CCID Keyboard		
Physical Characteristics	Keys	104, 105, 109 layout (depending upon country)



	Dimensions (L x W x H)	17.34 x 5.68 x 0.78in (440.6 x 144.5 x 1.98 cm)
	Weight	1.32 lb (598g)
Electrical	Operating voltage	5 VDC, +/-5%
	Power consumption	100mA (All LED on)
	System interface	USB Type A plug connector
	ESD	Contact Discharge: 8 KV Air Discharge: 12.5 KV
	EMI - RFI	Conforms to FCC rules for a Class B computing device
Mechanical	Keycaps	Low-profile design
	Switch actuation	60±10g nominal peak force with tactile feedback
	Switch life	10 million keystrokes (Life tester)
	Switch type	Contamination-resistant switch membrane
	Key-leveling mechanisms	For all double-wide and greater-length keys
	Cable length	6 ft (1.8 m)
Environmental	Acoustics	43-dBA maximum sound pressure level
	Operating temperature	50° to 122° F (10° to 50° C)
	Non-operating temperature	-22° to 140° F (-30° to 60° C)
	Operating humidity	10% to 90% (non-condensing at ambient)
	Non-operating humidity	20% to 80% (non-condensing at ambient)
	Operating shock	40 g, six surfaces
	Non-operating shock	80 g, six surfaces
	Operating vibration	2-g peak acceleration
	Non-operating vibration	4-g peak acceleration
	Drop (out of box)	26 in (66 cm) on carpet, six-drop sequence
	Drop (in box)	30 in (76.2 cm) on concrete, 16-drop sequence
Approvals	CE Marking, TUV, EAC, FCC, cUL	us/CSAus, ICES, RCM, VCCI, KCC, BSMI
Ergonomic compliance	ISO 9241-4, TUVGS	

HP USB & PS/2 Washable Standalone Wired Keyboard

Physical Characteristics	Keys	104, 105 layout (depending upon country)
	Dimensions (L x W x H)	17.68 x 6.68 x 1.22 in (449.18 x 169.66 x31.2 mm)
	Weight	1.57 lb (710g)
Electrical	Operating voltage	5V +- 5%
	Power consumption	50mA
	System interface	USB Type A plug connector



Technical Specifications – Input/Output Devices

	ESD	Contact Discharge: 8 KV Air Discharge: 15 KV
	EMI - RFI	Conforms to FCC rules for a Class B computing device
Mechanical	Keycaps	Low-profile design
	Switch actuation	55±10g nominal peak force with tactile feedback
	Switch life	20 million keystrokes (Life tester)
	Switch type	Contamination-resistant switch membrane
	Key-leveling mechanisms	For all double-wide and greater-length keys
	Cable length	ft (2.2 m)
Environmental	Acoustics	43-dBA maximum sound pressure level
	Operating temperature	50° to 122° F (10° to 50° C)
	Non-operating temperature	-4° to 149° F (-20° to 65° C)
	Operating humidity	10% to 95% (non-condensing at ambient)
	Non-operating humidity	0% to 95% (non-condensing at ambient)
	Operating shock	40 g, six surfaces
	Non-operating shock	80 g, six surfaces
	Operating vibration	2-g peak acceleration
	Non-operating vibration	4-g peak acceleration
	Drop (out of box)	26 in (66 cm) on carpet, six-drop sequence
	Drop (in box)	30 in (76.2 cm) on concrete, 16-drop sequence
Approvals	UL, cUL, FCC, CE, TUV GS, VCCI, BSMI, RCM, KCC, USB-IF, WHQL, EN/IEC 60601-1, IP66/NEMA4X	
Ergonomic compliance	ANSI HFS 100, ISO 9241-4, and TUVGS	

HP USB Wired Keyboard		
Physical Characteristics	Keys	104, 105, 106, 108, 109 layouts
	Dimensions (L x W x H)	18.12 x 6.47 x 1.10 in (460.28 x 164.31 x 27.88 mm)
	Weight	1.98 lb (900g) min
Electrical	Operating voltage	5 VDC, +/-5%
	Power consumption	50mA Max (All LED on)
	System interface	USB Type A plug connector
	ESD	Contact Discharge: 8 KV Air Discharge: 15 KV
	EMI - RFI	Conforms to FCC rules for a Class B computing device
Mechanical	Keycaps	Low-profile design
	Switch actuation	60±14g nominal peak force with tactile feedback
	Switch life	20 million keystrokes (Life tester)
	Switch type	Contamination-resistant switch membrane



	Key-leveling mechanisms	For all double-wide and greater-length keys	
	Cable length	6 ft (1.8 m)	
Environmental	Acoustics	43-dBA maximum sound pressure level	
	Operating temperature	50° to 122° F (10° to 50° C)	
	Non-operating temperature	-22° to 140° F (-30° to 60° C)	
	Operating humidity	10% to 90% (non-condensing at ambient)	
	Non-operating humidity	20% to 80% (non-condensing at ambient)	
	Operating shock	40 g, six surfaces	
	Non-operating shock	80 g, six surfaces	
	Operating vibration	2-g peak acceleration	
	Non-operating vibration	4-g peak acceleration	
	Drop (out of box)	26 in (66 cm) on carpet, six-drop sequence	
	Drop (in box)	30 in (76.2 cm) on concrete, 16-drop sequence	
Approvals	CUL, FCC, CE Mark, TUV GS, VCC	CUL, FCC, CE Mark, TUV GS, VCCI, BSMI, RCM, KCC, EAC	
Ergonomic compliance	TUVGS	TUVGS	

HP Universal USB Wired Keyboard

Physical Characteristics	Keys	104, 105 layout (depending upon country)
	Dimensions (L x W x H)	18.15 x 6.02 x 1.08 in (461 x 153 x 27.4 mm)
	Weight	1.32 lb (600g) min
Electrical	Operating voltage	5 VDC, +/-5%
	Power consumption	50mA Max (All LED on)
	System interface	USB Type A plug connector
	ESD	Contact Discharge: 8 KV Air Discharge: 15 KV
	EMI - RFI	Conforms to FCC rules for a Class B computing device
Mechanical	Кеусарѕ	Mid-profile design
	Switch actuation	60±10g nominal peak force with tactile feedback
	Switch life	10 million keystrokes (Life tester)
	Switch type	Contamination-resistant switch membrane
	Key-leveling mechanisms	For all double-wide and greater-length keys
	Cable length	6 ft (1.8 m)
	Microsoft PC 99 - 2001	Mid-profile design
Environmental	Acoustics	43-dBA maximum sound pressure level
	Operating temperature	50° to 122° F (10° to 50° C)
	Non-operating temperature	-22° to 140° F (-30° to 60° C)



Ergonomic compliance	TUVGS	TUVGS		
Approvals	UL, FCC, CE Mark, TUV GS, VC	UL, FCC, CE Mark, TUV GS, VCCI, BSMI, RCM, KCC, EAC		
	Drop (in box)	30 in (76.2 cm) on concrete, 16-drop sequence		
	Drop (out of box)	26 in (66 cm) on carpet, six-drop sequence		
	Non-operating vibration	4-g peak acceleration		
	Operating vibration 2-g peak acceleration			
	Non-operating shock	80 g, six surfaces		
	Operating shock	40 g, six surfaces		
	Non-operating humidity	20% to 80% (non-condensing at ambient)		
	Operating humidity	10% to 90% (non-condensing at ambient)		

HP Universal USB Wired Mouse

Dimensions (H x L x W)	4.53 x 2.50 x 1.40 in (115 x 63.46 x 35.48 mm)			
Weight	0.18lb (80g)			
Environmental	Operating temperature 50° to 122° F (10° to 50° C)			
	Non-operating temperature	-22° to 140° F (-30° to 60° C)		
	Operating humidity	10% to 90% (non-condensing at ambient)		
	Non-operating humidity	20% to 80% (non-condensing at ambient)		
	Operating shock	40 g, six surfaces		
	Non-operating shock	80 g, six surfaces		
	Operating vibration	2-g peak acceleration		
	Non-operating vibration	4-g peak acceleration		
Electrical	Operating voltage	5 VDC, +/-5%		
	Power consumption (typical)	50mA Max		
	Resolution	1,000 DPI		
	Sensor	Pixart PAN3606DL		
	Tracking speed	30 inch/sec (max)		
	Tracking acceleration	9G(max), 1G=9.8m/s2		
Mechanical	Connector	USB 2.0		
	Cable length	6 ft (1.8 m)		
	Color	Jack Black		
Regulatory approvals	Compliant UL, FCC, CE Mark, TUV GS, VCCI, BSMI, RCM, KCC, EAC			

HP Optical Mouse

-					
Dimensions (H x L x W)	4.53 x 2.48 x1.46 in (115.2x 63	4.53 x 2.48 x1.46 in (115.2x 63 x37 mm)			
Weight	0.22lb (101.6g)	0.22lb (101.6g)			
Environmental	Operating temperature	Operating temperature 41° to 122° F (5° to 50° C)			
	Non-operating temperature	(-4° to 140° F)(-20° to 60° C)			



	Operating humidity	10% to 85% (non-condensing at ambient)
	Non-operating humidity	5% to 95% (non-condensing at ambient)
	Operating shock	40 g, six surfaces
	Non-operating shock	80 g, six surfaces
	Operating vibration	2-g peak acceleration
	Non-operating vibration	4-g peak acceleration
Electrical	Tracking speed	30 inch/sec (max)
	Tracking acceleration	8G(max), 1G=9.8m/s2
	System interface	USB or PS/2
Mechanical	Switch actuation	60±15g nominal peak force with tactile feedback
	Switch life	3 million keystrokes (Life tester)
	Switch type	Contamination-resistant switch membrane
	Key-leveling mechanisms	For all double-wide and greater-length keys
	Cable length	6 ft (1.8 m)
	Color	Jack Black
Regulatory approvals	Compliant	UL, FCC, CE Mark, TUV GS, VCCI, BSMI, RCM, KCC

HP USB 1000dpi Laser Mouse

	uise .			
Dimensions (H x L x W)	115 x 62.9 x 37 mm (L x W x H)			
Weight	0.22lb (101.6g)	0.22lb (101.6g)		
Environmental	Operating temperature	50° to 122° F (10° to 50° C)		
	Non-operating temperature	-22° to 140° F (-30° to 60° C)		
	Operating humidity	10% to 90% (non-condensing at ambient)		
	Non-operating humidity	20% to 80% (non-condensing at ambient)		
	Operating shock	40 g, six surfaces		
	Non-operating shock	80 g, six surfaces		
	Operating vibration	2-g peak acceleration		
	Non-operating vibration	4-g peak acceleration		
Electrical	Operating voltage	5 VDC, +/-5%		
	Power consumption (typical)	100mA		
	Resolution	1,000 DPI		
	Sensor	PixArt vendor Laser USB mouse sensor		
	Tracking speed	30 inch/sec (max)		
	Tracking acceleration	8G(max), 1G=9.8m/s2		
Mechanical	Connector	USB 2.0		
	Cable length	6 ft (1.8 m)		
	Color	Jack Black		
Regulatory approvals	Compliant	UL, FCC, CE Mark, TUV GS, VCCI, BSMI, RCM, KCC, EAC		



HP USB Fingerprint Mous	50		
Dimensions (H × L × W)	107 x 67 x 38.7 mm		
Weight	85 g		
Environmental	Operating temperature	50° to 122° F (10° to 50° C)	
	Non-operating temperature	-22° to 140° F (-30° to 60° C)	
	Operating humidity	10% to 90% (non-condensing at ambient)	
	Non-operating humidity	20% to 80% (non-condensing at ambient)	
	Operating shock	40 g, six surfaces	
	Non-operating shock	80 g, six surfaces	
	Operating vibration	2-g peak acceleration	
	Non-operating vibration	4-g peak acceleration	
Electrical	Operating voltage	5 VDC, +/-5%	
	Power consumption (typical)	130mA	
	Resolution	1,200 DPI	
	Sensor	PixArt vendor Laser USB mouse sensor	
	Tracking speed	30 inch/sec (max)	
	Tracking acceleration	8G(max), 1G=9.8m/s2	
Mechanical	Connector	USB 2.0	
	Cable length	6 ft (1.8 m)	
	Color	Jack Black	
Regulatory approvals	Compliant	UL, FCC, CE Mark, TUV GS, VCCI, BSMI, RCM, KCC, EAC	



Technical Specifications – Audio/Multimedia

AUDIO/MULTIMEDIA

HP ProDesk 400 G6 Desktop Mini PC

Туре	Integrated
HD Stereo Codec	Realtek ALC3205 / Realtek ALC 3867
Audio I/O Ports	Front: Headset connector supports a CTIA and style headset and is retaskable as a Line-in, Line- out, Microphone-in or Headphone-out port
Internal Speaker Amplifier	2W class D mono amplifier for the internal speaker only. External speakers must be powered
Multi-streaming Capable	Playback multi-streaming can be enabled in the audio control panel to allow independent audio streams to be sent to/from the front and rear jacks or integrated speaker.
Sampling	Independent sampling rates for DAC's and ADC's; supports resolutions from 16 to 24-bit; 44.1 kHz to 192 kHz for DAC and 44.1 kHz to 96 kHz for ADC
Wavetable Syntheses	Yes - Uses OS soft wavetable
Analog Audio	Yes
# of Channels on Line-Out	Stereo (Left & Right channels)
Internal Speaker	Yes

HP ProDesk 400 G7 Small Form Factor PC

Туре	Integrated
HD Stereo Codec	Realtek ALC3205 / Realtek ALC 3867
Audio I/O Ports	Front: Headset connector supports a CTIA and style headset and is retaskable as a Line-in, Line- out, Microphone-in or Headphone-out port Rear: Line-out, port, 3.5mm and support stereo
Internal Speaker Amplifier	2W class D mono amplifier for the internal speaker only. External speakers must be powered
Multi-streaming Capable	Playback multi-streaming can be enabled in the audio control panel to allow independent audio streams to be sent to/from the front and rear jacks or integrated speaker.
Sampling	Independent sampling rates for DAC's and ADC's; supports resolutions from 16 to 24-bit; 44.1 kHz to 192 kHz for DAC and 44.1 kHz to 96 kHz for ADC
Wavetable Syntheses	Yes - Uses OS soft wavetable
Analog Audio	Yes
# of Channels on Line-Out	Stereo (Left & Right channels)
Internal Speaker	Yes



Technical Specifications – Audio/Multimedia

HP ProDesk 400 G7 Microtower PC

Туре	Integrated
HD Stereo Codec	Realtek ALC3205 / Realtek ALC 3867
Audio I/O Ports	Front: Headset connector supports a CTIA and style headset and is retaskable as a Line-in, Line-out, Microphone-in or Headphone-out port Rear: Line-out, Line-in*, 3.5mm and support stereo
Internal Speaker Amplifier	2W class D mono amplifier for the internal speaker only. External speakers must be powered
Multi-streaming Capable	Playback multi-streaming can be enabled in the audio control panel to allow independent audio streams to be sent to/from the front and rear jacks or integrated speaker.
Sampling	Independent sampling rates for DAC's and ADC's; supports resolutions from 16 to 24-bit; 44.1 kHz to 192 kHz for DAC and 44.1 kHz to 96 kHz for ADC
Wavetable Syntheses	Yes - Uses OS soft wavetable
Analog Audio	Yes
# of Channels on Line-Out	Stereo (Left & Right channels)
Internal Speaker	Yes

*NOTE: Line-in port only available on product with legacy PCI version

HP ProOne 400 G6 20/24 All-in-One PC

Туре	Integrated
HD Stereo Codec	Realtek ALC3252
Audio I/O Ports	Side 3.5mm headset connector supports an OMTP or CTIA style headset and is re-taskable as a Line-in, Line-out, Microphone-in or Headphone-out port
Internal Speaker Amplifier	2W per channel class D stereo amplifier for the internal speakers only
Multi-streaming Capable	Playback multi-streaming allows independent audio streams to be sent to/from the side jack and integrated speakers.
Sampling	Independent sampling rates for DAC's and ADC's; supports resolutions from 16 to 24-bit; 44.1 kHz to 192 kHz for DAC and 44.1 kHz to 96 kHz for ADC
Wavetable Syntheses	Yes – Uses OS Soft Wavetable
Analog Audio	Yes
# of Channels on Line-Out	Stereo (Left & Right channels)
Internal Speaker	Yes - Stereo

INTEGRATED WEBCAM AND MICROPHONE

Optional integrated 1 MP HD RGB webcam & microphone; maximum resolution of 1280 x 720 Optional integrated 5 MP RGB webcam & microphone; maximum resolution of 2592 x 1944 Optional integrated 5 MP RGB webcam with IR sensor & microphone; maximum resolution of 2592 x 1944



Technical Specifications – Power

POWER

	DM	<u>SFF</u>	<u>MT</u>	<u>Ai0</u>
External Power Supplies	65W EPS, 88% average efficiency at 115V & 89% at 230Vac 90W EPS, active PFC, 88% average efficiency at 115V & 89% at 230Vac	N/A	N/A	90W EPS, active PFC, 88% efficiency in 115Vac / 89% efficiency in 230Vac 120W EPS, active PFC, 88% efficiency in 115Vac / 89% efficiency in 230Vac 150W EPS, active PFC, 88% efficiency in 115Vac / 89% efficiency in 230Vac
80 PLUS Gold		87/90/87% efficient at 20/50/100% load (115V) 90/92/89% efficient at 20/50/100% load	180W active PFC / 80 PLUS Gold 87/90/87% efficient at 20/50/100% load (115V) 90/92/89% efficient at 20/50/100% load (230V)	N/A
80 PLUS Platinum		90/92/89% efficient at 20/50/100% load (115V) 91/93/90% efficient at	260W active PFC / 80 PLUS Platinum 350W active PFC / 80 PLUS Platinum 90/92/89% efficient at 20/50/100% load (115V) 91/93/90% efficient at 20/50/100% load (230V)	N/A
Operating Voltage Range	90Vac~264Vac	90Vac~264Vac	90Vac~264Vac	90Vac~264Vac
Rated Voltage Range	100Vac~240Vac	100Vac~240Vac	100Vac~240Vac	100Vac~240Vac
Rated Line Frequency	50HZ~60HZ	50HZ~60HZ	50HZ~60HZ	50HZ~60HZ
Operating Line Frequency	47HZ~63HZ	47HZ~63HZ	47HZ~63HZ	47HZ~63HZ
Rated Input Current with Energy Efficient* Power Supply	65W≦1.6A 90W≦1.7A	180W Gold \leq 2.3A 210W Platinum \leq 2.5A	180W≦2.3A 260W≦3.1A 350W≦4A 550W≦6.6A	90W≦1.7A 120W≦2.2A 150W≦2.5A
DC Output	+19.5V	+12V	+12V	+19.5V
Current Leakage (NFPA 99: 2012)	Equipment used in a	microamps of leakage current at 264 Vac with the ground wire disconnected, as required for Non-		Less than 500 microamps of leakage current at 264 Vac with the ground wire disconnected, as required for Non- patient Electrical Appliances and



Technical Specifications – Power

	-			Equipment used in a
				patient care facility or
		that contact patients in	-	-
	Less than 100 microamps			normal use. Per section
	of leakage current at 264		10.3.5.1.	10.3.5.1.
	Vac with the ground wire			Less than 100
	intact with normal	microamps of leakage	microamps of leakage	microamps of leakage
		current at 264 Vac with		
	-	-	-	the ground wire intact
	Appliances and	with normal polarity, as		
	Equipment used in a	required for Non-	required for Non-	required for Non-
	patient care facility or	patient Electrical	patient Electrical	patient Electrical
		Appliances and	Appliances and	Appliances and
	normal use. Per section			Equipment used in a
	10.3.5.1.			patient care facility or
		that contact patients in	that contact patients in	that contact patients in
		normal use. Per section	normal use. Per section	normal use. Per section
		10.3.5.1.	10.3.5.1.	10.3.5.1.
Power Supply Fan	N/A	50mm variable speed	70mm variable speed	N/A
Power cord length	6.0 ft. (1.83 m)	6.0 ft. (1.83 m)	6.0 ft. (1.83 m)	6.0 ft. (1.83 m)
Dimensions	65W: 90 x 51 x 28.5mm /	200 x 85 x 53 mm	165 x 95 x 73 mm	90W: 126 x 50 x 30mm
	102 x 55 x 30mm			120W: 138 x 68.5 x
	90W: 126 x 50 x 30mm			25.4mm
				150W: 148 x 75.5 x
				25.4mm

The power supply shall comply with harmonic input current requirements as detailed in EN61000-3-2 and JEIDA MITI standards. The harmonic input current requirements must be met under the following operating conditions:

Load Requirements: 50% and 100%

Input Voltage: 230Vac/50Hz.

For active power factor correction the power factor at 50% &100% loads shall be greater than 0.9 over the entire nominal input voltage range (100-127VAC and 200-240VAC).

Condition	Standard Efficiency	82/85/82%	85/88/85%	87/90/87%	90/92/89%	Input Voltage
10% of Rated Load	-	75%	81%	84%	86%	115Vac/60HZ
20% of Rated Load	-	82%	85%	87%	90%	115Vac/60HZ
EQ% of Dated Load	-	85%	88%	90%	92%	115Vac/60HZ
50% of Rated Load	PF>0.9	PF>0.9	PF>0.9	PF>0.9	PF>0.95	
100% of Rated Load	70%	82%	85%	87%	89%	115Vac/60HZ
100% of Rated Load	PF>0.9	PF>0.9	PF>0.9	PF>0.9	PF>0.9	230Vac/50HZ



Technical Specifications – Weights and Dimensions

WEIGHTS & DIMENSIONS¹

	DM	<u>SFF</u>	<u>MT</u>
Chassis (W x D x H)	6.97 x 6.89 x 1.35 in	10.6 x 11.9 x 3.7 in	6.1 x 13.27 x 11.93 in
	177 x 175 x 34.2 mm	270 x 303 x 95 mm	155x 337 x 303 mm
System Volume	64 cu in	474 cu in	965 cu in
	1.05 L	7.8 L	15.83 L
System Weight ¹	2.74 lbs	8.6 lbs	11.01 lbs
	1.25 kg	3.9 kg	5 kg
Max Supported Weight	N/A	77 lbs	77 lbs
(desktop orientation)		35 kg	35 kg
Packaging Dimension	19.57 x 5.04 x 8.78 in	15.52 x 8.07 x 19.65 in	15.75 x 11.30 x 19.65 in
(W x D x H)	(497 x 128 x 223 mm)	(394 x 205 x 499 mm)	(400 x 287 x 499 mm)
	MPP : 19.61 x 9.25 x 5.20 in	MPP : 15.52 x 8.07 x 19.65 in	MPP : 15.75 x 11.30 x 19.65 in
	(498 x 235 x 132 mm)	(394 x 205 x 499 mm)	(400 x 287 x 499 mm)
Shipping Weight	6.52 lbs (2.97 kg)	15.37 lbs (6.97 kg)	16.85 lbs (7.65 kg)
	MPP : 7.50 lbs (3.40 kg)	MPP : 15.86 lbs (7.2 kg)	MPP : 17.55 lbs (7.97 kg)
Palletization Profile (Fabricated EPE)	18-units per layer 5 or 6 layers max depending on details of air freight 90 or 108 units per pallet depending on details of air freight 45.354 x 39.13 x 57.80 in, 1152 x 994 x 1468 mm (include pallet)	66 per pallet 47.24 x 39.37 x 93.90 in, 1200 x 1000 x 2380 mm (including pallet)	6-units per layer 8 layer max 48 per pallet 47.24 x 39.37 x 95.12 in, 1200 x 1000 x 2416 mm (including pallet)
Palletization Profile (Molded Pulp)	10-units per layer 10 to 19 layers max depending on details of freight 100 or 190 units per pallet depending on details of freight 46.26 x 39.21 x 103.74 in, 1175 x 996 x 2635 mm (including pallet)		6-units per layer 8 layer max 48 per pallet 47.24 x 39.37 x 95.12 in, 1200 x 1000 x 2416 mm (including pallet)

Packaging material used will vary by country
 Configured with 1 HDD & 1 ODD; DM configured with 1 HDD only

Technical Specifications – Weights and Dimensions

ALL-IN-ONE DIMENSIONS¹

HP ProOne 400 G6 24 All-in-One PC

		Without Stand			er Stand It Tilt Stand)	Adjustable Height Stand		
		cm/kg	inch/lbs	cm/kg	inch/lbs	cm/kg	inch/lbs	
	Width	53.93 cm	21.23 in	53.93 cm	21.23 in	53.93 cm	21.23 in	
Product	Length/Depth	5.07 cm	2.0 in	15.65 cm	6.16 in	23.3 cm	9.17 in	
Product	Height	35.32 cm	13.91 in	40.32 cm	15.87 in	38.2 ~ 51.1 cm	15.04 ~ 20.12 in	
	Weight	5.858 kg	12.91 lbs	6.588 kg	14.52 lbs	7.748 kg	17.08 lbs	
	Width	66.0 cm	25.98 in	66.0 cm	25.98 in	66.0 cm	25.98 in	
Dealeses	Length/Depth	24.5 cm	9.65 in	24.5 cm	9.65 in	24.5 cm	9.65 in	
Package	Height	46.2 cm	18.19 in	46.2 cm	18.19 in	46.2 cm	18.19 in	
	Weight	9.69 kg	21.36 lbs	10.42 kg	22.97 lbs	11.58 kg	25.53 lbs	
	Width	120.0 cm	47.24 in	120.0 cm	47.24 in	120.0 cm	47.24 in	
	Length/Depth	100.0 cm	39.37 in	100.0 cm	39.37 in	100.0 cm	39.37 in	
Palletization	Height	198.8 cm	78.27 in	198.8 cm	78.27 in	198.8 cm	78.27 in	
for Sea/Rail	Weight	249.64 kg	550.4 lbs	267.16 kg	589.04 kg	295 kg	650.48 lbs	
	Qty / Layer	, e		-	5	-	6	
	Layers	2			4		4	
Qty / Pallet via	Sea/Rail	2	4	2	4	2	24	
Qty / Pallet via		1		1	8		8	

1. Packaging material used will vary by country

2. Configured with 1 HDD & 1 ODD

HP ProOne 400 G6 20 All-in-One PC

		Without Stand			ver Stand ht Tilt Stand)	Adjustable Height Stand	
		cm/kg	inch/lbs	cm/kg	inch/lbs	cm/kg	inch/lbs
	Width	47.2 cm	18.58 in	47.2 cm	18.58 in	47.2 cm	18.58 in
Product	Length/Depth	5.07 cm	2.0 in	15.65 cm	6.16 in	20.15 cm	7.93 in
Product	Height	31.6 cm	12.44 in	36.61 cm	14.41 in	34.4 ~ 47.43 cm	13.54 ~ 18.67 in
	Weight	4.74 kg	10.45 lbs	5.46 kg	12.04 lbs	6.32 kg	13.93 lbs
	Width	59.5 cm	23.43 in	59.5 cm	23.43 in	59.5 cm	23.43 in
- .	Length/Depth	24.5 cm	9.65 in	24.5 cm	9.65 in	24.5 cm	9.65 in
Package	Height	41.4 cm	16.30 in	41.4 cm	16.30 in	41.4 cm	16.30 in
	Weight	7.44 kg	16.41 lbs	8.16 kg	18.0 lbs	9.02 kg	19.89 lbs
	Width	120 cm	47.24 in	120 cm	47.24 in	120 cm	47.24 in
	Length/Depth	100 cm	39.37 in	100 cm	39.37 in	100 cm	39.37 in
Palletization	Height	221 cm	87.07 in	221 cm	87.07 in	221 cm	87.07 in
for Sea/Rail	Weight	311.8 kg	697.68 lbs	340.6 kg	761.28 lbs	375 kg	826.88 lbs
•	Qty / Layer	-	8	-	8	-	3
	Layers		5		5	!	5
Qty / Pallet via	n Sea/Rail	4	10	4	10	4	0
Qty / Pallet via		Z	24		24		4

1. Packaging material used will vary by country

2. Configured with 1 HDD & 1 ODD



Miscellaneous Features

MISCELLANEOUS FEATURES

Management Features

- Advanced Configuration and Power Management Interface (ACPI). Allows the system to wake from a low power mode. Controls system power consumption, making it possible to place individual cards and peripherals in a low-power or powered-off state without affecting other elements of the system.
- Intel[®] Wired for Management support; industry wide initiative to make Intel[®] architecture based PCs, servers and mobile computers more inherently manageable out-of-the-box and over the network
- Dual State Power Button; acts as both an on/off button and a suspend-to-sleep button

Serviceability Features

- Dual colored power LED on front of computer to indicate either normal or fault condition
- Diagnostic LED Explanation Table:
 - Power LED will blink red 2 to 5 times, then blink white 2 or more times, then repeat (with beep tones for each blink initially):
 - 2 red + 2 white User must provide file for BIOS recovery (USB storage typically)
 - 2 red + 3 white User must enter a key sequence to proceed with recovery by policy
 - 2 red + 4 white BIOS recovery is in progress
 - 3 red + 2 white Memory could not be initialized
 - 3 red + 3 white Graphics adaptor could not be found
 - 3 red + 4 white Power supply failure / not connected
 - 3 red + 5 white Processor not installed
 - 3 red + 6 white Current processor does not support an enabled feature
 - 4 red + 2 white Processor has exceeded its temperature threshold / system thermal shutdown
 - 4 red + 3 white System internal temperature has exceeded its threshold
 - 5 red + 2 white System controller firmware is not valid
 - 5 red + 3 white System controller detected BIOS is not executing
 - 5 red + 4 white BIOS could not complete initialization / mainboard failure
 - 5 red + 5 white System controller rebooted the system after a health or recovery timer triggered
- HP PC Hardware Diagnostics UEFI:
 - This utility enables hardware level testing outside the operating system on many components. The diagnostics can be invoked by pressing F2 at POST, and is available as a download from HP Support
- System/Emergency ROM
- Flash ROM
- CMOS Battery Holder for easy replacement
- Flash Recovery with Video Configuration Record Software
- 5 Aux Power LED on System PCA
- Processor ZIF Socket for easy Upgrade
- Over-Temp Warning on Screen (Requires IM Agents)
- DIMM Connectors for easy Upgrade
- Clear CMOS Button
- NIC LEDs (integrated) (Green & Amber)
- Dual Color Power and HD LED To Indicate Normal Operations and Fault Conditions
- Color coordinated cables and connectors
- Tool-less Hood Removal
- Front power switch
- System memory can be upgraded without removing the system board or any internal components
- Tool-less Hard Drive, memory & optical drive Removal (For MT, SFF, and DM only)
- Green Pull Tabs, and Quick Release Latches for easy Identification



Miscellaneous Features

Additional Features	Description
Product Orientation	Microtower (MT) can be oriented in a tower (vertical) orientation. Small Form Factor (SFF) can be oriented as either a desktop (horizontal) or a tower (vertical) with optional vertical stand. Desktop Mini (DM) can be oriented as either a desktop (horizontal) or a tower (vertical) with optional vertical stand.
Boot Sectors Protection	MBR and GPT sectors of the hard drive are critical to booting the operating system. By saving the MBR or GPT data (depending on the how the OS was installed), the BIOS will be able to monitor for changes and allow the user to override them with the backup copy at boot-up.
Drive Protection System	DPS Access through F10 Setup during Boot
	A diagnostic hard drive self- test. It scans critical physical components and every sector of the hard drive for physical faults and then reports any faults to the user
	Running independently of the operating system, it can be accessed through a Windows- based diagnostics utility or through the computer's setup procedure. It produces an evaluation on whether the hard drive is the source of the problem and needs to be replaced
	The system expands on the Self-Monitoring, Analysis, and Reporting Technology (SMART), a continuously running systems diagnostic that alerts the user to certain types of failures
SMART Technology (Self-Monitoring, Analysis and Reporting Technology)	Allows hard drives to monitor their own health and to raise flags if imminent failures were predicted
SMART I - Drive Failure Prediction	Predicts failures before they occur. Tracks fault prediction and failure indication parameters such as re-allocated sector count, spin retry count, calibration retry count
SMART II - Off-Line Data Collection	By avoiding actual hard drive failures, SMART hard drives act as "insurance" against unplanned user downtime and potential data loss from hard drive failure
SMART III - Off-Line Read Scanning with Defect Reallocation	IOEDC: I/O Error Detection Circuitry
SMART IV - End-to-End CRC for hard drives	Detects errors in Read/Write buffers on HDD cache RAM

After Market Options

AFTER MARKET OPTIONS

Graphics Solutions	DM	<u>SFF</u>	<u>MT</u>	<u>Ai0</u>	Part Number
AMD Radeon RX 550X 4GB DP Display Card		X			5LH79AA
AMD Radeon R7 430 2GB 2 Display Port Card		X	X		5JW82AA
AMD Radeon R7 430 2GB DP+VGA Card		X	X		5JW81AA
HP DisplayPort™ To HDMI True 4k Adapter	X	X	X	Х	2JA63AA
HP DVI Cable Kit		X	X		DC198A
HP HDMI Standard Cable Kit	X	X	X	X	T6F94AA
HP DisplayPort™ Cable Kit	X	X	X	Х	VN567AA
HP DisplayPort™ To VGA Adapter	X	X	X	Х	AS615AA
HP DisplayPort™ To DVI-D Adapter	X	X	X	X	FH973AA
Desktop Mini Accessories	DM	<u>SFF</u>	MT	<u>Ai0</u>	Part Number
HP Desktop Mini Port Cover v2	X				13L69AA
HP Desktop Mini 2.5" SATA Drive Bay kit v2	X				13L70AA
HP Desktop Mini LockBox V2	X				3EJ57AA
HP Desktop Mini DVD-Writer ODD Expansion Module	X (Either one)				K9Q83AA
HP Desktop Mini I/O Expansion Module	A (EILIIEI OIIE)				K9Q84AA
HP Desktop Mini Security/Dual VESA Sleeve v3	X				13L67AA
HP Desktop Mini Security/Dual VESA Sleeve v3 With Power Supply Holder	x				13L68AA
HP B300 PC Mounting Bracket with Power Supply Holder	x				7DB37AA
HP Desktop Mini Vertical Chassis Stand	X				G1K23AA
HP DM Power Supply Holder Kit v2	X				7DB38AA
Data Storage Drives	DM	<u>SFF</u>	<u>MT</u>	<u>Ai0</u>	Part Number
HP PCIe NVME TLC 256GB SSD M.2 Drive	X	X	X	X	1CA51AA
HP PCIe NVME TLC 512GB SSD M.2 Drive	X	X	X	X	X8U75AA
HP 500GB 7200PRM SATA 6.0Gb/s 3.5" Hard Drive		X	X		QK554AA
HP 1TB 7200rpm SATA 6Gb/s 3.5" Hard Drive		X	Х		QK555AA
HP 9.5mm G3 8/6/4 SFF G4 400 SFF/MT DVD Writer		X	Х		1CA53AA
HP Prodesk 400/600 MT 2 nd 3.5" HDD cage			X		13L71AA

After Market Options

Input Devices	DM	SFF	MT	AiO	Part Number
HP Wired Desktop 320K Keyboard	X	Х	X	X	9SR37AA
HP USB Business Slim CCID SmartCard Keyboard	X	Х	X	X	Z9H48AA
HP PS/2 Business Slim Keyboard		Х	X		N3R86AA
HP Wired Desktop 320MK Mouse and Keyboard	X	Х	X	X	9SR36AA
HP USB Antimicrobial Business Slim Keyboard and Mouse	x	x	x	x	Z9H50AA
HP USB Keyboard	X	Х	X	X	QY776AA
HP USB PS/2 Washable Keyboard & Mouse	X	Х	X	X	BU207AA
HP Wireless Business Slim Keyboard and Mouse	X	Х	X	X	N3R88AA
HP Wired Desktop 320M Mouse	X	Х	X	X	9VA80AA
HP USB Grey v2 Mouse	X	Х	X	X	Z9H74AA
HP PS/2 Mouse		Х	X		QY775AA
HP USB Fingerprint Mouse	X	Х	X	X	4TS44AA
HP USB 1000dpi Laser Mouse	X	Х	X	X	QY778AA
HP USB Optical Mouse	X	X	X	X	QY777AA
Intel® Optane™ Memory	DM	<u>SFF</u>	<u>MT</u>	<u>Ai0</u>	Part Number
512GB Intel [®] Optane™ Memory H10 with SSD	X	Х	X	X	6VF55AA
System Memory	DM	<u>SFF</u>	MT	<u>Ai0</u>	<u>Part Number</u>
HP 32GB DDR4-2666 UDIMM		Х	X		1C918AA
HP 4GB DDR4-3200 UDIMM		Х	X		13L78AA
HP 8GB DDR4-3200 UDIMM		Х	X		13L76AA
HP 16GB DDR4-3200 UDIMM		Х	Х		13L74AA
HP 32GB DDR4-3200 UDIMM		Х	X		13L72AA
HP 4GB DDR4-3200 SODIMM	X			X	13L79AA
HP 8GB DDR4-3200 SODIMM	X			X	13L77AA
HP 16GB DDR4-3200 SODIMM	X			X	13L75AA
HP 32GB DDR4-3200 SODIMM	X			X	13L73AA
Multimedia Devices	DM	<u>SFF</u>	MT	<u>Ai0</u>	Part Number
HP Business Headset v2	X	X	Х	X	T4E61AA
HP S101 Speaker Bar	X	X	Х		5UU40AA
HP UC Speaker Phone v2	X	X	Х		4VW02AA
Communication Devices	DM	<u>SFF</u>	<u>MT</u>	<u>Ai0</u>	Part Number
Intel [®] Ethernet I210-T1 GbE NIC		Х	X		E0X95AA



After Market Options

Security Devices	<u>DM</u>	<u>SFF</u>	MT	<u>Ai0</u>	<u>Part Number</u>
HP Business PC Security Lock v3 Kit		X	X	X	3XJ17AA
HP Dual Head Keyed Cable Lock	X	X	X	X	T1A64AA
HP Keyed Cable Lock 10mm	X	X	X	X	T1A62AA
HP Master Keyed Cable Lock 10mm	X	X	X	X	T1A63AA

Stands and Mounting Accessories	DM	<u>SFF</u>	<u>MT</u>	<u>Ai0</u>	<u>Part Number</u>
HP B250 PC Mounting Bracket	X				8RA46AA
HP B300 PC Mounting Bracket	X				2DW53AA
HP B500 PC Mounting Bracket	X				2DW52AA
HP Quick Release Bracket 2	X			X	6KD15AA
HP Single Monitor Arm				X	BT861AA
HP ProOne G6 VESA Plate with Power Supply Holder				X	13L66AA
HP ProOne G6 Height Adjustable Stand				X	13L65AA

I/O Devices	<u>DM</u>	<u>SFF</u>	<u>MT</u>	<u>Ai0</u>	<u>Part Number</u>
HP DisplayPort Port Flex IO v2	X	X	Х		13L54AA
HP HDMI Port Flex IO v2	X	X	Х		13L55AA
HP Type-C USB 3.1 Gen2 Port Flex IO v2		X	X		13L59AA
HP Type-C USB 3.1 Gen2 Port with 100W PD Flex IO v2	X				13L60AA
HP VGA Port Flex IO v2	X	X	Х		13L53AA
HP Serial Port Flex IO v2	X	X	Х		13L56AA
HP Serial Port Flex IO 2nd	X				13L57AA
HP Internal Serial Port (400)			X		3TK81AA
HP PCIe x1 Parallel Port Card		X	Х		N1M40AA
HP 800/600/400 G3 Serial/ PS/2 Adapter		X	Х		1VD82AA

NOTE: For more detail on HP I/O Devices please refer to the HP FLEX IO Option Cards QuickSpecs. URL is: http://h20195.www2.hp.com/v2/GetDocument.aspx?docname=c06042607



© Copyright 2021 HP Development Company, L.P. All rights reserved.

The information contained herein is subject to change without notice. The only warranties for HP products are set forth in the express limited warranty statements accompanying such products. Nothing herein should be construed as constituting an additional warranty. HP shall not be liable for technical or editorial errors or omissions contained herein. Microsoft and Windows are registered trademarks or trademarks of Microsoft Corporation in the U.S. and/or other countries. Intel, Celeron, Core, Pentium are registered trademarks or trademarks of Intel Corporation in the U.S. and/or other countries. Bluetooth[®] is a trademark of its proprietor, used by HP, Inc. under license. USB Type-C[™] and USB-C[™] are trademarks of USB Implementers Forum. NVIDIA, GeForce and NVS are trademarks and/or registered trademarks of NVIDIA Corporation in the U.S. and other countries. AMD and Radeon are trademarks of Advanced Micro Devices, Inc. ENERGY STAR is a registered trademark owned by the U.S. Environmental Protection Agency. DisplayPort[™] and the DisplayPort[™] logo are trademarks owned by the Video Electronics Standards Association (VESA[®]) in the United States and other countries.



Change Log

Date	Version History	Action	Description of Change
August 26, 2020	From v1 to v2	Addition	DVD-R DL - Up to 6X, DVD+R DL - Up to 6X, DVD-R SL/DL Up to 8X and DVD+R SL/DL Up to 8X on the read/write speed on the blue ray write drive specs on Storage section
			Environmental sections for AiO's completed
September 22, 2020	From v2 to v3	Removal	550W PSU information removed from MT in Power section
October 27, 2020	From v3 to v4	Correction	Processors footnotes and Turbo Boost specs corrected
November 18, 2020	From v4 to v5	Addition	Environmental data for HP ProDesk 400 G7 Microtower PC and HP ProDesk 480 G7 PCI Microtower PC
November 25, 2020	From v5 to v6	Addition	Environmental data for HP ProDesk 400 G7 SFF
December 2, 2020	From v6 to v7	Correction	HDMI versions to 2.0a in port flex sections
December 8, 2020	From v7 to v8	Update	Optional 4 Serial Port PCIe Card not shown call out in 480 G7, 400 G7 MTs and 400 G7 SFF rear images call outs sections
January 20, 2021	From v8 to v9	Update	Graphics Solutions in AMO section updated
February 2, 2021	From v9 to v10	Update	M.2 PCIe ports description updated in call outs and PORTS section for DM and MT´s.
February 24, 2021	From v10 to v11	Update	RAID sentence updated in At a glance section
March 2, 2021	From v11 to v12	Update	Xerox specs and disclaimer updated in Software section
April 16, 2021	From v12 to v13	Correction	Typo in Power Supply section
April 20, 2021	From v13 to v14	Update	Intel [®] I219-LM 1 table
May 4, 2021	From v14 to v15	Update	HP Smart Support and footnote added to software section
June 9, 2021	From v15 to v16	Update	DM/SFF/MT call outs and audio settings updated
July 2, 2021	From v16 to v17	Addition	10 new processors
July 6, 2021	From v17 to v18	Correction	256GB Intel [®] PCIe [®] NVMe [™] QLC + 16GB Intel [®] Optane from 32GB
July 13, 2021	From v18 to v19	Addition	Footnote added to TCO Certified 8.0 in Environmental data for SFF
August 6, 2021	From v19 to v20	Update	System memory in AMO section updated
August 19, 2021	From v20 to v21	Update	Environmental, Weights and dimensions, Power, Miscellaneous features, display specifications and Storage updated / 1TB 5400RPM 2.5in SATA HDD. added

