

20 Native Trees to Plant

Table of Contents

The Secret Life of Trees	Page	I
American Hornbeam	Page	3
Hophornbeam	Page	4
Black Maple	Page	5
Bur Oak	Page	6
Chinkapin Oak	Page	7
Northern Pin Oak	Page	8
Red Oak	Page	9
Shingle Oak	Page	10
Swamp White Oak	Page	11
White Oak		
Basswood/Linden	Page	13
Cockspur Hawthorn	Page	14
Downy Serviceberry		
Hackberry		
Kentucky Coffeetree		
Nannyberry		
Ohio Buckeye		
Pagoda Dogwood		
Shagbark Hickory	Page	21
Witchhazel		
Right Tree, Right Place	_	
Native Trees of Iowa Chart		

The Iowa Department of Natural Resources provides a variety of services to landowners interested in tree planting, forest land management, and much more! To obtain a list of District Foresters and the counties they serve, contact:

Iowa DNR Forestry Bureau
Wallace State Office Building
Des Moines, IA 50319
(515) 281-8681
http://www.iowadnr.com/forestry/

Introduction

If you have ever flown in an airplane over Iowa, you would see that our woodlands are scattered along the rivers and streams and areas too steep to farm. You would also see a green carpet of trees within out cities and towns. Did you know that 90% of the over 2.7 million acres of forest in Iowa is owned by over 138,000 different private owners? Or that 30% of the land cover in a typical Iowa community is covered by trees? Trees are vital for the protection of our drinking water supply, critical for wildlife habitat, and help sustain employment of over 7,000 Iowans in the wood products industry.

This booklet "20 Native Trees to Plant" will help you gain a greater knowledge about Iowa's trees and forests. "I think I shall never see a poem as lovely as a tree" was written by a World War 1 soldier, Joyce Kilmer over 80 years ago. The interest and love of our trees continues for many of us today. Learn about and enjoy Iowa's trees. Consider ways that you can improve our environment by planting and caring for Iowa's trees and forests. Enjoy!

The Secret Life of Trees It Starts with Seeds

Seeds look and feel very differently from each other, but they're all alike in important ways. Each of them is a baby plant with its own food supply, all put together in one handy, self-sealing package. They all have the same needs for growth: moisture, warmth, sunlight, food, and air. And they begin to grow in much the same way: moisture soaks the outer shell of the seed until it becomes soft, the food inside expands as the water enters the seed. If warmth is also present, the shell breaks open and growth begins.

A seed contains everything that's needed to form a new plant. As growth begins, a small root pushes out of the seed and down into the earth to search for water. A tiny stem pushes up through the soil reaching toward the sunlight.

As the plant grows underground, it uses the food stored in the seed. As soon as it pushed out of the ground into the sunlight, it begins to make its own food. Food is make by the leaves' tissues—chlorophyll—acting together with water, air and sunlight to make the kind of sugar that is food for the plant.

The youngest tree that grows from a seed is called a seedling. After a tree reaches a height of six feet or more and its trunk is one of two inches thick, it is called a sapling. The tree continues to grow as long as it lives.

Where Growth Takes Place

Trees have three different growing parts: the root tips, the wood layers, and the buds. The root tips cause the roots to grow longer and spread out in search of more water and minerals. The wood layers are the inside of the tree, under the bark. You'll find wood layers in the trunk and limbs. The buds of the limbs grow longer, making the tree taller and wider. This also makes it possible for the limbs to spread out to receive more sunlight.

By looking at the cross-section of a tree trunk, you can see tree growth from the center toward the outside. Look closely at the top of a stump or the end of a log, and you can see rings in the wood. These rings are made by growing layers of wood; a new layer of wood is added each year. Each layer is made up of a band of lighter colored wood called spring wood and a band of darker wood called summer wood. The spring wood band is usually wider than the summer wood band. They are called annual rings.

Seasons Come, Seasons Go

Seasonal changes bring a lot of variety to a forest. During the spring of the year, forest life is renewed. The flowering plants, including many trees and shrubs, display their showy flowers. The broadleaf trees and shrubs bud out, then begin to cover themselves with new leaves. The evergreens develop new shoots later flare out into the new stems and needles.

During late spring and summer, all the new life that began in the spring is "growing up." The trees in the forest have full sets of leaves. They are adding a new layer of wood around their trunks and spreading their branches wider and higher.

In the fall, the forest changes into a new kind of beauty. The leaves of broadleaf trees, shrubs, and other plants change to brilliant colors of red, yellow, and orange. Many people think frost causes this change. Actually, frost can reduce the brightness of autumn colors. The green color in leaves comes from a green material called chlorophyll. In the fall, when temperatures begin to lower (not yet freezing) and the hours of daylight shorten, the production of the green chlorophyll stops. The chlorophyll that is already in the leaves gradually breaks down until it is completely gone. Other colors in the leaves that have been there all along then show through. These colors are now seen in various shades of reds and yellows. After showing their beauty for several days or weeks, the colorful leaves fall to the ground.

Most of the trees and other plant life shed their seeds before the snow flies so the seeds will be ready to sprout into new plants when the snow melts the next spring.


Death of a Tree

We are part of a living and dying world. Plants and animals are born, grow up, get old, and die. Their places, in turn, are taken by other plants and animals. As each living thing dies, decays, and returns to the soil, it affects the area around it and changes the environment. One plant's death may make it possible for new plants to grow where they could not before.

This article is taken from A Teacher's Guide to Arbor Month. Preprinted with special permission from the Minnesota Arbor Month Committee and the Minnesota Department of Natural Resources.

American Hornbeam

Leaves: Simple, alternate two and one-half to five inches long, oval, rounded or heart-shaped, sharply and doubly serrate.



Buds: Small, one-sixth to one-fourth inches long, narrowly ovate to oblong, pointed, reddish-brown-black, slightly hairy—often downy on edges, frequently with woolly patch of down on tip.

Bark: Smooth, thin, dark bluish gray, fluted with smooth, rounded longitudinal ridges.

Distribution (Range in Iowa): Native across the state of Iowa

Site Characteristics: Moist, but sufficiently drained—rich, wet soils in bottomlands along streams.

Shade Tolerance: Tolerant

Growth Rate: Slow

Height/Spread: 20-30 feet tall, 20-30 feet spread

Growth Habit: Flat or rounded-topped

Uses: Firewood, handles, bows, wedges and sled runners.

Branching Pattern: Alternate

Fruit: Hairy, greenish nutlet attached to the base of a three-lobed leafy bract, a number of which are arranged in a spiral in a 2 to 4 inch, cone-like cluster.

Expected Age: 50-100 years old

Fall Color: Orange to red

Forest Fact: Often confused with Hophornbeam which is also commonly called

Ironwood. Hornbeam is also referred to as blue beech or blue ash. Hornbeam can grow so dense in a mature woodland that it shades the ground bare of woodland plants and new forest regeneration.

Fun Fact: Relatively

disease-free—great yard tree.



Hophornbeam

Black Maple

Leaves: Simple, alternate, two to five inches long, oval-lanceolate, acuminate, rounded or heart shaped, dark green and hairy on top, sharply and doubly serrated, veins forning at ends; petiole one-fourth of an inch long.

Buds: Imbricate, small, one-eighth to one-fourth long, narrowly ovate, pointed,

glabrous or finely downy, green to brown, slightly gummy especially when strongly divergent, terminal absent, scales longitudinally striate.

Bark: Grayish brown, stringy - thin vertical strips, slightly shredded at the ends.

Distribution (Range in Iowa): Native

throughout Iowa

Site Characteristics: Upland wood;

wooded slopes

Shade Tolerance: Tolerant

Growth Rate: Slow

Height/Spread: 30 feet tall, 30 feet spread

Growth Habit: Upright pyramidal Uses: The wood is dense, hard and

beautiful, taking a high polish. However, the small size of trees limits commercial

importance.

Branching Pattern: Alternate

Fruit: Long nut enclosed in a membrane, ovate, three-

fourths to one inch long.

Expected Age: 60-90 years old

Fall Color: Yellow


Forest Fact: Can grow in dense patches shading

the woodland understory bare, often removed prior to timber harvest to allow oak

regeneration to occur

Fun Fact: Great tree for tough sites in urban and yard

settings.



Leaves: Opposite, simple, three to six inches wide, deepley cordate, lobes acute, sides of leaf blade characteristically droop, stipules present, three to five inches

Buds: Plump and gray-dust-brown in color. Two axillary buds at terminal, onehalf to three-fourths as long as terminal.

Bark: Deeply furrowed with long irregular thick plates or ridges (scaly), tremendously variable.

Distribution (Range in Iowa):

Native western ½ of the State of Iowa

Site Characteristics: Moist woods:

wooded slopes

Shade Tolerance: Tolerant **Growth Rate**: Moderate **Height/Spread**: 60 feet tall **Growth Habit**: Upright to oval Uses: Flooring, furniture, cabinets, veneer, musical instruments, bowling

> alleys and billiard cues. Branching Pattern: Opposite

> > Fruit: Samara, glabrous, one to one and threefourths inches long, somewhat horseshoe-shaped withnearly paralled or slightly divergent wings.


Expected Age: 120 to 150 years old Fall Color: Yellow, burnt orange

Forest Fact: Black maple is often considered a cousin to Sugar Maple, but is more drought hardy.

Fun Fact: The great fall colors of black maples enhance tourism to NE Iowa by \$5.9

million annually.





Bur Oak

Chinkapin Oak

Leaves: Simple, rounded lobes, quite variable in shape, usually marked by one deep pair of indentations which divides the leaves into two or more portions; leaves

are somewhat hairy and white

underneath.

Buds: Shiny, oval-shaped, oneeighth to one-fourth inches long, densely covered with fine gray hairs

Bark: Thick, deeply furrowed, whitish to grayish color

Distribution (Range in Iowa):

Native throughout the state

Site Characteristics: Primarily an upland species, occasionally found on stream terraces and floodplains; most abundant forest tree in most of western and parts of north central

Iowa; very adaptable to different soil types.

Shade Tolerance: Intolerant

Growth Rate: Slow



Height/Spread: 60-80 feet tall, 55-60 feet

spread

Growth Habit: Rounded Uses: Pallets and railroad ties Branching Pattern: Alternate

Acorns: Globe shaped, three-fifths to two inches long, sessile or short stalked; cup with a

prominent fringe of soft

bristles around its rim, covering one-third or more of the nut.

Expected Age: 100-180 years in urban area; 200-300

years in a forest

Fall color: Yellowish-brown

Forest Fact: Bur oak is common across the state of Iowa. The thick bark it gets as it gets older protects it from fire. **Fun Fact**: The fringe of soft bristles around the cup of the

acorn is where this tree gets its name; a common savanna tree in pre-pioneer forests.

Leaves: Alternate, simple, obvate to oblong-obvate, four to ten inches long, rarely rounded at base, lower portion of leaf with

two to three pairs.

Buds: Light brown, conical shaped, one-sixth to one-fourth long.

Bark: Ashy-gray, rough and flaky. **Distribution (Range in Iowa)**:

Eastern to southern Iowa

Site Characteristics: Exposed bluffs;

rocky slopes

Shade Tolerance: Intolerant

Growth Rate: Slow

Height/Spread: 50-75 feet tall, 40-60

feet spread

Growth Habit: Pyramidal

Uses: Wood is often combined with and

sold as white oak. One time used by native peoples and pioneers as a source of

food.

Branching Pattern: Alternative



Fruit: Acorn, subsessile, three-fourths to one inch long, one-half enclosed by a thin cup, scales small, depressed.

Expected Age: 120-180 years old

Fall Color: Yellow to orange-brown to brown.

Forest Fact: Great source of mast or acorns for native wildlife. Very

adaptable for yard tree use.


Fun Fact: Chinkapin oak acorns are the sweetest and least bitter of any eastern oak, and can be eaten raw.



Northern Pin Oak

Red Oak

Leaves: Simple, alternate, sharp-lobed and bristle-tipped, 3-7 inches long and 5-7 lobes with sinuses reaching to leaf mid-vein. They are shiny, dark green and leathery.



Buds: Ovoid, one-fourth of an inch long

Bark: Dark brown to gray brown, smooth, with shallow, connected fissures.

Distribution (Range in Iowa): Northern Iowa

Site Characteristics: Open, sandy upland woods

Shade Tolerance: Intolerant Growth Rate: Moderate Height/Spread: 50-70 feet tall,

Growth Habit: Irregular

Uses: Furniture, flooring, and interior

finishing

Branching Pattern: Random

Fruit: Oval acorns, often striped, smooth and brown with a cap covering almost

one-half. Produced every other year **Expected Age**: 60-90 years old

Fall Color: Red

Forest Fact: Small acorns are favorite wildlife food of

deer, turkey and native songbirds

Fun Fact: Northern pin oak is useful for rehabilitating disturbed sites because of its deep root system, low water potential threshold for stomatal closure and ability to adjust

osmotically.



Leaves: Simple, pointed, seven to eleven lobed, five to nine inches long, with slender petioles one to two inches long; upper surface shiny and dull green; lower surface paler and shiny except for small tufts of hairs in the axils of the bigger veins

Buds: One-eighth to three-eighths inches long, oval-shaped, shiny or hairy at the tip **Bark**: "Striped look" on upper trunk, light gray to black colored on the lower trunk, thick plates and deeply furrowed; inner bark is a light red

Distribution (Range in Iowa): Native across the state

Site Characteristics: One of our most common and widely distributed oaks and lives on a variety of sites—most commonly found on moist, well-drained, sheltered slopes

Shade Tolerance: Intolerant **Growth Rate**: Moderate to fast

Height/Spread: 70-80 feet tall, 40-60 feet spread

Uses: Furniture, veneer, flooring, pallets, boxes and crates, agricultural implements,

lumber, firewood, and landscaping **Branching Pattern**: Alternate

Acorns: One-half to one inch long; sessile;

oval-shaped; cups red-brown

Expected Age: 80-120 years in urban areas;

150-180 in a forest


Fall Color: Red, orange-red, or deep reddish-

brown

Forest Fact: One of the fastest growing oak

if in the sun, it is highly valued as a timber tree.

Fun Fact: Valuable for wildlife.






Shingle Oak

Swamp White Oak

Leaves: Simple, alternate, oblong or lanceolate, two and one-half to six inches long, acute at apex with bristle-like tip, dark green above, pale green or brown below; petiole one-fourth to five-eighths long.



Expected Age: 60-0 years old Fall Color: Red-orange, brown Forest Fact: This is the easiest oak to transplant and grows in tough dry locations.

Fun Fact: This tree has willowlike leaves **Buds**: Imbricate, round, sharp pointed, one-eighth to one-fourth long, brown, slightly hairy.

Bark: Grayish-brown, board low ridges separated by shallow furrows.

Distribution (Range in Iowa): southern 1/3 of Iowa

Site Characteristics: dry hillsides Shade Tolerance: Intermediate

Growth Rate: Slow


Height/Spread: 45 feet tall

Growth Habit: Rounded, pyramidal **Uses**: Street tree, shingles and general

construction

Branching Pattern: Alternate

Fruit: Nut, short-stalked about five-eighths inches long, one-third to one-half enclosed in thin cup with red-brown scales.



Leaves: Simple, alternate, oval shaped, three to seven inches long, coarsely sinuate-dentate with six to ten pairs of coarse obtuse teeth, or sometimes lobed, dark green above, white or gravish green and velvety below, leathery in texture; petiole

one-half to three-fourths inches long.

Buds: Imbricate, broadly ovate, light chestnut brown

Bark: Flaky, grayish brown, divided by deep longitudinal fissures into long flat ridges.

Distribution (Range in Iowa): Eastern ½ of Iowa

 ${\bf Site\ Characteristics} : \ Low, \ moist\ conditions$

and bottomlands.

Shade Tolerance: Intermediate

Growth Rate: Slow

Height/Spread: 50-70 feet tall, 50-70 feet

spread

Growth Habit: Pyramidal to broad

Uses: Excellent shade tree Branching Pattern: Alternate

Fruit: Acorn about one inch long, usually paired one-third

covered by the involucre, light brown nut. **Expected Age**: 120-160 years old

Fall Color: Usually yellow, sometimes red or purple

Forest Fact: Great wildlife tree due to its acorns which are

the last to fall in the Autumn.

Fun Fact: Often confused with Bur or White Oak – but more

tolerant of wet soils.





White Oak

Basswood/Linden

Leaves: Simple, seven to nine lobed, five to nine inches long with petioles one-half to one inch long; lobes with rounded tips, surfaces green shiny

Buds: Blunt pointed, shiny, one-eighth to three-sixteenths inches long

Bark: Light gray, often furrowed with blocky ridges on older trees, turning whitish

with age.



Distribution (Range in Iowa):

Native in eastern, central and southern Iowa

Site Characteristics: One of the most abundant native trees throughout its broad range, it lives on the drier uplands woods, but can also found on moist slopes Shade Tolerance: Intolerant

Growth Rate: Slow

Height/Spread: 80-100 feet tall,

40-70 feet spread

Growth Habit: Rounded

Uses: Principal wood for mine timbers, railroad ties, flooring, firewood and whiskey barrels; it is also used for fencing and posts, and is a popular paneling and furniture choice, especially for desks and tables.

Branching Pattern: Alternate

Acorns: One-half to three-fourth inches long, oblong and sessile **Expected Age**: 100-150 years in urban areas; 200-400 in a forest

Fall Color: Turns rich purple color in October, then fades to reddish-brown and

then to light brown

Forest Fact: Highly valued timber tree used for barrels due to its dense and non

porous wood.

Fun Fact: Valuable for wildlife; turkey, deer, squirrels and blue jays all love this tree's sweet acorns.



Leaves: Simple, alternate, nearly round in outline, three to six inches long with petioles one and one-half to two inches long; margins toothed; base heart shaped and often unequal, surfaces shiny

except for small tufts of hairs in the vein axils.

Buds: Shiny, three-sixteenths to onefourth inches long, lopsided (almost heart-shaped), with two or three usually bright red scales, the terminal bud absent.

Bark: Smooth, light gray on young trees; becoming shallowly furrowed with long, narrow, parallel ridges.

Distribution (Range in Iowa):

Native throughout the state **Site Characteristics**: Moist, upland woods throughout Iowa, especially on sheltered, north and east facing slopes in stream valleys

Shade Tolerance: Tolerant Growth Rate: Moderate

Height/Spread: 75-90 feet tall, 50-60 feet spread

Growth Habit: Oval

Uses: Boxes, crates, barrels, musical instruments, Venetian blind slats and veneer

Branching Pattern: Alternate

Fruit: Dry, globe-shaped drupe one-fourth to one-third in diameter, often persisting in winter


Expected Age: 60-80 years in urban area; 100-

120 years in a forest

Fall color: Yellow

Forest Fact: Basswood when it gets large often get hollow and makes a great wildlife den and roosting tree.
Fun Fact: White blossoms can be found on this tree in

the spring; attracts honey bees.






Cockspur Hawthorn

Downy Serviceberry

Leaves: Simple, Alternate, one to four inches long, sharply serrate, shiny dark green; petiole one-fourth to one-half of an inch long.

Buds: Single or multi-branched in spine formation, sessile, round or oblong-ovoid with six exposed red to reddish brown scales.



Bark: Combination of brown and gray, often exfoliating slightly on older wood to expose an orange-red to rustcolored under bark.

Distribution (Range in

Iowa): Native to eastern half

of Iowa

Site Characteristics: Open, upland woods, pastures

Shade Tolerance:

Intermediate

Growth Rate: Slow **Height/Spread**: 20-30 feet tall, 20-35 foot spread

Growth Habit: Broad-rounded

Uses: Ornamental

Branching Pattern: Alternate

Fruit: Pome-like drupe, deep red, three-eighths to one-half of an inch in diameter.

Expected Age: 60-90 years old **Fall Color**: Orange to scarlet

Forest Fact: Strong scent of flowers draws bees and other insects.

Fun Fact: The long vicious thorns not only serve as protection but also provide a bit of character in the winter months when the tree has lost its leaves.



Leaves: Alternate, simple, ovate, long-pointed at the tip, tapering or rounded at the base, finely toothed, smooth or slightly hairy, 2 1/2" - 4" inches long, prominent network of veins; shiny green above,

yellow-green with tiny black dots below;

leaf stalks wavy-edged.

Buds: Red, nearly smooth, long-pointed.

Bark: Red-brown, broken into an

irregular pattern

Distribution (Range in Iowa):

Native throughout state

Site Characteristics: Upland wood Shade Tolerance: Iintermediate

Growth Rate: Moderate

Height/Spread: 15-30 feet tall, 15-25

feet spread

Growth Habit: Rounded

Uses: Great for wildlife, wind-breaking, attracts birds, good landscape tree.

Branching Pattern: Alternate

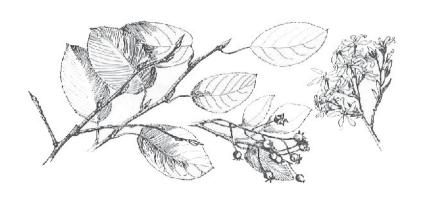
Fruit: Drupes oval to ellipsoid, blue-black, up to 1/2 inch long.

Expected Age: 15-30 years old

Fall Color: Red-purple

Forest Fact: Great plant for native wildlife habitat.


Fun Fact: The fruits are edible.



Hackberry

Kentucky Coffeetree

Leaves: Simple, alternate, wider at the base of the leaf, two and one-half to four inches long with petioles one-third to one-half inches long, margins toothed, veins



forming a network near the margin, often has nipple-like growths

Buds: About one-eighth of an inch long, oval to triangular shaped, closely appressed to the twig, the terminal absent, usually three or four visible bud scales, light brown, finely and rather inconspicuously hairy

Bark: Grayish color with warty like growth

Distribution (Range in Iowa): Native throughout the state Site Characteristics: Moist, low-lying woods; adaptable to most soils

Shade Tolerance: Tolerant **Growth Rate**: Slow

Height/Spread: 40-60 feet tall, 40-50 feet spread

Growth Habit: Upright

Uses: Furniture, millwork, sporting goods, and veneer for plywood and

containers; good for wildlife **Branching Pattern**: Alternate

Fruit: A dark purple drupe about one-third of an inch in diameter; small, hard, one-seeded pit surrounded by a thin flesh that tastes something like a prune or date **Expected Age**: 80-100 years in urban areas; 100-120

in a forest


Fall Color: Yellowish-green

Forest Fact: Limited commercial value – but hardy and adaptable tree for yards and street areas.

Fun Fact: Hackberries are a favorite food of robins, flickers, cardinals, cedar waxwings, brown thrashers, and several other small birds.



Leaves: Alternate, twice pinnately compound, two to three inches long, pointed at the tip, dark blue-green



Buds: Lateral buds sunken into bark, brown, hairy, two at each leaf scar Bark: Smooth, dark brown to gray, deeply furrowed with curved scales. Distribution (Range in Iowa):

Native across the state

Site Characteristics: Moist, wooded

ravines, alluvium

Shade Tolerance: Intolerant Growth Rate: Moderate

Height/Spread: 60-75 feet tall, 40-50 Growth Habit: Oval and rounded Uses: Cabinets, railroad ties, fence posts and rails, general construction, railway sleepers, bridge timbers, sills, interior finish, fuel.

Branching Pattern: Alternate

Fruit: Red-brown, flat and leathery legume bean pod, pointed, four to six inches long, hard seeds imbedded in a sweet pulp.

Expected Age: 80-100 years old



Fall Color: Yellow

Forest Fact: Hardy tree free of insect or disease issues. Underused in yard and street plantings.

Fun Fact: The seeds were used by the pioneers as a coffee substitute ("coffeetree"). When young tree appears to be a "broomstick" due to limited early branches – but within 10 years has a full set of strong branches.

Nannyberry

Ohio Buckeye

Leaves: Simple, alternate, one to three inches long, pointed and finely-toothed; petiole three-eighths to one and one-fourth inches.

Buds: Terminal-present, five to seven scaled, imbricate, narrowly ovate, sharply pointed with silky hair at apex. **Bark**: Smooth but streaked with fissures, gray. Old age leads to ridges,

furrows and scales.

Distribution (Range in Iowa):

Eastern 2/3's of Iowa

Site Characteristics: Moist or rocky

wooded slopes

Shade Tolerance: Tolerant Growth Rate: Moderate

Height/Spread: 20-30 feet tall, 10-20

foot spread

Growth Habit: Rounded

Uses: Handles


Branching Pattern: Alternate Fruit: Berry-like pone, orange-shaped, one-fourth to one-third in diameter Expected Age: 60-90 years old Fall Color: Orange to red

Forest Fact: Understory tree that has fragrant white flowers in the spring. Can have a single trunk or be multi-stemmed. Fruit is a favorite of native songbirds.

Great underused tree for yards.

Fun Fact: The fruit makes a delicious pie—as long as you get to picking before the

birds do!



Leaves: Opposite, palmately compound, five leaflets, elliptic to obovate, three to six inches long, finely serrate, medium to dark green; petiole about three to six inches long.

Buds: Imbricate, ovoid, sessiole, terminal about two-thirds of an inch long, brown with prominently keeled scales, hairy on margins, lateral buds smaller, sticky to the touch.

Bark: Ash gray, deeply fissured and plated. Distribution (Range in Iowa): Eastern Iowa and along the Des Moines/Raccoon River

Valleys

Site Characteristics: Moist or sandy

lowland woods

Shade Tolerance: Tolerant **Growth Rate**: Moderate

Height/Spread: 20 to 40 feet tall, 20 to 40 feet

spread, can get up to 80 feet spread

Growth Habit: rounded

Uses: Artificial limbs, boxes, crating, trunks,

signs, and flooring.



Branching Pattern: Opposite

Fruit: capule, light brown, one to two inches long, broadly round with a prickly cover.

Expected Age: 60-80 years old Fall Color: Borwn-red to orange **Forest Fact:** favorite food of native

wildlife


Fun Fact: Holding a "buckeye nut" in your pocket is considered good luck.



Pagoda Dogwood

Shagbark Hickory

Leaves: Simple, opposite but crowded at the ends of branches, whorled-looking, elliptic-ovate, two to five inches long, wide, medium to dark green beneath, five to six pairs of veins; petiole: one to two inches long.



Buds: Flower, one-fourth long, purplish, vegetative, slightly hairy. **Bark**: Smooth, purplish-green

Distribution (Range in Iowa):

Eastern 1/2 of Iowa

Site Characteristics: Moist,

upland woods

Shade Tolerance: Tolerant

Growth Rate: Slow

Height/Spread: 15 to 25 feet tall,

20-30 feet spread

Growth Habit: Rounded

Uses: Weaving shuttles, spool and bobbin heads, small pulleys, skewers, golf club heads, tool handles, charcoal for gunpowder, red dye from

 $bark\ of\ roots,\ medicine\ from\ stem\ bark.$

Branching Pattern: Layered

Fruit: Drupe, bluish black, one-fourth to one-third

across.

Expected Age: 40-60 years old

Fall Color: Deep red

 $Forest\ Facts:\ Only\ native\ dogwood\ tree\ species$

in Iowa.

Fun Fact: Prefers acid soils, but tolerates alkaline

soils.



Leaves: Compound, eight to fourteen inches long, leaflets five in a bunch, finely toothed, and shiny; the terminal three leaflets four to seven inches long, with the

other two smaller.

Buds: Oval-shaped, the terminal bud one-half to three-fourth inches long and the laterals smaller; the outer bud scales are dark brown and smaller; the outer bud scales are dark brown and almost shiny; the inner scales yellowish-brown and hairy.

Bark: Slate gray, bark runs vertically and curves away from the trunk at one or both ends—giving the tree a "shaggy" appearance

Distribution (Range in Iowa):

Native west to the Des Moines and Raccoon rivers in central Iowa to the Missouri River in southern Iowa.

Site Characteristics: Upland, well-

drained woodlands

Shade Tolerance: Intermediate

Growth Rate: Moderate

Height/Spread: 70-80 feet tall, 30-40 feet spread

Uses: handles of striking tools (hammers, axes, etc.) charcoal, firewood, skis and other sporting goods.

Branching Pattern: Alternate

Fruit: a nut one to two and one-half inches long, one-eighth to one-half of an inch thick, which splits open at maturity; it is green at first, then turns almost black.

Expected Age: 80-100 years in urban areas; 150-200 in a forest

Fall Color: Yellowish-green

Forest Fact: Great wildlife tree Fun Fact: It was the principal wood used for pioneer wagon wheels, valued as firewood.



Witchhazel

Leaves: Alternate, simple, obovate or elliptic, obtusely short-acuminate, narrowed toward the base and subcordate, three to six inches long, medium to dark green with five to seven pairs of veins,

petioles one-fourth to one-half long.

Buds: Naked, brownish, tomentose, flower buds—stalked, globose, usually three or four on a stalk.

Bark: Smooth gray to grayish brown.

Distribution (Range in Iowa): Eastern ½ of Iowa Site Characteristics: Moist, wooded, north-facing slopes

Shade Tolerance:

Intermediate





Growth Rate: Moderate

Height/Spread: 15-20 feet tall, 15-20 feet spread **Growth Habit**: Rounded and vase-shaped

Uses: As a traditional remedy, used internally and as a liniment, it is applied to varicose veins and hemorrhoids and any swollen engorged tissues. Used also to treat diarrhea—still commonly used as a remedy today.

Branching Pattern: Alternate

Fruit: Capsule, one-half long, dehiscing at the distal end

Expected Age: 20-40 years old

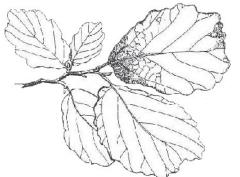
Fall Color: Golden yellow

Forest Fact: Low growing – small tree

in the woodland understory

Fun Fact: Has supposed magical healing powers from sap extract: Used in making divining rods and worn to mend a

broken heart.



Right Tree, Right Place

Why are you considering tree planting? Trees are for a lifetime, so it pays to spend time now making sure you get the best to start with. Think clearly about the purpose of your new tree.

Choose your planting site carefully. Look up, look around, and look down. Is the site wet or dry, sunny or shady? The tree you plant today could eventually reach 40 to 100 feet in height depending on the species selected. Give your tree plenty of room to grow. Your planting site should be 15 to 30 feet away from buildings and power lines so that it won't cause damage and need massive pruning later. Consider locations of sewers and underground utilities—call 1-

800-292-8989 two working days before you dig to get exact locations.

Select the best species. Select the species and cultivar (variety) to plant that best matches the reasons why you are planting and the site conditions.

Types of Trees. Trees come in three forms: bareroot, containerized and ball and burlap (B&B). Bareroot trees, although less expensive, have no soil around their roots and need to be planted promptly—most commonly available bareroot tree seedlings 8 to 18 inches tall.

Containerized landscape trees—placed or grown in a pot, cost a bit more, but have some flexibility in storage and planting timing. Balled & burlap landscape trees with the original soil around their roots are most expensive, but usually result in better survival. When receiving your tree, look at the form, examine it for broken branches. Are the leaves and buds healthy and green? Are the roots moist?

The best time to plant. Trees can be planted anytime the ground and weather conditions permit (ex. ground not frozen or temperature not 100 degrees F). Actually, the best time to plant trees in Iowa is during the early Spring (April 1-May 30) and the late summer and early fall (August 15-November 15). Great care should be exercised to keep tree roots out of direct sunlight and strong drying winds when the temperature exceeds 50 degrees F.




Planting a seedling. Dig a hole a little deeper then the length of the roots. Place the seedling in the hole with all the roots pointing into the hole, fill around it with soil. Then gently pull the trunk of the seedling up slightly to straighten out the roots. Squeeze the air pockets out of the soil, (but don't pack it too tight) and water thoroughly.

Planting a landscape tree. Dig a hole at least twice as wide as the roots and deep enough to allow roots to sit on level with or slightly higher than the surrounding

area. Remove all the containers, or the wire baskets, place tree in hole and remove or pull back the burlap. Fill in the hole with excess soil, tap the soil, and water thoroughly.

Give special care to your tree during early weeks of life. Use mulch like wood chips, to conserve moisture, reduce weed competition and eliminate potential dangers from lawn mowers and weed eaters.



Do not use grass clippings. Water your tree at least once every 7-10 days heavily to encourage deep roots—do not water every day—shallow roots will result. Approximately 5-12 gallons per week is needed to keep your tree thriving.

Glossary

Acid soil - Soil with a pH of 1.0 to 6.9; contains little lime

Acuminate - Tapering to a slender point

Akaline soil - Soil with a pH of 7.1 to 14.0

Apex - Narrowed or pointed end

Cordate - Shaped like a heart

Divergent - Spreading apart; pointing away

Drupe - A stone fruit, such as a plum

Fissures - A narrow opening or crack of considerable length and depth

Gabrous - Smooth, shiny; not hairy

Imbricate - Lying lapped over each other in a regular order

Lobed - Divided into rounded, incompletely separate sections

Ovate - Shaped like an egg

Petiole - Supporting stalk of a leaf

Samara - A light, winged fruit

Serrate - Notched or toothed on the end

Sinuate dentate - Having between wavy and pointed projections

Sinus - Indentation between two leaf lobes

Stipules - Either of a pair of appendages born at the base of a leaf

Terminal buds - Situated at the end of a branch

Tomentose - Covered with densely matted hairs

Understory - Vegetative layer between forest canopy and ground cover

For more information...

Check out the following sources for even more information about trees:

A Guide to the Trees of Utah and the Intermountain West by Michael Huhns. Utah State University Press, Logan, 1998.

Forest and Shade Trees fo Iowa by Peter J. Van Der Linden and Donald R. Farrar. Iowa State University Press, Ames, 1984.

Manual of Woody Landscape Plants; Their Identification Ornamental Characterisites, Culture, Propagation and Uses by Michael A. Dirr. Stipes Publishing Company, Champaign, IL, 1990.

Native Trees for Urban and Rural America: A Planting Design Manual for Environmental Designers by Gary L. Hightshoe. Iowa State University Research Foundation, Ames, 1978.

For a listing of trees that grow naturally in Iowa, see: http://www.ag.iastate.edu/departments/forestry/ext/native.html.

For additional information about many species, including information on where they grow and range maps, see: http://www.na.fs.fed.us/spfo/pubs/silvics_manual/table_of_contents.htm.

For more information on Plant Hardiness Zones, see The United States National Arboretum USDA Plant Hardiness Zone Map at: http://www.ars-grin.gov/ars/Beltsville/na/hardzone/ushzmap.html.

Common Name	Scientific Name	Height		Growth	Shade	Natural Habitat	
		ft	m	Rate	Tolerance	Soils/Site	
American Basswood	Tilia americana	80	24	fast	tolerant	moist, upland woods & slopes; protected bluffs & ravines	
American Elm	Ulmus americana	70	21	medium	intermediate	woods; especially alluvial flats	
American Hazelnut	Corylus americana	15	5	medium	intermediate	woodland openings and borders	
American Hornbeam	Carpinus caroliniana	35	11	slow	very tolerant	moist, but sufficiently drained	
Balsam Fir	Abies balsamifera	50	15	slow	very tolerant	steep, N-facing bluffs, limited to extreme NEIowa	
Balsam Poplar	Populus balsamifera	50	15	fast	very intolerant	moist woods; woodland edges	
Beaked Hazelnut	Coryluscomuta	6	2	medium	intermediate	N-facing wooded slopes; algific talus slopes	
Bebb Willow	Salix bebbiana	25	8	fast	intolerant	moist ground; N-facing talus slopes; fens	
Bigtooth Aspen	Populus grandidentata	45	14	fast	very intolerant	moist to dry; usually upland woods	
Bitternut Hickory	Carya cordiformis	70	21	slow	intolerant	upland woods; wooded slopes; bluffs	
Black Ash	Fraxinus nigra	50	15	medium	intolerant	moist, wooded slopes; alluvium	
Black Cherry	Prunus serotina	50	15	medium	intolerant	moist, wooded slopes; upland woods	
Black Maple	Acernigrum	60	18	medium	very tolerant	moist woods; wooded slopes	
Black Oak	Quercus velutina	60	18	medium	intermediate	upland woods; sandy, alluvial flats	
Black Walnut	Juglans nigra	80	24	fast	intolerant	moist woodlands; especially alluvial woods	
Black Willow	Salix nigra	50	15	fast	very intolerant	streambanks; lake margins; alluvial woods	
Blackhaw Viburnum	Viburnum prunifolium	12	4	slow	intermediate	woodland borders	
Blackjack Oak	Quercus marilandica	35	11	slow	intermediate	upland woods; SE Iowa	
BlueAsh	Fraxinus quadrangulata	40	12	medium	intermediate	rocky bluffs	
Boxelder	Acer negundo	50	15	fast	tolerant	alluvial woods; moist, disturbed areas; riparian areas	
Buffaloberry	Sheperdia argentea	8	2	medium	intermediate	dry uplands; loess bluffs; prairie-woodland edges	
Bur Oak	Quercus macrocarpa	100	30	slow	intermediate	dry uplands; slopes	
Butternut	Juglans cinerea	60	18	slow	intolerant	moist, wooded slopes; alluvial woods	

Common Name	Scientific Name	Heig	ght	Growth	Shade	Natural Habitat
		ft	m	Rate	Tolerance	Soils/Site
Canada Plum	Prunus nigra	20	6	medium	intolerant	steep, N- or E-facing, wooded slopes
Canadian Yew	Taxus canadensis	3	1	slow	tolerant	rocky bluffs; moist wooded slopes
Chinkapin Dwarf Oak	Quercus prinoides	20	6	slow	intolerant	dry ridges; rocky bluffs
Chinkapin Oak	Quercus muhlenbergii	50	15	slow	intolerant	exposed bluffs; rocky slopes
Chokecherry	Prunus virginiana	20	6	medium	very intolerant	open woods; woodland borders; rocky bluffs
Cockspur Hawthorn	Crataegus crus-galli	20	6	slow	intermediate	open, upland woods; pastures
Common Juniper	Juniperus communis	10	3	medium	intolerant	dry, wooded bluffs; rocky slopes
Common Pawpaw	Asimina triloba	25	8	medium		wooded alluvium; wooded slopes: limited to southern IA
Common Persimmon	Diospyros virginiana	40	12	slow	very tolerant	sandstone bluffs
Cottonwood	Populus deltoides	100	30	very fast	very intolerant	moist habitats; ususally on alluvium; riparian areas
Coyote Willow	Salix exigua	25	8	fast	intolerant	streambanks; sandbars; alluvial bottoms
Dotted Hawthorn	Crataegus punctata	25	8	slow	intermediate	open woods; pastures
Downy Hawthorn	Crataegus mollis	30	9	slow	intermediate	open, upland woods; sandy alluvium; openings
Downy Serviceberry	Amelanchier arborea	25	8	medium	tolerant	moist, wooded slopes; rocky, wooded slopes
Eastern Red Cedar	Juniperus virginiana	40	12	medium	very intolerant	dry, open woods; rocky bluffs; pastures
Eastern Redbud	Cercis canadensis	15	5	slow	tolerant	wooded ravines; wooded bluffs; alluvium; southern IA
Eastern Wahoo	Euonymus atropurpureus	15	5	medium	tolerant	moist woods
Elderberry	Sambucus canadensis	8	2	fast	intermediate	edges of moist woods; shorelines; fencerows
Fleshy Hawthorn	Crataegus succulenta	30	9	slow	intermediate	open woods; woodland edges
Gray Dogwood	Cornus racemosa	10	3	medium	tolerant	upland woods
Green Ash	Fraxinus pennsylvanica	60	18	fast	tolerant	alluvial or low, moist woods
Hackberry	Celtis occidentalis	60	18	slow	intermediate	moist low woods; open, disturbed soil
Heart-Leaved Willow	Salix rigida	10	3	fast	very intolerant	streambanks; wet lowlands; ditches

Common Name	Scientific Name	Heig	ght	Growth	Shade	Natural Habitat
		ft	m	Rate	Tolerance	Soils/Site
Honeylocust	Gleditsia triacanthos	70	21	fast	intolerant	alluvial woods; old pastures; sandy prairies
Hoptree / Water Ash	Ptelea trifoliata	15	5	slow	intermediate	along streams; rocky bluffs; sandy habitats
Hortulan Plum	Prunus hortulana	15	5	medium	very intolerant	road cuts; low woods
Inland Serviceberry	Amelanchier interior	20	6	medium	tolerant	dry sandstone ledges
Ironwood	Ostria virginiana	30	9	slow	tolerant	upland wood; wooded slopes
Kentucky Coffeetree	Gymnocladus dioicus	60	18	medium	intolerant	moist, wooded ravines; alluvium
Margaret's Hawthorn	Crataegus margaretta	30	9	slow	intermediate	upland woods; slopes; open alluvial woods
Meadow Willow	Salix petiolaris	10	3	fast	very intolerant	moist prairie remnants; marsh edges; fens
Mexican Plum	Prunus mexicana	20	6	medium	very intolerant	roadsides; fencerows
Missouri River Willow	Salix eriocephala	40	12	fast	intolerant	streambanks; wet lowlands; ditches
Mountain Maple	Acer spicatum	20	6	slow	tolerant	steep, moist, N- & E-facing wooded slopes
Nannyberry	Viburnum lentago	15	5	medium	intermediate	upland woods
Northern Pin Oak	Quercus ellipsoidalis	50	15	medium	intolerant	open, sandy, upland woods
Ohio Buckeye	Aesculus glabra	50	15	medium	tolerant	moist or sandy, lowland woods
Pagoda Dogwood	Cornus alternifolia	20	6	slow	tolerant	moist, upland woods
Paper Birch	Betula papyrifera	70	21	fast	intolerant	steep, sheltered, rocky bluffs; N-facing slopes; NE Iowa
Peachleaf Willow	Salix amygdaloides	40	12	fast	intolerant	along streams
Pear Hawthorn	C. calpodendron	30	9	slow	intermediate	prairie openings in upland woods; edges
Pecan	Carya illinoensis	70	21	slow	intolerant	alluvial woods; SE Iowa
Pignut Hickory	Carya glabra	70	21	slow	intermediate	dry, upland woods
Pin Cherry	Prunus pennsylvanica	30	9	fast	very intolerant	woods; clearings
Pin Oak	Quercus palustris	60	18	slow	intolerant	alluvialwoods
Post Oak	Quercus stellata	30	9	slow	intolerant	dry, open, upland woods; SE Iowa

Common Name	Scientific Name	Heig	ht	Growth	Shade	Natural Habitat
		ft	m	Rate	Tolerance	Soils/Site
Prairie Crabapple	Malus ioensis	22	7	medium	intolerant	dry, bushy uplands; open woods; prairie remnants
Prickly Ash	Z. americanum	12	4	slow	intolerant	edges; upland woods; openings
Pussy Willow	Salix discolor	15	5	fast	intolerant	streambanks; low prairies; marsh edges
Quaking Aspen	Populus tremuloides	40	12	fast	very intolerant	open woods; moist praries; woodland edges
Red Maple	Acer rubrum	50	15	medium	tolerant	wooded bluffs
Red Mulberry	Morus rubra	35	11	medium	tolerant	moist, alluvial woods; wooded slopes
Red Oak	Quercus rubra	70	21	medium	intermediate	moist, upland woods
Red-Osier Dogwood	Cornus stolonifera	8	2	fast	tolerant	shores; lake & pond margins; fens
River Birch	Betula nigra	80	24	fast	intolerant	alluvial woods; stream margins
Rock Elm	Ulmus thomasii	70	21	medium	intermediate	bases of moist, wooded slopes
Rough-Leaf Dogwood	Cornus drummondii	8	2	medium	tolerant	moist woods; along streams; woodland borders
Roundleaf Dogwood	Cornus rugosa	8	2	medium	tolerant	rich, upland woods; N-facing, wooded slopes
Roundleaf Serviceberry	A. sanguinea	20	6	medium	tolerant	sandstone ledges; algific slopes
Sandbar Willow	Salix interior	30	9	fast	intolerant	streambanks; sandbars; alluvial bottoms
Saskatoon Serviceberry	Amelanchier alnifolia	18	5	medium	tolerant	thickets; margin of lakes
Shagbark Hickory	Carya ovata	70	21	slow	intermediate	dry, upland woods; bluffs; statewide
Shellbark Hickory	Carya laciniosa	70	21	slow	very tolerant	alluvial woods; southern Iowa
Shingle Oak	Quercus imbricaria	45	14	slow	intermediate	bottomlands; dry hillsides; southern Iowa
Shining Willow	Salix lucida	25	8	fast	intolerant	low, moist ground; lakeshores; streambanks; fens
Showy Mountainash	Sorbus decora	20	6	medium	intolerant	hedges; woodland margins; sandstone outcrops
Silky Dogwood	Cornus obliqua	10	3	medium	tolerant	wet thickets; low woods; wet prairies
Silver Maple	Acer saccharinum	120	36	very fast	tolerant	alluvial woods; riparian areas
Slippery Elm	Ulmus rubra	60	18	medium	tolerant	wooded slopes & bluffs

Common Name	Scientific Name	Heig	ht	Growth	Shade	Natural Habitat
		ft	m	Rate	Tolerance	Soils/Site
Smooth Sumac	Rhus glabra	15	5	medium	intermediate	woodland openings; edges; disturbed areas
Speckled Alder	Alnus incana	30	9	medium	intermediate	sandy soil in alluvial woods; streamsides; seeps
Staghorn Sumac	Rhus typhina	20	6	medium	intermediate	dry openings in woods; edges; rocky slopes
Sugar Maple	Acer saccharum	60	18	medium	very tolerant	moist woods; wooded slopes
Swamp White Oak	Quercus bicolor	70	21	slow	intermediate	alluvial woods
Sycamore	Platanus occidentalis	100	30	fast	intermediate	alluvial woods
White Ash	Fraxinus americana	70	21	medium	intolerant	upland woods
White Oak	Quercus alba	100	30	slow	intermediate	uplands woods; dry slopes
White Pine	Pinus strobus	90	27	medium	intermediate	sandy or rocky, steep, wooded slopes & ledges
Wild Plum	Prunus americana	20	6	fast	very intolerant	fencerows; woodland edges; open woods
Witchhazel	Hamamelis virginiana	10	3	medium	intermediate	moist, wooded, N-facing slopes
Yellow Birch	Betula alleghaniensis	100	30	medium	intermediate	N-facing, rocky, wooded slopes

Adapted from:

Trees and Shrubs Native to Iowa Iowa State University Forestry Extension Ames, IA 2001

Manual of Woody Landscape Plants; Their Identification, Ornamental Characteristics, Culture, Propagation and Uses Michael A. Dirr Athens, GE 1990