



IMAGINATION DRIVES US





Imagination is the world's most valuable resource. It's our window to the future, because if we can imagine it, we can create it. Mazda is built on a foundation of imagination and ingenuity. It's the fuel behind all we create and achieve. It has given us countless successes that once existed only in someone's imagination. These pages show how imagination is an integral part of our innovative cars.





BUILT LIKE A BT-50

There's no other ute that's built like a BT-50. It delivers power when you need it, and refined comfort with every drive. Fill it with gear, pull a load or take it off road. As a workhorse or a weekend warrior, it's built to rise to any challenge.

Smart connectivity, including Apple CarPlay® and Android® Auto, means Mazda BT-50 is clever as well as capable. The spacious cabin offers a level of style and passenger comfort that makes it feel more like a car. It's all protected with advanced safety features like airbags, Dynamic Stability Control and Reverse Camera.

Add to all of this a bold new look, Mazda BT-50 can do it all - with added Zoom-Zoom.







A RUGGED FACE. A HEART OF GOLD

Mazda BT-50 is built with a bold front end design. The styling visually lowers the centre of gravity toward the front, giving it a wide, stable stance and adding to the commanding street presence. You can personalise your Mazda BT-50 to suit your style too with a range of accessories and options to choose from.

8



A CUT ABOVE

These days tough's not enough. That's why Mazda BT-50 is built with all the comforts you'd expect in a car. The interior is decked out with quality trims and finishes, like a luxurious leather-bound steering wheel (XTR and GT only). Stay comfortable all year round with powerful heating and cooling, including dual-zone climate control in selected models.

There's plenty of clever thinking built in too with useful driver tech like Apple CarPlay® and Android® Auto, trip computer and cruise control.

You'll also get access to Sat Nav with off-road maps on XTR and GT models as well as DAB+ digital radio, now standard on all grades, ready for you to crank up the thumping audio system. Mazda BT-50 is USB and Bluetooth® compatible, so you can make and answer phone calls with built-in hands-free connectivity.

§ Please check the compatibility of your Bluetooth® device (particularly your mobile phone) with the specific Mazda vehicle you intend to purchase as not all devices operate correctly. Visit www.mazda.com.au/Bluetooth or consult your Mazda Dealer for further information.







BUILT TO PERFORM

When it comes to performance, Mazda BT-50 has it in spades. Built tough from the ground up, its ladder frame chassis provides reinforcement for maximum rigidity. The resulting stability can be felt in car-like handling - even when taking on large payloads.

Mazda BT-50's powerful engines also make towing light work, hauling boats, caravans and trailers with ease.

Under the bonnet, turbo diesel engines give you the power to get the job done. Harnessing the power is up to you - choose from a rugged 6-speed manual for complete control, or a versatile 6-speed auto that also allows for smooth manual changes.

BUILT FROM THE INSIDE OUT

Make the most of generous power with responsive performance. Mazda BT-50 rises to the toughest challenges with effortless grunt, thanks to advanced common-rail direct injection. A variable geometry turbocharger reduces lag on the gutsy 2.2L, delivering an effortless 110kW and 375Nm of torque. Choose the 3.2L, and you get 147kW with a whopping 470Nm.

* Combined fuel consumption figures are based on ADR 81/02 test results. They are useful in comparing the fuel consumption of different vehicles. They may not be the fuel consumption achieved in practice. This will depend on traffic, road conditions and how the vehicle is driven.



2.2L ENGINE

Boosted by a variable geometry turbocharger to reduce lag, the 2.2L engine delivers all the power you need. 4x2 Single Cab Chassis XT's four-cylinder engine gives you 110kW and 375Nm and uses 8.0L/100km.* (Manual)

Black Engine cover not available on 2.2L Engine.



3.2L ENGINE

Feel the grunt of a five-cylinder engine with common-rail direct injection and intercooling. Pumping out 147kW and 470Nm of torque from 8.9 litres per 100km* (combined), you get effortless muscle for every task.

Black Engine cover on XTR and GT models only.



4x4 Dual Cab Utility GT in Titanium Flash Mica.



BODY

High-tensile steel is behind the Mazda BT-50's durable body shell. Exceptionally strong, it also keeps overall weight down.



CHASSIS

Reinforced with a rigid ladder frame chassis, Mazda BT-50 is ready to take on the heavy-duty jobs. Front wishbone suspension and rear leaf suspension cushion the ride for car-like handling on and off the road.





Let the intelligent six-speed auto do the work for you, or step in for manual gear shifts when the mood strikes. In auto mode, Active Adaptive Shift (AAS) kicks in – intuitively changing gears to suit your driving conditions.

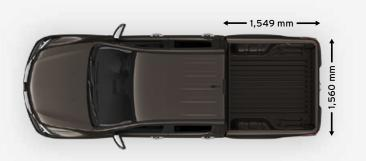


MANUAL TRANSMISSION

Enjoy the smooth ride of a six-speed manual that delivers fluid precision-shifting ratios. Transition through gear changes with ease for a true sense of control over your vehicle's performance.







CONQUER THE EARTH

Equipped with power and backbone, Mazda BT-50 has serious muscle. Don't be afraid to load it up and give it heaps - it takes on hefty towing jobs and payloads effortlessly. The rugged 4x4 is backed by the latest driver support tech meaning uneven terrain has never been easier to conquer. Jump between 2-High and 4-High at the flick of a switch, without stopping the vehicle. Operated via a console switch, electronic Locking Rear Differential (eLRD) gives you maximum traction on uneven terrain. By locking the rear differential, torque is distributed evenly between the rear wheels. If one wheel loses grip, the other continues to provide power, turning the wheel to get traction on the ground.







READY, WILLING, ABLE

Whether it's navigating new terrain, carrying heavy cargo or towing a few tonnes, Mazda BT-50 handles it all without breaking a sweat. The Freestyle Cab offers you the versatility to make room for up to 4 adult passengers, with adjustable seating configurations and clever rear door access.

18







STRENGTH WITH AGILITY

Built like it's born to work, you get all the tech, safety and power you need from the tough Single Cab. It's ready to tow the big stuff and carry the heftiest payloads. In selected models there's room for three occupants, featuring a bucket seat for the driver and bench seating for two others. Auto models seat two in comfortable bucket seats.







ROOM TO MOVE

Power, strength and capability - Mazda BT-50 consistently delivers. When it comes to space, it's no different. While Mazda BT-50 boasts a generous cargo box in the back, you'll be surprised how much smart storage can be found around the cabin too. Tuck your gear away in the split-level centre console space, or the sizeable glovebox that swallows a 16-inch laptop. Drinks and sunnies have their own dedicated spaces, keeping them within grabbing reach on every trip.



BUILT FOR AUSTRALIA

Mazda BT-50 is ready to handle the demanding driving conditions of our rugged landscape. Challenging terrain is met with gritty performance that adapts to its environment with intelligent driver aids like Dynamic Stability Control (DSC) and Hill Descent Control (HDC). Leave no territory unexplored - be ready for any terrain with the robust 4x4. Switch between 2-High and 4-High at the flick of a console switch without even stopping the vehicle. While Australia's harsh weather extremes can make being outside unbearable, you'll always be comfortable inside with Mazda BT-50's dual-zone climate control (XTR and GT only).





CONFIDENCE BUILT-IN

In a Mazda BT-50 you're driving a vehicle that's big on safety. Driver support begins with a rigid chassis and precise handling, giving you the capacity to avoid potential hazards! In the event Mazda BT-50 does run into trouble, it's well equipped to deal with it. The reinforced body shell is fitted with front airbags and head-protecting curtain airbags in all models. Freestyle and Dual Cab models also come with the addition of side (front) airbags.

Every seat is armed with three-point lap-sash seatbelts, with Dual Cab and Freestyle Cab models featuring two child restraint anchor points in the rear.

Roll Stability Control (RSC) monitors your driving data and applies appropriate measures to help prevent rollover. When your cargo raises Mazda BT-50's centre of gravity, you've got Load Adaptive Control (LAC) for extra stability.

Dynamic Stability Control (DSC) helps keep traction in all conditions, managing the engine power and braking force delivered to individual wheels to avoid skidding or loss of grip.

ABS brakes feature Electronic Brake-force Distribution (EBD) which matches braking to vehicle load, while Emergency Brake Assist (EBA) boosts stopping power when emergency braking is sensed. An Emergency Stop Signal (ESS) activates the hazard lights to warn following drivers of sudden deceleration.

† Driver-assistance features do not replace the driver's judgement and are not to be used in place of skilled and safe driving practices. It is the driver's sole responsibility to monitor vehicle surroundings and conditions and comply with all applicable laws at all times.











SAFETY REFLEX

Trailer Sway Control (TSC) adjusts braking and torque to correct any side-to-side swinging movement of towed loads.

BETTER BRAKING

Stopping distance with EBA, ABS and EBD.

Stopping distance with no assistance.

INCLINES MADE EASY

Remove your foot from the brake on an incline and Hill Launch Assist (HLA) keeps the brakes applied, releasing them when there's enough power for a smooth start. While you're on steep slopes, you can engage Hill Descent Control (HDC) to maintain steady control of your speed.



MAKE IT YOUR OWN

Build your own Mazda BT-50 with specially designed Mazda Genuine Accessories. You can toughen up the capabilities and functionality while enhancing its rugged looks and adventurous spirit.

Mazda Genuine Accessories also protect your Mazda BT-50 and add value. To discover the full suite of accessories, please refer to the Accessories Brochure, or online.









SINGLE CAB FEATURES

ΧТ

- » 16-inch steel wheels
- » Headlamps (Halogen)
- » Power windows and mirrors (black)
- » Seat trim: Black cloth
- » Air-conditioning
- » Cruise control
- » Lockable glovebox
- » Trip computer
- » Audio system with: AM/FM tuner

>> 7-inch touch screen

- » DAB+ digital radio
- » Apple Carplay® and Android® Auto
- » Reverse camera
- » Bluetooth® hands-free phone and audio capability§
- » Steering wheel-mounted audio controls
- » Airbags SRS: front (driver and passenger) and curtain (driver and passenger)

4x2 Single Cab Chassis XT Lo-Rider in Cool White fitted with optional premium alloy tray.

- » Anti-lock Braking System (ABS)
- » Dynamic Stability Control (DSC)
- » Emergency Stop Signal (ESS)
- » Hill Launch Assist (HLA)
- » Roll Stability Control (RSC)
- » Traction Control System (TCS)
- » Trailer Sway Control (TSC)

GET COMFORTABLE

The single cab features a bucket seat for the driver and bench seating for two others – all finished in durable cloth trim. Auto models seat two in comfortable bucket seats.



CONNECT FOR WORK AND PLAY

Do business or connect with the world around you with Apple CarPlay® and Android Auto available when you pair up your compatible smartphone.



SMOOTH CRUISIN'

Maintain a consistent speed and save fuel without the distraction of checking your speedometer.



HANDS-ON CONTROL

You'll never have to take your hands off the wheel with this smart control.



DON'T BACK INTO TROUBLE

The Reverse Camera now with an integrated 8-inch screen means you'll always have a clear view of what's behind you.

POWERTRAIN

2.2 LITRE

- » 2.2 litre in-line 4 cylinder 16 valve DOHC intercooled turbo diesel engine
- » Drivetrain: 4x2 or 4x2 Hi-Rider
- » Max power: 110kW @ 3,700rpm
- » Max torque: 375Nm @ 1,500-2,500rpm
- » Fuel consumption (combined): 8.0L/100km* (4x2, man) or 8.6L/100km* (4x2 Hi-Rider, auto)

3.2 LITRE

- » 3.2 litre in-line 5 cylinder 20 valve DOHC intercooled turbo diesel engine
- » Drivetrain: 4x2 Hi-Rider or 4x4
- » Max power: 147kW @ 3,000rpm
- Max torque: 470Nm @ 1,750-2,500rpm
- » Fuel consumption (combined): 8.9L/100km* (4x2 Hi-Rider, man) or 9.7L/100km* (4x4, man) or 10.0L/100km* (4x4, auto)
- § Please check the compatibility of your Bluetooth® device (particularly your mobile phone) with the specific Mazda vehicle you intend to purchase as not all devices operate correctly. Visit www.mazda.com.au/Bluetooth or consult your Mazda Dealer for further information.
- * Combined fuel consumption figures are based on ADR 81/02 test results. They are useful in comparing the fuel consumption of different vehicles. They may not be the fuel consumption achieved in practice. This will depend on traffic, road conditions and how the vehicle is driven.





FREESTYLE CAB FEATURES

ΧТ

- » 16-inch steel wheels
- » Freestyle door system
- » Rear step bumper (black) utility only
- Lockable tailgate utility only
- Headlamps (Halogen)
- » Power windows and mirrors (black)
- Seat trim: Black cloth
- Air-conditioning
- » Cruise control
- » Lockable glovebox
- » Trip computer
- Audio system with: AM/FM tuner
- >> 7-inch touch screen
- » DAB+ digital radio
- Apple Carplay® and Android® Auto
- » Reverse camera

» Bluetooth® hands-free phone and audio capability§

- Steering wheel-mounted audio controls
- Airbags SRS: front (driver and passenger), side (front) and curtain (front and rear)
- » Anti-lock Braking System (ABS)
- Dynamic Stability Control (DSC)
- Emergency Stop Signal (ESS)
- Hill Descent Control (HDC) 4x4 only
- » Hill Launch Assist (HLA)
- Locking Rear Differential (LRD) 4x4 only
- » Roll Stability Control (RSC)
- » Traction Control System (TCS)
- » Trailer Sway Control (TSC)

4x4 Freestyle Cab Utility XTR in Eternal Blue Mica.

XTR ADDITIONAL TO XT

- » 17-inch alloy wheels
- » Door handles (chrome)
- » Front fog-lamps (Halogen)
- Headlamps auto on/off function
- » Power mirrors (chrome)
- » Rear step bumper (chrome)
- » Side steps (tubular, polished)
- » Wipers (front) 2-speed with rain-sensing function
- » Air-conditioning (dual-zone climate control)
- » Floor covering: carpet
- » Leather-wrapped steering wheel and gear shift knob
- » 8-inch touch screen
- » Audio system with: 6 speakers
- » Satellite navigation with off-road maps

VERSATILITY AND DURABILITY

All seats are finished in quality cloth trim, and how they're configured is up to you.



FREEDOM OF FLEXIBILITY

Open up your interior options with a versatile rear door configuration.



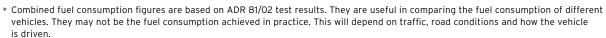
THE RIGHT DIRECTION

In-built navigation leads the way so you can relax and enjoy the ride. (Navigation available on XTR only.)

POWERTRAIN

- » 3.2 litre in-line 5 cylinder 20 valve DOHC intercooled turbo diesel engine
- » Drivetrain: 4x2 Hi-Rider or 4x4
- » Max power: 147kW @ 3,000rpm
- Max torque: 470Nm @ 1,750-2,500rpm
- » Fuel consumption (combined): 8.9L/100km* (4x2 Hi-Rider, man) or 9.3L/100km* (4x2 Hi-Rider, auto) or 9.7L/100km* (4x4, man) or 10.0L/100km* (4x4, auto)







THE PERFECT TEMPERATURE

With dual climate control you and your passenger can both enjoy optimum cabin temperature. Even if it's not the same. (Available on XTR only.)



A BIG BOLD LOOK

These 17-inch alloys get the job done and give your Mazda BT-50 a unique, bold look and a commanding street presence. (Available on XTR only.)





DUAL CAB FEATURES

ΧТ

- » 16-inch alloy wheels utility only
- » Headlamps (Halogen)
- Power windows and mirrors (black)
- Rear step bumper (black) utility only »
- Lockable tailgate utility only
- Seat trim: Black cloth
- Air-conditioning
- Cruise control
- » Lockable glovebox
- Trip computer
- Audio system with: AM/FM tuner
- >> 7-inch touch screen
- DAB+ digital radio
- Apple Carplay® and Android® Auto
- » Reverse camera
- Bluetooth® hands-free phone and audio capability§
- » Steering wheel-mounted audio controls

POWERTRAIN

» Airbags SRS: front (driver and passenger), side (front) and curtain (front and rear)

» 3.2 litre in-line 5 cylinder 20 valve

» Drivetrain: 4x2 Hi-Rider or 4x4

DOHC intercooled turbo diesel engine

- » Anti-lock Braking System (ABS)
- Dynamic Stability Control (DSC)
- Emergency Stop Signal (ESS)
- Hill Descent Control (HDC) 4x4 only
- Hill Launch Assist (HLA)
- » Locking Rear Differential (LRD) - 4x4 only
- » Roll Stability Control (RSC)
- Traction Control System (TCS)
- Trailer Sway Control (TSC)
- Tailgate lock

XTR ADDITIONAL TO XT

- 17 inch alloy wheels
- Door handles (chrome)
- » Front fog-lamps (Halogen)
- Headlamps auto on/off function
- » Power mirrors (chrome)
- Rear step bumper (chrome)
- Side steps (tubular, polished)
- Wipers (front) 2-speed with rain-sensing function

» Max power: 147kW @ 3,000rpm

Max torque: 470Nm

@ 1,750-2,500rpm

- » Air-conditioning (dual-zone climate control)
- » Floor covering: carpet
- » Leather-wrapped steering wheel and gear shift knob

4x4 Dual Cab Utility GT in Titanium Flash Mica.

- » Rear-view mirror auto dimming
- » 8-inch touch screen
- » Satellite navigation with off-road maps


GT ADDITIONAL TO XTR

- » Power mirrors (heating and folding function) with turn indicator
- » Privacy glass
- » Front seats with: 8-way power adjustment (driver)
- » Seat trim: Black leather#
- » Sports bar
- > Tub liner
- » Remote tailgate lock
- » 12V socket and light in cargo box
- » Fuel consumption (combined):
- 8.9L/100km* (4x2 Hi-Rider, man) or 9.3L/100km* (4x2 Hi-Rider, auto) or 9.7L/100km* (4x4, man) or 10.0L/100km* (4x4, auto)
- 9 Please check the compatibility of your Bluetooth® device (particularly your mobile phone) with the specific Mazda vehicle you intend to purchase as not all devices operate correctly. Visit www.mazda.com.au/Bluetooth or consult your Mazda Dealer for further information.
- # Leather interior includes some Maztex material on selected high impact surfaces.
- * Combined fuel consumption figures are based on ADR 81/02 test results. They are useful in comparing the fuel consumption of different vehicles. They may not be the fuel consumption achieved in practice. This will depend on traffic, road conditions and how the vehicle is driven.



SPACE AND STYLE

Accommodate five adults comfortably in black cloth seating, or select indulgent black leather.*



GET COMFORTABLE

Inviting leather# seats feature 8-way power adjustment for maximum driver comfort. (GT only)



RAISE THE BAR

This great looking sports bar adds a new level of toughness and helps keep your load secure.



KEEP IT PROTECTED

The durable tub liner is highly resistant to UV light and withstands exposure to chemicals like paint and fuel. (GT only)



12V SOCKET

With 2 in-built 15-amp sockets you can power your appliances and tools. Features smart circuit, battery protection and touch light. (GT only)





DUAL CAB BOSS FEATURES

4x4 Dual Cab Boss in Snowflake White Pearl Mica.

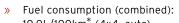
BOSS ADDITIONAL TO GT

- » 17-inch alloy wheels (black, 8 spoke design)
- » Alpine premium speakers (6)
- » Black fender flares
- » Boss decals
- » Side steps (tubular, black)
- » Soft tonneau cover
- » Sports bar (black powder coated)
- » Unique black exterior accents (grille, door handles, mirror caps and lower bumper element)

POWERTRAIN

- » 3.2 litre in-line 5 cylinder 20 valve DOHC intercooled turbo diesel engine
- » Drivetrain: 4x4

- » Max power: 147kW @ 3,000rpm
- » Max torque: 470Nm @ 1,750-2,500rpm
- 10.0L/100km* (4x4, auto)





- # Leather interior includes some Maztex material on selected high impact surfaces.
- * Combined fuel consumption figures are based on ADR 81/02 test results. They are useful in comparing the fuel consumption of different vehicles. They may not be the fuel consumption achieved in practice. This will depend on traffic, road conditions and how the vehicle is driven.



THE KING OF COMFORT

Up to five can enjoy the comfortable and functional cabin space the Boss has on offer.



A LEADER IN SOUND

The new Alpine premium sound system delivers a higher standard of audio quality.



BACK IN BLACK

Show them who's boss with the new black sports bar.



COMMAND ATTENTION

Standout from the crowd with exclusive blackout accessories, special edition paint and an exclusive decal.



LOOK THE PART

Roll up in style with these rugged and stylish black wheel flares.

4x2		2.2L Single Cab Chassis XT	2.2L Single Cab Chassis XT	3.2L Single Cab Chassis XT	3.2L Freestyle Cab Chassis XT	3.2L Dual Cab Chassis XT	3.2L Dual Cab Utility XT	3.2L Dual Cab Utility XTR	
Powertrain		A1	Hi-Rider	Hi-Rider	Hi-Rider	Hi-Rider	Hi-Rider	Hi-Rider	
Engine type			4 cylinder 16 valve oled turbo diesel						
Engine capacity		2,1	98 cc			3,198 cc			
Bore and stroke		86.0 mm	n x 94.6 mm			39.0 mm x 100.7	mm		
Compression ratio		15	5.5 : 1			15.5 : 1			
Maximum power		110 kW @ 3,700 rpm			14	47 kW @ 3,000 i	rpm		
Maximum torque		375 Nm @ 1,500 - 2,500 rpm			470 N	lm @ 1,750 - 2,5	00 rpm		
Throttle control		Electronic	(drive-by-wire)		Elec	tronic (drive-by	/-wire)		
Fuel system		Common-rail,			elec				
Fuel tank capacity		80	litres			80 litres			
Recommended fuel		[Diesel			Diesel			
Fuel consumption*	man (combined)	8.0 litres per 100 km	-			8.9 litres per 10	0 km		
	auto (combined)	-	8.6 litres per 100 km			9.3 litres per 10	00 km		
Emissions standard		Euro	stage V			Euro stage	V		
Alternator		12 volt	s - 110 amps			· 12 volts - 110 ar	mps		
Manual transmission		6-speed	-			6-speed			
Automatic transmission		-	6-speed	-			6-speed		
Gear ratio - man/auto	1st	5.441 / -	- / 4.171	5.441 / -	5.441 / - 5.441 / 4.171				
	2nd	2.839 / -	- / 2.342	2.839 / -		2.83	39 / 2.342		
	3rd	1.721 / -	- / 1.521	1.721 / -		1.7	21 / 1.521		
	4th	1.223 / -	- / 1.143	1.223 / -	1.223 / - 1.223 / 1.143				
	5th	1.000 / -	- / 0.867	1.000 /					
	6th	0.794 / -	- / 0.691	0.794 / 0.794 / 0.691					
	reverse	4.935 / -	-/3.403	4.935 / -	4.935 / - 4.935 / 3.403				
	final drive	3.310 / -	-/3.550	3.550 / -		3.5	50 / 3.730		
Weights and capacities									
Axle capacity	front	1,324 kg	1,480 kg	1,480 kg	1,480 kg	1,480 kg	1,480 kg	1,480 kg	
	rear	1,752 kg	1,850 kg	1,850 kg	1,850 kg	1,850 kg	1,850 kg	1,850 kg	
Gross Combined Mass $(GCM)^{\infty}$	man	5,425 kg	-	6,000 kg	6,000 kg	6,000 kg	6,000 kg	6,000 kg	
	auto	-	6,000 kg	-	6,000 kg	6,000 kg	6,000 kg	6,000 kg	
Gross Vehicle Mass (GVM)	man	2,925 kg	-	3,200 kg	3,200 kg	3,200 kg	3,200 kg	3,200 kg	
	auto	-	3,200 kg	-	3,200 kg	3,200 kg	3,200 kg	3,200 kg	
Kerb weight [¬]	man	1,622 kg	-	1,695 kg	1,773 kg	1,832 kg	1,922 kg	1,988 kg	
	auto	-	1,667 kg	-	1,798 kg	1,849 kg	1,939 kg	2,005 kg	
Kerb weight when fitted with	man	1,765 kg	-	1,839 kg	1,898 kg	1,946 kg	-	-	
Mazda Standard Alloy Tray ¹	auto	-	1,811 kg	-	1,923 kg	1,963 kg	-	-	
Payload [≈]	man	1,303 kg	-	1,505 kg	1,427 kg	1,368 kg	1,278 kg	1,212 kg	
	auto	-	1,533 kg	-	1,402 kg	1,351 kg	1,261 kg	1,195 kg	
Payload when fitted with	man	1,160 kg	-	1,361 kg	1,302 kg	1,254 kg	-	-	
Mazda Standard Alloy Tray [≈]	auto	-	1,389 kg	-	1,277 kg	1,237 kg	-	-	
Seating capacity	man	3	-	3	4	5	5	5	
	auto	-	2	-	4	5	5	5	
Tow ball download $^{\circ}$	maximum	250 kg	350 kg	350 kg	350 kg	350 kg	350 kg	350 kg	
Towing capacity $^{\gamma}$	braked	2,500 kg	3,500 kg	3,500 kg	3,500 kg	3,500 kg	3,500 kg	3,500 kg	
	unbraked	750 kg	750 kg	750 kg	750 kg	750 kg	750 kg	750 kg	

^{– =} Not available.

- * Combined fuel consumption figures are based on ADR 81/02 test results. They are useful in comparing the fuel consumption of different vehicles. They may not be the fuel consumption achieved in practice. This will depend on traffic, road conditions and how the vehicle is driven.
- ∞ Gross Combined Mass (GCM) is the total permissible combined weight of the vehicle and trailer/caravan being towed including occupants, fuel and cargo.
- Gross Vehicle Mass (GVM) is the total permissible weight of the vehicle including occupants, fuel and cargo.
- \neg Kerb Weight is the unladen weight of the vehicle including all fluids and a full tank of fuel.
- ≈ Maximum payload weight is calculated as the difference between GVM and Kerb weight. The weight of any vehicle occupants, options, accessories, modifications, cargo and tow ball download must be included when calculating payload weight.
- Υ When fitted with a Mazda Genuine Towing kit. Subject to State and Territory regulations.

Powertrain Engine type Engine capacity Bore and stroke Compression ratio Maximum power Maximum torque Throttle control Fuel system							bo diesel			
Engine capacity Bore and stroke Compression ratio Maximum power Maximum torque Throttle control Fuel system							bo diesel			
Bore and stroke Compression ratio Maximum power Maximum torque Throttle control Fuel system					3.198 cc					
Compression ratio Maximum power Maximum torque Throttle control Fuel system					-, 00					
Maximum power Maximum torque Throttle control Fuel system					89.0 mm x 100.7	mm				
Maximum torque Throttle control Fuel system					15.5 : 1					
Throttle control Fuel system					147 kW @ 3,000	rpm				
Fuel system				470	Nm @ 1,750 - 2	500 rpm				
•				Ele	ectronic (drive-b	y-wire)				
				Common-	rail, electronic d	irect injection				
Fuel tank capacity					80 litres -					
Recommended fuel					Diesel					
Fuel consumption*	man (combined)				9.7 litres per 100) km				
ć	auto (combined)			1	0.0 litres per 10	100 km				
Emissions standard		Euro stage V								
Alternator										
Manual transmission		6-speed								
Automatic transmission					6-speed -					
Gear ratio - man/auto 1	1st	5.441 / 4.171								
Ž.	2nd				2.839 / 2.34	12				
3	3rd				1.721 / 1.52					
4	4th				1.223 / 1.143					
Ç	5th				1.000 / 0.86	57				
(6th				0.794 / 0.69	1				
r	reverse				4.935 / 3.40	3				
f	final drive				3.550 / 3.73	0				
Transfer gear h	high									
*	low	2.718								
Weights and capacities										
•	front	1,480 kg	1,480 kg	1,480 kg	1,480 kg	1,480 kg	1,480 kg	1,480 kg		
	rear	1,850 kg	1,850 kg	1,850 kg	1,850 kg	1,850 kg	1,850 kg	1,850 kg		
40	man	6,000 kg	6,000 kg	6,000 kg	6,000 kg	6,000 kg	6,000 kg	6,000 kg		
	auto	6,000 kg	6,000 kg	6,000 kg	6,000 kg	6,000 kg	6,000 kg	6,000 kg		
	man	3,200 kg	3,200 kg	3,200 kg	3,200 kg	3,200 kg	3,200 kg	3,200 kg		
	auto	3,200 kg	3,200 kg	3,200 kg	3,200 kg	3,200 kg	3,200 kg	3,200 kg		
_	man	1,792 kg	1,860 kg	2,042 kg	1,932 kg	2,022 kg	2,091 kg	2,147 kg		

Payload≈

Kerh weight when fitted with

Mazda Standard Alloy Tray

Payload when fitted with

Seating capacity

Tow ball download ${}^{\gamma}$

Towing capacity $^{\gamma}$

Mazda Standard Alloy Tray≈

man auto

man

auto

auto

man

auto

maximum

unbraked

braked

1,820 kg

1,936 kg

1,964 kg

1,408 kg

1,380 kg

1,264 kg

1,236 kg

350 kg

3,500 kg

750 kg

1,885 kg

1.985 ka

2,010 kg

1,340 kg

1,315 kg

1,215 kg

1,190 kg

4

350 kg

3,500 kg

750 kg

2,056 kg

1,158 kg

1,144 kg

4

350 kg

3,500 kg

750 kg

1,946 kg

2,046 kg

2,060 kg

1,268 kg

1,254 kg

1,154 kg

1,140 kg

350 kg

3,500 kg

750 kg

2,036 kg

1,178 kg

1,164 kg

5

350 kg

3,500 kg

750 kg

2,105 kg

1,109 kg

1,095 kg

5

350 kg

3,500 kg

750 kg

2,161 kg

1,053 kg

1,039 kg

5

350 kg

3,500 kg

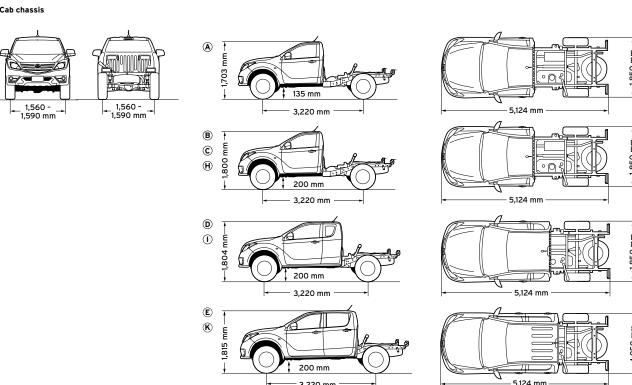
750 kg

^{– =} Not available.

SPECIFICATIONS

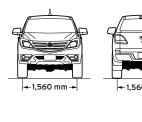
4x2		(A) 2.2L Single Cab Chassis XT	B 2.2L Single Cab Chassis XT	© 3.2L Single Cab Chassis XT	(D) 3.2L Freestyle Cab Chassis XT	© 3.2L Dual Cab Chassis XT	F 3.2L Dual Cab Utility XT	© 3.2L Dual Cab Utility XTR
Chassis			Hi-Rider	Hi-Rider	Hi-Rider	Hi-Rider	Hi-Rider	Hi-Rider
Brake diameter	front				302 mm			
	rear				270 mm			
Brake type	front				Ventilated disc -			
	rear				Drum			
Steering type				Rack and pi	nion hydraulic powe	r assist steering ·		
Suspension type	front		Indep	pendent double wi	shbone with coil over	er dampers and a	nti-roll bar	
	rear			Rigid ((live) rear axle with	leaf springs		
Turning circle	kerb to kerb	11.8 m	12.4 m	12.4 m	12.4 m	12.4 m	12.4 m	12.4 m
Tyre size		215/70 R16C	255/70 R16	255/70 R16	255/70 R16	255/70 R16	255/70 R16	265/65 R17
Tyre index		106/108S	111T	111T	111T	111T	111T	112T
Wheel size		16 x 6.5 J	16 x 7.0 J	16 x 7.0 J	16 x 7.0 J	16 x 7.0 J	16 x 7.0 J	17 x 8.0 J
Wheel type		Steel	Steel	Steel	Steel	Steel	Alloy	Alloy
Wheel size (spare)		16 x 6.5 J	16 x 7.0 J	16 x 7.0 J	16 x 7.0 J	16 x 7.0 J	16 x 7.0 J	17 x 7.5 J
Wheel type (spare)		Steel	Steel	Steel	Steel	Steel	Steel	Steel
Dimensions								
Cargo box floor height to	ground	-	-	-	-	-	835 mm	841 mm
Cargo box floor length		-	-	-	-	-	1,549 mm	1,549 mm
Cargo box floor width		-	-	-	-	-	1,560 mm	1,560 mm
Cargo box height		-	-	-	-	-	513 mm	513 mm
Cargo box tailgate openi	ng width	-	-	-	-	-	1,330 mm	1,330 mm
Cargo box top length		-	-	-	-	-	1,485 mm	1,485 mm
Cargo box top width		-	-	-	-	-	1,500 mm	1,500 mm
Cargo box width between	n wheel arches	-	-	-	-	-	1,139 mm	1,139 mm
Ground clearance	laden	135 mm	200 mm	200 mm	200 mm	200 mm	200 mm	205 mm
	unladen	201 mm	232 mm	232 mm	232 mm	232 mm	232 mm	237 mm
Overall height		1,703 mm	1,800 mm	1,800 mm	1,804 mm	1,815 mm	1,815 mm	1,821 mm
Overall length		5,124 mm	5,124 mm	5,124 mm	5,124 mm	5,124 mm	5,373 mm	5,365 mm
Overall width		1,850 mm	1,850 mm	1,850 mm	1,850 mm	1,850 mm	1,850 mm	1,850 mm
Overhang	front	919 mm	919 mm	919 mm	919 mm	919 mm	919 mm	919 mm
	rear	985 mm	985 mm	985 mm	985 mm	985 mm	1,234 mm	1,226 mm
Track	front	1,590 mm	1,560 mm	1,560 mm	1,560 mm	1,560 mm	1,560 mm	1,560 mm
	rear	1,590 mm	1,560 mm	1,560 mm	1,560 mm	1,560 mm	1,560 mm	1,560 mm
Wading depth		600 mm	800 mm	800 mm	800 mm	800 mm	800 mm	800 mm
Wheelbase		3,220 mm	3,220 mm	3,220 mm	3,220 mm	3,220 mm	3,220 mm	3,220 mm
Approach angle		22.00	27.6°	27.60	27.60	27.6°	27.6°	28.2°
Departure angle		24.00	28.40	28.40	28.40	28.40	27.10	26.40
Ramp breakover angle		17.00	24.40	24.40	24.40	24.40	24.4°	25.0°

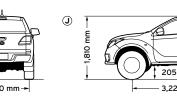
– = Not available.

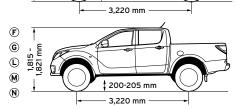


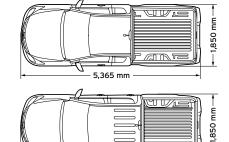
4x4		H 3.2L Single Cab Chassis XT	3.2L Freestyle Cab Chassis XT	J 3.2L Freestyle Cab Utility XTR	(K) 3.2L Dual Cab Chassis XT	L 3.2L Dual Cab Utility XT	M 3.2L Dual Cab Utility XTR	N 3.2L Dual Cab Utility GT		
Chassis		Α.	Α.	XIII	Α.	Α.	XIII	0.		
Brake diameter	front	302 mm								
	rear				295 mm					
Brake type	front				Ventilated disc	:				
	rear				Drum					
Steering type				Rack and pini	on hydraulic pow	er assist steering -				
Suspension type	front		Indepe	ndent double wish	bone with coil ov	er dampers and a	nti-roll bar			
	rear			Rigid (liv	ve) rear axle with	leaf springs				
Turning circle	kerb to kerb				12.4 m					
Tyre size		255/70 R16	255/70 R16	265/65 R17	255/70 R16	255/70 R16	265/65 R17	265/65 R17		
Tyre index		111T	111T	112T	111T	111T	112T	112T		
Wheel size		16 x 7.0 J	16 x 7.0 J	17 x 8.0 J	16 x 7.0 J	16 x 7.0 J	17 x 8.0 J	17 x 8.0 J		
Wheel type		Steel	Steel	Alloy	Steel	Alloy	Alloy	Alloy		
Wheel size (spare)		16 x 7.0 J	16 x 7.0 J	17 x 7.5 J	16 x 7.0 J	16 x 7.0 J	17 x 7.5 J	17 x 7.5 J		
Wheel type (spare)		Steel	Steel	Steel	Steel	Steel	Steel	Steel		
Dimensions										
Cargo box floor height to	o ground	-	-	841 mm	-	835 mm	841 mm	841 mm		
Cargo box floor length		-	-	1,847 mm	-	1,549 mm	1,549 mm	1,549 mm		
Cargo box floor width		-	-	1,560 mm	-	1,560 mm	1,560 mm	1,560 mm		
Cargo box height		-	-	513 mm	-	513 mm	513 mm	513 mm		
Cargo box tailgate open	ing width	-	-	1,330 mm	-	1,330 mm	1,330 mm	1,330 mm		
Cargo box top length		-	-	1,783 mm	-	1,485 mm	1,485 mm	1,485 mm		
Cargo box top width		-	-	1,500 mm	-	1,500 mm	1,500 mm	1,500 mm		
Cargo box width betwee	n wheel arches	-	-	1,139 mm	-	1,139 mm	1,139 mm	1,139 mm		
Ground clearance	laden	200 mm	200 mm	205 mm	200 mm	200 mm	205 mm	205 mm		
	unladen	232 mm	232 mm	237 mm	232 mm	232 mm	237 mm	237 mm		
Overall height		1,800 mm	1,804 mm	1,810 mm	1,815 mm	1,815 mm	1,821 mm	1,821 mm		
Overall length		5,124 mm	5,124 mm	5,365 mm	5,124 mm	5,373 mm	5,365 mm	5,365 mm		
Overall width		1,850 mm	1,850 mm	1,850 mm	1,850 mm	1,850 mm	1,850 mm	1,850 mm		
Overhang	front	919 mm	919 mm	919 mm	919 mm	919 mm	919 mm	919 mm		
	rear	985 mm	985 mm	1,226 mm	985 mm	1,234 mm	1,226 mm	1,226 mm		
Track	front	1,560 mm	1,560 mm	1,560 mm	1,560 mm	1,560 mm	1,560 mm	1,560 mm		
	rear	1,560 mm	1,560 mm	1,560 mm	1,560 mm	1,560 mm	1,560 mm	1,560 mm		
Wading depth		800 mm	800 mm	800 mm	800 mm	800 mm	800 mm	800 mm		
Wheelbase		3,220 mm	3,220 mm	3,220 mm	3,220 mm	3,220 mm	3,220 mm	3,220 mm		
Approach angle		27.60	27.6°	28.2°	27.6°	27.6°	28.20	28.20		
Departure angle		28.40	28.40	26.4°	28.40	27.10	26.40	26.40		
Ramp breakover angle		24.40	24.40	25.0°	24.40	24.40	25.0°	25.0°		

– = Not available.









43

4x2		2.2L Single Cab Chassis XT	2.2L Single Cab Chassis XT	3.2L Single Cab Chassis XT	3.2L Freestyle Cab Chassis XT	3.2L Dual Cab Chassis XT	3.2L Dual Cab Utility XT	3.2L Dual Cab Utility XTR
Exterior			Hi-Rider	Hi-Rider	Hi-Rider	Hi-Rider	Hi-Rider	Hi-Rider
Cargo box	double wall construction	-	-	-	-	-	•	•
features	interior rope hooks (6) lockable centre tailgate	-	-	-	-	-	•	-
	release (black) lockable centre tailgate release (chrome)	-	-	-	-	-	-	•
	Remote tailgate lock	-	_	_	_	_	_	_
	12V smart socket with light	-	-	-	-	-	-	-
	Tub liner	-	-	-	-	-	-	-
Door handles (bla		•	•	•	•	•	•	-
Door handles (chr	ome)	-	-	-	-	-	-	•
Fog-lamps (front)		-	-	-	-	-	-	•
Freestyle door sys		-	-	-	•	-	-	-
Front bumper (bo		•	•	•	•	•	•	•
Fuel filler cap (loc		•	•	•	•	•	•	•
	screen, side and rear windows	•	•	•		•		•
Headlamps (Halog			0	0	0	0	0	0
Metallic/Mica pain	IL	0	•	•	0	0	0	0
Mudflaps (front)		-	-	-	-	_		•
Mudflaps (rear) Power mirrors (bla	ack)	-			-	•		_
		-	_	_	-	_	_	•
Power mirrors (ch Power mirrors (ch	rome) rome, folding function, heated)							•
with turn indicato		-	-	-	-	-	-	-
Power windows		•	•	•	•	•	•	•
Privacy glass		-	-	-	-	-	-	-
Rear step bumper	(black)	-	-	-	-	-	•	-
Rear step bumper	(chrome)	-	-	-	-	-	-	•
Side steps (tubula	ır, polished)	-	-	-	-	-	-	•
Sports bar (polish	ed)	-	-	-	-	-	-	-
Tailgate (lockable))	-	-	-	-	-	•	•
Under-body impac	ct protection	-	-	-	-	-	-	-
Interior								
Air-conditioning		•	•	•	•	•	•	-
	dual-zone climate control)	-	-	-	-	_	-	•
Ambient temperat		-	-	-	-	-	-	•
Auxiliary 12 volt p	ower outlets	•	•	•	•	•	•	•
Centre armrest co	onsole with dual compartments	-	•	-	•	•	•	•
Critical function w	varning lights/chimes	•	•	•	•	•	•	•
Cruise control		•	•	•	•	•	•	•
Cupholders		•	•	•	•	•	•	•
Door pockets		•	•	•	•	•	•	•
Driver's left footre	est	•	•	•	•	•	•	•
Floor covering	carpet	-	-	-	-	-	-	•
	vinyl	•	•	•	•	•	•	-
Glove box (lockabl	le and illuminated)	•	•	•	•	•	•	•
Headlamps auto o	on/off function	-	-	-	-	-	-	•
Illuminated entry	system with delayed fade	•	•	•	•	•	•	•
Instrument panel	light dimmer	•	•	•	•	•	•	•
Interior	dome lamp	-	-	-	•	•	•	•
illumination	map reading spot lamps	•	•	•	•	•	•	•
	power window switch (driver)	•	•	•	•	•	•	•
Leather-wrapped	gear shift knob	-	-	-	-	-	-	•
	steering wheel	-	-	-	-	-	-	•
Low fuel warning	- -	•	•	•	•	•	•	•
One touch (up and	d down) power window (driver)	•	•	•	•	•	•	•
Overhead sunglass storage box		•	•	•	•	•	•	•
Passenger assist grips		•	•	•	•	•	•	•
Rear-view mirror with auto dimming function		-	-	-	-	-	-	•
Tachometer and electronic odometer/tripmeter		•	•	•	•	•	•	•
Tilt-adjustable steering wheel		•	•	•	•	•	•	•
Trip computer (cu consumption, dist vehicle speed)	urrent and average fuel ance to empty and average	•	•	•	•	•	•	•
Vanity mirror (fro	nt passenger)	•	•	•	•	•	•	•
Window demister		•	•	•	•	•	•	•
		_				_		
Wipers (front) 2-sp	peed with rain-sensing function	_	_	_	_		_	•

ullet = Standard Feature, - = Not available, \bigcirc = No Cost Option.

4x4		3.2L Single Cab Chassis	3.2L Freestyle Cab Chassis	3.2L Freestyle Cab Utility	3.2L Dual Cab Chassis	3.2L Dual Cab Utility	3.2L Dual Cab Utility	3.2L Dual Cab Utility
Exterior		XT	хт	XTR	XT	ХТ	XTR	GT
Cargo box	double wall construction	-	-	•	-	•	•	•
eatures	interior rope hooks (6)	-	-	•	_	•	•	•
	lockable centre tailgate	_	_	_	_		_	_
	release (black)					_		
	lockable centre tailgate release (chrome)	-	-	•	-	-	•	•
	Remote tailgate lock	-	-	-	-	-	-	•
	12V smart socket with light	-	-	-	-	-	-	•
	Tub liner	-	-	-	-	-	-	•
Door handles (I	black)	•	•	-	•	•	-	-
oor handles (chrome)	-	-	•	-	-	•	•
og-lamps (fror	nt)	-	_	•	-	-	•	•
reestyle door	system	-	•	•	_	-	-	-
	(body coloured)	•	•	•	•	•	•	•
uel filler cap (•						
		•		•	•			•
	indscreen, side and rear windows				•			•
leadlamps (Ha		•	•	•	•	0	0	•
//etallic/Mica p		0	0	0	О	0	0	0
Mudflaps (front	t)	•	•	•	•	•	•	•
Mudflaps (rear))	-	-	•	-	•	•	•
Power mirrors	(black)	•	•	-	•	•	-	-
Power mirrors		_	-	•	-	-	•	•
	(chrome, folding function, heated)	-	-	-	-	-	-	•
ower windows		•	•	•	•	•	•	•
Privacy glass		-	-	-	-	-	-	•
Rear step bump	per (black)	-	-	-	-	•	-	-
Rear step bump	per (chrome)	-	-	•	-	-	•	•
Side steps (tub		-	-	•	-	-	•	•
Sports bar (pol		-	_	_	_	_	_	•
Tailgate (lockat		_	_	•	_	•	•	•
	pact protection	•	•	•	•	•	•	•
	,				_			
nterior								
Air-conditionin	q	•	•	-	•	•	-	-
	g (dual-zone climate control)	-	_	•	_	_	•	•
Ambient tempe	•	_			_			
		•		•	_	_	•	•
•	t power outlets	-		•	•	•		
	console with dual compartments	-	•	•	•	•	•	•
	n warning lights/chimes	•	•	•	•	•	•	•
Cruise control		•	•	•	•	•	•	•
Cupholders		•	•	•	•	•	•	•
Door pockets		•	•	•	•	•	•	•
Driver's left foo	otrest	•	•	•	•	•	•	•
loor covering	carpet	-	_		_	_		
loor covering				-			-	
Na	vinyl				•	•		-
	able and illuminated)	•	•	•	•	•	•	•
	o on/off function	-	-	•	-	-	•	•
luminated ent	ry system with delayed fade	•	•	•	•	•	•	•
nstrument pan	nel light dimmer	•	•	•	•	•	•	•
nterior	dome lamp	-	•	•	•	•	•	•
lumination	map reading spot lamps	•	•	•	•	•	•	•
	power window switch (driver)	•	•	•	•	•	•	•
eather-wrappe	· · · · · · · · · · · · · · · · · · ·	-	-	•	_	_	•	•
.сатнет мтаррі	steering wheel	_	_		_	_		
ow first war								
ow fuel warnii		•		•	•			•
	and down) power window (driver)	•	•	•	•	•	•	•
	lass storage box	•	•	•	•	•	•	•
assenger assi	st grips	•	•	•	•	•	•	•
Rear-view mirro	or with auto dimming function	-	-	•	-	-	•	•
achometer an	d electronic odometer/tripmeter	•	•	•	•	•	•	•
	steering wheel	•	•	•	•	•	•	•
rip computer	(current and average fuel distance to empty and average	•	•	•	•	•	•	•
	front passenger)	•	•	•	•	•	•	•
/indow demist		•		•	•			•
		-	_	•	_	_		•
******* (IIONT) /	2-speed with rain-sensing function		_	•		_	•	•
	2-speed with variable							

^{● =} Standard Feature, - = Not available, ○ = No Cost Option.

42

4x2		2.2L Single Cab Chassis XT	2.2L Single Cab Chassis XT	3.2L Single Cab Chassis XT	3.2L Freestyle Cab Chassis XT	3.2L Dual Cab Chassis XT	3.2L Dual Cab Utility XT	3.2L Dual Cab Utility XTR
Seats		A 1	Hi-Rider	Hi-Rider	Hi-Rider	Hi-Rider	Hi-Rider	Hi-Rider
Front seat (driver	8-way power adjustment	-	-	-	-	-	-	-
bucket) with:	adjustable head restraint	_	•	•	•	•	•	•
	height and lumbar adjustment	_	•	-	•	•	•	•
	rake and slide adjustment	•	•	•	•	•	•	•
Front coat		•						
Front seat (passenger bench) with:	adjustable head restraint	•	_		_	_	_	_
Front seat	adjustable head restraint	-	•	-	•	•	•	•
(passenger	rake and slide adjustment	-	•	-	•	•	•	•
bucket) with:	seat back pocket	-	•	-	•	•	•	•
Rear seat (bench)	adjustable head restraints	-	-	-	-	•	•	•
with:	centre armrest	_	-	-	-	_	-	•
	foldable seat base and under-seat storage	-	-	-	-	•	•	•
Rear seat (jump) with:	removable seat base and under-seat storage	-	-	-	•	-	-	-
Seat trim:	black cloth	•	•	•	•	•	•	•
Seat trim:	black leather#	-	-	-	-	-	-	-
Infotainment								
7-inch full colour to	ouch screen display	•	•	•	•	•	•	-
8-inch full colour to	ouch screen display	-	-	-	-	-	-	•
AM/FM tuner		•	•	•	•	•	•	•
Apple Carplay® and	d Android® Auto	•	•	•	•	•	•	•
DAB+ digital radio		•	•	•	•	•	•	•
-	ut jack (3.5mm mini-stereo)	•	•	•	•	•	•	•
Auxiliary input jack		•	•	•	•	•	•	•
	ree phone and audio capability§	•	•	•	•	•	•	•
		_				_		
and off-road maps	with TMC live traffic updates	-	-	-	-	-	-	•
Speakers (4)		•	•	•	•	-	-	-
Speakers (6)		-	-	-	-	•	•	•
	unted audio controls	•	•	•	•	•	•	•
Steering wheel-mounted audio controls USB-audio input port (iPod compatible)		•						
2.32 addio imput po	(oa companio)	_	•	•	_	-	J	,
Safety and Securi	ty							
Airbags SRS	curtain (front)	•	•	•	-	-	-	-
-	curtain (front and rear)	_	_	-	•	•	•	•
	front (driver and passenger)	•	•	•	•	•	•	•
	side (front)	_	_	_	•	•	•	•
Anti-lock Braking S		•	•	•		•		
Child restraint anch		_	_	_			•	
	·				_			
Childproof rear doo		_						
	control (DSC) - switchable on/off	•	•	•	•	•	•	•
	rce Distribution (EBD)	•	•	•	•	•	•	•
Emergency Brake A		•	•	•	•	•	•	•
Emergency Stop Si	gnal (ESS)	•	•	•	•	•	•	•
Engine immobiliser		•	•	•	•	•	•	•
High mount stop la	mp	-	-	-	-	-	•	•
Hill Descent Contro	ol (HDC)	-	-	-	-	-	-	-
Hill Launch Assist ((HLA)	•	•	•	•	•	•	•
Intrusion-minimisir		•	•	•	•	•	•	•
	vex (wide angle) exterior mirror	•	•	•	•	•	•	•
Load Adaptive Con		•	•	•	•	•	•	•
·	rential (LRD) - switchable on/off	-	_	_	-	-	-	-
Remote central loc		•	•			•		
(2 transmitters with	h retractable key)						,	9
Reverse camera		•	•	•	•	•	•	•
Roll Stability Contr	ol (RSC)	•	•	•	•	•	•	•
	audible and visual (driver)	•		•	•	•		
Seat-belt warning a (front passenger)		-	-	-	•	•	•	•
Seat-belts 3-point I	an-sash (all seats)	•			•			
		-						
Seat-belts (front) with	height adjustable shoulder anchorages	_		_	_	•		•
,	pretensioners and load limiters	•	•	•	•	•	•	•
Side impact door h		•			•			
Side impact door b		•						
Traction Control Sy		•	•	•	•	•	•	•
Trailer Sway Contro	ol (TSC)	•	•	•	•	•	•	•

[#] Leather interior includes some Maztex material on selected high impact surfaces.

4x4		3.2L Single Cab Chassis XT	3.2L Freestyle Cab Chassis XT	3.2L Freestyle Cab Utility XTR	3.2L Dual Cab Chassis XT	3.2L Dual Cab Utility XT	3.2L Dual Cab Utility XTR	3.2L Dual Cab Utility GT
Seats	O way names adjustment					_		
Front seat (driver bucket) with:	8-way power adjustment	-	_	_	_		_	•
bachet, min	adjustable head restraint	•	•	•	•	•	•	•
	height and lumbar adjustment	A	•	•	•	•	•	•
	rake and slide adjustment	•	•	•	•	•	•	•
Front seat (passenger bench) with:	adjustable head restraint	•	-	-	-	-	-	-
Front seat	adjustable head restraint	A	•	•	•	•	•	•
(passenger	rake and slide adjustment	A	•	•	•	•	•	•
bucket) with:	seat back pocket	A	•	•	•	•	•	•
Rear seat (bench)	adjustable head restraints	_	_	_	_	•	•	•
with:	centre armrest	_	_	_	_	_		
	foldable seat base and	_	_		_	_		
Rear seat (jump)	under-seat storage removable seat base and	-	_	•	•	_		-
with:	under-seat storage			_	_			
Seat trim:	black cloth	•	•	•	•	•	•	-
Seat trim:	black leather#	-	-	-	-	-	-	•
Infotainment								
7-inch full colour to	ouch screen display	•	•	-	•	•	-	-
8-inch full colour t	ouch screen display	-	-	•	-	-	•	•
AM/FM tuner		•	•	•	•	•	•	•
Apple Carplay® and	d Android® Auto	•	•	•	•	•	•	•
DAB+ digital radio		•	•	•	•	•	•	•
	out jack (3.5mm mini-stereo)	•	•	•	•	•	•	•
Auxiliary input jack (HDMI)		•	•	•	•	•	•	•
	free phone and audio capability§	•	•	•	•		•	•
		•	•		_		-	_
and off-road maps	atellite navigation with TMC live traffic updates		-	•	-	-	•	•
Speakers (4)			•	-	-	-	_	_
peakers (6)		_	_	•	•	•	•	•
	Steering wheel-mounted audio controls		•	•	•	•	•	•
	ort (iPod compatible)	•	•	•	•	•	•	•
oob addio input p	ort (ii od compatible)							
Safety and Securi	ity							
Airbags SRS	curtain (front)	•	-	-	-	-	-	-
	curtain (front and rear)	_	•	•	•	•	•	•
	front (driver and passenger)	•	•	•	•	•	•	•
	side (front)	_	•	•	•	•	•	•
Anti-lock Braking S		•	•	•	•	•	•	•
Child restraint and		_	•		•			
Childproof rear do		_	_	_				
	Control (DSC) - switchable on/off				•	•	•	
		•	•	•	•	•		•
	orce Distribution (EBD)	•	•	•	•	•	•	•
Emergency Brake		•	•	•	•	•	•	•
Emergency Stop S		•	•	•	•	•	•	•
Engine immobiliser		•	•	•	•	•	•	•
High mount stop la	•	-	-	•	-	•	•	•
Hill Descent Contro	ol (HDC)	•	•	•	•	•	•	•
Hill Launch Assist	(HLA)	•	•	•	•	•	•	•
Intrusion-minimisi	ng brake pedal	•	•	•	•	•	•	•
Left-hand-side con	ovex (wide angle) exterior mirror	•	•	•	•	•	•	•
Load Adaptive Cor	ntrol (LAC)	•	•	•	•	•	•	•
Locking Rear Differential (LRD) - switchable on/off		•	•	•	•	•	•	•
Remote central loc	cking	•	•	•	•	•	•	•
(2 transmitters wit	(2 transmitters with retractable key)							
Reverse camera	Reverse camera		•	•	•	•	•	•
Roll Stability Control (RSC)		•	•	•	•	•	•	•
Seat-belt warning	Seat-belt warning audible and visual (driver)		•	•	•	•	•	•
Seat-belt warning a	audible and visual	-	•	•	•	•	•	•
(front passenger)								
Seat-belts 3-point	lap-sash (all seats)	•	•	•	•	•	•	•
Seat-belts (front) with	height adjustable shoulder anchorages	-	-	-	•	•	•	•
	pretensioners and load limiters	•	•	•	•	•	•	•
Side impact door b	peams	•	•	•	•	•	•	•
Traction Control Sy	ystem (TCS)	•	•	•	•	•	•	•
Trailer Curay Contr	-1 (TCC)	_			_	_		_

ullet = Standard Feature, - = Not available, \blacksquare = Manual only, \triangle = Automatic only.

Trailer Sway Control (TSC)

[§] Please check the compatibility of your Bluetooth® device (particularly your mobile phone) with the specific Mazda vehicle you intend to purchase as not all devices operate correctly. Visit www.mazda.com.au/Bluetooth or consult your Mazda Dealer for further information.

ENJOY MAZDA BT-50 WITH CONFIDENCE

MAZDA BT-50 COLOUR AND TRIM











REST ASSURED - YOUR WARRANTY

The quality built into Mazda BT-50 is backed up by a 5 year, unlimited kilometre factory warranty and 6 year panel protection warranty.#

HELP IS AT HAND - MAZDA ROADSIDE ASSISTANCE

Mazda Premium Roadside Assistance is now included with the purchase of all new Mazda vehicles. Whether it's a flat battery, locked-in keys, accident support and flat or damaged tyres, we've got you covered, day or night, city or country. With Premium Roadside Assistance, help is always there when you need it. (Terms and conditions apply.)

MAZDA FINANCE - FINANCE, YOUR WAY

Mazda Finance offers flexible finance options to suit you or your business. You can choose from a Mazda Finance Fixed Rate Car Loan or Mazda Assured*, a loan option that enables you to enjoy a new Mazda more often. Each finance option comes with the reassurance of a Mazda Tailored Rate - an interest rate tailored to your individual circumstances.

MAINTAIN THAT ZOOM-ZOOM

Your Mazda BT-50 deserves the best in care. Servicing with Mazda Service Select gives your car the advantage of factory trained Service Technicians and advanced computer diagnostic systems. As well as maintaining your Mazda in A1 condition, you'll also be protecting your vehicle's outstanding resale value.

*Terms, conditions, fees and charges apply. Mazda Assured Guaranteed Future Value products are available to approved customers of Mazda Finance, a division of Australian Alliance Automotive Finance Pty Limited ABN 63 002 407 703, Australian Credit Licence 513747, At participating dealerships only. *New 5 year unlimited kilometre warranty available on all brand new vehicles purchased from 1 August 2018. For full terms and conditions please visit https://www.mazda.com.au/owners/warranty/

BODY COLOURS



Aluminium Metallic Eternal Blue Mica





Titanium Flash Mica

Deep Crystal Blue Mica

Jet Black Mica

INTERIOR TRIMS



Black cloth (XT)

Black cloth (XTR)

Black leather# (GT)

47

Leather interior includes some Maztex material on selected high impact surfaces.

All care is taken to ensure the accuracy of this brochure and availability of vehicles and features at the time of publication, however, to the extent permitted by law, Mazda Australia Pty Ltd will not be liable for any loss suffered or incurred by a purchaser or prospective purchaser if the content is inaccurate or not up to date, or if it withdraws any vehicles or features referred to in the brochure from the market. Specifications, features and model availability may vary from State to State and may change without notice. Please refer to mazda.com.au or consult your Mazda Dealer prior to placing an order to ascertain current information on model availability, specifications, options, features and prices. Mazda Australia Pty Ltd ABN 78 004 690 804. 211A Wellington Road, Mulgrave, Victoria 3170. iPod is a trademark of Apple Inc., registered in the U.S. and other countries. Due to the nature of the printing process, colours may vary from those shown in this brochure. Ask your Dealer to show you a product sample.



You Tube

YouTube.com/ MazdaAustralia

For further information visit mazda.com.au or Freecall 1800 034 411

Twitter.com/ MazdaAus Instagram.com/ MazdaAus

Facebook.com/ MazdaAus

Published December 2019. MAZ14233

Mazda GENUINE ACCESSORIES *37-50*





BOSS ADVENTURE PACK

Be adventurous with your BT-50 and protect it with these tough and tylish accessories. Mazda Bull Bars are fully airbag compatible, ensuring safety and durability on those long drives.



MAKE YOUR MAZDA EVEN MORE REWARDING

The powerful Mazda BT-50 can take you on any adventure. Combining durability with superior passenger comfort, it's now even more impressive, with a refreshed exterior for a tough new look. Personalise and protect your BT-50 with Mazda Genuine Accessories that deliver superb design, quality and safety, all backed by a Genuine Mazda Warranty. Mazda Genuine Accessories give you even more Zoom-Zoom.

BOSS SPORTS PACK

Prepare your BT-50 for some serious off-road fun and don't be afraid to go hard with tough-looking gear that guards against damage.

Hard tonneau cove

Lightforce rectangle driving lights

Polished alloy bull bar

Polished sports bai

17-inch 5-snoke allov wheel



BOSS TOURING PACK

These tough and stylish accessories will make you want to hit the road more often.

Canony







HARD TONNEAU COVER

Keep your cargo secure with the lockable protection of a durable hard tonneau cover. Available exclusively for utilities, with or without sports bar fitted.



BLACK SPORTS BAR & SOFT TONNEAU COVER

Add sports appeal and keep your BT-50's load compartment secure with this durable soft tonneau cover and black sports bar. Available exclusively for utilities. Polished sports bar also available.



POLISHED LADDER RACK FOR SPORTS BAR

Transport ladders and other long items securely with a rack that's made for the job. Holds up to 75kg. Also available in black. (Utilities only)



BLACK NUDGE BAR

Enhances the look of your BT-50 while adding extra protection. Features mounting for optional Lightforce driving lights.



POLISHED NUDGE BAR

Toughen up the front of your BT-50. Offers extra protection and incorporates mounts for optional Lightforce driving lights.



FRONT PARKING SENSORS

Manoeuvre your BT-50 into tight spaces with front sensors that give you audible guidance.



REVERSE PARKING SENSORS

Park your BT-50 with ease with this four-sensor system. A warning tone helps prevent bumper damage by alerting you to obstacles. (Utilities only)



SNORKEL

Allows the engine to breathe in dusty conditions or through water crossings.



FENDER FLARES

Protect your BT-50's bodywork from rocks and road debris while drawing attention to its impressive wheel arches. Fender flares are available in matte black or body colour. (Front only or front and rear available)

FINKE PACK

You'll rule the road (and off road) with this sleek pack that's built as tough as it looks.

Black steel bull bar

Black sports ba

. . . .







CANOPY

Cover your gear securely with this spacious canopy made from tough ABS plastic. Complete with a lockable rear door that lifts for easy access. Available with 3 window variations. (Dual Cab Utilities only)



CAB CHASSIS TRAY MAT

Protect the surface of your BT-50's tray with this tailor-made non-slip mat. (Single Cab Chassis only)



RETRACTABLE BLACK TONNEAU COVER

Made from durable aluminium, this easily-accessible tonneau cover has multiple locking positions and can be operated with the pull strap. (Dual Cab Utilities only)



CANOPY ROOF RACKS

Increase your carrying capacity up to an extra 150kgs with these durable, light and aerodynamic canopy roof racks.



SLIMLINE ROOF RAILS FOR CANOPY

Carry more with these sleek, but durable BT-50 Slimline Canopy Roof Rails with a load capacity of 75kgs.



UTILITY TRAY MAT WITH TUB ILLUMINATION

A protective non-slip surface for your tray with handy lighting embedded into the tub's lip. (Utilities only)



TUB AND TAILGATE LINER

Surface protection tailored to your BT-50. This durable liner is highly resistant to UV light and withstands exposure to chemicals like paint and fuel. (Utilities only)



DUAL BATTERY KIT

Run powerful electrical equipment from this unit without the risk of draining your BT-50's main battery. Fitted with one standard 12V and one Merit socket. (Utilities only)



DOUBLE 12-VOLT AUXILIARY SOCKET


Power electrical appliances with two in-built, 15-amp sockets with smart circuit, battery protection and handy touch light. Fitted with one standard 12V and one Merit socket.



MATTE BLACK BONNET PROTECTOR Keep your paintwork safe from chips and dents.



CLEAR BONNET PROTECTOR Protect your BT-50's bonnet from costly damage.



WEATHERSHIELDS Made from UV-resistant acrylic, weathershields let fresh air in while keeping the elements out. (Front only)



RUBBER FLOOR MATS Heavy-duty mats custom-made for complete coverage.



FRONT SEAT COVERS

Keep your front seats grime-free with these durable, customised covers. Made from waterproof neoprene, they're fully airbag compatible.



HEADLIGHT PROTECTORS

Protect your BT-50's headlamps from damage caused by road debris.



MOBILE PHONE HOLDER

Safe, stylish and compatible with many phones, this holder gives drivers easy phone visibility and access. Allows for portrait and landscape use.



Prolong the life of your rear seats with this lightweight, waterproof cover.

Shields from dirt, spills, pets and everyday wear and tear. (Dual Cab only)

UHF RADIO

CARPET FLOOR MATS

REAR SEAT COVER

mats include a heel pad for the driver's side.

Customised mats to prolong the life of your carpets. These durable

Stay connected and safe in remote areas with this reliable 80 channel UHF radio unit.



SLIMLINE WEATHERSHIELDS

Allow fresh air into the cabin whatever the weather, allowing heat to escape and preventing windows from fogging. (Set of two or four)



SCUFF PLATES

Protect door sills from scratching and scuffs with this stylish addition $\label{eq:control_eq} % \begin{center} \begin{cente$ to your BT-50.



SAFETY PACK

Attract attention in an emergency situation and warn of hazards with this safety kit featuring lights, reflective vest and triangular road sign.



STANDARD MAZDA ALLOY TRAY

This tough alloy tray comes equipped with an angled headboard, 255mm medium-duty drop sides, internal load restraint rails and rope rails. It also features Mazda-branded tailgate decals and mudguards. Available on Single Cab, Freestyle Cab and Dual Cab Chassis models.



TAILGATE DUST SEAL

Fits to the inside of your BT-50's tailgate to restrict the entry of dust and water



PREMIUM MAZDA ALLOY TRAY

Features additional to the Standard Alloy Tray include a tubular headboard, tail light protector, wiring guards, tubular ladder rack, 23L water tank, slimline toolbox and rear window protector. Available on Single Cab, Freestyle Cab and Dual Cab Chassis models.



TOW BAR

A custom tow bar made specifically to accommodate the BT-50's impressive braked towing capacity of 3,500kg and 350kg maximum tow ball download (Hi-Rider models only), or 2,500kg braked towing capacity and a 250kg maximum tow ball download* (2.2L manual model only).



ELECTRONIC BRAKE CONTROLLER AND TRAILER BREAK-AWAY HARNESS

Electronic brakes seamlessly integrates with your BT-50's braking system to help control your trailers electronic brakes. The Trailer Break-Away Harness supplies power to the trailer breakaway system on the trailer should it come free from your BT-50.

ALSO AVAILABLE:

Audio retractable Lightning cable

Audio retractable Micro USB cable

Audio retractable port C cable

Black or polished tubular side steps

(Freestyle models)

Boss Tray kit

Dual battery kit (for tub and tailgate liners

and Cab Chassis models)

Front and rear parking sensors kit

Lightforce anti-theft kit

Railguards (Utilities only)

Remote keyless entry for hard tonneau cover

Retractable audio cable (3.5mm male-to-male)

12V single smart socket

Soft tonneau cover (Freestyle models)

Tailgate central locking

Tow ball

Tow ball cover

Trailer wiring harness

Tray mat (Freestyle models)

Tray Upgrade kit

Tub and tailgate liner

(Freestyle models)

16-inch 5-spoke alloy wheels

16-inch 8-spoke black alloy wheels

Polished alloy side steps

SEE THE FULL RANGE OF MAZDA GENUINE ACCESSORIES AT MAZDA.COM.AU

* Tow ball and wiring loom sold separately. Subject to State or Territory regulations.

All care is taken to ensure the accuracy of this brochure and availability of items at the time of publication, however, to the extent permitted by law, Mazda Australia Pty Ltd will not be liable for any loss suffered or incurred by a purchaser or prospective purchaser if the content is inaccurate or not up to date, or if it withdraws any products in the brochure from the market. Equipment shown in the brochure is for illustrative purposes only and does not come standard with the vehicle, or as Mazda Genuine Accessories. Specifications, features and availability may vary from State to State and may change without notice. Please refer to mazda.com.au or consult your Mazda Dealer prior to placing an order to ascertain current information on availability, specifications, features and prices. Mazda Australia Pty Ltd ABN 78 004 690 804, 211A Wellington Road, Mulgrave, Victoria 317O. Mazda Genuine Accessories fitted at the point of sale of a new Mazda BT-50 are covered under the Mazda 5 year, unlimited kilometre factory warranty. Mazda Genuine Accessories fitted after the sale of a new Mazda vehicle are covered by the Mazda 2 year or 40,000-kilometre warranty (whichever should occur first). For full terms and conditions please visit https://www.mazda.com.au/owners/warranty/Published July 2019. MAZ14209