

Ordering Mortgage Insurance from National MI

Encompass® Quick Start Guide

Dated: February 2018

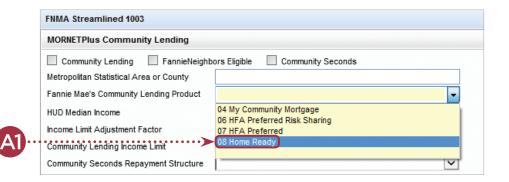
ORDERING MORTGAGE INSURANCE FROM NATIONAL MI

If this is your first Rate Quote or MI Order with National MI, proceed to pages 3 and 4 for the necessary steps to add National MI as a provider within Encompass.

A1. If the loan is a Fannie Mae or Freddie Mac Affordable Lending Product (such as HomeReady® or Home Possible®), confirm the loan is designated with the appropriate program before requesting a Rate Quote or MI Order. This will ensure the correct MI coverage is requested and the loan is evaluated under our Affordable guidelines.

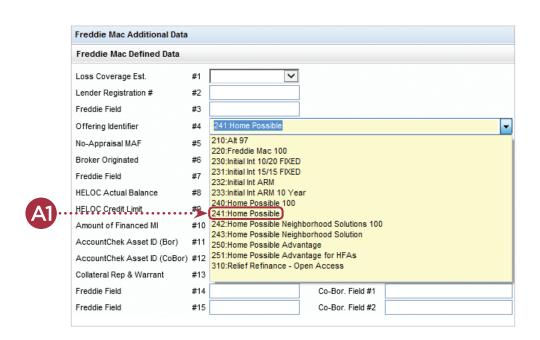
Fannie Mae:

Fannie Mae HomeReady
Program → FNMA
Streamlined 1003 Form/
MORNETPlus Community
Lending section/Fannie Mae's
Community Lending Product
drop down.



Freddie Mac:

Freddie Mac Home Possible Program → Freddie Mac Additional Data form/ Freddie Mac Defined Data section/Offering Identifier drop-down field.



HomeReady is a registered trademark of Fannie Mae. Home Possible is a registered trademark of Freddie Mac.

Page | 1 MK.ECQS.2.18

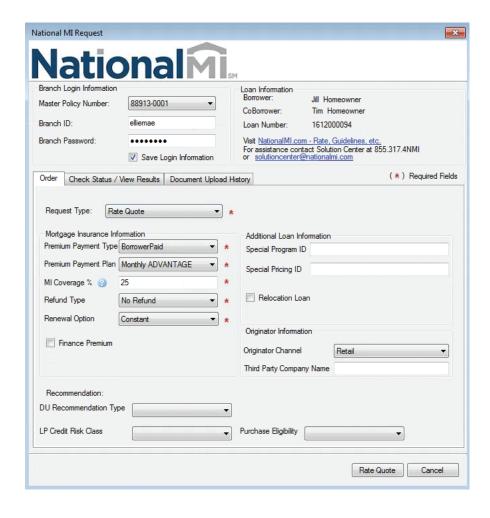
ORDERING MORTGAGE INSURANCE FROM NATIONAL MI

National MI Ordering Page

A2. From this page, you can get a Rate Quote and submit (Delegated and Non-Delegated) MI Orders to National MI.

TIP: Once a transaction has been submitted (whether Rate Quote or MI Order), Encompass will retain the MI coverage % on the MI page unless updated by the user directly. Subsequent updates to underlying loan data (such as LTV) will not

update the MI Coverage %.

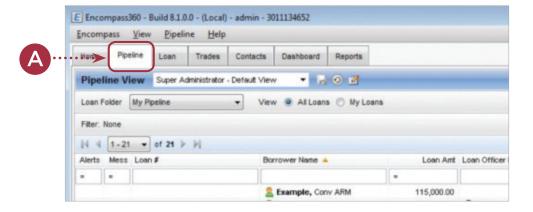


Page | 2 MK.ECQS.2.18

ORDERING MORTGAGE INSURANCE FROM NATIONAL MI

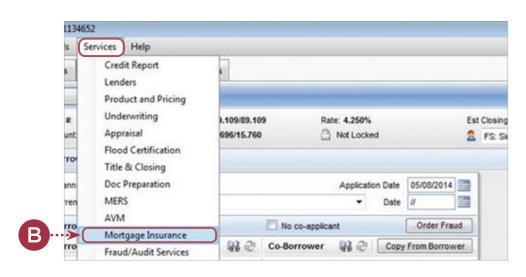
Adding National MI as a provider within Encompass

A. Select the target loan from the **Pipeline** tab.

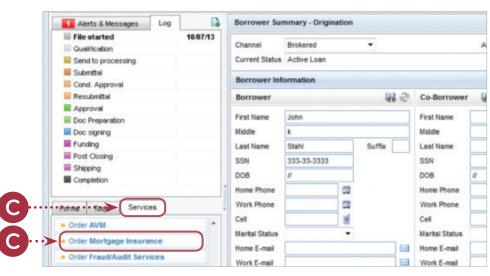


From the Encompass Loan screen, you can:

B. Select Mortgage Insurance from Services listed at the top of the screen or



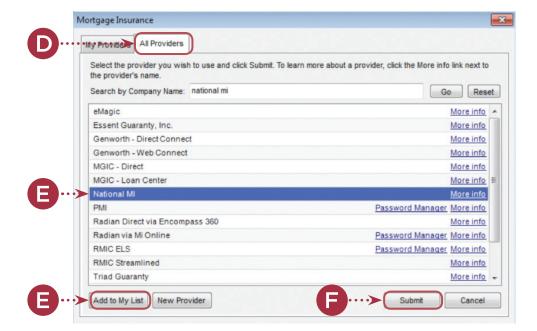
C. Select the "Order Mortgage Insurance" link from the Services tab at the bottom left of the screen.



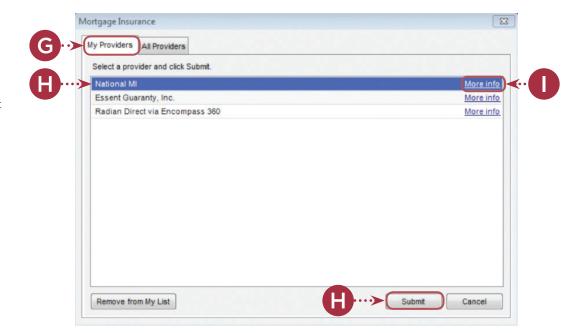
Page 3 MK.ECQS.2.18

ORDERING MORTGAGE INSURANCE FROM NATIONAL MI

- D. If the My Providers screen is blank or if National MI does not appear, please select the All Providers tab.
- E. Select National MI from the list of providers and then click the Add to My List button. National MI will now be available on the My Providers page.
- F. Similar to the My Providers window, select the Submit button to open the National MI Ordering page.



- **G.** When selected, the My Providers page appears displaying the selected MI companies.
- H. From this page, please select National MI and click the Submit button in order to select National MI from the Ordering Page.
- I. Select the More Info link on the National MI row to learn how to get connected with National MI within Encompass.



Page | 4 MK.ECQS.2.18