

# 2023 NCHSAA VOLLEYBALL PLAYOFF CHAMPIONSHIP NOTES

The North Carolina High School Athletic Association is proud to host the 2023 Volleyball State Championship matches at Reynolds Coliseum on the campus of North Carolina State University, home of the Wolfpack. Game times are set for the final matches of the 2023 season. The 3A Championship between Kings Mountain (33-1) and Orange (27-4) will open the day at noon. The 2A Championship between Brevard (31-2) and Camden County (24-3) will follow at 2:30 p.m. and the 1A Championship between Polk County (27-3) and Falls Lake Academy (26-3) will take place at 5:00 p.m. The 4A Championship between Cox Mill (24-3) and Middle Creek (25-1) will close out the day's festivities at 7:30 p.m. All of the action will be streamed live on the NFHS Network.

#### **Championship History**

1A- The 2023 matchup is a rematch of the 2018 final. Falls Lake Academy is seeking its third NCHSAA Volleyball title, having won in both their previous trips to the Championship Match in 2018 and 2019. Polk County is making its second appearance in the Championship Match.

2A- Both schools are seeking their first NCHSAA Volleyball Championship. Brevard is making its debut in the Championship Match this year and Camden County is making third appearance in as many seasons after falling to Southwestern Randolph in 2021 and McMichael in 2022.

3A- Kings Mountain is 2-0 in finals, having won the title in 1998 and 2001. Orange is making its second appearance in the Championship Match but fell in their first trip in 2004.

4A- Cox Mill is back in the Championship Match for the third time after winning the title in 2016 and finishing as runner up in the 2020-21 Covid-19 season. This will be Middle Creek's first appearance.


#### **Defending Champions**

1A- Union Academy's bid for back-to-back-to-back Volleyball titles ended in the first round as they fell to the No. 12 seed Mountain Island Charter 3-1 (25-19, 25-16, 21-25, 25-17). The Cardinals finished the season 8-14 overall.

2A- McMichael's run at a title defense came up just short as they fell to Brevard in the West Regional Championship 3-0 (35-21, 25-19, 25-17). The Pheonix finished the 2023 seaosn 30-7 overall and 12-0 in the Mid-State 2A.

3A- North Iredell fell in the West Regional Championship to Kings Mountain 3-1 (19-25, 25-22, 25-9, 25-20) ending a streak of 26 consecutive wins. The Raiders ended the year at 30-2 overall and 14-0 in the Western Foothills 3A.

4A- Millbrook won its first round match in the 2023 playoffs but fell to No. 11 seed Green Hope in Round Two 3-0 (25-21, 25-22, 25-23). Green Hope reached the East Regional Final before falling to Middle Creek. The Wilkdcats finished the season 20-5 overall and 10-0- in the Norhtern Athletic 4A.



Live video of all four Championship Games available on the NFHS Network





www.NFHSNetwork.com/NCHSAA

#### **PRESENTING PARTNER**

# WELLS FARGO

# 2023-2024 NCHSAA Supporters

NCHSAA Corporate Supporters believe in the mission of the NCHSAA and want to support high school athletics from a statewide level. The NCHSAA encourages fans and member schools to consider these companies for any needs you may have that they can serve.







Raleigh

#### SUPPORTING THE NORTH CAROLINA HIGH SCHOOL ATHLETIC ASSOCIATION IN HOSTING THE FOLLOWING:

Baseball Softball Cheerleading Football Swimming & Diving Tennis Volleyball



Photo courtesy of Maxpreps

#### 2023 NCHSAA Volleyball Championships - 4A

Location Various Cities, NC



#### 2023 NCHSAA Volleyball Championships - 3A

Location Various Cities, NC



#### 2023 NCHSAA Volleyball Championships - 2A

Location Various Cities, NC



#### 2023 NCHSAA Volleyball Championships - 1A

Location Various Cities, NC



# WATCH HIGH SCHOOL SPORTS **INFE ON THE NFHS NETWORK**.









Stream **LIVE** or **ON DEMAND** from **any device.** 



WWW.NFHSNETWORK.COM SUBSCRIBE | FOLLOW | WATCH



# ADULT FANS:

Stop throwing fits at high school athletic events.

ENOUGH IS ENOUGH.

It's time to grow up, act your age and **#BenchBadBehavior** for good!

**BenchBadBehavior.com** 







# **2023 1A VOLLEYBALL WEST REGION CHAMPIONS**





LOCATION: Columbus CONFERENCE: Mountain Foothills 7 1A/2A RECORD: 27-3 PRINCIPAL: Michelle Bean ATHLETIC DIRECTOR: DeSahne Briscoe HEAD COACH: Molly Hill

#### **2023 SCHEDULE & RESULTS**

14-Aug at Pisgah	W3-0	
17-Aug at Crest	W3-0	
22-Aug Rosman	W3-0	
23-Aug at Asheville Christian Academy	W3-1	
24-Aug A.C. Reynolds	W3-0	
29-Aug at Patton*	W3-0	
30-Aug at T.C. Roberson	W3-0	
31-Aug Hendersonville*	W3-0	
5-Sep R-S Central*	W3-0	
6-Sep Crest	W3-0	
7-Sep West Henderson	W3-0	
12-Sep Chase*	W3-0	
14-Sep at East Rutherford*	W3-0	
19-Sep at Brevard*	L3-1	
20-Sep Pisgah	W3-0	
21-Sep Patton*	W3-0	
26-Sep at Hendersonville*	W3-0	
28-Sep at R-S Central* W3-		
2-Oct Asheville Christian Academy	W3-2	
5-Oct at Chase*	W3-0	
10-Oct East Rutherford*	W3-0	
12-Oct Brevard*	L3-2	
16-Oct R-S Central	W3-0	
17-Oct East Rutherford	W3-0	
18-Oct at Brevard* L		
21-Oct South Davidson**	W3-0	
24-Oct Mount Airy**	W3-0	
26-Oct Rosman**	W3-0	
28-Oct Cherokee**	W3-1	
31-Oct Highland Tech**	W3-0	



#	NAME	POS	YEAR
1	Morgan Yoder	MB	Jr.
2	Sophia Overholt	OH, L	Jr.
4	Mia Bradley	OH, RS	Jr.
6	Hayden Blackwell	DS, RS	Jr.
7	Zaelea Eller (C)	S	Sr.
9	Lexi Beiler	RS, MB	Jr.
10	Mikala Fisher	DS	Sr.
11	Elena Carroll (C)	L, DS, OH	Sr.
12	Kylie Lewis	MB	Jr.
15	Ada Kelley (C)	ОН	Sr.
16	Charley Dusenbury	S, RS	So.
17	Junie Mitchell	DS, L	So.
25	Akeela Cunningham	DS	So.

\*Roster information provided by the schools

# **2023 1A VOLLEYBALL EAST REGION CHAMPIONS**





LOCATION: Creedmore CONFERENCE: Super Six 1A/2A RECORD: 26-3 PRINCIPAL: Jodi Pearson ATHLETIC DIRECTOR: Weston Pearson HEAD COACH: Corrinna Sammons ASSISTANT(S): Austin Proctor and Gracey Sammons TEAM BENCH PERSONNEL: Charley Sammons

#### **2023 SCHEDULE & RESULTS**

15-Aug at Roxboro Community	W3-1
17-Aug Person	W3-0
22-Aug Roxboro Community	W3-0
24-Aug Orange	L3-1
29-Aug Chapel Hill	L3-0
31-Aug at Person	W3-1
7-Sep at Raleigh Charter*	W3-0
11-Sep at East Wake Academy*	W3-1
12-Sep NCSSM: Durham*	W3-0
14-Sep Franklin Academy*	W3-0
19-Sep Research Triangle*	W3-0
20-Sep at Orange	L3-1
26-Sep Raleigh Charter*	W3-0
27-Sep at NCSSM: Durham*	W3-0
30-Sep at Eno River***	W2-0
30-Sep at Bishop McGuinness***	W2-0
30-Sep at Highland Tech***	W2-0
30-Sep Christ the King***	W2-0
3-Oct at Franklin Academy*	W3-0
4-Oct Franklinton	W3-0
9-Oct at Research Triangle*	W3-0
10-Oct East Wake Academy*	W3-0
16-Oct Franklin Academy	W3-0
17-Oct East Wake Academy	W3-0
21-Oct East Bladen**	W3-0
24-Oct Northside - Pinetown**	W3-0
26-Oct Neuse Charter**	W3-0
28-Oct Roxboro Community**	W3-1
31-Oct Perquimans**	W3-2
	*Roster information pro



1	#	NAME	POS	YR
0 0	2	Kenley Harris	DS	Jr.
1	3	Jenae Mason	MH, MB, RS	Jr.
0	4	Gemma Ines	S, OPP	Jr.
1	5, 13	Kate DeZurik	DS, L	So.
0	6	Tess DeZurikC	S	So.
1	7	Montana Preddy	MB, MH	So.
0	8	Sadye Buffaloe	RS, OH	So.
0	9	Anna HolcombeC	OH, DS	Sr.
0	11	Kelcey Peterson	OH	Jr.
1	14, 1	Maggie Penn	DS, L	So.
0	16	Charley Dusenbury	S, RS	So.
0	17	Junie Mitchell	DS, L	So.
0	25	Akeela Cunningham	DS	So.
0				
0				
0				
0				
0 0				
0				

<sup>k</sup>Roster information provided by the schools





# Achieving great things for our community

When a group of people comes along who have the courage and vision to turn dreams into reality, they make the future bright for everyone.

We proudly celebrate the achievements of North Carolina High School Athletics Association.

wellsfargo.com

© 2023 Wells Fargo Bank, N.A. 7505509-23 MOD: 255

# **Orth@arolina ORTHOPEDIC URGENT CARE**



Greensboro on-Sale Scan the QR OrthoCarolina Urgent C... code to find an Orthopedic Lexington **Urgent Care** near you.

Pineville

Rock Hill

Lancaster

# OrthoCarol

#### SKIP UNNECESSARY STEPS

When it comes to treating orthopedic injuries, visiting an OrthoCarolina orthopedic urgent care center is like taking a shortcut on a long journey. Instead of navigating through the crowded and often overwhelming emergency room or getting multiple referrals before seeing a provider, OrthoCarolina orthopedic urgent care centers provide a direct and efficient route to the better choice in specialized care when needed.

# **2023 2A VOLLEYBALL WEST REGION CHAMPIONS**





· · · · · · · · · · · · · · · · · · ·	
LOCATION: Brevard	
<b>CONFERENCE</b> : Mountain Foothills 7 1A/2A	
RECORD: 31-2	
PRINCIPAL: Mick Galloway	
ATHLETIC DIRECTOR: Joshua Galloway	
HEAD COACH: Cori Bryson	
ASSISTANT(S): Nell McMurty	
2023 SCHEDULE & RESULTS	
14-Aug T.C. Roberson	W3-0
22-Aug Asheville Christian Academy	W3-2
24-Aug Rosman	W3-0
26-Aug at Cherokee***	W3-2
26-Aug at North Henderson	W3-2
29-Aug East Rutherford*	W3-0
31-Aug at R-S Central*	W3-0
7-Sep at Chase*	W3-0
8-Sep at Kings Mountain***	L2-0
8-Sep at Sun Valley***	W2-0
9-Sep at West Henderson***	L2-0
9-Sep at Bandys***	W2-0
9-Sep at Sun Valley***	W2-1
12-Sep at Patton*	W3-0
14-Sep Hendersonville*	W3-0
19-Sep Polk County*	W3-1
20-Sep at Rosman	W3-0
21-Sep at East Rutherford*	W3-0
25-Sep West Henderson	W3-1
26-Sep R-S Central*	W3-0
2-Oct at West Henderson	W3-2
3-Oct Chase*	W3-0
5-Oct Patton*	W3-0
9-Oct at Asheville Christian Academy	W3-1
10-Oct at Hendersonville*	W3-0
12-Oct at Polk County*	W3-2
17-Oct Hendersonville	W3-0
18-Oct Polk County*	W3-1
21-Oct West Lincoln**	W3-0
24-Oct vs North Surry**	W3-0
26-Oct vs Maiden**	W3-0
28-Oct vs Southwestern Randolph**	W3-1
31-Oct vs McMichael**	W3-0



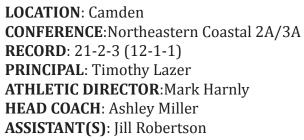
<b>#</b> 1	<b>NAME</b> Julia Trowbridge	POS DS	<b>YR</b> Sr.	<b>HT</b> 5' 4"
2	Kinslee Clark	DS, OH	Sr.	
3	Meleah Foster	MH	Sr.	6' 1"
4	Rafa Dabao	OH, DS	Jr.	5' 6"
5	Claire Wilson	L, OH	Jr.	5' 7"
6	Ruby Harris	DS	Sr.	
7	Bella Gravley	DS	Jr.	
8	Makayla King	DS	Sr	
9	Adeline Schultz	RS, MH	Jr.	6' 0"
10	Emma Powell	MH	Jr.	5' 11"
11	Ella Scott	OH, DS	Sr.	5' 10"
12	Morgan Baldridge	S	So.	5' 10"
13	Gracie Hogsed	OH, MH	Jr.	
15	Megan Pressley	S	Fr.	

\*Roster information provided by the schools

# **2023 2A VOLLEYBALL EAST REGION CHAMPIONS**







#### **2023 SCHEDULE & RESULTS**

14-Aug at Gates County	W3-0
21-Aug Gates County	W3-0
23-Aug Ayden - Grifton	L3-2
1-Sep Pasquotank County*	W3-0
5-Sep at Currituck County*	W3-1
6-Sep Cape Hatteras	W3-1
7-Sep at First Flight*	W3-0
12-Sep Northeastern*	W3-0
14-Sep Hertford County*	W3-0
19-Sep at Holmes*	W3-0
20-Sep at Ayden - Grifton	L3-2
21-Sep Manteo*	W3-0
26-Sep at Pasquotank County*	W3-0
27-Sep at Perquimans	L3-2
28-Sep Currituck County*	W3-2
3-Oct First Flight*	W3-1
5-Oct at Northeastern*	W3-0
10-Oct at Hertford County*	W3-0
11-Oct Perquimans	W3-1
12-Oct Holmes*	W3-0
17-Oct at Manteo*	W3-0
21-Oct West Bladen**	W3-0
24-Oct Holmes**	W3-0
26-Oct Princeton**	W3-0
28-Oct Seaforth**	W3-0
31-Oct Midway**	W3-0



			M	1 1 1 1 1 1 1 1 1 1 1 1 1 1 1 1 1 1 1
#	NAME	POS	YR	HT
1	Ava Brigman	DS	So.	5'7"
2	Maggie Langton	OH, RS	Sr.	5'7"
4	Carlyn Tanis	RS, DS	Sr.	5'8"
5	Riley Scott	L	Jr.	5'4"
6	Adisyn Russell	OH, DS	Sr.	5'5"
7	Autumn Jimenez	S, RS	So.	5'8"
8	Emma Martin	S	Jr.	5'7"
9	Aaliyah Anderson	MB	Jr.	5'11"
10	Victoria Riggs	RS	Jr.	5'7"
11	Faith Underwood	DS	Sr.	5'6"
12	Ella Richards	MB, OH	So.	5'11"
13	Emily Maynard	MB	Jr.	5'10"
14	Tessa Dodson	DS	Sr.	5'6"

# YOUR HOMETOWN ADAANAAGE BOR 90 YEARS. WE SUPPORT OUR COMMUNITIES.

Blue Cross and Blue Shield of North Carolina recognizes the unique role that athletics play in feeding the mind, heart, and soul. We applaud all efforts that serve the health and well-being of North Carolina.



\*Marks of the Blue Cross and Blue Shield Association. Anl other marks and trade names are the property of their respective owners. Blue Cross and Blue Shield of North Carolina is an independent licensee of the Blue Cross and Blue Shield Association. U40099, 5/23

Official Health Insurance Partner of the NCHSAA



# UNLOCK VOUR VOUR VOUR VOUR VOUR

KID

Meet the new K1 volleyball. As the trusted leader on the beach, Wilson is bringing the same expertise to indoor arenas.

The innovation behind the Wilson K1 taps the laws of physics to put the game back in the player's hands. New power lining technology transfers kinetic energy from ball to player, boosting your power to deliver stronger kills at higher speeds.

The Wilson K1 bridges the gap between innovation and individuals – making the game even more personal.



LEARN MORE AT WILSON.COM

# **2023 3A VOLLEYBALL WEST REGION CHAMPIONS**





LOCATION: Kings Mountain CONFERENCE: Big South 3A RECORD: 33-1 PRINCIPAL: Dr. Dustin Morehead ATHLETIC DIRECTOR:Matt Bridges HEAD COACH: Heather Pasour

#### **2023 SCHEDULE & RESULTS**

15-Aug at East Lincoln	W3-0
19-Aug at Hickory Ridge***	W2-0
19-Aug Providence Day***	W2-0
19-Aug at Cuthbertson	W2-0
19-Aug at Community School of Davidson***	W2-0
22-Aug West Henderson	W3-0
24-Aug Weddington	W3-0
29-Aug at Clover	W3-0
31-Aug Stuart W. Cramer*	W3-0
5-Sep at Ashbrook*	W3-0
7-Sep at Huss*	W3-0
8-Sep Brevard***	W2-0
8-Sep West Henderson***	W2-0
9-Sep Sun Valley***	W2-0
9-Sep North Henderson***	W2-0
9-Sep McMichael***	L2-1
12-Sep North Gaston*	W3-0
14-Sep Forestview*	W3-0
18-Sep at Maiden	W3-0
19-Sep at South Point*	W3-0
21-Sep Crest*	W3-1
26-Sep at Stuart W. Cramer*	W3-0
28-Sep Ashbrook*	W3-0
3-Oct Huss*	W3-0
5-Oct at North Gaston*	W3-0
9-Oct Legion Collegiate Academy	W3-0
10-Oct at Forestview*	W3-0
16-Oct South Point*	W3-0
17-Oct at Crest*	W3-0
21-Oct Smoky Mountain**	W3-0
24-Oct West Rowan**	W3-0
26-Oct Lake Norman Charter**	W3-0
28-Oct North HendersonN*	W3-0
31-Oct at North Iredell**	W3-1



<b>#</b> 1	<b>NAME</b> Jessie Ozmore	POS L	<b>YR</b> Sr.	HT
2	Camden Pasour	S, L	So.	5'8"
3	Madi Broome	DS	So.	
4	Alexa Jones	OPP, DS	Jr.	5'9"
5	Kenzlie Morris	OPP	So.	
6	Ava Tipton	DS	So.	5'3"
7	Myracle Davis	MH	Sr.	
9	Meile Songaila	ОН	Sr.	
10	Abigail Hedgepath	S	So.	
11	London Brown	OH, MB	Jr.	5'5"
12	Ruby Osborne	MB, RS	So.	5'10"
14	Sarah Bouchard	DS	So.	
15	Mary Grace Hogue	OH, MH	Sr.	

\*Roster information provided by the schools

# **2023 3A VOLLEYBALL EAST REGION CHAMPIONS**



LOCATION: Hillsborough
<b>CONFERENCE</b> : Central 3A
<b>RECORD</b> : 27-4
PRINCIPAL: Jason Johnson
ATHLETIC DIRECTOR: Jason Knapp
HEAD COACH: Hope Heverly
ASSISTANT(S): Mary Alice Pike

#### **2023 SCHEDULE & RESULTS**

16-Aug at CarrboroL3-18-Aug at East Chapel Hill***W3-19-Aug Southwestern Randolph***L3-19-Aug at Grimsley***L3-21-Aug at Grimsley***L3-21-Aug at Grimsley***L3-21-Aug at SeaforthW3-23-Aug at East Chapel HillW3-24-Aug at Falls LakeW3-29-Aug at Western Alamance*W3-29-Aug at Western Alamance*W3-5-Sep at Cedar Ridge*W3-7-Sep Person*W3-8-Sep at Roxboro CommunityW3-12-Sep at Southern Alamance*W3-13-Sep Roxboro CommunityW3-19-Sep Eastern Alamance*W3-20-Sep Falls LakeW3-21-Sep Western Alamance*W3-26-Sep at Williams*W3-26-Sep at Williams*W3-11-Oct Williams*W3-12-Oct at Eastern Alamance*W3-12-Oct western Alamance*W3-12-Oct Western Alamance*W3-12-Oct Western Alamance*W3-12-Oct Williams*W3-12-Oct Western Alamance*W3-12-Oct Western Alamance*W3-12-Oct Western Alamance*W3-12-Oct Western Alamance*W3-24-Oct Northern Nash**W3-26-Oct Union Pines**W3-28-Oct J.H. Rose**W3-	2023 SCHEDULE & RESULIS	
18-Aug at East Chapel Hill***W3-19-Aug Southwestern Randolph***L3-19-Aug at Grimsley***L3-21-Aug at Grimsley***L3-21-Aug at SeaforthW3-23-Aug at East Chapel HillW3-24-Aug at Falls LakeW3-29-Aug at JordanW3-29-Aug at Western Alamance*W3-5-Sep at Cedar Ridge*W3-7-Sep Person*W3-8-Sep at Roxboro CommunityW3-12-Sep at Southern Alamance*W3-13-Sep Roxboro CommunityW3-19-Sep Eastern Alamance*W3-20-Sep Falls LakeW3-21-Sep Western Alamance*W3-26-Sep at Williams*W3-28-Sep Cedar Ridge*W3-3-Oct at Person*W3-11-Oct Williams*W3-12-Oct at Eastern Alamance*W3-13-Oct Cedar Ridge*L3-11-Oct Western Alamance*W3-12-Oct at Eastern Alamance*W3-12-Oct at Ridge*L3-11-Oct Worthern Nash**W3-24-Oct Northern Nash**W3-26-Oct Union Pines**W3-28-Oct J.H. Rose**W3-	15-Aug Jordan	W3-1
19-Aug Southwestern Randolph***L3-19-Aug at Grimsley***L3-21-Aug at SeaforthW3-23-Aug at East Chapel HillW3-24-Aug at Falls LakeW3-28-Aug at JordanW3-29-Aug at Western Alamance*W3-5-Sep at Cedar Ridge*W3-7-Sep Person*W3-8-Sep at Roxboro CommunityW3-12-Sep at Southern Alamance*W3-13-Sep Roxboro CommunityW3-13-Sep Roxboro CommunityW3-20-Sep Falls LakeW3-20-Sep Falls LakeW3-21-Sep Western Alamance*W3-26-Sep at Williams*W3-28-Sep Cedar Ridge*W3-3-Oct at Person*W3-11-Oct Williams*W3-12-Oct western Alamance*W3-12-Oct Western Alamance*W3-12-Oct Western Alamance*W3-12-Oct Western Alamance*W3-12-Oct Western Alamance*W3-12-Oct Williams*W3-24-Oct Northern Nash**W3-24-Oct Northern Nash**W3-26-Oct Union Pines**W3-28-Oct J.H. Rose**W3-	16-Aug at Carrboro	L3-1
19-Aug at Grimsley***L3-21-Aug at SeaforthW3-23-Aug at East Chapel HillW3-24-Aug at Falls LakeW3-28-Aug at JordanW3-29-Aug at Western Alamance*W3-5-Sep at Cedar Ridge*W3-7-Sep Person*W3-8-Sep at Roxboro CommunityW3-12-Sep at Southern Alamance*W3-13-Sep Roxboro CommunityW3-19-Sep Eastern Alamance*W3-20-Sep Falls LakeW3-21-Sep Western Alamance*W3-26-Sep at Williams*W3-28-Sep Cedar Ridge*W3-3-Oct at Person*W3-11-Oct Williams*W3-12-Oct at Eastern Alamance*W3-11-Oct Western Alamance*W3-12-Oct Kornhern Nash**W3-24-Oct Northern Nash**W3-26-Oct Union Pines**W3-28-Oct J.H. Rose**W3-	18-Aug at East Chapel Hill***	W3-0
21-Aug at SeaforthW3-23-Aug at East Chapel HillW3-24-Aug at Falls LakeW3-28-Aug at JordanW3-29-Aug at Western Alamance*W3-5-Sep at Cedar Ridge*W3-7-Sep Person*W3-8-Sep at Roxboro CommunityW3-12-Sep at Southern Alamance*W3-13-Sep Roxboro CommunityW3-19-Sep Eastern Alamance*W3-20-Sep Falls LakeW3-21-Sep Western Alamance*W3-26-Sep at Williams*W3-3-Oct at Person*W3-11-Oct Williams*W3-12-Oct at Eastern Alamance*W3-11-Oct Western Alamance*W3-12-Oct at Eastern Alamance*W3-12-Oct at Eastern Alamance*W3-12-Oct Western Alamance*W3-13-Oct Cedar Ridge*L3-21-Oct Swansboro**W3-24-Oct Northern Nash**W3-26-Oct Union Pines**W3-28-Oct J.H. Rose**W3-	19-Aug Southwestern Randolph***	L3-0
23-Aug at East Chapel HillW3-24-Aug at Falls LakeW3-28-Aug at JordanW3-29-Aug at Western Alamance*W3-5-Sep at Cedar Ridge*W3-7-Sep Person*W3-8-Sep at Roxboro CommunityW3-12-Sep at Southern Alamance*W3-13-Sep Roxboro CommunityW3-19-Sep Eastern Alamance*W3-20-Sep Falls LakeW3-21-Sep Western Alamance*W3-26-Sep at Williams*W3-3-Oct at Person*W3-11-Oct Williams*W3-12-Oct at Eastern Alamance*W3-11-Oct Western Alamance*W3-12-Oct at Eastern Alamance*W3-12-Oct at Eastern Alamance*W3-12-Oct at Eastern Alamance*W3-12-Oct Western Alamance*W3-12-Oct Western Alamance*W3-12-Oct Western Alamance*W3-12-Oct Western Alamance*W3-12-Oct Western Alamance*W3-12-Oct Union Pines**W3-24-Oct Northern Nash**W3-26-Oct Union Pines**W3-28-Oct J.H. Rose**W3-	19-Aug at Grimsley***	L3-0
24-Aug at Falls LakeW3-28-Aug at JordanW3-29-Aug at Western Alamance*W3-5-Sep at Cedar Ridge*W3-7-Sep Person*W3-8-Sep at Roxboro CommunityW3-12-Sep at Southern Alamance*W3-13-Sep Roxboro CommunityW3-19-Sep Eastern Alamance*W3-20-Sep Falls LakeW3-21-Sep Western Alamance*W3-26-Sep at Williams*W3-28-Sep Cedar Ridge*W3-3-Oct at Person*W3-11-Oct Williams*W3-12-Oct at Eastern Alamance*W3-12-Oct western Alamance*W3-12-Oct Swansboro**W3-24-Oct Northern Nash**W3-26-Oct Union Pines**W3-28-Oct J.H. Rose**W3-	21-Aug at Seaforth	W3-1
28-Aug at JordanW3-29-Aug at Western Alamance*W3-5-Sep at Cedar Ridge*W3-7-Sep Person*W3-8-Sep at Roxboro CommunityW3-12-Sep at Southern Alamance*W3-13-Sep Roxboro CommunityW3-19-Sep Eastern Alamance*W3-20-Sep Falls LakeW3-21-Sep Western Alamance*W3-26-Sep at Williams*W3-28-Sep Cedar Ridge*W3-11-Oct Williams*W3-12-Oct at Eastern Alamance*W3-11-Oct Williams*W3-12-Oct at Eastern Alamance*W3-12-Oct at Eastern Alamance*W3-12-Oct Western Alamance*W3-12-Oct Western Alamance*W3-12-Oct Western Alamance*W3-12-Oct Western Alamance*W3-12-Oct Western Alamance*W3-12-Oct Western Alamance*W3-12-Oct Cedar Ridge*L3-21-Oct Swansboro**W3-24-Oct Northern Nash**W3-28-Oct J.H. Rose**W3-	23-Aug at East Chapel Hill	W3-0
29-Aug at Western Alamance*W3-5-Sep at Cedar Ridge*W3-7-Sep Person*W3-8-Sep at Roxboro CommunityW3-12-Sep at Southern Alamance*W3-13-Sep Roxboro CommunityW3-19-Sep Eastern Alamance*W3-20-Sep Falls LakeW3-21-Sep Western Alamance*W3-26-Sep at Williams*W3-28-Sep Cedar Ridge*W3-5-Oct Southern Alamance*W3-11-Oct Williams*W3-12-Oct at Eastern Alamance*W3-12-Oct western Alamance*W3-12-Oct Western Alamance*W3-12-Oct Western Alamance*W3-12-Oct Western Alamance*W3-12-Oct Western Alamance*W3-12-Oct Western AlamanceW3-12-Oct Western Alamance*W3-12-Oct Western AlamanceW3-12-Oct Western AlamanceW3-12-Oct Western Alamance*W3-12-Oct Swansboro**W3-24-Oct Northern Nash**W3-28-Oct J.H. Rose**W3-	24-Aug at Falls Lake	W3-1
5-Sep at Cedar Ridge*W3-7-Sep Person*W3-8-Sep at Roxboro CommunityW3-12-Sep at Southern Alamance*W3-13-Sep Roxboro CommunityW3-19-Sep Eastern Alamance*W3-20-Sep Falls LakeW3-21-Sep Western Alamance*W3-26-Sep at Williams*W3-28-Sep Cedar Ridge*W3-3-Oct at Person*W3-5-Oct Southern Alamance*W3-11-Oct Williams*W3-12-Oct at Eastern Alamance*W3-12-Oct at Eastern Alamance*W3-12-Oct at Eastern Alamance*W3-12-Oct At Eastern Alamance*W3-12-Oct Western Alamance*W3-12-Oct Western Alamance*W3-12-Oct Western AlamanceW3-12-Oct Western Alamance*W3-12-Oct Western AlamanceW3-24-Oct Northern Nash**W3-24-Oct Northern Nash**W3-28-Oct J.H. Rose**W3-	28-Aug at Jordan	W3-0
7-Sep Person*W3-8-Sep at Roxboro CommunityW3-12-Sep at Southern Alamance*W3-13-Sep Roxboro CommunityW3-19-Sep Eastern Alamance*W3-20-Sep Falls LakeW3-21-Sep Western Alamance*W3-26-Sep at Williams*W3-28-Sep Cedar Ridge*W3-3-Oct at Person*W3-5-Oct Southern Alamance*W3-11-Oct Williams*W3-12-Oct at Eastern Alamance*W3-12-Oct at Eastern Alamance*W3-12-Oct Western Alamance*W3-12-Oct Western Alamance*W3-12-Oct Western Alamance*W3-24-Oct Northern Nash**W3-24-Oct Union Pines**W3-28-Oct J.H. Rose**W3-28-Oct J.H. Rose**W3-	29-Aug at Western Alamance*	W3-0
8-Sep at Roxboro CommunityW3-12-Sep at Southern Alamance*W3-13-Sep Roxboro CommunityW3-19-Sep Eastern Alamance*W3-20-Sep Falls LakeW3-21-Sep Western Alamance*W3-26-Sep at Williams*W3-28-Sep Cedar Ridge*W3-3-Oct at Person*W3-5-Oct Southern Alamance*W3-11-Oct Williams*W3-12-Oct at Eastern Alamance*W3-12-Oct at Eastern Alamance*W3-12-Oct Western Alamance*W3-12-Oct Western Alamance*W3-12-Oct Western Alamance*W3-24-Oct Northern Nash**W3-24-Oct Northern Nash**W3-28-Oct J.H. Rose**W3-28-Oct J.H. Rose**W3-	5-Sep at Cedar Ridge*	W3-0
12-Sep at Southern Alamance*W3-13-Sep Roxboro CommunityW3-19-Sep Eastern Alamance*W3-20-Sep Falls LakeW3-21-Sep Western Alamance*W3-26-Sep at Williams*W3-28-Sep Cedar Ridge*W3-3-Oct at Person*W3-5-Oct Southern Alamance*W3-11-Oct Williams*W3-12-Oct at Eastern Alamance*W3-12-Oct at Eastern Alamance*W3-12-Oct dear Ridge*L3-21-Oct Swansboro**W3-24-Oct Northern Nash**W3-28-Oct J.H. Rose**W3-28-Oct J.H. Rose**W3-	7-Sep Person*	W3-0
13-Sep Roxboro CommunityW3-19-Sep Eastern Alamance*W3-20-Sep Falls LakeW3-21-Sep Western Alamance*W3-26-Sep at Williams*W3-28-Sep Cedar Ridge*W3-3-Oct at Person*W3-5-Oct Southern Alamance*W3-11-Oct Williams*W3-12-Oct at Eastern Alamance*W3-12-Oct at Eastern Alamance*W3-12-Oct dear Ridge*L3-12-Oct Swansboro**W3-24-Oct Northern Nash**W3-26-Oct Union Pines**W3-28-Oct J.H. Rose**W3-	8-Sep at Roxboro Community	W3-0
19-Sep Eastern Alamance*W3-20-Sep Falls LakeW3-21-Sep Western Alamance*W3-26-Sep at Williams*W3-28-Sep Cedar Ridge*W3-3-Oct at Person*W3-5-Oct Southern Alamance*W3-11-Oct Williams*W3-12-Oct at Eastern Alamance*W3-12-Oct at Eastern Alamance*W3-17-Oct Western AlamanceW3-18-Oct Cedar Ridge*L3-21-Oct Swansboro**W3-24-Oct Northern Nash**W3-26-Oct Union Pines**W3-28-Oct J.H. Rose**W3-	12-Sep at Southern Alamance*	W3-0
20-Sep Falls LakeW3-21-Sep Western Alamance*W3-26-Sep at Williams*W3-28-Sep Cedar Ridge*W3-3-Oct at Person*W3-5-Oct Southern Alamance*W3-11-Oct Williams*W3-12-Oct at Eastern Alamance*W3-12-Oct at Eastern Alamance*W3-17-Oct Western AlamanceW3-18-Oct Cedar Ridge*L3-21-Oct Swansboro**W3-24-Oct Northern Nash**W3-26-Oct Union Pines**W3-28-Oct J.H. Rose**W3-	13-Sep Roxboro Community	W3-0
21-Sep Western Alamance*W3-26-Sep at Williams*W3-28-Sep Cedar Ridge*W3-3-Oct at Person*W3-5-Oct Southern Alamance*W3-11-Oct Williams*W3-12-Oct at Eastern Alamance*W3-17-Oct Western Alamance*W3-18-Oct Cedar Ridge*L3-21-Oct Swansboro**W3-24-Oct Northern Nash**W3-26-Oct Union Pines**W3-28-Oct J.H. Rose**W3-	19-Sep Eastern Alamance*	W3-0
26-Sep at Williams*W3-28-Sep Cedar Ridge*W3-3-Oct at Person*W3-5-Oct Southern Alamance*W3-11-Oct Williams*W3-12-Oct at Eastern Alamance*W3-17-Oct Western AlamanceW3-18-Oct Cedar Ridge*L3-21-Oct Swansboro**W3-24-Oct Northern Nash**W3-26-Oct Union Pines**W3-28-Oct J.H. Rose**W3-	20-Sep Falls Lake	W3-1
28-Sep Cedar Ridge*W3-3-Oct at Person*W3-5-Oct Southern Alamance*W3-11-Oct Williams*W3-12-Oct at Eastern Alamance*W3-17-Oct Western AlamanceW3-18-Oct Cedar Ridge*L3-21-Oct Swansboro**W3-24-Oct Northern Nash**W3-26-Oct Union Pines**W3-28-Oct J.H. Rose**W3-	21-Sep Western Alamance*	W3-0
3-Oct at Person*W3-5-Oct Southern Alamance*W3-11-Oct Williams*W3-12-Oct at Eastern Alamance*W3-17-Oct Western AlamanceW3-18-Oct Cedar Ridge*L3-21-Oct Swansboro**W3-24-Oct Northern Nash**W3-26-Oct Union Pines**W3-28-Oct J.H. Rose**W3-	26-Sep at Williams*	W3-0
5-OctSouthern Alamance*W3-11-Oct Williams*W3-12-Oct at Eastern Alamance*W3-17-Oct Western AlamanceW3-18-Oct Cedar Ridge*L3-21-Oct Swansboro**W3-24-Oct Northern Nash**W3-26-Oct Union Pines**W3-28-Oct J.H. Rose**W3-	28-Sep Cedar Ridge*	W3-0
11-Oct Williams*W3-12-Oct at Eastern Alamance*W3-17-Oct Western AlamanceW3-18-Oct Cedar Ridge*L3-21-Oct Swansboro**W3-24-Oct Northern Nash**W3-26-Oct Union Pines**W3-28-Oct J.H. Rose**W3-	3-Oct at Person*	W3-0
12-Oct at Eastern Alamance*W3-17-Oct Western AlamanceW3-18-Oct Cedar Ridge*L3-21-Oct Swansboro**W3-24-Oct Northern Nash**W3-26-Oct Union Pines**W3-28-Oct J.H. Rose**W3-	5-Oct Southern Alamance*	W3-1
17-Oct Western AlamanceW3-18-Oct Cedar Ridge*L3-21-Oct Swansboro**W3-24-Oct Northern Nash**W3-26-Oct Union Pines**W3-28-Oct J.H. Rose**W3-	11-Oct Williams*	W3-0
18-Oct Cedar Ridge*L3-21-Oct Swansboro**W3-24-Oct Northern Nash**W3-26-Oct Union Pines**W3-28-Oct J.H. Rose**W3-	12-Oct at Eastern Alamance*	W3-0
21-Oct Swansboro**W3-24-Oct Northern Nash**W3-26-Oct Union Pines**W3-28-Oct J.H. Rose**W3-	17-Oct Western Alamance	W3-0
24-Oct Northern Nash**W3-26-Oct Union Pines**W3-28-Oct J.H. Rose**W3-	18-Oct Cedar Ridge*	L3-1
26-Oct Union Pines**         W3-           28-Oct J.H. Rose**         W3-	21-Oct Swansboro**	W3-0
28-Oct J.H. Rose** W3-	24-Oct Northern Nash**	W3-0
	26-Oct Union Pines**	W3-0
31-Oct Carrboro** W3-	28-Oct J.H. Rose**	W3-1
	31-Oct Carrboro**	W3-2



5'8"
5'5"
5'2"
5'6"
5'10"
5'4"
5'10"
5'8"
6'4"
5'11"
5'9"

\*Roster information provided by the schools



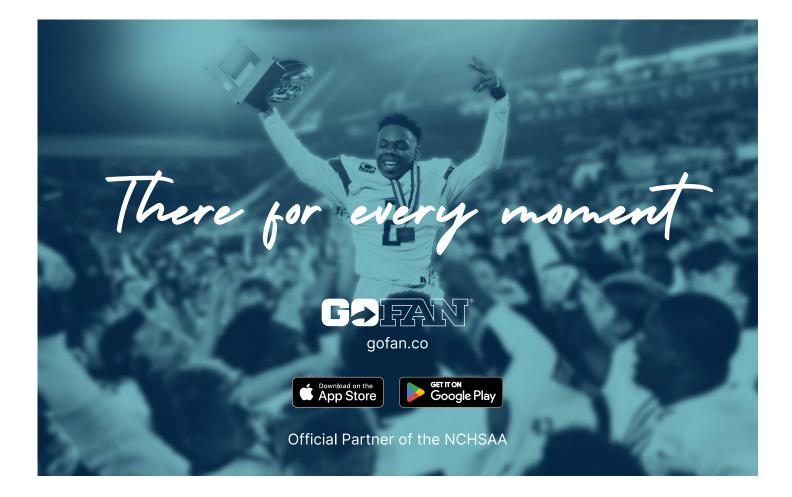
# OFFICIAL SPRING WATER OF

DEER PARK IS A PROUD SUPPORTER OF NORTH CAROLINA HIGH SCHOOL FOOTBALL!

THIS SEASON, DEER PARK WILL HONOR A "TEAM OF THE WEEK" IN EACH CLASSIFICATION, AND WINNING TEAMS WILL BE ELIGIBLE FOR OUR "TEAM OF THE YEAR" AWARD. VOTE AND SUPPORT YOUR TEAM ALL SEASON!



SCAN HERE TO VOTE FOR YOUR DEER PARK HIGH SCHOOL TEAM OF THE WEEK DÉER PARK





# **2023 4A VOLLEYBALL WEST REGION CHAMPIONS**





LOCATION: Concord CONFERENCE: Greater Metro 4A RECORD: 24-3 PRINCIPAL: Andrew Crook ATHLETIC DIRECTOR: Ty Johnson HEAD COACH: Ralph Viegelmann ASSISTANT(S): Geoff Rosser

#### **2023 SCHEDULE & RESULTS**

14-Aug at Marvin Ridge	L3-1
16-Aug at Weddington	W3-0
19-Aug at Watauga	W3-0
21-Aug at Corvian Community	W3-0
24-Aug at Mount Pleasant	W3-0
29-Aug Mooresville*	W3-0
31-Aug West Cabarrus*	W3-0
5-Sep at A.L. Brown*	W3-0
12-Sep at Lake Norman*	W3-2
13-Sep Ardrey Kell	L3-2
14-Sep Hickory Ridge*	W3-0
18-Sep Hough	W3-0
19-Sep at South Iredell*	W3-0
21-Sep at Mooresville*	W3-0
26-Sep at West Cabarrus*	W3-0
27-Sep at Green Level	L3-1
28-Sep A.L. Brown*	W3-0
10-Oct at Hickory Ridge*	W3-1
12-Oct South Iredell*	W3-0
13-Oct Lake Norman*	W3-0
17-Oct at Mooresville	W3-1
18-Oct at Lake Norman	W3-0
21-Oct Western Guilford**	W3-0
24-Oct Palisades**	W3-1
26-Oct Hough**	W3-2
28-Oct at Marvin Ridge**	W3-0
31-Oct at Reagan**	W3-1



ц.		DOC	YR	шт
<b>#</b> 1	<b>NAME</b> Ryan Hunter	POS OPP	<b>ук</b> Jr.	<b>HT</b> 6'2"
2	Ashley Hall	OH, RS	Jr.	5'8"
3	Aubrey Cherry	MB, RS	, Jr.	6'0"
4	Campbell Harrison	ОРР, ОН	Jr.	5'8"
5	Alaina Walker	S, RS	So.	5'11"
6	Charleston Lowry	MB, RS, OH	Jr.	5'10"
7	Kyndal Ross	DS, L	Sr.	5'5"
8	Mariana Burgos	DS, L	Sr.	5'4"
9	Kacie Moore	MB, RS	Jr.	6'1"
10	Morgan Grace Conner	OH, DS, L	Sr.	5'10"
11	Jordyn Gray	ОН	So.	6'1"
13	Arielle Walker	OH, RS	Sr.	5'11"
14	Aiyanna Mckinnon	DS, L	So.	5'6"
17	Romey Gaeta	S, RS	So.	5'10"
	Aiyanna McKinnon		Jr.	

# **2023 4A VOLLEYBALL EAST REGION CHAMPIONS**






LOCATION: Apex CONFERENCE: Southwest Wake 4A RECORD: 25-1 PRINCIPAL: Lacey Peckham ATHLETIC DIRECTOR: Chriss Eason HEAD COACH: Jodi Scoggins ASSISTANT(S): Ashley Brown, Jill Shanahan and Kim Miller

#### **2023 SCHEDULE & RESULTS**

15-Aug at Ashley	W3-0
17-Aug at Fuquay - Varina	W3-0
22-Aug Willow Spring	W3-0
24-Aug Millbrook	W3-1
26-Aug Pinecrest	W3-1
29-Aug at Green Hope*	L3-0
5-Sep Holly Springs*	W3-0
6-Sep Cary*	W3-0
11-Sep Fuquay - Varina	W3-0
12-Sep at Apex*	W3-2
14-Sep Green Level*	W3-1
19-Sep at Panther Creek*	W3-0
21-Sep Green Hope*	W3-1
26-Sep Apex Friendship*	W3-0
28-Sep at Holly Springs*	W3-0
3-Oct at Cary*	W3-0
4-Oct Chapel Hill	W3-1
5-Oct Apex*	W3-0
9-Oct at Apex Friendship*	W3-1
10-Oct at Green Level*	W3-2
12-Oct Panther Creek*	W3-0
21-Oct Leesville Road**	W3-0
24-Oct Cleveland**	W3-0
26-Oct Cardinal Gibbons**	W3-1
28-Oct Green Level**	W3-0
31-Oct Green Hope**	W3-1



1000 March 1000		THE REAL PROPERTY AND		and the second s
#	NAME	POS	YR	HT
5	Natalie Spence	MH	Jr.	5'9"
6	Hannah Brennan	MB, OPP	Jr.	5'9"
7	Landry Boese	MB, OPP	So.	5'11"
9	Avery Booker	ОН	Sr.	6'1"
10	Savannah Hairr	DS	Sr.	5'8"
11	Sally Perez	ОН	Sr.	6'3"
12	Sarah Furst	MB, OPP	Jr.	5'10"
13	Josie Zynczak	ОН	Sr.	6'1"
14	Noelle Tauscher	L, DS	Sr.	
16	Avery Scoggins	S	Sr.	6'0"
24	Graceyn Shepard	L, DS	Fr.	5'4"
	Brooke Knipper		So.	
	Emma Zickefoose		Sr.	



### Union Academy rallies past Perquimans late in a pair of sets to sweep Pirates

	1	2	3	4	5
Union Academy (28-2)	25	25	25	Х	Х
Perquimans (26-2)	23	18	25	Х	Х

RALEIGH, NC – Union Academy won their second consecutive 1A State Championship, closing out Perquimans in straight sets. The Cardinals mounted two furious comebacks in late set action, one in the first set and the other in the final set, to secure the victory. Cardinals setter Lauren Munday was critical in organizing and distributing to her attackers, dishing out nearly all her team's assists in the match on her way to being selected as the Most Valuable Player for the 1A State Championship Match. She completed her high school career with more than 2000 assists.

Union Academy trailed for most of the first set. The Cardinals got the first point of the set on a net violation by the Pirates, but Perquimans reeled off the next four points to stretch out to a three-point advantage. Perquimans eventually stretched the lead out to four when Eby Scaff slammed a ball straight down off a powerful right-handed swing to make it 12-8 ahead of a Cardinals timeout. Union Academy emerged from the timeout a bit more settled and chipped away at the Pirate lead until a Haley Holland ace knotted the score at 19. The two teams traded points, tied at 19, 20, 21, 22, and 23 until Union Academy won two straight points as Gabriela Gama found the floor through the Pirate defense to give the Cardinals a hard-fought first set win, 25-23.

The Cardinals continued their late first set momentum in the second set, racing out to a 10-5 lead, highlighted by an Anna Ungerer ace and another Gama kill. The Pirates were able to trim the lead down to two at 12-10, but the Cardinals scratched out three straight points to answer and get the lead back to five. Another Union Academy ace, this one by Ranon Suttle, pushed the Cardinal advantage to 23-14, forcing a Pirate timeout. The Cardinals cruised to 25-18 second set victory and a two-sets-to-none lead.

Perquimans came out firing in the third set, blasting their way to a 12-4 lead in the early going as Victoria Williamson and Scaff both powered down a pair of kills in that rally. It looked like Perquimans would send the match to a fourth set as the Pirates cruised to a 23-18 advantage late in the set, but Union Academy mounted a furious comeback, and the Pirates were unable to put away the Cardinals. Union Academy ripped off the last seven points of the set to close the match 25-23 and win the State Championship in straight sets.

Perquimans finished the season 26-2. The Pirates were 14-0 as the champions of the Four Rivers 1A Conference. Perquimans made the school's third appearance in an NCHSAA Volleyball State Championship, winning the Eastern Regional Finals for the first time since 2000.

Union Academy wrapped their season winning a second-consecutive State Championship with a record of 28-2. The Cardinals were 12-0 winning the Yadkin Valley 1A/2A. Coach Brooke Hill led the Cardinals to their second appearance in an NCHSAA State Championship Match.

The NCHSAA is committed to highlighting good sportsmanship and has partnered with the North Carolina Farm Bureau to recognize two participants from each state championship with the NC Farm Bureau Sportsmanship Awards. The 2022 1A Volleyball Sportsmanship Awards were presented to Haley Holland from Union Academy and Joliegh Connor from Perquimans.



## McMichael gets first State Championship powering by Camden 3-1

	1	2	3	4	5
McMichael (37-3)	23	25	25	25	Х
Camden County (25-3)	25	20	16	19	Х

RALEIGH, NC – Win number 776 for McMichael Head Coach Marty Woods, now finishing her 44th season as a head volleyball coach, carries a bit of an extra special flair. After a shaky opening set, the McMichael Phoenix stormed back to take the next three sets and win the program's first State Championship, defeating Camden County 3-1.

Camden battled through a nip-and-tuck first set, as the two teams were tied eight different times, seven late in the set. However, they only swapped the lead three times, and Camden took the lead for good at 21-20 on an attacking error by McMichael's Jenna Rosenbaum. Carlyn Tanis helped finish the set off with a pair of kills for the Bruins in the closing points, including the final point of the set, emphatically slamming one down to cap the set 25-23.

McMichael shook off the first set hiccup in a big way, ripping off the first nine points of the second set on Bianka Sola's serve. The Phoenix claimed the set 25-20, as Tanis kept the Bruins close after righting the ship from a rocky start to the set. Tanis had six kills in the second, trying to bring the Bruins back from the big early deficit, but the set was all McMichael's.

Sola, the team's setter, also distributed the ball tremendously in the final three sets, dishing out five kills to Gracie Lovelace and Rosenbaum each in the second frame and assisting four other players in the final three sets, all McMichael wins. Sola dominated the match through distribution and was named the 2A Championship's Most Valuable Player.

Rosenbaum finished the match with 17 kills, and Lovelace and Zoey Bradford also contributed a great number of kills, seven and 10 respectively. The Phoenix left no doubt, leading the final two sets by at least nine at least once in each set.

Camden County finished the season 25-3. The Bruins were 14-0 as the champions of the Northeastern Coastal 2A/3A. Camden won the Regional Championship for the second straight year and second all-time.

McMichael wrapped their year at 37-3. The Phoenix were 12-0 as the champions of the Mid-State 2A. They won the Regional Championship for the second time in program history and captured the program's first State Championship.

The NCHSAA is committed to highlighting good sportsmanship and has partnered with the North Carolina Farm Bureau to recognize two participants from each state championship with the NC Farm Bureau Sportsmanship Awards. The 2022 2A Volleyball Sportsmanship Awards were presented to Peyton Carver from Camden and Anna Casto from McMichael.



# North Iredell holds off J.H. Rose in five set thriller

	1	2	3	4	5
North Iredell (33-0)	25	16	25	23	15
J.H. Rose (28-2)	20	25	20	25	9

RALEIGH, NC – The Raiders from North Iredell survived a back-and-forth affair with J.H. Rose to win the 2022 3A State Championship in five sets. The victory was North Iredell's third state title and first since defeating Chapel Hill in the 2017 edition.

North Iredell established dominance early in the fifth and final set, as 3A State Championship Most Valuable Player Emma Norris routinely pounded balls into the ground, earning four kills in the opening run that saw the Raiders jump out to an 8-1 lead. Norris finished the match with a dominant 24 kill performance and was truly a force on the left side of the Raider frontline.

North Iredell settled into a nice rhythm early, as Emma Norris powered a pair of early heavy kills to the floor in the first set to help the Raiders extend their lead to 11-4 in the early going. Rose hitters, led by Amelia Taft and Helen Wilford, got the Rampants back in the set, narrowing the gap to 16-14 when Emily Smith served up an ace, but North Iredell regrouped, winning the next three points and cruising to a 25-20 first set victory.

J.H. Rose responded with an emphatic 25-16 win in set two. North Iredell briefly mounted a rally in the middle of the set, tying the set at 8 and 9 thanks to attacks by Eliza Jenkins. The rally was short-lived though, as the Rampants closed the set with emphatic kills by Wilford and then Anna Bayes, both pounding balls into the floor in the middle of the Raider defense to close out the set on consecutive points.

The third set was a wild one, featuring nine ties and three lead changes, ultimately won by North Iredell 25-20. The final tie came at 18-all when Emily Campbell crushed a powerful drive straight down from a middle attack. The Raiders took the lead for good at 19-18 before stretching their lead out to 20-18 on an ace off the tape by Ailena Mykins.

The intensity of the third set was only outdone by the frenetic and fevered pitch of the fourth that saw J.H. Rose force a decisive fifth set with a 25-23 set victory. There were 12 ties in the set and six lead changes, including ties at 21, 22, and 23. Rose took the lead for good with Emily Smith's kill to go up 24-23 and Wilford finished it off with a spike into the heart of the Raider defense for the 25th point.

J.H. Rose finished the season 28-2. The Rampants were a perfect 12-0 as the champion of the Big Carolina 3A/4A. Rose won the program's fifth Eastern Regional Championship and appeared in the State Championship match for the first time since 2014.

North Iredell finished the year a spotless 33-0. The Raiders dominated the Western Foothills 3A with an undefeated 15-0 mark. The Raiders won the program's third State Championship and sixth regional title.

The NCHSAA is committed to highlighting good sportsmanship and has partnered with the North Carolina Farm Bureau to recognize two participants from each state championship with the NC Farm Bureau Sportsmanship Awards. The 2022 3A Volleyball Sportsmanship Awards were presented to Layne Mills from J.H. Rose and Emily Campbell from North Iredell.



## Millbrook sweeps past Sun Valley behind 26 kill performance by Horne

	1	2	3	4	5
Sun Valley (29-3)	21	14	12	Х	Х
Millbrook (29-1)	25	25	25	Х	Х

RALEIGH, NC – Millbrook got a dominating performance from junior hitter, Kiarrah Horne, who slapped 26 kills to the floor in a three-set sweep of Sun Valley on the way to the Wildcats first Volleyball State Championship since 1995. Horne was selected as the Most Valuable Player for the match.

Horne dominated the first set, as she did most of the night, opening the match with five kills and three aces as she led the Wildcats to an early 9-4 lead in the set. She finished the first frame with nine kills and the three aces, setting an early tone for Millbrook.

She added another nine-kill set in the second, lifting Millbrook to a 25-14 second set victory. Sun Valley briefly rallied in the second, cutting an early five-point Millbrook advantage to two at 10-8. The Spartans hung around until Horne uncorked three kills in four points to stretch the Wildcat lead out to 20-12.

The close-out set was a similar script to the first two, with Horne dominating early, collecting three kills to stake the Wildcats to a 4-1 lead early. Her teammates rolled with the momentum through the middle of the set with Breanna Mc-Millan and Harper Nelson both getting some kills to complement a pair of back-to-back aces by Emerson Conigliaro on the way to a 25-12 match close-out.

Sun Valley wrapped up the season at 29-3. The Spartans posted a 9-1 record on their way to winning the Southern Carolina 4A. Sun Valley appeared in the State Championship Match for the first time after winning the Regional Championship for the first time in program history.

Millbrook concluded the year 29-1. The Wildcats were 11-0 in the Northern Athletic 4A where they won the conference championship. The Wildcats won the program's fourth State Championship and appeared in the State Championship for the first time since 1995.

The NCHSAA is committed to highlighting good sportsmanship and has partnered with the North Carolina Farm Bureau to recognize two participants from each state championship with the NC Farm Bureau Sportsmanship Awards. The 2022 4A Volleyball Sportsmanship Awards were presented to Sy'Ann Jones from Millbrook and Hailey Pearce from Sun Valley.







#### 1A: Union Academy storms back to take down Neuse Charter in four sets

RALEIGH, NC – Union Academy captured the program's first volleyball State Championship, coming from down a set to knock out Neuse Charter 3-1 in the 1A State Championship Game. The Cardinals' Anna Ungerer played an exceptional match, finishing with 21 kills, 3 aces, 19 digs, and earning MVP honors for the match.

The first set started out evenly, but a few errors and couple of Neuse Charter kills, particularly one from Julia Bridges on a misplayed first ball by the Cardinals at 12-7, helped the Cougars stretch out a comfortable lead in the first set, eventually getting to a seven-point advantage at 14-7.

After a diving one-armed dig on the last ball over, Bridges rose to drive a set ball down the left line and give the Cougars an 18-11 lead, staving off some momentum from Union Academy trying to mount a charge in the set. However, with set point

looming, the Cardinals reeled off four straight points to close the gap to 24-21, but Bridge's slammed one down the left line to close it for Neuse Charter.

Union Academy took command of the second set winning five of six consecutive points early in the set to go up 8-4 and force a Cougar timeout. Out of the timeout, Union Academy continued the pressure, adding two points on a net violation and a powerful kill by Brooklyn Calkins to go up 10-4. Harper Flowers helped stem some momentum, blocking a pair of shots down for the Cougars to trim the Cardinal lead to 11-7.

With the second set transitioning to latter stages at 15-10, Neuse Charter won a long rally on a scrambling play before Bridges pounded one off the Union Academy block and out to trim the lead to 15-11. The Cardinals took the next two points on Cougar errors, forcing a timeout at 17-11 to try and pause the momentum building for Union Academy. Despite the timeout, the Cardinals kept the pedal down, extending their lead to 21-14 before the Cougars mounted a mini-rally off of two Cardinals errors to knock the lead down to five. That was as close as Neuse Charter could come, as Union Academy tripped off two straight points and melted away the final few points for a 25-17 set win as Ryleigh Clayborn slammed a kill to the deck to end the set and even the match at a set-a-piece.

Union Academy picked up right where they left off in the third set with Clayborn powering a spike to the floor to go up 1-0 followed by a shot off the block by Gabriela Gama to make it 2-0. The Cardinals kept hammering away with Calkins and Clayborn keeping Neuse Charter off balance, stretching the lead out to 10-3 before a timeout by Neuse Charter. Out of the timeout, the Cardinals enjoyed a few points off Neuse Charter errors to go up 16-3, shifting the full momentum of the match into their favor, running off to a 25-11 set win and a two set to one lead in the match.



The fourth set started off with a Union Academy kill off the hand of junior Lauren Munday followed by a service ace from Gama. Then Clayborn powered a middle hit to the deck to go up 3-0. Neuse responded with a slam by Harper Flowers to trim the lead to 3-1 and down to one on an attacking error by the Cardinals. Neuse Charter knotted the set at 4 with a kill off the block by Bridges.

The two teams scrapped back and forth with ties at 4, 5, 6, 7, and 8-all, each team experiencing leads throughout the stretch. The Cougars surrendered a pair of points on double-hits, giving the Cardinals a 10-8 lead in the set, before Union Academy pushed the lead out to 13-9 on a 3-0 run. The Cardinals edged out to a seven-point lead with an ace by Anna Ungerer that made it 19-12 and forced a Cougar timeout as their hopes started to wane. The Cardinals finished it off with a flourish to close the set 25-18.

Neuse Charter finished their season 26-3. The Cougars wrapped up the conference season 10-0, champions of the Carolina 1A. They won the program's first regional championship, appearing in the State Championship Match for the first time in school history in any program.

Union Academy posted a 27-2 season record on the season, winning the Yadkin Valley 1A/2A Conference. The Cardinals appeared in the school's first Volleyball State Championship Match after winning the Western Regional Title for the first time in program history.



The NCHSAA is committed to promoting good sportsmanship and has partnered with the NC Farm Bureau to recognize two student-athletes from each State Championship that have demonstrated outstanding sportsmanship during the season. The 1A Volleyball NC Farm Bureau Sportsmanship Award winners were Julia Bridges from Neuse Charter and Gabriela Gama from Union Academy.

2021 1A Volleyball State Championship

1	2	3	4	5					
Neu	ise Cha	irter (2	26-3)		25	17	11	18	Х
Uni	on Aca	demy (	(27-2)		20	25	25	25	Х







#### 2A: SW Randolph rolls past Camden behind Shiflet sisters and solid defense

RALEIGH, NC – Southwestern Randolph used airtight defense and 31 digs from 2A Match MVP Coley Shiflet to down previously undefeated Camden three sets to one on the way to the school's third State Volleyball Championship. The title was the Cougars first state title since a pair of back-to-back State Championships in 1991 and 1992.

The first set was highlighted by a four point run for SW Randolph including a block by Molly Strider and Josie Allred stretched lead to 14-9 and forcing a timeout. Camden stopped the momentum briefly, but the Cougars found their stride again, feeding Payton Shiflet who had two straight kills, one on a change-up tip and the other on a powerful slam to stretch the first set advantage out to 20-12. Peyton Shiflet finished the match with 12 kills on 48 attacks. After a timeout by Camden, the Cougars ran off four more straight points, arriving at set point with another pair of Shiflet kills and a 24-12 lead. After a nice block from Camden's Carlyn Tanis to

give the Bruins a point, Shiflet slammed home a ball near the right line to take the set 25-13.

Camden regrouped after the first set, opening the second frame in stellar fashion with five straight points, organizing a stronger block and making Peyton Shiflet's attacks slightly more challenging. The Bruins block earned them a fourth straight point and some momentum when Tessa Forehand jammed a Cougar attack into the ground to make the score 10-5 and force a SW Randolph timeout.

With some wide attacks by SW Randolph and a big swinging kill by Tanis, the Bruins stretched their lead to 18-11 and forced another Cougar timeout. Camden's Forehand jammed a kill through the Cougar block before tipping one down to make it 20-12. Camden kept pouring the pressure on in the second set as Sam Smith's ace made it 21-12 in favor of Camden before the Bruins took the set 25-18.

Southwestern Randolph established momentum early in the third set, serving off the first five points of the set. The Cougars continued a powerful attack after the timeout, forcing the Bruins back on their heels and running out to a 13-5 advantage before the second Camden timeout of the set. Josie Allred notched a couple of kills late in the set to push the Cougar advantage out to 20-9 before a hard-fought rally by Camden drew the Bruins within three at 22-19. Southwestern managed to grind out the remainder of the third set 25-20 with freshman Riley Key slamming the final point of the set down to go up 2 sets to 1.



The Cougars charged out to a 11-4 lead to open the fourth set turning the pressure even higher on Camden with their backs against the wall. Despite big swings by McKayla Knauss, Tanis and Forehand, Camden couldn't find very many holes in the Southwestern defense early in the set. However, the Bruins managed to trim the Cougar lead to 13-10 before a Southwestern timeout. Out of the timeout, Knauss slipped a ball off the tape and down on the line for a point to drop the lead to 13-11.

That would be as close as Camden could draw because despite crushing attacks by the Bruins, Cougar libero, Coley Shiflet, continued to slide, dive, and otherwise dig balls off the ground, inspiring her teammates efforts with 31 digs in the match on her way to being named the 2A Most Valuable Player. Shiflet and the Cougars challenged Camden at the net and ran off seven of the next 8 points to take a commanding 20-12 lead before finishing the match with a 25-18 fourth set victory.

Camden concluded the season 27-1 on the year. The Bruins were 14-0 in the Northeastern Coastal 2A/3A where they won the league title. Camden won the Eastern Regional Championship advancing to the State Championship Match for the first time in program history.

Southwestern Randolph was 28-5 during the season, finishing 12-0 as champions of the Piedmont Athletic 1A/2A. The Cougars won the program's third regional championship and third state title.



The NCHSAA is committed to promoting good sportsmanship and has partnered with the NC Farm Bureau to recognize two student-athletes from each State Championship that have demonstrated outstanding sportsmanship during the season. The 2A Volleyball NC Farm Bureau Sportsmanship Award winners were Kenison Parker from Camden County and Molly Strider from Southwestern Randolph.

2021 2A Volleyball State Championship

1	2	3	4	5					
Sou	thwest	ern Ra	indolp	h (27-5)	25	18	25	25	Х
Can	nden C	ounty	(27-0)		13	25	20	18	Х







## 3A: Cedar Ridge captures first state title with four-set victory over North Iredell

RALEIGH, NC – Cedar Ridge power hitters proved to be too tough in the 3A State Championship Match, lifting the Red Wolves to a 3-1 victory over North Iredell and the school's first volleyball State Championship. The Red Wolves were led by Cameron Lloyd who slammed down 14 kills and added a block and 12 digs on her way to being name the 3A Championship MVP.

North Iredell started the match in dominating fashion as the Raiders reeled off the first five points of the match before the Red Wolves scratched out a trio of points including a pair of service aces by Julie Altieri. Graylinn Serge struck for the third ace of the set to bring Cedar Ridge within one at 9-8 before the Red Wolves set up a big swing in the middle from Addie Reid to tie things at nine. Serge's ace ignited a momentum change that saw Cedar Ridge rip off ten-straight points and take a 16-9 lead in the set. North Iredell managed to regroup and draw within two in the set after the run, but Cedar Ridge had built too large an advantage to overcome, taking the opening set 25-20.

The second set was a back-and-forth affair for the first 20 points, with the two teams knotted at 10-a-piece. Cedar Ridge reeled off three straight points, punctuated by a drive off the fist of junior Anaya Carter to take a 13-10 lead and force a Radiers timeout. The timeout successfully stemmed the tide, and North Iredell capitalized with the next three straight to tie the set at 13. The set was also tied at 15 and 17 before North Iredell was able to scrap their way to five straight points and a 23-18 lead. The Raiders knotted the match up at a set-a-piece with a 25-19 second set victory.

Cedar Ridge used a 4-0 run in the middle of the third set to surge into the lead 11-9. Reid pounded a ball down from a right-side set and lifted the Red Wolves to a two-point lead. After a timeout by the Raiders, Cedar Ridge served a ball into the net and the Raiders briefly stemmed the tide, battling back to tie things up at 13 before the two teams traded the lead back-and-forth with neither team leading by more than two for the remainder of the set.

The set was tied late at 13, 15, 18, 20 and 22 with the Cedar Ridge power hitters ultimately helping the Red Wolves prevail. Cameron Lanier slammed a ball in the middle of the Raider back line to put the Red Wolves up 23-22 before an attack error by North Iredell gave the Red Wolves a set point at 24-22. Cedar Ridge got the ball down on set point to take a 25-22 third set victory and two sets to one lead in the match.

In the fourth, Cedar Ridge rallied early, establishing a 6-2 lead as Lanier swung the Red Wolves to the lead ahead of the first timeout of the set by North Iredell. Cedar Ridge extended the lead to 13-8 on a diving dig by Grace Young that cleared the net and found the floor on the other side, sending the Cedar Ridge crowd and team into a frenzy. The Red Wolves added the next two point, stretching the lead to 15-8 and getting the Raiders to call at timeout to regroup. Out of the timeout, Cameron Lloyd knocked down the next two points on right-handed swings for Cedar Ridge to take a 17-8 lead. Lloyd tipped another shot down at 19-10 before serving to help Cedar Ridge out to a 21-10 advantage on an ace off the tape. The Red Wolves held on for a 25-16 fourth set win and state title.



North Iredell finished the season 26-2. The Raiders were 13-1 in the Western Foothills 3A where they won the league title. The Raiders won the program's fifth regional title, advancing to the state championship for the fifth time in program history.

Cedar Ridge finished the season 31-2, winning the Central 3A with a record of 12-0. The Red Wolves advanced to the State Championship for the first time in program history after the first Regional Title in volleyball.

The NCHSAA is committed to promoting good sportsmanship and has partnered with the NC Farm Bureau to recognize two student-athletes from each State Championship that have demonstrated outstanding sportsmanship during the season. The 2A Volleyball NC Farm Bureau Sportsmanship Award winners were Grace Young from Cedar Ridge and Brianna Gibson from North Iredell.



	1	2	3	4	5
Cedar Ridge (30-2)	25	19	25	25	Х
North Iredell (26-1)	20	25	22	16	Х







#### 4A: Green Level wins first state title in school history with dominating sweep of Ardrey Kell

RALEIGH, NC - The Green Level Gators would not be denied, dominating Ardrey Kell in a three-set sweep to claim the school's first state championship in any athletic event. The three-year-old school sent its first senior class in school history off with a bang, as Ellie Sampson led a powerful attack for Green Level, slamming down 12 kills in the match and adding a block and 15 digs on her way to MVP honors in the match.

Green Level stormed out of the gates in the opening set, winning nine of the first 10 points, as Ardrey Kell struggled to find a rhythm and the Gators opened up a 9-1 advantage. The Gators continued the barrage until Ardrey Kell called their second timeout of the set at 16-5 to try and regroup from the powerful Gators offensive showing. Ava Toppin powered the ball into the court on a beautiful set to put Green Level up 20-8

before her turn on the service line. Morgan Downs added to the crushing power display with a right-handed blast to go up 22-9. Ellie Sampson finished the set off with a hard kill down the right line to close it out 25-9.

The second set started off looking good for Green Level again as Olivia Hummel's opening serve clipped the tape and fell in for an ace. Ardrey Kell responded quickly, however, rolling the next three points including a nice block at the net for a point by Alexis Shelton. The three-point swing helped Ardrey Kell to settle into the match and the two teams battled at the net with Shelton, Kailey

Keough and the Knights dueling with Toppin, Sampson, and Hummell throughout the set.

At nine all in the set, Alexis Shelton rotated to the back row for the Knights and that helped open some lanes for the Gators attack, stretching a lead out to 15-11 before Shelton rotated back to an attacking position. In the latter portion of the set, three net violations on the Knights helped cement a second set victory for Green Level, 25-19, pushing Ardrey Kell to the brink of elimination.



The Gators picked up right where they left off in the third set. Green Level won four of the first five points with the fourth of those points coming on a block/kill at the net by Morgan Downs. Sampson and Downs added backto-back kills to help the Gators pull out to a 7-2 lead ahead of Ardrey Kell's

first timeout of the set. Sampson found a sweet spot on the right front side, slamming several kills down to stretch the Green Level lead to 12-5 ahead of Ardrey Kell's final timeout of the set. The momentum established by the Gator attack was simply too strong to overcome, as Green Level kept pounding hard swings at the Knights defense on their way to a 25-12 set win and match sweep.

Ardrey Kell finished the season 31-2, the Knights won the So Meck 4A Conference title and advanced to the State Title Game for the second time in three years.

Green Level finished the season 27-1. The Gators were 13-1, winning the Southwest Wake 4A Conference title. They won the



school's first regional and state championships in any sport.

The NCHSAA is committed to promoting good sportsmanship and has partnered with the NC Farm Bureau to recognize two student-athletes from each State Championship that have demonstrated outstanding sportsmanship during the season. The 4A Volleyball NC Farm Bureau Sportsmanship Award winners were Lizzie Boggess from Green Level and Meniya Person from Ardrey Kell.

	1	2	3	4	5
Green Level (27-1)	25	25	25	Х	Х
Ardrey Kell (31-2)	9	19	12	Х	Х







#### 1A: East Wake Academy wins school's first state title with 3-1 win over Mountain Island Charter

CARY, NC – East Wake Academy got their offense rolling early, taking a commanding 2-0 set lead with a pair of 25-15 set wins to set themselves to win the school's first state championship. The Eagles' combination of setter Kristen Seavy and Krista Brantley were a deadly force in the four-set win over Mountain Island Charter.

Seavy was selected as M.V.P. of the 1A Championship Match thanks to her 38 assists and four aces. She also contributed five digs and four blocks to a spectacularly well-rounded effort. The Eagle attack funneled through Seavy, though she frequently played through Brantley who smashed 28 kills with just 10 attacking errors in the match.

Mountain Island Charter got their attack going in the third set, sparked by ten kills from Lauren Pledger in the set. The Raptors ripped off nine straight points to go up 13-11 in the third. Then, after giving up a 6-0 run to the Eagles, the Raptors tacked on another 9-0 run to go up 22-17, eventually holding off East Wake Academy 25-21 to force a fourth set.

Early in the fourth set, Mountain Island appeared poised to send the match to a decisive fifth set, scoring six straight to take a 12-6 advantage. However, finding themselves down 21-11 in the fourth, the Eagles managed a side out that brought up Eilis Thomas up to the service line. Thomas sent her heavy, diving serves pounding across the net, disrupting the Raptors rhythm and the Eagles scored 12 straight points to go up 24-21, hanging on to close out the match 25-23.

The NCHSAA is committed to recognizing good sportsmanship and has partnered with the North Carolina Farm Bureau to recognize one individual from each of the participating championship teams in volleyball with the 2020-2021 Sportsmanship Awards. The recipients for this year's 1A awards were Lauren Pledger from Mountain Island and Lexi Brantley from East Wake Academy.

	1	2	3	4	5
EAST WAKE ACADEMY (13-1)	25	25	21	25	Х
MOUNTAIN ISLAND CHARTER (18-1)	15	15	25	23	Х



#### 2A: Fred T. Foard picks up back-to-back titles with 3-0 sweep of McMichael

CARY, NC – The Tigers from Fred T. Foard proved too much for McMichael in the 2A State Championship Match. Foard grabbed their eighth title in program history and second in a row with a 3-0 sweep of the Phoenix. Remarkably, Foard has reached the NCHSAA State Title Match eight times and won all eight appearances.

The Tigers rallied for eight straight points to close out the first set 25-14, as Michelle Thao and Megan Dorsey each provided three kills in the frame. The Tigers kept that momentum rolling to start the second set, netting the first seven points of that set on their way to a comfortable 25-11 set win.

The third set was much more competitive as McMichael battled to keep the match alive, utilizing the heavy swings of Cassidy Tanton to try and extend the match. Tanton managed ten of her 18 kills in the third set, but Thao struck with six kills of her own, and Martina Foster added another five to push the Tigers to close the match out 25-22.

Thao was named the 2A M.V.P. of the State Championship Match for the second year in a row. She wrapped up her career at Foard with 10 kills and 17 digs.

The NCHSAA is committed to recognizing good sportsmanship and has partnered with the North Carolina Farm Bureau to recognize one individual from each of the participating championship teams in volleyball with the 2020-2021 Sportsmanship Awards. The recipients for this year's 2A awards were Katrina Cloer from Fred T. Foard and Lauren Tuttle from McMichael.

	1	2	3	4	5
FRED T. FOARD (19-0)	25	25	25	Х	Х
McMICHAEL (17-2)	14	11	22	Х	Х







#### 3A: D.H. Conley slides by Cox Mill 3-0 for program's third championship

CARY, NC – In a match that truly was closer than a 3-0 sweep, D.H. Conley scraped past a tough challenge from Cox Mill to win the Viking's third state championship in program history. The win was the Vikings' first state title since they defeated West Iredell in a thrilling five-set 3A Championship Match in 2007. After breaking a 23-23 deadlock to set up match point, Ella Philpot raised up over the net to set down her third block of the match and send Conley to the win.

The match was incredibly tight for the majority of the night, with big swings from both teams regularly flying across the net. Neither team ran off a string of five unanswered points until Conley opened the third set with a 5-0 run, the only one of the match, eventually pushing out to an 11-3 third set-lead. All three sets were tied at 23 during the match, with the Vikings winning all sets by identical 25-23 margins.

Conley featured a very balanced attack, distributing their 37 kills on the night amongst seven players. They were led by Maddie May, who was named the M.V.P. of the match, scoring 10 kills to go with eight digs and solid passing throughout the

seven players. They were led by Maddie May, who was named the M.V.P. of the match, scoring 10 kills to go with eight digs and solid passing throughout the night. Both of the Viking setters were solid all night as well as Olivia Lefever led the team with 16 assists and Cassie Dail chipped in 14.

The NCHSAA is committed to recognizing good sportsmanship and has partnered with the North Carolina Farm Bureau to recognize one individual from each of the participating championship teams in volleyball with the 2020-2021 Sportsmanship Awards. The recipients for this year's 3A awards were Olivia Lefever from D.H. Conley and Olivia Todd from Cox Mill.

	1	2	3	4	5
D.H. CONLEY (16-1)	25	25	25	Х	Х
COX MILL (18-1)	23	23	23	Х	Х



#### 4A: Cardinal Gibbons sails past Providence 3-0 for Crusaders first crown since 2015

CARY, NC – Cardinal Gibbons cruised to their 11th volleyball state championship on Saturday, racing past Providence 3-0. The Crusaders captured the program's first title since winning the 2015 4A Championship in a convincing three-set win over Northwest Guilford.

The offense was firing on all cylinders for Gibbons all afternoon. Emily Chrysogelos regularly powered the ball into the floor, earning 22 kills and racking up six digs in the match on her way to being named the 4A Championship Match M.V.P. Much of Chrysogelos' success came off of feeds from Celia Ryan, who served up 38 assists in the match, masterfully orchestrating the Gibbons offense that killed 44 points by six different players.

The Crusaders took the opening set 25-18 behind seven kills from Chrysogelos. Providence battled in the opening frame, led by Gabby LaPata's four kills. She finished with six in the match for the Panthers. The Crusaders had a little easier time in the second set,

cruising to a 25-14 victory. Chrysogelos had nine kills in that frame, while Providence really struggled to mount any offensive momentum until a 5-0 run that trimmed the Gibbons lead to 23-13.

The final set was all Crusaders, as Chrysogelos added six more kills to her tally, and Anna Kate Young contributed four of her nine for the day. Gibbons scored eight of the last nine points in the final set to roll to a 25-13 victory, completing their unbeaten season.

The NCHSAA is committed to recognizing good sportsmanship and has partnered with the North Carolina Farm Bureau to recognize one individual from each of the participating championship teams in volleyball with the 2020-2021 Sportsmanship Awards. The recipients for this year's 4A awards were Audra Nelson from Providence and Celia Ryan from Cardinal Gibbons.

	1	2	3	4	5
CARDINAL GIBBONS (17-0)	25	25	25	Х	Х
PROVIDENCE (18-1)	18	14	13	Х	Х







#### 1A: Falls Lake Academy wins back-to-back titles with a sweep of East Surry

FAYETTEVILLE, NC – Macey Sammons was a dominant force in the attack for Falls Lake Academy as she led the Firebirds to their second straight NCHSAA 1A Volleyball State Championship with a clean sweep of East Surry. Sammons had 12 kills in the contest and added a solo block and block assist on her way to being named the match Most Valuable Player.

The Firebirds rolled off a 25-14 first set victory, rolling off a 12-4 run in the frame to stretch their lead out to a comfortable margin in the first. Falls Lake cruised in the second set as well on the way to a 25-16 victory. East Surry fought hard in the third set, trying to stave off elimination, clawing their way within two of the Firebirds at 20-18. But

Falls Lake ripped off five of the last seven points to close out the set and the match, 25-20.

Macey Sammons (Falls Lake) 2019 1A Volleyball MVPAustin Proctor distributed the ball well for Falls Lake, dishing out 40 assists in the match. Behind Sammons 12 kills, Falls Lake got a pair of nine kill performances from Morgan Newton and Jenelle Mason. Last year's 1A Championship MVP, Chase Teal added seven kills and a block, while Hannah Collier chipped in seven kills and a pair of aces.

Maggie Holt, Emma Brown, and Allie Bruner all led East Surry with six kills each. Ally McCraw served up 20 assists. Kylie Bruner chipped in four kills while Samarin Kipple picked up two kills.

Falls Lake Academy wrapped up the season 27-3, they were 13-1 in the North Central Athletic 1A Conference where they were league champions. The Firebirds won the Eastern Regional for the second time in program history and the second straight year. They captured the school's second all-time State Championship in any sport.

	1	2	3	4	5
FALLS LAKE ACADEMY (27-3)	25	25	25	Х	Х
EAST SURRY (29-3)	14	16	20	Х	Х



#### 2A: Fred T. Foard powers their way to program's seventh State Championship

FAYETTEVILLE - Fred T. Foard won the school's seventh State Championship in Volleyball, powering to a three-set sweep over Ayden-Grifton. The Tigers dominated each and every set, leaving no doubt as to whether or not they would maintain the program's spotless record in State Championship Game appearances.

Ayden-Grifton did give a bit of resistance in the first set, managing to hang in the set in the early going at 9-6. Then Foard ripped off a long run to build a cushion and win the first set in relatively easy fashion, 25-15. The second and third sets were fairly similar to the end of the first set, with the Tigers never trailing. They claimed the second set 25-12 and the decisive third set 25-11.

Michelle Thao (Foard) 2019 2A Volleyball MVP.

Michelle Thao was the Most Valuable Player of the Match. She was credited with five kills and 12 digs in the contest. Dara Schaffer led the Tigers with 13 kills and a pair of aces. Megan Dorsey also kicked in 11 kills.

Ayden-Grifton's attack was primarily funneled through two players. Emily Dykes had eight kills while Alexis Bryant had six. Ultimately, service errors proved just too much for the Chargers to overcome in the match.

Ayden-Grifton finished the season 22-6, the Chargers were 12-0 in the Eastern Carolina 2A Conference where they were the champions. The team won the Eastern Regional Championship for the first time in program history to reach the school's first State Championship Game in Volleyball.

Fred T. Foard completed the year 33-1, the Tigers were 14-0 in the Northwestern Foothills 2A Conference claiming the league title. Foard won their seventh Western Regional Championship, appearing in the State Championship Game for the seventh time. The Tigers captured the school's first Volleyball title since 2005.

	1	2	3	4	5
FRED T. FOARD (33-1)	25	25	25	Х	Х
AYDEN-GRIFTON (22-6)	15	12	11	Х	Х







#### 3A: Chapel Hill storms past West Henderson in four for third title

FAYETTEVILLE, NC - West Henderson ripped off a first set win, but Chapel Hill dominated the next three sets on their way to a four-set State Championship victory at Fayetteville State's Capel Arena. The Tigers and Falcons battled hard in the opening set, a back-and-forth affair that West Henderson nabbed 28-26.

Chapel Hill responded with a 25-20 set two win followed by a tightly played 25-23 third set that went to the Tigers. The Tigers blew away the Falcons in the fourth set, leaving no suspense for the final frame, hoisting the school's third Volleyball State Championship trophy with a 25-11 fourth set victory.

Kaya Merkler was dominant for Chapel Hill, scoring 20 kills in the win. She added 15 solo blocks and a pair of aces in the match. She was named the 3A Most Valuable Player for her role in the victory. Sam Breschi also had an exceptional day for the Tigers, adding 36 assists in the contest. Courtney Zwikker had eight kills for the Tigers and a trio of players: Kaya Monrose, Julia Charney, and Taylor Knott, had six each.

West Henderson was led by Kinsley Morgan and Malia Moore who both had 9 kills in the match. Moore also contributed 19 assists to lead the Falcons while Addison Hichman chipped in 15 helpers.

West Henderson finished the season 30-7, they were 14-2 in the Western Mountain 3A Conference, where they were the co-champions. The Falcons won the Western Regional Championship for the tenth time in program history and reached the State Championship for the first time since 2009.

Chapel Hill completed the year 28-1 with a 13-1 mark in Big 8 3A Conference play where they won the title. The Tigers won the Regional Championship for the sixth time in program history and won the school's third Volleyball State Championship. The title was the Tigers first since a 4A Championship victory in 2003.

	1	2	3	4	5
CHAPEL HILL (28-1)	26	25	25	25	Х
WEST HENDERSON (30-7)	28	20	23	11	Х



#### 4A: Green Hope gets fourth straight title with Dowler earning fourthstraight MVP award in Finals

FAYETTEVILLE, NC – Green Hope had no trouble in the opening two sets against Ardrey Kell, eventually wrapping up the Falcons fourth straight State Championship in four sets thanks to stellar play from stand-out Sydney Dowler and company. Dowler won her state record fourth consecutive Most Valuable Player award in the 4A State Championship. Dowler had 43 assists, 2 kills, a pair of aces and five block assists in the award-winning performance.

Green Hope cruised in the first set, powering out to a 25-13 opening frame win. The Falcons followed that up with a 25-16 performance in the second set to put themselves on the precipice of a championship.

Just when it appeared that the Falcons were poised to roll of a straight-set victory, Ardrey Kell mustered a spirited late rally in the third set. The Knights trailed 18-15 in the third set before calling a timeout to regroup. After the breather, Ardrey Kell took seven the next 11 points to tie the score at 22 and eventually took the set 25-23, forcing a fourth set.

Ardrey Kell even led the fourth set 11-10, but in the end, the Falcon attack of Dowler and Alexis Engelbrecht proved too powerful, roaring out to a 17-13 lead before trading out points and capturing the final four points of a 25-20 fourth set.

Ardrey Kell was led by Alexis Shelton who compiled 15 kills and an ace in the match. She was aided by 31 assists from Mya Duggan and 10 kills by Sania McCoy.

Green Hope enjoyed a well-balanced attack, distributed around Dowler. Annie Elvin killed a team-high 14 points with Engelbrecht and Grace Patrick each earning 12 kills.

Ardrey Kell finished the season 25-6. The Knights were 10-2 as the second-place team in the So. Meck 7 4A Conference. The Knights won the 4A Western Regional for the third time in school history and reached the State Finals for the first time since their only title in 2012.

Green Hope wrapped up the year 27-2, a perfect 14-0 in the Triangle 8 4A Conference where they were the league champions. The Falcons won the program's fourth State Championship. The four-consecutive State Championships makes Green Hope the second school to accomplish the feat in open division or 4A in NCHSAA history. The Falcons joined Durham Jordan, who won four straight open classification or 4A titles from 1983 to 1987.

	1	2	3	4	5
GREEN HOPE (27-2)	25	25	23	25	Х
ARDREY KELL (25-6)	13	16	25	20	Х







#### 1-A: Falls Lake Academy wins the school's first NCHSAA Team Championship with 3-0 victory over Polk County

RALEIGH, NC – In a match that had two teams participating in their first Volleyball State Championship Match, it was Falls Lake Academy that rode some early momentum to a 3-0 victory over Polk County to win the Firebirds first NCHSAA State Champion-ship.

Falls Lake came out swinging early winning the first four points of the match. The Firebirds rode that early confidence to build a 17-8 lead in the first set with a 9-2 run. The Wolverines tried to claw their way back into the set, as the Wolverines rolled off a 4-0 run of their own to respond. The Firebirds were unfazed as Hannah Collier would pound three kills to the floor in the final seven points of the set to help Falls Lake take the set

25-19.

The second and third set were both thrilling as the two teams tied each other during the sets on fourteen occasions, mostly late in the sets. After falling behind 20-16 in the second set, Polk County scrapped their way back to tie the set at 22. Junior Grace Lauer got into a nice rhythm, spiking balls regularly late in the set. The set was tied at 22, 23, 24, 25 and 26 before Collier gave the Firebirds a 27-26 lead before a lift call against the Wolverines closed out the set 28-26.

In the third and final set, the two teams were tied seven times, as Lauer and Marilyn Castillo provided some heavy hitting to keep Polk close. The Wolverines managed to tie the set at 19, 20, 21 and 22 late before match M.V.P. and setter Chase Teal ripped a ball to the floor to give Falls Lake a 23-22 lead. The Wolverines were called for a double hit to make it 24-22, before serving a pass over the net out of bounds to close the match.

Teal was named the match M.V.P. for Falls Lake Academy. Teal had 18 assists and 15 digs to go with 10 kills and 2 blocks.

	1	2	3	4	5
FALLS LAKE ACADEMY (25-4)	25	28	25	Х	Х
POLK COUNTY (20-9)	19	26	22	Х	Х



#### 2-A: Currituck County rolls to first State Title on 3-0 win over West Davidson

RALEIGH, NC – West Davidson came out swinging early, but it was Currituck County that found their footing and cruised to a 3-0 victory in the 2A State Championship Match. The victory brought the first Volleyball State Championship to the Currituck County program.

West Davidson came out of the gates on fire, scoring the match's first 4 points as senior middle hitter Ashley Johnson pounded the ball to the floor four times in a row. But Currituck was undaunted. The Knights stormed back to tie the set at 4, as Merritt Woodson slammed one to the deck, and the match was on. The two teams traded points back and forth until the first set was tied at 10. That is when Currituck County

went on a run to close out the set on a 15-3 run.

Kamryn Johnson had a solid first set for the Knights, but in the second set, the senior outside hitter shined. She had six kills in the second set as the Knights ripped off 11 unanswered points to go up 19-3 and coast to a 25-9 second set victory.

Johnson again lifted the Knights in the third set, coming alive with four kills in six points to extend the Knight's lead to 18-13. Currituck held on for a 25-21 third set victory and their first state title. Johnson was named the match M.V.P. piling up 37 digs and 16 kills to go with a block and an ace.

	1	2	3	4	5
CURRITUCK COUNTY (22-6)	25	25	25	Х	Х
WEST DAVIDSON (26-7)	13	9	21	Х	Х



## **2018 VOLLEYBALL CHAMPIONSHIP RECAPS**





## 3-A: Marvin Ridge pounds out a 3-0 victory over Conley to win first Volleyball Championship

RALEIGH, NC – Marvin Ridge started out their bid for the school's first volleyball championship in a tightly contested first set against unbeaten Eastern Champion D.H. Conley, but the Mavericks' confidence was bolstered by the first set win, and they went on to sweep Conley 3-0 and claim their first Volleyball Title.

The first set saw 11 ties, the last coming at 16 all, before Marvin Ridge used a mini-run to stretch out the lead to 22-18. The Mavericks went on to a 25-22 first set win as Maggie Young slapped two of her 11 kills to the floor late in the set to spark the Mavericks win.

The second set was completely dominated by the Mavericks. After trading points up to 3

all, Marvin Ridge went on a 6-0 run as match M.V.P. Mac Russ spiked four of her 12 kills to the floor in the spurt. That flourish was followed eventually by an 8-0 run that pushed the Maverick lead to 17-6. Marvin Ridge went on to win the second set 25-8.

The confidence continued to expand for Marvin Ridge as the Mavericks ripped off the first five points of the third set. With a 24-16 lead in the set, and championship point, Russ blocked down a Viking attack to lift the Mavericks to a 25-16 third set win and an NCHSAA record 44th win of the season.

Russ finished the match with a team-high 12 kills and an assist. She was named the 3A Championship M.V.P. Marvin Ridge's Adriana Jordan had 34 assists to go with 3 kills and 6 digs on the day.

NOTE: 2005 was the last time that all four NCHSAA State Championships were 3-set sweeps. That year, Hendersonville swept Trask in the 1A finals, Cardinal Gibbons downed West Henderson in 2A, Fred T. Foard bounced D.H. Conley in 3A and Providence beat Person in 4A.

	1	2	3	4	5
D.H. CONLEY (26-1)	22	8	16	Х	Х
MARVIN RIDGE (44-2)	25	25	25	Х	Х



## 4-A: Green Hope wins third straight with a 3-0 victory over Panther Creek

RALEIGH, NC – The Green Hope Falcons secured their third straight 4A Volleyball State Championships, dominating conference rival Panther Creek 3-0 on their way to the 2018 title. The Falcons are the first 4A team to win three consecutive 4A Volleyball Championships. Sydney Dowler won the M.V.P. award for the third year in a row, helping set up numerous attacks for the Falcons as they cruised to the title.

Green Hope took the first set 25-15 behind a strong first set performance by Annie Elvin. Elvin recorded six kills in the opening set leading set in the category. Elvin finished the match with 12 kills. The Falcons and Catamounts traded points for the most part until Green Hope went on a 7-2 run to go up 15-10, comfortably keeping

the Catamounts at arm's length the rest of the set.

The Falcons second set was nearly the same script as the first. After falling behind 5-4 early, Green Hope stormed back to take 8 of the next 9 points to run out to a 12-6 lead in the set.

Panther Creek battled well in the third set, desperately trying to force a fourth set, but as the Catamounts drew within two at 20-18, Sydney Dowler powered a kill to the floor to put the Falcons up 21-18 and start the momentum rolling for Green Hope again. That momentum did not stop through the decisive point of the match as Pricilla Jones pounded the ball into the floor in the middle of the Catamount defense to send the Falcons into a joyous celebration for the third straight year.

Dowler finished the match with 34 assists, 6 kills, 14 digs, 4 blocks and a pair of aces. She became the first-ever three-time M.V.P. of the NCHSAA 4A Volleyball Championships. Only Hendersonville's Molly Pyles who won four 1A Championship M.V.P. Awards from 1997-2000 holds more. Dowler joins Cardinal Gibbons' Madison Bugg and Hendersonville's Bailey Hunter as three-time winners.

	1	2	3	4	5
GREEN HOPE (28-1)	25	25	25	Х	Х
PANTHER CREEK (18-5)	15	15	18	Х	Х







#### 1-A: COMMUNITY SCHOOL OF DAVIDSON CLAIMS SECOND STRAIGHT CROWN IN STRAIGHT SET WIN OVER ROXBORO COMMUNITY

The defending 1A State Champions, Community School of Davidson, entered the school's second volleyball state championship match with only one loss on the season after graduating six seniors from last year's squad. The Spartans picked up right where they left off in the State Championship match against Roxboro Community School, sliding through the first set 25-19. The Spartans reeled off seven straight points after falling behind 2-0 to the Bulldogs to open the set. Community School of Davidson didn't look back from there.

Both sides played very nice defensive volleyball, as the entire match featured many long rallies and incredible defensive saves. Community School of Davidson rolled to

a 25-15 set two victory as Sarah Labadorf capped it off with a service ace to put the Spartans up two sets to none. Labadorf was named the M.V.P. of the match. She finished the match with 4 kills, 32 assists, 2 aces, 8 digs and 2 blocks.

The Bulldogs fell behind 3-0 early in the third set, calling timeout and battling to take their largest lead of the match at 18-15. The two teams seesawed back and forth, tying each other four more times as Roxboro Community fought off two championship points to even the set at 24-24. Bella DiCristopharo slammed home a beautiful set to earn a third Championship point. Liza Mitchell swung one off a back-row player after a long rally to earn a second straight for Community School of Davidson championship.

Roxboro Community School finished their season 28-3, 12-0 as the champions of the North Central 1A Conference. The Bulldogs won their first Volleyball Regional Championship.

Community School of Davidson won their second straight State Championship in as many appearances all-time. The Spartans completed the season 22-1, 12-0 as the champions of the PAC 7 1A.

	1	2	3	4	5
COMMUNITY SCHOOL OF DAVIDSON (22-1, 12-0)	25	25	26	Х	Х
ROXBORO COMMUNITY (28-3, 12-0)	19	15	24	Х	Х



## 2-A: CARRBORO BATTLES BACK TO WIN SECOND STRAIGHT STATE CHAMPIONSHIP

Carrboro returned to the 2A State Championship game and came out ready to rock, with heavy hitters like Destiny Cox, last year's Championship M.V.P., and Cameryn Ekeler dominating the match early. Cox and company overpowered West Iredell in the first set, running out to an 11-point lead with 10 set points before taking the set 25-15.

West Iredell bounced back in the second set, thanks to some great service play by Amber Wooten who helped the Warriors reel off a big run to take their first lead of the day. Lucy Ann Ferguson's aggressive hitting also helped as the Warriors ripped off a 25-17 set win. The Warriors set win was only the third set dropped by the de-

fending State Champion Jaguars all season as they dropped two sets to 3A Chapel Hill in early October.

After dropping just their third set of the season, Carrboro faced their greatest adversity of the year in the third set. The Warriors and Jaguars had seesawed back and forth to an 11-all tie. That's when a substation infraction was found, costing the Jaguars two points, giving West Iredell the lead 11-9. The Jaguars stormed back and ran off to a six-point lead, on their way to a 25-20 set-win.

The Jaguars continued to set Cox in the fourth set, and they pulled away to a 25-18 victory to claim their second straight State Championship. Carrboro finished the season unbeaten, extending their winning streak to 61-straight games without a loss. Cox was the M.V.P. for the second year in a row. She finished the match with 22 kills, 1 assist, 14 digs, and 3 service aces.

West Iredell won the Western Regional Championship for the first time in school history. The Warriors finished their season 27-3, 12-0 in the North-western Foothills 2A Conference where they were the champions.

	1	2	3	4	5
WEST IREDELL (27-3, 12-0)	15	25	20	18	Х
CARRBORO (31-0, 14-0)	25	17	25	25	Х



## **2017 VOLLEYBALL CHAMPIONSHIP RECAPS**





#### **3-A: NORTH IREDELL STAVES OFF CHAPEL HILL TO WIN SECOND VOL-LEYBALL CHAMPIONSHIP IN SCHOOL HISTORY**

Last year's state runners-up, Chapel Hill, jumped off to a much better start in the 2017 3A State Title game against North Iredell. The Tigers grabbed 11 of the first 12 points of the match, claiming the first set 25-11. North Iredell responded with just as much intensity in the next two sets, putting the Tigers on the ropes in the fourth set.

Ashley Hawkins powered the Raiders from her outside hitter position in the second and third set. She finished the match with 17 kills, many of them in the second and third sets where North Iredell cruised to victoriesHawkins was named the match M.V.P.

Chapel Hill and their big hitter Kaya Merkler, who sputtered during the second and third sets, came alive during the fourth, which was a back-and-forth affair. The Tigers faced five different Championship points, constantly going back to feeding Merkler, who got going to keep the match alive. They finally broke through to take a 29-27 fourth set victory and force a decisive set five.

North Iredell, saw the momentum swing back to Chapel Hill for the start of the final set. The Tigers held a 12-10 lead, 3 points away from an elusive state title, but they wouldn't register another point. North Iredell ripped off five straight points to claim their first volleyball state championship

Chapel Hill finished the season 25-7, 14-0 in the Big 8 3A conference where they were the champions. They reached the State Championship match for the fifth time in school history.

North Iredell finished the season 28-2, 10-0 in the North Piedmont 3A where they were the champions. They claimed the school's second Volleyball State Championship.

	1	2	3	4	5
NORTH IREDELL (28-2, 10-0)	11	25	25	27	15
CHAPEL HILL (25-7, 14-0)	25	16	19	29	12



#### 4-A: DOWLER DUO LIFTS GREEN HOPE TO SECOND STRAIGHT CHAMPI-ONSHIP WITH STRAIGHT SETS SWEEP OF HOUGH

Defending 4A State Champions Green Hope came out swinging in the first set, running off a 25-14 opening frame victory over Hough. The Falcons were led by the dynamic duo Sydney and Kayla Dowler who combined to set up most of the Green Hope attack on the night. Sydney Dowler, a sophomore, was the M.V.P. of last year's 4A State Championship match and she had another great performance in this year's title match, claiming the same M.V.P. honors.

Hough made a valiant effort in the second set as the Huskies were able to take a small lead, midway through the frame. Then they survived three set points to even the score at 24 a piece. Green Hope rallied and Sydney Dowler lifted the Falcons back

the lead with a twirling second-hit attack, surprising the Huskies and putting the Falcons in front 25-24. A tipped ball off a block ended the frame with Green Hope taking a 26-24 victory and two sets to none lead.

Hough stayed in it during the third set, but Green Hope steadily built a lead and had 5 championship points in hand when a passing shot by the Huskies sailed long and handed Green Hope a 25-19 third set win.

Hough finished the season 26-6 on the season, they were 14-0 in the I-Meck 4A conference where they were the champions. Hough won the 4A Western Regional title for the second time in school history.

Green Hope won their second straight championship as the Falcons capped off a 31-2 season. The Falcons finished with a perfect 10-0 record in the Triangle 6 4A conference, winning the regular season and conference championships.

	1	2	3	4	5
HOUGH (26-6, 14-0)	14	24	19	Х	Х
GREEN HOPE (31-2, 10-0)	25	26	25	Х	Х



## PAST VOLLEYBALL CHAMPIONSHIP RECAPS





#### 2016 Volleyball Championship Recaps

#### 1-A: COMMUNITY SCHOOL OF DAVIDSON CLAIMS FIRST CROWN 3-0 OVER LOUISBURG

RALEIGH – After giving up the first five points of the match to Louisburg, the Community School of Davidson Spartans rallied back to nab the lead in the opening set 11-10. They did not look back, pushing on to take the first set 25-18 before sweeping the next two sets and claiming the school's first State Championship in volleyball.

Community School of Davidson blitzed past Louisburg 25-11 in the second set. The Warriors kept the third set close, but the Spartans eventually prevailed claiming the victory 25-18. The Spartans finished the year 28-1, dropping only 13 sets over the course of the entire year, and only three during their six-round playoff run. Junior middle hitter Grace Erskine was the match M.V.P. as she had seven kills in the match.

The Warriors of Louisburg came up only a game shy of an undefeated season at 27-1. They lost only one set in the playoffs prior to the State Championship match. They were led on the night by Summer Phillips with nine kills.



#### 2-A: CARRBORO NABS FIRST TITLE WITH 3-1 WIN OVER MAIDEN

RALEIGH – Carrboro won the school's first volleyball state championship by a threegames to one count over Maiden, completing an undefeated season. The Jaguars were led by the 2A Championship M.V.P. Destiny Cox, who had 16 kills on the day in four sets and drew a lot of attention from the Maiden defense all match long.

The Jaguars fell behind early in the first set as Maiden jumped out to an 8-4 advantage before the Jags found their footing and tied the set at 12. Then Carrboro edged in front for the first time at 21-20 before closing out the set without allowing another point at 25-20.

Carrboro cruised through set two, winning the set easily 25-17. Maiden would not go

down without a fight as the Blue Devils showed a lot of heart in building a 14-11 lead in the third set before ripping off a 25-18 victory, closing out the set on a tap down at the net by two-time Southern District 7 2A player of the year, Holland Laxton.

Carrboro's power proved too much in the fourth set as the Jaguars swung their heavy hitters to a 25-12 victory in the set to close out the match. The Jaguars finished the season at 30-0, earning their first appearance in the state title game. Maiden finished the season at 30-1, making the school's first appearance in a State Championship game in any Women's sport.



3-A: COX MILL SWEEPS THROUGH CHAPEL HILL TO WIN FIRST CHAMPIONSHIP

RALEIGH – Cox Mill dominated all three sets in their sweep of Chapel Hill to win the school's first volleyball championship at historic and newly renovated Reynolds Coliseum. The Chargers got 22 kills from the match M.V.P. Taylor Rowland.

In their first appearance in the State Championship, Cox Mill breezed through the first two sets by identical 25-15 scores using some early big hitting between the two teams in set one set the tone for a power match. The Chargers closed out the match in set three by a score of 25-18.

The Chargers wrapped up the year 34-0 on the season, only dropping 5 sets over the course of the entire season. They only lost two sets in the six rounds of the playoffs. Chapel Hill finished the year 24-6 on the season. The Tigers made their first appearance in the NCHSAA Volleyball finals since they won the championship in 2003.



## 4-A: GREEN HOPE BATTLES BACK FROM TOUGH FIRST SET TO TAKE FIRST TITLE OVER REAGAN 3-1

RALEIGH – In a hyper-competitive match between two schools making their first appearance in an NCHSAA Volleyball State Championship Match, it was the team that dropped the opening set that came out on top. The Green Hope Falcons battled back after dropping the first set to Reagan 25-18.

The Falcons trailed the Raiders by as many as nine in the opening frame before battling back to within two at 18-16. Reagan took control of the opening set after that brief Green Hope rally, but the the Falcons turned the early momentum and built some confidence in that rally. That confidence-building rally gave way to a seesaw second set that saw

numerous ties and lead changes throughout. The two teams were tied at 19, 20 and 21 in the second set before the Falcons took three straight service points and then the set 25-22.

Another nip-and-tuck set went the way of Green Hope in the third set as the Falcons stretched the lead out to 20-15 off of a Sydney Dowler spike. The Falcons managed to hang on to a five-point lead to close out the set 25-20. Green Hope then battled past the Raiders 25-17 in the fourth set, closing out the match and handing the Falcons their first State Championship in volleyball.

Green Hope freshman setter Sydney Dowler had 32 assists on the day, adding three blocks and 5 kills to go with three service aces on her way to match M.V.P. honors. Her older sister, Kayla Dowler, added 12 kills and an ace. The Falcons finished the season 28-1 despite only having three seniors on the roster. Reagan finished the year at 30-3, and advancing to the school's first state championship appearance. The Raiders were led by Hunter Beem who amassed 13 kills with just two errors. Jenna Robbins addend 11 kills and Bailey Hatchett chipped in 10 kills.





#### **OPEN CLASSIFICATION CHAMPION RUNNER-UP SCORES** 1976 Dudley T. C. Roberson 15-10, 15-11, 16-14 1977 Grimsley Forbush 15-5, 15-9 1978 Sanderson Lee County 5-15, 15-10, 15-6 1979 T. C. Roberson Dudley 15-4, 15-12 Lumberton 1980 Sanderson 15-8, 15-13 Ledford T. C. Roberson 1981 15-7, 15-6 1982 Enka Parkland 15-6, 15-11 Jordan 1983 Enka 15-6, 15-11 1984 Jordan West Henderson 15-13, 15-11

#### **PLAY WENT TO TWO CLASSIFICATIONS IN 1985**

		1A/2A		3A/4A							
<b>YEAR</b> 1985	<b>CHAMPION</b> Ledford	<b>RUNNER-UP</b> Swansboro	<b>SCORES</b> 15-6, 12-15, 15-12, 8-15, 15-9	<b>YEAR</b> 1985	<b>CHAMPION</b> Jordan	<b>RUNNER-UP</b> Tuscola	<b>SCORES</b> 15-10, 15-1, 15-6				

#### **PLAY WENT TO FOUR CLASSIFICATIONS IN 1986**

YEAR	CHAMPION	RUNNER-UP	1A Championships SCORES	МУР
1986	Swansboro	Ednevville	2-15, 15-2, 15-11, 15-6	Nicole Wagner, Swansboro
1987	Ednevville	Southwest Onslow	15-6, 15-8, 15-4	Amy Freeman, Edneyville
1988	Ednevville	Swansboro	15-9, 5-15, 15-1, 15-9	Tammy Lyda, Edneyville
			- , - , - ,	Lynn Riggs, Swansboro
1989	Dixon	Murphy	15-6, 15-7, 16-14	Bobbi Pate, Dixon
1990	Swansboro	Hendersonville	15-9, 13-15, 13-15, 15-8, 15-7	Peace Shepard, Swansboro
1991	Hendersonville	Southwest Onslow	9-15, 15-10, 15-10, 15-8	Mary Goeble, Hendersonville
1992	Hendersonville	Swansboro	15-10, 15-8, 1-15, 10-15, 15-9	Mary Goeble, Hendersonville
1993	Swansboro	Elkin	15-6, 15-6, 16-14	Natalie Moore, Swansboro
1994	Swansboro	Elkin	15-3, 8-15, 15-6, 15-11	Natalie Moore, Swansboro
1995	Swansboro	Elkin	6-15, 9-15, 15-6, 15-5, 15-13	Stephanie Matthews, Swansboro
1996	Elkin	Swansboro	15-1, 15-3, 15-8	Cheryl Foster, Elkin
1997	Hendersonville	Louisburg	15-6, 16-14, 2-15, 11-15, 15-1	Molly Pyles, Hendersonville
1998	Hendersonville	Bunn	15-13, 15-11, 15-8	Molly Pyles, Hendersonville
1999	Hendersonville	Perquimans	15-1, 15-10, 15-6	Molly Pyles, Hendersonville
2000	Hendersonville	Perquimans	15-5,15-6, 15-7	Molly Pyles, Hendersonville
2001	Durham Sch. of Arts	Hendersonville	13-15, 15-10, 15-12, 2-15, 15-11	Katrelle Armwood, DSA
2002	Rosman	Midway	15-5, 15-6, 15-8	Heather Koontz, Rosman
2003	Starmount	Topsail	25-14,25-20,21-25,25-14	Kerry Wooten, Starmount
2004	Starmount	Farmville Central	25-22, 25-20, 27-25	Yancey Moose, Starmount
2005	Hendersonville	Heide Trask	25-12, 25-16, 25-21	Bailey Hunter, Hendersonville
2006	Hendersonville	Pender	23-25, 26-24, 25-23, 25-20	Bailey Hunter, Hendersonville
2007	Hendersonville	Louisburg	25-21, 25-17, 25-16	Bailey Hunter, Hendersonville
2008	Swain County	Pender	25-14,25-19,25-17	Cayla Crawley, Swain
2009	Pender	Rosman	25-18, 17-25, 25-22, 25-20	Jenna Baranowski, Pender
2010	Pender	Rosman	25-17, 25-21, 26-24	Haley Lanier, Pender
2011	North Stokes	NC Science & Math	25-21, 20-25, 25-19, 25-23	Kierston Garner, North Stokes
2012	Hendersonville	Raleigh Charter	25-20, 25-22, 25-20	Hailey Cook, Hendersonville
2013	Starmount	Raleigh Charter	25-10, 25-14, 25-15	Erin Barr, Starmount
2014	Princeton	East Surry	26-24, 25-22, 15-25, 14-25, 15-12	Charley Cox, Princeton
2015	Alleghany	Princeton	25-20, 25-21, 19-25, 25-20	Jade Shepherd, Alleghany
2016	Comm. School Davidson	Louisburg	25-18, 25-11, 25-18	Grace Erskine, C.S.D.
2017 2018	Comm. School Davidson	Roxboro Community		Sarah Labadorf, C.S.D.
	Falls Lake Academy	Polk County	25-19, 28-26, 25-22	Chase Teal, Falls Lake Academy
2019 2020-21	Falls Lake Academy	East Surry Mountain Island Ch.	25-14, 25-16, 25-20	Macey Sammons, Falls Lake Academy
2020-21 2021	East Wake Academy	Nountain Island Cn. Neuse Charter	25-15, 25-15, 21-25, 25-23	Kristen Seavy, East Wake Academy
2021	Union Academy Union Academy		20-25, 25-17, 25-11, 25-18 25-23, 25-18, 25-23	Anna Ungerer, Union Academy
2022	Union Academy	Perquimans	23-23, 23-10, 23-23	Lauren Munday, Union Academy



## **VOLLEYBALL STATE CHAMPIONSHIP RESULTS**



YEAR	CHAMPION
1986	Mount Airy
1987	Mount Airy
1988	Louisburg
1989	Louisburg
1990	Mount Airy
1991	Southwestern Randolph
1992	Southwestern Randolph
1993	Mooresville
1994	Mooresville
1995	Southwest Guilford
1996	Forbush
1997	Forbush
1998	Forbush
1999	Charlotte Catholic
2000	Charlotte Catholic
2001	Charlotte Catholic
2002	Southern Vance
2003	West Henderson
2004	West Henderson
2005	Cardinal Gibbons
2006	Cardinal Gibbons
2007	Cardinal Gibbons
2008	West Henderson
2009	North Surry
2010	Starmount
2011	Newton-Conover
2012	North Surry
2013	Hendersonville
2014	Hendersonville
2015	South Granville
2016	Carrboro
2017	Carrboro
2018	Currituck County
2019	Fred T. Foard
2020-21	Fred T. Foard
2021	Southwestern Randolph
	Southwestern Randolph
2022	McMichael
2022	
	McMichael
YEAR	McMichael CHAMPION
<b>YEAR</b> 1986	McMichael CHAMPION D. H. Conley
<b>YEAR</b> 1986 1987	McMichael CHAMPION D. H. Conley Trinity
<b>YEAR</b> 1986 1987 1988	McMichael CHAMPION D. H. Conley Trinity West Carteret
<b>YEAR</b> 1986 1987 1988 1989	McMichael CHAMPION D. H. Conley Trinity West Carteret West Henderson
<b>YEAR</b> 1986 1987 1988 1989 1990	McMichael CHAMPION D. H. Conley Trinity West Carteret West Henderson West Henderson
<b>YEAR</b> 1986 1987 1988 1989	McMichael CHAMPION D. H. Conley Trinity West Carteret West Henderson
<b>YEAR</b> 1986 1987 1988 1989 1990	McMichael <b>CHAMPION</b> D. H. Conley Trinity West Carteret West Henderson West Henderson Smoky Mountain
<b>YEAR</b> 1986 1987 1988 1989 1990 1991	McMichael <b>CHAMPION</b> D. H. Conley Trinity West Carteret West Henderson West Henderson Smoky Mountain Smoky Mountain
<b>YEAR</b> 1986 1987 1988 1989 1990 1991 1992 1993	McMichael <b>CHAMPION</b> D. H. Conley Trinity West Carteret West Henderson Smoky Mountain Smoky Mountain Smoky Mountain
YEAR 1986 1987 1988 1989 1990 1991 1992 1993 1994	McMichael <b>CHAMPION</b> D. H. Conley Trinity West Carteret West Henderson West Henderson Smoky Mountain Smoky Mountain Smoky Mountain Smoky Mountain Smoky Mountain Asheboro
YEAR 1986 1987 1988 1989 1990 1991 1992 1993 1994 1995	McMichael <b>CHAMPION</b> D. H. Conley Trinity West Carteret West Henderson West Henderson Smoky Mountain Smoky Mountain Smoky Mountain Smoky Mountain Smoky Mountain Smoky Mountain Asheboro Fred T. Foard
YEAR 1986 1987 1988 1989 1990 1991 1992 1993 1994 1995 1996	McMichael <b>CHAMPION</b> D. H. Conley Trinity West Carteret West Henderson West Henderson Smoky Mountain Smoky Mountain Smoky Mountain Asheboro Fred T. Foard Fred T. Foard
YEAR 1986 1987 1988 1989 1990 1991 1992 1993 1994 1995 1996 1997	McMichael <b>CHAMPION</b> D. H. Conley Trinity West Carteret West Henderson West Henderson Smoky Mountain Smoky Mountain Smoky Mountain Smoky Mountain Asheboro Fred T. Foard Fred T. Foard Fred T. Foard
YEAR 1986 1987 1988 1989 1990 1991 1992 1993 1994 1995 1996 1997 1998	McMichael <b>CHAMPION</b> D. H. Conley Trinity West Carteret West Henderson West Henderson Smoky Mountain Smoky Mountain Smoky Mountain Smoky Mountain Asheboro Fred T. Foard Fred T. Foard Fred T. Foard Kings Mountain
YEAR 1986 1987 1988 1989 1990 1991 1992 1993 1994 1995 1996 1997 1998 1999	McMichael <b>CHAMPION</b> D. H. Conley Trinity West Carteret West Henderson West Henderson Smoky Mountain Smoky Mountain Smoky Mountain Asheboro Fred T. Foard Fred T. Foard Fred T. Foard Kings Mountain East Henderson
YEAR 1986 1987 1988 1989 1990 1991 1992 1993 1994 1995 1996 1997 1998 1999 2000	McMichael CHAMPION D. H. Conley Trinity West Carteret West Henderson West Henderson Smoky Mountain Smoky Mountain Smoky Mountain Asheboro Fred T. Foard Fred T. Foard Fred T. Foard Fred T. Foard Kings Mountain East Henderson East Henderson
YEAR 1986 1987 1988 1989 1990 1991 1992 1993 1994 1995 1996 1997 1998 1999	McMichael CHAMPION D. H. Conley Trinity West Carteret West Henderson Smoky Mountain Smoky Mountain Smoky Mountain Smoky Mountain Asheboro Fred T. Foard Fred T. Foard Fred T. Foard Fred T. Foard Kings Mountain East Henderson East Henderson Kings Mountain
YEAR 1986 1987 1988 1989 1990 1991 1992 1993 1994 1995 1996 1997 1998 1999 2000	McMichael CHAMPION D. H. Conley Trinity West Carteret West Henderson West Henderson Smoky Mountain Smoky Mountain Smoky Mountain Asheboro Fred T. Foard Fred T. Foard Fred T. Foard Fred T. Foard Kings Mountain East Henderson East Henderson
YEAR 1986 1987 1988 1989 1990 1991 1992 1993 1994 1995 1996 1997 1998 1999 2000 2001	McMichael CHAMPION D. H. Conley Trinity West Carteret West Henderson Smoky Mountain Smoky Mountain Smoky Mountain Smoky Mountain Asheboro Fred T. Foard Fred T. Foard Fred T. Foard Fred T. Foard Kings Mountain East Henderson East Henderson Kings Mountain Fred T. Foard
YEAR 1986 1987 1988 1989 1990 1991 1992 1993 1994 1995 1996 1997 1998 1999 2000 2001 2002 2003	McMichael CHAMPION D. H. Conley Trinity West Carteret West Henderson Smoky Mountain Smoky Mountain Smoky Mountain Smoky Mountain Asheboro Fred T. Foard Fred T. Foard Fred T. Foard Kings Mountain East Henderson East Henderson Kings Mountain Fred T. Foard Fred T. Foard Fred T. Foard Fred T. Foard
YEAR 1986 1987 1988 1989 1990 1991 1992 1993 1994 1995 1996 1997 1998 1999 2000 2001 2002 2003 2004	McMichael CHAMPION D. H. Conley Trinity West Carteret West Henderson Smoky Mountain Smoky Mountain Smoky Mountain Smoky Mountain Asheboro Fred T. Foard Fred T. Foard Fred T. Foard Kings Mountain East Henderson East Henderson Kings Mountain Fred T. Foard Fred T. Foard Mooresville
YEAR 1986 1987 1988 1989 1990 1991 1992 1993 1994 1995 1996 1997 1998 1999 2000 2001 2002 2003 2004 2005	McMichael CHAMPION D. H. Conley Trinity West Carteret West Henderson Smoky Mountain Smoky Mountain Smoky Mountain Smoky Mountain Asheboro Fred T. Foard Fred T. Foard Fred T. Foard Kings Mountain East Henderson East Henderson East Henderson Kings Mountain Fred T. Foard Fred T. Foard Fred T. Foard Fred T. Foard Fred T. Foard Fred T. Foard Mooresville Fred T. Foard
YEAR 1986 1987 1988 1989 1990 1991 1992 1993 1994 1995 1996 1997 1998 1999 2000 2001 2002 2003 2004 2005 2006	McMichael <b>CHAMPION</b> D. H. Conley Trinity West Carteret West Henderson West Henderson Smoky Mountain Smoky Mountain Smoky Mountain Asheboro Fred T. Foard Fred T. Foard Fred T. Foard Kings Mountain East Henderson East Henderson Kings Mountain Fred T. Foard Fred T. Foard Fred T. Foard Mooresville Fred T. Foard Southwest Guilford
YEAR 1986 1987 1988 1989 1990 1991 1992 1993 1994 1995 1996 1997 1998 1999 2000 2001 2002 2003 2004 2005 2006 2007	McMichael <b>CHAMPION</b> D. H. Conley Trinity West Carteret West Henderson West Henderson Smoky Mountain Smoky Mountain Smoky Mountain Asheboro Fred T. Foard Fred T. Foard Fred T. Foard Kings Mountain East Henderson East Henderson East Henderson Kings Mountain Fred T. Foard Fred T. Foard Fred T. Foard Mooresville Fred T. Foard Southwest Guilford D.H. Conley
YEAR 1986 1987 1988 1989 1990 1991 1992 1993 1994 1995 1996 1997 1998 1999 2000 2001 2002 2003 2004 2005 2006 2007 2008	McMichael <b>CHAMPION</b> D. H. Conley Trinity West Carteret West Henderson West Henderson Smoky Mountain Smoky Mountain Smoky Mountain Asheboro Fred T. Foard Fred T. Foard Fred T. Foard Kings Mountain East Henderson East Henderson East Henderson Kings Mountain Fred T. Foard Fred T. Foard Fred T. Foard Mooresville Fred T. Foard Mooresville Fred T. Foard Southwest Guilford D.H. Conley North Iredell
YEAR 1986 1987 1988 1989 1990 1991 1992 1993 1994 1995 1996 1997 1998 1999 2000 2001 2001 2002 2003 2004 2005 2006 2007 2008 2009	McMichael CHAMPION D. H. Conley Trinity West Carteret West Henderson West Henderson Smoky Mountain Smoky Mountain Smoky Mountain Asheboro Fred T. Foard Fred T. Foard Fred T. Foard Fred T. Foard Kings Mountain East Henderson East Henderson East Henderson Kings Mountain Fred T. Foard Fred T. Foard Fred T. Foard Fred T. Foard Mooresville Fred T. Foard Southwest Guilford D.H. Conley North Iredell Cardinal Gibbons
YEAR 1986 1987 1988 1989 1990 1991 1992 1993 1994 1995 1996 1997 1998 1999 2000 2001 2002 2003 2004 2005 2006 2007 2008 2009 2010	McMichael CHAMPION D. H. Conley Trinity West Carteret West Henderson West Henderson Smoky Mountain Smoky Mountain Smoky Mountain Asheboro Fred T. Foard Fred T. Foard Fred T. Foard Fred T. Foard Kings Mountain East Henderson East Henderson East Henderson Kings Mountain Fred T. Foard Fred T. Foard Fred T. Foard Mooresville Fred T. Foard Southwest Guilford D.H. Conley North Iredell Cardinal Gibbons Cardinal Gibbons
YEAR 1986 1987 1988 1989 1990 1991 1992 1993 1994 1995 1996 1997 1998 1999 2000 2001 2002 2003 2004 2005 2006 2007 2008 2009 2010 2011	McMichael CHAMPION D. H. Conley Trinity West Carteret West Henderson Smoky Mountain Smoky Mountain Smoky Mountain Smoky Mountain Asheboro Fred T. Foard Fred T. Foard Fred T. Foard Fred T. Foard Kings Mountain East Henderson East Henderson Kings Mountain Fred T. Foard Fred T. Foard Fred T. Foard Mooresville Fred T. Foard Mooresville Fred T. Foard Southwest Guilford D.H. Conley North Iredell Cardinal Gibbons Cardinal Gibbons
YEAR 1986 1987 1988 1989 1990 1991 1992 1993 1994 1995 1996 1997 1998 1999 2000 2001 2002 2003 2004 2005 2006 2007 2008 2009 2010 2011 2012	McMichael CHAMPION D. H. Conley Trinity West Carteret West Henderson Smoky Mountain Smoky Mountain Smoky Mountain Smoky Mountain Asheboro Fred T. Foard Fred T. Foard Fred T. Foard Kings Mountain East Henderson East Henderson Kings Mountain Fred T. Foard Fred T. Foard Fred T. Foard Fred T. Foard Fred T. Foard Mooresville Fred T. Foard Mooresville Fred T. Foard Mooresville Fred T. Foard Southwest Guilford D.H. Conley North Iredell Cardinal Gibbons Cardinal Gibbons Cardinal Gibbons
YEAR 1986 1987 1988 1989 1990 1991 1992 1993 1994 1995 1996 1997 1998 1999 2000 2001 2002 2003 2004 2005 2006 2007 2008 2009 2010 2011 2012 2013	McMichael CHAMPION D. H. Conley Trinity West Carteret West Henderson Smoky Mountain Smoky Mountain Smoky Mountain Smoky Mountain Asheboro Fred T. Foard Fred T. Foard Fred T. Foard Fred T. Foard Kings Mountain East Henderson East Henderson Kings Mountain Fred T. Foard Fred T. Foard Fred T. Foard Mooresville Fred T. Foard Mooresville Fred T. Foard Southwest Guilford D.H. Conley North Iredell Cardinal Gibbons Cardinal Gibbons
YEAR 1986 1987 1988 1989 1990 1991 1992 1993 1994 1995 1996 1997 1998 1999 2000 2001 2002 2003 2004 2005 2006 2007 2008 2009 2010 2011 2012 2013 2014	McMichael CHAMPION D. H. Conley Trinity West Carteret West Henderson Smoky Mountain Smoky Mountain Smoky Mountain Smoky Mountain Asheboro Fred T. Foard Fred T. Foard Fred T. Foard Kings Mountain East Henderson East Henderson Kings Mountain Fred T. Foard Fred T. Foard Fred T. Foard Fred T. Foard Fred T. Foard Mooresville Fred T. Foard Mooresville Fred T. Foard Mooresville Fred T. Foard Southwest Guilford D.H. Conley North Iredell Cardinal Gibbons Cardinal Gibbons Cardinal Gibbons
YEAR 1986 1987 1988 1989 1990 1991 1992 1993 1994 1995 1996 1997 1998 1999 2000 2001 2002 2003 2004 2005 2006 2007 2008 2009 2010 2011 2012 2013	McMichael CHAMPION D. H. Conley Trinity West Carteret West Henderson Smoky Mountain Smoky Mountain Smoky Mountain Smoky Mountain Asheboro Fred T. Foard Fred T. Foard Fred T. Foard Fred T. Foard Kings Mountain East Henderson East Henderson Kings Mountain Fred T. Foard Fred T. Foard Fred T. Foard Fred T. Foard Mooresville Fred T. Foard Mooresville Fred T. Foard Mooresville Fred T. Foard Southwest Guilford D.H. Conley North Iredell Cardinal Gibbons Cardinal Gibbons Cardinal Gibbons Cardinal Gibbons
YEAR 1986 1987 1988 1989 1990 1991 1992 1993 1994 1995 1996 1997 1998 1999 2000 2001 2002 2003 2004 2005 2006 2007 2008 2009 2010 2011 2012 2013 2014	McMichael CHAMPION D. H. Conley Trinity West Carteret West Henderson Smoky Mountain Smoky Mountain Smoky Mountain Smoky Mountain Smoky Mountain Asheboro Fred T. Foard Fred T. Foard Fred T. Foard Kings Mountain East Henderson East Henderson East Henderson East Henderson Fred T. Foard Fred T. Foard Fred T. Foard Mooresville Fred T. Foard Southwest Guilford D.H. Conley North Iredell Cardinal Gibbons Cardinal Gibbons Princeton
YEAR 1986 1987 1988 1989 1990 1991 1992 1993 1994 1995 1996 1997 1998 1999 2000 2001 2002 2003 2004 2005 2006 2007 2008 2007 2008 2009 2010 2011 2012 2013 2014 2015 2016	McMichael CHAMPION D. H. Conley Trinity West Carteret West Henderson West Henderson Smoky Mountain Smoky Mountain Smoky Mountain Asheboro Fred T. Foard Fred T. Foard Fred T. Foard Fred T. Foard Kings Mountain East Henderson East Henderson East Henderson Kings Mountain Fred T. Foard Fred T. Foard Fred T. Foard Mooresville Fred T. Foard Southwest Guilford D.H. Conley North Iredell Cardinal Gibbons Cardinal Gibbons
YEAR 1986 1987 1988 1989 1990 1991 1992 1993 1994 1995 1996 1997 1998 1999 2000 2001 2002 2003 2004 2005 2006 2007 2008 2009 2010 2011 2012 2013 2014 2015 2016 2017	McMichael CHAMPION D. H. Conley Trinity West Carteret West Henderson West Henderson Smoky Mountain Smoky Mountain Smoky Mountain Asheboro Fred T. Foard Fred T. Foard Fred T. Foard Fred T. Foard Kings Mountain East Henderson East Henderson East Henderson Kings Mountain Fred T. Foard Mooresville Fred T. Foard Mooresville Fred T. Foard Southwest Guilford D.H. Conley North Iredell Cardinal Gibbons Cardinal Gibbons
YEAR 1986 1987 1988 1989 1990 1991 1992 1993 1994 1995 1996 1997 1998 1999 2000 2001 2002 2003 2004 2005 2006 2007 2008 2009 2010 2011 2012 2013 2014 2015 2016 2017 2018	McMichael CHAMPION D. H. Conley Trinity West Carteret West Henderson West Henderson Smoky Mountain Smoky Mountain Smoky Mountain Smoky Mountain Asheboro Fred T. Foard Fred T. Foard Fred T. Foard Fred T. Foard Kings Mountain East Henderson East Henderson East Henderson East Henderson East Henderson Kings Mountain Fred T. Foard Fred T. Foard Mooresville Fred T. Foard Southwest Guilford D.H. Conley North Iredell Cardinal Gibbons Cardinal Gibbons C
YEAR 1986 1987 1988 1989 1990 1991 1992 1993 1994 1995 1996 1997 1998 1999 2000 2001 2002 2003 2004 2005 2006 2007 2008 2009 2010 2011 2012 2013 2014 2015 2016 2017 2018 2019	McMichael CHAMPION D. H. Conley Trinity West Carteret West Henderson West Henderson Smoky Mountain Smoky Mountain Smoky Mountain Smoky Mountain Asheboro Fred T. Foard Fred T. Foard Fred T. Foard Fred T. Foard Kings Mountain East Henderson East Henderson East Henderson Kings Mountain Fred T. Foard Fred T. Foard Mooresville Fred T. Foard Southwest Guilford D.H. Conley North Iredell Cardinal Gibbons Cardinal Gibbons Cardinal Gibbons Cardinal Gibbons Cardinal Gibbons Cardinal Gibbons Princeton South Iredell Cox Mill North Iredell Marvin Ridge Chapel Hill
YEAR 1986 1987 1988 1989 1990 1991 1992 1993 1994 1995 1996 1997 1998 1999 2000 2001 2002 2003 2004 2005 2006 2007 2008 2009 2010 2011 2012 2013 2014 2015 2016 2017 2018 2019 2020-21	McMichael CHAMPION D. H. Conley Trinity West Carteret West Henderson Smoky Mountain Smoky Mountain Smoky Mountain Smoky Mountain Asheboro Fred T. Foard Fred T. Foard Fred T. Foard Fred T. Foard Kings Mountain East Henderson East Henderson East Henderson Kings Mountain Fred T. Foard Fred T. Foard Mooresville Fred T. Foard Southwest Guilford D.H. Conley North Iredell Cardinal Gibbons Cardinal Gibb
YEAR 1986 1987 1988 1989 1990 1991 1992 1993 1994 1995 1996 1997 1998 1999 2000 2001 2002 2003 2004 2005 2006 2007 2008 2009 2010 2011 2012 2013 2014 2015 2016 2017 2018 2019	McMichael CHAMPION D. H. Conley Trinity West Carteret West Henderson West Henderson Smoky Mountain Smoky Mountain Smoky Mountain Smoky Mountain Asheboro Fred T. Foard Fred T. Foard Fred T. Foard Fred T. Foard Kings Mountain East Henderson East Henderson East Henderson Kings Mountain Fred T. Foard Fred T. Foard Mooresville Fred T. Foard Southwest Guilford D.H. Conley North Iredell Cardinal Gibbons Cardinal Gibbons Cardinal Gibbons Cardinal Gibbons Cardinal Gibbons Cardinal Gibbons Princeton South Iredell Cox Mill North Iredell Marvin Ridge Chapel Hill

2022

North Iredell

**RUNNER-UP** Louisburg Pender Mount Airy Mount Airy Louisburg Charlotte Catholic Louisburg Louisburg Southern Guilford Forbush Southwest Guilford Southern Guilford Southern Guilford Swanshoro Southern Guilford Southern Vance West Iredell Pender Cedar Ridge West Henderson West Henderson Starmount **Cardinal Gibbons** Cedar Ridge Northeastern Northeastern South Granville Wheatmore South Granville Wheatmore Maiden West Iredell West Davidson Ayden-Grifton McMichael **Camden** County Camden County **RUNNER-UP** Enka Enka North Surry D. H. Conley D. H. Conley D. H. Conley D. H. Conley Asheboro Smoky Mountain Asheboro Beddingfield Southwest Guilford East Chapel Hill Manteo Orange D.H. Conley J.F. Webb West Iredell D.H. Conley West Henderson North Iredell North Iredell Jesse Carson **Jesse Carson** 26-24, 25-22, 15-25, 14-25, 15-12 East Surry Asheboro Chapel Hill 11-25, 25-16, 25-19, 27-29, 15-12 Chapel Hill D.H. Conley West Henderson

Cox Mill

J.H. Rose

North Iredell

2A Championships SCORES 15-10, 15-6, 15-9 15-11, 15-9, 15-13 16-14,11-15, 15-11, 8-15, 16-14 9-15, 15-9, 13-15, 15-13, 15-5 10-15, 15-12, 15-6, 15-5 4-15, 15-3, 14-16, 15-11, 15-4 15-9, 15-3, 15-13 14-16, 15-7, 15-9, 15-2 15-7, 15-4, 15-0 15-9, 16-14, 15-11 15-5, 15-9, 15-7 15-3,15-6,15-8 15-7, 15-13, 15-11 15-11, 15-7, 18-16 15-2, 15-12, 15-4 15-13, 15-5, 15-10 7-15, 15-5, 15-13, 16-14 25-14,25-16, 25-19 25-16,25-11, 25-12 25-17, 25-22, 25-23 23-25, 25-16, 25-16, 25-21 25-16, 25-13, 25-20 16-25, 28-26, 25-21, 19-25, 15-10 25-13, 25-21, 25-17 20-25, 25-21, 26-24, 25-23 25-14, 25-21, 25-19 25-19, 26-24, 19-25, 16-25, 19-17 25-20, 26-24, 22-25, 25-21 25-14, 28-26, 25-12 20-25, 25-21, 25-19, 21-25, 15-12 25-20, 25-17, 18-25, 25-12 25-15, 17-25, 25-20, 25-18 25-13, 25-9, 25-21 25-15, 25-12, 25-11 25-14, 25-11, 25-22 25-13, 18-25, 25-20, 25-18 23-25, 25-20, 25-16, 25-19 **3A Championships** SCORES 16-14, 15-11, 16-14 15-0, 15-11, 15-5 15-11, 10-15, 15-3, 15-8 15-9, 15-11, 15-11 15-2, 15-12, 16-18, 15-11 15-10, 15-9, 15-11 15-6, 5-15, 15-13, 15-13 15-7, 15-9, 15-9 15-7, 6-15, 12-15, 15-4, 15-9 15-13, 15-2, 11-15, 15-6 15-2, 15-9, 15-2 15-10, 11-15, 15-7, 15-6 18-16, 15-9, 13-15, 15-8 15-5,15-12, 9-15, 15-13 15-10, 15-11, 14-16, 15-4 15-3, 15-13, 15-4 15-5, 16-14, 15-6 25-17, 25-11, 25-21 25-22, 25-16, 25-15 25-21, 25-16, 25-16 25-22, 25-19, 25-20 20-25, 25-15, 21-25, 25-22, 15-7 25-18, 25-22, 25-17 25-14, 25-12, 25-18 25-22, 21-25, 25-21, 25-8 25-19, 25-20, 25-21

26-24, 25-18, 25-20

25-19, 25-13, 26-24

25-14, 25-11, 25-9 25-19, 25-20, 25-21

25-22, 25-8, 25-16

28-26, 25-20, 25-23, 25-11

25-23, 25-23, 25-23

25-20, 19-25, 25-22, 25-16

25-20, 16-25, 25-20, 23-25, 15-9

**MVP** Natalie Nester, Mount Airy LouAnn Thomas, Mount Airy Genie Riggan, Louisburg Crystal Cofield, Louisburg Sara Knott, Mount Airy Holly Hill, SW Randolph Holly Hill, SW Randolph Tish McLaughlin, Mooresville Star Dyk, Mooresville Lori Schott, Southwest Guilford Laura Greene, Forbush Karen Shore, Forbush Laura Greene, Forbush Erin Street, Charlotte Catholic Brittany Zahn, Charlotte Catholic Erin Street, Charlotte Catholic Arlene Mitchell, Southern Vance Brooke Stanley, West Henderson Jessie Sims, West Henderson Christina Falcone, Card. Gibbons Katie Kabbes, Cardinal Gibbons Katie Kabbes, Cardinal Gibbons Erica Cantrell, West Henderson Courtney Campbell, North Surry Ashton Gregory, Starmount Isabella Zaliagiris, Newton-Conover Malaya Johnson, North Stokes Cassie Born, Hendersonville Cassie Born, Hendersonville Megan Fuhr, South Granville Destiny Cox, Carrboro Destiny Cox, Carrboro Kamryn Johnson, Currituck Co. Michelle Thao, Fred T. Foard Michelle Thao, Fred T. Foard Coley Shiflet, SW Randolph Bianka Sola, McMichael

#### **MVP**

Trellaney Boyd, D. H. Conley Gail White, Trinity Shannon McKay, West Carteret Josie Youngblood, West Henderson Josie Youngblood, West Henderson Pam Sumner, Smoky Mountain Pam Sumner, Smoky Mountain Brandi Young, Smoky Mountain Cody Cross, Asheboro Linette Ramseur, Fred T. Foard Linette Ramseur, Fred T. Foard Crissy Harrison, Fred T. Foard Kristie Brinkley, Kings Mountain Juliet Pack, East Henderson Juliet Pack, East Henderson Carrie Brinkley, Kings Mountain Audra Harrison, Fred T. Foard Audra Harrison, Fred T. Foard Noell Dyk, Mooresville Mai Zoua Lo, Fred T. Foard Sarah Schermerhorn, SW Guilford Stephanie Lombardo, D.H. Conley Molly Rhyne, North Iredell Madison Bugg, Cardinal Gibbons Madison Bugg, Cardinal Gibbons Madison Bugg, Cardinal Gibbons Haleigh Nelson, Cardinal Gibbons Chevenne Wood, Cardinal Gibbons Charley Cox, Princeton Julia Scoles, South Iredell Taylor Rowland, Cox Mill Ashley Hawkins, North Iredell Mac Russ, Marvin Ridge Kaya Merkler, Chapel Hill Maddie May, D.H. Conley Cameron Lloyd, Cedar Ridge Emma Norris, North Iredell



## **VOLLEYBALL STATE CHAMPIONSHIP RESULTS**



YEAR 1986 1987 1988 1989 1990 1991 1992 1993 1994 1995 1996 1997 1998 1999 2000 2001 2002 2003 2004 2005 2006 2007 2008 2009 2010 2011 2012 2013 2014 2015 2016	CHAMPION Jordan Tuscola Pinecrest Jordan Jordan Millbrook Pinecrest Millbrook Chapel Hill Millbrook Providence West Charlotte Riverside Freedom West Charlotte Riverside Providence Chapel Hill Providence Chapel Hill Providence Person J.H. Rose J.H. Rose Apex Providence Ardrey Kell Wakefield J.H. Rose Cardinal Gibbons Green Hope
2011	Providence
2012	Ardrey Kell
2014 2015	J.H. Rose
2021	Green Level
2022	Millbrook

**RUNNER-UP** Tuscola Pinecrest Tuscola Tuscola Tuscola Tuscola Tuscola Crest R.J. Reynolds Watauga Laney Hoggard Watauga Riverside Chapel Hill Hoggard Hoggard Hoggard Rose Person Providence Myers Park Mount Tabor Ardrey Kell Providence Hoggard Leesville Road W.A. Hough Providence Northwest Guilford Reagan Hough Panther Creek Ardrey Kell Providence Ardrey Kell Sun Valley

4A Championships SCORES 15-4, 15-2, 15-10 15-10, 15-10, 15-5 15-9, 15-13, 16-14 15-7, 16-14, 15-7 15-3, 15-7, 15-9 15-10, 15-13, 16-14 18-16, 15-0, 15-4 15-4, 15-9, 15-6 15-7, 15-8, 15-3 15-9, 5-15, 15-6, 5-15, 15-7 15-12, 15-12, 15-9 11-15, 15-7, 15-4, 15-7 15-12, 15-6, 15-9 15-6, 15-5, 13-15, 15-5 15-13, 14-16, 15-11, 17-15 15-9, 15-5, 15-8 8-15, 15-5, 15-5, 16-14 25-15,25-19,21-25,19-25,15-13 25-18, 2-10, 25-21 25-20, 25-18, 25-11 23-25, 26-24, 25-23, 25-20 25-17, 22-25, 25-19, 25-17 25-12, 25-22. 25-19 25-16, 20-25, 25-23, 25-19 25-8, 25-11, 25-19 25-20, 25-18, 25-12 29-27, 25-22, 25-17 25-22, 25-19, 20-25, 25-22 25-14, 18-25, 25-17, 25-16 25-18, 25-15, 25-17 18-25, 25-22, 25-20, 25-17 25-14, 26-24, 25-19 25-15, 25-15, 25-18 25-13, 25-16, 23-25, 25-20 25-18, 25-14, 25-13 25-9, 25-19, 25-12 25-21, 25-14, 25-12

#### MVP

Tammy Craig, Jordan Sabrina Caldwell, Tuscola Ashley Austin, Pinecrest Amy Chilausky, Jordan Susan Raney, Jordan Liz Gremillon, Millbrook Charlette Hargrove, Pinecrest Jamie Parsons, Millbrook Emily Zadigian, Chapel Hill Monique Stokes, Millbrook Taylor Betharos, Providence Carla Castaner, West Charlotte Katy deRoeck, Riverside Ginny Erwin, Freedom Ashley Fails, West Charlotte Brook Picard, Riverside Cami Small, Providence Michelle Bruin, Chapel Hill Laurel Stewart, Providence Meredith Moorehead, Providence Amanda Clark, Person Meagan Tatum, Person Pammy Craigle, J.H. Rose Emily Reideffer, J.H. Rose Kris Harris, Apex Megan Edwards, Providence Rachel Eppley, Ardrey Kell Darian Mack, Wakefield Maggie Hallow, J.H. Rose Mia Fradenburg, Cardinal Gibbons Sydney Dowler, Green Hope Sydney Dowler, Green Hope Sydney Dowler, Green Hope Sydney Dowler, Green Hope Emily Chrysogelos, Cardinal Gibbons Ellie Sampson, Green Level Kiarrah Horne, Millbrook



YEAR

**STATE CHAMPION** 

## **VOLLEYBALL CHAMPIONS RECORDS & COACHES**

#### **1A CHAMPIONS & COACHES** RECORD

### HEAD COACH CON-

EEDENCE			RECORD	
FERENCE			Less D'ess	
1986	Swansboro	26-3	Joan Riggs	Coastal Plains
1987	Edneyville	18-6	Lisa Rhodes	Appalachian
1988	Edneyville	22-4	Lisa Rhodes	Appalachian
1989	Dixon	25-1	Fay Hall	Coastal Plains
1990	Swansboro	25-1	Joan Riggs	Coastal Plains
1991	Hendersonville	19-5	Kaye Youngblood	Appalachian
1992	Hendersonville	21-2	Kaye Youngblood	Appalachian
1993	Swansboro	28-3	Joan Riggs	Coastal Plains
1994	Swansboro	30-1	Joan Riggs	Coastal Plains
1995	Swansboro	24-4	Joan Riggs	Coastal Plains
1996	Elkin	21-3	Linda Steelman	Blue Ridge
1997	Hendersonville	19-9	Lee Ann Missler	Smoky Mountain
1998	Hendersonville	26-4	Mary O. Goebel	Smoky Mountain
1999	Hendersonville	29-2	Mary O. Goebel	Smoky Mountain
2000	Hendersonville	30-0	Mary O. Goebel	Smoky Mountain
2001	Durham School of the Arts	27-5	Beth Cross	Tar Roanoke
2002	Rosman	33-2	Mildred Powers	Smoky Mountain
2003	Starmount	29-2	Jon Symons	Northwest
2004	Starmount	30-2	Jon Symons	Northwest
2005	Hendersonville	25-5	Graham McCormick	Western Highlands
2006	Hendersonville	25-4	Graham McCormick	Western Highlands
2007	Hendersonville	27-3	Graham McCormick	Western Highlands
2008	Swain County	30-1	Sonya Blankenship	Smoky Mountain
2009	Pender	27-2	Ray Horton	Waccamaw
2010	Pender	30-2	Ray Horton	Tri-County
2011	North Stokes	23-6	Christy Menear	Northwest
2012	Hendersonville	21-6	Brooke Stanley	Western Highlands
2013	Starmount	27-6	Jon Symons	Mountain Valley
2014	Princeton	23-4	Paige Renfrow	Carolina
2015	Alleghany	26-1	Debbie Weaver	Mountain Valley
2016	Community School of Davidson	28-1	Molly Gwaltney	Southern Piedmont
2017	Community School of Davidson	22-1	Molly Gwaltney	PAC 7
2018	Falls Lake Academy	24-5	Corrinna Sammons	North Central Athletic
2019	Falls Lake Academy	27-3	Corrinna Sammons	North Central Athletic
2020-21	East Wake Academy	13-1	Ahada McCummings	North Central Athletic
2021	Union Academy	27-2	Brooke Hill	Yadkin Valley 1A/2A
2022	Union Academy	28-2	Brooke Hill	Yadkin Valley 1A/2A



# VOLLEYBALL ALL-TIME PLAYOFF RECORDS



						Inrough	1202	z Plu	iyojj	S							
School	App	W	L	%	Last	School	App	W	L	%	Last	School	App	W	L	%	Last
Acme-Delco	10	3	10	.231	1991	Corinth Holders	12	9	12	.429	2022	Grimsley	24	18		.429	2022
Albemarle	16	15	15	.500	2014	Cornerstone Charter	5	4	5	.444	2022	Hallsboro	5	2		.286	1991
Alexander Central	21	10	21	.323	2022	Corvian Community	2	1		.333	2022	Harding		10		.455	2010
Alleghany	33	48	32	.600	2022	Cox Mill	13	23		.657	2022	Harnett Central	21	15		.417	2022
Andrews	15	7	15	.318	2021	Crest	30	22		.423	2022	Havelock	14	11		.440	2022
Andrews, T.W.	7	9	6	.600	2010	Creswell	8	2		.200	2012	Hayesville		14		.412	2022
Anson	17 28	7 39	17 27	.292 .591	2022 2022	Croatan Cullowhee	17 4	22 3		.550 .429	2022 1986	Hendersonville Heritage	38 8	$     \begin{array}{c}       100 \\       4     \end{array} $		.787 .000	2022 2022
Apex Apex Friendship	20 6	59 6	6	.591	2022	Cummings	3	0		.429	2014	Hertford	8	0		.000	2022
Ardrey Kell	16	35		.700	2022	Currituck	29	35		.556	2014	Hibriten	3	1	3	.250	2022
Ashbrook	4	1	4	.200	2008	Cuthbertson	9	3		.250	2022	Hickory	19	23		.548	2022
Ashe Central	12	4	12	.250	2009	Davie	28	13		.317	2022	Hickory Ridge		11		.440	2022
Ashe County	3	4	3	.571	2022	Denton	2	0	2	.000	1986	High Point Central	11	3		.214	2022
Asheboro	24	27	23	.540	2019	Dixon	30	35		.538	2021	Highland Tech	13	8		.381	2022
Asheville	5	1	5	.167	2022	Draughn, Jimmy C.	13	8	13	.381	2022	Highlands	20	6		.231	2022
Ashley	17	12	17	.414	2022	Dudley	14	18	14	.563	2013	Hillside	3	4	3	.571	1991
Athens Drive	17	13		.433	2015	Durham	2	2	2	.500	1985	Hiwassee Dam	16	9	16	.360	2019
Atkins	1	0	1	.000	2021	Durham Sch. Of Arts	18	15		.455	2020	Hobbton	11	2		.154	2016
Aurora	9	6	9	.400	1997	East Bladen	17	11		.393	2022	Hoggard		86		.683	2022
Avery County	26	13	26	.333	2022	East Burke	17	4		.190	2022	Hoke County	10	1		.091	2017
Aycock, C.B.	23	22	22	.500	2022	East Carteret	23	11		.324	2022	Holly Springs	14	9		.409	2021
Ayden-Grifton	23	20		.465	2022	East Chapel Hill	21	32		.604	2022	Holmes, J.A.	12	9		.429	2022 2017
Bandys Bartlett Yancey	25 16	13 16	25	.342 .500	2022 2022	East Columbus East Davidson	22 24	5 10		.185 .294	2022 2022	Hopewell	14 13	10 31		.417 .705	2017
Bear Grass Charter	15	2		.118	2022	East Duplin	24 29	35		.547	2022	Hough Hunt	23	17		.425	2022
Beddingfield	18	17	18	.486	2022	East Forsyth	23	4		.148	2022	Hunter Huss	6	0		.000	2022
Berry Academy	9	0	9	.000	2013	East Gaston	23	3		.115	2022	Independence	6	0		.000	2013
Bertie	6	0	6	.000	2008	East Henderson	19	21		.553	2019	Jacksonville	21	8		.276	2022
Bessemer City	8	Ő	8	.000	2015	East Lincoln	20	14		.412	2022	Jamesville	14	4		.222	2009
Bethany	1	Õ	1	.000	1976	East Mecklenburg	8	7		.467	2022	Jay, Allen	1	1		.500	1977
Bishop McGuinness	15	22	15	.595	2022	East Montgomery	21	3	21	.125	2013	Jefferson, Thomas	3	0	3	.000	2018
Bladenboro	7	1	7	.125	2000	East Rowan	20	8	20	.286	2022	Jones Senior	1	0		.000	2015
Blue Ridge	18	3		.143	2021	East Rutherford	19	5		.208	2017	Jordan, C.E.	33	52		.658	2022
Bowman	2	1	2	.333	1977	East Surry	34	58		.630	2022	Jordan-Matthews	5	0		.000	2012
Bradford Prep	3	1	3	.250	2022	East Wake	20	7		.259	2015	Kenan, James	15	3		.167	2014
Brevard	21	33		.611	2022	East Wake Academy	9	12	8	.333	2022	Kestrel Heights	1	0		.000	2013
Britt, Jack	20	16		.444	2021	East Wilkes	15	6		.286	2021	KIPP Pride	5	0		.000	2022
Broughton	28 5	32 6	28 5	.533 .545	2021 1986	Eastern Alamance	15 3	10 3	15 3	.400 .500	2021 2006	Kings Mountain Kinston	36 2	45 0		.570 .000	2022 2012
Brown, A.L. Bunker Hill	5 10	8		.545	2019	Eastern Guilford E. NC Sch. f/t Deaf	з З	5 1	з 3	.250	2008 1989	Knightdale	6	0		.000	2012
Bunn	24	22		.478	2019	Eastern Randolph	19	7		.269	2022	Lake Norman		18		.500	2010
Burns	4	0	4	.000	2021	Eastern Wayne	7	5		.417	2022	Lake Norman Charter		19		.000	2022
Butler	19	7	19	.269	2022	Edneyville	, 14	20		.625	1992	Lakewood	25	29		.537	2021
Byrd, Douglas	7	4	7	.364	1994	Elkin	17	29		.644	2021	Laney	31	22		.415	2022
Camden County	31	62	31	.667	2022	Enka	37	58		.617	2022	Langtree Charter	1	0		.000	2019
Cape Fear	14	15		.517	2022	Enloe	8	6	8	.429	2018	Ledford	42	40	40	.500	2022
Cape Hatteras	13	7	13	.350	2022	Eno River Academy	3	2	3	.400	2022	Lee County	22	18	21	.462	2022
Cardinal Gibbons		86		.925	2022	Erwin, Clyde	10	7		.412	2019	Leesville Road				.567	2022
Carolina Internationa		0	1	.000	2021	Fairmont	20	11		.355	2021	Lejeune	12	6		.333	2014
Carrboro	15	35		.729	2022	Falls Lake Academy	7	23		.821	2022	Lexington	1	0		.000	2021
Carson, Jesse	13	24		.649	2022	Farmville Central	25	26		.510	2022	Lincoln Charter				.520	2022
Cary Cedar Ridge	17 17	12 46		.414 .714	2019 2022	Fike, Ralph L. First Flight	22 18	12 24		.400 .571	2022 2022	Lincolnton	10 41	1 79		.091	2017 2022
Central Academy	6	40 1		.714	2022	Ford, Fred T.	18 36	24 82		.726	2022	Louisburg Lumberton	41 13	79 8		.669 .381	2022
Central Cabarrus	21	15		.417	2010	Forbush	42	84		.683	2022	Madison	5	1		.167	2012
Central Davidson	19	14		.424	2017	Forest Hills	4	0		.000	2009	Maiden		27		.509	2022
Challenger	1	0		.000	2009	Forestview	14	5		.263	2022	Mallard Creek				.500	2022
Chapel Hill	36	81		.711	2022	Franklin	27	21		.438	2022	Manteo	29	34		.540	2022
Charlotte Catholic	34	62		.667	2022	Franklin Academy	7	7		.500	2022	Marvin Ridge				.700	2022
Chase	8	2	8	.200	2012	Franklinton	24	15		.385	2022	Mattamuskeet	5	1		.167	2016
Chatham Central	21	9		.300	2022	Freedom	15	18		.563	2011	McDowell	14	8		.364	2020
Chatham Charter	4	0		.000	2022	Fuquay-Varina	19	13		.406	2022	McMichael	29	35		.556	2022
Cherokee	12	1		.077	2022	Garinger	8	7		.467	2005	Middle Creek	8	7		.467	2022
Cherryville	13	4		.235	2022	Garner	16	5		.238	2022	Midway	34	31		.477	2022
Chocowinity	7	3	7	.300	1996	Gates County	27	16		.372	2022	Millbrook		56		.675	2022
Christ the King	4	3		.429	2022	Glenn	18	2		.100	2021	Millennium Charter	2	0		.000	2022
Clayton Cleveland	19 11	9 13		.321 .542	2022 2022	Goldsboro Graham	8 13	3 1		.273 .071	2021 2016	Mitchell County Montgomery Central		12 0		.364 .000	2014 2019
Clinton	11	13		.342 .348	2022	Granville Central	8	1 4		.071	2018	Montgomery Central Mooresville	26			.000	2019 2018
Gillitoli	10	0	тJ	.570	2022	Granyme Gential	0	т	U	.555	2010	1.1001 03 41110	20	50	<u></u> _J	.040	2010





3A CHAMPIONS & COACHES											
YEAR	STATE CHAMPION	RECORD	HEAD COACH	CONFERENCE							
1985											
1986	D.H. Conley	23-3	Martha McCaskill	Coastal							
1987	Trinity	28-2	Cathy Claris	Tri-County							
1988	West Carteret	30-1	Carolyn Temple	Coastal							
1989	West Henderson	20-2	Jan Stanly	Western Athletic							
1990	West Henderson	25-0	Jan Stanly	Western Athletic							
1991	Smoky Mountain	26-2	Cindi Simmons	Western Athletic							
1992	Smoky Mountain	29-1	Cindi Simmons	Western Athletic							
1993	Smoky Mountain	25-2	Cindi Simmons	Western Athletic							
1994	Asheboro	26-0	Kim Dickinson	Mid-Piedmont							
1995	Fred T. Foard	22-1	Linda Richards	Western Piedmont							
1996	Fred T. Foard	26-2	Linda Richards	Western Piedmont							
1997	Fred T. Foard	25-5	Linda Richards	Western Piedmont							
1998	Kings Mountain	34-1	Dianna Bridges	Southwestern							
1999	East Henderson	23-2	Jill Perry	Mountain Athletic							
2000	East Henderson	24-3	Jill Perry	Mountain Athletic							
2001	Kings Mountain	26-3	Suzanne Grayson	Southwestern Foothills							
2002	Fred T. Foard	30-0	Linda Richards	Southwestern Foothills							
2003	Fred T. Foard	22-6	Lettie Wilkes	Southwestern Foothills							
2004	Mooresville	28-0	Nancy Dilks	North Piedmont							
2005	Fred T. Foard	26-3	Lettie Wilkes	Catawba Valley Athletic							
2006	Southwest Guilford	27-1	Cindy Seymour	Piedmont Triad							
2007	D.H. Conley	24-4	Jennifer Gillikin	Coastal							
2008	North Iredell	26-0	Natalie Tribble	Northern Piedmont							
2009	Cardinal Gibbons	25-1	Jim Freeman	Carolina							
2010	Cardinal Gibbons	21-2	Logan Barber	Carolina							
2011	Cardinal Gibbons	22-3	Logan Barber	Carolina							
2012	Cardinal Gibbons	21-3	Logan Barber	Carolina							
2013	Cardinal Gibbons	28-0	Logan Barber	Big Eight							
2014	Cardinal Gibbons	27-0	Logan Barber	Big Eight							
2015	South Iredell	27-1	Megan Skouby	North Piedmont							
2016	Cox Mill	34-0	Michelle Phillips	South Piedmont							
2017	North Iredell	28-2	Natalie Tribble	North Piedmont							
2018	Marvin Ridge	44-2	Brook Hammers	Southern Carolina							
2019	Chapel Hill	28-1	Ross Fields	Big Eight							
2020-21	D.H. Conley	18-1	Jennifer Gilliken	Eastern Carolina							
2021	Cedar Ridge	31-2	Fiona Cunningham	Central 3A							
2022	North Iredell	33-0	Dave Markland	Western Foothills 3A							





4A CHAMPIONS & COACHES										
YEAR	STATE CHAMPION	RECORD	HEAD COACH	CONFERENCE						
1976	Dudley	19-1	Mary Jo Lentz	Division 8						
1977	Grimsley		Pat Addison	Division 7						
1978	Sanderson	29-0	Nancy Walker	Division 5						
1979	T.C. Roberson	20-1	Carole Ball	Parkway 3A						
1980	Sanderson	24-2	Nancy Walker	Division 5						
1981	Ledford		Julia Hinkle	Central Carolina						
1982	Enka	19-1	Susan DeWeese	Big MAC						
1983	C.E. Jordan	32-0	Ann Harris	Triangle 3A						
1984	C.E. Jordan	33-1	Ann Harris	Triangle 3A						
1985	C.E. Jordan	37-0	Ann Harris	PAC-Six						
1986	C.E. Jordan	37-1	Ann Harris	PAC-Six						
1987	Tuscola	26-1	Susan Hartsell	Mountain Athletic						
1988	Pinecrest	33-0	Barbara Foxx	Southeastern						
1989	C.E. Jordan	32-0	Ann Harris	PAC-Six						
1990	C.E. Jordan	36-0	Ann Harris	PAC-Six						
1991	Millbrook	29-0	Kathy Stefanou	CAP Seven						
1992	Pinecrest	33-0	Barbara Foxx	Southeastern						
1993	Millbrook	26-3	Kathy Stefanou	CAP Seven						
1994	Chapel Hill	23-1	Sherry Norris	PAC-Six						
1995	Millbrook	29-0	Kathy Stefanou	CAP Seven						
1996	Providence	24-8	Zoe Bell	Southwestern						
1997	West Charlotte	21-7	Howard Barnhill	Southwestern						
1998	Riverside-Durham	22-4	Susan Ray	PAC-Six						
1999	Freedom	25-0	Joanna Crew	Northwestern						
2000	West Charlotte	21-7	Howard Barnhill	Southwestern						
2001	Riverside-Durham	21-4	Laura Shaffer	PAC-Six						
2002	Providence	32-4	Zoe Bell	Southwestern						
2003	Chapel Hill	30-2	Sherry Norris	PAC-Six						
2004	Providence	33-2	Zoe Bell	Southwestern						
2005	Providence	27-0	Zoe Bell	Southwestern						
2006	Person	27-1	Sandy Matthews	PAC-Six						
2007	Person	25-1	Sandy Matthews	PAC-Six						
2008	J.H. Rose	27-1	Norman Cabacar	Coastal						
2009	J.H. Rose	25-0	Norman Cabacar	Mideastern						
2010	Apex	27-0	Nicole O'Connell	Tri-Nine						
2011	Providence	28-2	Karen Bradbury	Southwestern						
2012	Ardrey Kell	31-1	Zoe Bell	Southwestern						
2013	Wakefield	25-2	Cynthia Terrell	CAP Eight						
2014	J.H. Rose	26-1	Norman Cabacar	Eastern Carolina						
2015	Cardinal Gibbons	20-3	Logan Barber	PAC-Six						
2016	Green Hope	28-1	Karl Redelfs	Southwest Wake						
2017	Green Hope	31-2	Karl Redelfs	Triangle Six						
2018	Green Hope	28-1	Karl Redelfs	Triangle Six						
2019	Green Hope	27-2	Karl Redelfs	Triangle Eight						
2020-21	Cardinal Gibbons	17-0	Logan Barber	CAP Seven						
2021	Green Level	27-1	Alston Godbolt	Southwest Wake 4A						
2022	Millbrook	29-1	Steven Abbot	Northern Athletic 4A						



# VOLLEYBALL ALL-TIME PLAYOFF RECORDS



School	Арр	W	L	%	Last	School	Арр	W	L	%	Last	School	Арр	W	L	%	Last
Acme-Delco	10	3	10	.231	1991	Corinth Holders	12	9	12	.429	2022	Grimsley	24	18	24	.429	2022
Albemarle	16	15	15		2014	Cornerstone Charter	5	4	5	.444	2022	Hallsboro	5	2	5	.286	1991
Alexander Central	21	10	21	.323	2022	Corvian Community	2	1	2	.333	2022	Harding	12	10		.455	2010
Alleghany	33	48	32		2022	Cox Mill	13	23		.657	2022	Harnett Central	21	15		.417	2022
Andrews	15	7	15		2021	Crest	30	22		.423	2022	Havelock	14	11		.440	2022
Andrews, T.W. Anson	7 17	9 7	6 17	.600 .292	2010 2022	Creswell Croatan	8 17	2 22		.200 .550	2012 2022	Hayesville Hendersonville	20 38	14 100		.412 .787	2022 2022
Apex	28	39	27	.591	2022	Cullowhee	4	3	4	.330	1986	Heritage	30 8	4	8	.000	2022
Apex Friendship	6	6	6	.500	2022	Cummings	3	0		.000	2014	Hertford	8	0	8	.000	2022
Ardrey Kell	16	35	15		2022	Currituck	29	35		.556	2022	Hibriten	3	1	3	.250	2022
Ashbrook	4	1	4	.200	2008	Cuthbertson	9	3	9	.250	2022	Hickory	19	23	19	.548	2022
Ashe Central	12	4		.250	2009	Davie	28	13		.317	2022	Hickory Ridge	14	11		.440	2022
Ashe County	3	4	3	.571	2022	Denton	2	0	2	.000	1986	High Point Central	11	3		.214	2022
Asheboro	24	27		.540	2019	Dixon	30	35		.538	2021	Highland Tech	13	8		.381	2022
Asheville Ashley	5 17	1 12	5 17	.167 .414	2022 2022	Draughn, Jimmy C. Dudlev	13 14	8 18		.381 .563	2022 2013	Highlands Hillside	20 3	6 4	20 3	.231 .571	2022 1991
Athens Drive	17	13			2022	Durham	2	2		.500	1985	Hiwassee Dam	16	9		.360	2019
Atkins	1	0	1	.000	2021	Durham Sch. Of Arts		15		.455	2020	Hobbton	11	2		.154	2016
Aurora	9	6	9	.400	1997	East Bladen	17	11	17	.393	2022	Hoggard	40	86	40	.683	2022
Avery County	26	13		.333	2022	East Burke	17	4		.190	2022	Hoke County	10	1	10	.091	2017
Aycock, C.B.	23	22	22		2022	East Carteret	23	11		.324	2022	Holly Springs	14	9		.409	2021
Ayden-Grifton	23	20		.465	2022	East Chapel Hill	21	32		.604	2022	Holmes, J.A.	12	9		.429	2022
Bandys Bartlatt Van aau	25	13	25		2022	East Columbus	22	5		.185	2022	Hopewell	14	10		.417	2017
Bartlett Yancey Bear Grass Charter	16 15	16 2	16	.500 .118	2022 2022	East Davidson East Duplin	24 29	10 35		.294 .547	2022 2022	Hough Hunt	13 23	31 17		.705 .425	2022 2022
Beddingfield	18	17	18		2022	East Forsyth	23	33 4		.148	2022	Hunter Huss	23 6	0	6	.000	2022
Berry Academy	9	0	9	.000	2020	East Gaston	23	3		.115	2022	Independence	6	0	6	.000	2013
Bertie	6	Ő	6	.000	2008	East Henderson	19	21		.553	2019	Jacksonville	21	8		.276	2022
Bessemer City	8	0	8	.000	2015	East Lincoln	20	14	20	.412	2022	Jamesville	14	4	14	.222	2009
Bethany	1	0	1	.000	1976	East Mecklenburg	8	7		.467	2022	Jay, Allen	1	1	1	.500	1977
Bishop McGuinness		22	15		2022	East Montgomery	21	3		.125	2013	Jefferson,Thomas	3	0	3	.000	2018
Bladenboro	7	1	7	.125	2000	East Rowan	20	8		.286	2022	Jones Senior	1	0	1	.000	2015
Blue Ridge	18	3 1	18	.143 .333	2021 1977	East Rutherford	19 34	5 58		.208 .630	2017 2022	Jordan, C.E.	33 5	52 0	27 5	.658 .000	2022 2012
Bowman Bradford Prep	2 3	1	2 3	.333 .250	2022	East Surry East Wake	54 20	50 7		.030	2022	Jordan-Matthews Kenan, James	5 15	3		.000	2012
Brevard	21	33	21		2022	East Wake Academy	9	, 12	8	.333	2013	Kestrel Heights	1	0	1	.000	2014
Britt, Jack	20	16	20		2021	East Wilkes	15	6	15	.286	2021	KIPP Pride	5	Ő	5	.000	2022
Broughton	28	32		.533	2021	Eastern Alamance	15	10		.400	2021	Kings Mountain	36	45		.570	2022
Brown, A.L.	5	6	5	.545	1986	Eastern Guilford	3	3	3	.500	2006	Kinston	2	0	2	.000	2012
Bunker Hill	10	8		.545	2019	E. NC Sch. f/t Deaf	3	1	3	.250	1989	Knightdale	6	0	6	.000	2018
Bunn	24	22		.478	2021	Eastern Randolph	19	7		.269	2022	Lake Norman	16	18		.500	2022
Burns	4	0	4	.000	2013	Eastern Wayne	7	5		.417	2016	Lake Norman Charter		19	11	.000	2022
Butler Byrd, Douglas	19 7	7 4	19 7	.269 .364	2022 1994	Edneyville Elkin	14 17	20 29		.625 .644	1992 2021	Lakewood Laney	25 31	29 22		.537 .415	2021 2022
Camden County	, 31	62		.667	2022	Enka	37			.617	2021	Langtree Charter	1			.000	2022
Cape Fear	14			.517	2022	Enloe	8	6		.429	2018	Ledford	42			.500	2022
Cape Hatteras	13	7		.350	2022	Eno River Academy	3	2		.400	2022	Lee County	22	18		.462	2022
Cardinal Gibbons	18	86		.925	2022	Erwin, Clyde	10	7	10	.412	2019	Leesville Road	13	17	13	.567	2022
Carolina Internation		0	1	.000	2021	Fairmont	20	11		.355	2021	Lejeune	12	6		.333	2014
Carrboro	15	35		.729	2022	Falls Lake Academy	7	23		.821	2022	Lexington	1	0		.000	2021
Carson, Jesse	13			.649	2022	Farmville Central	25	26		.510	2022	Lincoln Charter	12			.520	2022
Cary Cedar Ridge	17 17	12 46		.414 .714	2019 2022	Fike, Ralph L. First Flight	22 18	12 24		.400 .571	2022 2022	Lincolnton Louisburg	$\begin{array}{c} 10 \\ 41 \end{array}$	1 79		.091 .669	2017 2022
Central Academy	6	1		.143	2022	Foard, Fred T.	36	82		.726	2022	Lumberton	13	8		.381	2022
Central Cabarrus	21	15		.417	2010	Forbush	42	84		.683	2022	Madison	5	1		.167	2012
Central Davidson	19			.424	2021	Forest Hills	4	0		.000	2009	Maiden	26	27		.509	2022
Challenger	1	0	1	.000	2009	Forestview	14	5	14	.263	2022	Mallard Creek	11	11		.500	2022
Chapel Hill	36	81		.711	2022	Franklin	27	21		.438	2022	Manteo	29	34		.540	2022
Charlotte Catholic	34	62		.667	2022	Franklin Academy	7	7		.500	2022	Marvin Ridge	16			.700	2022
Chase	8	2	8	.200	2012	Franklinton	24	15		.385	2022	Mattamuskeet	5	1		.167	2016
Chatham Central	21 4	9 0		.300	2022	Freedom	15 19	18 13		.563	2011	McDowell McMichael	14	8 35		.364	2020 2022
Chatham Charter Cherokee	4 12	1		.000 .077	2022 2022	Fuquay-Varina Garinger	8	13 7		.406 .467	2022 2005	Middle Creek	29 8	35 7		.556 .467	2022
Cherryville	13	4		.235	2022	Garner	16	5		.238	2003	Midway	34	, 31		.477	2022
Chocowinity	7	3		.300	1996	Gates County	27	16		.372	2022	Millbrook	32	56		.675	2022
Christ the King	4	3	4	.429	2022	Glenn	18	2		.100	2021	Millennium Charter	2	0	2	.000	2022
Clayton	19	9	19	.321	2022	Goldsboro	8	3	8	.273	2021	Mitchell County	21	12	21	.364	2014
Cleveland	11	13		.542	2022	Graham	13	1		.071	2016	Montgomery Central		0		.000	2019
Clinton	15	8		.348	2022	Granville Central	8	4		.333	2018	Mooresville	26	38		.623	2018
Clover Garden	3	1		.250	2022	Gray Stone Day	17	9		.346	2022	Morehead	22	7		.241	2022
Columbia C.S. of Davidson	13	1 28		.071	2014 2022	Gray's Creek	18 20	14 46		.438 .742	2022	Mount Airy Mount Pleasant	22 24			.642	2022 2022
C.S. of Davidson Concord	11 11	28 4		.757 .267	2022	Green Hope Green Level	20 3	46 10		.742	2022 2022	Mount Tabor	24 14			.429 .600	2022
Conley, D. H.				.752	2020	Greene Central	6	0		.000	2022	Mountain Heritage	17			.320	2010
<i></i>		-				-				-						-	



# VOLLEYBALL ALL-TIME PLAYOFF RECORDS



Joundamia Island Lin P, 13         7         6.50         202         77         2022         77         2022         77         2022         77         2022         77         2022         77         2022         77         2022         77         2022         77         2022         77         2023 <th>School</th> <th>Арр</th> <th>W</th> <th>L</th> <th>%</th> <th>Last</th> <th>School</th> <th>Арр</th> <th>W</th> <th>L</th> <th>%</th> <th>Last</th> <th>School</th> <th>Арр</th> <th>W</th> <th>L</th> <th>%</th> <th>Last</th>	School	Арр	W	L	%	Last	School	Арр	W	L	%	Last	School	Арр	W	L	%	Last
Mysics Park         30         30         593         20.20         Providence         34         0         0.20         252         S. Pring Creek         7	Mountain Island Ch.	7	13	7	.650	2022	Porter Ridge	13	3	13	.188	2021	Southwest Onslow		30	22	.577	2022
Nakina         3         3         5.00         1991         Providence Groupe         13         11         3.45         2022         St. Puils         20         2         2.0         0.01         2022           Nartialab         Camping Acat.         1         2         5.0         2023         St. Stephens         23         12         2.0	Murphy	28	38	28	.576	2022		30	45	29	.608	2022	SW Randolph	33	51	31	.622	2022
March effert         6         0         6         0.00         2011         Primell's Methy         10         1         00         2015         Statement         20         10         20         20         200         2015         Stateserille         2011		30						34										
Nash Cardersh 2, 5         26         2022         Queer's Grant         1         0         1         0.00         2015         Starmeunt         30         60         62.6.90         2022           NCSMP-burhan         19         0         51.33         2022         Rulegh Linter         14         23.80         2015         Statewillic         17         91.7         346         2022           New Parm         16         13         23.82         Rulegh Linter         13         14         62.82         2013         Statewillic         31.8         32.																		
NCL Sachu-Draw       19       0       1       0.00       2022       Regadue       22       14       24 <th24< th="">       24       24       <th< td=""><td></td><td></td><td></td><td></td><td></td><td></td><td></td><td></td><td>-</td><td></td><td></td><td></td><td></td><td></td><td></td><td></td><td></td><td></td></th<></th24<>									-									
NCSK-Durbaim       19       20       19       513       508       2022       Reagen       19       19       19       19       10       2022       Number of the transmitter of tr							<b>U</b>											
News Bern         II         5         6.40         2022         Randfeman         19         19         19         49.66         2022         Sum Valley         22         15         22.405         2022         2022         New Harm         73         17         73         177         23         2022         Sum Valley         20         22         24 <th24< th=""> <th24< th=""></th24<></th24<>	1														-			
New Barn         16         13         15         46         2022         Ready fright of the series of the																		
New tainover         15         6         15         240         2022         Redsylle         5         3         5         75																		
Newton-Conurver         20         35         27         56         35         5.75         1966         Svaamsboro         36         73         20         20         20         10         10         17         200         2010         200         2010         200         2010         200         2010							6											
North Burnswick         9         3         9         2.50         2.016         Research Triangle         2         10         2.100         2.101         Synta-Webser         5         4         6         9.00         2000           North Burgin         1         10         1.40         222         Reynolds, R. L.         14         15         14         15         14         17         Tarboro         10         0         10         000         2022           North Burgin         12         11         3.40         222         Richlands         2         1         1.4         1.4         1.7         2.1         1.7         2.6         3.5         2.0         1.7         2.6         3.5         2.0         1.7         2.6         3.5         2.2         North Scape         2.4         1.2         2.6         2.0         2.2         1.7         2.6         3.5         2.0         2.0         2.0         2.7         1.7         2.6         3.5         2.0         2.0         2.0         2.0         2.0         2.0         2.0         2.0         2.0         2.0         2.0         2.0         2.0         2.0         2.0         2.0         2.0							1 0		-									
North Uping         14         2         1.6         1.5         3.4         2022         Richands         1.6         9         1.5         8.3         2022           North Uping         1         0         1         0.00         2021         Richands         16         9         16         30         0.33         2022         Thomasville         10         00         2021         Task, Heidi         12         12         12         2.0 <th2.0< th="">         2.0         <th2.0< th=""> <th2.0< <="" td=""><td></td><td></td><td></td><td></td><td></td><td></td><td><b>Research Triangle</b></td><td></td><td></td><td></td><td></td><td></td><td>Sylva-Webster</td><td></td><td></td><td></td><td></td><td>1987</td></th2.0<></th2.0<></th2.0<>							<b>Research Triangle</b>						Sylva-Webster					1987
North Burglin         15         8         15         34         2022         North Borsylin         6         33         2022           North Forsylin         12         11         0.00         2021         Rickmond Series         22         20         22         20         25         20         25         20         2022           North Forsylin         12         11         24         13         64         0.00         2021         Trianik         27         12         50         2022           North Edgecome         19         15         21         41         164         2022         Trianik         23         44         20         46         23         66         20         23         44         20         46         20	North Buncombe	17	10	17	.370	2021	Reynolds, A.C.	23	17	23	.425	2022	Tar Heel	8	8	8	.500	2000
NFC and frame         1         0         1         0.00         20/21         Rever Mil Academy         4         0         20/21         Trask, Fleidil         12         9         12         0.00         20/21           North Forsyth         12         1         12         478         2006         Riverside         13         42         44         14         24         44         142         24         44         142         44         142         44         142         44         142         44         142         44         142         44         142         44         142         46         22         66         2022         North Ison 22         2         2         26         27         20         7         2         22         20         7         24	North Davidson								15					10		10		
North Kögecom <sup>be</sup> 19         2         19         .09         20021         Träsk Jedgecom <sup>be</sup> 12         51         12         50         2022           North Köszku         12         11         12         12         12         71         26         2022         71         26         20         2022         71         72         25         22         2022         71         71         26         20	1																	
North Grosyth         11         11         12         14         15         211         12         13         21         215         Tritiny         27         16         39         2022           North Henderson         15         24         15         21         10         16.7         2022         Tirtion         23         14         23         24         662         2021           North Henderson         24         12         27         10         17         20         11         14         9         609         2022           North Isolan         24         24         467         2022         Robinsville         21         15         21         17         7         7         50         2022           North Machanburg         27         10																		
North Gasrón         15         4         15         41         2021         Trian         23         641         2022         Trian         23         641         2022         Trian         23         641         23         641         23         641         23         641         23         641         23         641         23         641         23         641         23         11         44         35         660         2022         North Inclusion         17         23         42         25         17         23         42         2022         Union         77         34         42         2022         North Inclusion         18         10         13         37         43         42         16         00         2010         Union         17         34         42         2022         North Inclusion         18         10         14         10         14         10         14         20         15         15         16         16         17         15         20         10         13         21         16         10         16         16         17         33         202         16         21         15         21         16													•					
North Hendersom         26         36         26         26         2022         Roanoke Kapids         10         2         10         7         2012         Ticklassian         24         32         26.662         2022           North Icolin         24         27         267         2022         Robinsville         2         15         21         17         23         17         23         17         24         22         2022           North Lancoln         18         10         18         57         222         Robinson, Jay M.         16         3         16         00         2019         Uwharric Charter         7         7         5.00         2022           North Moore         32         16         32         333         2022         Rockengham Control         9         10         0         2018         Varaare         10         1         1         1         5.00         2022           North Michen         4         0         4         000         2015         Rosken         2         3         43         20         2         2         2         36         2         36         2         36         3         300 <t< td=""><td></td><td></td><td></td><td></td><td></td><td></td><td></td><td></td><td></td><td></td><td></td><td></td><td>5</td><td></td><td></td><td></td><td></td><td></td></t<>													5					
North Inbredeil         29         58         27         62         2022         Robin Surfi Johnson         21         14         2022         Union         17         26         17         23         42         21         17         23         42         21         17         23         42         21         17         23         42         20         17         23         42         20         17         23         42         20         17         23         42         21         21         23         2022           North Macchenburg         7         10         35         33         2018         Rocky Mount         20         16         2002         Valce Courty         1         1         0         2.000         175         0         2.200         175         18         3022         North Name         1         0         1.000         2.016         2002         Valce Courty         1         1         1         0         1.000         2.016         2022         Valce Courty         1         0         1.000         2.016         2.022         Valce Courty         1         1         1.00         2.000         1.00         2.010         1.000																		
North Lonol         24         24         267         2022         Robbinsville         21         15         21         47         2022         Union Academy         11         14         9         609         2022           North Lincoln         18         10         18         357         2022         Robcingan Court         16         3         16         00         2019         Union Academy         1         1         1         0         2         0.00         1975           North Moore         32         16         32         333         2022         Rockinghan Court         1         0         1         0.00         1000         2016         Vance Charter         5         7         5         583         2022         Vanger Academy         8         8         2022         Vanger Academy         8         8         2022         Vanger Academy         8         8         2022         North Status         1         1         1         1         1         20         45         28         42         20         45         45         20         45         45         20         45         45         20         45         40         0         100							1											
North Lenoir         24         21         24         24         22         Roberson, T.C.         23         14         22         651         2022         Wath Charlow         23         17         23         425         2022           North Mecklenburg         27         20         27.426         2021         Rockingham County         19         7         19.269         2022         Vance Count         1         0         1.000         2016         Vance Charter         5         7         5         583         2022           North Norka         8         8         8.000         2021         Rockingham County         12         1         2.4         2.9         2.0         2.0         Vance County         1         1         5.8         2.0																		
North Lincoln         18         10         18         27         262         RokingsanCounty         16         3         16.000         2019         Unwhrrie Charter         7         7         7         0         200         200         2019         Vaiden-Whitely         1         1         1         0         200         20         00         1975           North More         32         16         32         333         2022         Rockey Mount         20         1         0.00         2015         Rose         2         16         2022         Vaiden-Whitely         1         0         1         0.00         2015         Rose         22         2         Vaideel/Grander         9         8         529         2022         Norkare Charley         16         3         16         3         10         23         102         202         Norkare Charley         3         10         23         102         202         Vaideel/Mairey         1         1         3         3         30         3         200         22         2         2         2         2         2         2         2         2         2         2         2         2         10	,																	
North Mecklenburg         27         20         27         26         27         20         27         26         27         27         24         20         2016         2022         Varder, Muth         1         1         0         0         100         2016         Varder, Charter         5         7         5         583         2022           North Stanly         1         0         1         000         2016         Vance, Charter         5         7         5         5.83         2022           North Stanly         1         1         1         0         1         000         2016         Varace, Charter         5         7         5         28         2022         Wackerost         8         9         8         5.29         2022           North Surty         0         3         000         2022         Rostroncommunity         1         2							-											
North Pirt         24         12         24         333         2018         Rolesville         1         0         1         0.00         2016         Vance Charter         5         7         5         583         2022           North Stanly         1         6         14         300         2021         Rosewood         24         15         24         385         2022         Wackeroll         1         0         1         0.00         2006           North Stanly         16         6         16         300         2022         Rostoro Community         12         21         202         Vacke Forest(-Roles)         23         16         23         400         2022           Northampton Co-Vest3         0         3         000         2011         Sanford, Terry         30         18         30         375         2022         Waren County         1         1         10         00         210         10         07         2022         Vacenty         Varen County         1         1         10         202         Vacenty         Vacenty         10         1         10         202         Vacenty         Vacenty         Vacenty         Vacenty         10	North Mecklenburg	27	20					19	7	19	.269		Vaiden-Whitley	1	0			
North Rowan         8         0         8         0.00         2015         Rose         32         58         29         Vanc, Zehulon         7         2         7         2222         2002           North Stokes         12         18         10.643         2012         Rosman         29         54         28.567         2022         Waddell         1         0         1.000         2006           North Milkes         10         5         10.333         2022         Rosboro Community         12         3         12.200         2022         Wakefield         18         20         16         23.100         2022           Northampton Co-West 7         0         3         0.00         2012         Sanderson, Jesse 0.         2         2         2.6         450         2012         Wareroon         10         1         0         1.000         2018           Northeast Guilford         6         16         2.73         2222         Seventy-First         9         4         3.03         201         Wastage         1         1         1         1         1         1         1         1         1         1         1         1         1         2022	North Moore	32	16	32	.333	2022	Rocky Mount	20	4	20	.167	2022	Vance County	1	1	1		2018
North Stanly         14         6         14.300         2022         Rosewood         24         15         24.365         2022         Vorgater Academy         8         9         8.529         2022           North Stury         30         58         29.667         2022         RosCentral         28         15         28.369         2021         Wake Forest, Foles, 2.3         16         2.3.410         2021           North Mithe         10         0         4.000         2018         Salisbury         12         2         12.4200         2022         Wake Forest, Foles, 3.3         10.00         2022           Northampton Co-West 3         0         3         0.00         2011         Sanford, Terry         30         18         30.375         2022         Washington         1         1         1.00         2018           Northera Mulford         6         16         12.72         22         Schwington         1         1         1.308         2019         Washington         1         1.400         2022           Northera Mulford         4         9         14.391         2022         Smith, En         17         1         10.302         2014         41.520         2022	North Pitt	24	12	24			Rolesville									5		
North Stokes         12         18         10         643         2019         Rosman         29         54         28         559         20         67         2006           North Wilkes         10         5         10         333         2022         Rosboro Community         12         28         12         20         2022         Wakefield         18         22         18         550         2022         Wakefield         18         23         12         20         2022         Wakefield         18         10         10         0         1000         2012           Northampton Co-West 7         0         3         000         2022         Northast 6uilford         6         3         6         330         2008         Scottand         20         17         20         455         2022         Washington         10         1         10         10         10         10         10         10         10         10         10         10         10         10         10         10         10         10         21         10         10         21         10         10         21         10         10         21         10         10																		
North Surry         30         58         29         667         2022         R-S Central         28         15         28         240         2021         Wake Forest[-Roles]         23         16         23         10         2021           Northampton         4         0         4         000         2011         Sankoro Community         12         212         212         2022         Wake Forest[-Roles]         13         10         13         2000         2022           Northampton Co-Best3         0         7         000         2011         Sankord, Terry         30         13         30         375         2022         Waren County         1         0         16         66         2022           Northeasterin         18         29         18         3008         Scotnad         2021         Washington         10         1         10         16         2022         Washington         10         1         10         16         2022         Washington         10         1         10         10         2022         Washington         10         21         7.64         2022         Washington         20         10         20         2022         Washington															-			
North Wilkes         10         5         10         3.33         2022         Roxboro Community         12         28         12         214         2022         Walkertown         3         0.0         2022           Northampton Co-Esas 7         0         3         0.00         2011         Sanderson, Jesse 0.         26         22         26         458         2022         Walkertown         3         0.00         2022           Northampton Co-Esas 7         0         7         0.00         2011         Sanderson, Jesse 0.         26         22         6         458         2022         Washington         10         2         10         1.67         2022           Northern Burhan         16         16         127         2022         Stellth, Ben L         1         1         1.083         2021         Washington County         1         2         10         .66         2022           Northern Manh         2         9         2.3         281         2016         Sinith ELS         17         17         17.056         2020         Weidon         9         9         .000         2022           Northerst Ashe         5         3.53         3.51         2.022 <td></td>																		
Northampton         4         0         2110         Salisbury         12         3         12         200         Walkertown         3         0         3         000         2022           Northampton Co-West 3         0         3         0.00         2011         Sanford, Terry         30         18         30         375         2022         Warren County         1         2         10         167         2022           Northeasterin         18         20         17         20         459         2022         Washington         10         1         0         6         33         0.00         2022           Northeasterin         18         41         301         2022         Sontha         1         1         10         83         0         3         0.00         2022           Northeam Name         15         4         15         2016         Smithifield-Selma         6         2         6         250         2019         Wedbin         1         1         9         0.00         2022           Northeam Name         15         3         5.375         1997         South framswick         21         17         1         47																		
Northampton Co-West 3         0         2010         Sunderson, Jesse 0.         26         22         26         458         2019         Wallace-Rose Hill         12         8         12         40         2022           Northampton Co-East 7         0         7         0.00         2011         Sanford, Terry         30         18         0.375         2022         Warren County         1         0         1         0.00         2010           Northeast Cullford         6         3         6         333         2008         Scotland         1         1         1         1.00         2022         Washington         11         2         10         1         0.00         2012           Northern Kash         3         9         2.3         2.21         2011         Smith, EL         1         1         1         3         2.03         Weddington         1         9         0.00         2.022           Northern Kash         5         3         5         3.73         1         1         1         1         1         3.02         2.00         1         9         0.00         2.022           Northwast Cabarrus         9         1         9																		
Northampton Co-East 7         0         7         0.00         2011         Sanford, Terry         30         18         30         32         2022         Warence County         3         0         3         0.00         2022           Northeastern         18         29         18         617         2017         Seconth         1         1         1         0         2022         Washington County         1         0         1         0.00         2022           Northern Guilford         14         9         14         39         2022         Sweethy-First         9         4         9         308         2021         Watauga         0         0         0.00         2022           Northern Mark         23         9         23         281         2016         Smithyle         1         1         1.0         3         250         2010         West Barnswick         1         9         0.00         2012           Northwest Galarus         5         3         5.3         35         197         South Barnswick         21         17         21         47         2022         West Carleer         28         29         200         2000         200	1			-			5											
Northeast Guilford         6         3         6         333         2008         Scotland         20         17         20         222         Washington         10         2         10         16         7         2022           Northeartor         18         6         16         273         2022         Seventy-First         9         4         9         308         2021         Washington County         1         0         1         0         1         0         1         0         1         0         1         0         1         0         1         0         1         0         1 <td>1</td> <td></td>	1																	
Northeasterm         18         29         18         A17         2017         Seaforth         1         1         1         1         1         0         2022         Washington County         1         0         1         000         2018           Northern Guilford         14         9         14         301         2022         Shelby         11         1         1         0.03         2019         Wetag         40         7         24         2         1.53         2022           Northern Nash         23         .281         2016         Smith, E.E.         17         1         17         0.65         2010         Wetdington         91         9         00         2022           Northwidt (alay)         9         2         9         1.82         2016         Smoky Mountal         21         7         1.60         2022         West Caldwell         9         0         9         000         2022           Northwest Guilford         33         53         33         616         2022         South Calumbus         21         62         1.4         22         2022         West Caldwell         9         0.3         1.0.231         2009							. 5											
Northern Guilford       14       91       14       391       2022       Shelby       11       1       1       11       11       11       11       11       11       11       11       11       11       11       11       11       11       11       13       203       12       22       15       33       2022         Northern Vance       15       4       15       211       2017       Smith, EL       17       1       17       056       2019       Weldan       9       0       9       000       2022         Northwest Guilford       3       5       375       1997       South Brunswick       21       17       14       47       2022       West Guilwolf       18       8       3.83       2015         Northwest Guilford       33       53       3.616       2022       South Central       19       28       19       333       2022       West Caldwolf       18       8       3.85       2022         Northwest Guilford       38       4.7       2.00       2021       South Cantral       19       28       1.43       2022       West Carlotte       18       1.12.25       2024       West Carlott		18		18	.617	2017	Seaforth	1	1	1	.500	2022			0	1	.000	2018
Northern Nash         23         94         23         281         2016         Smith, E.E.         17         1         17         0.50         2019         Weldington         21         24         21         2333         2022           Northside (Pinetown)         17         9         17         182         2022         Smithfield-Selma         6         2         6         2010         West Bladen         9         1         9         000         2022           Northside (Pinetown)         17         9         1.7         1.82         2010         West Bladen         9         1         9         .000         2016           Northwest Cabarus         9         1         9         1.00         2014         South Caldwell         10         2         1         7.20         West Carbert         18         8         18         3.08         2012           Northwest Cabarus         3         1         9         0.00         2021         South Carberk         10         1         16         1         333         2022         West Carber         18         3         1         2.1         2.2         2.2         2.2         West Carber         10         1	Northern Durham	16	6				Seventy-First	9	4	9	.308	2021	Watauga	40		40	.636	
Northern Vance         15         4         15         211         2017         Smith, E.E.         17         1         1         0.05         2010         West Bladen         9         0         9         0.00         2022           Northside (Pinetown) 17         9         1         9         1.82         2016         Smoky Mountain         21         27         18         6.00         2022         West Brunswick         18         8         18         30.8         2015           Northwest Cabarrus         9         1         9         1.00         2014         South Caldwell         19         28         1.447         2022         West Carteret         28         22         2022           Northwest Guilford         33         53         3.616         2022         South Central         19         28         1.433         2022         West Carteret         28         10         31         203         10.23         31         1.0         231         2022           Oracoke         2         0         2.00         2001         South faranvile         22         28         2.03         2022         West Forsyth         30         35         3.0         32         3							5											
Northside (Pinetom) 17         9         17         182         2022         Smithfield-Selma         6         2         6         250         2110         West Bladen         9         1         9         000         2016           Northwest Ashe         5         3         5.375         197         South Brunswick         117         21         447         2022         West Galwell         9         0         9         .000         2007           Northwest Gubinord         3         53         351         3516         2022         South Calubeull         10         2         10         .167         2018         West Carletore         18         8         18         .000         2021           Northwest Gubinord         3         53         31.616         2022         South Carubeul         10         0         0.000         2020         West Carubeull         11         2.1         1.2         2.1         .2022         West Calubeull         11         1.5         3         1.631         2.022           Okarove         4         1         7.00         2022         South Granville         22         2         .2022         West Moubuols         31         53         31<																		
Northside (Jax)         9         2         9         1.82         2016         Smoky Mountain         21         27         18         6.00         2022         West Brunswick         18         8         18         308         2015           Northwest Cabarrus         1         1         0         1         447         2022         West Caldwell         9         0         9         000         2007           Northwest Cabarrus         3         53         33         616         2022         South Central         19         28         2022         West Carteret         28         31         28         2022           Northwood         8         7         8         467         2021         South Centek         10         0         10.00         2020         West Carteret         14         2         14         .125         2022           Oracoke         2         0         2.000         2021         South Carteret         16         2         7         .302         West Forsych         30         .35         .36         .38         2022           Orange         18         6         18         .26         18.778         2022         South Ionston<							,									-		
Northwest Ashe         5         3         5         3         5         375         1997         South Funswick         21         1         2         1         4         2022         West Caldwell         9         0         9         000         2007           Northwest Guilford         3         3         3         10         2014         South Caldwell         10         2         10         1.67         2018         West Caldwell         28         3         22         2022         West Charlotte         28         3         10         2.31         2002           Northwood         8         7         8         .467         2021         South Columbus         21         6         21         .432         2022         West Caldwell         10         3         10         .231         2022           Ocracoke         2         0         2         0.00         2021         South Granville         22         8         2.022         West Forsyth         30         35         35         .5741         2022           Orange         18         6         18         .250         2.022         South Lenoir         29         2.6         2.00         2.02																		
Northwest Cabarrus         9         1         9         100         2014         South Caldwell         10         2         10         167         2018         West Carteret         28         31         28         525         2022           Northwest Guilford         33         53         3.616         2022         South Central         19         28         19         333         2022         West Charlotte         18         24         16         .000         2022           Oka Grove         4         1         4         .000         2021         South Creek         10         10         .000         2022         West Caburnus         31         53         31         .631         2022           Oracoke         2         0         2         .00         2021         South Granville         22         .88         2022         West Graven         .4         .0 <td>0,</td> <td></td> <td></td> <td>-</td> <td></td>	0,			-														
Northwest Guilford         33         53         33         6.16         2022         South Central         19         28         19         .333         2022         West Charlotte         18         24         16         .000         2021           Northwood         8         7         8         .467         2021         South Columbus         11         6         21         .422         202         West Columbus         10         3         10         .231         2002           Ocracoke         2         0         2         .000         2021         South Graville         22         9         .182         2022         West Graven         14         .12         .2022           Orange         18         26         18         .778         2022         South Graville         .26         26         26         .26         .202         West Henderson         .4         .4         .16         .03         .03         .30         .53         .2022           Overhills         8         2         8         .200         2016         South Lenoir         .29         .27         .308         .2022         West Menderson         .1         .16         .10         .0																		
Northwood         8         7         8         .467         2021         South Columbus         21         16         21         .432         2022         West Columbus         10         3         10         .231         2009           Oak Grove         4         1         4         .000         2021         South Davidson         9         2         9         182         2022         West Carwen         14         2         14         .12         2022           Olympic         19         0         19         .000         2021         South Gravel         22         38         22         633         2022         West Forsyth         30         35         30         .538         2022           Overhils         8         2         8         2.00         2016         South Jenoir         27         27         .308         2022         West Johnston         14         3         14         .16         .059         2021           Oxford Preparatory         6         4         6         .400         2022         South Mecklenburg         16         15         .00         2022         West Johnston         15         15         .500         2022         <																		
Oak Grove       4       1       4       .200       2022       South Creek       10       0       10.000       2020       West Graven       14       2       14       .125       2022         Ocracoke       2       0       1       000       2021       South Graville       22       3       2022       West Forsych       30       35       30       .538       2022         Orange       18       26       18       .778       2022       South Iredell       26       26       26       .500       2022       West Forsych       30       52       30       .634       2022         Overhills       8       2       8       .200       2016       South Johnston       27       12       27       .308       2022       West Idenderson       14       3       14       .16       .059       2021         Oxford Preparatory       6       4       6       .400       2022       South Acklenburg       26       14       26       .500       2022       West Johnston       14       14       .76       .2012         Palisades       1       0       1       .000       2022       South Rowan       12 <t< td=""><td></td><td></td><td></td><td></td><td></td><td></td><td></td><td></td><td></td><td></td><td></td><td></td><td></td><td></td><td></td><td></td><td></td><td></td></t<>																		
Ocracoke       2       0       2       0.0       2021       South Davidson       9       2       9       1.82       2022       West Davidson       31       53       31       631       2022         Olympic       19       0.0       2021       South Granville       22       28       22       633       2022       West Henderson       39       100       35       741       2022         Overhills       8       2       8       2020       South Johnston       27       12       27       308       2022       West Henderson       39       100       35       741       2022         Overhills       8       2       8       2002       South Lenoir       29       25       29       463       2022       West Inceln       16       1       16       0.5       2021         Oxford Preparatory       6       4       6       400       2022       South Robeson       7       3       7       300       2018       West Montgomery       24       21       24       467       2018         Parkland       10       10       500       2022       South Robeson       7       3       7       300																		
Orange       18       26       18       .778       2022       South Iredell       26       26       26       .500       2022       West Henderson       39       100       35       .741       2022         Overhills       8       2       8       .200       2016       South Johnston       27       12       27       .308       2022       West Iredell       30       52       30       .634       2022         Owen, Charles D.       18       6       18       .250       2022       South Lenoir       29       25       29       .463       2022       West Johnston       14       3       14       .176       2022         Oxford Preparatory       6       4       6       .000       2022       South Robeson       7       3       7       .000       2022       West Montgomery       24       21       24       .467       2018         Parker       10       10       0.0       5002       South Robeson       7       3       7       .000       2022       West Montgomery       24       21       24       .467       2018         Parkland       10       10       500       2022       South Stokes </td <td>Ocracoke</td> <td>2</td> <td>0</td> <td>2</td> <td></td> <td>2021</td> <td>South Davidson</td> <td>9</td> <td>2</td> <td>9</td> <td>.182</td> <td>2022</td> <td>West Davidson</td> <td>31</td> <td>53</td> <td></td> <td></td> <td>2022</td>	Ocracoke	2	0	2		2021	South Davidson	9	2	9	.182	2022	West Davidson	31	53			2022
Overhills       8       2       8       .200       2016       South Johnston       27       12       27       .308       2022       West Iredell       30       52       30       .634       2022         Owen, Charles D.       18       6       18       .250       2022       South Lenoir       29       25       29       .463       2022       West Johnston       14       3       14       .176       2022         Oxford Preparatory       6       4       6       .400       2022       South Mecklenburg       26       14       26       .500       2022       West Mecklenburg       7       0       7       .000       2009         Page       29       17       29       .370       2019       South Robeson       7       .3       7       .000       2022       West Montgomery       24       21       24       .467       2018         Pantlico       27       26       27       .491       2022       South Robeson       7       .1       17       .393       2022       West Montgomery       24       21       .24       .467       2018         Parkland       10       11       10       .500	5 1																	
Owen, Charles D.       18       6       18       .250       2022       South Lenoir       29       25       29       .463       2022       West Johnston       14       3       14       .176       2022         Oxford Preparatory       6       4       6       .400       2022       South Mecklenburg       26       14       26       .350       2022       West Montgomery       16       1       16       .059       2021         Page       29       17       29       .370       2019       South Robeson       7       3       7       .000       2022       West Montgomery       24       21       24       .467       2018         Parther Creek       10       10       10       .500       2022       South Staly       17       11       17       .393       2022       West Montgomery       24       21       24       .467       2022         Parther Creek       10       10       10       .500       2022       South Staly       17       11       17       .393       2022       West Staly       15       15       15       .500       2022         Parkland       12       0       12       0																		
Oxford Preparatory       6       4       6       .400       2022       South Mecklenburg       26       14       26       .350       2022       West Lincoln       16       1       16       .059       2021         Palisades       1       0       1       .000       2022       South Point       15       0       15       .000       2022       West Mecklenburg       7       0       7       .000       2009         Page       29       17       29       .370       2019       South Robeson       7       3       7       .300       2018       West Montgomery       24       21       24       .467       2022         Panther Creek       10       10       10       .500       2022       South Stanly       17       11       17       .393       2022       West Stanly       15       15       .500       2022         Parkwood       12       0       12       .000       2022       South Stokes       17       11       17       .393       2022       West Montgomery       14       .333       2022         Parkwood       12       0       12       .000       2022       Southeast Guilford       10																		
Palisades101.0002022South Point15015.0002022West Mecklenburg707.0002009Page291729.3702019South Robeson737.3002018West Montgomery242124.4672018Pamlico272627.4912022South Robeson737.3002018West Montgomery242124.4672018Pamher Creek101010.5002022South Stanly171117.3932022West Rowan131515.5002022Parkland101110.5002022South Stanly171117.3932022West Stanly151515.5012022Parkwood12012.0002022South View271527.3572021West Wilkes151715.5312021Pasquotank727.2222013Southeast Guilford10410.2862019Western Alamance211221.3642022Patton11811.4212022Southeast Raleigh11411.2672014Western Harnett626.26.202Perder366934.6702022<																		
Page       29       17       29       370       2019       South Robeson       7       3       7       .300       2018       West Montgomery       24       21       24       .467       2018         Pamlico       27       26       27       .491       2022       South Rowan       12       8       12       .400       2022       West Rowan       13       15       13       .536       2022         Panther Creek       10       10       .500       2022       South Stokes       17       11       17       .393       2022       West Stokes       14       7       14       .333       2022         Parkland       10       11       10       .524       2009       South Stokes       17       11       17       .393       2022       West Stokes       14       7       14       .333       2021         Parkwood       12       0       12       .000       2022       Southeast Guilford       10       4       10       .286       2019       West Wilkes       15       17       15       .531       2021         Patton       11       8       11       .421       2022       Southeast Raleigh<							0											
Pamlico272627.4912022South Rowan12812.4002022West Rowan131513.5362022Panther Creek1010105002022South Stanly171117.3932022West Stanly151515.5002022Parkland101110.5242009South Stokes171117.3932022West Stanly1515.5002022Parkwood12012.0002022South Stokes171117.3932022West Wilkes151715.5312021Pasquotank727.2222013Southeast Guilford10410.2862019Western Alamance211221.3642022Patton11811.4212022Southeast Raleigh11411.2672014Western Alamance211221.3642022Pender366934.6702022Southeast Raleigh11411.2672014Westorn Harnett626.2502017Perquimans335933.6602022Southern Alamance393539.4732022Westover121.6671985Person244522.6722022<																		
Panther Creek       10       10       500       2022       South Stanly       17       11       17       393       2022       West Stanly       15       15       15       15       500       2022         Parkland       10       11       10       524       2009       South Stokes       17       11       17       393       2022       West Stanly       14       7       14       333       2022         Parkland       10       12       0       12       000       2022       South Stokes       17       11       17       393       2022       West Stanly       15       15       15       15       500       2022         Parkwood       12       0       12       000       2022       Southeast Guilford       10       4       10       286       2019       Western Alamance       21       12       21       364       2022         Patton       11       8       11       421       2022       Southeast Raleigh       11       4       11       267       2014       Western Harnett       6       2       6       250       2017         Perguimans       35       59       33																		
Parkland101110.5242009South Stokes171117.3932022West Stokes14714.3332022Parkwood12012.0002022South View271527.3572021West Wilkes151715.5312021Pasquotank727.2222013Southeast Guilford10410.2862019Western Alamance211221.3642022Patton11811.4212022Southeast Halifax919.1002022Western Alamance211221.3642022Pender366934.6702022Southeast Raleigh11411.2672014Western Harnett626.2502017Perquimans335933.6602022Southern Alamance393539.4732022Westover121.6671985Person244522.6722022Southern Durham11411.2672002Wheatmore143414.7082022Piedmont Community 333.5002022Southern Guilford303830.5592014White Oak13313.1882012Piedmont Community 333.5002022																		
Parkwood       12       0       12       .00       2022       South View       27       15       27       .357       2021       West Wilkes       15       17       15       .531       2021         Pasquotank       7       2       7       .222       2013       Southeast Guilford       10       4       10       .286       2019       Western Alamance       21       12       21       .364       2022         Patton       11       8       11       .421       2022       Southeast Halifax       9       1       9       .100       2022       Western Alamance       21       12       21       .364       2022         Pender       36       69       34       .670       2022       Southeast Raleigh       11       4       11       .267       2014       Western Harnett       6       2       6       .250       2017         Perquimans       33       59       33       .660       2022       Southern Alamance       39       .35       .9       .473       2022       Westorer       1       .2       1       .667       .1985         Person       24       45       22       .672       202								17										
Patton       11       8       11       421       2022       Southeast Halifax       9       1       9       100       2022       Western Guilford       31       26       31       456       2022         Pender       36       69       34       .670       2022       Southeast Raleigh       11       4       11       .267       2014       Western Harnett       6       2       6       .250       2017         Perquimans       33       59       33       .660       2022       Southern Alamance       39       35       39       .473       2022       Westorn Harnett       6       2       6       .250       2017         Perguimans       33       59       33       .660       2022       Southern Durham       11       4       11       .267       2002       Westorn       14       34       14       .708       2022       Piedmont       8       4       8       .333       2019       Southern Guilford       30       38       30       .559       2014       White Oak       13       3       13       .188       2012         Piedmont Community 3       3       3       .500       2022       Southern Nash	Parkwood	12	0	12	.000	2022	South View	27		27	.357	2021	West Wilkes		17			2021
Pender       36       69       34       .670       2022       Southeast Raleigh       11       4       11       .267       2014       Western Harnett       6       2       6       .250       2017         Perquimans       33       59       33       .660       2022       Southern Alamance       39       35       39       .473       2022       Westorn       1       2       1       .667       1985         Person       24       45       22       .672       2022       Southern Durham       11       4       11       .267       2002       Westorn       14       34       14       .708       2022         Piedmont       8       4       8       .333       2019       Southern Guilford       30       38       30       .559       2014       White Oak       13       3       13       .188       2012         Piedmont Community 3       3       3       .500       2022       Southern Lee       6       0       6       .000       2021       Whiteville       32       23       32       .418       2022         Piedmont Community 3       3       3       .502       Southern Nash       11	Pasquotank		2					10			.286							
Perquimans       33       59       33       .660       2022       Southern Alamance       39       35       39       .473       2022       Westover       1       2       1       .667       1985         Person       24       45       22       .672       2022       Southern Durham       11       4       11       .267       2002       Wheatmore       14       34       14       .708       2022         Piedmont       8       4       8       .333       2019       Southern Guilford       30       38       30       .559       2014       White Oak       13       3       13       .188       2012         Piedmont Community 3       3       3       .500       2022       Southern Lee       6       0       6       .000       2021       Whiteville       32       23       32       .418       2022         Pine Forest       16       6       16       .273       2022       Southern Nash       11       1       .1083       2022       Wilkes Central       8       1       7       .125       2019         Pine Lake Preparatory 7       4       7       .364       2022       Southern Wayne       6																		
Person       24       45       22       .672       2022       Southern Durham       11       4       11       .267       2002       Wheatmore       14       34       14       .708       2022         Piedmont       8       4       8       .333       2019       Southern Guilford       30       38       30       .559       2014       White Oak       13       3       13       .188       2012         Piedmont Community 3       3       3       .500       2022       Southern Lee       6       0       6       .000       2021       White Oak       13       3       13       .188       2012         Piedmont Community 3       3       3       .500       2022       Southern Lee       6       0       6       .000       2021       Whiteville       32       23       32       .418       2022         Pine Forest       16       6       16       .273       2022       Southern Nash       11       1       .11       .083       2022       Wilkes Central       8       1       7       .125       2019         Pinecrest       35       49       35       .583       2022       Southern Wayne																		
Piedmont       8       4       8       .333       2019       Southern Guilford       30       38       30       .559       2014       White Oak       13       3       13       .188       2012         Piedmont Community 3       3       3       .500       2022       Southern Lee       6       0       6       .000       2021       White Oak       13       3       13       .188       2012         Piedmont Community 3       3       3       .500       2022       Southern Lee       6       0       6       .000       2021       Whiteville       32       23       32       .418       2022         Pine Forest       16       6       16       .273       2022       Southern Nash       11       1       .1083       2022       Wilkes Central       8       1       7       .125       2019         Pine Lake Preparatory 7       4       7       .364       2022       Southern Wayne       6       0       6       .000       2022       Williams, Walter       16       8       16       .333       2022         Pisgah       21       24       21       .533       2022       Southside       8       2	1																	
Piedmont Community 3       3       3       .500       2022       Southern Lee       6       0       6       .000       2021       Whiteville       32       23       32       .418       2022         Pine Forest       16       6       16       .273       2022       Southern Nash       11       1       11       .083       2022       Wilkes Central       8       1       7       .125       2019         Pine Lake Preparatory 7       4       7       .364       2022       Southern Vance       19       29       18       .617       2014       Williams Township       4       0       4       .000       1989         Pinecrest       35       49       35       .583       2022       Southern Wayne       6       0       6       .000       2022       Williams, Walter       16       8       16       .333       2022         Pisgah       21       24       21       .533       2022       Southside       8       2       8       .200       2016       Williamston       11       14       11       .560       2009         Plymouth       6       3       6       .333       2016       SW Edgecombe </td <td></td>																		
Pine Forest16616.2732022Southern Nash11111.0832022Wilkes Central817.1252019Pine Lake Preparatory 747.3642022Southern Vance192918.6172014Williams Township404.0001989Pinecrest354935.5832022Southern Wayne606.0002022Williams, Walter16816.3332022Pisgah212421.5332022Southside828.2002016Williamston111411.5602009Plymouth636.3332016SW Edgecombe231723.4252021Wilson Prep101.0002022																		
Pine Lake Preparatory 747.3642022Southern Vance192918.6172014Williams Township404.0001989Pinecrest354935.5832022Southern Wayne606.0002022Williams, Walter16816.3332022Pisgah212421.5332022Southside828.2002016Williamston111411.5602009Plymouth636.3332016SW Edgecombe231723.4252021Wilson Prep101.0002022																		
Pinecrest       35       49       35       .583       2022       Southern Wayne       6       0       6       .000       2022       Williams, Walter       16       8       16       .333       2022         Pisgah       21       24       21       .533       2022       Southside       8       2       8       .200       2016       Williamston       11       14       11       .560       2009         Plymouth       6       3       6       .333       2016       SW Edgecombe       23       17       23       .425       2021       Wilson Prep       1       0       1       .000       2022																		
Pisgah         21         24         21         533         2022         Southside         8         2         8         200         2016         Williamston         11         14         11         560         2009         Plymouth         6         3         6         .333         2016         SW Edgecombe         23         17         23         .425         2021         Wilson Prep         1         0         1         .000         2022	1																	
Plymouth 6 3 6 .333 2016 SW Edgecombe 23 17 23 .425 2021 Wilson Prep 1 0 1 .000 2022																		
Polk County         24         36         24         .600         2022         Southwest Guilford         29         39         27         .591         2022         Woods Charter         2         4         2         .667         2022	Plymouth			6	.333											1	.000	2022
	Polk County	24	36	24	.600	2022	Southwest Guilford	29	39	27	.591	2022	Woods Charter	2	4	2	.667	2022



# VOLLEYBALL CHAMPIONSHIP APPEARANCES



Through 2022 Championships												
School	Арр	W	L	%	Last	School	Арр	W	L	%	Last	
Alleghany	1	1	0	1.000	2015	Mountain Island Charter	1	0	1	0.000	2020	
Apex	1	1	0	1.000	2010	Murphy	1	0	1	0.000	1990	
Ardrey Kell	4	1	3	0.250	2021	Myers Park	1	0	1	0.000	2007	
Asheboro	4	1	3	0.250	2015	Neuse Charter	1	0	1	0.000	2021	
Ayden-Grifton	1	0	1	0.000	2019	Newton-Conover	1	1	0	1.000	2011	
Beddingfield	1	0	1	0.000	1996	NC School of Science & Math	1	0	1	0.000	2011	
Bunn	1	0	1	0.000	1998	Northeastern	2	0	2	0.000	2011	
Camden County	2	0	2	0.000	2022	North Iredell	6	3	3	0.500	2022	
Cardinal Gibbons	12	11	1	0.917	2020	North Stokes	1	1	0	1.000	2011	
Carrboro	2	2	0	1.000	2017	North Surry	3	2	1	0.667	2012	
Carson, Jesse	2	0	2	0.000	2013	Northwest Guilford	1	0	1	0.000	2015	
Cedar Ridge	3	1	2	0.333	2021	Orange	1	0	1	0.000	2004	
Chapel Hill	6	3	3	0.500	2019	Panther Creek	1	0	1	0.000	2018	
Charlotte Catholic	4	3	1	0.750	2001	Parkland	1	0	1	0.000	1982	
Community School of Davids	on 2	2	0	1.000	2017	Pender	6	2	4	0.333	2010	
Conley, D.H.	10	3	7	0.300	2020	Perquimans	3	1	2	0.333	2022	
Cox Mill	2	1	1	0.500	2020	Person	3	2	1	0.667	2007	
Crest	1	0	1	0.000	1993	Pinecrest	2	1	1	0.500	1988	
Currituck	1	1	0	1.000	2018	Polk County	1	0	1	0.000	2018	
Dixon	1	1	0	1.000	1990	Princeton	3	1	2	0.333	2020	
Dudley	2	1	1	0.500	1979	Providence	8	5	3	0.625	2014	
Durham School of the Arts	1	1	0	1.000	2001	Raleigh Charter	2	0	2	0.000	2013	
East Chapel Hill	5	0	5	0.000	2002	Reagan	1	0	1	0.000	2016	
East Henderson	2	2	0	1.000	2000	Reynolds, R.J.	1	1	0	1.000	1994	
East Surry	2	0	2	0.000	2019	Riverside-Durham	3	2	1	0.667	2001	
East Wake Academy	1	1	0	1.000	2020	Roberson, T.C.	3	1	2	0.333	1981	
Edneyville	3	2	1	0.667	1988	Rose, J.H.	5	3	2	0.600	2022	
Elkin	4	1	3	0.250	1996	Rosman	3	1	2	0.333	2010	
Enka	4	1	3	0.250	1987	Roxbobo Community	1	0	1	0.000	2017	
Falls Lake Academy	2	2	0	1.000	2019	Sanderson	2	2	0	1.000		
Farmville Central	1	$\overline{0}$	1	0.000	2004	Smoky Mountain	3	2	1	0.667		
Foard, Fred T.	8	8	0	1.000	2020	South Granville	1	1	0	1.000	2015	
Forbush	5	3	2	0.600	1998	South Iredell	1	1	0	1.000	2015	
Freedom	1	1	0	1.000	2000	Southern Guilford	4	0	4	0.000	2000	
Green Hope	4	4	0	1.000		Southern Vance	2	1	1	0.500		
Green Level	1	1	0	1.000	2021	Southwest Guilford	4	2	2	0.500		
Grimsley	1	1	0	1.000	1977	Southwest Onslow	2	0	2	0.000		
Hendersonville	14	12	2	0.857	2014	Southwestern Randolph	3	3	0	1.000		
Hoggard	5	0	5	0.000	2011	Starmount	5	4	1	0.800	2013	
Hough	2	0	2	0.000	2017	Sun Valley	1	0	1	0.000		
Jordan	6	6	0	1.000		Swain County	1	1	0	1.000		
Kings Mountain	2	2	0	1.000		Swansboro	9	5	4	0.556		
Laney	1	0	1	0.000		Topsail	1	0	1	0.000		
Ledford	2	2	0	1.000		Trask, Heide	1	0	1	0.000		
Lee County	1	$\frac{1}{0}$	1	0.000	1978	Trinity	1	1	0	1.000		
Leesville Road	1	0	1	0.000	2012	Tuscola	8	1	7	0.125		
Louisburg	9	2	7	0.000	2012	Union Academy	2	2	0	1.000		
Lumberton	1	$\frac{2}{0}$	1	0.000		Wakefield	1	1	0	1.000		
Maiden	1	0	1	0.000	2016	Watauga	2	0	2	0.000		
Manteo	1	0	1	0.000	2010	Webb, J.F.	1	1	0	1.000		
Marvin Ridge	1	1	0	1.000	2003	West Carteret	2	2	0	1.000	2000	
McMichael	2	1	1	0.500	2010	West Charlotte	2	2	0	1.000	2000	
Midway	2 1	0	1	0.000	2022	West Davidson	1	0	1	0.000		
Millbrook	4	0 4	0	1.000	2002	West Henderson	11	5	6	0.000		
Mooresville	3	3	0	1.000		West Iredell	2	0	3	0.455		
Mount Airy	5	3	2	0.600		Wheatmore	2	0	2	0.000		
Mount Tabor	5 1	3 0	2 1	0.000		willatinoi e	2	U	4	0.000	2013	
	T	U	1	0.000	2000							



## TRUIST 🕂 🗍 🚟

# Perks you can cheer for.

Truist One Checking

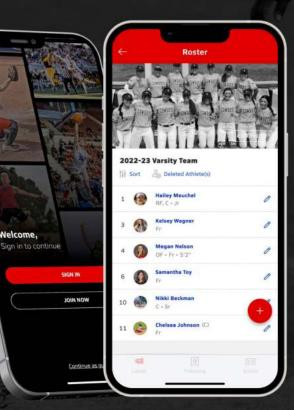
Truist.com/one

Truist Bank, Member FDIC.





# AMERICA'S SOURCE FOR HIGH SCHOOL SPORTS.



## **DOWNLOAD THE FREE MAXPREPS APP**

View, enter + edit your team's info all in one place.





MaxPreps is a proud partner of the North Carolina High School Athletic Association



## Student athlete's health is our priority

Injuries and illnesses can happen at any time. Fortunately, FastMed provides convenient, affordable, and compassionate care for a wide range of healthcare needs.

