New occurrences of the endangered *Notholebias minimus* (Cyprinodontiformes: Rivulidae) in coastal plains of the State of Rio de Janeiro, Brazil: populations features and conservation

[®]Gustavo Henrique Soares Guedes¹, [®]Carlos Henrique Pacheco da Luz¹,
 [®]Rosana Mazzoni², [®]Fábio Origuela de Lira³ and
 [®]Francisco Gerson Araújo¹

Notholebias minimus is an endangered annual killifish endemic to the coastal plains of the State of Rio de Janeiro, Brazil. This study aimed to present new occurrences in the Atlantic Forest biome, provide unprecedented population features (body and egg size, fecundity, sexual ratio, and length-weight relationship - LWR), and compare changes in land use and coverage between 1985 and 2021 in biotopes located inside and outside protected areas. Three new occurrence localities were found in shallow temporary wetlands with acidic pH (6.4 ± 0.2) and low concentrations of dissolved oxygen (2.0 \pm 0.9 mg/L). Males and females total length ranged from 11.1 to 31 mm and 11 to 26 mm, respectively. Batch fecundity ranged from 18 to 40 oocytes (24.8 ± 8.8), corresponding to oocytes with sizes between 800–1,006 μ m (905 ± 56). Males were significantly larger than females (W = 2193.5, p = 0.0067), but both sexes occurred in similar proportions (p = 0.472). LWR showed positive allometry (b = 3.18). Biotopes located within protected areas exhibited higher conservation. Our discoveries expand the knowledge about habitat and population features of N. minimus and reinforce the importance of establishing protected areas for the conservation of annual fish biotopes.

Keywords: Annual fish, Atlantic Forest biome, Conservation units, Killifish, Threatened fauna.

Correspondence: Francisco Gerson Araújo gerson@ufrrj.br

6

Submitted February 10, 2023 Accepted June 26, 2023 by Ana Cristina Petry Epub August 7, 2023



Online version ISSN 1982-0224 Print version ISSN 1679-6225

> Neotrop. Ichthyol. vol. 21, no. 3, Maringá 2023



1/17

¹ Laboratório de Ecologia de Peixes, Departamento de Biologia Animal, Universidade Federal Rural do Rio de Janeiro, km 7, BR-465, 23890-000 Seropédica, RJ, Brazil. (GHSG) gustavohsg@outlook.com, (CHPL) carloshenriqueluz.100@gmail.com, (FGA) gerson@ufrrj.br (corresponding author).

² Laboratório de Ecologia de Peixes, Departamento de Ecologia, Universidade do Estado do Rio de Janeiro, Av. São Francisco Xavier, 524 PHLC 220, 20550-013 Rio de Janeiro, RJ, Brazil. (RM) mazzoni@uerj.br.

³ Plano de Ação Nacional (PAN) – Rivulídeos, Centro Nacional de Pesquisa e Conservação da Biodiversidade Aquática Continental – CEPTA, Rodovia SP-201, km 7.5, 13630-970 Pirassununga, SP, Brazil. (FOL) fabiooriguela@hotmail.com.

Notholebias minimus é um peixe anual ameaçado de extinção, endêmico das planícies costeiras do Estado do Rio de Janeiro, Brasil. Neste estudo, objetivamos apresentar novas ocorrências no bioma Mata Atlântica, fornecer características populacionais inéditas (tamanho do corpo e dos ovos, fecundidade, proporção sexual e relação peso-comprimento), e comparar mudanças no uso e cobertura do solo entre 1985 e 2021 em biótopos localizados dentro e fora de unidades de conservação. Registramos três novos locais em áreas úmidas temporárias rasas com pH ácido $(6,4 \pm 0,2)$ e baixas concentrações de oxigênio dissolvido $(2,0 \pm 1,2)$ 0,9 mg/L). O comprimento total de machos e fêmeas variou de 11,1 a 31 mm e de 11 a 26 mm, respectivamente. A fecundidade do lote variou entre 18-40 oócitos (24,8 \pm 8,8), correspondendo a diâmetros entre 800–1.006 μ m (905 \pm 56). Os machos foram significativamente maiores que as fêmeas (W = 2193,5; p = 0,0067), mas ocorreram em proporções similares (p = 0,472). A relação pesocomprimento detectou alometria positiva (b = 3,18). Biótopos localizados dentro de áreas protegidas exibiram maior preservação ambiental. Nossas descobertas ampliam o conhecimento sobre as características do habitat e da população de N. minimus e reforçam a importância do estabelecimento de áreas protegidas para a conservação dos biótopos dos peixes anuais.

Palavras-chave: Bioma Mata Atlântica, Fauna ameaçada, Peixes anuais, Peixes das nuvens, Unidades de conservação.

INTRODUCTION

Rivulidae (Cyprinodontiformes) is the ninth most specious fish family in the world with about 473 valid species (Fricke *et al.*, 2023), occurring between southern Florida and southeast of the province of Buenos Aires (Costa, 2011; Calviño *et al.*, 2016; Loureiro *et al.*, 2018). Brazil is home to the largest component of this rich fish family, with at least 314 species distributed across all national biomes. This high richness is proportional to the anthropic threats. Rivulidae is the family with the highest number of endangered species among all vertebrates that occur in Brazil (ICMBio, 2022). Habitat loss and fragmentation are the main threats to rivulids (Costa, 2009). Wetlands have been drastically destroyed, both in agricultural areas and in areas undergoing urbanization, through deforestation, drainage, and landfills (Abrantes *et al.*, 2020; Castro, Polaz, 2020; Guedes *et al.*, 2020; Drawert, 2022). Despite this, research, funding agencies, policy, and freshwater conservation have historically neglected wetlands and focused on larger water bodies and flagship species (Guedes *et al.*, 2023).

Rivulidae is commonly subdivided into two major groups: annual/seasonal *vs.* nonannual/perennial, according to the presence or absence of resistant eggs capable of carrying out a complex process of embryonic diapause during the life cycle (Loureiro *et al.*, 2018). Embryonic diapause allows species to live in hydrologically ephemeral habitats, such as temporary wetlands, where eggs are able to remain buried in dry substrate for months waiting for environmental triggers for hatching (Furness, 2016; Ishimatsu *et al.*, 2018). This uniqueness makes annual species "invisible" during a considerable part of their life cycle, making it difficult to map species distribution areas.

The coastal plains of the State of Rio de Janeiro, located in south-eastern Brazil, are important hotspots of annual fish diversity (Costa, 2012). Among these endemic species, the genus Notholebias Costa, 2008 stands out including four valid species: Notholebias minimus (Myers, 1942), N. cruzi (Costa, 1988), N. fractifasciatus (Costa, 1988), and N. vermiculatus Costa & Amorim, 2013. All of these species are endemic to the Brazilian Atlantic Forest biome and are threatened with extinction (ICMBio, 2018, 2022). There are significant gaps in knowledge regarding the distribution, habitats, life history, and ecology of Notholebias species, as well as for most annual fish. These gaps are aggravated when considering the high number of endangered species, which should reflect a greater effort in and ex situ studies to support conservation strategies. To reduce these knowledge bottlenecks, this study has as main aims (i) to present new occurrence sites of N. minimus in the Brazilian Atlantic Forest biome, (ii) to provide unprecedented population features (individual size, fecundity and egg size, sex ratio, and length-weight ratio), and (iii) to compare anthropic impacts on land use and cover between 1985 and 2021 in temporary wetlands located inside and outside protected areas, which pose a threat to the conservation of this species.

MATERIAL AND METHODS

Sampling. Fish samplings were conducted between February and December 2022 at 23 sites distributed in five localities in the coastal drainages of Sepetiba Bay and Lagoon System of Jacarepaguá (municipalities of Seropédica and Rio de Janeiro, State of Rio de Janeiro; Tab. 1). Three localities were visited for the first time during this study: Brisas APA (Área Proteção Ambiental das Brisas), UFRRJ (Universidade Federal Rural do Rio de Janeiro), and Chaperó (Chaperó solar power plant). Two other localities with previously known distribution of N. minimus were revisited: PMN Bosque da Barra (Parque Natural Municipal Bosque da Barra) and REBIO Guaratiba (Reserva Biológica Estadual de Guaratiba). The climate is seasonal tropical, with rainy summers and dry winters (Aw climate, according to the Köppen - Geiger classification). Fish were collected with immersion nets (hand nets with an oval shape, 50 x 40 cm, 1 mm of panel mesh size). After capture, they were anesthetized with hydrochloride benzocaine (50 mg/l), euthanized and fixed in 10% formalin *in situ*. In the laboratory, the fish were measured (precision 0.01 cm), weighed (precision 0.001 g), and after 48 h, preserved in 70% ethanol. Biometric analyses were conducted on the same day as the capture to avoid biases associated with specimen fixation/preservation. In order to reduce the impacts of sampling on fish populations, approximately 75% of specimens were returned alive to the pools after being counted (abundance). Fish were identified and sexed according to Costa (1988, 2008, 2009). Vouchers were deposited in the Ichthyological Collection of the Laboratório de Ecologia de Peixes of the Universidade Federal Rural do Rio de Janeiro (LEP–UFRRJ 2588–2593) and are available for online consultation via Global Biodiversity Information Facility - GBIF (Araújo *et al.*, 2023). Additional records were obtained from the bibliography (Costa, Amorim, 2013; Costa, 2016) and online fish collections database search at Sistema de Informação sobre a Biodiversidade Brasileira – SiBBr (www.sibbr.gov.br), SpeciesLink (www.splink.org.br), and GBIF (www.gbif.org).

TABLE 1 | Localities, number, and date (month/year) of samplings conducted in attempts to capture *Notholebias minimus* in coastal drainages of the State of Rio de Janeiro. Brisas APA = Área de Proteção Ambiental das Brisas; PNM Bosque da Barra = Parque Natural Municipal Bosque da Barra; REBIO Guaratiba = Reserva Biológica Estadual de Guaratiba; UFRRJ = Universidade Federal Rural do Rio de Janeiro.

Locality	Municipality	Area	Latitude, Longitude	Samplings	Date
UFRRJ	Seropédica	UN	-22.77734, -43.68428	2	Aug/22; Dec/22
			-22.772941, -43.68382	1	Aug/22
			-22.763572, -43.694206	1	Aug/22
			-22.771185, -43.679221	1	Dec/22
			-22.771145, -43.679254	1	Dec/22
			-22.782247, -43.706068	1	Nov/22
	Seropédica	UN	-22.808623, -43.764165	2	June/22; Dec/22
Chaperó			-22.807549, -43.765344	2	June/22; Dec/22
			-22.809576, -43.764480	2	June/22; Dec/22
			-22.806506, -43.767527	2	June/22; Dec/22
Brisas APA	Rio de Janeiro	АР	-22.991528, -43.6519	2	Oct/22; Nov/22
			-22.991543, -43.65200	2	Oct/22; Nov/22
			-22.989152, -43.656201	2	Oct/22; Nov/22
			-22.990631, -43.656565	2	Oct/22; Nov/22
			-22.994059, -43.653093	2	Oct/22; Nov/22
REBIO Guaratiba	Rio de Janeiro	AP	-22.983333, -43.566667	1	Mar/22
			-23.001301, -43.559622	1	Mar/22
			-22.999105, -43.573757	1	Feb/22
			-22.998559, -43.568107	1	Feb/22
	Rio de Janeiro	АР	-22.997222, -43.37138	3	July/22; Aug/22; Sep/22
PNM Bosque da Barra			-22.993886, -43.369539	1	Aug/22
			-22.993901, -43.375876	1	Aug/22
			-22.997522, -43.370991	1	Aug/22

To assess fecundity, ovaries from spawning females (N = 5) were removed from the visceral cavity, weighted, and kept in Gilson's solution until a complete detachment of oocytes from epithelial and ovarian walls. Eggs were counted and measured (diameter, in μ m) in a microscope LEICA TL5000 Ergo. Microanatomy of the zona pellucida was examined under scanning electron microscopy Hitachi TM1000. The bath fecundity (BF), *i.e.*, the number of eggs produced in a single spawning batch, was established from the counting of vitellogenic oocytes (Rizzo, Bazzoli, 2020). The relative fecundity (RF) was determined by the number of vitellogenic oocytes per body size unit (1 cm).

Physical and chemical water characteristics such as temperature (°C), dissolved oxygen (mg/L), redox potential (mV), pH, electrical conductivity (μ S/cm), and turbidity (FTU) were measured using a multiprobe model Hanna HI9829. Depth (cm) was measured using centimeter rulers and a digital probe (SpeedTech SM-5) at the center of the temporary wetland (equidistant from opposite shores). Each environmental variable (physical, chemical, and depth) had the average value calculated from three replicates.

The measurements were taken at two sites belonging to the same sampling locality (Chaperó, codes 11–12; Tab. 2) during the dry (June) and rainy season (December) of 2022. Therefore, the environmental data presented here may not fully express the range of variability among different occurrence habitats of the species; however, they certainly provide useful evidence of the environmental characteristics to which annual fish are exposed.

Land use and cover. To assess changes in the landscape in the fish occurrence areas, buffers were established with a radius of 250 m from the centroids of the water body where fish were caught, totaling an analyzed area of ~ 0.1963 km^2 . In these areas, land use and cover matrices for the years 1985 and 2021 were acquired through the Mapbiomas project (v. 7.0, https://mapbiomas.org). The classification was based on annual mosaics of Landsat satellite images, and the image classification process was carried out automatically through the use of decision tree algorithms of the Random Forest type (Souza et al., 2020). The classification was carried out pixel by pixel, the minimum mapped unit was equivalent to 900 m² (30 x 30 m). A customized Spatial Reference System (SRS) was used to calculate the areas based on the Albers Projection, with parameters provided by the Instituto Brasileiro de Geografia e Estatística (IBGE). The different classes of land use and cover were grouped into two categories: natural (e.g., Forest formation, Wetlands) and anthropic (e.g., Urban Infrastructure, Pasture and Agriculture), and the rate (%) of progression or regression of anthropic cover (between 1985 and 2021) was compared between areas with different territorial policies (protected vs. unprotected areas). We included in our analyses 11 out of the 13 records (6 protected/conservation units; 5 unprotected areas) presented in Tab. 2. In two instances (codes: 10 and 13; 11 and 12; Tab. 2), the distance between the sites was less than 500 m, and to avoid buffer overlap and spatial redundancy in our analyses, we considered only one location. To address potential temporal biases of protected areas created after 1985, we observed if there were conspicuous changes in land use and cover between 1985 and the year of establishment of the protected area. We noticed that the land use and land cover matrices were similar between our lower limit (1985) and the date of creation of the conservation units. Therefore, we conducted our analyses by maintaining a standardized temporal scope of comparison of 36 years (1985–2021) for all 11 locations. All geoprocessing analyses, such as creating buffers, reprojections, transforming raster's into polygons, calculating areas of land use and cover classes, overlays, and layer sampling were performed using QGIS software v. 3.10 A Coruña (QGIS Development Team, 2022).

Statistical analyses. A Mann-Whitney-Wilcoxon test was performed to compare the differences in the total body length (TL) between males and females. A possible bias in the population sex ratio was assessed by comparing the expected rate of 1:1, and tested with a chi-square test (χ 2), with a 95% of the significance level. The lengthweight (W = a × TL^b) relationships (LWR) based on measurements of 43 individuals (males + females) was estimated by linear regression on the transformed equation: log (W) = log (a) + b log (TL) (Le Cren, 1951), where W is the body weight (g), TL is the total length (cm), a is the y-intercept, and b is the slope (Froese, 2006). All statistical analyses were conducted in an R environment (R Development Core Team, 2022).

RESULTS

Three new localities of occurrence of *Notholebias minimus* were discovered in coastal plains draining into the Sepetiba Bay, State of the Rio de Janeiro (Tab. 2; Fig. 1). Two of the new records occurred in the Seropédica Municipality: (i) inside the campus of the UFRRJ (22°46'38.4"S 43°41'03.4"W; Tab. 2, cod. 8 and 9); and (ii) on land scheduled to receive the installation of the Chaperó solar power plant (22°48'31.0"S 43°45'51.0"W; Tab. 2, codes 11–12). The third new record occurred in the Rio de Janeiro Municipality, in the Brisas APA (22°59'29.5"S 43°39'06.8"W; Tab. 2, codes 10 and 13). In these localities, a total of 156 individuals of *N. minimus* (70 males, 84 females, and two juveniles with undefined sex; Fig. 2) were sampled. Two localities with the previously known distribution of the species were also revisited (code 3, REBIO de Guaratiba; code 13, PNM Bosque da Barra), however, the species was not recaptured there. Among the 23 sites inspected during the study period (Tab. 1), *N. minimus* was recorded in only six sites (Tab. 2). Other localities shown in Tab. 2 and Fig. 1, and not mentioned here, were not inspected.

 TABLE 2 | Records of Notholebias minimus in different areas (AP – protected/conservation units; UN – unprotected) in coastal drainages in the

 State of Rio de Janeiro. Year of establishment of the protect area also indicated. APA Tabebuias = Área de Proteção Ambiental das Tabebuias;

 Brisas APA = Área de Proteção Ambiental das Brisas; FLONA Mário Xavier = Floresta Nacional Mário Xavier; PNM Bosque da Barra = Parque

 Natural Municipal Bosque da Barra; REBIO Guaratiba = Reserva Biológica Estadual de Guaratiba. ZUEC-PIS, Coleção de Peixes do Museu de

 Zoologia of the Universidade Estadual de Campinas; MNRJ, Museu Nacional, Rio de Janeiro; UFRJ, Universidade Federal do Rio de Janeiro

 Instituto de Biologia; LEP-UFRRJ, Coleção Ictiológica do Laboratório de Ecologia de Peixes of the Universidade Federal Rural do Rio de Janeiro.

 *New records presented in this study.

Code	Municipality	Locality	Area	Latitude, Longitude	Voucher	Reference
1	Seropédica	FLONA Mário Xavier	AP 1986	-22.727872, -43.7081	ZUEC-PIS 2082	gbif.org/occurrence/2973819872
2	Rio de Janeiro	APA Tapebuias	AP 1999	-23.0004, -43.4273	MNRJ 25303	gbif.org/occurrence/1268715527
3	Rio de Janeiro	REBIO Guaratiba	AP 1974	-22.983333, -43.566667	MNRJ 26429	gbif.org/occurrence/1268716689
4	Seropédica	FLONA Mário Xavier	AP 1986	-22.724692, -43.71466	ICMBio 477424	sibbr.gov.br/55f2f6f9-599e-499c-96fd-74ab54f1ea12
5	Rio de Janeiro	PNM Bosque da Barra	AP 1983	-22.997222, -43.37138	MNRJ 25422	gbif.org/occurrence/1268715653
6	Rio de Janeiro	Campo Grande	UN	-22.9500, -43.6125	UFRJ 8270	Costa, Amorim (2013)
7	Rio de Janeiro	Guaratiba	UN	-22.978608, -43.61083	-	Costa (2016)
8*	Seropédica	UFRRJ	UN	-22.77734, -43.68428	LEP-UFRRJ 2590	gbif.org/occurrence/3988098303
9*	Seropédica	UFRRJ	UN	-22.772941, -43.68382	LEP-UFRRJ 2591	gbif.org/occurrence/3988098304
10*	Rio de Janeiro	Brisas APA	AP 1992	-22.991528, -43.6519	LEP-UFRRJ 2593	gbif.org/occurrence/3988098306
11*	Seropédica	Chaperó	UN	-22.808623, -43.764165	LEP-UFRRJ 2579	gbif.org/occurrence/3803056301
12*	Seropédica	Chaperó	UN	-22.807549, -43.765344	LEP-UFRRJ 2580	gbif.org/occurrence/3803056302
13*	Rio de Janeiro	Brisas APA	AP 1992	-22.991543, -43.652	LEP-UFRRJ 2592	gbif.org/occurrence/3988098305

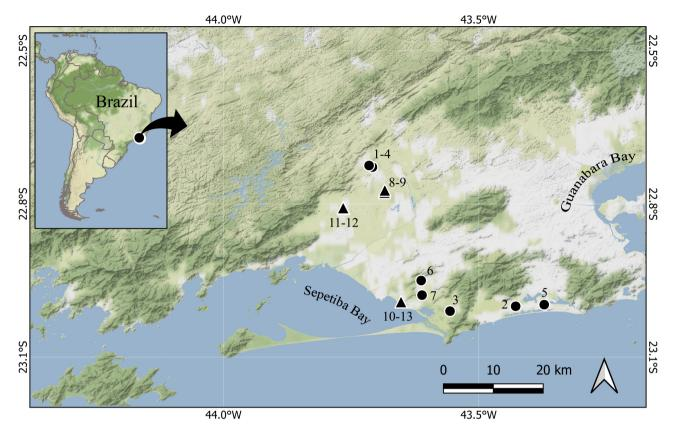


FIGURE 1 | Map of occurrences of *Notholebias minimus* in coastal plains of the State of Rio de Janeiro, Brazil. Black triangles indicate the new records in this study. Black dots, records from previous studies (*e.g.*, Costa, Amorim, 2013; Costa, 2016). Occurrence references (codes) are available in Tab. 2.




FIGURE 2 I Males of *Notholebias minimus* captured in (**A**) Área de Proteção Ambiental das Brisas, Rio de Janeiro Municipality, and (**B**) in the campus of the Universidade Federal Rural do Rio de Janeiro – UFRRJ (Seropédica Municipality). Scale bar = 4 mm.

Notholebias minimus was recorded in temporary pools typical of annual killifishes, including unshaded (Figs. 3A–B) and shaded swamps in the interior/edges of small forest fragments. Floating macrophytes were present only in unshaded swamps (Fig. 3A). For the Chaperó locality, depth (cm) varied between the dry (average ± s.d., 33 ± 19 cm) and wet (85 ± 21 cm) seasons, with swamps reaching up to 105 cm in depth (Tab. 3). Physical and chemical water characteristics indicate a pH with an acidity tendency (minimum-maximum, 6.25–6.76) and low oxygen concentrations (1.1–3.8 mg/ L; Tab. 3). Other non-annual fish species occurred in sympatry with *N. minimus*, such as *Trichopodus trichopterus* (Pallas, 1770) in the Brisas APA; *Phalloceros anisophallos* Lucinda, 2008, *Hyphessobrycon bifasciatus* Ellis, 1911, and *Deuterodon hastatus* (Myers, 1928) in the Seropédica Municipality (Chaperó and UFRRJ localities).




FIGURE 3 | Temporary wetlands in the Guandu River Hydrographic Region (coastal drainages of the Sepetiba Bay, State of Rio de Janeiro, Brazil) with new occurrences of *Notholebias minimus*. **A–B**. Swamps of open vegetation in Chaperó locality, **C–D**. Swamps in forest fragments in the campus of the Universidade Federal Rural do Rio de Janeiro – UFRRJ, and in the Área de Proteção Ambiental das Brisas, respectively.

TABLE 3 | Physical and chemical water characteristics in the temporary wetlands associated with captures of *Notholebias minimus* in the Chaperó locality (codes 11-12; Tab. 2), during the dry (June) and wet (December) seasons of 2022. Minimum– maximum (mean ± standard deviation).

Variables	Dry	Wet
Depth (cm)	15-60 (33 ± 19)	55–105 (85 ± 21)
Temperature (°C)	21.2–25.7 (22.2 ± 1.4)	24.4–25.9 (25.3 ± 0.7)
pH	6.28–6.76 (6.5 ± 0.2)	6.25–6.42 (6.3 ± 0.1)
Dissolved oxygen (mg/L)	1.1–3.3 (1.8 ± 0.7)	1.1–3.8 (2.4 ± 1.2)
Oxidation–reduction potential (mV)	73.5–283 (175 ± 73)	166–281 (233 ± 43)
Conductivity (µS/cm)	77–190 (101 ± 29)	30–74 (65 ± 17)
Turbidity (FTU)	8.7–103 (42 ± 25)	57–294 (140 ± 118)

The chi-square test did not show significant differences in the sex ratio (1.1 female: 1 male), with both sexes being captured in similar proportions ($\chi 2 = 0.516$, p = 0.472). The body size ranged from 11.1 to 31 mm (mean \pm s.d., 19.1 \pm 3.9 mm TL) and 11 to 26 mm $(17.5 \pm 3.0 \text{ mm TL})$, for males and females respectively. The mean body size of males was significantly larger than females (W = 2193.5, p = 0.0067). The length-weight relationship (LWR) with sexes pooled was determined by the following equation fitted to a potential curve: $Wt = 0.0099 \times TL 3.18$ (N = 43; Fig. 4). This equation corresponds to the logarithmic form, $\ln W = 4.61 + 3.18 \times \ln L$ (R²= 0.92). Notholebias minimus exhibits positive allometric growth with an exponent parameter (b) equal to 3.18 (2.89– 3.46; 95% confidence interval). The total number of oocytes present in the gonads (regardless of the stage of development) of females ranged from 35 to 63 (mean 50 \pm 12.3 s.d). The bath fecundity (only vitellogenic oocytes) ranged from 18 to 40 (24.8 \pm 8.8), corresponding to oocytes diameter ranging from 800 to 1,006 μ m (905 ± 56 μ m). Relative fecundity (eggs per body size unit – 1 cm) ranged from 8.1 to 16.6 (10.9 ± 3.3). Oocytes in advanced stages of development have mushroom-like projections and polygonal grooves in the zona pellucida (Fig. 5).

Seven different classes of land use and cover were mapped in adjacent areas (radius 250 m) of *N. minimus* occurrences (Fig. 6). The main impacts in the species occurrence areas were mosaic of land use (28.2%; areas of agricultural use where it was not possible to distinguish between pasture and agriculture), pasture (21.7%), urban area (4.8%) and other non-vegetated areas (3.2%; areas of non-permeable surfaces such as infrastructure or mining). The locations within conservation units exhibited greater relative coverage of natural matrices (total 48%; wooded sandbank vegetation 18.9%, forest formation 14.7%, and wetlands 14.2%) compared to unprotected sites (total 29.4%; wooded sandbank vegetation 0.26%, forest formation 11.7%, and wetlands 17.2%). Protected and unprotected areas also showed opposite temporal trends (1985–2021) of changes in the landscape, while unprotected areas showed an expansion of 4% of anthropic matrices, in protected areas there was a restoration of 7.3% of natural matrices (Fig. 6).

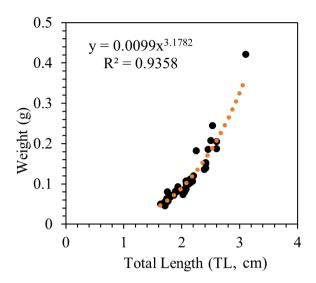


FIGURE 4 | Length-weight relationship of *Notholebias minimus* (N = 43).

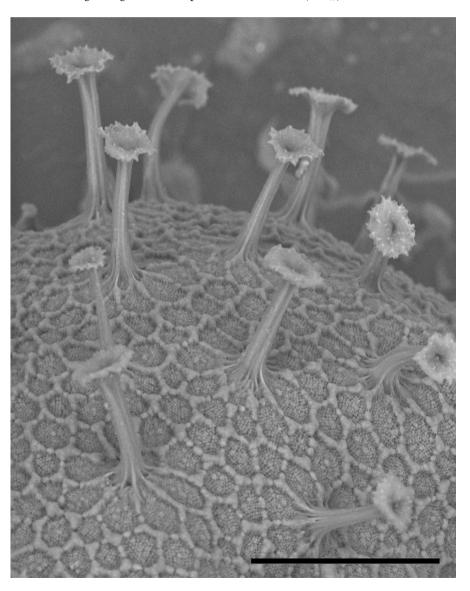


FIGURE 5 Unfertilized eggs of *Notholebias minimus,* evidencing mushroom-like projections and polygonal grooves in the zona pellucida. Scale bar = 100 μm.

10/17

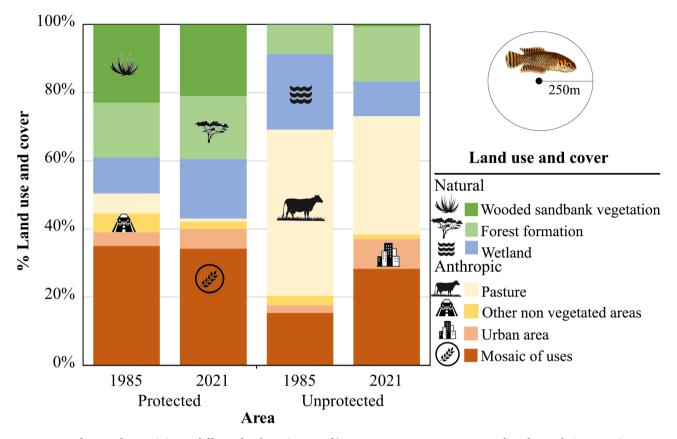


FIGURE 6 | Land use and cover (%) in 11 different localities (Protected/Conservation Units vs. Unprotected) and periods (1985–2021) at areas (buffer 250 m) of occurrence of *Notholebias minimus*.

DISCUSSION

Notholebias minimus has a remarkably wide geographic distribution compared with other species of the genus Notholebias. Records of this species include the basins of the rivers Guandu, Guarda, Portinho, and drainages of the Lagoon System of Jacarepaguá (Costa, 1988; Costa, Amorim, 2013). This contrasts with the other species of the genus, which have lesser wide distribution and are restricted to the surroundings of the type localities (Costa, 1988; Costa, Amorim, 2013; ICMBio, 2018). There are alternative historical scenarios for the modern distribution patterns of Rivulidae (*e.g.*, Garcia *et al.*, 2012; Costa *et al.*, 2017; Loureiro *et al.*, 2018), and at smaller spatial scales, there is evidence that some species could be dispersed by rearrangements of river drainages, large floods or even endozoochory (Costa, 2013; Silva *et al.*, 2019). Therefore, the explanation for the current distribution of Notholebias species is not trivial and deserves further specific studies, as they may encompass unique phylogeographic patterns.

The new biotopes were located inside shaded forest fragments and in swamps of open vegetation exposed to the sun, typical of *Notholebias* spp., which may still include sandy coastal areas covered by bush, grass and open woodland vegetation located up to 100 m from the sea (Costa, 1988). The water in temporary pools at Chaperó locality showed an acidity tendency and low oxygen concentrations, typical environmental

conditions of temporary wetlands (Bidwell, 2013). Overall, annual killifish have evolved to withstand significant daily and seasonal environmental changes, including variations in temperature, oxygen concentration, salinity, pH, and water availability, that approach the limits of vertebrate survival (Podrabsky *et al.*, 2016; Polačik, Podbrabsky, 2016; Ishimatsu *et al.*, 2018). The co-occurrence between *N. minimus* and other non-annual species (*T. trichopterus*, *P. anisophallos*, *H. bifasciatus*, *D. hastatus*) indicates a periodic connection of the temporary wetlands with adjacent perennial water bodies. Sympatry between *Notholebias* and other annual and non-annual species is common (Costa, 1988; ICMBio, 2018) and indicates that these species are able to complete their life cycle and maintain viable populations even under periodic competition or predation.

Notholebias minimus showed a positive allometric growth (b = 3.18), with comparatively more gain in weight than in length (Froese, 2006). However, no previous references were found for the LWR of *N. minimus* and other species of *Notholebias*, what prevents comparisons of our results with other studies. Males of *N. minimus* are larger than females, corroborating the pattern of sexual dimorphism commonly observed in other species of Rivulidae (*e.g.*, Arenzon *et al.*, 2001; Lanés *et al.*, 2012; Guedes *et al.*, 2020). Preparation for reproduction can cause oxidative stress and affect maternal selfmaintenance (Godoy *et al.*, 2020) and consequently the somatic growth of females. Differences in body size mediate the coexistence of annual fish in temporary pools by mitigating intra and interspecific competition (Arenzon *et al.*, 2001; Volcan *et al.*, 2019). Therefore, intraspecific differences observed in body size between males and females may be associated with different reproductive energy costs, in addition to playing an important role in population coexistence.

A reduced batch fecundity (24.8 ± 8.8 eggs) was found for N. minimus, as well as for other annual species such as Cynopoecilus melanotaenia (Regan, 1912) (19 ± 26 eggs; Gonçalves et al., 2011), Austrolebias nigrofasciatus Costa & Cheffe, 2001 (21.5 ± 12 eggs; Volcan et al., 2011), and Leptopanchax opalescens (Myers, 1942) (27 ± 7.0 eggs; Guedes et al., 2023). However, the eggs are relatively large (maximum 1.006 µm) when weighted by the spatial limitations imposed by the coelomic cavity in this species of reduced body size (< 4 cm). According to the optimal egg size theory, populations evolve a particular egg size that balances the tradeoff between egg size and fecundity to maximize reproductive yield (Smith, Fretwell, 1974). Therefore, larger eggs come at a cost of reducing the number of eggs, which is in accordance with the findings of this study. Annual species have smaller eggs when compared to non-annual species of the family Rivulidae (Guedes et al., 2023). This may be associated with the extreme tolerance of embryos to hypoxia due to the process of embryonic diapause, which culminates in developmental arrest, metabolic depression, and G1 cell cycle arrest (Podrabsky et al., 2016). For species without embryonic diapause, the optimal investment in offspring size increases as environmental quality decreases (Rollinson, Hutchings, 2013; Riesch et al., 2014; Santi et al., 2021). The zona pellucida of mature eggs of N. minimus featured mushroom-like projections similar to other species in the genera Leptopanchax and Notholebias (Costa, Leal, 2009; Thompson et al., 2017). Wourms, Sheldon (1976) hypothesized that these projections are a chorionic respiratory system since there is a network of channels leading to hollow spikes that may function as egg-like aeropiles, similar to insect eggs. This may be an adaptation for annual fishes since a thick, hard, and consequently poorly oxygen-permeable zona pellucida may be necessary to prevent desiccation (Thompson et al., 2017).

Notholebias minimus is currently found in five conservation units in the State of Rio de Janeiro, including the unpublished record in the Brisas APA presented here. However, other species such as Notholebias vermiculatus and N. fractifasciatus do not occur in protected areas (ICMBio, 2018). Notholebias cruzi whose type locality is outside a conservation unit, had its biotopes destroyed due to urban expansion and has not been found since 2002, and may be extinct (Costa, 2012; Lira, 2021). Biotopes of N. minimus located inside conservation units show great natural cover and environmental restoration trends between 1985 and 2021. On the other hand, locations without any protection show greater coverage of anthropic matrices (pasture, urban area) and a loss of temporary wetlands between 1985 and 2021. These results show the important role played by protected areas in the conservation of biotopes. However, even the protected areas showed high coverage (52%) of anthropic matrices, which may reflect the type of territorial policy, since part of these units are for sustainable use and consequently have fewer restrictions on land use (SNUC, 2000), and/or historical deforestation prior to 1985, since the Brazilian Atlantic Forest biome is historically impacted (Joly et al., 2014; Egler et al., 2020).

The wide geographic distribution of *N. minimus*, combined with records in conservation units, places this species in a more favorable conservation position when compared to other species of the genus *Notholebias*. Our findings reveal that biotopes located within protected areas show a trend of restoration between 1985–2021, with an advancement of natural matrices. Conversely, biotopes found in unprotected areas show an opposite trend, with an increase in anthropogenic impacts on land use and coverage. However, it is crucial to maintain continuous monitoring of the biotopes, both inside and outside protected areas, to ensure the successful preservation of these endangered fish. In conclusion, our findings expand the knowledge of the habitats and population structure of *N. minimus*, and reinforce the importance of establishing protected areas for the conservation and restoration of annual fish biotopes.

ACKNOWLEDGMENTS

This research was funded by Conselho Nacional de Desenvolvimento Científico e Tecnológico – CNPq (Proc. #140512/2022–5; 305712/2020–9; 306792/2021–4), Fundação Carlos Chagas Filho de Amparo à Pesquisa no Estado do Rio de Janeiro – FAPERJ (Proc. E–26/200.897/2021; E–26/202.483/2021), Fundo Brasileiro para a Biodiversidade – FUNBIO Conservando o Futuro, and Instituto HUMANIZE (Proc. # 028/2023). Special thanks to Yuri Borba for photographing the fish and habitat at Área de Proteção Ambiental das Brisas.

REFERENCES

- Abrantes YG, Medeiros LS, Bennemann ABA, Bento DM, Teixeira FK, Rezende CF et al. Geographic distribution and conservation of seasonal killifishes (Cyprinodontiformes, Rivulidae) from the Mid-Northeastern Caatinga ecoregion, northeastern Brazil. Neotrop Biol Conserv. 2020; 15(3):301–15. https://doi.org/10.3897/ neotropical.15.e51738
- Araújo FG, Guedes G, Soares Guedes GH. Base de dados da Coleção Ictiológica do LEP-UFRRJ. Version 1.8. Sistema de Informação sobre a Biodiversidade Brasileira – SiBBr; 2023. Occurrence dataset https://doi.org/10.15468/srsucy (accessed via GBIF.org on 2023-05-19).
- Arenzon A, Peret AC, Bohrer MBC. Growth of the annual fish *Cynopoecilus melanotaenia* (Regan, 1912) based in a temporary water body population in Rio Grande do Sul State, Brazil (Cyprinodontiformes, Rivulidae). Braz J Biol. 2001; 61(1):117–23. https://doi. org/10.1590/s0034-71082001000100015
- Bidwell JR. Physical and chemical monitoring of wetland water. In: Anderson J, Davis C, editors. Wetland Techniques. Dordrecht: Springer; 2013. p.325–53. https://doi.org/10.1007/978-94-007-6860-4_6
- Calviño PA, Nadalin DO, Serio MJ, López HL. Colección ictiológica del Museo de La Plata: La familia Rivulidae. ProBiota, FCNyM, UNLP Serie Técnica y Didáctica. 2016; 36:1–21.
- **Castro RMC, Polaz CNM.** Small-sized fish: the largest and most threatened portion of the megadiverse Neotropical freshwater fish fauna. Biota Neotrop. 2020; 20(1):e20180683. https://doi. org/10.1590/1676-0611-bn-2018-0683
- Costa WJEM. Sistemática e distribuição do complexo de espécies *Cynolebias minimus* (Cyprinodontiformes, Rivulidae), com a descrição de duas espécies novas. Rev Bras Zool. 1988; 5(4):557–70. https://doi. org/10.1590/S0101-81751988000400004

- Costa WJEM. Monophyly and taxonomy of the Neotropical seasonal killifish genus *Leptolebias* (Teleostei: Aplocheiloidei: Rivulidae), with the description of a new genus. Zool J Linn Soc. 2008; 153(1):147– 60. https://doi.org/10.1111/j.1096-3642.2008.00380.x
- **Costa WJEM.** Aplocheiloid fishes of the Brazilian Atlantic Forest: history, diversity and conservation. Rio de Janeiro: Museu Nacional; 2009.
- **Costa WJEM.** Phylogenetic position and taxonomic status of *Anablepsoides*, *Atlantirivulus*, *Cynodonichthys*, *Laimosemion* and *Melanorivulus* (Cyprinodontiformes: Rivulidae). Ichthyol Explor Freshw. 2011; 22(3):233–49.
- **Costa WJEM.** Delimiting priorities while biodiversity is lost: Rio's seasonal killifishes on the edge of survival. Biodivers Conserv. 2012; 21:2443–52. https://doi.org/10.1007/ s10531-012-0301-7
- **Costa WJEM.** Historical biogeography of aplocheiloid killifishes (Teleostei: Cyprinodontiformes). Vertebr Zool. 2013; 63(2):139–54. https://doi.org/10.3897/vz.63. e31419
- **Costa WJEM.** Inferring evolution of habitat usage and body size in endangered, seasonal Cynopoeciline killifishes from the South American Atlantic Forest through an integrative approach (Cyprinodontiformes: Rivulidae). PLoS ONE. 2016; 11(7):e0159315. https://doi. org/10.1371/journal.pone.0159315
- **Costa WJEM, Amorim PF.** Delimitation of cryptic species of *Notholebias*, a genus of seasonal miniature killifishes threatened with extinction from the Atlantic Forest of south-eastern Brazil (Cyprinodontiformes: Rivulidae). Ichthyol Explor Freshw. 2013; 24(1):63–72.
- Costa WJEM, Amorim PF, Mattos JLO. Molecular phylogeny and timing of diversification in South American Cynolebiini seasonal killifishes. Mol Phylogenet Evol. 2017; 116:61–68. https:// doi.org/10.1016/j.ympev.2017.07.020

- Costa WJEM, Leal F. Egg surface morphology in the Neotropical seasonal killifish genus *Leptolebias* (Teleostei: Aplocheiloidei: Rivulidae). Vertebr Zool. 2009; 59(1):25–29. https://doi.org/10.3897/ vz.59.e30942
- Drawert HA. A new species of the seasonal killifish genus *Moema* (Cyprinodontiformes: Rivulidae) from the Piraí watershed in the Southwest Amazon basin. Neotrop Ichthyol. 2022; 20(4):e220067. https://doi.org/10.1590/1982-0224-2022-0067
- Egler C, Nielsen D, Lira FO, Gusmão F. A expansão urbana do Rio de Janeiro e o peixe das nuvens. Rio de Janeiro: Andrea Jakobsson Estúdio; 2020.
- Fricke R, Eschmeyer WN, Van der Laan R. Eschmeyer's catalog of fishes: genera, species, references [Internet]. San Francisco: California Academy of Science; 2023. Available from: http:// researcharchive.calacademy.org/research/ ichthyology/catalog/fishcatmain.asp
- Froese R. Cube law, condition factor, and weight-length relationships: history, metaanalysis and recommendations. J Appl Ichthyol. 2006; 22(4):241–53. https://doi. org/10.1111/j.1439-0426.2006.00805.x
- Furness AI. The evolution of an annual life cycle in killifish: adaptation to ephemeral aquatic environments through embryonic diapause. Biol Rev. 2016; 91(3):796–812. https://doi.org/10.1111/brv.12194
- García G, Gutiérrez V, Vergara J, Calviño P, Duarte A, Loureiro M. Patterns of population differentiation in annual killifishes from the Paraná–Uruguay–La Plata Basin: the role of vicariance and dispersal. J Biogeogr. 2012; 39(9):1707– 19. https://doi.org/10.1111/j.1365-2699.2012.02722.x
- Gonçalves CS, Souza UP, Volcan MV. The opportunistic feeding and reproduction strategies of the annual fish *Cynopoecilus melanotaenia* (Cyprinodontiformes: Rivulidae) inhabiting ephemeral habitats on southern Brazil. Neotrop Ichthyol. 2011; 9(1):191–200. https://doi.org/10.1590/S1679-62252011000100019

- Godoy RS, Lanés LEK, Castro BD, Weber V, Wingen N, Pires MM *et al.* Oxidative stress resistance in a shortlived Neotropical annual killifish. Biogerontology. 2020; 21:217–29. https:// doi.org/10.1007/s10522-019-09855-w
- Guedes GHS, Salgado FLK, Uehara W, Ferreira DLP, Araújo FG. The recapture of *Leptopanchax opalescens* (Aplocheiloidei: Rivulidae), a critically endangered seasonal killifish: habitat and aspects of population structure. Zoologia. 2020; 37:1–08. https://doi.org/10.3897/zoologia.37. e54982
- Guedes GHS, Gomes ID, Nascimento AA, Azevedo MCC, Souto-Santos ICA, Buckup PA et al. Reproductive strategy of the annual fish *Leptopanchax opalescens* (Rivulidae) and trade-off between egg size and maximum body length in temporary wetlands. Wetlands. 2023; 43:29. https:// doi.org/10.1007/s13157-023-01680-9
- Instituto Chico Mendes de Conservação da Biodiversidade (ICMBio). Livro Vermelho da Fauna Brasileira Ameaçada de Extinção: Volume VI - Peixes. Brasília: ICMBio/MMA; 2018.
- Instituto Chico Mendes de Conservação da Biodiversidade (ICMBio). Lista oficial de espécies da fauna e flora brasileira ameaçadas de extinção. Portaria MMA Nº 148, June 7, 2022. Brasília; 2022. Available from: https://www.icmbio.gov.br/cepsul/ images/stories/legislacao/Portaria/2020/P_ mma_148_2022_altera_anexos_P_ mma_443_444_445_2014_atualiza_ especies_ameacadas_extincao.pdf
- Ishimatsu A, Van Mai H, Martin KLM. Patterns of fish reproduction at the interface between air and water. Integr Comp Biol. 2018; 58(6):1064–85. https://doi. org/10.1093/icb/icy108
- Joly CA, Metzger JP, Tabarelli M. Experiences from the Brazilian Atlantic Forest: ecological findings and conservation initiatives. New Phytol. 2014; 204(3):459–73. https://doi.org/10.1111/ nph.12989

- Lanés LEK, Keppeler FW, Maltchik
 L. Abundance, sex-ratio, length-weight relation, and condition factor of nonannual killifish *Atlantirivulus riograndensis* (Actinopterygii: Cyprinodontiformes: Rivulidae) in Lagoa do Peixe National Park, a Ramsar Site of Southern Brazil. Acta Ichthyol Piscat. 2012; 42(3):277–52. https:// doi.org/10.3750/AIP2011.42.3.09
- Le Cren ED. The length-weight relationship and seasonal cycle in gonad weight and condition in the perch (*Perca fluviatilis*). J Anim Ecol. 1951; 20(2):201–19. https://doi.org/10.2307/1540
- Lira FO. A retórica da perda da Mata Atlântica nos lamentos dos peixes das nuvens ou do nosso dilema do Tilacino. O ECO; 2021.
- Loureiro M, Sá RO, Serra SW, Alonso F, Lanés LEK, Volcan MV *et al.* Review of the family Rivulidae (Cyprinodontiformes, Aplocheiloidei) and a molecular and morphological phylogeny of the annual fish genus *Austrolebias* Costa, 1998. Neotrop Ichthyol. 2018; 16(3):1–20. https:// doi.org/10.1590/1982-0224-20180007
- Podrabsky JE, Riggs CL, Wagner JT. Tolerance of environmental stress. In: Berois N, García G, Sá RO, editors. Annual fishes: life history strategy, diversity, and evolution. Boca Ratón: CRC Press; 2016. p.160–80.
- Polačik M, Podbrabsky JE. Temporary environments. In: Riesch R, Plath M, Tobler M, editors. Extremophile fishes – Ecology and evolution of teleosts in extreme environments. New York: Springer; 2016. p.217–45. https://www.springer.com/gp/ book/9783319133614
- **QGIS Development Team.** QGIS geographic information system. Chicago, IL: Open Source Geospatial Foundation Project; 2022. Available from: http://qgis. osgeo.org
- **R Development Core Team.** R: A language and environment for statistical computing, version 4.2.2. Vienna, Austria: R Foundation for Statistical Computing; 2022. Available from: https://www.r-project.org/

- **Rizzo E, Bazzoli N.** Reproduction and embryogenesis. In: Baldisserotto B, Urbinati EC, Cyrino JEP, editors. Biology and physiology of freshwater neotropical fish. UK: Academic Press; 2020. p.287–313. https://doi.org/10.1016/B978-0-12-815872-2.00013-0
- Rollinson N, Hutchings JA. Environmental quality predicts optimal egg size in the wild. Am Nat. 2013; 182(1):76–90. https://doi.org/10.1086/670648
- Riesch R, Plath M, Schlupp I, Tobler M, Brian LR, Gaillard JM. Colonization of toxic environments drives predictable life-history evolution in live-bearing fishes (Poeciliidae). Ecol Lett. 2014;17(1):65–71. https://doi.org/10.1111/ele.12209
- Santi F, Vella E, Jeffress K, Deacon A, Riesch R. Phenotypic responses to oil pollution in a poeciliid fish. Environ Pollut. 2021; 290:118023. https://doi.org/10.1016/j. envpol.2021.118023
- Silva GG, Weber V, Green AJ, Hoffmann P, Silva VS, Volcan MV *et al*. Killifish eggs can disperse via gut passage through waterfowl. Ecology. 2019; 100(11):e02774. https://doi.org/10.1002/ecy.2774
- Sistema Nacional de Unidades de Conservação da Natureza (SNUC).
 Sistema Nacional de Unidades de Conservação da Natureza. Lei n° 9.985, July 18, 2000. Brasília; 2000. Available from: https://www.planalto.gov.br/ccivil_03/leis/ 19985.htm
- Smith CC, Fretwell SD. The optimal balance between size and number of offspring. Am Nat. 1974; 108(962):499–506. https://doi.org/10.1086/282929
- Souza CM Jr., Shimbo JZ, Rosa MR, Parente LL, Alencar AA, Rudorff BFT et al. Reconstructing three decades of land use and land cover changes in Brazilian biomes with landsat archive and earth engine. Remote Sens. 2020; 12(17):2735. https://doi.org/10.3390/rs12172735
- Thompson AW, Furness AI, Stone C, Rade CM, Ortí G. Microanatomical diversification of the zona pellucida in aplochelioid killifishes. J Fish Biol. 2017; 91(1):126–43. https://doi.org/10.1111/ jfb.13332

- Volcan MV, Fonseca AP, Robaldo RB. Reproduction of the threatened Annual Killifish *Austrolebias nigrofasciatus* (Cyprinodontiformes: Rivulidae), confined in a natural environment. J Threat Taxa. 2011; 3(6):1864–67. https://doi.org/10.11609/ JoTT.o2575.1864-7
- Volcan MV, Gonçalves AC, Guadagnin DL. Body size and population dynamics of annual fishes from temporary wetlands in Southern Brazil. Hydrobiologia. 2019; 827:367–78. https://doi.org/10.1007/s10750-018-3789-3
- Wourms JP, Sheldon H. Annual fish oogenesis: II. Formation of the secondary egg envelope. Dev Biol. 1976; 50(2):355–66. https://doi.org/10.1016/0012-1606(76)90157-3

AUTHORS' CONTRIBUTION

Gustavo Henrique Soares Guedes: Conceptualization, Formal analysis, Investigation, Methodology, Supervision, Visualization, Writing-original draft, Writing-review and editing. Carlos Henrique Pacheco da Luz: Data curation, Formal analysis, Investigation, Methodology, Visualization.

Rosana Mazzoni: Formal analysis, Investigation, Methodology, Writing-review and editing. Fábio Origuela de Lira: Data curation, Investigation, Methodology, Writing-review and editing. Francisco Gerson Araújo: Conceptualization, Funding acquisition, Resources, Supervision, Writingoriginal draft, Writing-review and editing.

ETHICAL STATEMENT

Fish were collected under permission of Instituto Brasileiro do Meio Ambiente e dos Recursos Renováveis and Instituto Chico Mendes de Conservação da Biodiversidade (IBAMA/ICMBio #10707 and #87082) and Secretaria Municipal de Meio Ambiente e Clima do Rio de Janeiro (#14/000.783/2021). This study was authorized by the Ethics Council of Animal Use (CEUA / ICBS / UFRRJ), through Permission 12.28.01.00.00.045 (02/2023).

COMPETING INTERESTS

The author declares no competing interests.

HOW TO CITE THIS ARTICLE

 Guedes GHS, Luz CHP, Mazzoni R, Lira FO, Araújo FG. New occurrences of the endangered *Notholebias minimus* (Cyprinodontiformes: Rivulidae) in coastal plains of the State of Rio de Janeiro, Brazil: populations features and conservation. Neotrop Ichthyol. 2023; 21(3):e230013. https://doi.org/10.1590/1982-0224-2023-0013

Neotropical Ichthyology





This is an open access article under the terms of the Creative Commons Attribution License, which permits use, distribution and reproduction in any medium, provided the original work is properly cited.

Distributed under Creative Commons CC-BY 4.0

© 2023 The Authors. Diversity and Distributions Published by SBI



Official Journal of the Sociedade Brasileira de Ictiologia