# WINTER 2019/2020



### **TEAM LIST**

Jake Kuzyk Medium / Formula

Tim Eddy Manifest / Lien AT / Maysis
Curtis Ciszek Broadcast / Lien AT / Ender

Matt Belzile Manifest / Lien AT / Maysis

Leanne Pelosi Wildheart / Hue
Mark Wilson Afterblack / Formula

Jody Wachniak Manifest / Formula

Yo Amagai Simple Pleasures / Line Up /

Taro Tamai Snowsurfer

Levi Luggen Manifest / Lien AT
Antti Jussila WWW / Formula

Melissa Riitano Lime Lite / Meridian / Sapera

Parker Szumowski Medium / Formula

Johnny Brady Manifest / Formula C / Ender

& Many, Many More

### TABLE OF CONTENTS

Top Stories 1-9

Snowboards 10-27

Split Boards 28-31

Bindings 32-41

**Boots** 42-55

Clicker™ 56-57

Youth Products 58-63

**Bags** 64-65

Accessories 66-67 Rental 68-73

Helmets 74-78

**Tech** 79-90

Notes 91-94





### PARTY PLATTER

Requested by our Team, we've redesigned the Party Platter from the ground up with all-terrain enjoyment on the mind. As a brand, it was important for us to stay true to the personality and DNA of the Party Platter; we just wanted to evolve on this model as snowboarding as a whole has continued to evolve. In our re-think of the Party Platter, we've updated the Baseline™ to our Combination Camber profile to ensure more energy in and out of turns without sacrificing the loose and surfy feel that the Party Platter is known for. This, coupled with the Ollie Bar™, gives the Party Platter good snap without feeling rigid and dull.

The second step of the process was to extend the running length of the Party Platter to ensure that more edge was on the snow when turning, resulting in a more stable ride. We added volume to the tail to help give some substance to those slashes and aid in riding switch. Lastly, we've added more sizes to accommodate riders on the smaller side, starting as small as 138cm. For a shorter, wider board that strikes the balance between performance and playfulness, the Party Platter has all of the benefits needed to bring a whole new dimension for riding and turning your snowboard.







# MANIFEST

The Manifest is for riders putting their gear through the harshest conditions, weather or not.



pays tribute to fallen K2 Snowboarding rider Aaron Robinson in both name and personality. Dynamic, fun loving, and progressive, the Manifest hits the freeride nail right on the head.

### **MANIFEST**



An instant Team favorite, the Manifest is fluent in versatility and is truly a one board quiverkiller. A testament to K2's commitment to backcountry snowboarding and the freeride category, the Manifest is packed full of some of the best technology in snowboarding - making it agile, stable, and powerful. To perfect our new flagship, we relied heavily on the input from our most demanding Team riders - Curtis Ciszek, Matt Belzile, Jody Wachniak, and Johnny Brady. They spoke and we listened, which helped us solidify the Manifest as a rugged do-it-all snowboard that crushes whatever you put in front of it with unparalleled expertise.








First formed in 2003, the Alliance™ is the most established women's feedback and design group in the industry. 2019 marks a major turning point in the energy and direction of the Alliance™ with the addition of new members. This new energy can be seen in each in every one of our women's







### **COLD SHOULDER**

We know that it might sound a bit cliche, but the Cold Shoulder is truly the one board that can do it all. A Directional Camber Baseline™ helps make the Cold Shoulder feel lively and energetic in and out of turns and stable on hard pack. A set back stance and a slightly tapered outline aids in easy turn initiation and effortless float in powder. Inside, we've added our women's-specific Rhythm Core™ and our Integrated Carbon Glass™ to ensure that this all-terrain ripper is ready to take on anything that is put in front of it.



Designed to be a fully-fledged all-mountain explorer specifically for women.





A streamlined take on a classic freestyle snowboard, the Medium is the perfect intersection of refinement and high performance. The concept of the Medium came from the mind of Jake Kuzyk himself. A true snowboarder's snowboarder, Jake is understated, meticulous, and incredibly hard working, and our engineers set out to mirror those distinctive traits when creating the Medium.

Through a few revisions, we worked with Jake to find the perfect combination of a classic outline, a snappy core, and an overall nimble feel - and out came the Medium. A sintered base, snappy trim-blend core, Carbon DarkWeb™, and an bombproof Inked Glass™ topsheet all work together to create a premium twintip that packs a bunch of power and can take on on any task.

The epitome of premium freestyle, the Medium is built to live up to Jake Kuzyk's standards.



### **JAKE KUZYK**

Arguably one of the most influential snowboarders of his generation, Jake Kuzyk has carved his own path in snowboarding through originality and staying true to his beliefs - both on and off snow. He's been a part of K2 Snowboarding for close to a decade and his influence weighs heavy on our brand. Detail oriented in everything that he does, his approach to snowboarding cloaks complexity and power in a seemingly subtle and effortless jacket.



### **RUSS POPE**

When creating the Medium, we knew that we needed to reach out to Russ Pope. Russ' artwork is the perfect compliment to Jake's style and snowboarding, as well as K2 Snowboarding as a brand - the product of the right amounts of raw talent, hard work, and attention to detail. Hailing from Central California and currently calling New England home, Russ Pope has been experiencing the world through art and skateboarding for more than four decades. Learn more about Russ Pope and his artwork: https://www.russpope.com









For the open minded. The Enjoyers Collection is an assortment of slope tools created with fun on the mind and the need to provide truly unique turning experiences.

### SIMPLE PLEASURES

The Simple Pleasures was created for those that love the feeling of a long powder turn and setting rail on a groomed run. A Directional Camber Baseline™ and tapered shape works in harmony with a wider profile, making it feel right at home floating through the deep stuff or weaving through trees.



### **KEY FEATURES**

Directional Camber Baseline™
Bambooyah™ Core
Biax Glass
Volume Shift™
Carbon Infused 5500 Sintered
Base
2x4 Inserts

# FLEX / FEEL PLAYFUL PRECISE THE PRINCIPLE STRACE IN STRACE IN WITH RANGE LBS WITH RANGE IN STRACE IN ST

### **OVERBOARD**

The Overboard was created with the philosophy that there is truly one size to rule them all. The tapered profile and narrow tail of the Overboard are rounded out by a broad nose for float - it is also packed with twenty stringers of tip to tail carbon woven into the fiberglass for unwavering stability.



### KEY FEATURES Directional Combination

Camber Baseline™

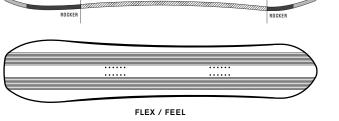
BAP Core
ICG 20 Triax Glass with

Carbon

Volume Shift™

Sintered 4000 Base

2x4 Inserts



			FLEX / F	EEL			
		PLAYFUL			PRECIS	SE	
F CM	FEE EDGE CM	TIP/WAIST/TAIL MM	SIDECUT M	STANCE IN	SETRACK IN	WT RANGE LRS	WT RAN

32.9 - 26.7 - 28.5

### **COOL BEAN**

Built to be ridden short, the profile of the Cool Bean packs a lot of volume into a small package. Nimble and playful, the Cool Bean is streamlined and versatile by design; feeling comfortable on groomers, in the trees, and riding powder.



FLAT
ROCKER
ROCKER
FLAT
ROCKER

PLAYFUL			I	SE			
SIZE CM	EFF. EDGE CM	TIP/WAIST/TAIL MM	SIDECUT M	STANCE IN	SETBACK IN	WT RANGE LBS	WT RANGE K
138	96.50	31.0 - 27.5 - 29.7	7.3	19"	Custom	100 - 180+	45 - 82+
144	101.60	33.0 - 28.7 - 31.00	7.4	21"	Custom	120 - 220+	54 - 100+
150	100 70	22.0 00.7 21.00	7.0	00"	0	140 000	04 104



### PARTY PLATTER | ALL NEW

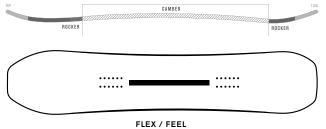
The updated Party Platter features a longer running length and more volume in the tail than its predecessor. Requested and tested by our Team, we've added a little bit of snap by coupling our Ollie Bar™ with a Directional Combination Camber Baseline™ and made switch riding more friendly by reducing taper.



### KEY FEATURES Directional Combination

Camber Baseline™
BAP Core
Biax Glass
Ollie Bar™
Volume Shift™
Sintered 4000 Base
2x4 Inserts






		PLAYFUL		PRECISE				
SIZE	CM EFF. EDGE CM	TIP/WAIST/TAIL MM	SIDECUT M	STANCE IN	SETBACK IN	WT RANGE LBS	WT RANGE KG	
13	8 95.00	28.1 - 24.7 - 27.1	7.8	20"	CENTERED	120 - 200+	54 - 91+	
14	2 97.00	28.9 - 25.4 - 28.0	7.8	21"	CENTERED	130 - 230+	59 - 104+	
14	7 101.00	30.0 - 26.2 - 29.0	7.8	21"	CENTERED	130 - 230+	59 - 104+	
15	2 104.00	31.0 - 27.0 - 30.0	7.8	22"	CENTERED	130 - 230+	59 - 104+	
15	7 100.00	22 0 27 0 21 0	7.0	99"	CENTEDED	120 920.	EO 104 .	







We've been making snowboards for more than three decades, and have always strived to use the best materials and processes possible to give our customers a quality ride. Each and every model in the 19/20 collection was designed from experience and shaped for your amusement.

### **JOYDRIVER**

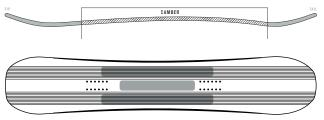
The K2 Joydriver is stable, precise, and isn't scared to take the wheel in the most intense situations. Full of technology to keep delivering for the most demanding snowboarders, the Joydriver is packed full of a bombproof Bambooyah™ core, durable Honeykomb™, and ICG™ for added snap and stability.



### **KEY FEATURES**

Directional Camber Baseline™
Bambooyah™ Core
ICG 20 Triax Glass with Carbon
Honeykomb™
Sintered 4000 Base
2x4 Inserts





FL	ΕX	/	FΕ	EL

		PLAYFUL	PRECISE				
SIZE CM	EFF. EDGE CM	TIP/WAIST/TAIL MM	SIDECUT M	STANCE IN	SETBACK IN	WT RANGE LBS	WT RANGE KG
156	119.40	29.2 - 24.8 - 28.9	8.0	22"	0.75"	120 - 200+	54 - 91+
159	121.90	29.6 - 25.0 - 29.3	8.1	22"	0.75"	130 - 230+	59 - 104+
162	124.50	29.9 - 25.2 - 29.6	8.2	23"	0.75"	130 - 230+	59 - 104+
158W	121.90	30.9 - 26.3 - 30.6	8.1	22"	0.75"	130 - 230+	59 - 104+
163W	124.50	31.3 - 26.6 - 31.0	8.2	23"	0.75"	130 - 230+	59 - 104+

### **MANIFEST**

An instant team favorite. The Manifest pays tribute to fallen K2 Snowboarding family member Aaron Robinson in both name and personality. Dynamic, fun loving, and progressive, the Manifest is an all-mountain directional twin that hits the sweet spot with flex, sidecut, and Baseline<sup>TM</sup>.



### KEY FEATURES

Directional Combination

Camber Baseline™

BAP Core

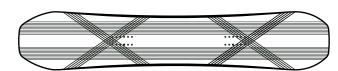
ICG™ 20 Triax Glass with Carbon

Carbon DarkWeb™

Sintered 4000 Base

2x4 Inserts





### FLEX / FEEL

		PLAYFUL					
SIZE CM	EFF. EDGE CM	TIP/WAIST/TAIL MM	SIDECUT M	STANCE IN	SETBACK IN	WT RANGE LBS	WT RANGE KG
153	116.80	29.0 - 24.8 - 29.0	8.6	20"	0.75"	120 - 190+	54 - 86+
156	119.30	29.4 - 25.0 - 29.4	8.7	21"	0.75"	130 - 200+	59 - 91+
159	121.90	29.7 - 25.2 - 29.7	8.8	21"	0.75"	130 - 210+	59 - 95+
162	124.40	30.0 - 25.4 - 30.0	8.9	22"	0.75"	130 - 210+	59 - 95+
157W	119.30	30.3 - 26.0 - 30.3	8.7	21"	0.75"	130 - 200+	59 - 91+
160W	121.90	30.7 - 26.2 - 30.7	8.8	21"	0.75"	130 - 210+	59 - 95+
164W	127.00	31.2 - 26.4 - 31.2	8.9	22"	0.75"	140 - 230+	64 - 104+

### MEDIUM | ALL NEW

We worked with Jake Kuzyk to construct a snowboard that lives up to his standards - so we built the Medium. Packed with carbon to be snappy, a Twin Cambered Baseline™ to remain nimble, and our Inked Glass™ topsheet to make this board lightweight and durable: the Medium is the epitome of premium freestyle.

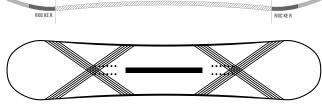


### KEY FEATURES

Twin Camber Baseline™
BAP Core
Ollie Bar™
Inked Glass™ Topsheet
Triax Glass
Carbon DarkWeb™
Sintered 4000 Base
2x4 Inserts




CAMBE R



### FLEX / FEEL

		PLAYFUL			PRECIS	SE	
SIZE CM	EFF. EDGE CM	TIP/WAIST/TAIL MM	SIDECUT M	STANCE IN	SETBACK IN	WT RANGE LBS	WT RANGE
149	116.76	28.7 - 24.4 - 28.67	7.7	21"	Centered	110 - 190+	50 - 86+
152	119.30	28.9 - 24.5 - 28.9	7.8	21"	Centered	120 - 190+	55 - 86+
155	121.84	29.2 - 24.7 - 29.2	7.9	22"	Centered	130 - 200+	59 - 91+
157	124.38	29.9 - 24.9 - 29.6	8.0	22"	Centered	130 - 210+	59 - 95+
159	126.92	29.9 - 25.1 - 29.9	8.1	23"	Centered	150+	68+
154W	121.84	30.4 - 25.9 - 30.4	7.9	22"	Centered	140 - 230+	63 - 104
158W	124.38	30.8 - 26.1 - 30.8	8.0	22"	Centered	150+	68+
160W	126.96	31.1 - 26.3 - 31.1	8.1	23"	Centered	160+	73+



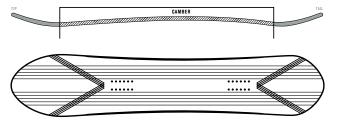


### **EIGHTY SEVEN**

A board that truly embodies the spirit of K2 Snowboarding, the Eighty Seven features a Bambooyah  $^{\!\scriptscriptstyle\mathsf{TM}}$  core, carbon fiber additives, and a tapered profile. A wider waist width and a tight sidecut make the Eighty Seven smooth, snappy,



SHAPE / BASELINE



FLEX / FEEL

	PLAYFUL			PRECISE						
SIZE CM	EFF. EDGE CM	TIP/WAIST/TAIL MM	SIDECUT M	STANCE IN	SETBACK IN	WT RANGE LBS	WT RANGE KG			
150	109.20	29.8 - 25.7 - 28.8	7.5	21"	0.75"	110 - 180+	50 - 82+			
153	111.76	30.0 - 25.9 - 29.0	7.6	21"	0.75"	120 - 190+	54 - 86+			
155	114.30	30.6 - 26.2 - 29.6	7.7	22"	0.75"	120 - 200+	54 - 91+			
157	116.84	31.1 - 26.4 - 30.7	7.8	22"	0.75"	130 - 210+	59 - 95+			
160	119.40	31.3 - 26.7 - 30.3	7.9	23"	0.75"	140 - 230+	64 - 104+			

### **BOTTLE ROCKET**

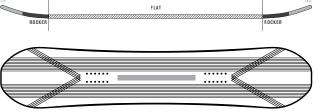
Built on a mid-wide outline with a long sidecut radius, the Bottle Rocket is a team favorite for street missions, park laps, and those slushy summer days on the glacier. A predictable Twin Rocker Baseline™ makes spinning and pressing a breeze, while carbon additions give the Bottle Rocket the perfect amount of snap.



### **KEY FEATURES**

Twin Rocker Baseline™ BAP Core ICG 20 Triax Glass with Carbon Ollie Bar™ Carbon Torque Forks™ Sintered 4000 Base 2x4 Inserts





FLEX / FEEL

1	PLAYFUL		ı		PRECI	1	
SIZE CM	EFF. EDGE CM	TIP/WAIST/TAIL MM	SIDECUT M	STANCE IN	SETBACK IN	WT RANGE LBS	WT RANGE KG
148	111.80	29.8 - 25.7 - 29.8	7.4	21"	Centered	110 - 180+	50 - 82+
152	114.30	30.1 - 25.9 - 30.1	7.5	22"	Centered	120 - 190+	54 - 86+
156	116.80	30.4 - 26.1 - 30.4	7.6	22"	Centered	120 - 220+	54 - 100+
160	119.40	30.8 - 26.3 - 30.8	7.7	23"	Centered	130 - 230+	59 - 104+

### **BROADCAST**

The one board to build your quiver around. Carefully calculated in design, this is the perfect tool if you're looking for a go-anywhere, do-anything snowboard. Versatile in shape and construction, the Broadcast boasts a comfortable sidecut, hard sintered base, and tip to tail carbon stringers for stability.

**KEY FEATURES** 

Sintered 4000 Base

BAP Core

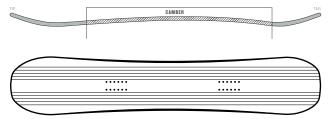
2x4 Inserts

Directional Camber Baseline™

ICG 10 Biax Glass with Carbon



### SHAPE / BASELINE



### FLEX / FEEL

	PLAYFUL				I				
SIZE CM	EFF. EDGE CM	TIP/WAIST/TAIL MM	SIDECUT M	STANCE IN	SETBACK IN	WT RANGE LBS	WT RANGE KG		
153	116.80	29.0 - 24.6 - 28.6	7.9	21"	0.75"	120 - 200+	54 - 91+		
156	119.30	29.2 - 24.8 - 28.9	8.0	22"	0.75"	120 - 200+	54 - 91+		
159	121.90	29.6 - 25.0 - 29.3	8.1	22"	0.75"	130 - 230+	59 - 104+		
162	124.50	29.9 - 25.2 - 29.6	8.2	23"	0.75"	130 - 230+	59 - 104+		
158W	121.90	30.9 - 26.3 - 30.6	8.1	22"	0.75"	130 - 230+	59 - 104+		
163W	124.50	31.3 - 26.6 - 31.0	8.2	23"	0.75"	130 - 230+	59 - 104+		

### **AFTERBLACK**

Feeling just as comfortable pressing a rail as it does tracking into the biggest jump in the park, the Afterblack quickly became THE choice for our Team pushing the freestyle envelope. A sintered base, snappy core, and Carbon DarkWeb™ all work in harmony to provide snap while keeping a playful feel.

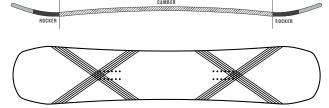


### KEY FEATURES

Twin Combination Camber Baseline<sup>™</sup>
BAP Core
Triax Glass
Carbon DarkWeb<sup>™</sup>
Sintered 4000 Base
2x4 Inserts



SHAPE / BASELINE



### FLEX / FEEL

l		I					
SIZE CM	EFF. EDGE CM	TIP/WAIST/TAIL MM	SIDECUT M	STANCE IN	SETBACK IN	WT RANGE LBS	WT RANGE KG
149	111.76	28.5 - 25.0 - 28.9	8.0	20"	Centered	110 - 180+	50 - 82+
151	115.00	29.2 - 25.1 - 29.2	8.1	21"	Centered	120 - 190+	54 - 86+
154	116.84	29.5 - 25.2 - 29.5	8.1	21"	Centered	120 - 190+	54 - 86+
157	119.00	29.8 - 25.4 - 29.8	8.2	22"	Centered	130 - 200+	59 - 91+
160	122.00	30.1 - 25.7 - 30.1	8.2	22"	Centered	130 - 220+	59 - 100+
156W	119.00	30.5 - 26.1 - 30.5	8.1	21"	Centered	130 - 220+	59 - 100+
159W	121.00	30.9 - 26.3 - 30.9	8.2	22"	Centered	130 - 230+	59 - 104+

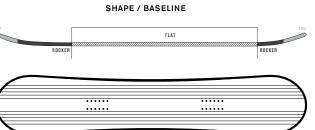
### **RAYGUN | NEW SHAPE**

With a new shape for 2019, we aimed to put a modern take on a classic outline. Designed to be forgiving and fun, the Raygun doesn't skimp on performance either: it comes packed with our ICG™ 10 Carbon Glass - integrated carbon stringers running the length of the board for added pop and stability without any rigidity.



### **KEY FEATURES**

Directional Rocker Baseline™
Aspen Core
ICG 10 Biax Glass with
Carbon
2000 Extruded Base
2x4 Inserts



### FLEX / FEEL

ı		PLAYFUL	I	PRECISE				
SIZE CM	EFF. EDGE CM	TIP/WAIST/TAIL MM	SIDECUT M	STANCE IN	SETBACK IN	WT RANGE LBS	WT RANGE KG	
150	117	28.2 - 24.2 - 28.2	7.5	20"	0.75"	110 - 180+	50 - 82+	
153	117	28.7 - 24.5 - 28.7	7.9	21"	0.75"	120 - 190+	54 - 86+	
156	119	28.8 - 24.7 - 28.8	8.0	22"	0.75"	120 - 190+	54 - 86+	
159	122	29.1 - 24.9 - 29.1	8.1	22"	0.75"	130 - 200+	59 - 91+	
162	125	29.5 - 25.1 - 29.5	8.2	23"	0.75"	130 - 220+	59 - 100+	
157W	119	30.3 - 26.0 - 30.3	8.0	22"	0.75"	130 - 220+	59 - 100+	
160W	122	30.7 - 26.3 - 30.7	8.1	22"	0.75"	130 - 220+	59 - 100+	
164W	127	31.3 - 26.6 - 31.3	8.2	23"	0.75"	140 - 230+	64 - 104+	

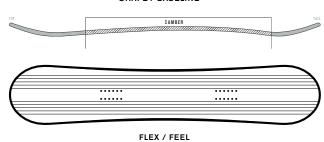
### RAYGUN POP | ALL NEW

We took the Raygun construction, updated the shape and complemented it with a Directional Camber Baseline™ - providing riders with increased control and elevated confidence. Tip to tail carbon stringers aid in pop and stability, and a low maintenance base makes this board ready to rip out of the box.



KEY FEATURES

Directional Camber Baseline™
Aspen Core
ICG 10 Biax Glass with
Carbon
2000 Extruded Base
2x4 Inserts



ı	PLAYFUL			PRECISE							
SIZE CM	EFF. EDGE CM	TIP/WAIST/TAIL MM	SIDECUT M	STANCE IN	SETBACK IN	WT RANGE LBS	WT RANGE K				
150	117	28.2 - 24.2 - 28.2	7.5	20"	0.75"	110 - 180+	50 - 82+				
153	117	28.7 - 24.5 - 28.7	7.9	21"	0.75"	120 - 190+	54 - 86+				
156	119	28.8 - 24.7 - 28.8	8.0	22"	0.75"	120 - 190+	54 - 86+				
159	122	29.1 - 24.9 - 29.1	8.1	22"	0.75"	130 - 200+	59 - 91+				
162	125	29.5 - 25.1 - 29.5	8.2	23"	0.75"	130 - 220+	59 - 100+				
157W	119	30.3 - 26.0 - 30.3	8.0	22"	0.75"	130 - 220+	59 - 100+				
160W	122	30.7 - 26.3 - 30.7	8.1	22"	0.75"	130 - 220+	59 - 100+				

31.3 - 26.6 - 31.3



### $\mathbf{W}\mathbf{W}\mathbf{W}$

A freestyle classic with a no-nonsense attitude. Tough as nails and ready for the abuse, the WWW features a p-tex topsheet for unrivaled durability, a playful flex pattern, and a Twin Camber Baseline™ for equal amounts pop and pressability.

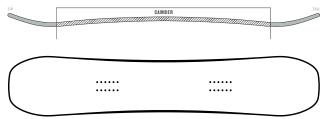


### **KEY FEATURES**

Twin Camber Baseline™ Aspen Core Biax Glass 2000 Extruded Base



SHAPE / BASELINE



### FLEX / FEEL

1	PLAYFUL			PRECISE				
SIZE CM	EFF. EDGE CM	TIP/WAIST/TAIL MM	SIDECUT M	STANCE IN	SETBACK IN	WT RANGE LBS	WT RANGE KO	
144	106.20	28.2 - 24.5 - 28.2	7.5	19"	Centered	110 - 180+	50 - 82+	
148	110.20	28.6 - 24.7 - 28.6	7.6	20"	Centered	120 - 190+	54 - 86+	
152	114.20	29.0 - 24.9 - 29.0	7.7	21"	Centered	120 - 190+	54 - 86+	
156	118.20	29.4 - 25.1 - 29.4	7.8	22"	Centered	130 - 200+	59 - 91+	
151W	113.20	30.1 - 26.0 - 30.1	7.7	22"	Centered	120 - 190+	54 - 86+	
154W	116.20	30.4 - 26.2 - 30.4	7.8	22"	Centered	130 - 200+	59 - 91+	
157W	119.20	30.7 - 26.4 - 30.7	7.9	23"	Centered	130 - 200+	59 - 91+	

### **STANDARD**

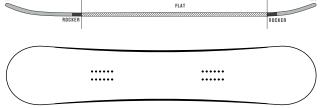
The perfect companion to master linking those first turns, sliding that first box, and boosting those first airs. Designed with progression on the mind, the Standard features a predictable sidecut atop our Catch-Free Rocker Baseline™ and a low-maintenance base, so all you have to focus on is snowboarding.



### **KEY FEATURES**

Catch-Free Rocker Baseline™ Aspen Core Biax Glass 2000 Extruded Base





FLEX	/ I	FE	EL
------	-----	----	----

	PLAYFUL		PRECISE			·	
SIZE CM	EFF. EDGE CM	TIP/WAIST/TAIL MM	SIDECUT M	STANCE IN	SETBACK IN	WT RANGE LBS	WT RANGE KO
147	116.80	28.7 - 24.5 - 28.7	7.9	20"	0.75"	110 - 190+	50 - 86+
152	119.30	29.0 - 24.7 - 29.0	8.0	21"	0.75"	120 - 200+	54 - 91+
155	121.90	29.3 - 24.9 - 29.3	8.1	21"	0.75"	120 - 200+	54 - 91+
158	124.40	29.7 - 25.1 - 29.7	8.2	22"	0.75"	130 - 210+	59 - 95+
156W	121.80	30.6 - 26.2 - 30.6	8.1	21"	0.75"	130 - 210+	59 - 95+
159W	126.90	31.3 - 26.5 - 31.3	8.2	22"	0.75"	130 - 220+	59 - 100+
163W	129.50	31.7 - 26.8 - 31.7	8.3	23"	0.75"	140 - 230+	64 - 104+



Inside our women's collection you will find female-specific shapes, cores, and sidecut profiles to optimize performance and comfort. The K2 Women's Alliance™ approves and we wouldn't have it any other way.

### **OUTLINE**

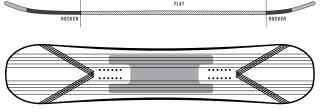
The K2 Outline is a stable medium flexing an all-mountain directional twin with a predictable sidecut and Directional Rocker Baseline™. Designed to both float in powder and hold its edge in the choppiest of conditions, our premiere women's model is packed full of a laundry list of next-level tech.



### **KEY FEATURES**

Directional Rocker Baseline™
Rhythm Core™
ICG™ 10 Biax Glass with
Carbon
Honeykomb™
Carbon Torque Forks™
Sintered 4000 Base
2x4 Inserts

### SHAPE / BASELINE



|--|

	PLAYFUL			PRECISE					
SIZE CM	EFF. EDGE CM	TIP/WAIST/TAIL MM	SIDECUT M	STANCE IN	SETBACK IN	WT RANGE LBS	WT RANGE KG		
146	114.20	28.1 - 24.1 - 28.1	7.4	19"	0.75"	100 - 170+	44 - 77+		
149	116.80	28.4 - 24.2 - 28.4	7.5	20"	0.75"	110 - 180+	50 - 82+		
154	119.10	28.9 - 24.2 - 28.9	7.9	21"	0.75"	110 - 190+	50 - 86+		

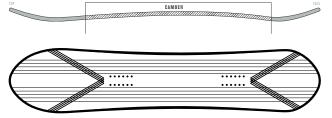
### **WILDHEART**

Looking for a committed powder-hungry soulmate? Perfect. A tight sidecut radius, tapered shape, and a Directional Camber Baseline™ gives the K2 Wildheart the ability to excel in powder, while it's women's-specific Rhythm Core™ and carbon additives make this board lively and fun when it gets on trail.



### KEY FEATURES

Directional Camber Baseline™
Rhythm Core™
ICG™ 10 Biax Glass with
Carbon
Carbon Torque Forks™
Sintered 4000 Base
2x4 Inserts



### FLEX / FEEL

			PLAYFUL					
	SIZE CM	EFF. EDGE CM	TIP/WAIST/TAIL MM	SIDECUT M	STANCE IN	SETBACK IN	WT RANGE LBS	WT RANGE KG
	141	101.60	29.0 - 25.0 - 29.0	6.8	19"	0.75"	90 - 160+	41 - 73+
	146	106.70	29.7 - 25.5 - 28.7	7.0	20"	0.75"	100 - 170+	45 - 77+
	151	111.80	30.5 - 26.0 - 29.5	7.2	21"	0.75"	110 - 190+	50 - 86+

### COLD SHOULDER | ALL NEW


The K2 Cold Shoulder is a slightly tapered, directional board that is designed to navigate the resort effortlessly. Integrated carbon stringers and a Directional Camber Baseline™ help with stability, while a little bit of rocker in the nose helps with float when it gets a little deeper.



### KEY FEATURES

Directional Camber Baseline™ Rhythm Core™ ICG™ 10 Biax Glass with Carbon Sintered 4000 Base 2x4 Inserts





### FLEX / FEEL

PLAYFUL			l	PRECISE					
SIZE CM	EFF. EDGE CM	TIP/WAIST/TAIL MM	SIDECUT M	STANCE IN	SETBACK IN	WT RANGE LBS	WT RANGE		
144	104.00	27.7 - 23.6 - 27.4	7.8	19"	0.75"	90 - 160+	41 - 73+		
147	107.00	28.1 - 23.9 - 27.8	7.8	19"	0.75"	100 - 170+	45 - 77-		
150	110.00	28.5 - 24.3 - 28.2	7.8	21"	0.75"	100 - 170+	45 - 77+		
153	116.80	28.9 - 24.6 - 28.6	7.9	21"	0.75"	120 - 200+	54 - 91+		





### LIME LITE

The Alliance™'s co-pilot for taking a freestyle approach to the entire resort.

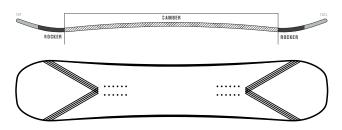
Carbon Torque Forks™ and camber between the feet aid in pop and stability, and a Rhythm Core™ with rocker in the tip and tail keep the Lime Lite board fun, forgiving, and predictable.



### **KEY FEATURES**

Twin Combination Camber
Baseline™
Rhythm Core™
Biax Glass
Carbon Torque Forks™
Sintered 4000 Base
2x4 Inserts





FLEX / FEEL	

PLAYFUL		ı	ı				
SIZE CM	EFF. EDGE CM	TIP/WAIST/TAIL MM	SIDECUT M	STANCE IN	SETBACK IN	WT RANGE LBS	WT RANGE KG
138	109.20	27.2 - 23.6 - 27.2	7.2	19"	Centered	90 - 160+	41 - 73+
142	111.70	27.5 - 23.8 - 27.5	7.3	19"	Centered	90 - 160+	41 - 73+
146	114.20	27.8 - 24.0 - 27.8	7.4	20"	Centered	100 - 170+	45 - 77+
149	116.80	28.4 - 24.2 - 28.4	7.5	20"	Centered	100 - 170+	45 - 77+
153	119.30	28.5 - 24.4 - 28.5	7.6	21"	Centered	110 - 190+	50 - 86+

### **BRIGHT LITE**

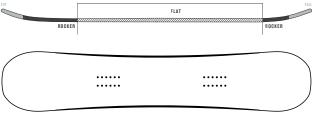
Putting the fun in function. We believe that if you want to ride somewhere, you should be confident that your snowboard can take you there. The K2 Bright Lite was designed to give you all of the performance that you need to conquer the hill, with a focus on having fun in each and every turn.



### KEY FEATURES

Directional Rocker Baseline™ Rhythm Core™ Biax Glass 2000 Extruded Base 2x4 Inserts





### FLEX / FEEL

PLAYFUL				PRECISE				
SIZE CM	EFF. EDGE CM	TIP/WAIST/TAIL MM	SIDECUT M	STANCE IN	SETBACK IN	WT RANGE LBS	WT RANGE KO	
138	108.30	27.5 - 23.7 - 27.5	7.1	18"	0.75"	90 - 160+	41 - 73+	
142	111.20	27.9 - 23.9 - 27.9	7.3	19"	0.75"	90 - 160+	41 - 73+	
146	111.70	28.4 - 24.1 - 28.4	7.4	19"	0.75"	100 - 170+	45 - 77+	
149	114.20	28.4 - 24.1 - 28.4	7.5	20"	0.75"	100 - 170+	45 - 77+	
153	122.10	28.9 - 24.5 - 28.9	7.8	21"	0.75"	110 - 190+	50 - 86+	


### FIRST LITE

The First Lite hits the sweet spot when it comes to instilling confidence and building a healthy base for new riders. Shaped for predictability and given a smooth flex, the First Lite features a Catch-Free Rocker Baseline™ for an inviting riding experience, allowing women to tackle their next challenge.



FLEX / FEEL

	PLAYFUL		I	I			
SIZE CM	EFF. EDGE CM	TIP/WAIST/TAIL MM	SIDECUT M	STANCE IN	SETBACK IN	WT RANGE LBS	WT RANGE KG
138	108.30	27.3 - 23.2 - 27.2	7.1	18"	Centered	90 - 160+	41 - 73+
142	111.20	27.6 - 23.4 - 27.4	7.3	19"	Centered	90 - 160+	41 - 73+
146	116.30	28.0 - 23.6 - 27.9	7.5	19"	Centered	100 - 170+	45 - 77+
150	118.80	28.3 - 23.8 - 28.2	7.7	20"	Centered	100 - 170+	45 - 77+
154	121.30	28.6 - 24.0 - 28.5	7.9	20"	Centered	110 - 190+	50 - 86+



Engineered for tackling the hill in both directions, the splitboards in our line pack tons of technology between their topsheets and sintered bases.

### MARAUDER | ALL NEW

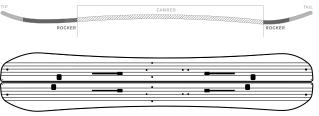
The Marauder splitboard is designed to head uphill with ease, and handle anything you put in it's way on the descent. A blunt nose and Directional Camber Baseline™ keep you locked into the skintrack for a quick ascent, while a tapered outline help give the Marauder float on the deepest of days.



### **KEY FEATURES**

Directional Combination Camber
Baseline™
BAP Core
ICG™ 10 Biax Glass with Carbon
Sintered 4000 Base
Splitrack™ Inserts
Package Complete with Board,
Skins, Risers, Hardware, and
Mountain Pucks





FLEX / FEEL

		PLAYFUL			PRECIS	SE	
SIZE CM	EFF. EDGE CM	TIP/WAIST/TAIL MM	SIDECUT M	STANCE IN	SETBACK IN	WT RANGE LBS	WT RANGE KO
147	108	28.5 - 23.8 - 28.1	7.7	20"	0.75"	90 - 160+	41 - 73+
151	111	29 - 24.2 - 28.6	7.7	21"	0.75"	120 - 190+	54 - 86+
156	115	29.7 - 24.8 - 29.3	7.7	22"	0.75"	120 - 190+	54 - 86+
159	117	29.9 - 25 - 29.5	7.7	22"	0.75"	130 - 210+	59 - 95+
162	119	30.2 - 25.2 - 29.8	7.7	23"	0.75"	130 - 210+	59 - 95+
158W	116	30.5 - 25.6 - 30.1	7.7	22"	0.75"	130 - 210+	59 - 95+
163W	120	31.4 - 26.4 - 31	7.7	23"	0.75"	130 - 210+	59 - 95+
166W	122	31.9 - 26.9 - 31.5	7.7	23"	0.75"	140 - 230+	64 - 104+

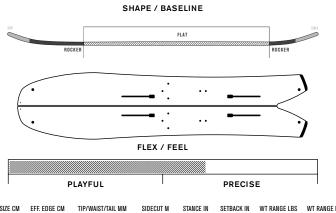
### **SPLIT BEAN**

Don't let the short length of the Split Bean fool you, the surface area on this 144cm is no slouch. Shorter, wider, and way more fun than the average splitboard, the Split Bean is nimble by nature and accels in wide open powder fields.



### **KEY FEATURES**

Directional Rocker Baseline™
BAP Core
Biax Glass
Sintered 4000 Base
Splitrack™ Inserts
Package Complete with Board,
Skins, Risers, Hardware, and
Mountain Pucks



# FAR OUT SPLIT BINDING

Rugged, reliable, and easy to use, the Far Out is a performance splitboard binding with a no-nonsense attitude. Developed alongside splitboard veterans Voile, the K2 Far Out features a durable lightweight aluminum chassis, pinless speed-rail mountain system, our comfortable Sender™ ankle strap, and one-tool adjustability.





BLACK

FLEX /	' FEEL
SOFT	STIFF

### **KEY FEATURES**

Aluminum K2 Splitboard-Specific Chassis
Pinless Speed-Rail Mounting System
Forward Lean Adj with Touring Mode
Sender™ Anklestrap
Perfect-Fit™ 2.0 Toe Strap
One-Tool Adjustment

S (4-7.5), M (8-10.5), L (11+)

### **BACKSIDE SKINS**

Trim to fit and toss 'em on your split, The K2 Backside Skins feature the innovative, minimalist design of the Z-Clip system to ensure a strong hold, reduce weight, and make transitions faster than ever.



### **KEY FEATURES**

Z-Clip Attachment Offset Skin Cutter Tip Hooks Tail Clasps

### **SWIFT STICK**

The Swift Stick is a no-nonsense splitboard pole that fits in your pack. The Swift Stick is a collapsable 4-segment pole that packs down to 13" long, making it the smallest volume splitboard pole on the market. This four-season pole also ships with a tip cap, so you can scope next winter's line, all summer long.




### **KEY FEATURES**

Collapsable 7075 Aluminum Shaft

No-Slip EVA Handle™Feature Bold™ - Feature Description Sabon Regular

SpeedLink Locking Mechanism





Bombproof and trusted in the harshest of conditions, K2 Snowboarding's bindings are designed for daily use and abuse. Known for their ease of use and on-board adjustability, we pride ourselves on the simplicity and durability of our foot retention devices.

### LIEN AT

The K2 Lien AT was developed to provide unmatched board feel and uninhibited board flex without sacrificing power transfer. The most customizable binding in the line, this binding features our tuneable TriPod™ chassis complete with heel LockOut Block as well as our Perfect Fit™ 2.0 toe strap and rugged Sender™ ankle strap.







FLEX / FEEL

SOFT STIFF

### **KEY FEATURES**

Tunable TriPod™ Chassis with LockOut Block
3° Canted Footbed
AT Opti™ Highback
Sender™ Ankle Strap
Perfect Fit™ 2.0 Toe Strap
100% Tool-Less Adjustment

M (5-9), L (8-12), XL (11-15)

### **FORMULA**

The "meat and potatoes" of the K2 Snowboarding binding offering, the Formula has been adopted by our Team as the go-to for all terrain enjoyment. The Formula is made up of a 3° canted footbed atop a glass-filled ProFusion™ chassis and wrapped up with a cushy ankle strap to keep you comfortable all day long.









SOFT STIFF

FLEX / FEEL

### **KEY FEATURES**

GF ProFusion™ Chassis
3° Canted Footbed
AT Nylon Highback
Custom Caddi™ with Neoprene Ankle Strap
Perfect Fit™ 2.0 Toe Strap
100% Tool-Less Adjustment

M (5-9), L (8-12), XL (11-15)





### LINE UP

Designed for the marriage of jibbing and surf style, the Line Up is the most forgiving binding in the K2 Snowboarding line. Our urethane Opti™ Highback, Bender™ ankle strap, and TriPod™ chassis all work in harmony to give riders the perfect tool for pressing rails and hunting out the white wave.

### **INDY**

The Indy is a durable go-anywhere do-anything binding that outperforms its price tag. Built using K2's tried and true ProFusion™ chassis, a sturdy asymmetrical highback, and a comfortable multi-layered ankle strap - this is the perfect binding to take your riding to the next level.

### **SONIC**

For snowboarders aiming at progression, the solid and reliable K2 Sonic binding is the obvious choice. A classic known for being fun and functional, the Sonic features our ProFusion™ chassis, cushy ankle strap, and tool-less adjustment, so all you need to worry about is pushing your riding.



FLEX / FEEL









FLEX / FEEL

SOFT STIFF

### **KEY FEATURES**

SOFT

TriPod™ Chassis
3° Canted Footbed

Opti™ Tweakback Highback
Bender™ Ankle Strap
Perfect Fit™ 2.0 Toe Strap

100% Tool-Less Adjustment

M (5-9), L (8-12), XL (11-15)

### KEY FEATURES

PC ProFusion™ Chassis
3° Canted Footbed
AT Nylon Highback
Custom Caddi™ Ankle Strap
Perfect Fit™ Toe Strap
100% Tool-Less Adjustment

M (5-9), L (8-12), XL (11-15)







FLEX / FEEL

SOFT STIFF

### **KEY FEATURES**

PC ProFusion™ Chassis
3° Canted Footbed
Polycarbonate Highback
Caddi™ Ankle Strap
Perfect Fit™ Toe Strap
100% Tool-Less Adjustment

M (5-9), L (8-12), XL (11-15)



Stronger than hell and ready for battle, K2 Snowboarding's women's binding offering is designed to take on anything that The Alliance™ puts in their path. Known for their ease of use and on-board adjustability, we pride ourselves on the simplicity and durability of our foot retention devices.

### HUE

Lively and luxurious, the Hue binding is a unique and customizable performance women's snowboard binding. The TriPod™ chassis allows true board flex, and the LockOut block works to aid in stability. Top it off with a 3D padded ankle strap and a new ergonomic highback, and you've got the complete package.





### FLEX / FEEL

SOFT	STIFF

### **KEY FEATURES**

100% Tool-Less Adjustment

Tunable TriPod™ Chassis with LockOut Block 3° Canted Footbed AT Nylon Highback 3D Ankle Strap with Neoprene Perfect Fit™ 2.0 Toe Strap

M (6-10)



### **MERIDIAN**

A Team favorite right from the start, the K2 Meridian has quickly become the most popular women's binding in the collection. Lightweight, durable, and pretty damn good lookin', the Meridian features an ergonomic highback, comfortable Bender™ ankle strap, and TriPod™ technology - offering uninterrupted board flex and extra mobility.









FLEX / FEEL

SOFT	STIFF	

### **KEY FEATURES**

TriPod™ Chassis
3° Canted Footbed
Tweakback™ Eclipse™ Highback
Bender™ Ankle Strap
Perfect Fit™ 2.0 Toe Strap
100% Tool-Less Adjustment

M (6-10)



### BEDFORD | ALL NEW

New for 2019, the Bedford is a mid-flexing all-mountain binding designed specifically for women. Built using K2's tried and true A-Line™ chassis, a canted highback, and a plush multi-layered ankle strap - the Bedford is designed to keep you comfortable and take on anything you put in its path.







FLEX / FEEL

### **KEY FEATURES** A-Line Chassis™

3° Canted Footbed Polycarbonate Highback Custom Caddi™ Ankle Strap

Perfect Fit™ 2.0 Toe Strap

100% Tool-Less Adjustment

S (3-6), M (6-9), L (9+)

### **CASSETTE**

Giving riders the perfect blend of comfort and control, the K2 Cassette is designed specifically for women looking to explore the mountains. Offering performance features beyond its price range, the Cassette features our durable A-Line™ chassis, and a full padded footbed to absorb vibration and ensure a









FLE	X / FEEL
COLL	STIFF

### **KEY FEATURES**

A-Line™ Chassis

3° Canted Footbed

Performance Tweakback™

Caddi™ Ankle Strap

Perfect Fit™ Toe Strap 100% Tool-Less Adjustment

S (3-6), M (6-9), L (9+)







Ease of entry without sacrificing any performance, K2's Cinch Technology makes getting in and out of your bindings as easy as pie. Less time tinkering, more time burning turns - simple as that.

### **CINCH TS**

Superior engineering, innovation, and progression at it's finest. Our most versatile and responsive convenience binding, the K2 Cinch TS specializes in power transfer without inhibiting board flex.

### **CINCH TC**

The K2 Cinch TC is a mid-flexing convenience binding that focuses on comfort and ease of use. Tool-less adjustability allows you to fine tune the fit, and the canted footbed aligns your body to take on anything that the mountain may throw your way.







GUNMETAL

FLEX / FEEL

### **KEY FEATURES**

Cinch™ Technology TriPod™ Chassis AT Nylon Highback 3° Canted Footbed Bender Ankle Strap Perfect Fit™ Toe Strap

M (5-9), L (8-12), XL (11-15)



FLEX /	' FEEL

### **KEY FEATURES**

Cinch™ Technology GF ProFusion™ Chassis AT Nylon Highback 3° Canted Footbed Caddi™ Ankle Strap Perfect Fit™ Toe Strap

M (5-9), L (8-12), XL (11-15)

### **CINCH TRYST**

We packed all of the luxury, comfort, ease of use, and convenience that we could into one package, called it the K2 Tryst, and it looks damn good. Pairing our Cinch™ technology with our customizable TriPod™ chassis gives women natural flex and mobility, with the ease of a rear-entry binding.






FLEX / FEEL

### **KEY FEATURES**

Cinch™ Technology TriPod™ Chassis Polycarbonate Highback 3° Canted Footbed Bender Ankle Strap Perfect Fit™ Toe Strap

M (6-10), L (9+)





Winning With Fit. Each and every boot in the 2019 collection from K2 Snowboarding features a 1-to-1 last and is meticulously packed full of features to provide the best possible performance and user experience. Plus...they look damn good.

# TARO TAMAI SNOWSURFER

A premium and technical take on a softer flexing snowboard boot. The K2 Taro Tamai Snowsurfer boot comes complete with our 6+3 Last, a rugged Vibram® RollSole and an Intuition® SpaceHeater™ liner. New for 2019, we've introduced a removable 3-Point Harness, allowing you to micromanage your fit.

FLEX / FEEL

KEY FEATURES
H3 BOA® Focus Lacing

Premium Synthetics

3D Dual Density Footbed

Removable 3-Point Harness Liner Lacing

Vibram® RollSole with Harshmellow™

6-12 (1/2 Sizes 7, 8, 9, 10, 11)

Rubber Reinforced Flex Zone Upper with HDR

Intuition® Pro Foam 3D Liner with SpaceHeater™

### **ASPECT**

Built for the most demanding missions, the K2 Aspect is one of the most sophisticated pieces in our product offering. Burly in design and stiffer in flex, the Aspect is packed with a heat radiating Intuition® SpaceHeater™, BOA® Conda™ heel retention system, and a cramp-on compatible Vibram® Mountaineer outsole.

## THRAXIS

Achieving peak performance is the Thraxis' game. A force to be reckoned with both in bounds and in the backcountry, the K2 Thraxis features a heat capturing Intuition® SpaceHeater™ liner, BOA® Conda™ heel retention system, and dual zone BOA® focus exterior closure





FLEX / FEEL

SOFT	STIFF

### **KEY FEATURES**

Traditional Lacing
Full Grain Leather Upper with Endo™ 2.0
Intuition® Pro Foam 3D Liner with SpaceHeater™
BOA® Conda™ Liner Lacing
3D Dual Density Footbed
Vibram® Mountaineer Outsole

7-13 (1/2 Sizes 8, 9, 10, 11)





FLEX / FEEL

SOFT	STIFF

### **KEY FEATURES**

H3 BOA® Focus Lacing
Rubber Reinforced Flex Zone Upper with Endo™ 2.0
Intuition® Pro Foam 3D Liner with SpaceHeater™
BOA® Conda™ Liner Lacing
3D Dual Density Footbed
Vibram® V4 Outsole with Harshmellow™

6-13 (1/2 Sizes 6, 7, 8, 9, 10, 11)

### RZ)



### **HOLGATE | ALL NEW**

Simply put, the K2 Holgate was built for the riders that are tough on their gear and demand response when they are ready to charge. In order to welcome the Holgate to family, we packed it full of an endless list of features; Intuition® SpaceHeater™ liner, BOA® Conda™ heel retention system, Endo™ 2.0, and a beefy Vibram® V4 outsole.

FLEX / FEEL

KEY FEATURES
H3 BOA® Coiler Lacing

BOA® Conda™ Liner Lacing

Rubber Reinforced Articulating Cuff Upper with Endo™ 2.0

Intuition® Pro Foam 3D Liner with SpaceHeater™

Vibram® V4 Outsole with Harshmellow™

6-13 (1/2 Sizes 6, 7, 8, 9, 10, 11)

### **RENIN**

The K2 Renin blends a classic silhouette, technology that matters, and a fit that wins time and time again. Our BOA® Mobility Conda™ is wrapped around an Intuition® Pro Foam 3D Liner and works in harmony with a softer Flex Zone upper. We added a Vibram® RollSole to give the Renin increased lateral mobility to help channel surf style vibes and ensure good times.







FLEX / FEEL

SOFT STIFF

### **KEY FEATURES**

H3 BOA® Coiler Lacing
Rubber Reinforced Flex Zone Upper with HDR Premium Synthetics
Intuition® Pro Foam 3D Liner
BOA® Mobility Conda™ Liner Lacing
3D Dual Density Footbed

Vibram® RollSole Outsole with Harshmellow ™

7-13 (1/2 Sizes 8, 9, 10, 11)

### **ENDER**

We created the K2 Ender to bring a durable, rugged premium all-mountain freestyle boot to the market. The Vibram® V4 Outsole with Harshmellow ™ grips for hiking and softens impact, the Intuition® Pro Foam 3D Liner and BOA® Mobility Conda™ provide an unrivaled fit, and K2's ™ 2.0 construction makes the Ender ready for the long haul.





BLACK

### FLEX / FEEL

SOFT STIFF

### **KEY FEATURES**

Traditional Lacing
Rubber Reinforced Articulating Cuff Upper with Endo™ 2.0
Intuition® Pro Foam 3D Liner
BOA® Mobility Conda™ Liner Lacing
3D Dual Density Footbed
Vibram® V4 Outsole with Harshmellow ™

7-13 (1/2 Sizes 8, 9, 10, 11)

### **MAYSIS HEAT**

By adding a Therm-ic™ Heating System and Intuition® Pro Foam 3D Liner with SpaceHeater™ to the K2 Maysis, we've created a premium offering to the industry's best selling boot, keeping you warm and comfortable on the most frigid of days.





FLEX / FEEL

SOFT	STIFF	

### **KEY FEATURES**

H3 BOA® Coiler Lacing

Articulating Cuff Upper with Endo™ 2.0

Intuition® Pro Foam 3D Liner with SpaceHeater™ with Therm-ic™

Heating System

BOA® Conda™ Liner Lacing

3D Formed EVA Footbed

Vibram® Pro Light Outsole

7-13 (1/2 Sizes 8, 9, 10, 11)

### MAYSIS & MAYSIS WIDE

Known and loved for its fit and ease of use, the K2 Maysis is loaded with a feature set well above its competition. The Maysis features an articulating cuff that is paired with K2's Endo™ 2.0 construction to eliminate shell distortion while retaining support and stability. Internally, an Intuition® Control Foam liner works with our BOA® Conda™ for unrivaled fit and on the fly adjustability.

### **BOUNDARY**

Comfortable, dependable, and stylish, the K2 Boundary's unique zonal BOA® Lacing, an Intuition® Control Foam 3D Liner and a 3-Point Harness for those that like to micromanage the fit of their snowboard boot. Underfoot, a Rubber Light outsole is injected with Harshmellow™ to keep you exploring new terrain, even after the lifts stop running.





### FLEX / FEEL

SOFT	STIFF	

### **KEY FEATURES**

H3 BOA® Coiler Lacing
Rubber Reinforced Articulating Cuff Upper with Endo™ 2.0
Intuition® Control Foam 3D Liner
BOA® Conda™ Liner Lacing
3D Formed EVA Footbed
Vibram® Pro Light Outsole

BROWN

FLEX / FEEL

Black: 5-15 (½ Sizes 5, 6, 7, 8, 9, 10, 11)
Brown: 7-13 (1/2 Sizes 8,9,10,11)
Maroon: 7-13 (1/2 Sizes 8,9,10,11)
Maysis (Wide) Black: 6-13 (½ Sizes 6, 7, 8, 9, 10, 11)

### KEY FEATURES

H3/M3 Zonal BOA® Lacing
Articulating Cuff Upper with HDR Premium Synthetics
Intuition® Control Foam 3D Liner
3-Point Harness Liner Lacing
3D Formed EVA Footbed
Rubber Light Outsole with Harshmellow™

Black: 7-13 (½ Sizes 8, 9, 10, 11) Green: 7-13 (½ Sizes 8, 9, 10, 11)

### LEWISTON | ALL NEW

A new silhouette from K2 Snowboarding, the Lewiston is a highly-responsive, mid-flexing boot. An articulating cuff helps to eliminate shell distortion and a 3-Point Harness wrapped around heat moldable Intuition® Control Foam 3D Liner provides an unreal fit while keeping you warm, dry, and comfortable. To top it all off, our new RollSole outsole yields extra mobility in a best-of-both-worlds package; rubber for performance, phylon for weight reduction.





### FLEX / FEEL

SOFT	STIFF

### **KEY FEATURES**

H3 BOA® Coiler Lacing
Articulating Cuff Upper
Intuition® Control Foam 3D Liner
3-Point Harness Liner Lacing
3D Formed EVA Footbed
RollSole Outsole

Black: 6-15 (½ Sizes 8, 9, 10, 11) Grey: 7-13 (½ Sizes 8, 9, 10, 11) Camo: 7-13 (½ Sizes 8, 9, 10, 11)





### **DARKO**

The face of freestyle for over a decade, we've updated the tried-and-true K2 Darko with our new RollSole outsole to reduce weight and add lateral mobility (for tweaking grabs, obviously). Smooth flexing thanks to it's articulated cuff, the Darko features an Intuition® Comfort Foam liner, BOA® Mobility Conda™ heel harness, and a dependable traditional lacing system.

FLEX / FEEL

### RAIDER

Redesigned for 2019, the K2 Raider has an unrivaled out of the box fit. The Raider features a heat moldable Intuition® Comfort Foam 3D Liner and Fast-In liner lacing system - the proven formula for all day warmth and comfort. Top it all off with a hassle-free H3 BOA® Coiler lacing system, and you've got yourself a winner...or the K2 Raider







FLEX / FEEL

SOFT	STIFF

### **KEY FEATURES**

Traditional Lacing
Articulating Cuff Upper
Intuition® Comfort Foam 3D Liner
BOA® Mobility Conda™ Liner Lacing
Die Cut EVA Footbed
RollSole Outsole

Black: 6-13 (½ Sizes 8, 9, 10, 11) Navy: 7-13 (½ Sizes 8, 9, 10, 11) Pope: 7-13 (½ Sizes 8, 9, 10, 11

### KEY FEATURES

H3 BOA® Coiler Lacing
Flex Zone Upper
Intuition® Comfort Foam 3D Liner
Fast-In Liner Lacing System
Die Cut EVA Footbed
Rubber Light Outsole

Black: 6-15 (1/2 Sizes 8, 9, 10 ,11) Brown: 7-13 (1/2 Sizes 8, 9, 10, 11)

### **MARKET**

Built to last, the K2 Market is a straightforward and comfortable snowboard boot designed to keep you on the hill until the chair stops spinning. A heat moldable Comfort Foam EVA liner and Fast-In liner lace keeps you warm while helping to customize the fit and a proven BOA® lacing system make adjusting the fit fast and easy.





### FLEX / FEEL

SOFT	STIFF

### **KEY FEATURES**

M1 BOA® Lacing
Flex Zone Upper
Comfort Foam EVA Liner
Fast-In Liner Lacing System
Die Cut EVA Footbed
Low-Pro Outsole

6-14 (1/2 Sizes 8, 9, 10 ,11)



Designed specifically for women, the collection of women's snowboarding boots from K2 all feature a 1-to-1 last, are packed full of features, and are sophisticated in appearance. Like seriously, they look really good.

### TT WOMEN'S **SNOWSURFER**

A premium and technical snowboard boot for the woman channeling snowsurf vibes. The K2 TT Women's is a softer flexing high-end boot that comes complete with our 6+3 Last, a rugged Vibram® RollSole and an Intuition® SpaceHeater™ liner. New for 2019, we've introduced a removable 3-Point Harness, allowing you to micromanage

### **ESTATE**

The K2 Estate is a mid-flexing women's snowboard boot that blends luxury, technology, and an unmatched fit. K2's BOA® Mobility Conda™ is wrapped around an Intuition® SpaceHeater™ Liner to keep you warm and comfortable, and is complimented with a softer Flex Zone upper and a Vibram® RollSole with Harshmellow™ to give riders extra mobility and vibration dampening.

# **CONTOUR**

The K2 Contour women's snowboard boot prides itself on fit and ease of use, and has a feature set that puts its technology well above its competition. The Contour features a Flex Zone upper that is paired with K2's Endo™ 2.0 construction to eliminate shell distortion while retaining support and stability. Internally, an Intuition® Control Foam liner works with our BOA® Conda™ for exceptional fit and on the fly adjustability.



FLEX / FEEL

**KEY FEATURES** H3 BOA® Focus Lacing

3D Dual Density Footbed

5-8 (1/2 Sizes 6, 7, 8)

Removable 3-Point Harness Liner Lacing

Intuition® Pro Foam 3D Liner with SpaceHeater™

Vibram® RollSole Outsole with Harshmellow ™

Rubber Reinforced Flex Zone Upper with HDR Premium Synthetics







### FLEX / FEEL

SOFT STIFF					

### **KEY FEATURES**

H3 BOA® Coiler Lacing HDR Premium Synthetics Flex Zone Upper with Endo™ 2.0 Intuition® Pro Foam 3D Liner with SpaceHeater™ BOA® Mobility Conda™ Liner Lacing 3D Dual Density Footbed Vibram® RollSole Outsole with Harshmellow ™

5-10 (1/2 Sizes 5, 6, 7, 8)





### FLEX / FEEL

COLL	CTIEE

### **KEY FEATURES**

H3 BOA® Coiler Lacing Flex Zone Upper with Endo™ 2.0 Intuition® Control Foam 3D Liner BOA® Conda™ Liner Lacing 3D Formed EVA Footbed Vibram® Pro Light Outsole

Black: 5-11 (1/2 Sizes 6, 7, 8, 9) Ice: 5-10 (1/2 Sizes 6, 7, 8, 9)





### KINSLEY | ALL NEW

The K2 Kinsley women's snowboard boot features a unique zonal BOA® closure system, a heat moldable Intuition® Control Foam 3D Liner and a 3-Point Harness for those that like to fine tune every aspect of the fit of their snowboard boot. Underfoot, a Rubber Light outsole is injected with with Harshmellow™ to keep you exploring new terrain every single weekend.

### **SAPERA HEAT**

By adding a Therm-ic<sup>™</sup> Heating System and Intuition® Pro Foam 3D Liner with SpaceHeater<sup>™</sup> to the K2 Sapera, we've created a premium mid-flex offering designed to keep you warm and comfortable on the most frigid of days.





BLACK

# FLEX / FEEL

### **KEY FEATURES**

H3/M3 Zonal BOA® Lacing
Flex Zone Upper with HDR Premium Synthetics
Intuition® Control Foam 3D Liner
3-Point Harness Liner Lacing
3D Formed EVA Footbed
Rubber Light Outsole with Harshmellow ™

5-11 (1/2 Sizes 6, 7, 8, 9)





SOFT	STIFF

FLEX / FEEL

### **KEY FEATURES**

H3 BOA® Coiler Lacing
Articulating Cuff Upper
Intuition® Pro Foam 3D Liner with SpaceHeater™ with Therm-ic™ Heating System
3-Point Harness Liner Lacing
3D Dual Density Footbed
RollSole Outsole

5-10 (1/2 Sizes 6, 7, 8, 9)

### **SAPERA**

A new silhouette on a K2 classic, the Sapera is mid-flexing boot for women who put their gear through the ringer. An articulating cuff helps to eliminate shell distortion and a 3-Point Harness wrapped around heat moldable Intuition® Control Foam 3D Liner provides an unreal fit while keeping you warm, dry, and comfortable. Underfoot, we've added our new RollSole outsole; allowing extra mobility in a best-of-both-worlds package; rubber for performance, phylon for weight reduction.





FLEX / FEEL

SOFT	STIFF

### **KEY FEATURES**

H3 BOA® Coiler Lacing
Articulating Cuff Upper
Intuition® Control Foam 3D Liner
3-Point Harness Liner Lacing
3D Dual Density Footbed
RollSole Outsole

Black: 5-11 (½ Sizes 6, 7, 8, 9) White: 5-10 (½ Sizes 6, 7, 8, 9)

### **HAVEN**

Time and time again, women choose the K2 Haven snowboard boot because of its unmatched out of the box fit. The Haven features a heat moldable Intuition® Comfort Foam 3D Liner and Fast-In liner lacing system - two critical pieces for all day warmth and comfort. We've topped it all off with a hassle-free H3 BOA® Coiler lacing system to make sure that tightening your boots is as easy as possible.









BURGUNDY

CK CHAMPAGNE

FLEX / FEEL

SOFT STIFF

### **KEY FEATURES**

H3 BOA® Coiler Lacing
Flex Zone Upper
Intuition® Comfort Foam 3D Liner
Fast-In Liner Lacing System
Die Cut EVA Footbed
Rubber Light Outsole

Black: 5-11 (½ Sizes 6, 7, 8, 9) Champagne: 5-10 (½ sizes 6, 7, 8, 9) Burgundy: 5-10 (½ Sizes 6, 7, 8, 9)

### **BELIEF**

Built for progression, the K2 Belief snowboard boot is a straightforward and comfortable snowboard boot designed to keep women on the hill until the resort closes. A heat moldable Comfort Foam EVA liner and Fast-In liner lace keeps you warm while helping to customize the fit and a proven BOA® lacing system make adjusting the fit fast and easy.






BLACE

FL	EX / FEEL

### **KEY FEATURES**

M1 BOA® Lacing
Flex Zone Upper
Comfort Foam EVA Liner
Fast-In Liner Lacing System
Die Cut EVA Footbed
Low-Pro Outsole

5-10 (1/2 Sizes 6, 7, 8)









### **CLICKER**<sup>TM</sup>

The proven interface. By adding a 3° canted footbed with a seamless EVA pad on top of our lightweight aluminum Clicker™ system, we've put a modern spin on the most time-tested step-in system on the market.



### FLEX / FEEL

SOFT STIFF

### **KEY FEATURES**

7075-T6 Aluminum Clicker™ chassis 3° Canted Seamless EVA Footbed Footbed Clicker™ Universal Mini Disc

### COMPASS CLICKER<sup>TM</sup>

Designed with expeditions in mind, the Compass Clicker™ boot ensures that you beat your friends to those untouched pockets of snow. Packed with the best of tech, the Compass features our Endo™ construction, a BOA® Conda™ heel retention system, and an Intuition® Control Foam liner.





BLACK

### FLEX / FEEL

SOFT STIFE

### **KEY FEATURES**

H3 BOA®Coiler Lacing
Flexzone Upper Upper with HDR Premium Synthetics and Endo™ 2.0
Intuition®Control Foam 3D Liner
BOA®Conda™ Liner Lacing
3D Dual Density Footbed
Clicker™ Light Outsole

4-13 (1/2 Sizes: 5, 6, 7, 8, 9, 10, 11)




FRODUCT PRODUCT

THE FUTURE



**IS NOW** 



The products that make up our Youth offering are designed specific for the needs of smaller, lighter riders and are geared for progression. Most importantly, these are key components to parental avoidance.



### **VANDAL**

A perfect companion for groms, the K2 Vandal youth snowboard loves buttering around the park and laying down carves. We did the hard work and built the Vandal with a Twin Rocker Baseline™ and predictable sidecut - so all the next generation needs to worry about is cutting the lift line.



**KEY FEATURES** 

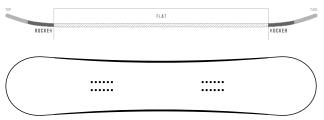
Twin Rocker Baseline™

2000 Extruded Base

Aspen Core Biax Glass

4x4 Inserts





### FLEX / FEEL

	PLAYFUL		PRECISE			E	
SIZE CM	EFF. EDGE CM	TIP/WAIST/TAIL MM	SIDECUT M	STANCE IN	SETBACK IN	WT RANGE LBS	WT RANGE K
132	102	27.1 - 23.1 - 27.1	6.2	17''	CENTERED	13 - 20.9"	<120
137	107	27.5 - 23.4 - 27.5	6.6	18''	CENTERED	14.2 - 22"	<130
142	112	28.0 - 23.7 - 28.0	7.0	19''	CENTERED	15 - 22.8"	<130
145w	114	29.1 - 24.7 - 29.1	7.2	20''	CENTERED	16.1 - 24"	<150
148w	117	29.4 - 25.0 - 29.4	7.4	21''	CENTERED	16.9 - 24.8"	<160

### **VANDAL BINDING**



FLEX / FEEL

### **VANDAL BOOT**

Black: 3-7



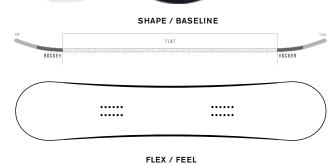
FLEX / FEEL

### **KANDI**

We've paired a predictable sidecut and a relaxed flex with our Twin Rocker Baseline™ to make switch riding a breeze and expedite progression. A classic shape and low maintenance base material make the Kandi the perfect grab-andgo snowboard for young women looking to continue to dial in their skills.




**KEY FEATURES** Twin Rocker Baseline™ Aspen Core Biax Glass 2000 Extruded Base 4x4 Inserts



9////	9//////////////////////////////////////						
I	PLAYFUL			PRECISE			I
SIZE CM	EFF. EDGE CM	TIP/WAIST/TAIL MM	SIDECUT M	STANCE IN	SETBACK IN	WT RANGE LBS	WT RANGE KG
129	96	25.6 - 22.4 - 25.5	7.0	15''	CENTERED	11 - 18.9"	<120
134	101	26.1 - 22.6 26	7.2	16''	CENTERED	12.2 - 20.1"	<130
137	109	26.8 - 22.9 - 26.7	7.3	17''	CENTERED	13 - 20.9"	<130
141	111	27.2 - 23.2 - 27.1	7.5	18''	CENTERED	14.2 - 22"	<150

### KAT BINDING



### **KAT BOOT**

Black: 3-7



FLEX / FEEL



### **MINI TURBO**

The first step toward linking turns, and the first step toward on-snow independence. We've aimed to help speed up progression by building the  $\ensuremath{\mathrm{K2}}$ Mini Turbo snowboard using our Catch-Free Rocker Baseline™ and Noodle™ construction, giving groms the ability to flex their boards just like older rippers.

**KEY FEATURES** 

Catch-Free Rocker

2000 Extruded Base

Baseline™

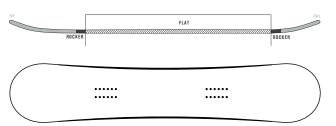
Biax Glass

4x4 Inserts

Noodle Core™



### SHAPE / BASELINE



### FLEX / FEEL

		P		PRECISE				
	SIZE CM	EFF. EDGE CM	TIP/WAIST/TAIL MM	SIDECUT M	STANCE IN	SETBACK IN	WT RANGE LBS	WT RANGE KG
	75	56	20.0 - 18.0 - 20.0	6.5	12"	CENTERED	11 - 12.6"	<90
	90	68	20.2 - 18.0 - 20.2	7.1	13''	CENTERED	11.4 - 14.6"	<100
	100	75	21.9 - 19.0 - 21.9	7.5	14''	CENTERED	12.6 - 15.7"	<110
	110	83	23.0 - 20.0 - 23.0	7.9	16''	CENTERED	14.6 - 17.7"	<120
	120	90	24.8 - 21.5 - 24.8	8.5	16''	CENTERED	14.6 - 17.7"	<120
	130	98	26.5 - 23.0 - 26.5	9.1	17''	CENTERED	15.4 - 18.5"	<130

### MINI TURBO BINDING



FLEX / FEEL							
SOFT	STIFF						

### MINI TURBO BOOT Black: 9k-5

### **KEY FEATURES**

Youth BOA® Lacing System Bright Futures™ Outsole Die Cut EVA + Grows-A-Long Shims



FLEX / FEEL						
SOFT	STIFF					

### LIL KAT

The first step toward on-snow independence is linking turns, and we designed the K2 Lil Kat snowboard to make progression fun and easy. Built using our Catch-Free Rocker Baseline™ and Noodle™ construction, we've given girls the ability to flex their boards and engage sidecuts just like the older girls.

**KEY FEATURES** 

Catch-Free Rocker

Noodle Construction™

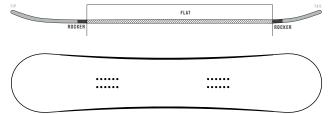
2000 Extruded Base

Baseline™

Biax Glass

4x4 Inserts





### FLEX / FEEL

PLAYFUL				PRECISE				
SIZE CM	EFF. EDGE CM	TIP/WAIST/TAIL MM	SIDECUT M	STANCE IN	SETBACK IN	WT RANGE LBS	WT RANGE K	
75	56	20.0 - 18.0 - 20.0	6.5	12''	CENTERED	11 - 12.6"	<90	
90	68	20.2 - 18.0 - 20.2	7.1	13''	CENTERED	11.4 - 14.6"	<100	
100	75	21.9 - 19.0 - 21.9	7.5	14''	CENTERED	12.6 - 15.7"	<110	
110	83	23.0 - 20.0 - 23.0	7.9	16''	CENTERED	14.6 - 17.7"	<120	
120	90	24.8 - 21.5 - 24.8	8.5	16''	CENTERED	14.6 - 17.7"	<120	

### LIL KAT BINDING



**KEY FEATURES** 



FLEX / FEEL

### LIL KAT BOOT

### **KEY FEATURES**

Youth BOA® Lacing System Bright Futures™ Outsole Die Cut EVA + Grows-A-Long Shims



FLEX / FEEL





### **K2 ROLLER BOARD BAG**

Color - Black
Size - Up to 170cm

Material - 600D Rip Stop Poly-DWR/900D Poly-DWR Features - Easy Access Door, Easy Lift Handles, Storm Flap Protective Zippers, Skate Wheels, Interior Mesh Pocket, Fully Padded Walls, Fits 2 Boards - 2 Boots



### **K2 PADDED BOARD BAG**

Color - Black Size - 168cm

Material - 600D Rip Stop Poly-DWR/900D Poly-DWR Features - Easy Lift Handles, Skate Wheels, Padded Walls,

Padded Shoulder Strap, Fits 2 Boards



### **K2 BOARD SLEEVE**

Color - Black Size - 168cm

Material - 600D Rip Stop Poly-DWR/900D Poly-DWR

Features - Internal Zipper Pockets, Minimalist Light Weight,

Easy to Pack



### **K2 MOUNTAIN ROLLER**

Color - Black

Volume - 95 Liters - 75cm x 47cm x 37cm

Material - TPU coated 600D Rip Stop Poly

Features - Compartment Storage, Skate Wheels



### **K2 MOUNTAIN DUFFLE**

Color - Black

**Volume** - 55 Liters - 56cm x 36cm x 33cm **Material** - TPU coated 600D Rip Stop Poly

Features - Smart Storage, Deployable Shoulder Straps, Easy Lift

Handles, Carry On Dimensions





Color - Red, Royal, Black





**K2 RUSS POPE HAT** 

Material - 80% Cotton, 20% Poly / Size - One Size Color - Black



UNISEX

Material - 100% Cotton / Size - S-XL Color - Black, Red, Gold



**K2 OLD SCHOOL BEANIE** 

Material - 100% Acrylic / Size - One Size Color - RWB, Black/White



**K2 5 PANEL HAT** 

UNISEX

Material - 100% Acrylic / Size - One Size Color - Red, Navy, Black



**K2 SNOW CREWNECK** 

UNISEX

Material - 100% Cotton / Size - S-XL Color - Red



**K2 RWB TEE** 

UNISEX

Material - 100% Cotton / Size - S-XL Color - White



**K2 OVERSIZED WMS TEE** 

WOMENS

Material - 100% Cotton / Size - S-XL Color - Black, Grey



**K2 BROADCAST TEE** 

UNISEX

Material - 100% Cotton / Size - S-XL Color - Navy



**K2 ENJOYERS TEE** 

UNISEX

Material - 100% Cotton / Size - S-XL Color - Yellow, Black, White



**K2 TREE MAN TEE** 

UNISEX

Material - 100% Cotton / Size - S-XL Color - White



**K2 RUSS POPE LS TEE** 

UNISEX

Material - 100% Cotton / Size - S-XL Color - White



**K2 COLD SHOULDER LS TEE** 

WOMENS

Material - 100% Cotton / Size - S-XL Color - Yellow



# RENTAL

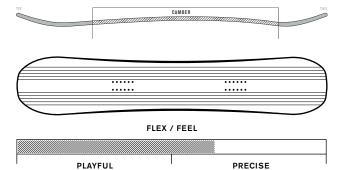
### BROADCAST RENTAL



### **KEY FEATURES**

Directional Camber Baseline™
BAP Core
ICG 10 Biax Glass with
Carbon
Sintered 4000 Base
2x4 Inserts

### SHAPE / BASELINE



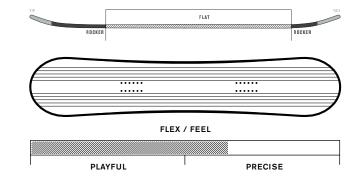
### RAYGUN RENTAL



### KEY FEATURES

Directional Rocker Baseline<sup>no</sup>
Aspen Core
ICG 10 Biax Glass with
Carbon
Integrated Barcode
2000 Extruded Base
2x4 Inserts

### SHAPE / BASELINE



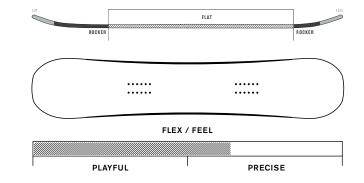
# **BRIGHTLITE** RENTAL



### KEY FEATURES

Directional Rocker Baseline™ Rhythm Core™ Biax Glass Integrated Barcode 2000 Extruded Base 2x4 Inserts

### SHAPE / BASELINE



# ADULT/YOUTH RENTAL

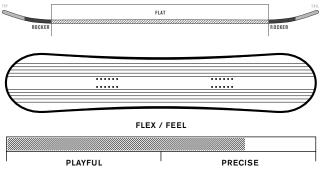


# KEY FEATURES Twin Catch-Free Rocker Baseline™ Aspen Core

Aspen Core Integrated Barcodes 2000 Extruded Base 2x4 Inserts



### SHAPE / BASELINE





# MAYSIS RENTAL

# RAIDER RENTAL

# HAVEN RENTAL





### FLEX / FEEL

SOFT STIFF

### **KEY FEATURES**

BOA® Coiler Lacing with Lace Protector

Rubber Reinforced Upper with HDR Premium Synthetics
and Endo™ 2.0
Intuition® Control Foam 3D Liner
BOA® Conda™ Liner Lacing
Vibram® Pro Light Outsole
Size Indicator Color Coding Integrated Barcode Windows

7-13 US (1/2 sizes 8, 9, 10, 11) 39.5 - 48 EU



### FLEX / FEEL

SOFT

### KEY FEATURES

BOA® Coiler Lacing with Lace Protector
Rubber Reinforced Flex Zone Upper with HDR Premium
Synthetics
Intuition® Comfort Foam 3D Liner
Fast-In Liner Lacing
Rental Rubber Light Outsole

Size Indicator Color Coding Integrated Barcode Windows

5-15 US (1/2 sizes 5, 6, 7, 8, 9, 10, 11) 37 - 50 EU



### FLEX / FEEL

SOFT STIFF

### **KEY FEATURES**

BOA® Coiler Lacing with Lace Protector
Rubber Reinforced Flex Zone Upper with HDR Premium
Synthetics
Intuition® Comfort Foam 3D Liner
Fast-In Liner Lacing
Rental Rubber Light Outsole
Size Indicator Color Coding Integrated Barcode Windows

5-11 US (1/2 sizes 6, 7, 8) 35.5 - 43.5 EU



### FLEX / FEEL

SOFT STIFF

### **KEY FEATURES**

Youth BOA® Lacing with Lace Protector
Linerless Construction
Rental Outsole
Size Indicator Color Coding Integrated Barcode Windows

11k-5 US 34.5 - 36.5 EU



# **SR1 RENTAL**



### **KEY FEATURES**

K2 Rental Disc with Tool-less Adjustment Size Indicator Color Coding with Integrated Paddless straps Integrated EZ Feed Housing Fusion™ Chassis AT Nylon Highback

7-13 US (1/2 sizes 8, 9, 10, 11) 39.5 - 48 EU

Sizing: Youth, Adult

# **VERDICT RENTAL**



# **KEY FEATURES**

Construction - Hard-Shell Liner - Full-Wrap Fit System - K2Dialed™ Ventilation System -Passive Channel Weight - 470g

### CERTIFICATION

ASTM F2040, CPSC (16 CFR 1203), EN1077: 2007 (Class B), EN1078:2012 + A1:2012

### SIZES



# **ENTITY YOUTH RENTAL**



### **KEY FEATURES**

Construction - Hard-Shell Liner - Full-Wrap Fit System - K2Dialed™ Ventilation System -Passive Channel Weight - 480g

### CERTIFICATION

ASTM F2040, CPSC (16 CFR 1203), EN1077: 2007 (Class B), EN1078:2012 + A1:2012

### SIZES



# **RENTAL CHART**

	•													
BOOT SIZE- US	3	4	5	5	6	7	8	9	10	11	12	13	14	15
OOT SIZE - EU	34.5	35.5	36.5	36.5	38	39.5	40.5	42	43.5	44.5	46	48	49	50
COLOR	Green			Blue				Red			Yellow			
BINDING SIZE	Small			Medium				Large			X-Large			
	Į		<b>&gt;</b>	110						<b>*</b>				•
			Me.	•	120									
۵				Me.		130								
) BOAR					2/1		140							
SUGGESTED BOARD						2//		145						
SUG									150					
							•			155				
									24.7		160			
									(M)			157W		
													161W	
												2//		165W

SELECTION, BUT DO NOT CORRELATE TO BOOT & BINDING COLORS





# **DIVERSION**

### **KEY FEATURES**

Construction - Hybrid Tech Form Liner - Wrap Fit System - 360 K2Dialed™ Ventilation System -Dual Active Matrix

Weight - 430g Baseline Audio System

NEW BLACK - RED

COLORWAYS

CERTIFICATION

(Class B), EN1078:2012 + A1:2012

DARK BLUE

Bike Certified / ASTM F2040, CPSC (16 CFR 1203), EN1077: 2007



BLACK

S, M, L/ XL



### **KEY FEATURES**

Construction - In-Mold Liner - In-Mold Heat Sealed + Molded Earpads

Fit System - BOA® 360 Fit System Ventilation System -

Passive Channel Weight - 320g

Features - Removable Ear Pad

### CERTIFICATION

Bike Certified / ASTM F2040, CPSC (16 CFR 1203) / EN1077: 2007 (Class B), EN1078:2012 + A1:2012

### COLORWAYS





BLUE

BLACK

SPRUCE

S, M, L/ XL

# **STASH**

### **KEY FEATURES**

Construction - In-Mold Liner - Convertible Full Wrap Fit System - 360 K2Dialed™ Ventilation System -Passive Channel Weight - 380g Magna-Snap Goggle Clip

S, M, L/ XL

### CERTIFICATION

Bike Certified / ASTM F2040, CPSC (16 CFR 1203), EN1077: 2007 (Class B), EN1078:2012 + A1:2012

### COLORWAYS







SMOKE

NEW SLATE

NEW DESERT SAND







# **PHASE PRO**

### **KEY FEATURES**

Construction - Hard-Shell Liner - Full Wrap Fit System - K2Dialed™ Ventilation System - Active Matrix

Weight - 490g Baseline Audio System

S, M, L/ XL



ASTM F2040 / EN1077: 2007 (Class B)

CERTIFICATION

COLORWAYS

GREEN

NEW DARK BLUE





# **VIRTUE**

### **KEY FEATURES**

Construction - Hybrid Liner - Tech Form Wrap Fit System - 360 K2Dialed™ Fit Ventilation System -**Dual Active Matrix** 

Weight - 430g Baseline Audio System

### **CERTIFICATION**

Bike Certified / ASTM F2040, CPSC (16 CFR 1203), EN1077: 2007 (Class B), EN1078:2012 + A1:2012

### COLORWAYS



WHITE



BLACK

S, M

BLACK

# **THRIVE**

### **KEY FEATURES**

Construction - Hardshell Liner - Full Wrap Fit System - K2Dialed™ Ventilation System - Passive-Channel Weight - 500g

S, M, L/ XL

### CERTIFICATION

Bike Certified / ASTM F2040, CPSC (16 CFR 1203) / EN1077: 2007 (Class B), EN1078:2012 + A1:2012

### **COLORWAYS**











# **MERIDIAN**

### **KEY FEATURES**

Construction - In-Mold Liner - Convertible Full Wrap Fit System - 360 K2Dialed™ Ventilation System Passive Channel Weight - 380g Magna-Snap Goggle Clip

COLORWAYS

CERTIFICATION



(Class B), EN1078:2012 + A1:2012



Bike Certified / ASTM F2040, CPSC (16 CFR 1203), EN1077: 2007

WHITE

S, M

# **VERDICT**

### **KEY FEATURES**

L, XL

Construction - Hardshell Liner - Full Wrap Fit System - K2Dialed™ Ventilation System -Passive Channel Weight - 470g

# CERTIFICATION

Bike Certified / ASTM F2040, CPSC (16 CFR 1203) / EN1077: 2007 (Class B), EN1078:2012 + A1:2012

### COLORWAYS







WHITE





# **EMPHASIS**

### **KEY FEATURES**

Construction - Hard-Shell Liner - Washable Full-Wrap Fit System - K2Dialed™ Fit Ventilation System Active Matrix Weight - 490g Baseline Audio System

### CERTIFICATION

STM F2040 / EN1077: 2007 (Class B)

### COLORWAYS







WHITE

S, M



# WEETNOLOGY

# **ENTITY**

### **KEY FEATURES**

Construction - Hard-Shell Liner - Full-Wrap Fit System - K2Dialed™ Fit Ventilation - Passive-Channel Weight - 480g

### CERTIFICATION

Bike Certified / ASTM F2040, CPSC (16 CFR 1203) / EN1077: 2007 (Class B), EN1078:2012 + A1:2012

### **COLORWAYS**

ORANGE





SEAFOAM



XS, S

# **ILLUSION**

### **KEY FEATURES**

Construction - In-Mold Liner - Full-Wrap Liner Fit System - K2Dialed™ Fit Ventilation - Passive-Channel Weight - 368g

### **CERTIFICATION**

ASTM F2040 / EN1077: 2007 (Class B)

### **COLORWAYS**





XS. S

# **DESIGN**

### VENTILATION

With multiple ventilation solutions, K2 helmets are designed to keep you cool when the sun is shining, and warm when it's cold. It's science.

### COMFORT

Multiple liners, an unparalleled fit system and some of the best foam varieties in the industry give K2 helmets a custom confortable feel on the head.

### **CUSTOMIZATION**

Removable ear-pads, liners, and multiple color way combos and designs. K2 has something to fit your style.

# **CONSTRUCTIONS**

### HYRRID

This unique construction features the best of both In-Mold and Hard-Shell constructions. The primary In-Mold construction makes the helmet incredibly light, while the secondary Hard-Shell upper allows for more advanced Active Matrix Venting and increased durability.

### IN-MOLD

In-Mold is the premium construction for ultra-lightweight performance and is characterized by an EPS liner that is molded directly to a lightweight poly-carbonate (PC) shell. The result is a construction so light you'll forget it's even there.

### HARD SHELL

Hard-Shell helmets are built to last and will look good no matter how many trips they make in and out of your gear bag. Hard-Shell helmets protect you from impact thanks to lightweight EPS foam bonded to an injection molded and durable ABS shell.

### **DUAL ACTIVE**

Perfect combination of user/switch regulated Active Matrix Venting and integrated Passive Channel Venting.

### PASSIVE CHANNEL VENTING

Channels on the inside surface of the EPS direct air-flow between your head and the helmet, removing moisture and excess heat for all day comfort.

### **ACTIVE MATRIX**

Climate control at the flip of a switch, Active Matrix Venting allows you to regulate the airflow of the helmet vent system with the push of a finger.

# LINER SYSTEMS

### **CONVERTIBLE FULL WRAP LINER**

Same coverage as a full-wrap but easily pops out, leaving the fit system and minimal padding to accommodate warm days and wearing a thin beanie under the helmet.

### **FULL WRAP LINER**

A comfortable, washable, full-coverage, breathable liner design that wicks away moisture to prevent overheating and seamlessly integrates fit and audio systems.

### **TECH FORM LINER**

Compression formed, precise fit liner with removable ear pad and neck roll for a convertible customized fit.

### BOA®

All the benefits of the 360 K2Dialed Fit System with the precision and quality that you have come to expect from BOA® Technologies.

### 360 K2DIALED

The 360 K2Dialed Fit System is an evolution of the K2dialed Fit System, delivering unparalleled comfort around your entire head. An intricate web design results in 360 degrees of even pressure distribution for a secure and snug fit that you customize with

### **K2DIALED**

The K2Dialed Fit System creates a custom-fitting helmet no matter whatyour head shape. An ergonomically inspired three-point adjustable interface maximizes fit and customization with the twist of a dial. This allows for the ultimate convenience of being able to make fit adjustments on the fly.

### BLUETOOTH COMPATIBLE

All K2 Helmets now are compatible with Outdoor Tech\* Blue Tooth audio systems, as well as other after-market audio options.

### **BIKE CERTIFIED**

Certified by North American bicycle helmet safety standard and European bicycle and skateboard helmet safety standard on certain models.

### MAGNA SNAP

Magnetic retention clip that easily flips up and over the goggle strap for a secure hold that you don't have to fumble for.

### **REMOVABLE EAR PADS**

Ability to easily remove ear pads for reduced bulk while retaining the fit system.

### REMOVABLE GOGGLE AND HEADLAMP CLIPS

Customized fit for tool-free, on-the-go versatility.

# SHEWRARD/LO

# WARRANTY

We stand by our snowboards. Unless otherwise stated, K2 places a three (3) year warranty on all 2019 boards, guaranteeing that they are free of defects in regards to materials or craftsmanship.



### 3 YEAR WARRANTY

All K2 Snowboards come with a three (3) year warranty against manufacturer's defects.



### **5 YEAR WARRANTY**

All snowboards featuring our Bambooyah™ Core come with a five (5) year warranty against manufacturer's defects.

# PERFORMANCE & FEEL

The materials and technology found on the inside of each one of our snowboards affect the personality and performance. When it comes to choosing the right snowboard for you, it is important to take height, weight, stability, power transfer, sidecut, flex, and more into consideration. Flex is often seen as the most important - as it will dictate how you are able to control your board on-snow. Simply put, our flex spectrum runs from PLAYFUL to PRECISE.



In general, more PLAYFUL boards are great for learning how to link turns, press rails, and overall board handling.

In general, more PRECISE boards are often more stable at speed, have more pop, and have more energy than their playful counterparts.



Boxes, rails, bonks, and

jibs on-hill or in the streets.

JUMPS/PIPE Kickers, hips, transitions, and stunt-ditches

**GROOMERS** Fresh cordurov.

**POWDER** That deep, deep white goodness.

# **BASELINETM**

Simply put, Baseline™ is the line that the steel edge makes on the bottom of the snowboard. This "line" can be described as Rocker, Camber, Flat, or any combination of these. K2 offers multiple Baseline™ options, hand picked by model and tailored to work in harmony with the materials and core profile to ensure the best possible riding experience.



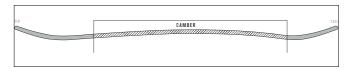
## COMBINATION CAMBER BASELINE™

The best of both worlds. By blending both traditional Camber and Rocker profiles, Combination Camber gives you all the benefits of both; the pop and precision of camber, and the float and predictability of rocker. Available in Directional and Twin Combinations.



### DIRECTIONAL ROCKER BASELINE™

An all-purpose profile designed to the be perfect companion for the all-terrain snowboarder. Directional Rocker Baseline™ has a mediumrise in the tip and a lower rise in the tail, allowing for effortless turns on hardpack and ample float in soft snow and crud.



### DIRECTIONAL CAMBER BASELINE™

Directional Camber Baseline™ I Response? We got that, Our Directional Camber Baseline™ is known for it's pop and response, and is favored by those looking for a little more precision in their ride. A little bit of rise in the tip and tail allow for effortless turns on hardback and ample float in soft snow and crud.



### TWIN CAMBER BASELINE™

A versatile twin-rocker design built to dominate any freestyle line. Just enough rise in the tip and tail to create a loose, buttery feel without sacrificing pop and response.



### FREESTYLE ROCKER BASELINE™

A versatile twin rocker design built to take on any freestyle line. Just enough rise in the tip and tail to create a loose, buttery feel while maintaining instant response and pop.



### CATCH-FREE ROCKER BASELINE™

By bringing the contact points out of the snow, this beginner-friendly design ensures linking turns without a catch. This small amount of rocker in the tip and tail aids in more confidence throughout the learning curve and unlocks faster progression on all terrain.

### TWEEKEND™

We've extended the Baseline™ rocker all the way out to the absolute ends of the board, and for good reason! This unlocks new ride-able surface area and gives you a bigger, more stable platform to press, float, and land on.



# SHAPES, CONSTRUCTIONS, AND K2 EXCLUSIVES

### **HYBRITECH™ CONSTRUCTION**

Hybritech™ is the most efficient way to make a snowboard without sacrificing performance. Featuring sidewalls along the running surface that flows into the tip and tail; reducing swing-weight, optimizing turn initiation, and providing unrivaled durability.

### **VOLUME SHIFT™**

We've moved volume from the tips and tails of traditional snowboard shapes and placed it underfoot where it can be better controlled. This makes a wider, shorter design that maintains the same float and stability of a traditional board, but increases mobility and maneuverability. More slashing and better lines in the trees are now a reality.

# **BASES**

### **CARBON INFUSED 5500 SINTERED BASE**

Fast, light, and strong. Our Carbon Infused 5500 Sintered base is the cream of the crop. By adding carbon to a sintered base, we've increased wax retention and decreased drag for a faster, smoother ride.

### SINTERED 4000 BASE

Our Sintered 4000 base absorbs wax deep into the material for relentless glide and unrivaled durability.

### **EXTRUDED 2000 BASE**

Our Extruded 2000 base delivers a consistent glide and is easy to maintain and repair.

# **CORES / LUMBER**

### BAMBOOYAH™ BLENDED CORE

Taking influence from skateboard manufacturing, our Bambooyah™ Blended cores are stronger than hell and come packed complete with a five year warranty.

### **BAP CORE**

We've blended three species of renewable timber to assemble a core that's strong, lightweight, and designed to enhance dampening without the addition of other materials.

### **ASPEN CORE**

A single species of wood ensures a proven flex, durability, and snap.

### **RHYTHM CORE**

Uniquely shaped and designed to complement the mechanics, geometry, and riding style of female snowboarders.

### **NOODLE CORE**

Our youth cores are specifically designed and tailored to the weight and overall size of the next generation of rippers.

# **CORE ADDITIVE**

### OLLIE BAR™

Built in place in a pre-loaded cambered shape and placed between the binding inserts, the Ollie Bar™ silences the myth that rocker boards don't have the same pop that cambered snowboards do.

### CARBON TORQUE FORKS™

Adding carbon that extends from the inserts to the contact point allows for an extra responsive and stable ride.

### CARBON DARKWEB™ -

A carbon fiber lay-up that aids in energy transfer and stability, speeding up edge-to-edge transitions and keeping you in control in times of need.

### HONEYKOMB<sup>T</sup>

A urethane-skinned Honeykomb™ additive aids in bonding strength and increases durability.

# **GLASS TECHNOLOGY**

### ICG™ CARBON GLASS

Integrating tip-to-tail carbon fiber stringers into fiberglass layups ensures a smooth power release in and out of turns while increasing pop, liveliness, and longevity of the snowboard without adding unnecessary rigidity. We offer ICG™ Glass in two variations; ICG™ 10 Biax and ICG™ 20 Triax.

### INKED GLASS™


The lightest way to get a top quality graphic on a snowboard. This process fuses the graphic inks directly into the fiberglass in one seamless step that increases durability and removes the need for an additional plastic topsheet.

### TRIAXIAL GLASS

A glass laminate with diagonal layers that adds torsional stiffness for increased stability and improved edge hold. The fibers three layers of fibers are woven at 45°, 45°, and 0°. This makes for a more responsive ride longitudinally and torsionally.

### BIAXIAL GLASS

Smooth all-purpose performance with a no-frills design. Fibers are woven together at 0° and 90°, creating a more forgiving flex pattern.





MODEL	SIZE CM	EFF. EDGE CM	TIP/WAIST/TAIL MM	SIDECUT M	STANCE IN	SETBACK IN	WT RANGE LBS	WT RANGE KG
SIMPLE	151	112	30.9 - 26.1 - 28.7	7.4	20''	0.75"	110 - 190+	50 - 86+
PLEASURES	156	117	32.1 - 27.1 - 29.9	7.7	21"	0.75"	130 - 230+	59 - 104+
OVERBOARD	165	122	32.9 - 26.7 - 28.5	8.8	21"	0.75"	140 - 230+	64 - 104+
	138	97	31.7 - 27.5 - 29.7	7.3	19"	CUSTOM	100 - 180+	45 - 82+
COOLBEAN	144	102	33.0 - 28.7 - 31.0	7.4	21"	CUSTOM	120 - 220+	54 - 100+
	150	107	33.0 - 28.7 - 31.0 28.1 - 247 - 27.1	7.9	23"	CUSTOM	140 - 230+	64 - 104+
	138	95 97	28.9 - 25.4 - 28	7.8	21"	CENTERED	120 - 200+ 130 - 230+	54 - 91+ 59 - 104+
PARTY PLATTER	147	101	30 - 26.2 - 29	7.8	21"	CENTERED	130 - 230+	59 - 104+
	152	104	31 - 27 - 30	7.8	22"	CENTERED	130 - 230+	59 - 104+
	157	108	32 - 27.9 - 31	7.8	23"	CENTERED	130 - 230+	59 - 104+
	156	119	29.2 - 24.8 - 28.9	8.0	22''	0.75"	120 - 200+	54 - 91+
	159	122	29.6 - 25.0 - 29.3	8.1	22''	0.75"	130 - 230+	59 - 104+
JOY DRIVER	162	125	29.9 - 25.2 - 29.6	8.2	23"	0.75"	130 - 230+	59 - 104+
	158w	122	30.9 - 26.3 - 30.6	8.1	22"	0.75"	130 - 230+	59 - 104+
	163w	125	31.3 - 26.6 - 31.0	8.2	23"	0.75"	130 - 230+	59 - 104+
	153	117	29.0 - 24.8 - 29.0	8.6	20"	0.75"	120 - 190+	54 - 86+
	156	119	29.4 - 25.0 - 29.4	8.7	21"	0.75"	130 - 200+	59 - 91+
	159	122	29.7 - 25.2 - 29.7	8.8	21"	0.75"	130 - 210+	59 - 95+
MANIFEST	162	124	30.0 - 25.4 - 30.0	8.9	22"	0.75"	130 - 210+	59 - 95+
	157W	119	30.3 - 26.0 - 30.3	8.7	21"	0.75"	130 - 200+	59 - 91+
	160W	122	30.7 - 26.2 - 30.7	8.8	21"	0.75"	130 - 210+	59 - 95+
	164W	127	31.2 - 26.4 - 31.2	8.9	22"	0.75"	140 - 230+	64 - 104+
	149	117	28.6 - 24.4 - 28.6	7.7	21"	CENTERED	110 - 190+	50 - 86+
	152	119	28.9 - 24.5 - 28.9	7.8	21"	CENTERED	120 - 190+	54 - 86+
	155	122	29.2 - 24.7 - 29.2	7.9	22"	CENTERED	130 -200+	59 - 91+
MEDIUM	157	124	29.9 - 24.9 - 29.6	8.0	22"	CENTERED	130 - 210+	59 - 95+
	159	127	29.9 - 25.1 - 29.9	8.1	23"	CENTERED	150+	68+
	154w	122	30.4 - 25.9 - 30.4	7.9	22"	CENTERED	140 - 230+	64 - 104+
	158w	124	30.7 - 26.1 - 30.7	8.0	22"	CENTERED	150+	68+
	160w	127	31.1 - 26.3 - 31.1	8.1	23"	CENTERED	160+	73+
	150	109	29.8 - 25.7 - 28.8	7.5	21"	0.75"	110 - 180+	50 - 82+
	153	112	30.0 - 25.9 - 29.0	7.6	21"	0.75"	120 - 190+	54 - 86+
EIGHTY SEVEN	155	114	30.6 - 26.2 - 29.6	7.7	22"	0.75"	120 - 200+	54 - 91+
	157	117	31.1 - 26.4 - 30.7	7.8	22"	0.75"	130 - 210+	59 - 95+
	160	119	31.3 - 26.7 - 30.3	7.9	23"	0.75"	140 - 230+	64 - 104+
	148	112	29.8 - 25.7 - 29.8	7.4	21"	CENTERED	110 - 180+ 120 - 190+	50 - 82+
BOTTLE ROCKET	152 156	114	30.1 - 25.9 - 30.1 30.4 - 26.1 - 30.4	7.5	22"	CENTERED	120 - 190+	54 - 86+ 54 - 100+
	160	119	30.4 - 26.1 - 30.4	7.7	23"	CENTERED	130 - 230+	59 - 104+
	153	117	28.9 - 24.6 - 28.6	7.9	21"	0.75"	120 - 200+	54 - 91+
	156	119	29.2 - 24.8 - 28.9	8.0	22"	0.75"	120 - 200+	54 - 91+
	159	122	29.6 - 25.0 - 29.3	8.1	22"	0.75"	130 - 230+	59 - 104+
BROADCAST	162	125	29.9 - 25.2 - 29.6	8.2	23"	0.75"	130 - 230+	59 - 104+
	158w	122	30.9 - 26.3 - 30.6	8.1	22"	0.75"	130 - 230+	59 - 104+
	163w	125	31.3 - 26.6 - 31.0	8.2	23"	0.75"	130 - 230+	59 - 104+
	149	112	28.9 - 25.0 - 28.9	8.0	20"	CENTERED	110 - 180+	50 - 82+
	151	115	29.2 - 25.1 - 29.2	8.1	21"	CENTERED	120 - 190+	54 - 86+
	154	117	29.5 - 25.2 - 29.5	8.1	21"	CENTERED	120 - 190+	54 - 86+
AFTERBLACK	157	119	29.8 - 25.4 - 29.8	8.2	22''	CENTERED	130 - 200+	59 - 91+
	160	122	30.1 - 25.7 - 30.1	8.2	22''	CENTERED	130 - 220+	59 - 100+
	156W	119	30.5 - 26.1 - 30.5	8.1	21"	CENTERED	130 - 220+	59 - 100+
	159W	121	30.9 - 26.3 - 30.9	8.2	22"	CENTERED	130 - 230+	59 - 104+
	150	117	28.2 - 24.2 - 28.2	7.5	20"	0.75"	110 - 180+	50 - 82+
	153	117	28.5 - 24.5 - 28.5	7.9	21"	0.75"	120 - 190+	54 - 86+
	156	119	28.8 - 24.7 - 28.8	8.0	22''	0.75"	120 - 190+	54 - 86+
RAYGUN	159	122	29.1 - 24.9 - 29.1	8.1	22''	0.75"	130 - 200+	59 - 91+
KAIGUN	162	125	29.5 - 25.1 - 29.5	8.2	23''	0.75"	130 - 200+	59 - 100+
	157w	119	30.1 - 26 - 30.1	8.0	22"	0.75"	130 - 200+	59 - 100+
	160w	122	30.5 - 26.3 - 30.5	8.1	22"	0.75"	130 - 200+	59 - 100+
	164w	127	31.1 - 26.6 - 31.1	8.2	23''	0.75"	140 - 230+	64 - 104+
	150	117	28.2 - 24.2 - 28.2	7.5	20"	0.75"	110 - 180+	50 - 82+
	153	117	28.5 - 24.5 - 28.5	7.9	21"	0.75"	120 - 190+	54 - 86+
	156	119	28.8 - 24.7 - 28.8	8.0	22"	0.75"	120 - 190+	54 - 86+
RAYGUN POP	159	122	29.1 - 24.9 - 29.1	8.1	22"	0.75"	130 - 200+	59 - 91+
	162	125	29.5 - 25.1 - 29.5	8.2	23"	0.75"	130 - 220+	59 - 100+
	157w	119	30.1 - 26 - 30.1	8.0	22"	0.75"	130 - 220+	59 - 100+
	160w	122	30.5 - 26.3 - 30.5	8.1	22"	0.75"	130 - 220+	59 - 100+
		127	31.1 - 26.6 - 31.1	8.2	23"	0.75"	140 - 230+	64 - 104+

MODEL	SIZE CM	EFF. EDGE CM	TIP/WAIST/TAIL	SIDECUT M	STANCE IN	SETBACK IN	WT RANGE LBS	WT RANGE KG
	144	106	28.2 - 24.5 - 28.2	7.5	19"	CENTERED	110 - 180+	50 - 82+
	148	110	28.6 - 24.7 - 28.6	7.6	20''	CENTERED	120 - 190+	54 - 86+
-	152	114	29.0 - 24.9 - 29.0	7.7	21"	CENTERED	120 - 190+	54 - 86+
www	156	118	29.4 - 25.1 - 29.4	7.8	22"	CENTERED	130 - 200+	59 - 91+
-	151w	113	30.1 - 26.0 - 30.1	7.7	22"	CENTERED	120 - 190+	54 - 86+
-	154w	116	30.4 - 26.2 - 30.4	7.8	22"	CENTERED	130 - 200+	59 - 91+
	157w 147	119	30.7 - 26.4 - 30.7 28.7 - 24.5 - 28.7	7.9	20"	CENTERED 0.75"	130 - 200+ 110 - 190+	59 - 91+ 50 - 86+
-	152	119	29.0 - 24.7 - 29.0	8.0	21"	0.75"	120 - 200+	54 - 91+
-	155	122	29.3 - 24.9 - 29.3	8.1	21"	0.75"	120 - 200+	54 - 91+
STANDARD	158	124	29.7 - 25.1 - 29.7	8.2	22"	0.75"	130 - 210+	59 - 95+
	156w	122	30.6 - 26.2 - 30.6	8.1	21"	0.75"	130 - 210+	59 - 95+
	159w	127	31.3 - 26.5 - 31.3	8.2	22''	0.75"	130 - 220+	59 - 100+
	163w	130	31.7 - 26.8 - 31.7	8.3	23''	0.75"	140 - 230+	64 - 104+
	146	114	28.1 - 24.1 - 28.1	7.4	19"	0.75"	100 - 170+	45 - 77+
OUTLINE	149	117	28.2 - 24.2 - 28.2	7.5	20''	0.75"	110 - 180+	50 - 82+
	154	119	28.5 - 24.5 - 28.5	7.9	21"	0.75"	110 - 190+	50 - 86+
	141	102	29.0 - 25.0 - 28.0	6.8	19"	0.75"	90 - 160+	41 - 73+
WILDHEART	146	107	29.7 - 25.5 - 28.7	7	20"	0.75"	100 - 170+	45 - 77+
+	151	112	30.5 - 26 29.5 27.7 - 23.6 - 27.4	7.2	21"	0.75"	110 - 190+ 90 - 160+	50 - 86+ 41 - 73+
}	144	107	28.1 - 23.9 - 27.8	7.8	19"	0.75"	100 - 170+	45 - 77+
COLD SHOULDER	150	110	28.5 - 24.3 - 28.2	7.8	21"	0.75"	100 - 170+	45 - 77+
-	153	117	28.9 - 24.6 - 28.6	7.9	21"	0.75"	120 - 200+	54 - 91+
	138	109	27.2 - 23.6 - 27.2	7.2	19"	CENTERED	90 - 160+	41 - 73+
	142	112	27.5 - 23.8 - 27.5	7.3	19"	CENTERED	90 - 160+	41 - 73+
LIME LITE	146	114	27.8 - 24 27.8	7.4	20''	CENTERED	100 - 170+	45 - 77+
	149	117	28.4 - 24.2 - 28.4	7.5	20''	CENTERED	100 - 170+	45 - 77+
	153	119	28.5 - 24.4 - 28.5	7.6	21"	CENTERED	110 - 190+	50 - 86+
	138	108	27.5 - 23.7 - 27.5	7.1	18''	0.75"	90 - 160+	41 - 73+
	142	111	27.9 - 23.9 - 27.9	7.3	19"	0.75"	90 - 160+	41 - 73+
BRIGHT LITE	146	112	28.4 - 24.1 - 28.4	7.4	19"	0.75"	100 - 170+	45 - 77+
-	149	114	28.4 - 24.2 - 28.4	7.5	20"	0.75"	100 - 170+	45 - 77+
	153	122	28.9 - 24.5 - 28.9 27.3 - 23.2 - 27.2	7.8	18"	CENTERED	110 - 190+ 90 - 160+	50 - 86+ 41 - 73+
-	142	111	27.6 - 23.4 - 27.4	7.3	19"	CENTERED	90 - 160+	41 - 73+
FIRST LITE	146	116	28.0 - 23.6 - 27.9	7.5	19"	CENTERED	100 - 170+	45 - 77+
	150	119	28.3 - 23.8 - 28.2	7.7	20''	CENTERED	100 - 170+	45 - 77+
	154	121	28.6 - 24.0 - 28.5	7.9	21"	CENTERED	110 - 190+	50 - 86+
	147	108	28 - 23.8 - 27.6	7.7	20"	0.75"	90 - 160+	41 - 73+
	151	111	28.6 - 24.2 - 28.2	7.7	21"	0.75"	120 - 190+	54 - 86+
	156	115	29.5 - 24.8 - 29.1	7.7	22''	0.75"	120 - 190+	54 - 86+
MARAUDER	159	117	29.8 - 25 - 29.4	7.7	22''	0.75"	130 - 210+	59 - 95+
	162	119	30.2 - 25.2 - 29.8	7.7	23''	0.75"	130 - 210+	59 - 95+
-	158w	116	30.4 - 25.6 - 30	7.7	22"	0.75"	130 - 200+	59 - 91+
-	163w	120	31.4 - 26.4 - 31	7.7	23"	0.75"	130 - 210+	59 - 95+
SPLIT BEAN	166w	122	32.1 - 26.9 - 31.7 33 - 28.1 - 31	7.7	23"	0.75" Custom	140 - 230+ 130 - 230+	64 - 104+ 59 - 104+
JELII BEAN	132	102	27.1 - 23.1 - 27.1	6.2	17"	CENTERED	<120	59 - 104+ <54
}	137	102	27.5 - 23.4 - 27.5	6.6	18"	CENTERED	<130	<59
VANDAL	142	112	28.0 - 23.7 - 28.0	7.0	19"	CENTERED	<130	<59
-	145w	114	29.1 - 24.7 - 29.1	7.2	20"	CENTERED	<150	<68
ļ	148w	117	29.4 - 25.0 - 29.4	7.4	21"	CENTERED	<160	<73
	129	96	25.6 - 22.4 - 25.5	7.0	15"	CENTERED	<120	<54
KANDI	134	101	26.1 - 22.6 26	7.2	16''	CENTERED	<130	<59
KANDI	137	109	26.8 - 22.9 - 26.7	7.3	17"	CENTERED	<130	<59
	141	111	27.2 - 23.2 - 27.1	7.5	18"	CENTERED	<150	<68
	75	56	20.0 - 18.0 - 20.0	6.5	12''	CENTERED	<90	<41
	90	68	20.2 - 18.0 - 20.2	7.1	13"	CENTERED	<100	<45
MINI TURBO	100	75	21.9 - 19.0 - 21.9	7.5	14"	CENTERED	<110	<50
-	110	83	23.0 - 20.0 - 23.0	7.9	16"	CENTERED	<120	<54
}	120	90	24.8 - 21.5 - 24.8	8.5	16"	CENTERED	<120	<54
+	130 75	98 56	26.5 - 23.0 - 26.5 20.0 - 18.0 - 20.0	9.1	17"	CENTERED	<130 <90	<59 <41
}	90	68	20.0 - 18.0 - 20.0	7.1	13"	CENTERED	<90 <100	<41 <45
LIL KAT	100	75	21.9 - 19.0 - 21.9	7.1	14"	CENTERED	<110	<45 <50
						CENTERED	<120	<54
	110	83	23.0 - 20.0 - 23.0	7.9	16"	CENTERED	<b>\120</b>	





# **WARRANTY**

K2 warrants this product to be free from defects in materials and workmanship for a period of (1) year from the original date of purchase at retail.

# 100% TOOL-LESS ADJUSTMENTS

K2 warrants this product to be free from defects in materials and workmanship for a period of (1) year from the original date of purchase at retail.

# **CHASSIS**

### SPLITBOARD-SPECIFIC ALUMINUM

Based off a tried and true splitboard baseplate, this chassis works with a splitboard puck-mount system and features an easy-to-use rail and hook system for the interchange between walk and ride modes.

### PROFUSION™

Simple, tough, and lightweight, the ProFusion™ chassis is the go-to standard in the K2 binding collection. On-board tool-less power ramp and toe strap adjustments are paired with multiple ankle-strap mount points to help dial in perfect fit and ideal power transfer.

### TRIPOD™

A way to rethink the traditional binding baseplate design. Designed to act as the most biomechanically efficient chassis possible, the TriPod™ baseplate features power transmission pods that coincide with the three points of contact of the foot and is designed to flex the way that the foot is naturally meant to.

### A-LINE™

Our female-specific A-Line™ chassis is a one-piece design for lightweight performance, power, and comfort. This polycarbonate baseplate was designed in collaboration with our Women's Alliance product group and is fully outfitted with tool-less adjustment for a custom fit.

### CLICKER™ STEP-IN

The original Clicker™ bindings, reintroduced with a canted footbed. Crafted out of lightweight aluminum, the Clicker™ system is the most time-tested step-in system on the market.

# **HIGHBACKS**

### GAP ERASER™

Gap Eraser™ technology completely eliminates all gapping between boot, highback, and heelcup, creating an even stronger bond between you and your snowboard.

### TWEAKBACK™

Tweakback™ highbacks are constructed using an injected urethane that is formulated to perform in cold temperatures and will allow you to flex the highback to its limit without any distortion.

### ALL-TERRAIN

The most durable temperature resistant highback shapes that make every K2 binding model perform best for its designed purpose. Available in both Nylon and Polycarbonate materials.

### **ECLIPSE™ HIGHBACK**

Slightly shorter than it's men's counterparts and uses female-specific geometry to ensure maximum comfort and performance.

# STRAPS AND ADDITIVES

### SENDER™

Padless and responsive. The Sender™ ankle strap is a comfortable and low-profile ankle strap that was built to optimize power transfer and look damn good.

### BENDER™

Twist and shout. Our Bender™ strap is our most flexible padless ankle strap option. We created it with the aim to improve freestyle mobility and help you tweak until those bindings creak.

### **CUSTOM CADDI™**

The foundation of our strap offering, this proven design features durable PU laminates.

### PERFECT FIT™ 2.0

Fitting good and looking better. The Perfect Fit™ 2.0 Strap's engineered to provide maximum adjustability, and fit each and every boot, no matter the brand.

### PERFECT FIT™

Hinged design fits any boot toe shape, holds well, and sits in a low-profile configuration.

### CAM LOCK™ CENTER ADJUSTING

Center and adjust your straps with your gloves on

### HINGE MOUNT™

The hinge mount ensures your straps easily stay out of the way.

### TOOL-LESS UNIVERSAL™

Tool-less adjustment allows for on-board, on-the-fly changes.

# **RATCHETS**

### **NEW! ULTRA RADCHET™**

Lightweight fixed-pivot aluminum ratchet constructed from T6061 Aluminum.

### HELLA RADCHET™

Large release lever for super easy exit and resin composite construction for lightweight durability.

### EZ FEED RATCHETS™

A wider, tapered ladder opening allows for the easiest of entry.

# FOOTBED & DISC

### 3° CANTED FOOTBED

Canted 3° to match your natural leg position during riding. More support to the outside of the foot provides improved control while reducing fatigue.

### ADJUSTABLE POWER RAMP

Tool-less adjustment design built right into the integrated, full coverage, seamless EVA footbed.

PROFUSION™ / TRIPOD™	M	L	XL
US Men	5-9	8-12	11-15
US Women	6-10	9+	
EU	36-41.5	40.5-44.5	44.5-50
CM	23-27	26-30	29-33
UK	4-7.5	7-10.5	10-14
FAR OUT BINDING	S	M	L
US Men	4-7.5	8-10.5	11+
EU	35.5 - 41	41-44.5	44.5 +
СМ	22.5 - 25	25.4 - 27.5	27.9 +
UK	3-6.5	7 - 10	10.5+
A-LINE	S(W)	M(W)	L(W)
US Women	3-6	6-9	9-12
EU	33-36	36-40	40-43.5
CM	20-23	23-26	26-29
UK	1-3.5	3.5-6.5	6.5-9.5
GROMS	VANDAL	KAT	
US Men	5-9		
US Women	6-10	6-9	
EU	36-41.5	36-40	
СМ	23-27	23-26	
UK	4-7.5	3.5-6.5	
JUNIOR	XS	S	
US JR	11-1	2-5	
EU JR	29-33.5	34-38	
CM JR	16-19	20-23	
UK JR	10-13	1-4	

Model		Cha Mate					Cha	ıssis				Foo	tbed			A	djus	tmer	nts				ŀ	Highl	ack	& Fe	atur	es					Ank	le S	trap				Toe Strap			Ra	atche	ets		FLEX
	Aluminum	GF Nylon Performance	PC Flex	Nylon	Splitboard Specific w/ Puck Mounting	ProFusion <sup>™</sup>	TriPod™	Urethane Dampeners	A-Line™	Mini Disc	3° Canting	Seamless EVA Footbed	Toe and Heel EVA Footbed	Toe and Heel Formed EVA Footbed	100% Toolless Adjustment	Adjustable Power Ramp	On-Board Toe Adjust	Heel LockBlock	Tuneable TriPod Contact Pods	One-Tool Adjustment	l exan Polycarbonate	All-Terrain Nylon	Tweakback™	Ploycarbonate	Performace	Eclipse™	Forward Lean Adjustment	Airlock Forward Lean Adjustment	Tool-less Forward Lean Adj	Drop Back for Touring	Sender™ Strap	Bender™ Strap	3D Ankle Strap	Padded Stitched Strap	Youth Single Strap	Cam-Lock™ Centering	Hinge Mount	Perfect Fit <sup>™</sup> 2.0	Cam-Lock™ Centering	Perfect Fit™	Aluminum Fixed-Pivot Ratchet	Integrated EZ feed Housing	EZ Feed Housings	Cinch Drag Lever	Polycarbonate	FLEX / FEEL RATING
Farout					•															•							•			•	•		•			•		•	•		•	•				4
Lien AT								•		•	ŀ	•				•	٠	٠	•								•	•	•		•		•			•	•	•	•			•				4
Formula		•				•					٠	•			·	•	•										•	•					•	•		•	•	٠	•							3
Lineup		•					•	•		•	ŀ	•				•	•										•	•	•			٠	•			•	•	٠	•		•	•				2
Indy			•			•						•				•	٠				L	ļ.					•		٠				٠	•		٠			•	•						2
Sonic			٠			٠					Ŀ	٠			<u>  •</u>	٠	٠				L	<u>  •</u>		ŀ			•	•	•				٠	٠		٠			٠	٠			·		٠	1
Hue							•	•		•	ŀ	•			Ŀ	•	•	•	•							•	•	•					•	٠		•	•	•	•			•				3
Meridian		•					•	•		•	•	•			<b> </b> •	•	•									•	•	•	•			٠	•			•	•	٠	•		٠	•				2
Cassette			٠						•		ŀ	٠			<u>                                      </u>	•									٠		٠						٠	٠		٠			٠	٠					٠	1
CINCH TS		•					•	•		•		•				•	•					·					•						٠	•		٠			•	•				•		3
CINCH TC		•				•					ŀ	•				•					L	ļ.					•						•	•		•			•	•				•		3
Cinch Tryst		٠					٠	٠		٠	·	٠				•	٠				L			٠			•						•	٠		٠			٠	٠				٠		3
Clicker	<u>  · </u>										ŀ	•									L																									3
Vandal	L		•			•					ŀ			•	•	•	٠					_	•				•		•				•	•		•			•	•			•		•	1
Kat	<u> </u>		•						•		•			•	•	•					L		•				•		•				•	•		•			•	•			•		•	1
Mini Turbo				•											•							•											•		٠	•							•		•	1
Lil Kat	L			٠											•						-	+											•		٠	•							•		•	1
SR1 Rental			•										•									•												•		٠			٠			•				2

# **K2 & BOA® PARTNERSHIP**

B THE BOA GUARANTEE

### THE ORIGINAL BOA® BOOT COMPANY

Introducing BOA® lacing systems to the snowboard market well over a decade ago, K2 believes that now, more than ever, BOA® is a standout advantage.

# SHELL LACING

### FOCUS AND ZONAL BOA®

A two reel BOA® system that allows for the upper and lower zones of the boot to be tightened independently.

### **BOA® AND BOA® COILER**

A cable and reel based lacing system that creates even tension and easy lacing operation. This system features low friction guides for even tightening. BOA® Coiler works to automatically retract lace slack so your boots stay nice and neat.

### TRADITIONAL LACE

No wires, reels, or pulls needed. Our braided textile laces offer a tried and true feel and customizable fit.

### LACE LOCK

Positioned at the transition to the instep to give you a quick and easy ability to zonally lace your boots and keep them that way.

# LINER SYSTEMS



### BOA® CONDA™

A patented K2 liner lacing system that uses a urethane harness to gently hug your ankle, creating unrivaled heel hold. Boa® Conda™ allows for adjusting liner tightness and heel hold on the fly from outside of the boot, even with gloves on.

### BOA® MOBILITY CONDA™

Everything you love about BOA® Conda $^{\text{\tiny{M}}}$  with a narrower lace path that allows a bit more freedom to tweak.

### **3-POINT HARNESS**

The 3-Point Harness is a straightforward solution that doesn't skimp on support. This system aims to optimize heel hold, while providing ankle support and unrivaled stability to help reduce fatigue.



### **REMOVABLE 3-POINT HARNESS**

Now with the ability to choose your fit with our removable harness that locks to the shell to give you the choice of the amount of hold you want. Found on the Taro Tamai Snowsurfer and TT Women's models.

### FAST-IN

No frills adjustment and locks solid for all day fit and comfort. Easy to use and comfortable all day long.



# **OUTSOLES**

### **VIBRAM® ROLLSOLE OUTSOLE**

Designed with mobility in mind, the Roll Sole™ Outsole aims at providing additional range-ofmotion without sacrificing any support. This outsole is ergonomically shaped and allows riders additional maneuverability for next-level heelside carves and surf-style vibes.

### VIBRAM® MOUNTAINEER OUTSOLE

The Mountaineer outsole is the first of its kind. An outsole designed specifically for snowboarding and the mountaineering that is required to get to those larger-than-life lines. With Vibram® rubber and a traditional lug design, this crampon compatible outsole is built to work with all the gear you need.

### VIBRAM® V4 OUTSOLE

We've combined decades of experience with the knowledge of Vibram® to create a rough and rugged outsole focused on durability, weight reduction, grip, and a classic design.

### **VIBRAM® PRO LIGHT OUTSOLE**

Combining the ultra grip and durability of Vibram® with K2's rider insight, the Pro Light outsole is lightweight and built to last.

### ROLLSOLE™ OUTSOLE

The RollSole Outsole aims at providing additional range-of-motion without sacrificing grip or support. This outsole is keeps the overall weight of the boot down while offering extra mobility

### **RUBBER LIGHT OUTSOLE**

Full rubber bottom for maximum grip, durability, and impact absorbing Harshmellow™ technology

### LOW PRO OUTSOLE

A lightweight solid rubber cupsole that grips hard and lasts long.

### CLICKER™ LIGHT OUTSOLE

Focused on maximum function of the Clicker™ mechanism and optimized for lightweight traction. This outsole features a urethane midsole for damp power transfer from the Clicker<sup>™</sup> components to your foot.

### **BRIGHT FUTURE OUTSOLE**

Lighting up the stoke and fun for groms everywhere, this LED light powered outsole is built to be lightweight and have tons of grip for lasting the whole day.

# LINER CONSTRUCTION

### **K2 AND INTUITION®**

Using Intuition® EVA, a patented foam developed specifically to be lightweight, moldable, flexible, and durable, K2 aims to create the most comfortable and best performing snowboard boot liners in the world

### THERM-IC® HEATED LINERS

Integrated heating system to keep your feet warm on the coldest of days. Warmth and blood flow increases mobility and ensures all day comfort for top to bottom ripping. Three heat settings provide warmth up to 19 hours, and fully charges in 7 hours with a USB cable.

3 AVAILABLE HEAT SETTINGS - Keep

charging adapter.

ZONAL HEATING ELEMENT - With insulated liner, keeping feet warm and comfortable

# feet warm for up to 17 hours INTEGRATED BATTERY - With USB

### CHARGING INSTRUCTIONS

- 1. Plug the charger into a socket. The charge indicator will light up green.
- 2. Plug the charging connector of the boot into the charger, charge indicator will be red.
- 3. Allow battery pack to charge for 6-7 hours, or until charge indicator light is green.
- 4. Go snowboarding.

NOTE: This lithium-ion battery can be charged in any state, as it has no memory effect. The battery should be charged to at least 50% and unplugged in times of travel and extended period of storage

### INTUITION® SPACEHEATER"

A liner designed for comfort and warmth, from start to finish. It features reflective heat blanket panels that work to trap heat in and keep cold out. These reflective heat blankets work alongside heat moldable Intuition® foam, internal J-Bars, and 3D molded, dualdensity EVA insoles to keep your foot comfortable and warm all day long.





### INTUITION® PRO FOAM 3D

Our most supportive liner, featuring a high-density Intuition® foam for added support without sacrificing comfort. This liner features both internal and external J-Bars around the ankles, where extra support is needed

### INTUITION® CONTROL FOAM 3D

Built with a blend of high and medium density Intuition® foam, this is our most versatile liner. With internal and external J-Bars and a 3D molded EVA insole, the Control Foam 3D liner is built to provide all-day comfort and support.

### INTUITION® COMFORT FOAM 3D

Built for comfort and long-lasting fit, this liner is a softer build and features both internal and external J-Bars for added ankle support and heel hold.

### **COMFORT FOAM EVA**

Focused on out-of-the-box fit and lasting comfort, the Control Foam liner has a forgiving flex and is packed with internal J-Bars for added ankle support

# **BOOT MATERIALS**

We've added premium materials to our snowboard boots to ensure that your boots put in as much work as you do.

### REINFORCED RUBBER

Abrasion resistance reinforced outsole rubber is placed in areas of high stress to extend the life of the boot and increase durability.

### HDR PREMIUM SYNTHETICS

Eight times more durable than a standard polyurethane material, HDR Premium Synthetics is a proprietary synthetic durable finish designed for extreme conditions. The dynamic resin system provides exception abrasion and durability performance well beyond standard synthetic

### SPACEHEATER™ FOOTBED

Stitched to the bottom of the upper, a layer of thermal-reflective SpaceHeater™ material helps to add bonus warmth to the boot without extra bulk or weight. Found on Maysis, Renin, Ender, Holgate, Thraxis, Aspect, Taro Tamai Snowsurfer, Contour, Estate, TT Women's

### HARSHMELLOW™

Harshmellow™ is a magical dampening system that replaces industry standard foam dampening materials. Harshmellow dampens the specific target vibration for each product and works to create the smoothest ride imaginable.

### LASTING

K2 Snowboarding uses a 1-to-1 lasting system for every liner and shell throughout the entire collection. This ensures the customer will get the best possible fit when they put their foot into a K2 snowboard boot.

### TRADITIONAL LAST

Our Traditional Last is based around a D Last with 11° of forward lean. Available on Boundary, Lewiston, Darko, Raider, Market, Sapera, Haven, and Belief

Performance Last | Our Performance Last is based around a D Last through the forefoot with a more performance-focused heel pocket, and also features 11° of forward lean. Available on Aspect, Thraxis, Holgate, Renin, Ender, Maysis, Estate, Contour, and Compass models

### WIDE LAST

Our Wide Last is based around an E & 1/2 Last with 11° of forward lean. Both shell and liner at 7mm wider than our traditional last and boot shell. Available on Maysis Wide.

A more relaxed last, our 6+3 Last features 6° of forward lean with 3° of medial lean. Available on Taro Tamai Snowsurfer and TT Women's models



Model Name			UPI	PER				LIN	RAS	3	C	L ONS	INE TRU		DΝ		LIN	ER L	_ACI	NG		F	00	TBEI	D				C	OUT:	SOL	Ξ							LAC	ING				Flex
	Flex Zone	Articulating Cuff	HDR Premium Synthetic	Endo™ Construction	Rubber Reinforced	SPACEHEATER™ Foil	Therm-ic™ Heat	Internal J -Bars	External J-Bars	Cored Ankle Pockets	Intuition® SpaceHeater	Intuition® Pro Foam 3D	Intuition® Control Foam 3D	Intuition® Comfort Foam 3D	EVA	BOA® Conda™	Boa® Mobility Conda™	3 Point Harness	Removable 3 Point Harness	Fast-In	Linerless	3D Formed Dual Density EVA	3D Formed EVA	Die Cut EVA	Die Cut EVA + Grows a Long shims	Vibram® RollSole	Vibram® Mountaineer	Vibram® V4	Vibram® Pro Light	Rollsole 2.0	Rubber Light	Low-Pro OS	Clicker™ Light	Bright Futures	Rental	H3 Boa® Focus	H3 Boa® Coiler	H3/M3 Zonal Boa®	M1 Boa®	Youth Boa®	Traditional Lace	Intagrated Lace Locks	Rental Boa® Lacing	Flex Rating
Taro Tamai																																												2
Snowsurfer Aspect				•	•	•										•																									•	•		5
Thraxis					•											•																				•								5
Holgate				•	•	•		•				•				•																					•							4
Renin			•	•	•	•		•				•					•									•											•							3
Ender				•		•		•									•																								•			3
Maysis Heat				•	•	•		•				•				•																					•							4
Maysis																																												4
Maysis Wide						•							•			•																					•							4
Boundary									•				•					•																										3
Lewiston													•					•												•														3
Darko		•						•	•					•			•							•						•											•			3
Raider								•						•																	•						•							2
Market															•																	•							•					2
TT Women's					•	•			•	•		•																								•								2
Estate	٠		•	•		•		•	٠	•	٠	•					•					٠															•							3
Contour	٠			•		•		•	٠				•			٠													٠								•							4
Kinsley	٠		•					•	•				•					•					•								•							•						3
Sapera Heat		•				•	ŀ	•	٠	٠	ŀ	•						٠				ŀ								٠							٠							3
Sapera		•						•	٠				•					•					•							•							•							3
Haven	٠							•	٠					•						•				•							•						•							2
Belief	·							٠							٠					٠				٠								٠							٠					2
Compass Clicker™	ŀ		•	·				٠	٠	٠			٠			٠						·											•				٠							3
Vandal		•						•							•										٠							•								•				2
Kat		•						•							•										٠							•								•				2
Mini Turbo								•													٠				•									•						•				1
Lil Kat								•													•				٠									٠						•				1
Maysis Rental		•	•	•	•	•		•	•				•			•							•						٠						•								•	4
Raider Rental	•		•		•	•		•	•					•						•				•							•				•								•	3
Haven Rental	•		•		•	•		•	•					•						•				•							•				•								•	2
Vandal Rental								•																	•										•					•				2

NOTES:	



NOTES:		









PARTY PLATTER

**BOTTLE ROCKET** 



JOYDRIVER





OUTLINE



SNOWBOARDS CONTINUED WOMEN'S, SPLIT'S & YOUTH

COLD SHOULDER

LIME LITE

BRIGHT LITE

FIRST LITE

WILDHEART



153, 156, 159, 162,

157w, 160w, 164w

MEN'S CONTINUED



149, 152, 155, 157,

159, 154w, 158w, 160w



150, 153, 155,



148, 152, 156, 160



# **BINDINGS**

# MEN'S

FAROUT



























# WOMEN'S













BEDFORD









# **CINCH**™

**CLICKER**™

CINCH™ TS











# YOUTH

MINI TURBO













# **BOOTS**

# MEN'S

TARO TAMAI SNOWSURFER



ASPECT





THRAXIS



HOLGATE



RENIN



































# WOMEN'S

TT WOMENS















SAPERA





YOUTH







# **CLICKER™**

MINI TURBO

LIL KAT





