Joy Sarker¹, Md. Rahmat Ali¹, Muhammad Ali Khan², Md. Mahbubur Rahman³, ASM Sakhawat Hossain³, AHM Khurshid Alam^{1,*}

ABSTRACT

Aerva sanguinolenta L., (A. sanguinolenta L.) Blume is a perennial herb that belongs to the Amaranthaceae family. The plant has widely been used as a traditional medicine for long time. It is rich in phytochemical constituents such as tannins, flavonoids, terpenoids, sphingolipids, polyphenolic compounds and betacyanins. Moreover, it has significant therapeutic effects, including antihyperglycaemic, hepatoprotective, antioxidant, antimicrobial, anti inflammatory, diuretic and anti-leishmania activities. The scientific validation is essential for the acceptance of medicinal plants as therapeutic agents against several disorders. Hence, the traditional uses, phytochemical constituents, medicinal significance and pharmacological effects of the plant are discussed in this review.

Key words: *A. sanguinolenta,* Phytochemical Constituents, Traditional Uses, Medicinal Significance, Pharmacological Activities.

INTRODUCTION

Joy Sarker¹, Md. Rahmat Ali¹, Muhammad Ali Khan², Md. Mahbubur Rahman³, ASM Sakhawat Hossain³, AHM Khurshid Alam^{1,*}

¹Department of Pharmacy, University of Rajshahi, Rajshahi, BANGLADESH. ²Department of Pharmacy, Bangabandhu Sheikh Mujibur Rahman Science and Technology University, Gopalganj, BANGLADESH. ³Department of Pharmacy, Varendra

University, Rajshahi, BANGLADESH.

Correspondence

Dr. AHM Khurshid Alam,

Professor, Department of Pharmacy, University of Rajshahi, Rajshahi-6205, BANGLADESH.

Phone no : +88 01719634499 E-mail: khurshid.jaist@gmail.com

DOI: 10.5530/phrev.2019.2.9

Article Available online

http://www.phcogrev.com/v13/i26

Copyright

© 2019 Phcog.Net. This is an openaccess article distributed under the terms of the Creative Commons Attribution 4.0 International license.



Plant medicines are the most widely used medicines in the world today. Bangladesh is a well-known repository for medicinal plants. Plant and its extracts have been used in ayurvedic, siddha and unani for treating different types of diseases from ancient time. A few of the medicinal plants have been evaluated scientifically. Phytochemical constituents possess important pharmacological properties like chemopreventive and cytotoxic effects. A natural constituent from traditional medicinal plants boosts up the health and mitigates the ailments. In present days, scientific evaluation of various pharmacological effects of medicinal plants has increased throughout the world.^[1] More than 80% population from developing countries depends upon the traditional medicines mainly plant drugs used for their primary health care reported by World Health Organization (WHO). Medicinal plants exhibit lower side effects compare to synthetic drugs. Because of this, the use of medicinal plants is growing worldwide.^[2]

Plant Introduction

Botanical Name: Aerva sanguinolenta (L.) Blume

Synonyms: Achyranthes sanguinolenta L.

Local Name: Lal bish hori

Plant Family: Amaranthaceae

Plant Form: Herb

About Aerva sanguinolenta (A. sanguinolenta) Plant

Habit: An erect, perennial, often climbing, herbs, 30 - 150 cm tall, arising from the woody base.

Stem: Branches terete, densely appressed lytomentose in younger parts.

Leaves: Sub - sessile, alternate or fascicled or with opposite and alternate mixed, ovate - elliptic or elliptic - lanceolate or oblong, acute or mucronate at the apex, cuneate, subacute or tapering at base, entire along the margin, densely clothed with appressed white hairs on both sides; petioles 3 - 8 cm along.

Inflorescence: Spikes.

Flowers: Flowers small, white or with a pinkish or golden tinge, in spikes which are 0.5 - 3.0 cm long, globose or cylindric, white - woolly, shining and which may be solitary or fascicled in the axils of leaves or gathered into lax terminal racemes; often forming paniculate inflorescence due to suppression of upper leaves.

Fruits: Utricle 1 mm in diameter, reniform, broadly ovate, acute, thin.

Seeds: 1 mm in diameter, reniform, brownish - black, shining, smooth.

Flowering and Fruiting time: September - January.

Traditional Uses

Traditionally, the whole plant of *Aerva sanguinolenta* (*A. sanguinolenta*) (Figure 1) is used as a tonic, sedative and dermatitis.^[3] The decoction made from young branches of the plant used internally against haematuria and irregular or painful menstruation. The roots are used for dysentery and paste of the roots is applied externally for headache.^[4] Bhoxas tribals of Dehradun tie a twig of the plant on the neck

Cite this article: Sarker J, Ali MR, Khan MA, Rahman MM, Hossain ASMS, Alam AHMK. The Plant *Aerva sanguinolenta:* A Review on Traditional uses, Phytoconstituents and Pharmacological Activities. Pharmacog Rev. 2019;13(26):89-92.



Figure 1: Aerva sanguinolenta.

of sick cattle's with the belief that it may get relief.^[5] Leaves are made into paste and applied externally for the treatment of cuts and wounds.^[6] It has been reported that the ethanol extract of the whole plant possesses neuroleptic activity.^[7]

Medicinal Significance

In folk medication, the leaves and flowers of the plant were used as wound healing and anti inflammatory for injuries from falls, rheumatic arthritis and pain in muscles.^[8] The whole plant was used as diuretic and demulcent.^[9] Tender shoot of the plant is used as decoction form for galactogogue to nursing mother^[10] and decoction of whole plant is taken twice a day to expel intestinal worms.^[11] Leaves and roots of the plant have been used for body pain and the paste of the leaves and roots is applied to the affected area.^[12] The plant extract showed significant wound healing property.^[13] Bark is used in the ailment of blood in urine. A list of bioactivity and secondary metabolites present in the plant has been shown in [Table 1].

Phytochemical Constituents Isolated from *A. sanguinolenta*

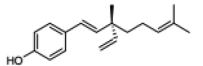
Investigation on the profile of biochemicals in the species of Aerva genus suggested that the species are to be a valuable source of different classes of biologically active compounds. The survey of previous phytochemical work on the species of the Aerva genus revealed that the alkaloids, flavonoids, coumarins, terpenoids, steroids and various phenolics have been

sangumolenta.				
A. sanguinolenta				
Used part	Extract	Secondary metabolites	Bioactivity	References
Aerial part	Ethyl acetate and chloroform	Flavonoid, tannin	Antioxidant	18
	Ethyl acetate and chloroform	Flavonoid, tannin	Antidiabetic	18
Leaves	Methanolic extract	Bakuchiol	Antimicrobial activity	14
	Ethanolic extract	Polyphenolic compound	He patoprotective activity	19
Whole plant	Aqueous extract	-	Anti- inflammatory	20
	Aqueous extract	-	Diuretic	20
	Ethanolic extract	-	Neuroleptic activity	7

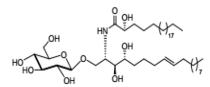
Table 1: Current bioactivity and secondary metabolites profile of A. sanauinolenta.

discovered in these plants. Very few phytochemical investigations have been done on *A. sanguinolenta*. Following phyto-constituents have been isolated and published from this plant so far.

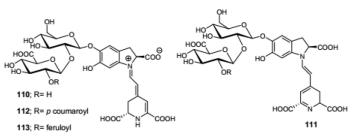
Terpenoids: Ameroterpene, bakuchiol, has been isolated from the methanol extract of the dried leaves of *A. sanguinolenta*, which inhibited the growth of *Streptococcus mutans* -MTCC 497, *Actinomyces viscosus* -ATCC 15987 and *Streptococcus sanguis* ATCC 10556 with an MIC value of 0.98 μg/mL for each strain.^[14]



Sphingolipids: An anti-inflammatory cerebroside, ASE-1, is discovered from the ethanolic extract of leaves of *A. sanguinolenta*.^[15]



Betacyanins: Acylated and simple betacyanins i.e., amaranthine (i), isoamaranthine (ii), celosianin I and celosianin II (iii) were identified and quantified in inflorescence of *A. sanguinolenta*.^[16]



It also contains flavonoids, tannins and polyphenolic compounds.

Pharmacological Effects

Antioxidant activity: Antioxidant substances are found in different natural sources like plants and micro-organisms.^[17] Different species of Aerva are reported to show antioxidant activities. Very little work has been done on *A. sanguinolenta* and in this regard only a few reports are available. According to a study, the antioxidant potential is associated with the ethyl acetate and chloroform extracts of aerial parts of *A. sanguinolenta*.^[18]

Antidiabetic activity: The ethyl acetate and chloroform extracts of aerial parts of *A. sanguinolenta* exhibited mild anti diabetic activity.^[18]

Antimicrobial activity: The methanolic extract of the leaves of *A. sanguinolenta* showed good anti-microbial activity. Bioactivity guided isolation of the methanolic extract with hexane: chloroform (1: 1/1:3) and chloroform: ethyl acetate (9:1) over silica gel to afford 4 fractions. Out of which, fraction-2 showed better activity against gram positive pathogens with MIC of 0.98 µg/ml and moderate activity against dandruff causing yeast with MIC of 250 µg//ml. The crude extract has been shown good antimicrobial activity. Based on the bioassay guided fractionation and isolation, one pure compound, bakuchiol was characterized and the compound showed potent antibacterial activity against oral pathogens and dandruff causing organisms. This compound was an alternative source to synthetic molecules.^[14]

Hepatoprotective activity: The hepatoprotective effects of ethanolic extract of *A.sanguinolenta* are investigated by oral route to adult male Wistar rats weighing about 160-180 gm. The protocol started with oral feeding of 200 and 400 mg/kg body weight of the extract. After treatment of sixteen consecutive days and after 24-hr of last dose and 18-hr fasting, all animals in each group were sacrificed by cervical dislocation. The blood and liver were collected for biochemical estimation and histopathological observation, respectively. From the reported result, it was found that the ethanolic extract of the plant has hepatoprotective activity, which was comparable to that of the standard. Here, hepatoprotective activity of ethanolic extract of *A.sanguinolenta* leaves may be due to the presence of polyphenolic compounds. Besides, *A. sanguinolenta* contains flavonoid and tannin, which are also known as natural antioxidants due to their electron donating property by either scavenging the principal propagating radicals or halting the radical chain.^[19]

Diuretic activity: The studies on diuretic activity revealed that the extract of *A. sanguinolenta* has considerably increased the urine volume with significant increase in the cationic concentration at each increased dose. The Na⁺/k⁺ ratio indicates a dose dependent response with comparable results at the doses of 100, 200 and 400 mg/kg with that of the reference standard drug administered.^[20]

Anti-inflammatory activity: The aqueous extract of *A. sanguinolenta* showed significant anti-inflammatory activity at all tested dose levels. The percentage inhibition of paw oedema was found to be dose-dependent. However, the percentage protection was found to be almost equal at the doses of 200 mg/kg and 400 mg/kg, which conclude that a dose of 200 mg/kg may be considered as optimum dose, which was comparable with the reference drug, indomethacin. Thus, the study justifies its use in the indigenous system of medicine and folkloric remedies as anti-inflammatory agent. Further study is needed to isolate the active principles responsible for these activities and study of their exact mechanism of actions.^[20]

Anti-leishmania activity: A. sanguinolenta extract promisingly showed anti-leishmania activity. IC_{50} values were recorded between 0.1 µg/ml to 1 µg/ml. Phytochemical analysis of methanolic extract revealed the presence of active functional groups. Morphological and cellular analysis of parasite found gross changes. The infrared and mass spectrometric analysis found considerably modified functional changes in the parasite

metabolism. The treated cells appeared exhausted proportion of most metabolites, showing that losing the integrity of outer cell membrane and internal metabolites will be disappearing upon cell death. In the parasitic cells, the drug was attributed and established the changes in the strength of functional metabolites. This investigation supports a good response with *A. sanguinolenta* extract as herbal medicine and the development of new phytomedicine in the rationale behind the treatment of neglected tropical diseases of Leishmaniasis.^[21]

CONCLUSION

The *A. sanguinolenta* is one of the most important medicinal plants used for many diseases and disorders. The presence of phytochemical constituents such as terpenoids, sphingolipids, betacyanins etc. play a therapeutic role in pathologic conditions. It exhibits diuretic activity, anti-inflammatory, antihyperglycemic, anti-leishmania activity and so on. Hence, applying more scientific methods on this plant may lead to discover new entity and helpful for pharmaceutical industry for making new therapeutic drugs.

ACKNOWLEDGEMENT

The authors are grateful to Md. Arshed Alam, Deputy Chief Technical Officer at the Department of Botany, Rajshahi University and Bangladesh National Herbarium, Dhaka for identifying the plant. The authors also want to give thank the Department of Pharmacy, University of Rajshahi, Bangladesh for providing desktop facility with internet connection.

CONFLICT OF INTEREST

The authors declare no conflict of interest.

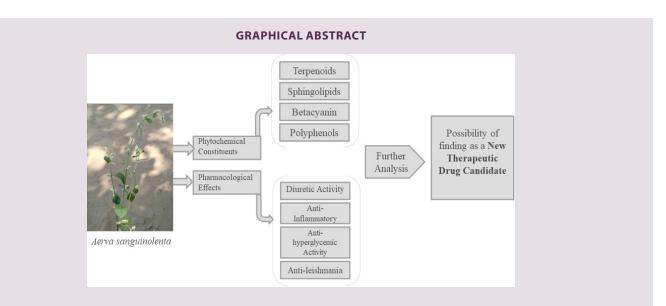
ABBREVIATIONS

ATTC: American Type Culture Collection; **IC**₅₀: Inhibitory Concentration; **MIC:** Minimum Inhibitory Concentration; **MTCC:** Microbial Type Culture Collection; **WHO:** World Health Organization.

REFERENCES

- Rajesh R, Chitra K, Padmaa MP. Anti hyperglycemic and anti-hyperlipidemic activity of aerial parts of *A. lanata* Linn Juss in streptazotocin-induced diabetic rats. Asian J Trop Biomed. 2012;2(2):5924-9.
- Rajesh R, Chitra K, Padmaa MP. Anthelmintic activity of aerial parts of *A. lanata* Linn Juss. Int J Pharma Sci Drug Res. 2010;2(4):269-71.
- Rahamatulla M, Ariful HM, Jilani MA, Arman HM. Medicinal plants used by folk medicinal practioners in three villages of Natore and Rajshahi districts, Bangladesh. Adv Nat Appl Sci. 2010;4(2):132-8.
- Asokar LV, Kakkar KK, Chakre OJ. Second supplement to glossary of Indian medicinal plants with active principles, part 1(A-K) Publication and information Directorate, CSIR, New Delhi. 1996.
- Maheshwari JK, Singh H. Plants used by Bhora P.T.G of Dehradun (Uttar Pradesh) India. Vanyajati. 1992;40:1-8.
- Jain SP, Puri HS. Ethnomedicinal plants of Jaunsar-Bawar Hills, Uttar Pradesh, India. J Ethnopharmacol. 1984;12(2):213-22.
- Dhar ML, Dhar MM, Dhawan BN, Mehrotra BN, Ray C. Screening of Indian medicinal plants for biological activity: I. Ind J Exp Biol. 1968;6(4):232-47.
- Buragohain J. Folk medicinal plants used in gynecological disorders in Tinsukia district, Assam, India. Fitoterapia. 2008;79(5):388-92.
- Kosalge SB, Fursule RA. Investigation of ethnomedicinal claims of some plants used by tribals of Satpuda Hills in India. J. Ethnopharmacol. 2009;121(3):456-61.
- Rahmatullah M, Mollik AH, Ali M, Abbas FB, Jahan R, Khatun A, *et al.* An ethnomedicinal survey of vitbilia village in Sujanagar sub-district of Pabna District, Bangladesh. American-Eurasian J Agr Env Sci. 2011;10(1):106-11.
- Alam MM, Islam SA, Mohammed Y, Juyena NS, Hashim MA. Comparative efficacy of two medicinal plant extracts and antibiotic on wound healing. Pak J Biol Sci. 2005;8(5):740-3.
- Ward FM, Daly MJ, Walker R, Edwards C. Hepatic Disease. In: Clinical Pharmacy and Therapeutics. New York, Churchill Livingstone. 1999;195-212.
- Karan M, Vasisht K, Handa SS. Antihepatotoxic activity of Swertia chirata on carbon tetrachloride induced hepatotoxicity in rats. Phyto Res.1999;13(1):24-30.

- Gottumukkala VR, Kandaswamy K, Gopalakrishnan M, Mukhopadhyay T. Isolation and characterization of a potent antimicrobial compound from *Aerva sanguinolenta* Blume: an alternative source of bakuchiol. J Pharma Res. 2012;5(1):174-6.
- Mandal A, Ojha D, Lalee A, Kaity S, Das M, Chattopadhyay D, Samanta A, et al. Bioassay directed isolation of a novel anti-inflammatory cerebroside from the leaves of *Aerva sanguinolenta*. Med Chem Res. 2015;24(5):1952-63.
- Cai Y, Sun M, Corke H. Identification and Distribution of Simple and Acylated Betacyanins in the *Amaranthaceae*. J Agr Food Chem. 2001;49(4):1971-8.
- Herrero M, Cifuentes A, Ibañez E. Sub-and supercritical fluid extraction of functional ingredients from different natural sources: Plants, food-by-products, algae and microalgae: A review. Food Chem. 2006;98(1):136-48.
- Pal D. Comparative analysis of *in vitro* antioxidant activity of two selected plants with a reference to antidiabetic profile. Asian J Chem. 2013;25(4):2165-9.
- Asif L, Bolay B, Mousumi D, Debmalya M, Sudipta K, Samit B, Amalesh S. Hepatoprotective activity of ethanolic extract of *Aerva sanguinolenta (Amaran-thaceae)* against paracetamol induced liver toxicity on Wistar Rats. NSHM J Pharm Health Man. 2012;3:57-65.
- Srinivas RK, Rajeev RE, Ganapaty S. Diuretic and anti-inflammatory activity of aqueous extract of *Aerva sanguinolenta* (L.) Blume. Int Res J Pharm. 2011;2(7):65-7.
- 21. 18th ICID abstracts supplement. Int J Infec Dis. 2018;73S:3-398.



ABOUT AUTHORS



Joy Sarker, M. Pharm student, Department of Pharmacy, University of Rajshahi, Rajshahi-6205, Bangladesh.



Md. Mahbubur Rahman, Lecturer, Department of Pharmacy, Varendra University, Rajshahi-6204, Bangladesh.

ASM Sakhawat Hossain, Lecturer, Department

of Pharmacy, Varendra University, Rajshahi-

6204, Bangladesh.



Md. Rahmat Ali, M. Pharm student, Department of Pharmacy, University of Rajshahi, Rajshahi-6205, Bangladesh.



Muhammad Ali Khan, PhD student, Faculty of Medicine, University of Queensland, Australia, and Assistant Professor, Department of Pharmacy, Bangabandhu Sheikh Mujibur Rahman Science and Technology University, Gopalganj-8100, Bangladesh.



AHM Khurshid Alam, PhD, Professor, Department of Pharmacy, University of Rajshahi, Rajshahi-6205, Bangladesh.

Cite this article: Sarker J, Ali MR, Khan MA, Rahman MM, Hossain ASMS, Alam AHMK. The Plant *Aerva sanguinolenta*: A Review on Traditional uses, Phytoconstituents and Pharmacological Activities. Pharmacog Rev. 2019;13(26):89-92.