

HARDEST WORKING. SMOOTHEST RIDING.



strength, unmatched capability and next-level comfort, making it the number

one utility side-by-side for over 10-years running.

2021 LINEUP

FULL-SIZE RANGER 1000, XP 1000, DIESEL P. 16













MID-SIZE RANGER 570 8 EV

P. **66**







RANGER 150 YOUTH

P. **76**



CONTENTS

| XP 1000 & 1000 3-SEAT & CREW | 16 |
|---|--|
| ROOFS | 18 |
| WINDSHIELDS | 20 |
| REAR PANELS | 22 |
| DOORS | 24 |
| CAB COMFORT & CONVENIENCE | 26 |
| ELECTRICAL ACCESSORIES | 28 |
| WINCHES | 30 |
| PROTECTION | 32 |
| TECHNOLOGY | 34 |
| STORAGE | 38 |
| | |
| COMMON ACCESSORIES | 42 |
| COOLERS | 42 |
| HUNT | 44 |
| COLD WEATHER | 46 |
| PLOWS | 48 |
| LIGHTING | 52 |
| WHEELS & TIRES | 54 |
| | |
| · · · · · · · · · · · · · · · · · · · | |
| 570/500 MID-SIZE 2-SEAT 8 CREW | 66 |
| 570/500 MID-SIZE 2-SEAT & CREW ROOFS & DOORS | 66 |
| | |
| ROOFS & DOORS | 68 |
| ROOFS & DOORS WINDSHIELDS & REAR PANELS | 68 70 |
| ROOFS & DOORS WINDSHIELDS & REAR PANELS CONVENIENCE & PROTECTION | 68 70 72 |
| ROOFS & DOORS WINDSHIELDS & REAR PANELS CONVENIENCE & PROTECTION WINCHES STORAGE | 68 70 72 73 74 |
| ROOFS & DOORS WINDSHIELDS & REAR PANELS CONVENIENCE & PROTECTION WINCHES | 68 70 72 73 |
| ROOFS & DOORS WINDSHIELDS & REAR PANELS CONVENIENCE & PROTECTION WINCHES STORAGE RANGER 150 YOUTH | 68 70 72 73 74 |
| ROOFS & DOORS WINDSHIELDS & REAR PANELS CONVENIENCE & PROTECTION WINCHES STORAGE RANGER 150 YOUTH PARTS & GARAGE | 68 70 72 73 74 76 |
| ROOFS & DOORS WINDSHIELDS & REAR PANELS CONVENIENCE & PROTECTION WINCHES STORAGE RANGER 150 YOUTH PARTS & GARAGE MAINTENANCE | 68 70 72 73 74 76 78 |
| ROOFS & DOORS WINDSHIELDS & REAR PANELS CONVENIENCE & PROTECTION WINCHES STORAGE RANGER 150 YOUTH PARTS & GARAGE MAINTENANCE OIL & LUBRICANTS | 68 70 72 73 74 76 78 78 |
| ROOFS & DOORS WINDSHIELDS & REAR PANELS CONVENIENCE & PROTECTION WINCHES STORAGE RANGER 150 YOUTH PARTS & GARAGE MAINTENANCE OIL & LUBRICANTS SERVICE PARTS | 68 70 72 73 74 76 78 80 84 |
| ROOFS & DOORS WINDSHIELDS & REAR PANELS CONVENIENCE & PROTECTION WINCHES STORAGE RANGER 150 YOUTH PARTS & GARAGE MAINTENANCE OIL & LUBRICANTS SERVICE PARTS HD PARTS | 68 70 72 73 74 76 78 80 84 86 |
| ROOFS & DOORS WINDSHIELDS & REAR PANELS CONVENIENCE & PROTECTION WINCHES STORAGE RANGER 150 YOUTH PARTS & GARAGE MAINTENANCE OIL & LUBRICANTS SERVICE PARTS | 68 70 72 73 74 76 78 80 84 |
| ROOFS & DOORS WINDSHIELDS & REAR PANELS CONVENIENCE & PROTECTION WINCHES STORAGE RANGER 150 YOUTH PARTS & GARAGE MAINTENANCE OIL & LUBRICANTS SERVICE PARTS HD PARTS VEHICLE CARE & TRAILERING | 68 70 72 73 74 76 78 80 84 86 90 |
| ROOFS & DOORS WINDSHIELDS & REAR PANELS CONVENIENCE & PROTECTION WINCHES STORAGE RANGER 150 YOUTH PARTS & GARAGE MAINTENANCE OIL & LUBRICANTS SERVICE PARTS HD PARTS VEHICLE CARE & TRAILERING APPAREL & HELMETS | 68 70 72 73 74 76 78 80 84 86 90 |
| ROOFS & DOORS WINDSHIELDS & REAR PANELS CONVENIENCE & PROTECTION WINCHES STORAGE RANGER 150 YOUTH PARTS & GARAGE MAINTENANCE OIL & LUBRICANTS SERVICE PARTS HD PARTS VEHICLE CARE & TRAILERING | 68 70 72 73 74 76 78 80 84 86 90 |



UPGRADE YOUR NORTHSTAR

RANGER XP 1000 FAMILY

You've got the essentials straight from the factory—but why stop there? Get the most out of your NorthStar with additional Polaris Engineered accessories to fit your riding needs. Add the MUST HAVES for top-selling accessories or UTILITY to optimize for the toughest outdoor jobs. Or, pick and choose your favorite accessories to make it your own.



NORTHSTAR PREMIUM COMES STANDARD WITH:

Heating & Air Conditioning HVAC System Polaris Pro 4,500 lb. Winch

Sport Roof with Premium Liner & Dome Light

Lock & Ride Glass Windshield with Wiper/Washer System

Lock & Ride Glass Rear Panel

Premium Manual Crank Window Doors



NORTHSTAR ULTIMATE COMES STANDARD WITH:

Heating and Air Conditioning HVAC System Ride Command 7" Infotainment System

Pro Shield Full Glass Tip-Out Windshield with Wiper/Washer System
Power Window Doors

Polaris Pro 4 500 lb Winch

Polaris Pro 4,500 lb. Wind

Sport Roof with Premium Liner & Dome Light Lock & Ride Glass Panel

Lock & Ride Glass

29" Tires

| | | PART NUMBER | PRODUCT NAME | PAGE NUMBER |
|------------|---------|-------------|---|-------------|
| | | 2882531 | Upper Front Brushguard | P. 32 |
| " | | 2882529 | Rear Brushguard | P. 32 |
| MUST HAVES | | 2882690 | Front Hood Storage Rack | P. 38 |
| AUST | | 2883279 | Lock & Ride Storage Box | P. 41 |
| 2 | | 2883230 | Polaris PULSE Wiring Harness - 1 Light Bar | P. 29 |
| | | 2882077 | Pro Armor 84 cm - Combo LED Light Bar | P. 63 |
| | | | | |
| | | 2883265 | Work Beacon LED Light | P. 27 |
| | > | 2883230 | Polaris PULSE Wiring Harness - 1 Light Bar | P. 29 |
| | UTILITY | 2882752 | Lock & Ride Bed Extender/Divider | P. 38 |
| | _ | 2884141 | Electronic Cargo Box Lift | P. 40 |
| | | 2882384 | Pro Armor Wheel & Tire Set: Buckle & Harvester, 27R14 | P. 60 |

TAKE ADVANTAGE

of your off-road climate control with winter and plow accessories on P. 48
















STANDARDS HIGH. WE DO.

DESIGNED





WE HOLD OUR PARTNERS TO THE SAME STANDARDS

Designed by the same people

who designed your vehicle.



WHEELS, TIRES & LIGHTING DESIGNED WITH POLARIS TO MAXIMIZE PERFORMANCE P. 52 LIGHTING, P. 54 TIRES & WHEELS **MB**QUART**I**°

IGNITE AND FUEL YOUR PASSION FOR PRECISE QUALITY SOUND REPRODUCTION P. 34



PRODUCTS SO GOOD THEY REPLACE OR REPAIR THEM FOR LIFE P. 52



MAKING PRODUCTS FOR AVID SPORTSMEN SINCE 1943 P. 44



ENGINEERED FOR MORE



HARDEST WORKING, SMOOTHEST RIDING. RANGER is the

world's most trusted, most capable, work partner in the world.

Developed and tested along with the vehicle, Polaris Engineered Accessories are designed for seamless integration and simple installation to get more done, year-round.

SUPERIOR INTEGRATION

PRO HEAVY DUTY SERIES

VVINCI-IES

P. 30

INTEGRATED WINCH MOUNT & PRE-WIRED

Designated mounting points and pre-wired contactors ensure a perfect fit and the strongest place to attach the Polaris Engineered winch - the most dependable winch for your RANGER. With wiring built right into the vehicle, we made this the easiest RANGER winch ever made to install.



P. 48

INTEGRATED PLOW MOUNT ()-

The attachment points for the best-in-class Glacier Plow System are integrated right at the factory and feature an innovative drive-up and go installation process.



P. 28

PLUG & PLAY ELECTRICAL O-

A revolution in electrical accessory integration, the Polaris PULSE Electrical System allows for a simple Plug & Play approach for adding power to Polaris Engineered Accessories.

DO MORE

LOCK & RIDE P.

P. 38

CARGO BOX VERSATILITY

Lock & Ride mounting locations allow for limitless customization to let you work the way you want.

INDUSTRY-LEADING COMFORT

OUR BEST SEALING CAB

With the profile channels engineered into the roll cage, body plastics molded to seal and cab accessories designed to keep the elements out, the RANGER Pro Shield Cab System offers a new level of interior comfort.



P. 12

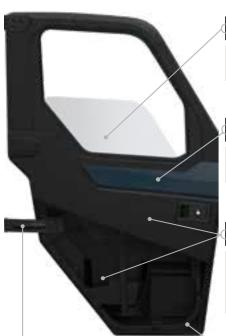


INDUSTRY-LEADING COMFORT

ENGINEERED

P&LARIS

Look for the RANGER PRO SHIELD Logo for the 4 components to customize your RANGER with our best sealing cab.



ULTIMATE CLARITY

Tempered safety glass, clear to see through and shatterproof.

COLOR MATCHED

Key color matched accent panels available for all XP 1000 & 1000 models.

PROTECTION

Inner & outer shells are made from high-quality, injection-molded plastics using a state-of the art process to shield from the elements and more.

EASY-ON/OFF HINGES

Once installed, the pin system allows for easy on & off.

CHOOSE YOUR ROOF P. 18

CHOOSE YOUR WINDSHIELD

DURABLE CONSTRUCTION

With a 2.5 cm tube steel frame these doors can handle the rigors of the off-road.

3 CHOOSE YOUR REAR PANEL

CHOOSE YOUR DOORS P. 24



NEXT-LEVEL INTERIOR COMFORT

Add a new level of interior comfort by adding a RANGER Pro Shield Cab System - tested to military standards. Seal out dust, water, and noise by selecting a roof, windshield, rear panel, and set of doors. Extend your work day or trail ride while protecting you and your passengers from the elements.







SUPERIOR

INTEGRATION

HEAVY DUTY SERIES

Right from the factory, your vehicle is built to make essential accessories like winches and plows easy to use day-in and day-out. Mounting brackets are designed into the oversized factory bumper and wiring is routed securely and properly. When it comes to RANGER, Polaris Engineered Accessories make work easier so you can get more done.



GLACIER FEATURES

To install the plow, simply lift the mount lock handle and

Don't have to crawl under the machine to release the plow blade from the vehicle

No loss of factory ground clearance

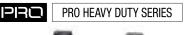
No trimming of vehicle plastic or fascia required to mount plow or winch

ANGLE YOUR BLADE RIGHT FROM YOUR SEAT

LEFT AND RIGHT

pull forward

when not plowing





WINCHES P. 30

POLARIS ENGINEERED WINCH FEATURES



Tested **1,200**+ pulls at max load, it works when you need it to



Built to withstand 29° C temperatures



Sealed motor & heavy duty gears **OPERATE FULLY SUBMERGED UNDERWATER**









P. 27

P. 38

P. 26

P. 26

P. 52

P. 31

P. 32

P. 38 P. 32

P. 61



| 2883265 | Work Beacon LED Light | P. 27 |
|---------|--|-------|
| 2884107 | Kolpin Rhino Grip PRO | P. 45 |
| 2882077 | Pro Armor 84 cm - Combo LED Light Bar | P. 53 |
| 2882753 | 8-Vent Heater & Defrost System | P. 26 |
| 2882710 | Polaris PRO HD 2,722 kg Winch with Rapid Rope Recovery | P. 31 |
| 2882690 | Front Hood Storage Rack | P. 38 |
| 2883157 | Pro Armor Wheel & Tire Set: Attack 2.0 & Flare - Matte Black | P. 60 |



| 2883265 | Work Beacon LED Light | P. 27 |
|---------|--|-------|
| 2883263 | In-Cab Gun Mount | P. 45 |
| 2884271 | Pro Armor Wheel & Tire Set: Mud XC & Shackle - Matte Black | P. 60 |
| 2882076 | Pro Armor 5x5 cm Cube - LED Spot Light (x2) | P. 52 |
| 2882711 | Polaris PRO HD 2,041 kg Winch with Rapid Rope Recovery | P. 31 |
| 2882690 | Front Hood Storage Rack | P. 38 |
| 2882177 | CargoMax System | P. 38 |



| 2881485 | Cargo Bed Mat | P. 40 |
|---------|--|-------|
| 2879354 | LOCK & RIDE Chainsaw Mount | P. 40 |
| 2882752 | Bed Extender/Divider | P. 38 |
| 2882077 | Pro Armor 84 cm - Combo LED Light Bar | P. 53 |
| 2882711 | Polaris PRO HD 2,041 kg Winch with Rapid Rope Recovery | P. 31 |
| 2877033 | COOK & ROOM Storage Box | P. 41 |
| 2882384 | Wheel & Tire Set: Pro Armor Harvester & Buckle - Matte Black | P. 60 |
| 2881533 | LOOK & RIGHT TOO! Rack | P. 41 |

2883265

2882752

2882910

2882753 2883121

2882710

2882531

2881531

2882529 2883148 Bed Extender/Divider

Upper Front Brushguard

Dual Bin Under Seat Dry Storage Box 8-Vent Heater & Defrost System

Rigid SR-Series 25 cm Spot LED Light

LOCK & PIDE Tip-Down Headache Rack

Polaris PRO HD 2,722 kg Winch with Rapid Rope Recovery

Pro Armor Wheel & Tire Set: Dual Threat & Buckle - Accent

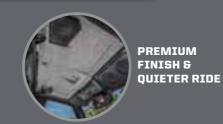
ROOFS

POLY

- Water run-off
- Polaris PULSE Plug & Play
- Liner ready
- Lightweight



- Heavy duty/durable
- Low profile
- Unique style









PREMIUM ROOF CREW - POLY

SPORT ROOF CREW - POLY TOPSELLER

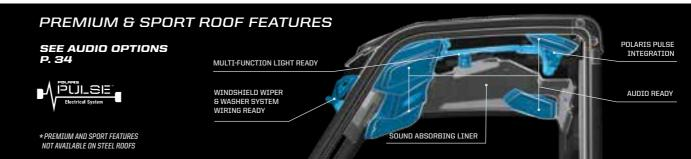
» POLARIS PURSUIT CAMO • 2883277

CREW XP 1000 '17-21, CREW 1000 '20-21 ROOF LINER INCLUDED WITH CAMO

TO SHIELD AGAINST DRIVING RAIN OR THE BLISTERING SUN.

a roof is the first must-have of the Polaris Engineered cab components. Choose from poly or steel, and get on your way with protective peace of mind.





POLY

Lightweight, durable and impact-resistant. A poly roof can take the abuse of a tough trail and still protect.



- » POLARIS PURSUIT CAMO 2882913
- » TOP SELLER BLACK 2882912 XP 1000 '17-21, 1000 '20-21

INCLUDES ROOF LINER

PRO SHIELD POLARIS

SPORT ROOF - POLY TOPSELLER

» BLACK • 2882911 XP 1000 '17-21, 1000 '20-21



LINERS

Get a touch of premium comfort, reduce cab noise and hide wiring. Included with Premium Poly Roofs.

PREMIUM ROOF LINER

» 2882914

XP 1000 '17-21, 1000 '20-21

» BLACK • 2883274 CREW XP 1000 '17-21, CREW 1000 '20-21 POLARIS PULSE **PREMIUM ROOF LINER - CREW**

» 2883457

CREW XP 1000 '17-21, CREW 1000 '20-21



PLUG & PLAY

ADD POWER TO PREMIUM & SPORT ROOFS P. 28

STEEL ROOFS NOT COMPATIBLE WITH OVERHEAD PULSE



For the ultimate in strength and protection.

HD ROOF - STEEL

» 2879881

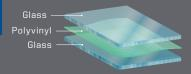
XP 1000 '17-21, 1000 '20-21 NOT COMPATIBLE WITH ROOF PULSE SYSTEM ROOF LINER INCLUDED



» 2880334

CREW XP 1000 '17-21, CREW 1000 '20-21 NOT COMPATIBLE WITH PULSE BAR

WINDSHIELDS

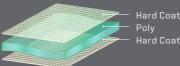


GLASS VS POLY

- Superior optical clarity
- Scratch-resistant
- Curved to fit, seals tight
- Cold weather/heavy duty
- Wiper ready



• 360° seal keeps out rain and dust










AIRTIGHT **GASKET SEAL**



MULTI-FUNCTION **FEATURES**



HARD COAT POLY // **30X** MORE SCRATCH-RESISTANT



FULL WINDSHIELD VENTED -

HARD COAT POLY TOPSELLE

· Added vents for airflow on a hot day

· Requires Wiper Install Kit 2207624

XP 1000 '17-21, CREW XP 1000 '17-21, CREW 1000 '20-21, 1000 '20-21

or defrosting on a cold day

» 2883266

· Frameless design for maximum visibility

FULL WINDSHIELD -HARD COAT POLY TOPSELLER

· Frameless design for maximum visibility

IPER AVAILABL

- Requires Wiper Install Kit 2207624
- » 2883300
- XP 1000 '17-21, CREW XP 1000 '17-21, CREW 1000 '20-21, 1000 '20-21



FLIP-DOWN WINDSHIELD -HARD COAT POLY

- Two venting options: fully sealed, flip-down or remove upper half for some protection with maximum ventilation
 - » 2884139

XP 1000 '18-21, CREW XP 1000 '19-21,

WASHER SYSTEM P. 26



LOCK & RIDE

FULL TIP-OUT WINDSHIELD - GLASS

- Tip-out design offers 3 positions open, closed and vented while featuring a gas strut that assists in easy windshield opening and closing
- Scratch-resistant automotive-style curved glass that provides interior sound dampening and optimized visibility
- Bolt-on design to install directly on the cab frame
- » 2889031

XP 1000 '18-21, CREW XP 1000 '19-21, CREW 1000 '20-21, 1000 '20-21



LOCK & RIDE

FULL GLASS WINDSHIELD - CLEAR

- Scratch-resistant, curved laminate safety glass that protects against wind, rain and other hazardous debris
- UV-blocking interlayer and 360 degree gasket seal
- · Seal Kit included

XP 1000 '17-21, CREW XP 1000 '17-21, CREW 1000 '20-21, 1000 '20-21



FULL WINDSHIELD - POLY TOPSELLER

- Frameless design for maximum visibility
- » 2883278
- XP 1000 '17-21, CREW XP 1000 '17-21,

HALF WINDSHIELD - POLY TOP SELLER

- Deflects air flow from straight on, but still provides air flow in the cab
- » 2883301
- XP 1000 '17-21, CREW XP 1000 '17-21, CREW 1000 '20-21, 1000 '20-21

HARD COAT POLY WINDSHIELD WIPER & WASHER MOUNTING BRACKET

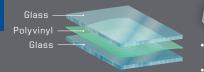
- Required to use wiper on 2883266 or 2883300
- » 2207624

XP 1000 '17-21, CREW XP 1000 '17-21, CREW 1000 '20-21, 1000 '20-21



REDUCE IN-CAB DUST SWIRL BY ADDING A REAR PANEL SEE P. 22


REAR PANELS



GLASS VS POLY

- Lightweight, flexible, easy to store/remove
 Impact-resistant Superior optical clarity
- Curved to fit, seals tight Cold weather/heavy duty

- Tight seal keeps out rain and dust



LOCK & RIDE **EASY AND FAST** INSTALLATION




AIRTIGHT **GASKET SEAL**







HARD COAT POLY // **30X** MORE SCRATCH-RESISTANT



REAR PANEL - SLIDING GLASS

- Sliding window provides ventilation, cab comfort and access to cargo in rear box

XP 1000 '17-21, CREW XP 1000 '17-21, CREW 1000 '20-21, 1000 '20-21



REAR PANEL - GLASS TOPSELLER


XP 1000 '17-21, CREW XP 1000 '17-21, CREW 1000 '20-21, 1000 '20-21



REAR PANEL - POLY POLARIS PURSUIT CAMO

- Strong, thick polycarbonate provides outstanding impact and scratch resistance
- Installs in contours of cab frame with 360° gasketing for outstanding protection, comfort, fit and finish
- Dot matrix screen printing allows for rear visibility
- » 2883774

XP 1000 '17-21, CREW XP 1000 '17-21, CREW 1000 '20-21, 1000 '20-21



REAR PANEL - POLY - CLEAR TOPSELLER



- Installs in contours of cab frame with 360° gasketing for outstanding protection, comfort, fit and finish
- » 2883773

XP 1000 '17-21, CREW XP 1000 '17-21, CREW 1000 '20-21, 1000 '20-21

THE BEST CAB COMPLETED

| | PREMIUM POLY DOORS | | POLY D | POLY DOORS | | |
|--|--|--|------------------------------------|---|---------------------------|--------------------------------------|
| KEY FEATURES POWER WINDOW DOORS MANUAL CRANK WINDOW DOORS HALF DOORS | | RANGER HUNTER DOORS RANGER CLEARVIEW DOORS | | ZIP WINDOW DOORS | | |
| RANGER PRO SHIELD CAB SYSTEM | RANGER PRO SHIELD | RANGER PRO SHIELD | | RANGER PRO SHIELD | RANGER PRO SHIELD | |
| WINDOW TYPE / VENTILATION | GLASS / POWER | GLASS / MANUAL CRANK | NA / OPEN TOP | GLASS / HINGED | GLASS / HINGED | CLEAR POLY / ZIPPED |
| VISIBILITY | UPPER | UPPER | UPPER | UPPER | UPPER + LOWER | UPPER + PARTIAL LOWER |
| STORAGE COMPARTMENT | STANDARD | STANDARD | STANDARD | | | |
| AUDIO-READY / SPEAKER MOUNT | STANDARD, PRE-WIRED | STANDARD | | | | |
| PREMIUM TPE LINER | STANDARD | STANDARD | STANDARD | | | |
| SPECIAL FEATURES | BUILT-IN FLOOR LIGHT, COLORED ACCENT PANELS AVAILABLE | COLORED ACCENT PANELS AVAILABLE | COLORED ACCENT PANELS AVAILABLE | DURABLE POLY CONSTRUCTION, POLARIS PURSUIT CAMO | DURABLE POLY CONSTRUCTION | AVAILABLE IN POLARIS PURSUIT CAMO |



The ultimate door offering power windows, switches mounted on the door and built-in floor light.

MANUAL CRANK WINDOW

· A premium, door offering manual crank windows for airflow adjustment in the cab.

Manual Crank Window

Doors - Poly - Black

2882561

HALF

· Provides lower protection from the off-road with an

RANGER HUNTER

- Tough clear poly shell extends from the bottom of the door until it meets the upper-hinged glass window.
 Premium Polaris Pursuit Camo pattern offers
- extensive camo coverage.

RANGER CLEARVIEW

- Deliver nearly uninterrupted visibility and maximum ambient lighting inside the cab. Tough clear poly shell extends from the bottom of the
- door until it meets the upper-hinged glass window.

ZIP WINDOW

· Lightweight, durable protection with adjustable zipper ventilation and see-through bottom panel.







Half Doors -

2882559

Polv


RANGER Hunter Doors -Polaris Pursuit Camo 2883229



RANGER PRO SHIELD RANGER



ClearView Doors 2882901



Zip Window Doors -Canvas - Black

Zip Window Doors -Canvas - Polaris Pursuit Camo

Black // All // Pearl

2882870-666

2883829-666

GET SUPERIOR PERFORMANCE AND OUR BEST SEAL with the RANGER Pro Shield Cab System door line () 360° **GASKET SEAL** (SET OF 2) EASY TO CLEAN

BUILT-IN STORAGE

O AUDIO-READY

VENTILATION OPTIONS

TPE LINER



Power Window Doors -

Poly - Black

2884338



Half Doors -Rear - Poly



Rear - Polaris Pursuit Camo



RANGER ClearView Doors -Rear

// Install easily with a single screw



Stealth // NAW Gray

2882870-804

2883829-804

2883829-774

7in Window Doors -Rear - Canvas - Black



Matte ///

Sand Metallic

FRONT DOORS XP 1000 '18-21, CREW XP 16

FRONT 2882870-555 REAR 2883829-555

Polaris Pursuit REAR 2882870-587 FRONT

2883829-587

Matte Sagebrush Green

EXTERIOR DOOR ACCENT PANELS // Replace stock gloss black accent panels

2882870-685 2883829-685 Pearl

White

2882870-566

2883829-566

Black Cherry 2882870-756 2883829-756

Maroon Metallic

2882870-754

2883829-754

2883499-342

Sage Green

2883499-560

2883843-560

2882870-686

Military

Magnetic Gray 2882870-603

Orange Rust 2882870-750

// Painted plastic and clear-coated for UV protection

Suede Metallic 2882870-577 Matte Titanium 2882870-632 2883829-632

Sunset Red Metallic 2882870-520

2883829-520

Steel Blue

2882870-765 2883829-765

Sunset Red

2882870-669

Ghost NaW White Metallic 2882870-774

Navv

2882870-726 2883829-726

Burgundy AN = W = W

2882870-629 2883829-629







8-VENT HEATER & **DEFROST SYSTEM**

PULSE • Easily control the climate inside your cab

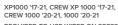
· Helps defrost windshields and keeps you warm or cool

- · Heat and fan dash-mounted controls
- · Manual vents

» TOP SELLER 2882753 XP 1000 ONLY XP 1000 '18-21, CREW XP 1000 '19-21 » 2884066 1000 ONLY

1000 '20-21, CREW 1000 '20-21 NEED ADAPTER: 2884163 ON CREW 1000 » CREW HEATER ADAPTER KIT 1000 ONLY

2884163 CREW 1000 '20-21



MOUNTING BRACKET

WINDSHIELD WIPER &

WASHER SYSTEM TOP SELLER

REQUIRES MOUNT KIT 2207624 FOR POLY WINDSHIELDS

HARD COAT POLY WINDSHIELD

WIPER & WASHER SYSTEM

XP 1000 '18-21, CREW XP 1000 '19-21, CREW 1000 '20-21, 1000 '20-21

» 2883974

» 2207624

REQUIRED TO USE WIPER ON 2883266 OR 2883300



UNDER SEAT DRY STORAGE

» 2882910 XP 1000 ONLY XP 1000 '18-21, CREW XP 1000 '19-21

WILL NOT WORK WITH SUBWOOFER 2882890



FLOOR MATS - 3 SEAT

XP 1000 '18-21, CREW XP 1000 '19-21 CREW: FITS FRONT SEATS ONLY

» 2884247 1000 ONLY

1000 '20-21, CREW 1000 '20-21 CREW: FITS FRONT SEATS ONLY

CAB SEAL SYSTEM -3 SEAT

· Included in all Premium and Poly Doors

» 2883253

XP 1000 '18-21, CREW XP 1000 '19-21, CREW 1000 '20-21, 1000 '20-21

NOISE REDUCTION SYSTEM

» 2883489

XP 1000 '18-21, CREW XP 1000 '19-21, CREW 1000 '20-21, 1000 '20-21 DESIGNED TO ATTACH TO THE REAR CLOSURE PANEL OF YOUR RANGER CAB, THE SOUND ABSORBING MATERIAL REDUCES UNWANTED NOISE FOR A QUIETER CAB



MULTI-FUNCTION CAB LIGHT

- LED dome light provides white, red, green and blue lighting options
- · Battery-operated. Recharges when the vehicle is on
- · Can be removed to use as a flashlight in and around your vehicle

XP 1000 '18-21, CREW XP 1000 '19-21, CREW 1000 '20-21, 1000 '20-21 REQUIRES ROOF PULSE: 2882904



· HomeLink technology allows you to control up to two garage doors

» 2882892

XP 1000 '18-21, CREW XP 1000 '19-21, CREW 1000 '20-21, 1000 '20-21

OPENER BY HOMELINK

POLARIS RANGER XP FULL-SIZE SEATSAVER -

SPLIT BENCH SEAT XP1000 ONLY

■ » CARHARTT GRAVEL • 2883244-458

CREW: FITS FRONT SEATS ONLY

XP 1000 '18-21, CREW XP 1000 '19-21

NO REAR SEAT COVERS AVAILABLE

· Covers the back and bottom of seat ■ » POLARIS PURSUIT CAMO • 2883244-587 ■ » CARHARTT BROWN • 2883244-218



Red light is great for

Blue light is ideal for night riding

Green light is perfect for

WORK BEACON LED LIGHT





- 15.2 mof illumination 360° around your vehicle
- · Ideal for plowing, hunting and nighttime utility work
- · Break-away construction protects the light in areas with tight clearance
- · Mounted to the vehicle on the rear of the ROPS
- Easily hinge the light up during use and hinge it down when in transit
- Add LED Headlights for more light
- » 2883265

XP 1000 '18-21, CREW XP 1000 '19-21, CREW 1000 '20-21, 1000 '20-21

■N=W LED HEADLIGHTS

- · LED Headlights offer improved brightness and
- Designed with styling specific to Range
- » 2889072

XP 1000 '18-21, XP 1000 CREW '19-21



REVERSE WARNING ALERT

» 2883246

XP 1000 '18-21, CREW XP 1000 '19-21, CREW 1000 '20-21, 1000 '20-21 AUTOMATICALLY ACTIVATED WHENEVER THE VEHICLE IS PUT IN REVERSE

HORN TOP SELLER



» 2882764

XP 1000 '18-21, CREW XP 1000 '19-21, CREW 1000 '20-21, 1000 '20-21

LARGE REAR VIEW MIRROR TOP SEL



XP1000 '17-21, CREW XP 1000 '17-21, CREW 1000 '20-21, 1000 '20-21

WIDE ANGLE REAR VIEW MIRROR

· Large 6.4 x 35.6 cm adjustable convex mirrored surface gives you a full-spectrum view

» 2881439

XP1000 '17-21, CREW XP 1000 '17-21, CREW 1000 '20-21, 1000 '20-21



CREW 1000

ELECTRICAL ACCESSORIES



Polaris PULSE is a revolutionary way to provide additional power locations on your vehicle, and makes adding electrical accessories a snap. Electrical accessories are easier to install on the roof, with designated routing areas and plug and play connections. Look for

ADD ELECTRICAL SYSTEM ACCESSORIES IN 4 EASY STEPS

P. 26

P. 27

P. 30

P. 36

P. 52

| STEP 1 | | |
|--|---------|---------|
| CHOOSE A POLARIS PULSE READY ROOF | 3-SEAT | CREW |
| Premium Roof - Poly - Polaris Pursuit Camo | 2882913 | 2883277 |
| Premium Roof - Poly - Black | 2882912 | N/A |
| Sport Roof - Poly - Black | 2882911 | 2883274 |

THE FOLLOWING ACCESSORIES EASILY PLUG INTO THE FACTORY INSTALLED POLARIS PULSE UNDER

STEP 2

| ADD THE POLARIS PULSE ROOF 6 | | 3-SEAT | CREW |
|------------------------------|---------|--------|------|
| Polaris PULSE Roof 6 | 2882904 | х | Х |

POLARIS PULSE READY ROOF WIRING EXAMPLE



STEP 3 ADD ACCESSORIES*

| POWER WINDOW DOORS | | 3-SEAT | CREW |
|--|---------|--------|------|
| Power Window Doors - Poly - Black | 2884338 | х | Х |
| Polaris PULSE Wiring Harness - Crew Extension | 2883231 | | Х |

| WINDSHIELD WIPER & WASHER SYSTEM | | 3-SEAT | CREW |
|--|---------|--------|------|
| Windshield Wiper & Washer System | 2883974 | X | х |
| Polaris PULSE Wiring Harness - Crew Extension | 2883231 | | х |

| AUDIO: VISOR AUDIO + REAR SPEAKERS** | | 3-SEAT | CREW |
|--|---------|--------|------|
| 300 Watt AM/FM, Bluetooth Audio Visor with Four 16.5 cm Waterproof Speakers | 2882888 | х | Х |
| Rear Overhead Speakers | 2882876 | х | Х |
| Polaris PULSE Wiring Harness - Crew Extension | 2883231 | | Х |

| AUDIO: DASH RADIO & VISOR SPEAKERS** | | 3-SEAT | CREW |
|--|---------|--------|------|
| 160 Watt, Waterproof AM/FM Bluetooth Audio System | 2882750 | x | х |
| 300 Watt Overhead Audio Visor Speakers | 2882891 | х | х |
| Polaris PULSE Wiring Harness - Crew Extension | 2883231 | | X |

| MULTI-FUNCTION DOME LIGHT | | 3-SEAT | CREW |
|--|---------|--------|------|
| Multi-Function Cab Light (Front) † | 2882871 | х | х |
| Polaris PULSE Wiring Harness - Crew Extension | 2883231 | | Х |

*Add accessories to models without Ride Command
**The FM Frequency range is from 88 to 108 and only on the odds (i.e. 88.1, 88.3, etc)
*To add a Multi-Function Dome light for rear passengers, add an additional 2882871

STEP 4 FINISHING TOUCH

RANGER

| CONCEAL WIRING FOR A FINISHED, COMFORTABLE LOOK | 3-SEAT | CREW |
|---|---------|---------|
| Premium Roof Liner | 2882914 | 2883457 |



With Polaris PULSE it's easy to add RIGID and Pro Armor lighting to your RANGER, all LED Light bars listed on P. 52-53 are Polaris PULSE ready, making installation that much easier.

POLARIS PULSE LIGHT BAR WIRING LOCATIONS

FRONT BUMPER // ROOF - FRONT MOUNTED ROOF - REAR MOUNTED // *CREW ROOF - REAR MOUNTED

1 LIGHT WITH 1 SWITCH

• Polaris PULSE Wiring Harness - 1 LED Light Bar • 2883230

2 LIGHTS WITH 1 SWITCH

- Polaris PULSE Wiring Harness 1 LED Light Bar 2883230
- · Y-Harness · 2879860

2 LIGHTS WITH 2 SWITCHES

- Polaris PULSE Wiring Harness 1 LED Light Bar 2883230
- Polaris PULSE Wiring Harness 1 LED Light Bar 2883230

EXTENSIONS FOR CREW

• Polaris PULSE Wiring Harness - 1 LED Light Bar - Crew Extension • 2883231

POLARIS PULSE BATTERY TENDER ADAPTER

POLARIS PULSE UNDERHOOD BUS BAR -

If upgrading to more than three accessories attaching to the under PULSE location, replace 3-position Bus Bar with the Polaris PULSE Updathcan Bus Bas 4-5 Position

» 2884297

THE HOOD:

Plow Controller

Light Bars

Horn

8-Vent Heater & Defrost System


160 Watt, Waterproof AM/FM Bluetooth Audio System

6 POSITION 1000 ONLY

» 2884183 1000 '20-21, CREW 1000 '20-21

XP1000 '18-21, CREW XP 1000 '19-21, CREW 1000 '20-21, 1000 '20-21

WINCHES







PRO HEAVY DUTY SERIES



I-II HEAVY DUTY SERIES



I-II HEAVY DUTY SERIES

INTEGRATED WIRING, MOUNT, PREASSEMBLED

CUT STEEL GEARS & SEALED DRIVETRAIN

SEALED PERMANENT MAGNET MOTOR

HOOK WITH STRAP

WHETHER HARD AT WORK OR ON THE TRAILS, ADD A WINCH TO ...

- GET THE JOB DONE RIGHT
- GET YOU ON YOUR WAY FASTER
- BE PREPARED FOR UNEXPECTED SITUATIONS

WHY POLARIS?



TESTED 1,200+



UPGRADE YOUR CONTROLS

HD OR PRO HD WINCHES

OPERATES FULLY SUBMERGED

POWER CONTROLLER

CONTROLS HYDRAULICS REQUIRES WINCH ADAPTER

XP 1000 '18-21, CREW XP 1000 '19-21, CREW 1000 '20-21, 1000 '20-21

 Control winch/plow hydraulics from shift knob

» 2883247



BUILT TO WITHSTAND -29°C TEMPERATURES



MILITARY

WIRED REMOTE CONTROL

REMOTE HANDLE » SOCKET

4017102

2415055

Must order remote handle

WORKS WITH ALL MODELS

DASH REMOTE CONTROL

» REMOTE SWITCH » HARNESS

XP 1000 '18-21, CREW XP 1000 '19-21, CREW 1000 '20-21, 1000 '20-21

Must order remote switch and harness together

4013466

4017200

ALL POLARIS ENGINEERED **WINCHES COME WITH:**

FEATURES

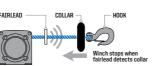


- 1. Set Dial to FREE SPOOL (N)
- 2. Set Dial to PULL (L) for Winch Mode
- 3. Set Dial to ROPE RECOVERY (H)



PREMIUM SYNTHETIC ROPE

WIRELESS REMOTE



Stops winch at end of pull to prevent driveline stress and plow overlifting

· Lightweight & Easy to Handle

Superior Flexibility & Strength

• 15 m long

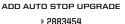
MODEL





NOT AVAILABLE





WORKS WITH 2882714 SYNTHETIC ROPE REQUIRED



WITH ALUMINUM FAIRLEAD



WITH STEEL ROLLER FAIRLEAD

ADD SYNTHETIC ROPE » 2879187



15 m range wireless remote control with unique code for interference-free operation



ADD WIRELESS REMOTE » 2883455 WORKS WITH 2882714

2,041 kg



2,722 kg » 2879188



XP 1000 '18-21 CREW XP 1000 '19-21

CREW 1000 '20-21 NON EPS RANGER 1000 REQUIRES FRONT BUMPER 2,722 kg

2882710

2882711

2,041 kg

2882714

REPLACEMENT PARTS SYNTHETIC ROPE

2.041 kg 1,588 kg » 2879187 » 287889N

CREW



HD BRUSHGUARDS

PERFECT FOR: INCREASED PROTECTION AROUND LIGHTING AND FENDERS

STANDARD BRUSHGUARDS








- Requires 2207941 with Ride Command
- » FRONT 2882531 TOP SELLER

» REAR • 2882529 TOP SELLER

XP 1000 '18-21, CREW XP 1000 '19-21, CREW 1000 '20-21, 1000 '20-21 FRONT BRUSHGUARD DOES NOT FIT HIGH LIFTER MODELS 1000 NON-EPS VEHICLES REQUIRE FRONT BUMPER: 2884123

- For use with vehicles with Ride Command with Front Camera
- » RIDE COMMAND BUMPER ADAPTER 2207941





- Increased protection over stock bumper with integrated mounting locations for accessories and lights (sold separately) with a durable matte black finish
 - · Easy installation with included mounting hardware
 - Additional 36" storage area for recovery equipment

» FRONT • 2885105

XP 1000 '18-21, CREW XP 1000 '19-21, CREW 1000 '20-21, 1000 '20-21 FRONT BRUSHGUARD DOES NOT FIT HIGH LIFTER MODELS REAR: RECOMMENDED WITH ANY OF OUR RIGID OR PRO ARMOR POD LIGHTS FOR UPGRADED LIGHTING

» OFF-ROAD JACK KIT 2881201

ROCK GUARDS



ROCK GUARD WITH STEP

- Reliable, hard-working protection for edges of vehicle
- · Integrated step with boot scraper helps keep interior clean
- Mounts directly to the frame, instead of underneath, for maximum ground clearance Steel construction with black e-coat and durable black powdercoated finish
- » 3-SEAT 2882530 XP 1000 '18-21, 1000 '20-21
- » CREW 2883398 CREW XP 1000 '19-21, CREW 1000 '20-21



- · Increased protection over stock bumper
- · Sturdy stamped steel and tube construction
- · Integrated mounting positions for plow and winch accessories
- » 2884123

1000 '20 CAMO OR IN-MOLD, CREW 1000 '20 CAMO OR IN-MOLD, 1000 '21 NON EPS, CREW 1000 '21 NON EPS

REQUIRED TO INSTALL WINCH/PLOW ON NON EPS RANGER 1000





- Strong, .64 cm thick, durable, lightweight HMW (high molecular weight) polyethylene construction helps protect against off-road impacts
- Molded specifically for the RANGER XP 1000 & 1000 front suspension for a sure
- · Easy bolt-on design with mounting hardware included
- » FRONT 2882784 XP 1000 '18-21, CREW XP 1000 '19-21, CREW 1000 '20-21, 1000 '20-21 WILL NOT FIT ARCHED A-ARM MODELS

» REAR • 2882787 XP 1000 '18-21, CREW XP 1000 '19-21, CREW 1000 '20-21, 1000 '20-21 WILL NOT FIT ARCHED A-ARM MODELS

FRONT

MBQUART

REVOLUTIONIZING THE OFF-ROAD **EXPERIENCE**



BUILD YOUR SOUND

WITH RIDE COMMAND

STEP 1

ADD HEAD UNIT

RIDE COMMAND

STEP 2

ADD MOUNT

2882872

XP 1000 '18-21, CREW XP 1000 '19-21, CREW 1000 '20-21, 1000 '20-21 FOR NORTHSTAR AND ALL OTHER MODELS

2884564 XP 1000 '18-20, CREW XP 1000 '19-20, CREW 1000 '20, 1000 '20 FOR 900 WATT STATOR

UPGRADE AUDIO BY ADDING VISOR OR DASH AUDIO

VISOR AUDIO

A. OVERHEAD VISOR **SPEAKERS**

HARNESS REQUIRED

2882904

AUDIO ANTENNA KIT **■N∃W** 2889044 REQUIRED FOR AM/FM **B.** REAR OVERHEAD **SPEAKERS**

DASH AUDIO

C. DOOR **SPEAKERS** 2882889

D. 25.4 cm **MAXBOOST SUBWOOFER**

2884233

XP 1000 '18-21. CREW XP 1000 '19-21 WITH 900 WATT STATOR

RIDE COMMAND 7" DISPLAY

· 7" High Bright Touchscreen visible · Bluetooth and USB smart

XP 1000 '18-21, CREW XP 1000 '19-21, CREW 1000 '20-21, 1000 '20-21

SPEAKERS NOT INCLUDED. MUST CHOOSE AUDIO PACKAGE FOR AUDIO OUTPUT.

- Displays critical vehicle information
- Media player with built in AM/FM tuner
- Enhanced Group Ride capability to track and share your ride
- · Dedicated shortcut buttons for quick access to features

- Front camera support for better visibility on and off trail
- Includes Plow Mode on XP 1000 '18-20 and CREW XP 1000 '19-20 models (see P. 46 for details)

» 2884564

XP 1000 BACKCOUNTRY '19-21, CREW XP 1000 BACKCOUNTRY '19-21 CREW 1000 WINTER PREF

RIDE COMMAND MOUNT KIT

- · Mount Ride Command seamlessly into the dash for perfect fit and finish
- · Comes with wiring harnesses needed
- · Includes front camera

» 2882872

XP 1000 '18-21, CREW XP 1000 '19-21, CREW 1000 '20-21, 1000 '20-21, ALL NORTHSTAR

'20-21, CREW 1000 '20-21, NORTHSTAR EDITION '21, XP 1000 TRAIL BOSS '21, CREW XP 1000 TRAIL BOSS '21 FOR ALL MODELS WITH 900 WATT

PÜLSE

AUDIO DASH

2883956

SPEAKERS

B. REAR OVERHEAD SPEAKERS

2882876

C. DOOR **SPEAKERS** 2882889

n. 25.4 cm MAXBOOST SUBWOOFER

2884233 RANGER MODELS WITH RIDE COMMAND PACKAGE REQUIRE

AUDIO DASH SPEAKERS INCLUDE BUILT-IN FOUR CHANNEL AMPLIFIER (40-WATTS)

AND TWO OFF-ROAD GRADE 13.3 cm SPEAKERS

ADD RIDE COMMAND PLOW MODE HARNESS P. 46


DOWNLOAD THE RIDE COMMAND

TECHNOLOGY

BUILD YOUR AUDIO SYSTEM



MB Quart, combined with Polaris, engineers Off-Road Grade Audio equipment that's proven to deliver the loudest, crispest sound in the harshest conditions. Rain, snow, mud, heat, cold, dust-ANY PLACE YOUR RANGER EXCELS, SO WILL YOUR AUDIO.





MAKE IT WORK

VISOR STEREO HEAD UNIT

POLARIS PULSE ROOF 6

· Required with Visor Stereo (2882888)

XP 1000 '18-21, CREW XP 1000 '19-21,

CREW 1000 '20-21 1000 '20-21

· Required to add Visor Speakers (2882891)

Required for all Crew models where Polaris PULSE Roof 6 Harness (2882904)

XP 1000 '20-21, CREW XP 1000 '19-21, CREW 1000 '20-21

VISOR SPEAKERS

» TOP SELLER 2882904

CREW MODELS **CREW EXTENSION**

is required

» 2883231

CHOOSE A HEAD UNIT Control all aspects of your sound system. Choose what to listen to and how loud.



160 WATT, WATERPROOF AM/FM **BLUETOOTH AUDIO SYSTEM**

- · All-in-one solution for giving your vehicle a performance-ready sound system
- USB input, Bluetooth 4.0 compatible, Apple Control, AM/FM tuner*
- · Built-in four channel amplifie (40-watts x 4)
- Two off-road grade 13.3 cm speakers with Titanium Dome Tweeters and Polypropylene Cones

XP 1000 '18-21, CREW XP 1000 '19-21, CREW 1000 '20-21, 1000 '20-21

USE AS IS OR ADD ADDITIONAL SPEAKERS



300 WATT AM/FM, BLUETOOTH AUDIO VISOR WITH FOUR 16.5 cm WATERPROOF SPEAKERS TOPSEL

- One-step solution for off-road audio
- USB input, Bluetooth 4.0 compatible, Apple Control, AM/FM tuner*
- · 300-Watt four channel amplifier (75 watts x 4)
- 4 16.5 cm coaxial speakers with Titanium Dome Tweeters and Polypropylene Cones
- · Audio outputs to drive additional speakers
- · 4 Accessory knocks outs
- · Polaris PULSE Electrical System

» 5885888

XP 1000 '18-21, CREW XP 1000 '19-21, NOT COMPATIBLE WITH RIDE COMMAND

COMES WITH OVERHEAD VISOR SPEAKERS (AT RIGHT) USE AS IS OR ADD ADDITIONAL SPEAKERS

2 ADD SPEAKERS - MIX AND MATCH

Your RANGER is ready for work, but is it ready to entertain? From a simple two-speaker setup to a complete system - add speakers to BUILD IT YOUR WAY.



STANDARD WITH VISOR STEREO 300 WATT OVERHEAD

- Built-in 300-Watt amplifier (75-watt x 4 channels)
- Four 16.5 cm speakers located in the overhead
- Waterproof system for reliable power and sound quality

AUDIO VISOR SPEAKERS

» 2882891

XP 1000 '18-21, CREW XP 1000 '19-21, CREW 1000 '20-21, 1000 '20-21



REAR OVERHEAD SPEAKERS

- Two 16.5 cm rear roof mounted speakers with Titanium
- · Easy install
- Waterproof system for reliable power and sound quality

» 2882876

XP 1000 '18-21, CREW XP 1000 '19-21, CREW 1000 '20-21, 1000 '20-21

C DOOR SPEAKERS

D SUBWOOFER

16.5 cm WATERPROOF **DOOR SPEAKERS**

- Two 16.5 cm waterproof speakers with Titanium Dome Tweeters and Polypropylene Cones
- · Easy install on manual or power window doors

» 2882889

XP 1000 '18-21, CREW XP 1000 '19-21, CREW 1000 '20-21, 1000 '20-21

MAX BOOST 25.4 CM 250 WATT SUBWOOFER XP1000 ONLY

- Built-in 250-watt amplifier powering 25.4 cm waterproof subwoo
- Fits RANGER XP 1000 with flip-up passenger seat

» 2882890

XP 1000 '18-21. CREW XP 1000 '19-21 NOT COMPATIBLE WITH RIDE COMMAND WILL NOT FIT WITH 2882910 STORAGE INSTALLED



Keep vehicle operators safe by quickly setting and


- within and outside the geofenced area
- Ensure operators are riding at the appropriate speed for their experience and terrain by setting a max speed from your Ride Command app
- Activate passcode protection and to have full control of who and when the vehicle is being operated
- » 2884779

1000 '20-21, CREW 1000 '20-21


STORAGE

LOCK & RIDE

EXCLUSIVE TO POLARIS, LOCK & RIDE ACCESSORIES LET YOU QUICKLY CHANGE FROM ONE TASK TO ANOTHER WITH HUNDREDS OF OPTIONS.







WITH THE FLIP OF A LEVER, LOCK & RIDE PLUNGERS USE OUTWARD PRESSURE TO EXPAND FOR A SECURE FIT.







CARGO BED

- **REAR WINCH** Assists lifting heavy objects like hay bales or big game up into rear cargo bed
- 136 kg winch mounts high on rear cab frame
- Equipped with 4.6 m of premium synthetic rope
- » 2884215

XP 1000 '18-21, CREW XP 1000 '19-21 CREW 1000 '20-21, 1000 '20-21 REQUIRES ROOF PULSE: 2882904

FRONT BRUSHGUARD STORAGE RACK

- · Allows extra storage space in front of your vehicle
- Accommodates a Polaris Northstar 28 L Cooler or similar sized items
- Attaches and removes easily
- Mounts to existing plow mounting points

XP 1000 '18-21, CREW XP 1000 '19-21, CREW 1000 '20-21, 1000 '20-21



LOCK & RIDE TONNEAU COVER

- · Protects items stored in cargo bed from the elements
- \bullet HDPE construction on steel sub-frame can support up to
- Molded storage area for Polaris Northstar 28 L Cooler
- · Convenient hinged middle panel for easy access
- Easy installation with Lock & Ride
- » 2884218

XP 1000 '18-21, CREW XP 1000 '19-21, CREW 1000 '20-21, 1000 '20-21



TIP-DOWN HEADACHE RACK

- Rack tips down for additional storage solutions with space below and multiple tie-down points
- · Lightweight and heavy-duty rack protects the cab of your RANGER and lets you haul even more

» 2881531

XP 1000 '17-21, CREW XP 1000 '17-21, CREW 1000 '20-21, 1000 '20-21 DOES NOT FIT HIGH LIFTER MODELS





BED EXTENDER/DIVIDER

- · Extend or divide the cargo box
- · Installs in any location in the box
- · Multiple tie-down points available to secure cargo
- » 2882752

XP 1000 '18-21, CREW XP 1000 '19-21, CREW 1000 '20-21, 1000 '20-21



CARGOMAX SYSTEM

- Comes standard with a support bar that ties the two sides together for a sturdy cargo hold
- Designed to attach to the Lock & Ride Tip-Down Headache Rack
- · Adjustable utility hooks provide more options for hanging tools, cords or gear
- » 2882177

XP 1000 '17-21, CREW XP 1000 '17-21, CREW 1000 '20-21, 1000 '20-21



FRONT HOOD STORAGE RACK

- · Front curve helps keep cargo in place when traveling
- Provides additional protection
- · Fully integrated pivots to gain under-hood access
- Requires Bumper Adapter 2207941 with Ride Command

XP 1000 '18-21, CREW XP 1000 '19-21, CREW 1000 '20-21, 1000 '20-21 DOES NOT FIT WITH BUMPER 2882531

REQUIRES 2207941 TO WORK WITH RIDE COMMAND CAMERA

75+ COMBINATIONS TO MAKE IT YOUR OWN

With a full line of Lock & Ride accessories, you can haul more and do more. Use the chart below to see what combinations work together.

| STORAGE MATRIX XP 1000 / 1000 570 FULL-SIZE | | Record & Problem Redache Rack | 888 Lock & Anos CargoMax System | 88 Lock a nos 25 Bed Extender/Divider | Lock & Prose Storage Box | 1200K GA RINDE Tool Rack | Chainsaw Mount | Sellon Boomless Utility Sprayer | Seed Rear winch | RSS LCCK G RIDE E Front Brushquard Storage Rack | Locks & Rube Tonneau Cover | Cargo Bed Mat |
|---|---------|-------------------------------|------------------------------------|--|-----------------------------|-----------------------------|----------------|---------------------------------|-----------------|---|-------------------------------|---------------|
| LOCK & PIDE Tip-Down Headache Rack | 2881531 | | / | ~ | > | | / | / | | / | | V |
| LOCK & PIDE System | 2882177 | ~ | | | 2 | | | | | / | | V |
| LOCK & RIDE Divider | 2882752 | ~ | | | / | ~ | ~ | | ~ | / | | ~ |
| LOCK & RIDE Storage Box | 2883279 | ~ | 1 | / | | / | / | | / | / | | / |
| LOCK & RIDE Tool Rack | 2881533 | | | ~ | / | | / | | / | / | | ~ |
| LOCK & RIDE Mount | 2879354 | ~ | | ~ | / | / | | V | / | / | | / |
| LOCK & FIDE 00 Gallon Boomless Utility Sprayer | 2879799 | ~ | | | | | / | | ~ | / | | ~ |
| Cargo Bed Rear Winch | 2884215 | | | ~ | ✓ | / | ~ | / | | / | | |
| LOCK & FIDE Front Brushguard Storage Rack | 2883971 | ~ | ~ | / | ✓ | / | / | / | / | | ~ | ~ |
| LOCK & RIDE Tonneau Cover | 2884218 | | | | | | | | | / | | / |
| Cargo Bed Mat | 2882751 | V | / | / | / | V | / | / | V | / | V | |

¹ Storage box at front of cargo box if not used with Tip-down Headache Rack ² Storage box at front of cargo box

QUICKSTRAP

- » 2882187

LOCK & RIDE D-RINGS

3.8 cm x 4.6 m 2495 kg RATCHET STRAP

- 2 Pack
- 5.1 cm x 6.1 m 4536 kg RATCHET STRAP

 - 4,536 kg Maximum Load / 1,497 kg Working Load
 - Floating D-Rings & Double J-Hook

STORAGE

CHAINSAW MOUNT

- Can be secured to the outside of the bed wall so your chainsaw is within reach at all times
- » 2879354

XP 1000 '17-21, CREW XP 1000 '17-21, CREW 1000 '20-21, 1000 '20-21



227 L BOOMLESS UTILITY SPRAYER

XP 1000 '17-21, CREW XP 1000 '17-21, CREW 1000 '20-21, 1000 '20-21



BED ESSENTIALS

FIRE EXTINGUISHER HOLDER

- Only holds a 8.3 cm diameter extinguisher
- · Quick release strap allows for easy use
- » 2882158

XP 1000 '17-21, CREW XP 1000 '17-21, CREW 1000 '20-21, 1000 '20-21



ELECTRONIC CARGO BOX LIFT

XP 1000 '18-21, CREW XP 1000 '19-21, CREW 1000 '20-21, 1000 '20-21



RIDE & REPAIR **ESSENTIALS KIT**

» 2881207 ALL RANGER MODELS



CARGO BED MAT

- Non-slip surface to better secure
- » 2882751

XP 1000 '18-21, CREW XP 1000 '19-21, CREW 1000 '20-21, 1000 '20-21



TOW & HAUL



TRAILER BALLS

- $^{\rm y}$ 5 cm WITH 1.9 cm SHANK 2877603
- » 4.8 cm WITH 1.9 cm SHANK



5 cm BALL MOUNT

» 5 cm RECEIVER 2875320



- » 5 cm x 5 cm RECEIVER 2830522 » 3 cm x 3 cm RECEIVER
- » 4.8 cm REPLACEMENT BALL 2830524

ALL RANGER MODELS



FRONT MOUNT RECEIVER HITCH

- \bullet Standard 5 cm receiver mount bolts directly to the frame
- · UTV attachment works with Polaris bumpers
- · Rated at 45.4 kg tongue weight and 453.6 kg towing

XP 1000 '18-21, CREW XP 1000 '19-21, CREW 1000 '20-21, 1000 '20-21

TASK-SPECIFIC TOOLS

LOCK & RIDE TOOL RACK

• Attach on the inside or outside of the cargo bed

» 2881533

XP 1000 '17-21, CREW XP 1000 '17-21. CREW 1000 '20-21, 1000 '20-21



ORGANIZE & PROTECT

STORAGE BOX

- Enough room to store all the tools you need to get the job done
- Internal organizational dividers keep gear from rolling around
- Easily detaches from vehicle

» 2883279 XP 1000 '17-21, CREW XP 1000 '17-21, CREW 1000 '20-21, 1000 '20-21



DO MORE

COOLERS





HUNT SEE P. 44

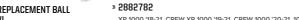


COLD WEATHER SEE P. 46



LIGHTING SEE P. 52





SEE P. 42



28, 57 & 99 LITER FEATURES

P#LARIS

NORTHSTAR®













POLARIS NORTHSTAR COOLERS CAN SURVIVE JUST ABOUT ANYTHING - FROM EXTREME HEAT TO A NASTY TUMBLE OFF A VEHICLE.



99 LITER

- » GRAPHITE 2883426
- » DESERT 2883392



57 LITER

- » GRAPHITE 2883425
- » DESERT 2881259



28 LITER

- » GRAPHITE 2883424
- » DESERT 2881315



14 LITER

» GRAPHITE • 2883968



19 LITER SOFTSIDE

» GRAPHITE • 2883390

ESSENTIAL ACCESSORIES SO YOUR COOLER WORKS AS HARD AS YOU DO

| COOLER ACCESS | ORIES | 99 LITER | 57 LITER | 28 LITER | DC | ON'T FORGET THESE ACCESSO | ORIES |
|---------------|--|--|--|--|---|---|---------------------------------------|
| | WIRE BASKET | 2883648 | 2882185 | 2882438 | 0 | _ | |
| | DIVIDERS Doubles as cutting board | 2883468 COMES WITH ONE DIVIDER 1 way to partition | 2882184 COMES WITH TWO DIVIDERS 2 ways to partition | 2882186 COMES WITH ONE DIVIDER I way to partition | TUMBLERS » 887 mL • 2883394 » 591 mL • 2883393 | LOCK & RIDE QUICKSTRAP > 2882187 ALL COOLERS AND POLARIS RANGER CARGO BOXES | BOTTLE OPENER » 2882183 ALL COOLERS |
| | SEAT CUSHION | NOT AVAILABLE | 2882179 | 2882507 | | | |
| | WHEELS | 2883967 | 2882180 | NOT AVAILABLE | | | |

42



MEAVY-DUTY XLR

» 2889204

KOLPIN RHINO GRIPS IDEAL FOR





RHINO GRIP PRO

» 2884107

ALL RANGER MODELS (EXCEPT 150)



RATCHETING RHINO GRIP

» 2881575 ALL RANGER MODELS (EXCEPT 150)



RHINO GRIP XLR

» 2881574

ALL RANGER MODELS (EXCEPT 150)



RHINO GRIP XLR DOUBLES

» 2884108

ALL RANGER MODELS (EXCEPT 150)



RHINO GRIP PRO REPLACEMENT RUBBER STRAPS

» 2884109 RHINO GRIP PRO



REPLACEMENT RUBBER STRAPS (2)

RHINO GRIP XL

KOLPIN STRONGHOLD SYSTEM

Polaris is proud to partner with Kolpin Outdoors, an industry leader in off-road accessories and the premier name in gun boots and mounts. If you need to secure a firearm or a pop-up blind while riding, simply attach the auto-latch mount and choose your case.

IDEAL FOR SECURE TRANSPORT OF SCOPED RIFLES AND SHOTGUNS

OUTDOORS

PROTECTING YOUR ESSENTIAL GEAR SINCE 1943

STEP 1 CHOOSE YOUR MOUNT



STEP 2 CHOOSE YOUR BOOTS

KOLPIN STRONGHOLD

• 132 cm L x 9.5 cm W x 26.7 cm H

GUN BOOT XL TRANSPORT



KOLPIN STRONGHOLD

• 132 cm L x 12 cm W x 23.5

GUN BOOT L

» 2882426



KOLPIN STRONGHOLD CARGO BED REAR WINCH POP-UP BLIND/ ICE AUGER BOOT

· 116.8 cm L x 31.8 cm W

» 2882427

- 136 kg winch mounts high on rear cab frame
- Equipped with 4.6 m of premium synthetic rope
- » 2884215

XP 1000 '18-21, CREW XP 1000 '19-21, CREW 1000 '20-21, 1000 '20-21

LOCK & RIDE GUN RACK 6

LOCK & RIDE KOLPIN


STRONGHOLD AUTO-LATCH DOUBLE BOOT MOUNT

» DOUBLE BOOT MOUNT • 2883970 » SINGLE BOOT MOUNT • 2884106

- Adjustable to store guns at an angle or vertical (shown at angle)
- · Holds 6 rifles or shotguns securely with soft
- · Stock is secured in place with a soft molded rubber inlay along the bottom of the rack
- Rack can be adjusted into 3 positions based

XP 1000 '17-21, CREW XP 1000 '17-21, CREW 570 FULL-SIZE '18-21, CREW 1000 '21, 570 FULL-SIZE '17-21,





IN-CAB GUN MOUNT

- · Gives you instant gun access in the field
- · Mounts securely to the floor and adjusts
- Robust, molded gun butt holder at base
- Ouick-release barrel straps
- · Easily removable
- Accommodates scope-equipped rifles

» 2883263

XP 1000 '18-21, CREW XP 1000 '19-21, CREW 1000 '20-21, 1000 '20-21 NORTHSTAR EDITION REQUIRES 2208023 HWD KIT TO INSTALL ON THE 2019 AND NEWER

POLARIS PURSUIT CAMO SxS FIELD COVER

- Full-coverage camo print cover hides your side-by-side while in the field
- Lightweight material protects your RANGER from inclement weather

XP 1000 '17-21, EV '11-21, 570 FULL SIZE '17-21, 570 '14-21, 500 '11-21, 1000 '20-21



Never transport a loaded firearm. Verify firearm is unloaded prior to mounting. Please refer to local laws and regulations regarding the requirements for the legal transport of firearms.







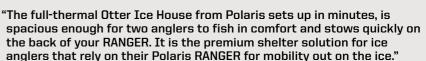




INNER LINING The full thermal quilted inner shell provides higher lofting while locking in heat and virtu-







- James Holst. InDepth Outdoors

POLARIS PLOW MODE

COLD WEATHER

EXCLUSIVE TO RANGER XP 1000 RIDE COMMAND FOR 2020 AND 2021

RIDE COMMAND 7" DISPLAY

» 2884072

XP 1000 '19-21, CREW XP 1000 '19-21, CREW 1000 '20-21, 1000 '20-21

PLOW MODE FUNCTIONALITY DOES NOT CONTROL HYDRAULIC LIFT AND ANGLE



SEE

P. 34

PLOW IS AUTOMATICALLY LOWERED WHEN SHIFTING INTO LOW



PLOW IS AUTOMATICALLY RAISED WHEN SHIFTING INTO REVERSE



geometry that minimizes feedback

BACK DRAG MODE ALLOWS FOR PULLING SNOW AWAY FROM BUILDINGS

GET READY FOR WINTER with plows and tracks. See P. 48 for plow details.



PROSPECTOR PRO TRACK MOUNTS

- Install this track system mounting hardware in place of tires and wheels. Tracks sold separately.
- » 2889069 / Name / Pall availability

XP1000 21, CREW XP1000 21, 1000 21, CREW 1000 '21 FITS MODELS WITH HIGH CLEARANCE A-ARMS

» 2882783

XP1000 18-20, CREW XP1000 19-20, 1000 20, CREW 1000 '20 DOES NOT FIT HIGH LIFTER MODELS

» 2880071

CREW 570-4 '15-21, 570 '14-21, 500 '17-21

PROSPECTOR PRO TRACK

570 FULL-SIZE 16-21 WITH EPS. 570-2 '14-21 WITH EPS. CREW 570-2 '14-21 WITH EPS
DOES NOT FIT HIGH LIFTER MODELS

» 2883313

XP1000 '18-21 WITH EPS, CREW XP1000 '19-21 WITH EPS, 1000 20-21 WITH EPS, CREW 1000 20-21 WITH EPS DOES NOT FIT HIGH LIFTER MODELS

· Minimize track slip, providing better climbing

POLARIS-SPECIFIC GEARING PROVIDES 1:1 RATIO TO:

0

0

17 0

- ability and improved traction in deep snow



For year-round use, Polaris recommends the use of Intake Update Kit (2880673) on any Ranger XP 1000 '17, Ranger XP 1000 CREW '14-18 with tracks installed. To keep intake system working optimally, this kit pre-filters out fine snow and dust.

Polaris Exclusive optimized hub

- · Improve top speed over prior models by
- to run at a lower RPM, decreasing engine wear
- · Reduce operating RPM for a quieter ride · Improve driveline durability, which allows vehicle



If using Glacier Pro Plow System with tracks, Track Plow Extension is required (2889267)

Otter is a registered trademark of Otter Outdoors, LLC

FEATURES · Fits 1-2 people

· 2.46 square meter

· Set up dimensions: 170.2 L x 151.1 W x 199.4 H cm

- · Cover included
- · 2 top sealable vents · Front entry door with dual coil zippers
- 2 sewn-in TPII crack resistant windows · Insulated corners for complete coverage

LOCK & RIDT Easy On & Off

SET UP

· Interior draft skirt with extra-long perimeter



Room for Ice Fishing Gear

OUTER SHELL

Provides outstanding wind

and light blocking capabilities

CREW 1000 '20-21, 1000 '20-21



RANGER COMPATIBLE MODELS

570 FULL SIZE '17-21



Polaris XT by **Otter**

Pro Lodge

47

GLACIER PLOW SYSTEM

HYDRAULIC CONTROL FOR EXTREME

SNOW REMOVAL

your Glacier Pro HD to move serious snow while you remain comfortable.

Thanks to Lock & Ride technology, the Pro HD comes standard with a convenient kickstand attachment to the plow frame, giving you the easiest attachment.

3-SEAT & CREW GLACIER PRO HD

»183 cm Blades

» Choice of poly or steel


ANGLE SYSTEM

» Hydraulic lift & angle system option

LIFT SYSTEM



BLADE MATERIAL Durable poly and steel blades are designed to push more. Choose a steel blade for longevity and increased rigidity or a lightweight non-stick, poly blade that's easier on plowing surfaces.



SELECT **ACCESSORIES**

PLOW BLADE SNOW DEFLECTOR

» 183 cm · 2858541

» 168 cm · 2879866

» 152 cm • 2871808

HEAVY DUTY SNOW PLOW DEFLECTOR

» 183 cm • 2884160

QUICK RELEASE SKID SHOES

Hardened steel for industrial strength

» 2205223

COTI SPRING SPACER

Keep the front end of the vehicle up and improve ride quality when using a plow on strut or A-arm vehicles

» 2872655

2-SEAT & CREW 570 FULL-SIZE & CREW

GLACIER PRO HD

»183 cm OR

» Choice of

poly or steel

» Hydraulic angle system option



HYDRAULIC CONTROL FOR EXTREME SNOW REMOVAL A robust frame and tough

blades, combined with the option to add hydraulic controls, allow your Glacier PRO HD to move serious snow while you remain comfortable. Thanks to Lock & Ride technology, the PRO HD comes standard with a convenient kickstand attachment to the plow frame, giving you the easiest attachment.

| | STEP 1 SELECT A MOUNT | STEP 2 SELECT A FRAME | STEP 3 SELECT PLOW CONFIGURATION | | STEP 4 SELECT A BLADE |
|--|--------------------------|---|--|--|--|
| MODELS | MOUNT | FRAME | HYDRAULICS | WINCH | BLADES |
| 570 FULL-SIZE '16-21 CREW 570 FULL-SIZE '16-21 | 2880261 2879106 | 2880260 Track Extension 2880267 Replacement Shear Pin 2205527 | Glacier Pro HD Plow Hydraulic Angle System 2885104 Power Controller Required for hydraulic components 2879227 | Polaris PRO HD 2,041 kg Winch 2882238 | 183 cm Steel 2880270 168 cm Poly 2880269 Steel 2880268 |
| 570/500/ETX '10-21 CREW 570 '10-21 LI-ION EV & EV '15-21 | 2880261 2879106 | | Glacier Pro HD Plow Hydraulic Angle System 2885104 Power Controller Required for hydraulic components 2879227 | Polaris PRO HD 2,041 kg Winch 2882238 | 183 cm Steel 2880270 168 cm Poly 2880269 168 cm Steel 2880268 |

WEAR BARS

 Protect your plow blade and minimize wear on the actual » 168 cm • 2879867 blade by installing Wear Bars

» 183 cm · 2204976

» 152 cm · 2877243

» HD 183 cm • 2879875

» HD • 2879868

QUICK RELEASE SKID SHOES

» 2208864

PLOW MARKER

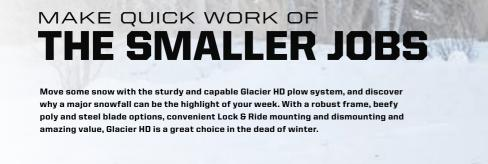
Helps driver monitor plow blade position

» 2872726

PLOW LINK

*GLACIER HD

PLOW SYSTEM



3-SEAT & CREW GLACIER HD

» 183 cm OR 168 cm Blades

» Choice of poly or steel » Manual angle system standard

2-SEAT & CREW 570 FULL-SIZE & CREW

GLACIER HD

»168 cm Blades

»Choice of poly or steel







BLADE MATERIAL

Durable poly and steel blades are designed to push more. Choose a steel blade for longevity and increased rigidity or a lightweight non-stick, poly blade that's easier on plowing surfaces.







| | STEP 1 SELECT A MOUNT | STEP 2 SELECT A FRAME | STEP 3 SELECT A LIFT METHOD | STEP 4 SELECT A BLADE |
|---|------------------------------------|--------------------------|-----------------------------|-----------------------------|
| MODELS | MOUNT | FRAME | WINCHES | BLADES |
| XP 1000 '18-21 | Not Required | TOP SELLER | Polaris HD 2,041 kg Winch | 183 cm Steel 2880270 |
| CREW XP 1000 '19-21 1000 '20-21 | Integrated into Factory Brushguard | 2882927 | 2882714 | 168 cm Poly 2880269 |
| CREW 1000 '20-21 | NON EPS RANGER 1000 | Replacement Shear Pin | | 168 cm Steel 2880268 |
| NOT COMPATIBLE WITH 29" OR LARGER TIRES | REQUIRES FRONT BUMPER | 2205527 | | 222 3111 21231 2233233 |
| | | | | |
| | | | | |
| | | | | |

| | STEP 1 SELECT A MOUNT | STEP 2 SELECT A FRAME | STEP 3 SELECT A LIFT METHOD | STEP 4 SELECT A BLADE |
|---|--------------------------|---|--|---|
| MODELS | MOUNT | FRAME | WINCHES | BLADES |
| 570 FULL-SIZE '16-21 Crew 570 Full-Size '16-21 | 2879105 2879106 | TOP SELLER 2882927 Replacement Shear Pin | Polaris HD 1,588 kg Winch 2881669 | 168 cm Poly 2880269 168 cm Steel 2880268 |
| 570/500/ETX '10-21 CREW 570 '10-21 LI-ION EV & EV '15-21 | 2879105 2879106 | 1 2205527 | Polaris HD 1,588 kg Winch 2881669 | 168 cm Poly 2880269 168 cm Steel 2880268 |

SELECT ACCESSORIES

WEAR BARS

Protect your plow blade and minimize wear on the actual blade by installing Wear Bars » 152 cm • 2877243

» 152 cm · 2877243

» HD 168 cm • 2879868

» HD 183 cm • 2879875

PLOW BLADE SNOW DEFLECTOR

» 183 cm • 2858541

» 168 cm • 2879866

» 152 cm · 2871808

HEAVY DUTY SNOW PLOW DEFLECTOR

QUICK RELEASE SKID SHOES

Hardened steel for industrial

» 2208864

COIL SPRING SPACER

ullet Keep the front end of the vehicle up and improve ride quality when using a plow on strut or A-arm vehicles

» 2872655

QUICK RELEASE SKID SHOES

· Hardened steel for industrial strength

PLOW MARKER

· Helps driver monitor plow blade position

· Sold in pairs

» 2872726

GLACIER PLOW LINK

» 2204974

ADVANCED TECH

RIGID lights are driven by Aluminum PCB Smart Boards $^{\mathrm{m}}$, 6063-T5 aircraft aluminum extruded housings and Tiger Drylac UV protection polyester powdercoating.

EXCLUSIVE OPTICS

RIGID lights feature impact-resistant polycarbonate lenses for a 100% water/dustproof seal.

POLARIS ENGINEERED

MOUNTS PERFECTLY

Designed for your Polaris Engineered bumper, roof or other mounting point.

LIGHT BAR TYPES



SR-SERIES PRO

Sleek, powerful, low-profile (under 5 cm tall). Lights
Compact to fit almost anywhere with extreme distances with low energy usage. Available in 25 cm & 81 cm



D-SERIES PRO

high output and low energy usage. Available in Driving, Flood & Spot

MAX PERFORMANCE

Validated to work as hard as your machine does.

DOESN'T OVERTAX need it to.

PRO ARMOR

RUGGED CONSTRUCTION

Pro Armor lights are designed to be big and beefy with an aggressive style all their own, and housed in IP67 marine-grade rated UV polyester powder coating.

MASSIVELY BRIGHT

Pro Armor builds bright lights designed for any riding experience. All that power is directed through heat dissipating aluminum for streamlined heat management.

DUAL-ROW LED LIGHT BARS

The most spread and farthest illumination downrange. Easy to mount.

Available in Cube, 25 cm, 50 cm & 76 cm



SINGLE-ROW LED LIGHT BARS

Powerful, compact, low-profile light bars with sleek look.

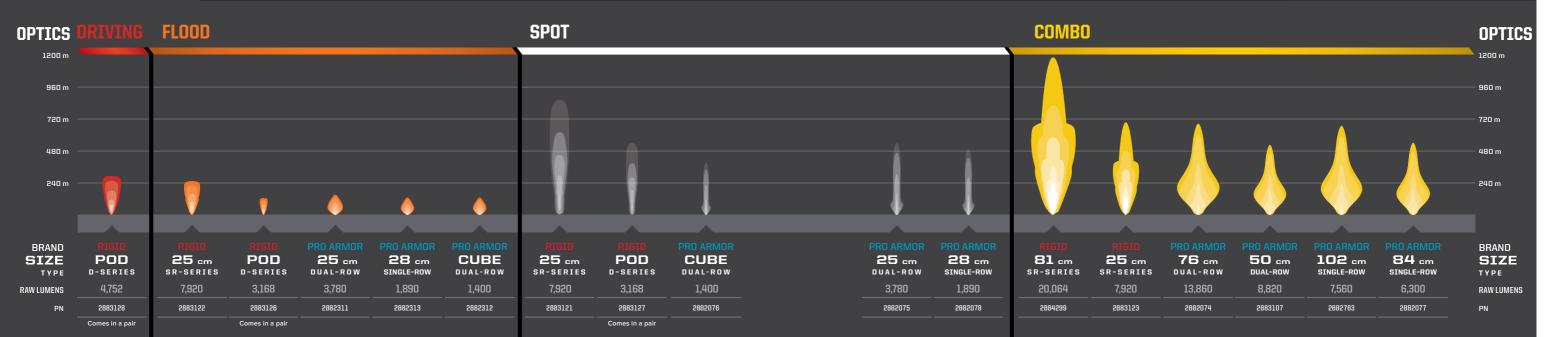
Available in 28 cm, 84 cm & 102 cm



CUBE LED LIGHTS

Small size allows mounting in strategic locations for added lighting. Available in Flood & Spot

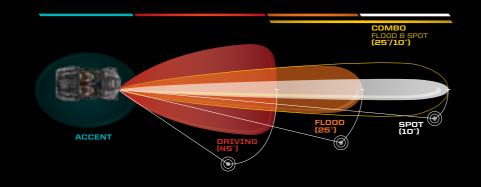
LIGHT BAR OPTIONS



BUILD YOUR VISION

Consider the Optics, Angle & how you will use your vehicle to choose the right light or set of lights.

| OPTICS Light angle | ACCENT | DRIVING (45°) | FLOOD (25°) | SPOT (10°) | COMBO (25°/10°) |
|---------------------------|--|----------------------|--|-----------------------------|--------------------------|
| DRIVING SPEED | All | Slow | Medium | Fast | Medium to fast |
| BEAM | Diffused glow | Extra-wide | Wide/Shorter | Concentrated/Long | Inner spot & outer flood |
| RECOMMENDED Mounting | Low/Wheel well | All points | Low &/or rear | High points | All points |
| TERRAIN & RIDING STYLE | Added style & personalization in any terrain | All riding & utility | Wide-open terrain or trails & utility | Trail & tight conditions | All riding & utility |



ADD A HARNESS TO MOUNT YOUR LIGHTS

| | LIGHT BAR SET-UPS | | | | |
|---|--|---|---|--|--|
| MODEL | 1 LIGHT IN 1 LOCATION ON 1 SWITCH | 2 LIGHTS IN 2 LOCATIONS ON 1 SWITCH | 2 LIGHTS IN 2 LOCATIONS ON 2 SWITCHES | | |
| 2014-2021 ALL MODELS EXCEPT XP 1000 '18-21, CREW XP 1000 '19-21, 1000 '20-21 6 CREW 1000 '20-21 | A Requires Battery Connection Cable LIGHT BAR HARNESS 2882209 | Requires Battery Connection Cable LIGHT BAR HARNESS 2882209 Y-HARNESS 2879860 | A Requires Battery Connection Cable LIGHT BAR HARNESS (x2) 2882209 | | |
| XP 1000 '18-21, CREW XP 1000 '19- 21, 1000 '20-21 & | SEE P. 29 FOR | WIRING | CONNECTIONS | | |

IF INSTALLING REAR FACING LIGHT ON CREW MODELS, USE 2883854

1 LED LIGHT BAR WIRING HARNESS -REAR FACING CREW EXTENSION

XP 1000 '20-21, CREW XP 1000 '19-21, CREW 1000 '20-21

BATTERY CONNECTION CABLES 3-SEAT & CREW 2-SEAT & CREW

» 3-SEAT • 2879388 XP 1000 '17-18, XP 900 '19

CRFW • 2879685

CREW XP 900/CREW XP 1000 '17-18

2-SEAT • 2879990 570 '15-21, 500 '17-21



ADD A BEACON LIGHT FOR 360° ILLUMINATION

» CREW • 2880929

570 FULL-SIZE '16-21

» 570 • 2881684

CREW 570-4 '15-21, 570 '15-21, 500 '17-21

P. 27

SUPERIOR PERFORMANCE & DURABILITY

WAYS TO SHOP WHEELS & TIRES

TIRES BY SIZE

| 26" | 27" | 28" | 29" |
|-------------|-----------|------------|-------------|
| ATTACK | MUD XC | CRAWLER XR | DUAL-THREAT |
| DUAL-THREAT | PRESERVE | HARVESTER | MUD XC |
| | HARVESTER | ATTACK 2.0 | но-к |
| | | CRAWLER XG | |

| TRAIL | ROCK | DESERT | МИО | UTILITY | *** SNOW |
|-------------|-------------|-------------|--------|-----------|-------------|
| HARVESTER | CRAWLER XR | CRAWLER XR | MUD XC | HARVESTER | HARVESTER |
| PRESERVE | CRAWLER XG | CRAWLER XG | | PRESERVE | XD-K |
| хр-к | DUAL-THREAT | ATTACK | | хо-к | ATTACK |
| CRAWLER XR | | ATTACK 2.0 | | но-к | ATTACK 2.0 |
| CRAWLER XG | | DUAL-THREAT | | | но-к |
| MUD XC | | | | | |
| ATTACK | | | | | |
| ATTACK 2.0 | | | | | |
| DUAL-THREAT | | | | | |
| HD-K | | | | | |

| ATTACK | мир хс | CRAWLER XR | DUAL-THREAT | | | | |
|------------------|-----------|------------|-------------|--|--|--|--|
| DUAL-THREAT | PRESERVE | HARVESTER | мир хс | | | | |
| | HARVESTER | ATTACK 2.0 | но-к | | | | |
| | | CRAWLER XG | | | | | |
| | | | | | | | |
| TIRES BY TERRAIN | | | | | | | |
| | TIRES BY | IERRAIN | | | | | |
| | | | | | | | |

TOUGHEST

TIRES

resistant so you can keep going

· Higher ply ratings mean added protection

PERFORMANCE

· 3,000+ mile rated (4,828 kilometers)

PROTECTION

· Pro Armor makes tires with extra protection exactly where it's needed most-the sidewall • Triple-belted sidewalls keep your tires more

PREMIUM

• Every tire is designed and constructed with longevity in mind

• Pro Armor builds 8 or 10-ply rated tires for higher puncture-resistance

KNOW YOUR TIRES

DIMENSIONS TIRE TIRE WHEEL HEIGHT WIDTH DIAMETER TREAD TIRE PLY **SIDEWALL** LOAD DEPTH **WEIGHT** RATING **BELTS** RATING 32"×9" R15 FRONT/ 30 mm 18 kg 10 3 499 kg REAR Part Number

TIRE WEIGHT A lighter tire makes

for improved vehicle

performance

TREAD DEPTH

USAGE

Where can you

use the tire

Deeper treads have more grip in all conditions

PLY RATING Indicates tire

LOAD RATING How much weight can the tire handle puncture-resistance

SIDEWALL BELTS

Increase your resistance to sidewall punctures

WHEELS BY SIZE

| 40-SERIES (9 TIRE OPTIONS) | 50-SERIES (3 TIRE OPTIONS) |
|----------------------------|----------------------------|
| 4201 (AMPLIFY) | 5201 (CYCLONE) |
| 4202 (BUCKLE) | 5202 (FLARE) |
| 4301 (COMBAT) | 4301 (HALO) |
| 4203 (REBLR) | 5203 (HEXLR) |
| 4204 (SHACKLE) | 5204 (WYDE) |
| 4205 (SIXR) | |
| HD DUAL | |

KNOW YOUR WHEELS

STEP 1: SELECT YOUR SERIES

4 = 40-SERIES 5 = 50-SERIES

STEP 2: CHOOSE YOUR LOAD RATING

1 = <800 lbs 2 = 801 - 1,300 lbs 3 = 1,301 - 1,600+ lbs

STEP 3: PICK YOUR STYLE

OFFSET / BEADLOCK / COLOR

INCREASE OFFSET FROM STOCK = NARROWER STANCE DECREASE OFFSET FROM STOCK = WIDER STANCE

TIRES

THE RIGHT TIRES

FOR WORK. Pro Armor Utility Tires are built to provide exactly what you need for your application. Need a high-kilometer work horse? We've got it. Need a turf-friendly tire with lowimpact? We've got those too. Looking for the most extreme puncture resistance? Check.

PICKING THE RIGHT UTILITY TIRE

8,047 Kilometer Rated Long life and performance

10-Ply Rated Higher ply ratings means added protection

Aramid Fiber Belt 5x times stronger than steel and lighter

Wide Range of Sizes For exactly how you want to use your machine

UTILITY FEATURE

Heavy Duty Tread Aggressive tread pattern for all day work on farms or ranches

"We use our RANGER every day around the farm. We put the Pro Armor HARVESTER Tires on last fall, We love them! We have received better tracti gentler and quieter ride compared to the stock tires whether around the yard or out to the fields. They are so gentle on the lawn; we don't worry at kids anywhere around the farm. We've had them on for a year and can't even see wear and tear, these are the best tires for my RANGER."

HARVESTER

X

X

X

X

30", 28", 27", 26"

Low Impact Tread Easy on soil







PRO ARMOR HARVESTER

- · All-around work horse with tread life of 8047 km
- Tread pattern designed to withstand anything from the farmyard to the pastures and the trail
- With 10-ply, it can carry the load day in and day out

| | | TREAD DEPTH | TIRE WEIGHT | PLY RATING | SIDE- WALL BELTS | LOAD RATING |
|--------------------------|----------------|----------------|----------------|---------------|------------------------|----------------|
| 28" × 10" R14 5416347 | FRONT/ REAR | | 15 kg | | | 630 kg |
| 27" × 10" R14 5415965 | FRONT/ REAR | 16 mm | 15 kg | 10 | 3 | 599 kg |
| 26" × 8" R12 5416396 | FRONT | 19 mm | 11 kg |] 10 | • | 388 kg |
| 26" × 10" R12 5415966 | REAR | | 15 kg | | | 615 kg |



FRONT/REAR









- 26" Aramid fiber-belted tire to tackle any terrain
- · Unique full-face tread design
- Harder durometer lugs promotes extended wear, increasing tire life

| | | TREAD DEPTH | TIRE WEIGHT | PLY RATING | SIDE- WALL BELTS | LOAD RATING |
|--------------------------|-------|----------------|----------------|---------------|------------------------|----------------|
| 26" × 9" R12 5415756 | FRONT | | 13 kg | ,,, | 3/1 Aramid | 388 kg |
| 26" × 11" R12 5415757 | REAR | 31.7 mm | 15 kg | 10 | Fiber Belt | 499 kg |









Turf-Friendly Easy on grass and farm yard

PRO ARMOR PRESERVE

- Turf-friendly for areas where low-impact from tire tread is needed
- · Rounded profile and special tread pattern to limit footprint

| | | TREAD DEPTH | TIRE WEIGHT | PLY RATING | SIDEWALL BELTS | LOAD RATING |
|--------------------------|----------------|----------------|----------------|---------------|-------------------|----------------|
| 27" × 10" R14 5416348 | FRONT/ REAR | | 13 kg | | | 599 kg |
| 26" × 8" R12 5416403 | FRONT | 16 mm | 11 kg | 10 | 3 | 388 kg |
| 26" × 10" R12 5416402 | REAR | | 13 kg | | | 599 kg |

FRONT/REAR

PRESERVE

X

X

X

X

27", 26"

HD-K

X

X

X

29"

XD-K

X

X

X









PRO ARMOR HD-K

- · Designed to provide a smooth ride and aggressive traction in all riding terrains
- Triple belted sidewall provides extreme sidewall protection and extends the tire life
- ${\boldsymbol{\cdot}}$ Quad belt tread core offers superior protection and longer tread life

| | | TREAD DEPTH | TIRE WEIGHT | PLY RATING | SIDEWA BELTS |
|--------------------------|----------------|----------------|----------------|---------------|-----------------|
| 29" × 10" R14 5417507 | FRONT/ REAR | 31.75 mm | 18 kg | 10 | 3/1 Arami |

FRONT/REAR











PRO ARMOR CRAWLER XR

PRO ARMOR CRAWLER XG

· Big or small, these tires crawl them all

28" * 10" R15 | FRONT/ 5416346 | FRONT/

A soft, sticky compound makes this tire ideal for both rock crawling and desert running

• 8-ply, triple-belted ballistic sidewalls resist punctures

- Wanna race? This tire grips it all, from the trail to the rocks
- Square block profile for even surface contact
- A tougher durometer than the XG to take on the toughest the trail has to offer

| 1/40 | 28" × 10" R14 | F |
|------|---------------|---|
| | 5415536 | |

517 kg

PLY WALL RATING BELTS



WHEEL SIZE

14"

WHEEL SIZE

FRONT/REAR



SINGLE DUROMETER

- Smaller lug height, added rigidity and lateral stability when cornering
- Unique lug design excels in hard-packed, fast terrain



WHAT CRAWLER

ARE YOU?



DUAL-DUROMETER

• Taller lug height

 Perfect balance between high-speed performance, durability and flex in order to grip slick rock







PRO ARMOR DUAL-THREAT

 ${\boldsymbol \cdot}$ Softer durometer rubber on outer edge for overall superior grip and feel

REAR

FRONT

REAR

and longer tread life

26" × 9" R14

29" × 9" R14

5416342

26" × 11" R14

29" × 11" R14

• Dual-compound technology and radial construction offer performance in all terrains

· Harder durometer rubber in the middle for increased traction during acceleration

16 mm

SIDE-WALL

3

RATING

413 kg

504 kg

504 kg

RATING BELTS

10

12 kg

14 kg

14 kg

16 kg



FRONT/REAR

DUAL-COMPOUND = MORE GRIP + LONGER LIFE

FRONT/REAR

14"

PRO ARMOR ATTACK 2.0

- Engineered for excellent hard-pack performance
- \bullet Dual-compound technology and radial construction offer performance in all terrains.
- Tight tread pattern for quieter ride

| | | | TREAD DEPTH | TIRE WEIGHT | PLY RATING | SIDE- WALL BELTS | LOAD RATING |
|-----|------------------------------|----------------|----------------|----------------|---------------|------------------------|----------------|
| 15" | 28" × 10" R15 5416344 | FRONT/ REAR | 25 mm | 15 kg | 10 | 3 | 499 kg |

TIGHTER TREAD PATTERN = Better traction in hard pack

DUAL-DUROMETER LUG = Increased grip & traction in rough terrain, smoother 10-PLY RATED = **Increased durability**

LARGER SIZE OFFERING IN 28" = More ground clearance 8 trail traction



PRO ARMOR MUD XC

- Designed for the perfect mud-trail crossover for a smooth ride on the trail and aggressive traction in the mud
- Dual-compound technology with harder durometer lugs promote extended
- \bullet 10-ply construction, means added protection in the toughest terrain

| | | | TREAD DEPTH | TIRE WEIGHT | PLY RATING | SIDE- WALL BELTS | LOAD RATING |
|-----|---------------------------------|----------------|----------------|----------------|---------------|------------------------|----------------|
| 14" | 29" × 10" R14 5416946 | FRONT/ REAR | | 18 kg | | 3 | 630 kg |
| 14" | 27" × 9" R14 5416947 | FRONT | 30 mm | 14 kg | 10 | | 531 kg |
| 14" | 27" × 11" R14 5416948 | REAR | | 15 kg | | 3 | 599 kg |

FRONT/REAR



PRO ARMOR ATTACK

- The best all-purpose tire for all-season traction in any terrain
- · Unique, full-face tread design
- Harder durometer lugs promote extended wear, increasing tire life
- Wider spaced lugs provide more grip in softer terrain

| | | TREAD DEPTH | TIRE WEIGHT | PLY RATING | SIDE- WALL BELTS | LOAD RATING |
|--------------------------|-------|----------------|----------------|---------------|------------------------|----------------|
| 26" × 9" R14 5415613 | FRONT | 23 mm | 13 kg | | _ | 413 kg |
| 26" × 11" R14 5415614 | REAR | es mm | 15 kg | 8 | 3 | 599 kg |

FRONT/REAR



1521509-410



KNOW YOUR TERRAIN









REPLACEMENT

CAPS

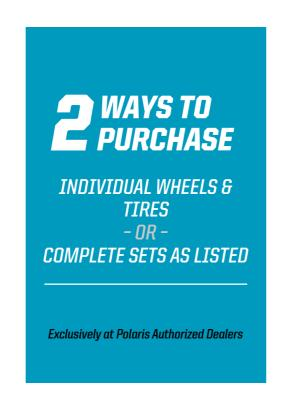
POLARIS CAPS

LUSTER


WHEEL & TIRE SETS

| 1 | UTILITY | | | DESERT/ROCK | MUD/TRAIL | |
|--|------------------------------|------------------------------|-----------------------------|-------------------------------|---------------------------|---------------------------|
| 40-SERIES | HARVESTER 28" 8,047 km | HARVESTER 27" 8,047 km | PRESERVE 27" 8,047 km | CRAWLER XR 28" 4,828 km | MUD XC 29" 4,828 km | MUD XC 27" 4,828 km |
| 4201 (AMPLIFY) Accent | 2883225 | 2882388 | 2883208 | 2882394 | 2884265 | 2884272 |
| 4201 (AMPLIFY) Matte Black | 2883226 | 2882389 | 2883209 | 2882395 | 2884266 | 2884273 |
| 4202 (BUCKLE) Accent | 2883220 | 2882383 | 2883203 | 2881343 | 2884260 | 2884267 |
| 4202 (BUCKLE) Matte Black | 2883221 | 2882384 | 2883204 | 2881344 | 2884261 | 2884268 |
| 4301 (COMBAT) Accent BEADLOCKS PRE-MOUNTED | | | | 2883213 | | |
| 4301 (COMBAT) Matte Black BEADLOCKS PRE-MOUNTED | | | | 2883212 | | |
| 4203 (REBLR) Matte Black BEADLOCKS SOLD SEPARATELY | 0 | | | 2881386 | | |
| 4204 (SHACKLE) Accent | 2883222 | 2882385 | 2883205 | 2881355 | 2884263 | 2884270 |
| 4204 (SHACKLE) Matte Black | 2883223 | 2882386 | | 2881356 | 2884264 | 2884271 |
| 4205 (SIXR) Luster | 0 | | | 2881371 | | |
| 4205 (SIXR) Matte Black | 2883224 | 2882387 | 2883207 | 2881372 | 2884262 | 2884269 |

| 15" 50-SERIES | TRAIL ATTACK 2.0 28" 4,828 km | DESERT/ROCK CRAWLER XG 28" 4,828 km |
|---|--------------------------------|--------------------------------------|
| 5201 (CYCLONE) Accent | 2883160 | 2883188 |
| 5201 (CYCLONE) Matte Black | 2883159 | 2883187 |
| 5202 (FLARE) Accent | 2883158 | 2883186 |
| 5202 (FLARE) Matte Black | 2883157 | 2883185 |
| 5301 (HALO) Accent BEADLOCKS PRE-MOUNTED | 2883162 | 2883190 |
| 5301 (HALO) Matte Black BEADLOCKS PRE-MOUNTED | 2883161 | 2883189 |
| 5203 (HEXLR) Accent BEADLOCKS SOLD SEPARATELY | 2883154 | 2883182 |
| 5204 (WYDE) Matte Black | 2883155 | 2883183 |



BACKCOUNTRY/TRAIL 4,828 km 4,828 km 4,828 km 2883146 2883138 2882390 2882391 2883147 2883139 2883140 2883148 2881335 2883149 2883141 2881336 2883219 2883217 2883218 2883216 2881381 2883150 2883142 2881347 2883151 2883143 2881348 2881359





COLBY VALVE SHORT **ULTIMATE VALVE - 2 PACK**



COLBY VALVE EMERGENCY VALVE - 2 PACK

» 2883293



COLBY VALVE BOX COMBO

- Includes 8 Ultimate and 8 Emergency Valves



12mm x 1.5 SPLINED LUG NUTS

| 16 LUG NUTS WITH WRENCH | | 2879332 |
|------------------------------|--|---------|
| 4 LUG NUTS WITHOUT WRENCH | ALL POLARIS RANGER 3-SEAT & CREW MODELS | 2879331 |
| SPLINED LUG WRENCH | | 2204966 |

3/8" - 24 HEX LUG NUTS

| 16 HEX LUG NUTS | ALL POLARIS RANGER | 2877409 |
|--------------------|--------------------|---------|
| 4 HEX LUG NUTS | 570 '20-21 MODELS | 2876754 |
| | | |



























50-SERIES

15"

△ 5201 (CYCLONE)

WEIGHT: 7.8 kg | LOAD RATING: 590 kg | OFFSET: +4

ACCENT: FRONT/REAR 15"×7" 1523184-266 MATTE BLACK: FRONT/REAR 15"×7" 1523184-458

■ 5203 BEADLOCK (HEXLR) ○

WEIGHT: 7.3 kg | LOAD RATING: 590 kg | OFFSET: +38

MATTERIACK: FRONT/REAR 15"×7" 1522435-458

© 5301 BEADLOCK (HALO)

WEIGHT: 7.7 kg | LOAD RATING: 726 kg | OFFSET: +38

FRONT/REAR 15"×7" 1523282 MATTE BLACK: FRONT/REAR 15"×7" 1523266

9 5202 (FLARE)

WEIGHT: 8.1 kg | LOAD RATING: 590 kg | OFFSET: +4

FRONT/REAR 15"×7" 1523102-266 ACCENT: MATTE BLACK: FRONT/REAR 15" × 7" 1523102-458 5204 (WYDE) ○

WEIGHT: 6.1 kg | LOAD RATING: 590 kg | OFFSET: +55

MATTE BLACK: FRONT/REAR 15" × 7" 1522550-458

LUG NUTS Q LUG NUTS REQUIRED



40-SERIES

□ 4201 (AMPLIFY) **○**

14"

FRONT WEIGHT: 5.9 kg | LOAD RATING: 408 kg | OFFSET: +4 WEIGHT: 6.4 kg | LOAD RATING: 590 kg | OFFSET: -9

ACCENT: 14"×7" 1522956-266 14"×8" 1522957-266 MATTE BLACK: FRONT 14"×7" 1522956-458 14"×8" 1522957-458

G 4203 BEADLOCK (REBLR) O

FRONT WEIGHT: 5.9 kg | LOAD RATING: 408 kg | OFFSET: +4 REAR WEIGHT: 6.6 kg | LOAD RATING: 590 kg | OFFSET: -9

MATTE BLACK: FRONT 14"×7" 1522238-458 14"×8" 1522239-458

4202 (BUCKLE) O

WEIGHT: 5.8 kg | LOAD RATING: 408 kg | OFFSET: +4 WEIGHT: 6.1 kg | LOAD RATING: 590 kg | OFFSET: -9

ACCENT: 14"×7" 1522544-266 14"×8" 1522545-266 MATTE BLACK: FRONT 14"×7" 1522544-458

4204 (SHACKLE) **0**

WEIGHT: 5.9 kg | LOAD RATING: 408 kg | OFFSET: +4 WEIGHT: 6.4 kg | LOAD RATING: 590 kg | OFFSET: -9

ACCENT: 14"×7" 1522546-266 14"×8" 1522547-266 14"×7" 1522546-458 MATTE BLACK: FRONT 14"×8" 1522547-458

4301 BEADLOCK (COMBAT)

WEIGHT: 7.3 kg | LOAD RATING: 729 kg | OFFSET: +38

FRONT/REAR 14"×7" 1523284 MATTE BLACK: FRONT/REAR 14"×7" 1523283

4205 (SIXR)

○

FRONT WEIGHT: 4.8 kg | LOAD RATING: 408 kg | OFFSET: +4 REAR WEIGHT: 5.7 kg | LOAD RATING: 590 kg | OFFSET: -9

MATTE BLACK: FRONT 14"×7" 1521507-521 14"×8" 1521508-521 14"×7" 1521507-410 14"×8" 1521508-410 FRONT

● HD DUAL BEADLOCK ■N=N=

WEIGHT: 18.1 kg | **LOAD RATING:** 725.7 kg | **OFFSET:** +38

MATTE BLACK: FRONT/REAR 14"×7" 1524022-458

KNOW YOUR WHEELS

STEP 1: **SELECT SERIES**

4 = 40-SERIES 5 = 50-SERIES

STEP 2: **CHOOSE LOAD RATING**

1 = <800 lbs

2 = 801 - 1,300 lbs 3 = 1,301 - 1,600+ lbs

STEP 3: **PICK STYLE**

OFFSET / BEADLOCK / COLOR

= NARROWER STANCE

DECREASE OFFSET FROM STOCK
= WIDER STANCE

©

14" FORGED BEADLOCK RINGS PART# Indy Red 1522244-293 Orange Crush 1522244-589 Matte Black - Replacement Only used on 4301 (Combat) 1523146-458

| | 15" FORGED BEADLOCK Only used on 5203 (HEXLR) | RINGS PART# |
|----------|---|----------------|
| <u>A</u> | Voodoo Blue | 1522240-619 |
| ₿ | Machined | 1522240-266 |
| © | White | 1522240-133 |
| 0 | Indy Red | 1522240-293 |
| € | Orange Crush | 1522240-589 |
| € | Matte Black - Replacement Only used on 5301 (Halo) | 1523147-458 |

SEE P. 57 & 61 **FOR HD PARTS**



RANGER 570 FULL-SIZE PERFORMANCE & COMFORT THE RANGER 570 FULL-SIZE builds on its legendary reputation for getting the job done. With the industry's most complete lineup of Polaris Engineered Accessories, it's ready for anything your work demands.

ROOFS



SPORT ROOF

- Lightweight, rugged polyethylene construction
- · Offers protection from sun and rain
- Does not work with Full Doors
- » TOP SELLER 2877946 570 FULL SIZE '17-21
- » CREW 2878755 CREW 570 FULL SIZE '18-21

BIMINI SOFT TOP

- Tight-fitting canvas soft top with easy on/off design
- Lightweight 600 denier, solution-dyed
- » 2876963-067 570 FULL SIZE '17-21

ROOF/REAR PANEL



CANVAS ROOF/REAR PANEL

- Constructed from premium, mold-resistant polyester with UV stabilizers
- · Durable, heat-sealed vinyl window for crack resistance

REAR PANEL

» 2883471

570 FULL SIZE '17-21

DOORS



WINCHES

FEATURES

RAPID ROPE RECOVERY

AUTO STOP TECHNOLOGY

WINCHITNE FAIRLEAD

CONTROL

RANGER CANVAS DOORS

- Constructed from premium, mold-resistant polyester with UV stabilizers
- Durable, heat-sealed vinyl window for crack resistance
- Zip-down windows for adjustable ventilation
- » 2876962-067

570 FULL SIZE '17-21 REQUIRES 2883471 CANVAS ROOF

DOES NOT FIT WITH 2877946 OR 2876963-067

PROTECTION



- Provides front impact resistance and headlight protection · Can be used with accessory winch or plow system
- · Durable, scratch-resistant black powder coated finish
- · Does not interfere with rear cargo

I-IID HEAVY DUTY SERIES

NOT AVAILABLE

OPTION

STEEL CARLE

STEEL ROLLER

WIRED STANDARD, WIRELESS OPTION

1.588 kg

2881669

» FRONT • 2881662 » REAR • 2881661

HORN

» 2875048 570 FULL SIZE '17-21

» 2880631

CREW 570-4 '15-21, 570 '15-21, 500 '17-21

ADD REQUIRED CABLES

3-Seat Models 2881684

Crew Models

2880929

WINDSHIELDS



POLY WINDSHIELD

- Optical-grade, .6 cm-thick polycarbonate for outstanding protection and visibility
- » HARD COAT 2879489 CREW 570 FULL SIZE '18-21
- » TOP SELLER GENERAL PURPOSE 2876958 CREW 570 FULL SIZE '18-21, 570 FULL SIZE '17-21

LOCK & RIDE HALF WINDSHIELD

- Durable, optical-grade, .45 cm-thick polycarbonate for impact-resistance
- Half-height design delivers improved airflow for hot/dusty conditions
- · Retains sporty, rugged look
- » 2878756

CREW 570 FULL SIZE '18-21, 570 FULL SIZE '17-21

POLY REAR PANEL

- Delivers protection from the elements and a quieter ride
- · Scratch-resistant for years of clear vision

- · Constructed from thick, impact resistant
- Contoured design eliminates perimeter framework for full rearward visibility
- » 2878165

CREW 570 FULL SIZE '18-21, 570 FULL SIZE '17-21

UPGRADE YOUR HD WINCH WITH THESE ACCESSORIES

570 FULL-SIZE '16-21

CREW 570 FULL-SIZE 16-21

WIRELESS REMOTE

- · Up to 15 m range with LED indicator Direct plug and play
- 2879316 Works with 2881669

SYNTHETIC ROPE

1.588 ka

1,588 kg

» 2878890

- 1.588 ka
- » 2879187
 - STEEL CABLE
- Replaces stock fairlead » 2881693 Works with 2881669

PRO HEAVY DUTY SERIES

STANDARD

STANDARD

SYNTHETTC ROPE

AI LIMTNUM

WIRELESS STANDARD, WIRED OPTION

2.041 kg

2882238

SYNTHETIC ROPE REQUIRED

Billeted aluminum

UPGRADE YOUR CONTROLS HD OR PRO HD WINCHES

AUTO STOP UPGRADE WIRED REMOTE CONTROL

Must order remote handle and

» REMOTE HANDLE

4013466 » SOCKET 4014228

 Control your winch and plow hydraulics directly from the shift knob » 2879227

POWER CONTROLLER

EV '11-21, CREW 570-4 '14-21.

570 FULL SIZE '17-21, 570 '14-21, 500 '11-21

LOCK & RIDE

ADD STORAGE **to your ranger 570 P. 74**





outfit your RANGER for the task at hand.

RANGER 570



| 2881783 | Glass Full Windshield, Clear | P. 70 |
|---------|---------------------------------|-------|
| 2879963 | LOCK & PIDE Canvas Door Set | P. 69 |
| 2881533 | LOCK & PIDE Tool Rack | P. 75 |
| 2883424 | Polaris Northstar Cooler - 28 L | P. 42 |



| 2881784 | Full Tip-Out Windshield - Glass | P. 70 |
|---------|---------------------------------|-------|
| 2882247 | Hinged Window Doors - Poly | P. 69 |
| 2882238 | Polaris PRO HD 2041 kg Winch | P. 73 |
| 2881485 | Cargo Bed Mat | P. 75 |



| 2883236 | LOCK & RIDE Poly 2-Seat Sport Roof | P. 68 |
|---------|------------------------------------|-------|
| 2883320 | LOCK & RIDE Half Windshield - Poly | P. 71 |
| 2883425 | Polaris Northstar Cooler - 57 L | P. 42 |

ROOFS








LOCK & RIDE **EASY AND FAST** INSTALLATION

POLARIS ENGINEERED ADVANTAGES



PREMIUM FEATURES

POLY DOORS



UNPRECEDENTED VENTILATION OPTIONS



CANVAS DOORS

DOORS

POLY

- Water run-off
- Mounting features:
 easily add accessories & lighting
- Liner ready
- Lightweight

VS STEEL

- Heavy duty/durableLow profile
- Unique style

SHIELD AGAINST DRIVING RAIN OR THE BLISTERING SUN. Choose from poly or steel and know that you are protected from the elements with a seamless integrated roof.

POLY Lightweight, durable and impact-resistant. A poly roof can take the abuse of a tight trail and still protect.



SPORT ROOF - POLY

- · Provides shade, superior overhead protection
- Tough injection-molded design resists distortion from the elements
- Polaris Pursuit Camo offers effective visual camouflage in the field



- » 2-SEAT POLARIS PURSUIT CAMO 2883237
- EV '15-21, 570 '15-21, 500 '17-21
- » TOPSELLER 2-SEAT BLACK 2883236
- EV '15-21, 570 '15-21, 500 '17-21 » TOP SELLER CREW BLACK • 2883238

CREW 570-4 '15-21

STEEL For the ultimate in strength and protection.

HD ROOF - STEEL

- Stout 12-gauge steel construction
- · Powdercoated finish for scratch and corrosion resistance
- Interior fabric liner provides sound reduction
- » 2-SEAT · 2879954
- EV '15-21, 570 '15-21, 500 '17-21



HINGED WINDOW ZIP WINDOW • A premium, door offering hinged window · Lightweight, durable protection with adjustable zipper for customizable ventilation in the cab. ventilation and see-through bottom panel. FRONT DOORS Hinged Window - Poly Doors - Black Zip Window Doors - Canvas - Black 2879963 **REAR DOORS** et of e2) CREW 570-4 15-2: Zip Window Doors - Rear - Canvas - Black 2879964



» 2879812

EV '15-21, CREW 570-4 '15-21, 570 '15-21, 500 '17-21

Hard Coat

GLASS VS POLY

WINDSHIELDS & REAR PANELS

- Superior optical clarity
- Scratch-resistant · Curved to fit, seals tight
- · Cold weather/ heavy duty
- Wiper ready (Windshield only)
- Lightweight, flexible, easy to store/remove
- · Impact-resistant
- · Tight seal keeps out rain and dust




REVOLUTIONARY INSTALLATION



AIRTIGHT GASKET SEAL



OPTIONS



MULTI-FUNCTION FEATURES

WINDSHIELDS





- Made of strong, optical-grade laminate safety glass
- · Provides optimal visibility and the best protection from wind, inclement weather and off-road hazards
- · Minimal perimeter framework for a low profile and full visibility
- Tip-out feature adjusts the windshield to an open position to enjoy airflow in the cab

EV '15-21, CREW 570-4 '15-21, 570 '15-21, 500 '17-21



FULL WINDSHIELD - GLASS TOPSELLER

- · Provides the highest level of scratch resistance
- » 2881783

EV '15-21, CREW 570-4 '15-21, 570 '15-21, 500 '17-21



- · Windshield has minimal perimeter framework for full visibility

REAR PANELS

» 2883318



- Durable, optical-grade, 0.6 cm-thick polycarbonate offers outstanding rider protection and visibility

EV '15-21, CREW 570-4 '15-21, 570 '15-21, 500 '17-21

LOCK & RIDE HALF WINDSHIELD - POLY

- Strong, durable polycarbonate half windshield delivers a combination of protection and airflow into the cab
- · Half windshield offers protection from rain, sleet, spray, and off-road hazards
- » 2883320

EV '15-21, CREW 570-4 '15-21, 570 '15-21, 500 '17-21

FLIP-DOWN WINDSHIELD -HARD COAT POLY TOPSELLER

- 2 venting options: fully sealed or flip-down/ remove upper half for some protection with maximum ventilation

EV '15-21, CREW 570-4 '15-21, 570 '15-21, 500 '17-21



LOCK & RIDE VENTED WINDSHIELD -HARD COAT POLY

- Frameless design for maximum visibility
- · Added vents for airflow on a hot day or defrosting on
- » 2883342

EV '15-21, CREW 570-4 '15-21, 570 '15-21, 500 '17-21



LOCK & RIDE FULL WINDSHIELD -HARD COAT POLY TOPSELLER

- Durable, optical-grade, 0.6 cm-thick polycarbonate offers outstanding rider protection and visibility
- · Windshield has minimal perimeter framework

EV '15-21, CREW 570-4 '15-21, 570 '15-21, 500 '17-21



LOCK & RIDE REAR PANEL - GLASS

- Durable, tempered laminate glass provides a high level of scratch resistance
- » 2879965

EV '15-21, CREW 570-4 '15-21, 570 '15-21, 500 '17-21



REDUCE IN-CAB DUST SWIRL BY ADDING A REAR PANEL

With a windshield and roof installed, turbulent air develops behind the cab. Add a rear panel to reduce dust intrusion from this swirl.



UPGRADE YOUR CONTROLS

ROCK GUARDS

· Durable, stamped plate steel construction

» 2 SFAT • 2879974 500 '17-20, 570 '15-20, EV '15-20

Provides additional protection for side of vehicle

· Integrated boot scraper helps keep interior clean

WITH STEP

WIRED REMOTE CONTROL

Must order remote handle and socket together.

HD OR PRO HD WINCHES

» REMOTE HANDLE

I-II HEAVY DUTY SERIES

NOT AVATI ARI F

OPTION

STEEL CABLE

STEEL ROLLER

WIRED STANDARD, WIRELESS OPTION

1,588 kg

2881669

AUTO STOP UPGRADE SYNTHETIC ROPE

Billeted aluminum

» 2879187 Replaces stock fairlead » 2881693 1,588 KG

» REAR • 2879972

PRO HEAVY DUTY SERIES

STANDARD

STANDARD

SYNTHETIC ROPE

ALUMINUM

WIRELESS STANDARD, WIRED OPTION

2,041 kg

2882238

STANDARD

BRUSHGUARDS

3.2 cm DIAMETER STEEL TUBE CONSTRUCTION

500 '17-20, 570 '15-20, CREW 570-4 '15-20, EV '15-20 DOES NOT WORK WITH FLIP-DOWN POLY WINDSHIELD 2881919

» FRONT • 2879973

FEATURES

RAPID ROPE RECOVERY

AUTO STOP TECHNOLOGY

WINCH LINE

FAIRLEAD

CONTROL

MODEL

WITH THESE ACCESSORIES

UPGRADE YOUR HD WINCH

570 '15-21

500 '17-21

CREW 570-4 '15-21

RANGER EV '19-21

REQUIRES AUXILIARY BATTERY KIT 2880555

WIRELESS REMOTE

Up to 15 m range with LED indicator

2879316

Direct plug and play

WINCHES

PERFECT FOR: INCREASED PROTECTION AROUND LIGHTING AND FENDERS

Works with 2881669

SYNTHETIC ROPE REQUIRED

» SOCKET 4014228

500 '11-21

» 2879227 EV '11-21, CREW 570-4 '14-21, 570 FULL SIZE '17-21, 570 '14-21,

POWER CONTROLLER

Control your winch and ploy

hydraulics directly from the shift knob

CONVENIENCE

CONVENIENCE & PROTECTION

CAB SEAL SYSTEM

» 2 SFAT • 2880508

EV '15-21, CREW 570-4 '15-21, 570 '15-21, 500 '17-21

(INCLUDED WITH PREMIUM DOORS)

EPS SYSTEM (ELECTRIC POWER STEERING)

- Enjoy smooth, easy, precise, responsive
- notive-quality power steering EPS provides a light steering feel in all situations, including low-speed maneuvering through challenging terrain

» 2879970 CREW 570-4 '15-21, 570 '15-21 1824163 REQUIRED FOR 2016 AND NEWER 570 MODELS

HORN

» 2879273

AUXILIARY

BATTERY KIT

» 2880555 REQUIRED FOR 12V ACCESSORIES ON EV

EV '15-21, CREW 570-4 '15-21, 570 '15-21, 500 '17-21

REVERSE **WARNING ALERT**

CREW 570-4 '15-21, 570 '15-21, 500 '17-21

SPEEDKEY

» 2879988 CREW 570-4 '15-21, CREW 1000 '20-21,

EV OUTCK CHARGING SYSTEM

» 2880556 EV '15-21



FIELD TESTED INTERIOR

ADD SUPERIOR ALL-WEATHER FUNCTIONALITY and comfort to your RANGER with premium Polaris Engineered Accessories. Keep warm on the coldest of days with a heater kit and improve visibility with a Windshield Wiper and Washer System or Large Rear View Mirror.



8-VENT HEATER & DEFROST SYSTEM

» 2879967

CREW 570-4 '15-21, 570 '15-21 ⚠ Requires Battery Connection Cable

WASHER SYSTEM

LARGE REAR VIEW MIRROR TOP SELLER

» 2879969 CREW 570-4 '15-21, CREW 1000 '20-21, 570 '15-21, 500 '17-21

WINDSHIELD WIPER &

- Use with Full Glass Windshield 2881783 only
- » 2879968

EV '15-21, CREW 570-4 '15-21, 570 '15-21, 500 '17-21 ♣ Requires Battery Connection Cable



STORAGE

- · Rugged roto-molded construction locks for security and is water-resistant
- Low-profile design retains additional hauling capacity on top of vault
- Sliding drawer features foam padding and adjustable dividers

EV '11-21, CREW 570-4 '14-21, 570 '14-21, 500 '11-21



STORAGE BOX

- \bullet Fits perfectly in the bed of your RANGER, pickup box or full-size SUV
- » 2877033

LOCK & RIDE

EXCLUSIVE AND AVAILABLE ON ALL POLARIS VEHICLES, LOCK & RIDE ACCESSORIES LET YOU QUICKLY CHANGE FROM ONE TASK TO ANOTHER WITH HUNDREDS OF OPTIONS.

WITH THE FLIP OF A LEVER, LOCK & RIDE PLUNGERS USE OUTWARD PRESSURE TO EXPAND FOR A SECURE FIT.







LOCK & RIDE CARGOMAX SYSTEM

- · Comes standard with a support bar that ties the two sides together for a sturdy cargo hold



- Adjustable utility hooks provide more options for hanging tools, cords or gear
- Two sides and a support bar included
- » 2882177

EV '15-21, CREW 570-4 '15-21, CREW 570 FULL SIZE '18-21, 570 FULL SIZE '17-21, 570 '15-21, 500 '17-21,

RIDE & REPAIR **ESSENTIALS KIT**

CARGO BED MAT

· Lifts out and is easy to clean

» 2881485

Non-slip surface to better secure loads

· Protect the cargo bed from scratches and scuffs

· Can be cut to access factory tie-down cleats

EV '11-21, CREW 570-4 '14-21, 570 '14-21, 500 '11-21

» 2881207

EV '11-21, CREW 570-4 '14-21, CREW 570 FULL SIZE '18-21, 570 FULL SIZE '17-21, 570 '14-21, 500 '11-21

LOCK & RIDE D-RINGS

• The most versatile Lock & Ride accessory - add as many as you need to secure your cargo with bungee cords or straps

» 2881545

EV '11-21, CREW 570-4 '14-21, CREW 570 FULL SIZE '18-21, 570 FULL SIZE '17-21, 570 '14-21, 500 '11-21



EV '11-21, CREW 570-4 '14-21, CREW 570 FULL SIZE '18-21, 570 FULL SIZE '17-21, 570 '14-21, 500 '11-21



FIRE EXTINGUISHER

EV '15-21, CREW 570-4 '15-21, CREW 1000 '20-21, 570 '15-21, 500 '17-21

Quick-release strap allows for easy access » 2882158

UNDER SEAT

» 2880046

STORAGE BOX

EV '15-21, CREW 570-4 '15-21, 570 '15-21, 500 '17-21

HOLDER



LOCK & RIDE TOOL RACK

- Attach on the inside or outside of the cargo bed
- » 2881533

EV '11-21, CREW 570-4 '14-21, CREW 570 FULL SIZE '18-21, 570 FULL SIZE '17-21, 570 '14-21, 500 '11-21

STRAPS

3.8 cm x 4.6 m 2494.8 kg RATCHET STRAP

- · Heavy duty webbing
- 2 Pack
- » 2884031

LOCK & RIDE QUICKSTRAP

- The quickest and most secure way to mount Polaris accessories
- · Sold as a pair
- » 2882187
- ALL COOLERS, RANGER CARGO BOXES

5.1 cm x 6.1 m 4535.9 kg RATCHET STRAP

- Heavy duty webbing
- » 2884032





DO MORE







HUNT

SEE P. 44



SEE P. 46



LIGHTING SEE P. 52



HIT THE TRAILS RANGER 150 ACCESSORIES



YOUTH CRAWLER TIRE

| μyι | aueu youtii tii e ii | DI AUUEL | i uui abiiity | | | | | - 4 |
|-------|---------------------------------|----------|----------------|----------------|---------------|------------------------|----------------|-----|
| ncr | eased ground cle | arance a | and perforn | nance | | | | 9 |
| 60 '1 | 9-21 | | | | | | | A |
| | | | TREAD DEPTH | TIRE WEIGHT | PLY RATING | SIDE- WALL BELTS | LOAD RATING | į |
| | 22" × 8" R12 5416945 | FRONT/ | 13mm | 13 ka | 6 | 3 | 413 ka | Į |
| | 22" × 10" R12 5416944 | REAR | 1311111 | 13 kg | | 3 | 413 Kg | |

YOUTH BUCKLE - BLACK

» FRONT • 12" × 7" • 1524114

» REAR • 12" × 8" • 1524115 150 '19-21

PRO ARMOR WHEEL & TIRE KIT: YOUTH CRAWLER & BUCKLE

150 '19-21





- Shields you from rain, snow, sun
- Easy install
- » BLACK 2883289

150 '19-21



FRONT & REAR BRUSHGUARD - SET

- Includes front and rear bumper
- · Durable, E-coated steel construction
- » BLACK 2883287 150 '19-21



FULL-WINDSHIELD - POLY

- · .32 cm clear poly carbonate
- Mounts with 4 simple p-clamps
- » 2883288



HALF-WINDSHIELD - POLY

- 33 cm tall
- .32 cm clear poly carbonate
- · Mounts with 4 simple p-clamps
- » 2883298 150 '19-21

We build our products so anyone with the right tools can maintain their vehicle from their own garage - and get them back on the trails where they belong.

MAINTENANCE ${\sf TIP}$

BREAK-IN PERIOD

The break-in period for your new RANGER is the first 25 hours of operation, or the time it takes to use the first two tanks of fuel. No single action on your part is as important as a proper break-in period. Careful treatment of a new engine will result in more efficient performance and longer life for the engine.

NOTICE: Excessive heat build-up during the first three hours of operation will damage close-fitted engine parts. Do not operate at full throttle or high speeds for extended periods during the first three hours of use.

AIR FILTERS

FOR THE LIFE OF YOUR RIDE

flow to the engine leading to reduced engine performance, engine life or catastrophic failure

are critical to the safety and functionally of a vehicle. Brake pads should be checked for wear and oil or grease (petroleum products) contamination and brake discs should be checked for cracks, excessive corrosion or warping.

HALF SHAFT

Check for tear and punctures in the

A clogged air filter can restrict air

BRAKE PADS

Maintaining and/or replacing brakes

boot which can lead to CV joint wear that can contribute to axle failure.

DRIVE BELTS

Polaris Engineered belts deliver unmatched performance for your off-road vehicle. Developed and tested on all our engines for all environments and conditions. Check your belt for delamination, hour glassing and glazing.

- Use lower gear (if available) while varying speeds and avoiding wide oper throttle for 8-16 km
- · If no low gear is available, vary at moderate speeds while avoiding wide open throttle for 80 km

OUR INVESTMENT

- 32,187 km of field
- Thousands of dyno hours
- 18+ months of development (3,000+ design hours) per belt
- 1200+ vehicle validation hours
- · Collaboration with powertrain and clutch engineers

YOUR ADVANTAGE

- No clutch recalibration
- · Less wear and tear due to heat
- · Ensure maximum vehicle performance
- More time riding, less time wrenching
- Produced in collaboration with powertrain and clutch engineers to ensure a perfect fit, maximum performance and ultimate durability

OIL FILTERS

Change oil filters with every oil change to provide the best engine protection and keep the engine operating at peak performance

> FOLLOW RECOMMENDED SERVICE INTERVALS IN THE OWNER'S MANUAL

MAINTENANCE SCHEDULE

25 HRS / 400 km

BREAK-IN MAINTENANCE

ENGINE OIL: CHANGE

GENERAL LUBRICATION: ALL FITTINGS, PIVOTS, CABLES, ETC.

> AIR FILTER: INSPECT & REPLACE AS NEEDED

EXHAUST SYSTEM: INSPECT & CLEAN INSPECT FOR LEAKAGE OR CARBON BUILD UP AT JOINTS

INSPECT & CLEAN SCREEN
TYPE SPARK ARRESTOR

50 HRS / 800 km



EXHAUST SYSTEM: INSPECT & CLEAN INSPECT FOR LEAKAGE OR CARBON BUILD UP AT JOINTS

INSPECT & CLEAN SCREEN TYPE SPARK ARRESTOR

GENERAL LUBRICATION: ALL FITTINGS, PIVOTS, CABLES, ETC.

MONTHS

ENGINE OIL: CHANGE

DRIVE BELT: INSPECT & ADJUST REPLACE AS NEEDED

TRANSMISSION FI LITD: CHANGE

FRONT DRIVE FLUID: CHANGE

> DRIVE BELT: INSPECT & ADJUST REPLACE AS NEEDED

EXHAUST SYSTEM: INSPECT & CLEAN

INSPECT FOR LEAKAGE OR CARBON BUILD UP AT JOINTS INSPECT & CLEAN SCREEN TYPE SPARK ARRESTOR

100 HRS / 1600 km

MONTHS

ENGINE OIL: CHANGE BATTERY:

TEST, CLEAN, & REPLACE AS NEEDED

150 HRS / 2400 km

DRIVE BELT: **INSPECT & ADJUST** REPLACE AS NEEDED

TIRES: INSPECT CONDITION & PRESSURE

EXHAUST SYSTEM: **INSPECT & CLEAN** INSPECT FOR LEAKAGE OF CARBON BUILD UP AT JOINTS

INSPECT & CLEAN SCREEN TYPE SPARK ARRESTOR

200 HRS / 3200 km

MONTHS

ENGINE OIL: CHANGE BRAKE PADS

& FLUID: INSPECT & CLEAN REPLACE AS NEEDED

> SPARK PLUGS: INSPECT REPLACE AS NEEDED

EXHAUST SYSTEM: INSPECT & CLEAN INSPECT FOR LEAKAGE OR CARBON BUILD UP AT JOINTS

INSPECT & CLEAN SCREEN TYPE SPARK ARRESTOR



BATTERIES

To ensure a battery maintains its level of

charge when unused for extended periods of time or during freezing

weather, the battery should be con

to a suitable battery charger. Consult your dealer to ensure the charger is patible with your vehicle.

> **ENGINE OIL:** CHANGE

250 HRS / 4023 km

BATTERY: TEST, CLEAN, & CHECK FLÚID LEVEL REPLACE AS NEEDED

DRIVE BELT: INSPECT & ADJUST REPLACE AS NEEDED

GENERAL LUBRICATION: ALL FITTINGS, PIVOTS, CABLES, ETC.

EXHAUST SYSTEM: INSPECT & CLEAN

INSPECT FOR LEAKAGE OR CARBON BUILD UP AT JOINTS INSPECT & CLEAN SCREEN
TYPE SPARK ARRESTOR



ENGINE OIL:

CHANGE

300 HRS / 4828 km

AIR FILTER: INSPECT & REPLACE AS NEEDED

GEARCASES: CHECK OIL LEVEL

EXHAUST SYSTEM: INSPECT & CLEAN INSPECT FOR LEAKAGE OR CARBON BUILD UP AT JOINTS

INSPECT & CLEAN SCREEN TYPE SPARK ARRESTOR

CHECK YOUR OWNER'S MANUAL FOR ADDITIONAL RECOMMENDED SERVICE ITEMS AND VEHICLE-**SPECIFIC TIMING**

PS-4

PS-4 EXTREME-DUTY

FULL-SYNTHETIC OIL

ambient operating temperatures of -18° C to 53° C

• PS-4 Extreme Duty is optimal for

» 1L • 2879037

» 4L • 2879251

» 251 • 2879252

» 60 L • 2879003

» 200 L • 2879038

PS-4

SPECIFIC NEEDS,

of operating parameters.

corrosion protection.

» 1 L • 2877263

» 4 L • 2877264

» 25 L • 2877868

» 60 L • 502338

» 200 L • 2878003

PS-4 FULL-SYNTHETIC OIL

PS-4 is optimal for ambient operating temperatures of -40° C to 38° C

PS-4 OIL CHANGE KIT

SINGLE 570 TWIN 600 TWIN 700 TWIN 800

Contains the correct amount of oil for your vehicle and correct oil filter

SPECIFIC OILS

Polaris invests millions in engine development, and part of that

investment is making sure its lubricants-critical to engine performance-

are the right formula for your specific engine. The amount of testing data

spec an oil to an industry-wide standard that must account for a variety

PS-4 is designed specifically for Polaris 4-cycle engines and has high film

strength and wear protection under extreme loads and temperatures.

Exclusive anti-wear additives protect engine parts with extra rust and

and engineering resources used in developing Polaris lubricants would

overwhelm an aftermarket company. Therefore, the aftermarket must

FOR THE LIFE OF YOUR RIDE ONLY THE BEST WILL DO

To create the best oil for any terrain, we invest in rigorous testing to ensure our oil delivers the consistency and performance you demand. The results are Polaris Engineered Lubricants that are tested and perfected to deliver excellent total engine protection for the life of your ride.

WHAT COUNTS IN OIL TESTING:

- 1. Does it protect the engine at high temperatures? 2. Does it keep the engine free from carbon and buildup? 3. Does the oil hold its viscosity over time?
- **ENGINE CHECKPOINTS**

When evaluating an engine oil and its ability to protect and preserve the engine's power output and lifespan, Polaris engineers focus on key areas within the engine, some of the most critical ones include:

RING LANDS: Poor exidative performance can lead to carbon and varnish buildup, which results in poor ring seal and loss of nower, combustion blow by and fuel dilution of the oil.

PISTON RINGS: During the combustion process, extreme pressures are placed on the top ring, forcing it outward toward the cylinder wall, sealing the combustion chamber. With so much force applied, poor oil film strength between the top ring and the cylinder wall can lead to cylinder wear and loss of power.

ROD BEARINGS: Engine bearings ride on an extremely thin hydrodynamic film of oil. Poor oil film strength or using an oil with a thinner viscosity, can lead to premature bearing wear or even engine failure. Using an oil with high film strength and a strong viscosity, like PS-4 full synthetic, will extend the service life of your engine.

CAMSHAFT: Direct Acting Overhead Camshafts are used on many Polaris Prostar Engines. In this application the camshaft pushes directly on the valve, creating very high contact pressures compared to other camshaft configurations. These forces are so great that inferior oil can break down and be forced out of the contact area leading to increased wear. PS-4 full synthetic additives are specifically designed to provide wear protection against this.

OIL DEVELOPMENT



FOCUSED ON POLARIS OIL

DEVELOPMENT & TESTING



64.374 **KILOMETERS**

DYNO **TESTING**

FIELD **TESTING**



Polaris DOT 4 Brake Fluid is a high-quality brake fluid designed for use in Polaris hydraulic brakes. Superior high-temp characteristics plus anti-corrosive additives extend the life of brake system components and provide consistent, positive braking.

» 250 mL • 502081

ANTI-FREEZE

Polaris Extended Life Coolant contains organic acid technologies to prevent corrosion on metal components. eliminate scaling, and maximize cooling system

- » 1 L 502103
- » 25 L 502271
- » 206 L 50209

A proprietary blend of additives designed to optimize Polaris[®] ORV transmission life. Extreme pressure additives protect gears, drive chain, and bearings from scoring and wear. Unlike typical gear case oils, AGL's unique viscosity range allows instant flow and film protection in extreme

- » 1 L 502080
- » 200 L 502151
- » 25 L 502152

DEMAND DRIVE FLUID

Engineered specifically for Polaris ORV front drive systems. Provides positive 4WD engagement in extreme cold or high heat conditions. Unique friction additives protect internal components under heavy loads and promote positive engagement.

- » 1L·502094
- » 200 L 502264
- » 25 L 502267

Proper lubricant application and timing will ensure optimal vehicle performance. Please refer to your owner's manual for lubricant change interval schedules.

ENGINEERED TO MAXIMIZE

All Polaris fluids—from anti-freeze to brake fluid—are developed for your

THE LIFE OF YOUR RIDE

vehicle. Trust the only fluids perfectly engineered for your needs.

CARBON CLEAN

FUEL STABILIZER

2 years. Dualprotects against gun

125 mL • 502100



ANGLE DRIVE FLUID

25 L • 502268 202 L • 502266




PREMIUM GAS SHOCK OIL

1L·502098

ALL-SEASON GREASE TUBE

» 400 a • 502068



» 2202166

» 2879323

» 2880913

» 2877473

POLARIS ACE/ETX 325

330500 SPORTSMAN 550/850/1000

SERVICE PARTS

Polaris Engineered service parts deliver unmatched performance and fit for your off-road vehicle.

All service parts are engineered specifically for your machine. Which means everything is designed, tested and perfected to maximize the life of your ride. Getting Polaris Engineered parts is a decision that pays off in the long run, because it ensures there is a long run.



VISIT YOUR POLARIS DEALER TO SHOP FOR SERVICE PARTS.



FOR THE LIFE OF YOUR RIDE

Maintenance is the key to keeping your Polaris off-road vehicle performing at its peak. Items like belts, lubricants, and batteries represent only a few of these critical items engineered specifically by Polaris.



POLARIS ENGINEERED **DRIVE BELTS**

TESTED, PERFECTED

We test each belt on the intended vehicle - we don't just try to make an existing belt "just work".

- Amery Kuhl, Polaris CVT System Engineer

OUR INVESTMENT

- · 32,187 km of field testing
- · Thousands of dyno hours
- · 18+ months of development (3,000+ design hours) per belt
- · 1200+ vehicle validation hours
- · Collaboration with powertrain & clutch engineers

YOUR ADVANTAGE

- · No clutch recalibration
- · Less wear & tear due to heat
- Ensure maximum performance of your vehicle
- · More time out riding, less time wrenching

OUR INVESTMENTS ENSURE POLARIS BELTS OUTPERFORM YOUR EXPECTATIONS.



HEAVY DUTY PARTS

All Polaris parts are developed and tested to help you get the most out of your ride. Now, we're taking the passion of our riders, workers, and outdoor enthusiasts to the next level with HD Parts.

Engineered & designed for:

- · Greater durability
- · Enhanced performance
- Greater wear & tear capabilities
- · All weather conditions





SAND



WATER

EXTREME

EXTREME HEAT UP TO 54° C

NEW

WHEELS & TIRES

Class leading durability for off-road performance and traction for confident driving in extreme conditions.

- » 1524022-458 HD WHEEL 14x7 (SHOWN)
- » 5417507 PRO ARMOR HD-K 29x10R14 (SHOWN)
- » 5457498-458 HD WHEEL CENTER CAP (SHOWN)
- » 5415756 PRO ARMOR XD-K FRONT
- » 5415757 PRO ARMOR XD-K REAR




NEW BUSHINGS

The advanced material compound of the bushings enables tighter tolerances to reduce overall wear on the system, while the superior triple lip sealing prevents intrusion of the elements.

| | 5439874 | 1543367 | |
|-------------------------|---------|---------|--|
| FRONT UPPER BUSHINGS | 5439730 | | |
| DOUILITOO | 5439270 | 1543326 | |
| | 5439874 | 1543367 | |
| FRONT LOWER BUSHINGS | 5439730 | | |
| Dooming | 5439270 | 1543326 | |
| | 5439874 | 1543367 | |
| REAR UPPER BUSHINGS | 5439730 | 1040001 | |
| Dooming | 5439270 | 1543326 | |
| DE AD LOWED | 5439874 | 1543367 | |
| REAR LOWER BUSHINGS | 5439730 | 1040001 | |
| 200.112.100 | 5439270 | 1543326 | |
| UPPER HUB Bushings | 5439270 | 1543326 | |
| LOWER HUB Bushings | 5439270 | 1543326 | |
| | | | |

HEAVY DUTY PARTS



BRAKES

Engineered to provide longer life and better stopping power while riding in extreme condition





NEW WHEEL BEARINGS

Fully sealed for added protection against intrusions. Made of a higher grade steel for extended life in

| LOCATION | OE | HEAVY DUTY PARTS |
|------------------------|---------|------------------------|
| FRONT WHEEL | 3514924 | 3515090 |
| BEARINGS | 3514634 | 3515088 |
| REAR WHEEL Bearings | 3514924 | 3515090 |
| | 3514917 | 3515087 |
| | 3514635 | 3515087 |



XP 900 '13-'19, XP 900 CREW '14-'19, XP 1000 '17, XP 1000 CREW '17, 570 FULL SIZE '15-'20, 570 FULL SIZE CREW

» 2830561 (SHOWN)

570 EFI '14-'20, 570 EFI CREW '14-'20

CV BOOT REPAIR KIT

- · A quick trail side fix to increase trail time
- The flexible and durable boot material expands over a cone tool for CV boot repairs, without disassembling CV axles
- · Universal fit works as a temporary fix for most powersports axles
- · All components fit inside the cone, and a cover is provided for compact durable storage
- · Easily fits in a cargo box, attached to the roll cage, in the glovebox, or many other storage locations



UTV CV BOOT REPAIR KIT

· Kit includes the following items:

FIX ON THE GO | TEMPORARY COVERAGE

- (1) Expandable XL CV Boot
- (1) Reusable Cone Tool
- (2) CV Boot Clamps
- (1) Tube of Silicone Lube
- (1) Cone Cover
- » 2830526

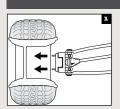
UTV TRAIL BOOT ONLY

- (1) Grease Packet

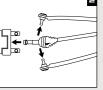
ATV

- » CV REPAIR KIT 2830528
- » TRAIL BOOT ONLY

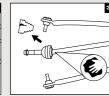
HOW TO INSTALL



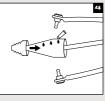
Remove wheel and axle nut



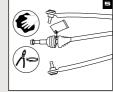
Remove brake caliper, hub, tie rod, & upper & lower ball joints.



Remove old boot & clean joint.



Spread silicone lube on entire cone tool. Slide boot over cone tool, large end first. See package



Empty the bag of grease into the CV joint/boot, clean sealing points caliper, axle nut, tire & wheel.

Reassemble tie rod, ball joints, brake

Refer to your service manual for further instructions and torque specifications. *Designed for temporary CV boot repair. Purchase the OEM CV Boot for a permanent repair.

KEEP IT CLEAN

CLEAN I

ALL-PURPOSE CLEANER

- · Professional cleaner, which is formulated with a low pH-value. The product spreads well on surfaces and adheres on them for effective cleaning action. Perfectly compatible with rubber, plastic and painted surfaces. The formulation is biodegradable
- » 500 mL 502309

SHINE

INSTANT SHINE & DETAILER

- The INSTANT SHINE AND DETAILER is developed for cleaning action without water. Removes insects, dust and dirt with almost no effort. Applicable for plastics, visors, windscreens, paint and metal. The wipe and shine formulation makes surfaces shine, works water repellant and also has an antistatic effect. Perfect for customers living in urban areas with no access to water, for bike trips or showroom bikes.
- » 500 mL 502303




BRING IT EVERYWHERE

TRAILERING




CALIBER RAMP PRO

- · Designed for ATVs and UTVs up to
- · Integrated grip glides for ultimate traction
- » 132 cm × 229 cm 2884576



ALUMINUM ARCHED LOADING RAMPS

- » 193 cm × 30.5 cm 907 kg 2875384
- » 224 cm × 30.5 cm 1361 kg 2875386



LIGHTWEIGHT TRI-FOLD RAMPS

- · Ramp folds up for transport
- · Capacity for up to 680.7 kg
- · Safety straps included
- » 183 cm × 130 cm 2875385 » 208 cm × 130 cm • 2875860

STRAPS & ROPES



FOLDING ALUMINUM ARCHED RAMPS

- Ramp folds up for transport
- · Capacity up to 1361 kg
 - · Safety straps included
 - » 224 cm × 30.5 cm 2875387

3.8 cm x 4.6 m 2495 kg RATCHET STRAP

· Heavy duty webbing

» 2884031

· 2,495 kg Maximum Load

/ 831 kg Working Load

HITCHES

3:1 HITCHES **VERSATILE 3 IN 1 FUNCTIONALITY**



- HOOK

· Ball, pin and hook design

BALL -

- Durable, rust resistant steel with
- black powdercoated finish



HITCH WITH 5 cm BALL

- » 5 cm x 5 cm RECEIVER 2830522
- » 3 cm x 3 cm RECEIVER 2830523



- - 4.8 cm replacement ball for hitch
 - · Designed to work with 3:1 Hitch
 - » 2830524

Removable ball

· HD 1.6 cm pin and clip



- 5 cm HITCH BALL MOUNT » 5 cm RECEIVER TONGUE
- » FRONT HITCH RECEIVER 2878846



- » 4.8 cm BALL 2877602



- » 5 cm BALL 2877603



5.1 cm x 9.1 m RECOVERY STRAP

- · 8,165 kg Breaking Strength / 4,082 kg Max. Vehicle Weight
- Built in strap wrap easy storag
- · Loops sewn in to webbing
- 1 Strap bag » 2884033



5.1 cm x 6.1 m 4536 kg RATCHET STRAP

- · Heavy duty webbing
- · 4.536 kg Maximum Load / 1,497 kg Working Load
- · Floating D-Rings
- Double J-Hooks » 2884032
- 3.8 cm 1,361 kg breaking strength Keeps tension on tie-down straps to secure load

SHOCK STRAPS

- · 2 Pack
- » 2883296 3.8 cm x 4.5 m
- » 2883295 3.8 cm x 2 m

COVERS

- » 2880632 570/500/EV EV LI ION '16-18, EV '15-20, 570 '15-20
- » 2880633 570 CREW CREW 570-4 '15-20



3-SEAT & CREW TRAILERING COVERS

- » 2883419 XP 1000
- XP 1000 '17-21, 1000 '20-21 » 2883840 • CREW XP 1000/900/DIESEL XP 1000 '18, CREW XP 1000 '17-21, CREW 1000 '20-21
- » 2882160 POLARIS PURSUIT CAMO SxS FIELD COVER XP 1000 '14-21, EV '11-21, 570 FULL-SIZE '17-21, 570 '14-21, 500 '11-21, 1000 '20-21



2-SEAT & CREW TRAILERING COVERS

500 '17-20



FABRIC TECHNOLOGY DESIGNED TO KEEP YOU COOL Cooling fabric designed with sun protection in mind. Our chemical-free fabric Coolcore reduces the surface temperature on our cooling shirt up to 30%, so you don't overheat. It carries a 50 Ultraviolet Protection Factor rating, the

highest attainable, blocking 98% of harmful UV rays.

SHORT SLEEVE COOLING SHIRTS

S-3XL | 2860634

WOMEN'S S-3XL | 2860636



JERSEY | 2860646

OFF-ROAD RIDING JERSEYS

S-3XL

· Mesh ventilated panels for maximum airflow

• Elastic sleeves with non-restrictive cuffs

RIDING GEAR

BLUE/LIME **JERSEY** | 2860647 **GLOVE** | 2860642

JERSEY | 2860648 **GLOVE** | 2860643



JERSEY | 2860649 **GLOVE** | 2860644



JERSEY | 2860650 **GLOVE** | 2860645



MULTICOLOR | 2860652 BLUE | 2860651



OFF-ROAD RIDING GLOVES

S-3XI

· Adjustable wrist closure for a custom fit

· Silicon finger grips and neoprene knuckle protection

OUTERWEAR BUILT TO WORK HARD 8 PLAY HARD

RAIN SUIT



RAIN JACKET GRAY S-3XL | 2869527

RAIN PANTS GRAY S-3XL | 2869528

- 100% waterproof lightweight and packable nylon
- YKK Zippers
- · Rain jacket has removable hood



WHITE/RED









XS-2XL 2861560

BLACK/WHITE

XS-2XL 2861561

NEW

XS-2XL 2861557

TENACITY 4.0 HELMET

Combination of modern style and premium protection with incredible value

WEIGHT

· Shock-resistant, injection-molded thermoplastic

· Through-flow, full-helmet ventilation

ProClip quick release chin strap allows you to

BLACK/GRAY

XS-2XL 2861558

- fasten the chin strap in seconds
- · Removable breath box

FEATURES

- · Tool-less adjustable roost shield
- · Removable, washable liner • DOT- and ECE 22.05-approved

GOGGLES

 $\bullet \ \mathsf{Strong}, \mathsf{lightweight} \ \mathsf{construction}$

of carbon fiber or fiber glass

· Composite as low as 1,260g

· Carbon fiber as low as 1,150g

WEIGHT

HELMETS

P&LARIS

RED/BLACK XS-4XL 2861470





BLACK/RED



Magnetic Fidlock chin-strap technology

and integrated GoPro mount

• DOT- and ECE 22.05-approved

[ALTITUDE]

CARBON FIBER

BLACK/LIME

XS-4XL | 2861473



FIDL CK.

KINGPIN 509 DIRT GOGGLE

509 ALTITUDE 2.0 HELMET

Lightweight Design, performance-infused style and features with all-day comfort

FEATURES

· Superior fit for all-day comfort

seal with 509 goggles

• Removable Pro Series breath box

provides excellent ventilation and air

• One-piece eye-port creates draft-free

Premium Materials, attractive price

- · Oversized spherical lens delivers optimal peripheral vision
- Metal tear off posts provide strength and durability
- · Quick-change technology allows you to run the best lens tint for conditions



2868668

TRAIL GOGGLE

Clear Vision at a Great Value

• Offers a distortion-free view with anti-scratch, anti-fog and UV-blocking technology

• Large lens opening enables greater peripheral vision





NEW FORCE JACKET

Versatile, lightweight jacket ideal for layering or wearing as a casual jacket.

MEN'S | S-3XL | 2861432



S-3XL | 2861433

NEW WINDBREAKER JACKET

Lightweight, windproof jacket that provides protection while riding.

- 100% polyester windproof fabric
- 3 external pockets allow for maximum storage

S-3XL | 2861541

WINDBREAKER

JACKET



• Lined with 280 grams of soft fleece for warmth · Removable hood and underarm venting

MAROON BLACK **WOMEN'S**

GRAY BLACK/BLUE S-3XL | 2861435 | S-3XL | 2861436

MEN'S

FLANNEL JACKET WORK JACKET FOREST GREEN BRONZE S-3XL | 2860864 S-3XL | 2860862 FLANNEL JACKET **WORK JACKET** NEW CHARCOAL

This stylish flannel jacket is designed to keep you riding on brisk days. Soft yet durable brushed flannel with a Sherpa fleece lining offers excellent insulation without the bulkiness of a winter jacket.

This warm and rugged jacket was engineered to be tough enough for work yet stylish enough for play.

External features:

S-3XL | 2860865

- Constructed of Nylon 6, a durable, tear-resistant non-stretch woven fabric
- · Coated with Durable Water Repellency (DWR) to provide water-resistance in the elements
- Four external pockets for maximum gear storage

BLACK

GRAY

Internal features:

- 80 gram 3M Thinsulate for added warmth · Built in action back for increased range of motion
- Internal zipper pocket
- Brushed flannel trim

LAYERING TECH QUARTER ZIP NORTHSTAR MID LAYER PINK BLACK/GRAY S-3XL | 2861448 S-3XL | 2869925

TECH QUARTER ZIP

Excellent for ride layering, comfortable and stylish stand-alone.

WOMEN'S



BLACK S-3XL | 2861447

BLUE

MEN'S

BLACK

NORTHSTAR MID LAYER

Breathable fleece mid-layer is perfect for adding warmth or as a stand-alone shirt.



BLACK/RED S-3XL | 2861445

FORCE

JACKET





BADGE TRUCKER HAT

One-Size **GRAY** | 2861531



TONAL HAT

L/XL BLACK | 2861526 NAVY | 2861525



One-Size NAVY | 2861523 BLACK | 2861524



NEW **CHECKERED HAT**

BLACK | 2861522

One-Size NAVY | 2861520 GRAY | 2861521



POLARIS RANGER HAT GRAY S/M | 2869604 **GRAY L/XL** | 2869605 POLARIS RANGER TEE S-3XL GRAY | 2869580 **OLIVE** | 2869581



NEW WOMEN'S ICON HOODIE S-3XL MAROON | 2861507 BLACK/PINK | 2861506



WOMEN'S TECH HOODIE

S-3XL

GRAY | 2861508

MAROON | 2861509







GRAY | 2861588



NEW MEN'S S-3XL

LIFESTYLE

MEN'S ICON HOODIE

S-3XL

BLACK | 2861496

GREEN | 2861495

TECH HOODIE BLACK/BLUE | 2861494 GRAY | 2861493



WOMEN'S CHECKERED HOODIE S-3XL BLACK | 2861609 BLUE | 2861610













NORTHSTAR MID LAYER

S-3XL

CAMO | 2861542

CAMO POLY HOODIE S-3XL BLACK | 2860718

CAMO

STEALTH CAMO HAT One-Size CAMO | 2861527



HUNTER CAMO HOODIE S-3XL **OLIVE** | 2868716 GRAY | 2860728



CAMO FULL ZIP S-3XL **OLIVE** | 2869590



MEN'S CAMO TEE S-3XL GRAY | 2860709 BLACK | 2860710



CAMO HOODIE S-3XL WOMEN'S | 2867898 MEN'S | 2867879



CAMO TRUCKER HAT One-Size BLACK | 2860613 PINK | 2860614



PREMIUM COOZIE 17oz Water Bottle 2861611



12oz CAMPER MUG 2861612



POLARIS WOODEN COASTERS WITH BOTTLE OPENER

_N=W 15oz CAMPFIRE MUG 2861613

RECREATION/GARAGE



2860829

EVENT FOLDING CHAIR 2861617



FOLDING TABLE 2861620



POLARIS WOOD SIGN (26.7 cm x 61 cm) 2860866



NEW NECK GAITERS One-Size CAMO | 2861948 BLACK | 2861953

COLLECTIBLES



KEYCHAIN 2861614



NEW LEATHER KEYCHAIN 2861616

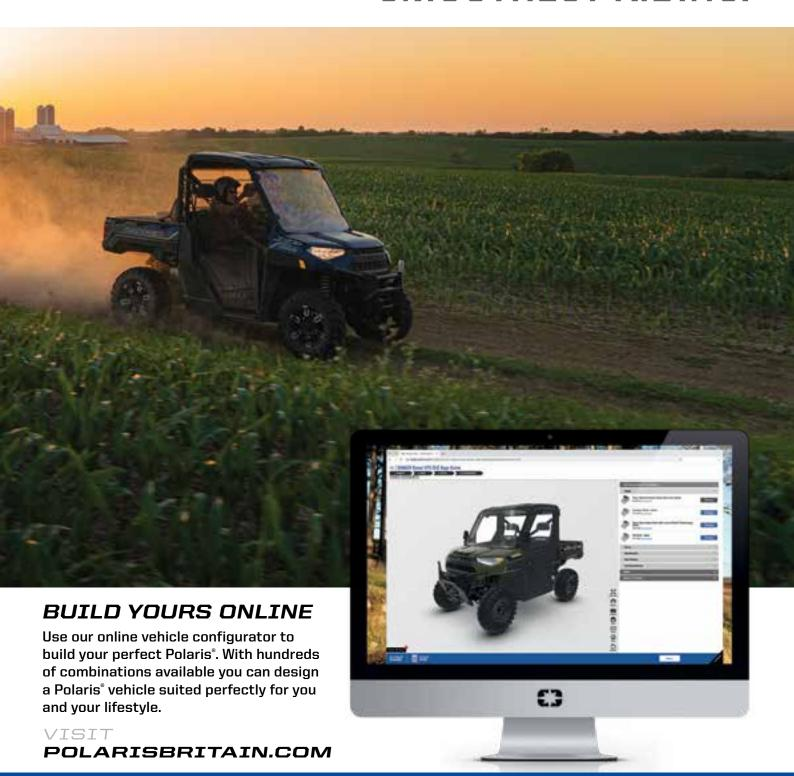


RANGER FLAG (0.9 m x 1.5 m) 2869930



MINI RANGER TOY 2860820

HARDEST WORKING. SMOOTHEST RIDING.



Availability varies by market, check your local dealer for availability.

Warning: Polaris off-road vehicles can be hazardous to operate and are not intended for on-road use. Driver must be at least 16 years old with a valid driver's license to operate. All riders should always wear helmets, eye protection and protective clothing and footwear. Read, understand and follow your owner's manual. Ride within the limits of your own abilities and never engage in stunt or exhibition driving. Never ride under the influence of drugs or alcohol. All riders should take a safety training course. Call 800-342-3764 for additional information.

POLARIS

MY21 RANGER APP ACC EMEA

Unless noted, trademarks are the property of Polaris Industries Inc. 3M and Thinsulate are registered trademarks of 3M Company, 509 is a registered trademark of Teton Outfitters, LLC. Apple and App Store are registered trademark of Apple Inc. Browning is registered trademark of WDC Electronics Inc. Bluetooth is a registered trademark of Bluetooth Sig. Inc. Browning is registered trademark of RBOWINING INTERNATIONAL S.A. Caliber is a trademark of Caliber, Inc. Can-Am and Defender* are trademarks of Boutenarks of Boutenarks of Boutenarks of RBOWINING INTERNATIONAL S.A. Caliber is a trademark of Caliber, Inc. Can-Am and Defender* are trademarks of Boutenarks of RBOWINING INTERNATIONAL S.A. Caliber is a trademark of Artic Investments S.A. Carhartti, Inc. COULORNE LLS, Fildhock is a registered trademark of Trademark of Tetor Trademarks of Boutenarks of Readmarks of Boutenarks of Boutenarks

Accessories and gear availability is subject to local regulations. Accessories are not available in all countries. Some gear shown may not be available for riding purposes but for casual use only. Please carefully read the instructions on the products or contact your local dealer for more information prior any use of the products. Polaris Industries Inc. reserves the right, without prior notice, to discontinue at any time at its discretion any of the items herein or change specifications or designs without incurring any obligation to the customer. All items are subject to availability and prior sales by our dealers.