

Forward looking statements

In the course of today's meeting, officers of the Corporation may make, in their remarks or in response to questions, and the accompanying materials may include, statements containing forward-looking information.

Certain statements, other than statements of historical fact, are forward-looking statements based on certain assumptions and reflect the Corporation's current expectations, or with respect to disclosure regarding the Corporation's public subsidiaries, reflect such subsidiaries' disclosed current expectations. Forwardlooking statements are provided for the purposes of assisting the listener/reader in understanding the Corporation's financial performance, financial position and cash flows as at and for the periods ended on certain dates and to present information about management's current expectations and plans relating to the future and the listener/reader is cautioned that such statements may not be appropriate for other purposes. These statements may include, without limitation, statements regarding the operations, business, financial condition, expected financial results, performance, prospects, opportunities, priorities, targets, goals, ongoing objectives, strategies and outlook of the Corporation and its subsidiaries, as well as the outlook for North American and international economies for the current fiscal year and subsequent periods. Forward-looking statements include statements that are predictive in nature, depend upon or refer to future events or conditions, or include words such as "expects", "anticipates", "plans", "believes", "estimates", "seeks", "intends", "targets", "projects", "forecasts" or negative versions thereof and other similar expressions, or future or conditional verbs such as "may", "will", "should", "would" and "could".

By its nature, this information is subject to inherent risks and uncertainties that may be general or specific and which give rise to the possibility that expectations, forecasts, predictions, projections or conclusions will not prove to be accurate, that assumptions may not be correct and that objectives, strategic goals and priorities will not be achieved. A variety of factors, many of which are beyond the Corporation's and its subsidiaries' control, affect the operations, performance and results of the Corporation and its subsidiaries and their businesses, and could cause actual results to differ materially from current expectations of estimated or anticipated events or results. These factors include, but are not limited to: the impact or unanticipated impact of general economic, political and market factors in North America and internationally, fluctuations in interest, inflation and foreign exchange rates, monetary policies, business investment and the health of local and global equity and capital markets, management of market liquidity and funding risks, risks related to investments in private companies and illiquid securities, risks associated with financial instruments, changes in accounting policies and methods used to report financial condition (including uncertainties associated with significant judgments, estimates and assumptions), the effect of applying future accounting changes, business competition, operational and reputational risks, technological changes, cybersecurity risks, changes in government regulation and legislation, changes in tax laws, unexpected judicial or regulatory proceedings, catastrophic events, the Corporation's and its subsidiaries' ability to complete strategic transactions, integrate acquisitions and implement other growth strategies, and the Corporation's and its subsidiaries' success in anticipating and managing the foregoing factors. The listener/reader is cautioned to consider these and other factors, uncertainties and potential events carefully and not to put undue reliance on forwardlooking statements. Information contained in forwardlooking statements is based upon certain material assumptions that were applied in drawing a conclusion or making a forecast or projection,

including management's perceptions of historical trends, current conditions and expected future developments, as well as other considerations that are believed to be appropriate in the circumstances, including that the list of factors in the previous paragraph, collectively, are not expected to have a material impact on the Corporation and its subsidiaries. While the Corporation considers these assumptions to be reasonable based on information currently available to management, they may prove to be incorrect. Other than as specifically required by applicable Canadian law, the Corporation undertakes no obligation to update any forward-looking statement to reflect events or circumstances after the date on which such statement is made, or to reflect the occurrence of unanticipated events, whether as a result of new information, future events or results, or otherwise. Additional information about the risks and uncertainties of the Corporation's business and material factors or assumptions on which information contained in forward-looking statements is based is provided in its disclosure materials, including its most recent Management's Discussion and Analysis and its most recent Annual Information Form, filed with the securities regulatory authorities in Canada and available at www.sedar.com. Certain financial terms which may be included in statements today or in the accompanying materials, such as adjusted net earnings, are non-IFRS financial measures that do not have a standard meaning and may not be comparable to similar measures used by

statements today or in the accompanying materials, such as adjusted net earnings, are non-IFRS financial measures that do not have a standard meaning and may not be comparable to similar measures used by other entities. Please refer to the Corporation's annual and most recent interim Management's Discussion and Analysis for more information, including how such measures are defined, an explanation of their purpose and a reconciliation of these non-IFRS measures to results reported in accordance with IFRS, where comparable IFRS measures exist.

Forward looking statements

All financial information and market data are in Canadian Dollar (C\$) as at June 30, 2018, except otherwise noted, with the following abbreviations: millions (M); billions (B).

Change in Accounting Policy

Effective January 1, 2013, the Corporation adopted revised IAS 19 (IAS 19R), Employee Benefits. In accordance with the required transitional provisions, the Corporation retrospectively applied the revised standard. The 2012 comparative financial information in this report has been restated accordingly.

Non-IFRS Financial Measures

In analyzing the financial results of the Corporation and consistent with the presentation in previous years, net earnings are subdivided into the following components:

- adjusted net earnings attributable to participating shareholders; and
- · other items, which include the after-tax impact of any item that in management's judgment would make the period-over-period comparison of results from operations less meaningful. Other items include the Corporation's share of items presented as Other items by a subsidiary or a jointly controlled corporation.

Management uses these financial measures in its presentation and analysis of the financial performance of Power Corporation, and believes that they provide additional meaningful information to readers in their analysis of the results of the Corporation. Adjusted net earnings, as defined by the Corporation, assist the reader in comparing the current period's results to those of previous periods as items that are not considered to be part of ongoing activities are excluded from this non-IFRS measure.

Adjusted net earnings attributable to participating shareholders and adjusted net earnings per share are non-IFRS financial measures that do not have a standard meaning and may not be comparable to similar measures used by other entities.

Abbreviations

Canada Life The Canada Life Assurance Company China AMC China Asset Management Co., Ltd Eagle Creek Renewable Energy, LLC **Eagle Creek**

GBL Great-West Financial or

Great-West Life & Annuity

Great-West Life

IFRS

IGM or **IGM** Financial

Investors Group Irish Life

Lifeco **London Life**

La Presse

Lion Lumenpulse

Mackenzie or Mackenzie

Investments

Groupe Bruxelles Lambert

Great-West Life & Annuity Insurance Company

The Great-West Life Assurance Company International Financial Reporting Standards

IGM Financial Inc. Investors Group Inc. Irish Life Group Limited Great-West Lifeco Inc.

London Life Insurance Company

La Presse Itée The Lion Electric Co. Lumenpulse Group Inc.

Mackenzie Financial Corporation

Pargesa **Parjointco** Portag3

Potentia or Potentia Renewables

PCC

Power Energy Power Financial Putnam

Sagard Investment Funds

Sagard Holdings

Square Victoria Communications **Group or SVCG**

Wealthsimple

Pargesa Holding SA Parjointco N.V.

Portag3 Ventures Limited Partnership

Potentia Renewables Inc. Power Corporation of Canada Power Energy Corporation Power Financial Corporation

Sagard Europe, Sagard Holdings and

Sagard China

Sagard Holdings ULC

Putnam Investments. LLC

Square Victoria Communications

Group Inc.

Wealthsimple Financial Corp.



Group overview



Anchored by its core investment in Power Financial, its value creation strategy is designed to capitalize on its long term relationships. Controlled since 1968 by the Desmarais family

MARKET DIVIDEND INVESTMENT PLATFORM **CAPITALIZATION** YIELD VALUE⁽¹⁾ **\$12.3**B **5.2**%

\$3.7B

65.5%

27.8%(2)

100%(3)

100%



\$22.0B

MARKET CAPITALIZATION













Leveraging expertise in asset management and distribution while participating in the fast growing China market through our investment in China AMC

Sagard Investment Funds

Achieving superior investment returns with the Sagard investment platforms operating in three principle geographies





SAGARD CHINA

Power Energy Corporation

Benefiting from stable and growing cash flows generated by renewable energy investments









- (1) Includes Sagard Europe, Sagard Holdings, and Sagard China at fair value, China AMC and Power Energy Corporation at book value, and third party investment funds and other.
- Including IGM's 13.9% ownership
- Interests in Sagard Europe funds II and III are respectively 22.0%, and 37.3%
- Ontario Power Generation announced on August 8th 2018 an agreement to acquire Eagle Creek, closing subject to standard U.S. regulatory approvals



Key principles to achieve long-term value creation

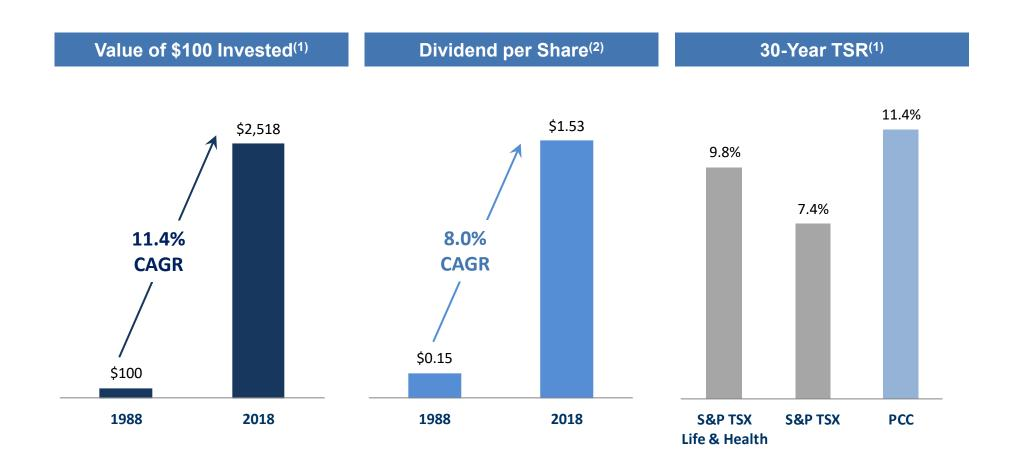
Key Principles

- Long-term perspective
- Leading franchises with attractive growth profiles
- Strong governance oversight
- Prudent approach to risk management

To Achieve

- Sound long-term investment diversification
- Sustainable long-term value creation for our shareholders

Value creation over the long term



Note: Metrics as at June 30; 30-year TSR as at June 30, 2018



⁽¹⁾ Assumes dividend reinvested, pre-tax

⁽²⁾ Annualized

Long-term relationships – a cornerstone of Power's value creation

Power has been building investment platforms that leverage our unique long term relationships and partnerships

Strong local partners cultivated over decades of collaboration







- PCC and CITIC made their first investment together in 1986. The relationship was established by Paul Desmarais Sr. and subsequently developed by André Desmarais
- Multiple investments have been made together, the most recent being the 27.8% interest in China AMC







- A partnership originally formed in 1981, and formalized in 1990, which has focused on investment opportunities in European based companies
- Through GBL, meaningful positions are established which provide opportunities to influence value creation through representation on the boards of the companies in the portfolio





SAGARD CHINA

 Sagard investment funds leverage the partnerships and relationships cultivated by PCC and PFC in their respective geographies



Long-term relationships – a cornerstone of Power's value creation

In the new economy, the principles of collaboration and building trusted relationships are being applied at initiatives in sustainable and renewable energy and Fintech

Renewable Energy

Renewable energy initiatives have been guided by our own experience throughout the globe augmented by the recruitment of recognized leaders in the field

Power Energy











Fintech

Our teams are working with our operating companies to build out an "ecosystem" of experienced and best-in-class talent

 $PORTAG\Xi$

Wealthsimple

III PERSONAL CAPITAL



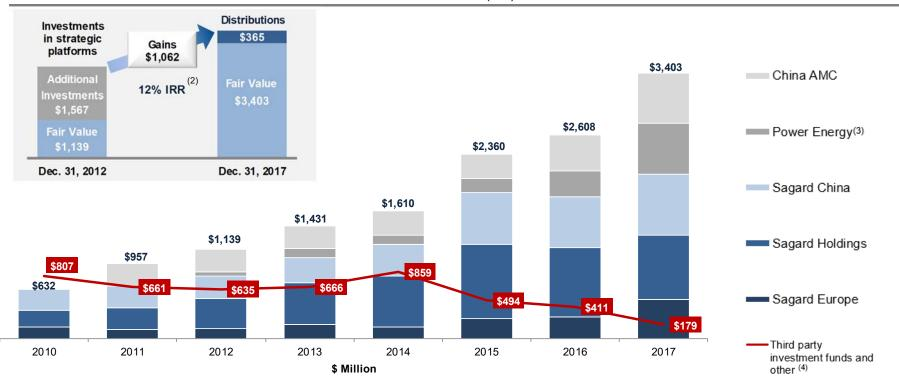
PCC investment platforms' contributions to value creation

PCC has shifted from third party investing to building its own strategic investment platforms

- FMV of all investments platforms has grown from \$1.4B at Dec. 31, 2010 to \$3.6B at Dec. 31, 2017 representing 20% of the PCC's total NAV
- Third party investments funds and other have decreased from \$807M to \$179M for the same period

Evolution of Investment Platforms(1)

Dec. 31, 2017 (\$M)



- (1) Strategic platforms include: Sagard Europe, Sagard Holdings, Sagard China, Power Energy and China AMC
- (2) Internal rate of return ("IRR") is on a pre-tax basis, and in Canadian dollars.
- (3) Power Energy reflects book value
- (4) Includes investment in CITIC which was sold in April 2015



China AMC, a leading asset manager in China

Market position

- Formed in 1998, CAMC is an industry pioneer with a diversified product shelf as well as a strong investment management and distribution capabilities
 - #1 brand
 - #1 in exchange traded funds
 - #1 in combined long-term mutual funds and institutional AUM
 - Over 50 million customers
- PCC initially acquired a 10% position in 2011, and in 2017 an additional 3.9% concurrent with IGM's acquisition of a 13.9% stake. In aggregate, the PCC group holds a 27.8% position

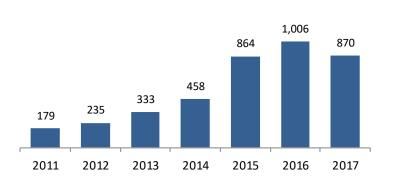
Strong growth profile

- China's asset management industry has seen net new flows in excess of 30% per annum in recent years⁽¹⁾
- China will account for nearly half of the global industry's net new flows to become the second largest asset management market in the world by 2019. By 2030, China is expected to reach over USD \$17T in addressable AUM compared to 3.2T in 2017⁽¹⁾
- Potential to leverage the group's extensive knowledge in wealth management and distribution will lead to further cooperation with China AMC
- In June 2016, CAMC successfully launched a risk parity fund advised by PanAgora, the first of its kind in China

(A) ChinaAMC

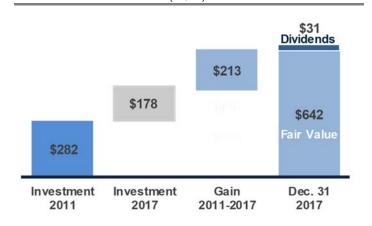
Assets under Management (2)

(RMB¥ billion as at Dec. 31)



Dividends and Fair Value

(C\$M)



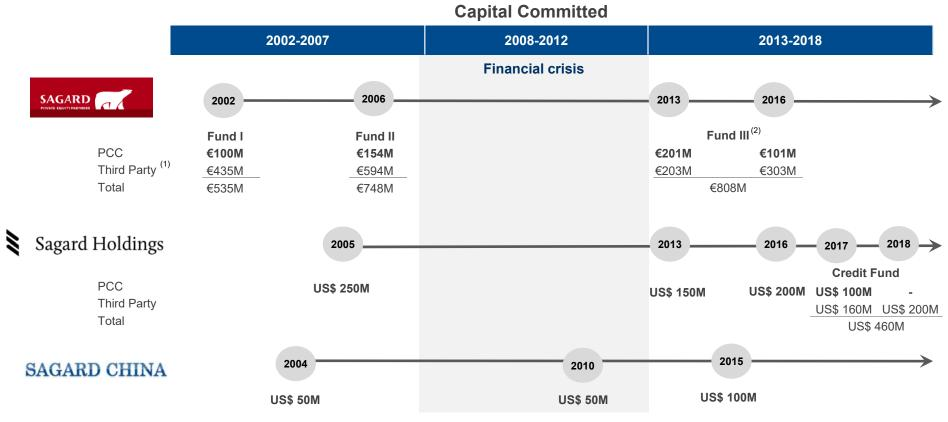
⁽¹⁾ Casey Quirk Deloitte, 2017

⁽²⁾ Excludes subsidiary assets under management

Building Sagard investment platforms

PCC has been actively building Sagard platforms, investing more than \$1.5B over 15 years

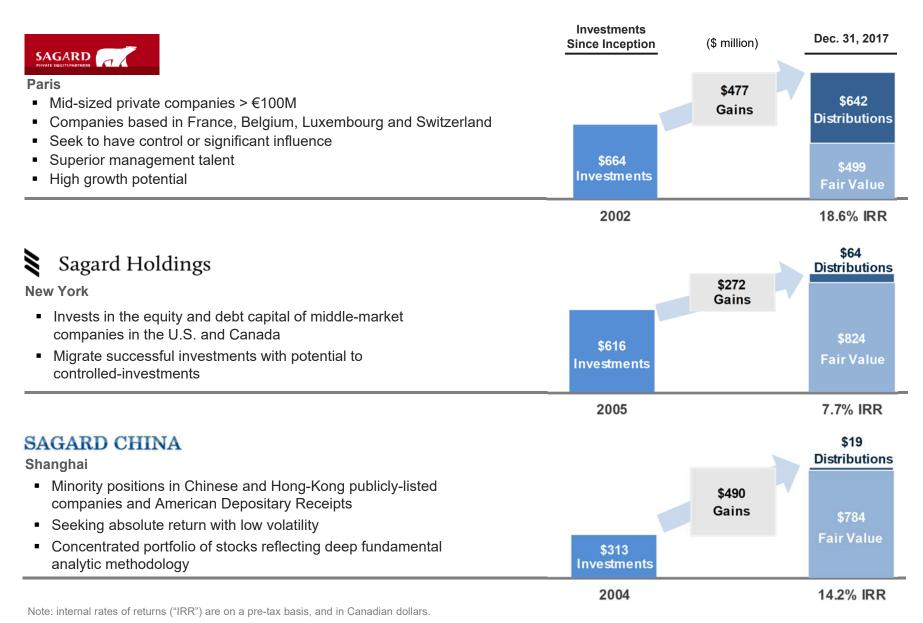
- PCC has received \$725M of distributions since inception and the total fair value of PCC's investment in the three platforms was \$2.1B at Dec. 31, 2017
- Sagard platforms are managed locally with experienced investment professionals having in-depth knowledge of the public and private markets.
- They benefit from the Group's ecosystem of investors, investment managers, and experts







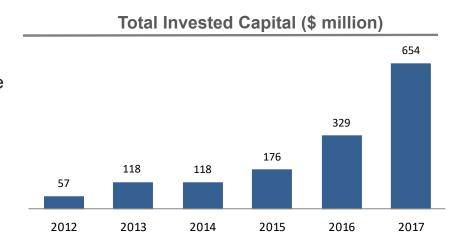
Sagard funds have generated substantial returns totaling \$1.2B in gains






Power Energy

- Power Energy invests in the sustainable and renewable energy sector with the goal of building and owning, over the long-term, companies that can generate growing and stable cash flows
- Power Energy invests in companies that can benefit from the global energy transformation, recent acquisitions include:
 - Lumenpulse efficient lighting, and
 - Lion electrification of transportation
- Power Energy has invested \$654M to date, and is seeking an annual return of 12%





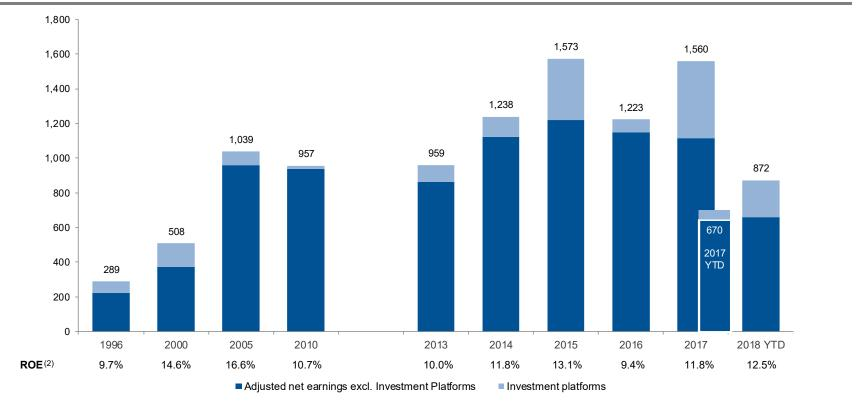
(1) Ontario Power Generation announced on August 8th 2018 an agreement to acquire Eagle Creek, closing subject to standard U.S. regulatory approvals



Prudent investment approach has resulted in resilient earnings

- 11% average annual growth in adjusted net earnings since end of financial crisis
- ROE ranging from 9-13% for the same period, achieved through a changing economic and business environment
- Net earnings contribution from investment platforms has significantly grown in recent years representing an average of 16% from 2013 to 2017

PCC Adjusted Net Earnings⁽¹⁾ (C\$M)



- (1) Adjusted net earnings attributable to participating shareholders is a non-IFRS financial measure
- (2) Based on adjusted net earnings attributable to participating shareholders

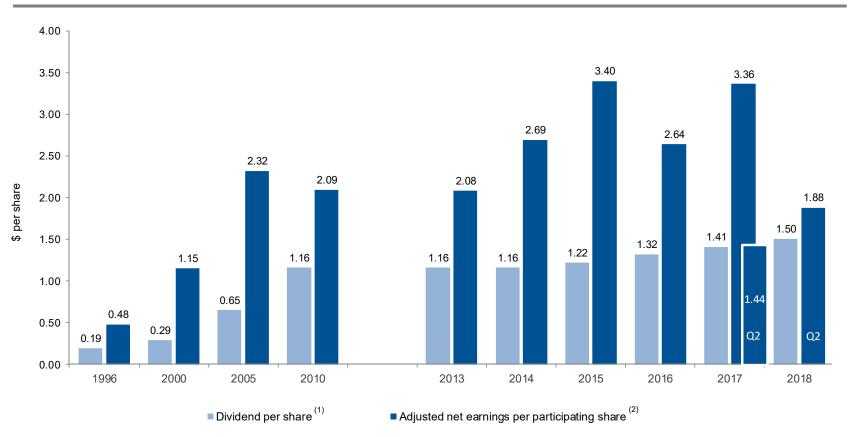


Historical dividends and earnings per share

Dividends have grown by an annualized 5.3% during the period 2013 to 2018

 PCC investments are expected to be growing contributors to earnings and dividend capacity as they develop

Earnings and Dividend per Share



- (1) Dividends based on both paid and declared basis. 2018 dividend assumes dividend paid in the fourth quarter will be unchanged
- (2) Non-IFRS financial measure



Appendix



For further information on the companies in the Group:





www.powerfinancial.com

www.chinaamc.com.hk/en/index





SAGARD CHINA

www.sagard.com/en

www.sagardholdings.com

ppcl.com.cn









www.potentiasolar.com

www.eaglecreek.com

www.lumenpulse.com

www.thelionelectric.com

50 years of growth and cycles

Early Days

1968

- Paul G. Desmarais acquired control of PCC and became Chairman and CEO.
- Initial focus is to consolidate control over a small number of companies and concentrate on improving their performance and cash flow.

1968-81

- Core investments constituting the foundation of the Power Group:
 - Investors Group (1970)
 - Great-West Life Assurance (1970)⁽¹⁾
 - Pargesa (1981)

1984

Creation of Power Financial Corporation ("PFC") to hold PCC financial services investments –
Investors Group, Great-West Life, Montreal Trust and Pargesa (originally its holdings were focused on
financial services).

Consolidation

1986

- IPO Investors Group
- Share offering Great-West Lifeco

1989

- Sale of Consolidated Bathurst
- Sale of Montreal Trust.

1990

Agreement with the Frere Group of Belgium to acquire majority interest in Pargesa and exercise co-control.

(1) Great-West Life was majority owned by Investors Group at the time of Power Corporation's acquisition of Investors Group



50 years of growth and cycles

Insurance Demutualization

1996

Paul Desmarais Jr. and André Desmarais appointed CO-CEOs of PCC.

1997

Great-West acquires London Life

2001

Investors Group acquires Mackenzie Financial

2002-2005

■ Launch of the Sagard funds (Europe – 2002, China – 2004, Holdings (US) – 2005)

2003

Great-West Lifeco acquires Canada Life

2007

Great-West Lifeco acquires Putnam

Post-Crisis: Changing Regulatory and Technological Environment

2011-2016

Acquisition of a 10% stake in China Asset Management Co. in 2011 and an additional 3.9% in 2016

2012

Launch of Power Energy

2013

Great-West Lifeco acquires Irish Life

2016

Launch of the Fintech initiative with the creation of Portag3

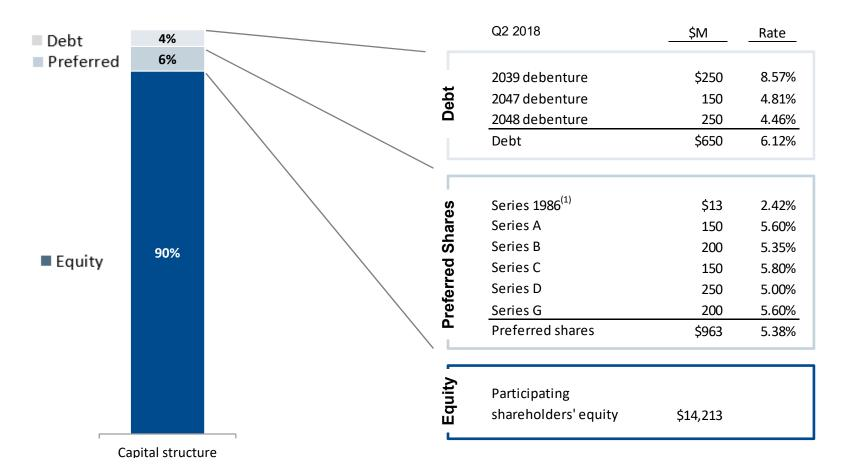
2018

La Presse transformed to a non-profit organization

Conservative capital structure

Power Corporation's prudent approach to managing leverage has contributed to strong and stable credit ratings, throughout economic cycles

 Power Corporation ("A"), Power Financial ("A+"), and Great-West Lifeco ("A+") have had stable S&P credit ratings since the acquisition of Canada Life in 2003



Note: capital structure pro forma for the refinancing of the 2019 debentures. (1) Floating rate associated with July 15, 2018 payment date.



Net earnings and adjusted net earnings

(C\$M)	1996	2000	2005	2010	2013	2014	2015	2016	2017
Net earnings	289	646	1,021	727	977	1,275	1,786	1,082	1,286
Other items:									
Great-West Lifeco	-	-	29	96	(102)	-	-	20	223
IGM Financial	-	-	-	9	4	29	10	(14)	51
Pargesa	(22)	(41)	(7)	-	(25)	(49)	(61)	135	-
Other subsidiaries and Corporate	(42)	(97)	(4)	125	105	(17)	(162)	-	-
Adjusted net earnings	225	508	1,039	957	959	1,238	1,573	1,223	1,560

⁽¹⁾ Refer to Power Corporation 2017 annual report Management's Discussion and Analysis for a description of other items: Great-West Lifeco page 29, IGM Financial page 31, and Pargesa page 33.

