Overview

HPE Apollo 4500 System

With the HPE Apollo 4500 Systems, HPE challenges the notion that one-size-fits all for Big Data infrastructure by creating purpose-built systems that specifically address storage and analytics workloads. For object storage, the ultra-dense Apollo 4510 includes 1 server and up to 68 Large Form Factor (LFF) drives in a 4U chassis for a maximum of 544 TB per system. For clustered storage environments, the Apollo 4520 offers two servers with built-in failover capability. For Hadoop® and other Big Data solutions, the Apollo 4530 uniquely offers 3 servers per chassis, ideal for housing 3 copies of data in a single system.




HPE Apollo 4510 Model Front View:

- 1. SFF 2.5" hard drives on node
- 2. Quick Reference Code
- 3. HDD backplane Health LED
- 4. Logical array status
- 5. UID LED
- 6. Eject node button
- 7. Backup LED
- 8. SUV Connector VGA and USB
- 9. Server Tray Health LED
- 10. UID LED
- 11. Power Indicator LED




Overview



HPE Apollo 4510 Model Rear View:

- 1. Rear cage kit (blank) Supports up to 8 LFF HDD/SSD
- 2. PCle Slot 1
- 3. PCle Slot 2
- 4. PCle Slot 3
- 5. PCle Slot 4
- 6. FlexibleLOM
- 7. 2 X 1Gb Ethernet ports
- 8. Power Supply 4 (blank)
- 9. Power Supply 3 (blank)
- 10. Power Supply 2 (blank)
- 11. Power Supply 1
- 12. Reserved
- 13. Module Removal Pin (non-hot-pluggable)
- 14. Dedicated iLO4 Port
- 15. HPE-APM 2.0 Interface Port (Rack management interface)
- 16. Chassis management controlled health indicator
- 17. Chassis management controller UID indicator


Overview



HPE Apollo 4520 Model Front View

- 1. SFF 2.5" hard drives on node (2)
- 2. Server Node 2
- 3. Quick Reference Code
- 4. HDD backplane Health LED
- 5. Logical array status
- 6. UID LED
- 7. LFF hard drives connected to Server Node 1
- 8. Eject node button
- 9. Backup LED
- 10. SUV Connector VGA and USB
- 11. Server Tray Health LED
- 12. UID LED
- 13. Power Indicator LED

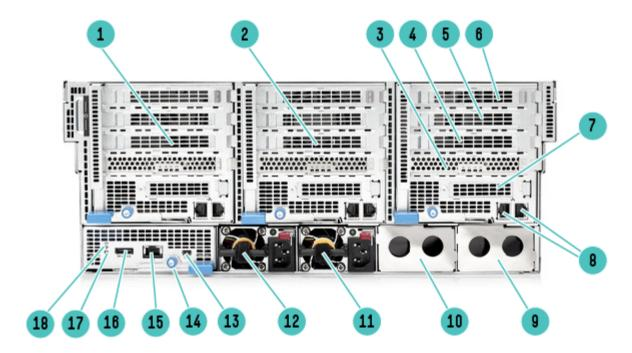
Overview



HPE Apollo 4530 Model Front View:

- 1. SFF 2.5" hard drives on node (2)
- 2. Server Node 2
- 3. Server Node 3
- 4. Quick Reference Code
- 5. HDD backplane Health LED
- 6. Logical array status
- 7. UID LED
- 8. LFF hard drives connected to Server Node 2
- 9. Eject node button
- 10. NIC Status
- 11. SUV Connector VGA and USB
- 12. Backup LED
- 13. Server Tray Health LED
- 14. Power Indicator LED

Overview



HPE Apollo 4530 Model Rear View:

- 1. I/O Module Server Node 3
- 2. I/O Module Server Node 2
- 3. PCle Slot 1 in Server Node 1
- 4. PCle Slot 2 in Server Node 1
- 5. PCle Slot 3 in Server Node 1
- 6. PCle Slot 4 in Server Node 1
- 7. FlexibleLOM in Server Node 1
- 8. 2 X 1Gb Ethernet ports
- 9. Power Supply 4 (blank)
- 10. Power Supply 3 (blank)
- 11. Power Supply 2
- 12. Power Supply 1
- 13. Reserved
- 14. Module Removal Pin
- 15. Dedicated iLO4 Port
- 16. HPE-APM 2.0 Interface Port (Rack management interface)
- 17. Chassis management controlled health indicator
- 18. Chassis management controller UID indicator

Overview



HPE Apollo 4510 System



Overview

HPE Apollo 4520 System

NOTE: Each server tray contains two expander modules for shared storage



HPE Apollo 4530 System

What's New

- Intel® Xeon® Processor E5-2600 v4 Series
- HPE DDR4-2400MHz Low Voltage Memory Kit
- 4U Form Factor
- Up to 4 PCle Gen 3.0 Slots
- Up to 68 LFF drives in Apollo 4510 System
- M.2 support
- Smart Array and HBA support for boot SFF drives
- 16 DIMMs DDR4 memory
- Gen9 Power supplies (800W and 1400W)
- Support for DC power supply
- 12G SAS

Standard Features

NOTE: For the Standard Features shipped in the Factory Integrated Models, please see the "Configuration Information - Factory Integrated Models" section

E5-2600 v4 Series

Twenty-Two Core Processors

Intel® Xeon E5 2699v4 (2.2GHz/22core/55MB/145W) Processor

Twenty Core Processors

Intel® Xeon E5 2698v4 (2.2GHz/20core/50MB/135W) Processor

Eighteen Core Processors

Intel® Xeon E5 2697v4 (2.3GHz/18core/45MB/145W) Processor Intel® Xeon E5 2695v4 (2.1GHz/18core/45MB/120W) Processor

Sixteen Core Processors

Intel® Xeon E5 2697Av4 (2.6GHz/16core/40MB/145W) Processor Intel® Xeon E5 2683v4 (2.1GHz/16core/40MB/120W) Processor

Fourteen Core Processors

Intel® Xeon E5 2690v4 (2.6GHz/14core/35MB/135W) Processor Intel® Xeon E5 2680v4 (2.4GHz/14core/35MB/120W) Processor Intel® Xeon E5 2660v4 (2.0GHz/14core/35MB/105W) Processor Intel® Xeon E5 2650Lv4 (1.7GHz/14core/35MB/65W) Processor

Twelve Core Processors

Intel® Xeon E5 2650v4 (2.2GHz/12-core/30MB/105W) Processor

Ten Core Processors

Intel® Xeon E5 2640v4 (2.4GHz/10-core/25MB/90W) Processor Intel® Xeon E5 2630Lv4 (1.8GHz/10-core/25MB/55W) Processor Intel® Xeon E5 2630v4 (2.2GHz/10-core/25MB/85W) Processor

Eight Core Processors

Intel® Xeon E5 2620v4 (2.1GHz/8-core/20MB/85W) Processor

Six Core Processors

Intel® Xeon E5 2603v4 (1.7GHz/6-core/15MB/85W) Processor

E5-2600 v3 Series

Sixteen-Core Processors

Intel® Xeon® E5-2698v3 (2.3GHz/16core/40MB/135W) Processor

Fourteen-Core Processors

Intel® Xeon® E5-2695v3 (2.3GHz/14core/35MB/120W) Processor Intel® Xeon® E5-2683v3 (2GHz/14core/35MB/120W) Processor

Twelve-Core Processors

Intel® Xeon® E5-2690v3 (2.6GHz/12core/30MB/135W) Processor Intel® Xeon® E5-2680v3 (2.5GHz/12core/30MB/120W) Processor Intel® Xeon® E5-2670v3 (2.3GHz/12core/30MB/120W) Processor Intel® Xeon® E5-2650Lv3 (1.8GHz/12core/30MB/65W) Processor

Ten-Core Processors

Intel® Xeon® E5-2660v3 (2.6GHz/10core/25MB/105W) Processor Intel® Xeon® E5-2650v3 (2.3GHz/10core/25MB/105W) Processor

Standard Features

Eight-Core Processors

Intel® Xeon® E5-2640v3 (2.6GHz/8-core/20MB/90W) Processor Intel® Xeon® E5-2630v3 (2.4GHz/8-core/20MB/85W) Processor Intel® Xeon® E5-2630Lv3 (1.8GHz/8-core/20MB/55W) Processor

Six-Core Processors

Intel® Xeon® E5-2620v3 (2.4GHz/6-core/15MB/85W) Processor Intel® Xeon® E5-2603v3 (1.6GHz/6-core/15MB/85W) Processor

NOTE: DDR4 speed is the maximum memory speed of the processor. Actual memory speed may depend on the quantity and type of DIMMs installed (options for 2133 and 2400 MHz memory speed are available).

NOTE: Memory will run slower if a lower speed processor is used

NOTE: Up to 2 processors supported. Mixing different processor models is not supported. **NOTE:** For the Intel® C610 Series Chipset E5-2600v3 Series and E5-2600v4 Series, the letter preceding the model number indicates the Product Line (E3, E5, E7); 2600x v#, 2 = number of CPUs in a Node, 6 is socket/segment designation, 20 = number of CPUs in a Version number 20 = number of 20 = num

Cache Memory One of the following depending on model

E5-2600v4 Processors 50MB (1x50MB) Level3

NOTE: For Twenty-core processors.

45MB (1x45MB) Level3

NOTE: For Eighteen-core processors

40MB (1x40MB) Level3

NOTE: For Sixteen-core processors.

35MB (1x35MB) Level3

NOTE: For Fourteen-core processors.

30MB (1x30MB) Level3

NOTE: For Twelve-core processors.

25MB (1x25MB) Level3

NOTE: For Ten-core processors.

20MB (1x20MB) Level3

NOTE: For Ten-core processors.

E5-2600v3 Processors 40MB (1x40MB) Level3

NOTE: For Sixteen-core processors.

35MB (1x35MB) Level3

NOTE: For Fourteen-core processors.

30MB (1x30MB) Level3

NOTE: For Twelve-core processors.

25MB (1x25MB) Level3

NOTE: For Ten-core processors.

20MB (1x20MB) Level3

NOTE: For Eight-core processors.

15MB (1x15MB) Level3

NOTE: For Six-core processors.

Chipset

Intel® C610 Series Chipset

Intel® E5-2600 v3 Processor Family

Standard Features

Intel® E5-2600 v4 Processor Family

For more information regarding Intel® chipsets, please see the following URL:

http://www.intel.com/products/server/chipsets/.

Legacy Mode (FIO Only – P/N 758959-B22)

NOTE: UEFI is the default mode for CTO SKUs. Can change default to legacy via CTO.

On System Management HPE iLO (Firmware: HPE iLO 4)

On System Management HE ILO (Fillilware, HE ILO 4

Processor For more information, visit: http://www.hpe.com/go/ilo

Memory Protection Advanced ECC (multi-bit error protection)

Online Spare Lock Step Mode

Memory
Dedicated to each
server node

Type HPE SmartMemory

DDR4 Registered (RDIMM and LRDIMM)

DIMM Slots Available 16 DIMM Slots available

Maximum (RDIMM or 1024GB (16 x 64GB) Registered memory configurations

LRDIMMs) per server tray

NOTE: HPE SmartMemory is required to realize the memory performance improvements and enhanced functionality listed in this document for Gen9. For additional information, please see the Hewlett Packard Enterprise SmartMemory QuickSpecs at:

http://h18000.www1.hpe.com/products/QuickSpecs/14225_div/14225_div.html

NOTE: HPE certified SmartMemory must be used to guarantee full 2400 or 2133 MHz speeds.

NOTE: Depending on the memory configuration and processor model, the memory speed may run at 2400 MHz, 2133 MHz, 1866MHz, 1600MHz, or 1333MHz. Please see the Online Memory Configuration Tool at: http://h22195.www2.hp.com/DDR4memoryconfig/Home/Legal.

Network Controller

HPE Ethernet 1Gb 2-port 361i Adapter

Expansion Slots for Apollo 4510 and Apollo 4530

Dedicated to each server node	Expansion Slots #	Technology	Bus Width*	Connector Width	Form Factor	Notes
	0	PCIe 3.0	X8	X16	Low profile slot	CPU0; FlexibleLOM
	1	PCIe 3.0	X8	X16	Low profile slot	CPU0; SA/HBA
	2	PCIe 3.0	X8	X16	Low profile slot	CPU0; SA/HBA
	3	PCIe 3.0	X8	X16	Low profile slot	CPU1
	4	PCIe 3.0	X8	X16	Low profile slot	CPU1

NOTE: Indicates the number of physical electrical lanes running to the connector.

The expansion slot descriptions above apply to Apollo 4510 and Apollo 4530 models.

The Apollo 4520 System offers choice of "HPE Apollo 4500 x16 I/O Module Kit," which contains one x16 bus width slot and three x8 PCIe slots, or "HPE Apollo 4500 x8 FIO I/O Module," which contains expansion slots identical to above-listed chart.

HPE Server ROM

HPE ROM (Read Only Memory) is now digitally signed using the HPE Corporate Signing Service. This signature is verified before the flash process starts, reducing accidental programming and preventing malicious efforts to corrupt system ROM.

Standard Features

HPE ROM provides for essential initialization and validation of hardware components before control is passed to the customer-installed operating system. The ROM also provides the capability of booting from various fixed media (HDD, CD-ROM) and removable media (USB), to continue operation to the operating system.

HPE ROM performs very early configuration of the video controller, to allow monitoring of initialization progress via an attached monitor. If configuration or hardware errors are discovered during this early phase of hardware initialization, suitable messages are now displayed on the connected monitor. Additionally, these configuration or hardware errors are logged to the Integrated Management Log (IML) to assist in diagnosis.

The HPE ProLiant ROM is used to configure the following:

- Processor and chipset status registers
- System memory, memory map, and memory initialization
- System hardware configuration (Integrated PCI devices and optional PCIe cards).
- Customer-specific BIOS configuration (using the HPE ROM-Based Setup Utility (RBSU).

NOTE: For further information, please refer to the HPE RBSU (ROM based setup utility) user guide: http://www.hp.com/support/rbs

Storage Controllers

Software RAID

Dedicated to each server HPE Dynamic Smart Array B140i SATA RAID

node

NOTE: HPE Dynamic Smart Array B140i SATA RAID is located on the server node and controls the two small form factor (SFF/2.5") hard drives and M.2 drives in the server node itself.

HPE Smart Array P244br/1G FIO Controller

HPE H244br FIO Smart HBA

NOTE: The P244br and H244br may be used for hardware RAID/HBA of the 2 SFF drives per server node.

NOTE: If SAS drive is selected, P244br or H244br is required.

NOTE: P244br and H244br connect to the 2 SFF drives in the node and provide capability for up to 12G SAS or 6G SATA. If not installed, then the Intel 610 chipset SATA controls the drives. NOTE: If you do not wish to use RAID/HBA using software or hardware RAID, then the Intel Chipset controls the RAID. The Intel Chipset is the default controller for the SFF drives. For hardware RAID/HBA of bulk storage LFF drives, one of the following controlled is required:

SAS Controllers for Internal bulk drives HPE Smart Array P440/4G Controller HPE Smart Array P840/4G Controller

HPE H240 Smart HBA

HPE H241 Smart HBA

NOTE: The Apollo 4520 System uses HPE H240 Smart HBA for LFF SAS drives, and requires software to manage failover.

Storage Controllers Dedicated to Bulk LFF drives

SAS Controllers for External bulk drives

HPE Smart Array P441/4G Controller HPE Smart Array P841/4G Controller

NOTE: SA/HBA that end in 1 refer to external controllers for storage outside of the system. 0

refers to internal storage

NOTE: SAS controllers for internal bulk drives reside in I/O module(s) in each system.

NOTE: The Apollo 4510 contains one I/O module; Apollo 4520 has two I/O modules, and Apollo

4530 has three I/O modules

Internal Bulk Storage Controller Options by The following table shows supported controller choices for each model, per I/O module.

1xH240	2xH240	1xP440	2xP440	1xP840

Standard Features

Model

Apollo 4510	Х	Х	Х	Х	Х
Apollo 4520	X	X			
Apollo 4530	Х		Х		

Internal Storage Devices USB Drive

USB Drive Via USB port, external support only

Hard Drives None ship standard

Drive Bays 2 SFF drive bays total in each HPE ProLiant XL450 Server

68 LFF drive bays total in chassis for Apollo 4510

46 LFF drive bays total in chassis for Apollo 4520 (23 drives per server) **NOTE:** The Apollo 4520 contains 2 expanders per server tray. These

allow for shared storage across the two servers

45 LFF drive bays total in chassis for Apollo 4530 (15 drives per server)

Maximum Internal Storage

Apollo 4510: 1x68 Model - 68 LFF Drives per node

NOTE: To achieve 68 LFF drives, the optional 8 drive rear cage must be purchased

NOTE: The default bulk drive support is 60 LFF drives.

Hot Plug LFF SAS 544 TB 68 x 8TB Hot Plug LFF SATA 544 TB 68 x 8TB Hot Plug LFF SAS SSD 108.8 TB 68 x 1.6TB Hot Plug LFF SATA SSD 65.3 TB 68 x 960 GB Hot Plug SFF SATA SSD 3.84TB 2 x 1.92TB Hot Plug SFF SAS SSD 3.2 TB 2 x 1.6TB Hot Plug SFF SATA 2 TB 2 x 1TB M.2 2280 SSD 680 GB 2 x 340GB

NOTE: The node consists of two SFF (2.5") hard drive bays on the front of the server

NOTE: M.2s were not previously available with the SL4500, but are available for the Apollo 4500 Gen9 Systems

NOTE: The main storage section in the chassis has 60 LFF (3.5") hard drive bays, with an optional rear drive cage (only available on the Apollo 4510) which fits 8 additional LFF drives and they can be populated with any combination of SAS, SATA, or SATA SSD drives to achieve desired performance.

Apollo 4520: 23 LFF Drives per node, 2 nodes total for a total of 46 LFF Drives per chassis

 Hot Plug LFF SAS
 368TB
 46 x 8TB

 Hot Plug LFF SAS SSD
 73.6TB
 46 x 1.6TB

 Hot Plug SFF SAS SSD
 6.4 TB
 4 x 1.6TB

 M.2 2280 SSD
 1.02 TB
 4 x 340GB

NOTE: Each node contains two SFF (2.5") hard drive bays on the front of the node.

NOTE: M.2s were not previously available with the SL4500, but are available for the Apollo 4500 Gen9 Systems

NOTE: The main storage section in the chassis has 46 LFF (3.5") hard drive bays, 23 bays per node, and they can be populated with any combination of SAS HDD or SSD drives to achieve desired performance.

Standard Features

NOTE: There are also 2 SAS expanders per server tray which allow for server failover

Interfaces

Network RJ-45 Two 1GbE NIC ports

Dedicated to each server node

NOTE: Customers can elect to use a FlexibleLOM, which enables

customers to increase I/O capacity

Management Network

Port

NOTE: Management port is shared (located on management module)

Health LED 1 front
Power 1 front

UID for node 1 front per node and 1 rear on management module

1GbE Dedicated

UID for storage 1 per display board

SUV Serial + USB + video (all in one)

NOTE: HPE 36pin SUV Dongle Cord Kit P/N is 676277-B21

Industry Standard Compliance ACPI 5.0 Compliant
PCle 3.0 Compliant

WOL Support

Microsoft® Logo certifications

PXE Support

USB 1.1 and 2.0 Compliant

SMBIOS 3.0.0

Server Power Cords

6' Highline (IEC-IEC) power cord ships standard

NOTE: HPE Apollo servers are primarily connected to PDU's in data center racks so they ship standard with only a PDU power cord (416151-B21). If a user wishes to power an Apollo system using a 120V receptacle (NEMA-15), the NEMA power cord must be ordered separately. **NOTE:** If customers require a local power cord, they can check the power cord matrix for the appropriate cord. Please see the following power cord matrix:

ProLiant Power Cables.

Power Specifications

To review typical system power ratings use the HPE Power Advisor which is available via the online tool located at URL: http://www.hp.com/go/hppoweradvisor.

NOTE: Power Specification and Technical Content for supported power supplies can be found at:

http://h18000.www1.hpe.com/products/QuickSpecs/14209 div/14209 div.html

Common Slot Power Supply

The HPE Common Slot (CS) power supplies allow for commonality of power supplies across a wide range of ProLiant and Integrity servers, as well as HPE Storage solutions, and are designed to provide the highest power supply efficiency without degrading system performance. HPE CS power supplies are tested by the Electric Power Research Institute (EPRI) and certified through the ECOS 80 Plus power supply program. HPE CS power supply options provide efficiency ratings of up to 94% and are available in two power output options - 800W, and 1400W - allowing the user to "right-size" a power supply for their specific server configuration. All HPE Common Slot power sources are UL, CE Mark Compliant, hot-plug and support redundant configurations. It is highly recommended that you use the HPE Power Advisor in defining the "Right-Size" power supply for your needs. HPE Power Advisor can be accessed at: http://www.hp.com/go/hppoweradvisor.

NOTE: Mixing of power supplies in the same server is not supported. All power supplies must be

Standard Features

of the same output and efficiency rating. If non-matched power supplies are inserted you will get errors and operation will fail.

NOTE: The 80 PLUS program is a unique forum that unites electric utilities, the computer industry, and consumers in an effort to bring energy efficient technology solutions to the marketplace. 80 Plus independently tests power supply efficiency and publicly posts the results

on http://www.80Plus.org.

NOTE: Redundant Power: Optional redundant power supplies can be purchased through power supply option kits (see Power Supplies for part numbers).

System Fans

System ships standard with 5 hot-plug fan modules.

Operating Systems and Virtualization Software Support for ProLiant Servers

Operating Systems and <u>Microsoft Windows Server</u>

Canonical Ubuntu

Red Hat Enterprise Linux (RHEL)

SUSE Linux Enterprise Server (SLES)

VMware

NOTE:The Apollo 4520 supports Microsoft Windows Server, Red Hat Enterprise Linux, and SUSE Linux Enterprise Server

NOTE: Only 64-bit versions of these operating systems are supported.

NOTE: For more information on Hewlett Packard Enterprise's Certified and Supported ProLiant Servers for OS and Virtualization Software and latest listing of software drivers available for your server including how to purchase from Hewlett Packard Enterprise, please visit our OS Support

Site at: http://www.hp.com/go/ossupport and our driver download page

Graphics (per node)

Integrated Matrox G200 video standard

- 1280 x 1024 (32 bpp)
- 1920 x 1200 (16 bpp)

Form Factor

4U form factor

On System Management HPE iLO Management

HPE ILO Management Engine HPE iLO Management Engine is a comprehensive set of embedded management features supporting the complete lifecycle of the server, from initial deployment, through ongoing management, to service alerting and remote support. HPE iLO Management Engine comes standard on all HPE ProLiant Gen9 servers. The HPE iLO Management Engine portfolio includes:

 HPE iLO Mobile App: Enables the ability to access, deploy, and manage your server anytime from anywhere from select smartphones and mobile devices. For additional information please visit:

http://www.hpe.com/info/ilo/mobileapp

- HPE iLO: The HPE iLO (Integrated Lights-Out) management processor is the core foundation for the HPE iLO Management Engine
- HPE Agentless Management: Provides built in server health monitoring and alerting capability without OS agents, that starts working the moment a power cord and an Ethernet cable are connected.
- HPE Active Health System: Always on, continuous monitoring for increased stability and shorter downtimes; 100% configuration history; Health and service alerts and easy export and upload to Service and

Standard Features

Support.

- HPE Intelligent Provisioning: Lets customers provision and configure a single server without any separate media. No more SmartStart CDs or Smart Update Firmware DVD are needed.
 - To start Intelligent Provisioning:
 - Press the F10 key during the ProLiant Gen9 server boot process (also known as power on self-test or POST).
 - Press the F10 key during the ProLiant Gen9 server boot process (also known as power on self-test or POST).
 - Please go to the Intelligent Provisioning website at
 http://www.hp.com/go/intelligentprovisioning for additional information and to view usage videos.
 - Use the Service Pack for ProLiant (SPP) at
 http://www.hp.com/go/spp to get firmware and software updates.

NOTE: For more information, visit: http://www.hp.com/go/ilo or HPE iLO Management Engine technologies whitepaper

HPE Insight Management

HPE Service Pack for ProLiant HPE Service Pack for ProLiant (SPP) and HPE Smart Update Manager (HPE SUM) provide a comprehensive approach to firmware and system software maintenance. Together they provide better operating stability and ensure maximum uptime. The SPP will be updated at a predictable cadence, typically coinciding with new Hewlett Packard Enterprise server hardware launches. By enabling firmware to be updated online and integrating firmware and system software updates in one operation, HPE SUM and the SPP offer faster updates of individual servers and dramatically faster updates of entire BladeSystem enclosures. Further improving system uptime and stability is the fact that Hewlett Packard Enterprise provides 12 months of support for each Service Pack for ProLiant release.

The user experience around HPE SUM and the SPP has been improved in several ways, starting with the web download. A single web page provides access to a single download containing both the latest version of HPE SUM and the latest SPP. Optional smaller subsets with only specific types of servers or specific operating systems are offered to save on download time. The HPE SUM application provides a straightforward, intuitive user interface that guides the user through the steps of discovery, analyses and update, providing comprehensive information on available updates, criticality and interdependencies. This information is also available in reports. By providing the option of multiple local or shared repositories which can be easily updated from hpe.com, HPE SUM provides the tools to optimize stability and consistency throughout the company. While HPE SUM and the SPP recommend the combinations of firmware and system software that Hewlett Packard Enterprise has found to be the best practice, the application gives customers the flexibility to set their own specific baseline.

The Service Pack for ProLiant has been rigorously tested with specific attention for interaction between firmware, drivers and agents both within the server as well as in interaction with the BladeSystem enclosure components (Onboard Administrator and Virtual Connect). This testing ensures the highest quality as well as providing the input for HPE SUM to

Standard Features

deploy updates taking into account all interdepencies, when determining the correct updates and order of update deployment.

NOTE: The Service Pack for ProLiant (which includes HPE SUM) can be downloaded from http://www.hp.com/go/spp/download. More information can be found:

http://www.hpe.com/servers/smartupdatemanager

Security

Power-on password

QuickLock, Network Server Mode

Serial interface control

Administrator's password

iLO 4 (Integrated Lights-Out 4) has 12 customizable user accounts and SSL encryption

iLO 4 can be disabled via a Global Setting

iLO Advanced supports directory services integration

Warranty

This product is covered by a global limited warranty and supported by Hewlett Packard Enterprise Services and a worldwide network of Hewlett Packard Enterprise Authorized Channel Partners resellers. Hardware diagnostic support and repair is available for three years from date of purchase. Support for software and initial setup is available for 90 days from date of purchase. Enhancements to warranty services are available through HPE Care Pack services or customized service agreements. Hard drives have either a one year or three year warranty; refer to the specific hard drive QuickSpecs for details.

NOTE: Server Warranty includes 1-Year Parts, 1-Year Labor, 1-Year Onsite support with next business day response. Warranty repairs may be accomplished through the use of Customer Self Repair (CSR) parts. These parts fall into two categories: 1) Mandatory CSR parts are designed for easy replacement. A travel and labor charge will result when customers decline to replace a Mandatory CSR part; 2) Optional CSR parts are also designed for easy replacement but may involve added complexity. Customers may choose to have Hewlett Packard Enterprise replace Optional CSR parts at no charge. Additional information regarding worldwide limited warranty and technical support is available at:

http://h18004.www1.hp.com/products/servers/platforms/warranty/index.html

NOTE: In Asia Pacific, Japan and China, Server Warranty includes 3 years Parts, 3 year Labor, 3-year Onsite support with next business day response

Optional Features

HPE Insight management

HPE Insight Control

HPE Insight Control, a product option, delivers essential infrastructure management that can help save time and money by making it easy to deploy, migrate, monitor, remote control, and optimize your IT infrastructure through a single, simple management console. HPE Insight Control includes one year of 24 x 7 HPE Software Technical Support and Update Service ensuring rapid access to Hewlett Packard Enterprise support staff and proactive delivery of software updates. For more information about this service, see:

http://www.hp.com/go/insightupdates

HPE iLO Advanced

HPE Integrated Lights-Out Advanced License a product option, providing smart remote server management without compromise. iLO Advanced unlocks the full set of remote administration functionality for all HPE ProLiant servers by activating the full Virtual Keyboard Video and Mouse remote console, multi-user collaboration, console record and replay, GUI-based and scripted virtual media and virtual folders, and enhanced security and power management functionality. For more information, see:

iLO Advanced

HPE Matrix Operating Environment

The HPE Matrix Operating Environment (Matrix OE) for ProLiant and Integrity servers is an integrated command center that helps you instantly adjust to dynamic business demands. This advanced infrastructure management software lets you reduce the cost of common data center tasks by up to 40 percent while keeping pace with your changing business. The HPE Matrix OE includes the automated provisioning, optimization, and recovery management capabilities for HPE CloudSystem Matrix, the ideal platform for private cloud and Infrastructure as a Service (laaS).

NOTE: For more information, visit **HPE CloudSystem Matrix**

High Performance Clusters

HPE HPC Interconnects

High Performance Computing (HPC) interconnect technologies are available for this server. These high-speed InfiniBand and 10 Gigabit interconnects are fully supported by Hewlett Packard Enterprise.

HPE Insight Cluster Management Utility **HPE Insight Cluster Management Utility (CMU)** is a Hewlett Packard Enterprise-licended and Hewlett Packard Enterprise-supported suite of tools that are used for lifecycle management of hyperscale clusters of Linux ProLiant systems. CMU includes software for the centralized provisioning, management and monitoring of nodes. CMU makes the administration of clusters user friendly, efficient, and effective.

HPE HPC Linux Value Pack

HPE HPC Linux Value Pack (Value Pack) is a Hewlett Packard Enterprise-licended and Hewlett Packard Enterprise-supported option to Hewlett Packard Enterprise insight CMU, for the development and deployment of applications on HPC Cluster Platforms. Value Pack includes the Platform LSF workload scheduler and Platform Application Center, as well as the HPE-MPI parallelization library.

HPE Insight Online

HPE Insight Online is a new addition to the HPE Support Center for one stop, secure access to product and HPE support information personalized to your IT environment. Insight Online can automatically display devices remotely monitored by HPE Insight Remote Support. With Insight

Optional Features

Online's easy navigation you can efficiently track your IT support contracts and device status from anywhere and at anytime.

Factory Express Storage

HPE Factory Express offers configuration, customization, integration and deployment services for **Portfolio for Servers and** Hewlett Packard Enterprise servers and storage products. Customers can choose how their factory solutions are built, tested, integrated, shipped and deployed.

> Factory Express offers service packages for simple configuration, racking, installation, complex configuration and design services as well as individual factory services, such as image loading, asset tagging, and custom packaging. Hewlett Packard Enterprise products supported through Factory Express include a wide array of servers and storage: HPE Integrity, HPE ProLiant, HPE ProLiant Server Blades, HPE BladeSystem, HPE 9000 servers as well as the MSAxxxx, VA7xxx, EVA, XP, rackable tape libraries and configurable network switches.

For more information on Factory Express services for your specific server model please contact your sales representative or go to: Factory Express.

HPE Simple Configurator

SCE is a guided self-service tool to help sales and non-technical people provide customers with initial configurations in 3 to 5 minutes. You may then send the configuration on for configuration help, or use in your existing ordering processes. If you require "custom" rack configuration or configuration for products not available in SCE, please contact The Hewlett Packard Enterprise Customer Business Center or an Authorized Partner for assistance. **One Config Simple (OCS)**

Service and Support

Service and Support

HPE Technology Services for Apollo Servers

HPE Technology Services delivers confidence, reduces risk and helps customers realize agility and stability. Connect to Hewlett Packard Enterprise to help prevent problems and solve issues faster. Our support technology lets you to tap into the knowledge of millions of devices and thousands of experts to stay informed and in control, anywhere, any time.

Protect your business beyond warranty with HPE Care Pack Services

HPE Care Pack Services enable you to order the right service level, length of coverage and response time as you purchase your new server, giving you full entitlement for the term you select.

Optimized Care

Supports maintaining servers at optimum performance availability

HPE Proactive Care with 24x7 coverage, three year Care Pack Service

HPE Proactive Care helps prevent problems and stabilize IT by utilizing secure, real-time, predictive analytics and proactive consultations when your products are connected to Hewlett Packard Enterprise. This Care Pack Service combines three years' proactive reporting and advice with our 24x7 coverage and enhanced escalation management, four hour hardware response time and two hour call back for software questions on leading industry standard software running on your HPE ProLiant

server. http://h20195.www2.hp.com/v2/GetPDF.aspx/4AA3-8855ENW.pdf

Standard Care

Supports maintaining high level of server availability Foundation Care 24x7, three-year Care Pack Service

HPE Foundation Care 24x7 connects you to Hewlett Packard Enterprise 24 hours a day, seven days a week for assistance on resolving issues. Hardware onsite response within four hours if needed; collaborative software included in this Care Pack service provides troubleshooting assistance on industry leading software running on your HPE server. Simplify your support experience and make Hewlett Packard Enterprise your first call for hardware or software guestions.

http://h20195.www2.hp.com/V2/GetDocument.aspx?docname=4AA4-8876ENW&cc=us&lc=en

Related Services

Data Privacy – protect your data through better media management. HPE Data privacy services help manage and protect sensitive data to reduce the risk of unauthorized access to private information and help meet compliance requirements. Our retention services allow you to keep drives and other devices upon failure, our removal services provide convenient data sanitization and our recovery services allow you to safely retire IT assets and capture any remaining value from the hardware.

http://www.hp.com/services/dataprivacy

HPE Datacenter Care service

HPE Datacenter Care helps you improve IT stability and security, increase the value of IT, and enable agility and innovation. It is a structured framework of repeatable, tested, and globally available services "building blocks." You can deploy, operate, and evolve your datacenter wherever you are on your IT journey. With HPE Datacenter Care, you benefit from a personalized relationship with Hewlett Packard Enterprise via a single point of accountability for Hewlett Packard Enterprise and others' products. For more information, visit http://www.hp.com/services/datacentercare

Data Center Platform Consulting Services

Choose HPE Technology Services Consulting to modernize and migrate your key systems. These services help fine tune your data center to improve security, management and efficiency across IT infrastructure, operations, and facilities and prepare you for the new style of IT. Hewlett Packard Enterprise understands the needs of the data center of the future and will serve as your guide for the journey.

http://www.hp.com/services/consulting

Connect Hewlett

Unlock all of the benefits of your technology investment by connecting your products to Hewlett

Service and Support

devices to

Packard Enterprise your Packard Enterprise. Achieve up to 77% reduction in down time, near 100% diagnostic accuracy and a single consolidated view of your environment. By connecting, you will receive 24x7monitoring, prefailure alerts, automatic call logging, and automatic parts dispatch. HPE Proactive Care Service and HPE Datacenter Care Service customers will also benefit from proactive activities to help prevent issues and increase optimization. All of these benefits are already available to you with your server storage and networking products, securely connected to Hewlett Packard Enterprise support.

HPE Support Center

Personalized online support portal with access to information, tools and experts to support Hewlett Packard Enterprise business products. Submit support cases online, chat with Hewlett Packard Enterprise experts, access support resources or collaborate with peers. Learn more

http://www.hp.com/go/hpsc

The HPE Support Center Mobile App* allows you to resolve issues yourself or quickly connect to an agent for live support. Now, you can get access to personalize IT support anywhere, anytime. HPE Insight Remote Support and HPE Support Center are available at no additional cost with a Hewlett Packard Enterprise warranty, HPE Care Pack or Hewlett Packard Enterprise contractual support agreement.

NOTE: The Hewlett Packard Enterprise Support Center Mobile App is subject to local availability

Warranty / Service Coverage

For ProLiant servers and storage systems, the services cover HPE-branded hardware options qualified for the server, purchased at the same time or afterward, internal to the enclosure, as well as external monitors up to 22" and tower UPS products; these items will be covered at the same service level and for the same coverage period as the server unless the maximum supported lifetime and/or the maximum usage limitation has been exceeded. Coverage of the UPS battery is not included; standard warranty terms and conditions apply.

The defective media retention service feature option applies only to Disk or eligible SSD/Flash Drives replaced by Hewlett Packard Enterprise due to malfunction. It does not apply to any exchange of Disk or SSD/Flash Drives that have not failed. SSD/Flash Drives that are specified by Hewlett Packard Enterprise as consumable parts and/or that have exceeded maximum supported lifetime and/or the maximum usage limit as set forth in the manufacturer's operating manual or the technical data sheet are not eligible for the defective media retention service feature option.

For more information

To learn more on HPE ProLiant servers and HPE BladeSystem servers, please contact your Hewlett Packard Enterprise sales representative or Hewlett Packard Enterprise Authorized Channel Partner. Or visit: http://www.hp.com/services/proliant

NOTE: This section lists some of the steps required to configure a Factory Integrated Model. To ensure only valid configurations are ordered, Hewlett Packard Enterprise recommends the use of a Hewlett Packard Enterprise approved configurator. Contact your local sales representative for information on configurable product offerings and requirements.

NOTE: Factory Integrated Models must start with a CTO Server.

NOTE: FIO indicates that this option is only available as a factory installable option.

NOTE: All Factory Integrated Models will be populated with sufficient hard drive blanks based on the number of initial hard drives ordered with the server.

NOTE: Rack chosen is required to have 1200mm to provide space for cable management arm at the rear of the chassis and host PDU in the rear of the rack

Step 1: Base Configuration (choose one of the following configurable models)

Step 1: Base Config	guration (choose one of the following configurable models)	
HPE Chassis - Apollo 4510 Model	HPE Apollo 4510 Gen9 Configure-to-order Chassis	799581-B21
	NOTE: Standard 5 hot-plug fan modules included in the chassis.	
	NOTE: Supports up to 68 LFF drives (rear drive cage kit required). One node total	
HPE Chassis - Apollo	HPE Apollo 4520 Gen9 Configure-to-order Chassis	799581-B22
4520 Model	NOTE: Standard 5 hot-plug fan modules included in the chassis.	
	NOTE: Supports up to 46 LFF drivesTwo nodes total	
HPE Chassis - Apollo	HPE Apollo 4530 Gen9 Configure-to-order Chassis	799581-B23
4530 Model	NOTE: Standard 5 hot-plug fan modules included in the chassis.	
	NOTE: Supports 45 LFF drives with up to 15 per node. Three nodes total	
I/O Module	HPE Apollo 4500 x16 FIO I/O Module	855129-B21
	HPE Apollo 4500 x16 FIO I/O Module	855128-B21
	NOTE: Only supported in the Apollo 4520 model. The Apollo 4530 and Apollo 4510 Chassis come with I/O modules by default	
	NOTE: "HPE Apollo 4500 x16 FIO I/O Module" contains one x16 PCle slot and three x8 PCle slots.	
HPE Power Supplies	NOTE: Prior to making a power supply selection it is highly recommended that the HPE Power Advisor is run to determine the right size power supply for your server configuration. The HPE Power Advisor is located at:	
	http://www.hp.com/go/hppoweradvisor	
	HPE Flex Slot Titanium Power Supply Kits	
	NOTE: The following power supplies offer up to 94% efficiency.	
	HPE 800W Flex Slot Titanium Hot Plug Power Supply Kit	720482-B21
	NOTE: The following power supplies offer up to 94% efficiency.	
	HPE 800W Flex Slot Platinum Hot Plug Power Supply Kit	720479-B21
	HPE 1400W Flex Slot Platinum Plus Hot Plug Power Supply Kit	720620-B21
	HPE Flex Slot Slot Power Supplies	

NOTE: The following power supplies offer up to 94% efficiency.

HPE 800W Flex Slot -48VDC Hot Plug Power Supply Kit

HPE 800W Flex Slot Universal Hot Plug Power Supply Kit

720480-B21 720484-B21

70/507 021

Configuration Information - Factory Integrated Models

NOTE: Kits contain optional power supply, an IEC power cable and PDU IEC cables.

HPE Rail Kits HPE 4.3U Server Rail Kit 681254-B21

NOTE: One Rail Kit is required for every chassis in a rack.

NOTE: *This is the same rail kit that was used in the HPE ProLiant SL4540 Gen8

Server.

Step 1A: Select Nodes

Apollo 4530 model	NOTE: Select quantity of three	
HPE Server Nodes -	HPE ProLiant XL450 Gen9 Configure-to-order Server Node	786595-B23
Apollo 4520 model	NOTE: Select quantity of two	
HPE Server Nodes -	HPE ProLiant XL450 Gen9 Configure-to-order Server Node for Apollo 4520 Chassis	786594-B22
Apollo 4510 model	NOTE: Select quantity of one	
HPE Server Nodes -	HPE Proliant XL450 Geny Configure-to-order Server Node for Apollo 4510 Chassis	/86593-BZ1

Step 2: Choose Required Node Options (only one of the following from each list unless otherwise noted)

HPE Processors

NOTE: If 2 processor servers are desired, select one xxxxx-L21 and one xxxxxx-B21for every processor option chosen per node

E5-2600 v4 Series

Performance Processors

HPE XL450 Gen9 Intel® Xeon® E5-2699v4 (2.2GHz/22-core/55MB/145W) Processor Kit	867036-B21
HPE XL450 Gen9 Intel® Xeon® E5-2699v4 (2.2GHz/22-core/55MB/145W) FIO Processor Kit	867036-L21
HPE XL450 Gen9 Intel® Xeon® E5-2698v4 (2.2GHz/20-core/50MB/135W) Processor Kit	843001-B21
HPE XL450 Gen9 Intel® Xeon® E5-2698v4 (2.2GHz/20-core/50MB/135W) FIO Processor Kit	843001-L21
HPE XL450 Gen9 Intel® Xeon® E5-2697v4 (2.3GHz/18-core/45MB/145W) Processor Kit	867032-B21
HPE XL450 Gen9 Intel® Xeon® E5-2697v4 (2.3GHz/18-core/45MB/145W) FIO Processor Kit	867032-L21
HPE XL450 Gen9 Intel® Xeon® E5-2695v4 (2.1GHz/18-core/45MB/120W) Processor Kit	843003-B21
HPE XL450 Gen9 Intel® Xeon® E5-2695v4 (2.1GHz/18-core/45MB/120W) FIO Processor Kit	843003-L21
HPE XL450 Gen9 Intel® Xeon® E5-2697Av4 (2.6GHz/16-core/40MB/145W) Processor Kit	867034-B21
HPE XL450 Gen9 Intel® Xeon® E5-2697Av4 (2.6GHz/16-core/40MB/145W) FIO Processor	867034-L21
Kit	
HPE XL450 Gen9 Intel® Xeon® E5-2683v4 (2.1GHz/16-core/40MB/120W) Processor Kit	843005-B21
HPE XL450 Gen9 Intel® Xeon® E5-2683v4 (2.1GHz/16-core/40MB/120W) FIO Processor Kit	843005-L21
HPE XL450 Gen9 Intel® Xeon® E5-2690v4 (2.6GHz/14-core/35MB/135W) Processor Kit	842991-B21
HPE XL450 Gen9 Intel® Xeon® E5-2690v4 (2.6GHz/14-core/35MB/135W) FIO Processor Kit	842991-L21
HPE XL450 Gen9 Intel® Xeon® E5-2680v4 (2.4GHz/14-core/35MB/120W) Processor Kit	842989-B21
HPE XL450 Gen9 Intel® Xeon® E5-2680v4 (2.4GHz/14-core/35MB/120W) FIO Processor Kit	842989-L21
HPE XL450 Gen9 Intel® Xeon® E5-2660v4 (2.0GHz/14-core/35MB/105W) Processor Kit	842982-B21
HPE XL450 Gen9 Intel® Xeon® E5-2660v4 (2.0GHz/14-core/35MB/105W) FIO Processor Kit	842982-L21

HPE XL450 Gen9 Intel® Xeon® E5-2650Lv4 (1.7GHz/14-core/35MB/65W) Processor Kit	842999-B21
HPE XL450 Gen9 Intel® Xeon® E5-2650Lv4 (1.7GHz/14-core/35MB/65W) FIO Processor Kit	842999-L21
HPE XL450 Gen9 Intel® Xeon® E5-2650v4 (2.2GHz/12-core/30MB/105W) Processor Kit	842980-B21
HPE XL450 Gen9 Intel® Xeon® E5-2650v4 (2.2GHz/12-core/30MB/105W) FIO Processor Kit	842980-L21
Base Processors	
HPE XL450 Gen9 Intel® Xeon® E5-2640v4 (2.4GHz/10-core/25MB/90W) Processor Kit	842978-B21
HPE XL450 Gen9 Intel® Xeon® E5-2640v4 (2.4GHz/10-core/25MB/90W) FIO Processor Kit	842978-L21
HPE XL450 Gen9 Intel® Xeon® E5-2630v4 (2.2GHz/10-core/25MB/85W) Processor Kit	842973-B21
HPE XL450 Gen9 Intel® Xeon® E5- 2630v4 (2.2GHz/10-core/20MB/85W) FIO Processor Kit	842973-L21
HPE XL450 Gen9 Intel® Xeon® E5-2630Lv4 (1.8GHz/10-core/25MB/55W) Processor Kit	842993-B21
HPE XL450 Gen9 Intel® Xeon® E5-2630Lv4 (1.8GHz/10-core/25MB/55W) FIO Processor Kit	842993-L21
HPE XL450 Gen9 Intel® Xeon® E5-2620v4 (2.1GHz/8-core/20MB/85W) Processor Kit	842971-B21
HPE XL450 Gen9 Intel® Xeon® E5-2620v4 (2.1GHz/8-core/20MB/85W) FIO Processor Kit	842971-L21
Entry Processors	
HPE XL450 Gen9 Intel® Xeon® E5-2603v4 (1.7GHz/6-core/15MB/85W) Processor Kit	842969-B21
HPE XL450 Gen9 Intel® Xeon® E5-2603v4 (1.7GHz/6-core/15MB/85W) FIO Processor Kit	842969-L21
E5-2600 v3 Series	
Performance Processors	
HPE XL450 Gen9 Intel® Xeon® E5-2698v3 (2.3GHz/16-core/40MB/135W) Processor Kit	797319-B21
HPE XL450 Gen9 Intel® Xeon® E5-2695v3 (2.3GHz/14-core/35MB/120W) Processor Kit	797321-B21
HPE XL450 Gen9 Intel® Xeon® E5-2695v3 (2.3GHz/14-core/35MB/120W) FIO Processor Kit	797321-L21
HPE XL450 Gen9 Intel® Xeon® E5-2683v3 (2GHz/14-core/35MB/120W) Processor Kit	797323-B21
HPE XL450 Gen9 Intel® Xeon® E5-2695v3 (2.3GHz/14-core/35MB/120W) Processor Kit	797323-L21
HPE XL450 Gen9 Intel® Xeon® E5-2690v3 (2.6GHz/12-core/30MB/135W) Processor Kit	783936-LB1
HPE XL450 Gen9 Intel® Xeon® E5-2690v3 (2.6GHz/12-core/30MB/135W) FIO Processor Kit	783936-L21
HPE XL450 Gen9 Intel® Xeon® E5-2680v3 (2.5GHz/12-core/30MB/120W) FIO Processor Kit	847444-B21
HPE XL450 Gen9 Intel® Xeon® E5-2680v3 (2.5GHz/12-core/30MB/120W) Processor Kit	847444-L21
HPE XL450 Gen9 Intel® Xeon® E5-2670v3 (2.3GHz/12-core/30MB/120W) Processor Kit	783934-B21
HPE XL450 Gen9 Intel® Xeon® E5-2670v3 (2.3GHz/12-core/30MB/120W) FIO Processor Kit	783934-L21
HPE XL450 Gen9 Intel® Xeon® E5-2650Lv3 (1.8GHz/12-core/30MB/65W) Processor Kit	783940-B21
HPE XL450 Gen9 Intel® Xeon® E5-2650Lv3 (1.8GHz/12-core/30MB/65W) FIO Processor Kit	783940-L21
HPE XL450 Gen9 Intel® Xeon® E5-2660v3 (2.6GHz/10-core/25MB/105W) FIO Processor Kit	841821-B21
HPE XL450 Gen9 Intel® Xeon® E5-2660v3 (2.6GHz/10-core/25MB/105W) FIO Processor Kit	841821-L21
HPE XL450 Gen9 Intel® Xeon® E5-2650v3 (2.3GHz/10-core/25MB/105W) Processor Kit	783932-B21
HPE XL450 Gen9 Intel® Xeon® E5-2650v3 (2.3GHz/10-core/25MB/105W) FIO Processor Kit	783932-L21
Base Processors	
HPE XL450 Gen9 Intel® Xeon® E5-2640v3 (2.6GHz/8-core/20MB/90W) Processor Kit	783930-B21
HPE XL450 Gen9 Intel® Xeon® E5-2640v3 (2.6GHz/8-core/20MB/90W) FIO Processor Kit	783930-L21

iormanon - Factory integrated Models	
HPE XL450 Gen9 Intel® Xeon® E5-2630v3 (2.4GHz/8-core/20MB/85W) Processor Kit	783901-B21
HPE XL450 Gen9 Intel® Xeon® E5-2630v3 (2.4GHz/8-core/20MB/85W) FIO Processor	Kit 783901-L21
HPE XL450 Gen9 Intel® Xeon® E5-2620v3 (2.4GHz/6-core/15MB/85W) Processor Kit	783899-B21
HPE XL450 Gen9 Intel® Xeon® E5-2620v3 (2.4GHz/6-core/15MB/85W) FIO Processor k	(it 783899-L21
Entry Processors	
HPE XL450 Gen9 Intel® Xeon® E5-2603v3 (1.6GHz/6-core/15MB/85W) Processor Kit	783897-B21
HPE XL450 Gen9 Intel® Xeon® E5-2603v3 (1.6GHz/6-core/15MB/85W) FIO Processor K	(it 783897-L21
NOTE: Please choose memory options for the first processor of each server node. US DDR4 DIMM slots are dedicated per processor socket. NOTE: HPE memory from previous generation servers are not qualified or warrantee.	ed
with this HPE ProLiant Server. HPE SmartMemory is required to realize the memor	У

HPE Memory

Gen9. For additional information, please see the HPE SmartMemory QuickSpecs at: http://h18000.www1.hp.com/products/QuickSpecs/14225_div/14225_div.html

performance improvements and enhanced functionality listed in this document for

NOTE: HPE certified SmartMemory must be used to guarantee full 2133MHz speeds. **NOTE:** Depending on the memory configuration and processor model, the memory speed may run at 2400, 2133, or 1866MHz, 1600MHz, or 1333MHz. Please see the Online Memory Configuration Tool at http://www.hp.com/go/ddr4memory-configurator

Registered DIMMs (RDIMM) - For E5-2600 v4 Series Processors

NOTE: The following memory is supported by E5-2600 v4 series processors

HPE 8GB (1x8GB) Single Rank x8 DDR4-2400 CAS-17-17-17 Registered Memory Kit	805347-B21
HPE 16GB (1x16GB) Single Rank x4 DDR4-2400 CAS-17-17-17 Registered Memory Kit	805349-B21
HPE 16GB (1x16GB) Dual Rank x4 DDR4-2400 CAS-17-17-17 Registered Memory Kit	836220-B21
HPE 32GB (1x32GB) Dual Rank x4 DDR4-2400 CAS-17-17 Registered Memory Kit	805351-B21

Load Reduced DIMMs (LRDIMMs) - For E5-2600 v4 Series Processors

HPE 32GB (1x32GB) Dual Rank x4 DDR4-2400 CAS-17-17-17 Load Reduced Memory Kit	805353-B21
HPE 64GB (1x64GB) Quad Rank x4 DDR4-2400 CAS-17-17-17 Load Reduced Memory Kit	805358-B21

NOTE: The Following memory is supported by E5-2600v3 series processors **NOTE:** Apollo 4520 requires v4 series memory

NOTE: The Following memory is supported by E5-2600 v3 series processors

NOTE: The following memory is supported by E5-2600 v4 series processors

Registered DIMMs (RDIMM) - For E5-2600 v3 Series Processors

HPE 4GB (1x4GB) Single Rank x8 DDR4-2133 CAS-15-15 Registered Memory Kit	726717-B21
HPE 8GB (1x8GB) Single Rank x4 DDR4-2133 CAS-15-15 Registered Memory Kit	726718-B21
HPE 16GB (1x16GB) Dual Rank x4 DDR4-2133 CAS-15-15-15 Registered Memory Kit	726719-B21
HPE 32GB (1x32GB) Dual Rank x4 DDR4-2133 CAS-15-15-15 Registered Memory Kit	728629-B21
NOTE: The Following memory is supported by E5-2600v3 series processors	

HPE 16GB (1x16GB) Dual Rank x4 DDR4-2133 CAS-15-15-15 Load Reduced Memory Kit	726720-B21
HPE 32GB (1x32GB) Quad Rank x4 DDR4-2133 CAS-15-15-15 Load Reduced Memory Kit	726722-B21
HPE 64GB (1x64GB) Quad Rank x4 DDR4-2133 CAS-15-15 Load Reduced Memory Kit	726724-B21

HPE Storage Controllers **NOTE:** The controllers below control the 2 SFF drives in the HPE ProLiant XL450 Gen9 Server. If SFF SAS drives are selected, H244br or P244br is required.

HPE Cable Options

FIO Host Bus Adapters for 2 SFF boot drives	
HPE H244br 12Gb 2-ports Int FIO Smart Host Bus Adapter	761878-B21
HPE H244br 12Gb 2-ports Int Smart Host Bus Adapter	726809-B21
NOTE: The above H244br SKU is used in BTO model.	
NOTE: This controller does not consume a PCIe slot.	
NOTE: Maximum of one FIO "br" controller (H244br, P244br) is allowed to support SFF SAS drives.	
FIO Smart Array Controllers for 2 SFF boot drives	
HPE Smart Array P244br/1GB FBWC 12Gb 2-ports Int FIO SAS Controller	761871-B21
NOTE: This controller does not consume a PCIe slot.	
Host Bus Adapters for Internal LFF Bulk drives	
HPE H240 12Gb 2-ports Int Smart Host Bus Adapter	726907-B21
Host Bus Adapters for External LFF Bulk drives	
HPE H241 12Gb 2-ports Ext Smart Host Bus Adapter	726911-B21
Smart Array Controller for Internal LFF Bulk drives	
HPE Smart Array P440/4GB FBWC 12Gb 1-port Int SAS Controller	726821-B21
HPE Smart Array P840/4GB FBWC 12Gb 2-ports Int SAS Controller	726897-B21
NOTE: Megacell battery must be selected when P440/P441/P840/P841/P244br ordered, when used in RAID mode.	
NOTE: Minimum of one PCIe stand-up internal controller (H240/P440) is required to support LFF drives, and maximum two PCIe stand-up internal controllers allowed.	
Smart Array Controller for External LFF Bulk drives	
HPE Smart Array P441/4GB FBWC 12Gb 2-ports Ext SAS Controller	726825-B21
HPE Smart Array P841/4GB FBWC 12Gb 4-ports Ext SAS Controller	726903-B21
Megacell Battery	
HPE 96W Smart Storage Battery with 145mm Cable for DL/ML/SL Servers	727258-B21
NOTE: One 96W Megacell Battery fits in the management assembly and is for the Smart Array cache during an AC power fault.	
HPE Apollo 4520/4530 Mini SAS H240 Cable Kit	808961-B21
NOTE: If one H240 Controller is ordered, then two cables are required	
HPE Apollo 4500 Mini SAS H240 Cable Kit	808963-B21
NOTE: If one H240 controller is ordered, then one Apollo 4510/4520 is required	
NOTE: If two H240 controllers are ordered, then 2 cables are required	
HPE A4500 Mini SAS P440 Cable Kit	808965-B21
NOTE: If one P440 Controller is ordered, then 1 cable is required	
HPE Apollo 4510 Mini SAS P440 x2/P840 Cable Kit	808967-B21
NOTE: If two P440 Controllers are ordered, then 1 cable is required	
NOTE: If one P840 Controller is ordered, then 1 cable is required	
HPE Apollo 4500 Mini SAS P440 Cable Kit	808969-B21

HPE Apollo 4500 System

Configuration Information - Factory Integrated Models

NOTE: If one P440 Controller is ordered, then 1 cable is required

Fibre Channel

HPE StoreFabric SN1100E 16Gb Single Port Fibre Channel Host Bus Adapter	C8R38A
HPE StoreFabric SN1100E 16Gb Dual Port Fibre Channel Host Bus Adapter	C8R39A
HPE StoreFabric SN1000Q 16GB 1-port PCIe Fibre Channel Host Bus Adapter	QW971A
HPE StoreFabric SN1000Q 16GB 2-port PCIe Fibre Channel Host Bus Adapter	QW972A
HPE 81E 8Gb 1-port PCIe Fibre Channel Host Bus Adapter	AJ762B
HPE 82E 8Gb 2-port PCIe Fibre Channel Host Bus Adapter	AJ763B
HPE 82Q 8Gb 2-port PCle Fibre Channel Host Bus Adapter	AJ764A
HPE 81Q 8Gb 1-port PCIe Fibre Channel Host Bus Adapter	AK344A

Step 3: Choose Additional Factory Integrable Options (only one of the following from each list unless otherwise noted)

HPE Insight Software

HPE Insight Control including 1yr 24x7 Technical Support and Updates 1-server LTU

C6N27A

HPE Insight Control including 1yr 24x7 TSU E-LTU

C6N28ABE

HPE Insight Control Server Provisioning Media Kit

BD883A

Step 4: Choose Additional Options for Factory Integration

NOTE: For additional options, please refer to the "Core Options" and "Additional Options" section below.

NOTE: Some options may not be integrated at the factory. To ensure only valid configurations are ordered, Hewlett Packard Enterprise recommends the use of a Hewlett Packard Enterprise approved configurator. Contact your local sales representative for additional information.

HPE Hard Drives

NOTE: For the Apollo 4510 model, choose up to a total of 68 LFF 3.5" hard drives from the following options using any mix of SAS/SATA/SSD hard drives for desired performance, up to a total of 2 SFF 2.5" hard drives per server node from the following options for OS, boot or additional storage purposes, and up to 2 M.2 SSDs per node.

NOTE: For the Apollo 4520 model, choose up to a total of 46 LFF 3.5" hard drives from the following options using any mix of SAS/SATA/SSD hard drives for desired performance, up to a total of 4 SFF 2.5" hard drives per server node from the following options for OS, boot or additional storage purposes, and up to 2 M.2 SSDs per node.

NOTE: For the Apollo 4530 model, choose up to a total of 15 LFF 3.5" hard drives per server node from the following options using any mix of SAS/SATA/SSD hard drives for desired performance, up to a total of 2 SFF 2.5" hard drives per server node from the following options for OS, boot or additional storage purposes, and up to 2 M.2 SSDs per node.

NOTE: The components of a storage subsystem (e.g. the drive, the HBA/controller, firmware, and the server backplane) should operate at the same data transfer rate or the system bandwidth will be negotiated down to an acceptable level for all components for the subsystem.

NOTE: Hard drives have either a one year or three year warranty.

NOTE: For the Apollo 4510 model, up to 8 additional LFF drives may be added in the rear of the system using "HPE Apollo 4510 8HDD Rear Cage Kit" (P/N: 799377-B21).

6-pack SATA Hot Plug LFF (3.5-inch) Low Profile Hard Drive Bundles

HPE 8TB 6G SATA 7.2K rpm LFF (3.5in) 512e Low Profile Midline 1yr Wty 6-pack FIO 867261-B21 Hard Drive Bundle

HPE 6TB 6G SATA 7.2K rpm LFF (3.5in) 512e Low Profile Midline 1yr Wty 6-pack FIO

Hard Drive Bundle

867267-B21

	0/70/5 004
HPE 4TB 6G SATA 7.2K rpm LFF (3.5in) 512e Low Profile Midline 1yr Wty 6-pack FIO Hard Drive Bundle	867265-B21
NOTE: The above listed 6-pack bundle SKUs are available for the Apollo 4530 and Apollo 4510 models	
6-pack SAS Hot Plug LFF (3.5-inch) Low Profile Hard Drive Bundles	
HPE 8TB 12G SAS 7.2K rpm LFF (3.5in) 512e Low Profile Midline 1yr Wty 6-pack FIO Hard Drive Bundle	867263-B21
HPE 6TB 12G SAS 7.2K rpm LFF (3.5in) 512e Low Profile Midline 1yr Wty 6-pack FIO Hard Drive Bundle	867271-B21
HPE 4TB 12G SAS 7.2K rpm LFF (3.5in) 512e Low Profile Midline 1yr Wty 6-pack FIO Hard Drive Bundle	867269-B21
NOTE: The above listed-pack bundle SKUs are available for the Apollo 4530, Apollo 4520, and Apollo 4510 models	
6G SATA Hot Plug SFF (2.5-inch) SC Midline (MDL) Drives	
HPE 1TB 6G SATA 7.2K rpm SFF (2.5-inch) SC Midline 1yr Warranty Hard Drive	655710-B21
HPE 500GB 6G SATA 7.2K rpm SFF (2.5-inch) SC Midline 1yr Warranty Hard Drive	655708-B21
6G SAS Hot Plug SFF (2.5-inch) SC Midline (MDL) Drives	
HPE 500GB 6G SAS 7.2K rpm SFF (2.5-inch) SC Midline 1yr Warranty Hard Drive	652745-B21
12G SAS Hot Plug SFF (2.5-inch) SC Enterprise Drives	
HPE 300GB 12G SAS 15K rpm SFF (2.5-inch) SC Enterprise 3yr Warranty Hard Drive	759208-B21
6G SAS Hot Plug SFF (2.5-inch) SC Enterprise Drives	
HPE 300GB 6G SAS 10K rpm SFF (2.5-inch) SC Enterprise 3yr Warranty Hard Drive	652564-B21
HPE 600GB 6G SAS 10K rpm SFF (2.5-inch) SC Enterprise 3yr Warranty Hard Drive	652583-B21
HPE 900GB 6G SAS 10K rpm SFF (2.5-inch) SC Enterprise 3yr Warranty Hard Drive	652589-B21
6G SATA Read Intensive Hot Plug SFF (2.5-inch) Solid State Drives	
HPE 80GB 6G SATA Read Intensive-2 SFF 2.5-in SC 3yr Wty Solid State Drive	804575-B21
HPE 120GB 6G SATA Read Intensive-2 SFF 2.5-in SC 3yr Wty Solid State Drive	804581-B21
HPE 240GB 6G SATA Read Intensive-2 SFF 2.5-in SC 3yr Wty Solid State Drive	804587-B21
HPE 480GB 6G SATA Read Intensive-2 SFF 2.5-in SC 3yr Wty Solid State Drive	804593-B21
HPE 800GB 6G SATA Read Intensive-2 SFF 2.5-in SC 3yr Wty Solid State Drive	804599-B21
HPE 1.6TB 6G SATA Read Intensive-2 SFF 2.5-in SC 3yr Wty Solid State Drive	804605-B21
HPE 120GB 6G SATA Read Intensive-3 SFF 2.5-in SC 3yr Wty Solid State Drive	816879-B21
HPE 240GB 6G SATA Read Intensive-3 SFF 2.5-in SC 3yr Wty Solid State Drive	816889-B21
HPE 480GB 6G SATA Read Intensive-3 SFF 2.5-in SC 3yr Wty Solid State Drive	816899-B21
HPE 960GB 6G SATA Read Intensive-3 SFF 2.5-in SC 3yr Wty Solid State Drive	816909-B21
HPE 1.92TB 6G SATA Read Intensive-3 SFF 2.5-in SC 3yr Wty Solid State Drive	816919-B21
HPE 3.84TB 6G SATA Read Intensive-3 SFF 2.5-in SC 3yr Wty Solid State Drive	816929-B21
6Gb SATA Mixed Use Hot Plug SFF (2.5-inch) Solid State Drives	
HPE 200GB 6G SATA Mixed Use-2 SFF 2.5-in SC 3yr Wty Solid State Drive	804613-B21
HPE 480GB 6G SATA Mixed Use-2 SFF 2.5-in SC 3yr Wty Solid State Drive	832414-B21

Configuration Information - Factory Integrated Models

HPE 800GB 6G SATA Mixed Use-2 SFF 2.5-in SC 3yr Wty Solid State Drive	804625-B21
HPE 1.6TB 6G SATA Mixed Use-2 SFF 2.5-in SC 3yr Wty Solid State Drive	804631-B21
HPE 120GB 6G SATA Mixed Use-3 SFF 2.5-in SC 3yr Wty Solid State Drive	816965-B21
HPE 240GB 6G SATA Mixed Use-3 SFF 2.5-in SC 3yr Wty Solid State Drive	816975-B21
HPE 480GB 6G SATA Mixed Use-3 SFF 2.5-in SC 3yr Wty Solid State Drive	816985-B21
HPE 960GB 6G SATA Mixed Use-3 SFF 2.5-in SC 3yr Wty Solid State Drive	816995-B21
HPE 1.92TB 6G SATA Mixed Use-3 SFF 2.5-in SC 3yr Wty Solid State Drive	817011-B21
6Gb SATA Write Intensive-2 Hot Plug SFF (2.5-inch) Solid State Drives	
HPE 200GB 6G SATA Write Intensive-2 SFF 2.5-in SC 3yr Wty Solid State Drive	804639-B21
HPE 400GB 6G SATA Write Intensive-2 SFF 2.5-in SC 3yr Wty Solid State Drive	804665-B21
HPE 800GB 6G SATA Write Intensive-2 SFF 2.5-in SC 3yr Wty Solid State Drive	804671-B21
HPE 1.2TB 6G SATA Write Intensive-2 SFF 2.5-in SC 3yr Wty Solid State Drive	804677-B21
6G SATA Value Endurance Hot Plug SFF (2.5-inch) SC Enterprise Boot Solid State D	rives
HPE 80GB 6G SATA Value Endurance SFF 2.5-in SC Enterprise Boot 3yr Wty Solid	734360-B21
State Drive	
6G SATA Mainstream Endurance Hot Plug LFF (2.5-inch) SC Solid State Drives	
HPE 400GB 6G SATA Mainstream Endurance SFF 2.5-in SC Enterprise Mainstream 3yr Wty Solid State Drive	691866-B21
12G SAS Value Endurance Hot Plug LFF (2.5-inch) SC Enterprise Value Solid State De	rives
HPE 800GB 12G SAS Value Endurance SFF 2.5-in SC Enterprise Value 3yr Wty Solid State Drive	762261-B21
HPE 1.6TB 12G SAS Value Endurance SFF 2.5-in SC Enterprise Value 3yr Wty Solid State Drive	762263-B21
HPE 300GB 12G SAS 15K rpm LFF (3.5-inch) Low Profile C Enterprise 3yr Warranty Hard Drive	797285-B21 797287-B21
HPE 450GB 12G SAS 15K rpm LFF (3.5-inch) Low Profile C Enterprise 3yr Warranty Hard Drive	
HPE 600GB 12G SAS 15K rpm LFF (3.5-inch) Low Profile C Enterprise 3yr Warranty Hard Drive	797283-B21
6G SAS Hot Plug with Low Profile LFF (3.5-inch) LP Midline (MDL) Drives	
HPE 6TB 6G SAS 7.2K rpm LFF (3.5-inch) Low Profile Midline 1yr Warranty Hard Drive	797263-B21
HPE 4TB 6G SAS 7.2K rpm LFF (3.5-inch) Low Profile Midline 1yr Warranty Hard Drive	797267-B21
HPE 3TB 6G SAS 7.2K rpm LFF (3.5-inch) Low Profile Midline 1yr Warranty Hard Drive	797277-B21
HPE 2TB 6G SAS 7.2K rpm LFF (3.5-inch) Low Profile Midline 1yr Warranty Hard Drive	797279-B21
HPE 1TB 6G SAS 7.2K rpm LFF (3.5-inch) Low Profile Midline 1yr Warranty Hard Drive	797281-B21
NOTE: Please see the QuickSpecs for Technical Specifications and additional	
information:	
http://h18000.www1.hpe.com/products/QuickSpecs/12244_div/12244_div.html	
12G SAS Hot Plug with Low Profile LFF (3.5-inch) LP Midline (MDL) Drives	005777 504
HPE 8TB 12G SAS 7.2K rpm LFF (3.5-inch) Low Profile Midline 1yr Warranty Hard Drive	805337-B21
HPE 8TB 12G SAS 7.2K rpm LFF (3.5in) 512e LP Midline 1yr Warranty Hard Drive	834031-B21

Configuration Information - Factory Integrated Models

HPE 6TB 12G SAS 7.2K rpm LFF (3.5-inch) 512e Low Profile Midline 1yr Warranty Hard Drive	846998-B21
HPE 4TB 12G SAS 7.2K rpm LFF (3.5-inch) 512e Low Profile Midline 1yr Warranty Hard Drive	846996-B21
HPE 4TB 12G SAS 7.2K rpm LFF (3.5-inch) Low Profile Midline 1yr Warranty Hard Drive	833928-B21
HPE 3TB 12G SAS 7.2K rpm LFF (3.5in) Low Profile Midline 1yr Warranty Hard Drive	846530-B21
HPE 2TB 12G SAS 7.2K rpm LFF (3.5-inch) Low Profile Midline 1yr Warranty Hard Drive	833926-B21
HPE 1TB 12G SAS 7.2K rpm LFF (3.5in) Low Profile Midline 1yr Warranty Hard Drive	846526-B21
6G SATA Hot Plug with Low Profile LFF (3.5-inch) LP Midline (MDL) Drives	
HPE 8TB 6G SATA 7.2K rpm LFF (3.5in) 512e LP Midline 1yr Warranty Hard Drive	834028-B21
HPE 8TB 6G SATA 7.2K rpm LFF (3.5-inch) Low Profile Midline 512e 1yr Warranty Hard Drive	805334-B21
HPE 6TB 6G SATA 7.2K rpm LFF (3.5-inch) Low Profile Midline 1yr Warranty Hard Drive	797269-B21
HPE 6TB 6G SATA 7.2K rpm LFF (3.5-inch) 512e Low Profile Midline 1yr Warranty Hard Drive	846785-B21
HPE 4TB 6G SATA 7.2K rpm LFF (3.5-inch) Low Profile Midline 1yr Warranty Hard Drive	797265-B21
HPE 4TB 6G SATA 7.2K rpm LFF (3.5-inch) 512e Low Profile Midline 1yr Warranty Hard Drive	846783-B21
HPE 3TB 6G SATA 7.2K rpm LFF (3.5-inch) Low Profile Midline 1yr Warranty Hard Drive	797271-B21
HPE 2TB 6G SATA 7.2K rpm LFF (3.5-inch) Low Profile Midline 1yr Warranty Hard Drive	797273-B21
HPE 1TB 6G SATA 7.2K rpm LFF (3.5-inch) Low Profile Midline 1yr Warranty Hard Drive	797275-B21
HPE 4TB 6G SATA 7.2K rpm LFF (3.5in) Low Profile Midline 1yr Warranty Hard Drive	861683-B21
HPE 3TB 6G SATA 7.2K rpm LFF (3.5in) Low Profile Midline 1yr Warranty Hard Drive	861688-B21
HPE 2TB 6G SATA 7.2K rpm LFF (3.5in) Low Profile Midline 1yr Warranty Hard Drive	861681-B21
HPE 1TB 6G SATA 7.2K rpm LFF (3.5in) Low Profile Midline 1yr Warranty Hard Drive	861686-B21
NOTE: Please see the QuickSpecs for Technical Specifications and additional information:	
http://h18000.www1.hpe.com/products/QuickSpecs/12244_div/12244_div.html	
(Worldwide)	
6G SATA Value Endurance Hot Plug LFF (3.5-inch) LP Enterprise Value Solid State	

6G SATA Value Endurance Hot Plug LFF (3.5-inch) LP Enterprise Value Solid State Drives

HPE 400GB 12G SAS Mainstream Endurance LFF 3.5-in LPC Enterprise Midline 3yr Wty Solid State Drive

HPE 800GB 12G SAS Mainstream Endurance LFF 3.5-in LP Enterprise Midline 3yr Wty

797291-B21
Solid State Drive

NOTE: Please see the QuickSpecs for Technical Specifications and additional information:

http://h18000.www1.hpe.com/products/QuickSpecs/14038_div/14038_div.html

12G SAS Value Endurance Hot Plug LFF (3.5-inch) LP Enterprise Performance Solid State Drives

797289-B21

Configuration Information - Factory Integrated Models

	HPE 800GB 12G SAS Value Endurance LFF 3.5-in LPC Enterprise Performance 3yr Wty Solid State Drive	797299-B21
	HPE 1.6TB 12G SAS Value Endurance LFF 3.5-in LPC Enterprise Performance 3yr Wty Solid State Drive	797301-B21
	NOTE: If SAS drive is selected, then one of the following SAS controllers is required: HPE H244br FIO Smart HBA or HPE Smart Array P244br/1G FIO Controller.	
	6G SATA Hot Plug LFF (3.5-inch) SC Mixed Use Solid State Drives	
	HPE 960GB 6G SATA Mixed Use-3 LFF 3.5-in LPC 3yr Wty Solid State Drive	832433-B21
	HPE 1.6TB 6G SATA Mixed Use-2 LFF 3.5-in LPC 3yr Wty Solid State Drive	846788-B21
	6G SATA Hot Plug LFF (3.5-inch) SC Read Intensive Solid State Drives	
	HPE 480GB 6G SATA Read Intensive-2 LFF 3.5-in LPC 3yr Wty Solid State Drive	840987-B21
	HPE 800GB 6G SATA Read Intensive-2 LFF 3.5-in LPC 3yr Wty Solid State Drive	840990-B21
	HPE 1.6TB 6G SATA Read Intensive-2 LFF 3.5-in LPC 3yr Wty Solid State Drive	840993-B21
	M.2 Solid State Drives	
	HPE 120GB 6G SATA Read Intensive M.2 2280 3yr Wty Solid State Drive	777262-B21
	HPE 340GB 6G SATA Read Intensive M.2 2280 3yr Wty Solid State Drive	777264-B21
HPE Networking	1 Gigabit Ethernet Adapters	
	HPE Ethernet 1Gb 4-port 331T Adapter	647594-B21
	HPE Ethernet 1Gb 2-port 361T Adapter	652497-B21
	10 Gigabit Ethernet adapters	
	HPE Ethernet 10Gb 2-port 530SFP Adapter	652503-B21
	HPE Ethernet 10Gb 2-port 530T Adapter	656596-B21
	HPE Ethernet 10Gb 2-port 546SFP+ Adapter	779793-B21
	HPE Ethernet 10Gb 2-port 562SFP+ Adapter	727055-B21
	HPE Ethernet 10Gb 2-port 560SFP+ Adapter	665249-B21
	HPE Ethernet 10Gb 2-port 561T Adapter	716591-B21
	HPE Ethernet 10Gb 2-port 546SFP+ Adapter	779793-B21
	25 Gigabit Ethernet adapters	
	HPE Ethernet 10/25Gb 2-port 640SFP28 Adapter	817753-B21
	HPE Ethernet 4x25Gb 1-port 620QSFP28 Adapter	817762-B21
	NOTE: Total number of PCle slots available is 4. This is the total selection from any combination of PCle options in the following categories: Infiniband, Networking, Controllers, PCle Accelerators. NOTE: Total PCle slots available depends on the number of processors selected. One processor: 2 PCle slots (slots 1 and 2); Two processors: 4 PCle slots NOTE: Please see the QuickSpecs for Technical Specifications and additional information: http://www.hp.com/go/ProLiantNICs	
	Infiniband	
	LIDE John John J. CO. Co. Adams	700011 001

HPE InfiniBand FDR 2-port 545QSFP Adapter

702211-B21

HPE InfiniBand FDR/Ethernet 10Gb/40Gb 2-port 544+QSFP Adapter	764284-B21
HPE InfiniBand FDR/Ethernet 10Gb/40Gb 2-port 544+FLR-QSFP Adapter	764285-B21
HPE InfiniBand EDR/Ethernet 100Gb 1-port 840QSFP28 Adapter	825110-B21
HPE InfiniBand EDR/Ethernet 100Gb 2-port 840QSFP28 Adapter	825111-B21

NOTE: Total number of PCIe slots available is 4. This is the total selection from any combination of PCIe options in the following categories: Infiniband, Networking, Controllers, and PCIe Accelerators.

NOTE: Total PCIe slots available depends on the number of processors selected. If one processor is installed, 2 PCle slots (Slots 1 and 2). If two processors are installed, 4 PCIe slots are available.

NOTE: IB EDR must be purchased with HPE Apollo 4500 x16 I/O Module Kit (P/N 855128-B21. One x16 I/O module required per XL450 Server).

HPE Intel® Omni-Path Options

HPE 100Gb 1-port OP101 QSFP28 x8 PCle Gen3 with Intel® Omni-Path Architecture	829334-B21
Adapter	
HPE 100Gb 1-port OP101 QSFP28 x16 PCle Gen3 with Intel® Omni-Path Architecture	829335-B21
Adapter	

FlexibleLOM

HPE FlexFabric 10Gb 4-port 536FLR-T Adapter	764302-B21
HPE FlexFabric 10Gb 4-port 536FLR-T FIO Adapter	764303-B21
HPE Ethernet 1Gb 4-port 331FLR Adapter	629135-B22
HPE FlexFabric 10Gb 2-port 556FLR-T Adapter	794525-B21
HPE FlexFabric 10Gb 2-port 556FLR-T FIO Adapter	794526-B21
HPE FlexFabric 10Gb 2-port 533FLR-T Adapter	700759-B21
HPE Ethernet 10Gb 2-port 562FLR-SFP+ Adapter	727054-B21
HPE Ethernet 10Gb 2-port 560FLR-SFP+ Adapter	665243-B21
HPE Ethernet 10Gb 2-port 561FLR-T Adapter	700699-B21
HPE InfiniBand FDR 2-port 545FLR-QSFP Adapter	702212-B21
HPE Ethernet 10Gb 2-port 546FLR-SFP+ Adapter	779799-B21
HPE FlexFabric 10Gb 2-port 534FLR-SFP+ Adapter	700751-B21
HPE Ethernet 10/25Gb 2-port 640FLR-SFP28 Adapter	817749-B21

NOTE: Does not consume a PCle slot

NOTE: Total number of FlexibleLOM slots available is 1. This is the total selection from a combination of FlexibleLOM options in the following categories: Infiniband and Networking

HPE Power Supplies

NOTE: Prior to making a power supply selection it is highly recommended that the HPE Power Advisor is run to determine the right size power supply for your server configuration. The HPE Power Advisor is located at:

http://www.hp.com/go/hppoweradvisor.

HPE Flex Slot Titanium Power Supply Kits

NOTE: The following power supplies offer up to 94% efficiency.

Configuration Information - Factory Integrated Models

HPE 800W Flex Slot Titanium Hot Plug Power Supply Kit 720482-B21

NOTE: The following power supplies offer up to 94% efficiency.

HPE Flex Slot Platinum Plus Power Supply Kits

HPE 800W Flex Slot Platinum Hot Plug Power Supply Kit 720479-B21

NOTE: Kits contain optional power supply, an IEC power cable and PDU IEC

cables

HPE 1400W Flex Slot Platinum Plus Hot Plug Power Supply Kit 720620-B21

HPE Flex Slot Slot Power Supplies

NOTE: The following power supplies offer up to 94% efficiency.

HPE 800W Flex Slot -48VDC Hot Plug Power Supply Kit 720480-B21

HPE 800W Flex Slot Universal Hot Plug Power Supply Kit

720484-B21

NOTE: Kits contain optional power supply, an IEC power cable and PDU IEC

cables

HPE Rear Cage Kits HPE Apollo 4510 8 Hard Drive Rear Cage Kit 799377-B21

NOTE: This kit is only available for the Apollo 4510 System.

NOTE: This kit supports an additional 8 LFF SSD/HDD

NOTE: This is an FIO option as well as a field-upgradable option after purchasing

system.

HPE Advanced Power Manager

The Advanced Power Manager is an optional rack level solution for the HPE Apollo 4500 Systems which enable server-level DC (or hardware) power on and off and server-level monitoring. In addition, the APM will automatically discover hardware components which are connected into the APM solution.

The APM does not replace rack PDUs, but is designed to enable the utilization of basic, low cost, rack PDUs while providing the functionality of 'switched' PDUs (which provide hardware power on/off of individual servers by turning off the AC power to the power supplies of a given server). Because the servers share power supplies to optimize power efficiency, using 'switched' PDUs to turn off all the power supplies in the chassis will result in the loss of all server nodes in that chassis. The APM solves this by allowing server node-level hardware power on/off of the DC power to the individual server node motherboards.

HPE Advanced Power Manager Kit 741192-B21

HPE Insight Software HPE Insight Control

HPE Insight Control including 1yr 24x7 TSU E-LTU C6N28ABE

NOTE: The Electronic software license is available in EMEA only.

HPE Insight Control including 1yr 24x7 Technical Support and Updates 1-server LTU C6N27A

HPE Insight Management Media Kit

NOTE: Electronic and Flexible-Quantity licenses can be used to purchase multiple licenses with a single activation key.

NOTE: Customer will receive a license entitlement certificate. The license entitlement certificate must be redeemed online or via fax in order to obtain the license activation key(s). Includes one year of 24 x 7 HPE Software Technical Support and Update Service.

NOTE: Licenses ship without media. The HPE Insight Control Media Kit can be

C6N31A

Configuration Information - Factory Integrated Models

ordered separately, or can be downloaded at:

http://www.hpe.com/go/insightupdates

NOTE: For additional license options please see the QuickSpecs at:

http://h18000.www1.hpe.com/products/QuickSpecs/12631_div/12631_div.html

HPE Integrated Lights-Out (iLO)

HPE iLO Scale-Out including 3yr 24x7 Tech Support and Updates Flex Qty E-LTU HPE iLO Scale-Out 3yr 24x7 Tech Support and Updates Flexible Quantity LTU HPE iLO Scale-Out including 3yr 24x7 Tech Support and Updates Tracking LTU HPE iLO Scale-Out including 1yr 24x7 Tech Support and Updates Flex Qty E-LTU HPE iLO Scale-Out 1yr 24x7 Tech Support and Updates Flexible Quantity LTU HPE iLO Scale-Out including 1yr 24x7 Tech Support and Updates Tracking LTU

NOTE: Electronic and Flexible-Quantity licenses can be used to purchase multiple licenses with a single set of activation keys.

NOTE: For additional license options please see the QuickSpecs at:

http://h18000.www1.hpe.com/products/QuickSpecs/13019_div/13019_div.html

HPE Integrated Lights-Out (iLO) Advanced for ProLiant

HPE iLO Advanced including 1yr 24x7 Technical Support and Updates E-LTU

NOTE: The Electronic software license is available in EMEA only.

HPE iLO Advanced including 3yr 24x7 Technical Support and Updates E-LTU

NOTE: The Electronic software license is available in EMEA only.

HPE iLO Advanced including 1yr 24x7 Technical Support and Updates 1-server LTU 512485-B21 HPE iLO Advanced including 3yr 24x7 Tech Support and Updates 1-server LTU BD505A

NOTE: For additional license options please see the QuickSpecs at:

http://h18004.www1.hpe.com/products/QuickSpecs/14276_div/14276_div.html

NOTE: For more information, visit: http://www.hpe.com/go/ilo

High Performance Clusters

HPE Cluster Management Utility

HPE Insight Cluster Management Utility 1yr 24x7 Flexible LTU QL803B HPE Insight Cluster Management Utility 3yr 24x7 Flexible LTU BD476A

NOTE: These part numbers can be used to purchase one certificate for multiple licenses and support with a single activation key. Each license is for one node (server). Customer will receive a printed end user license agreement and license

entitlement certificate via physical shipment. The license entitlement certificate must be redeemed online in order to obtain a license key. Customer also will receive a support agreement. HPE Insight Cluster Management Utility Media

BD476AAE HPE Insight Cluster Management Utility 3yr 24x7 Flexible E-LTU HPE Insight Cluster Management Utility 1yr 24x7 Flexible E-LTU **QL803BAF**

NOTE: For additional license kits please see the QuickSpecs at:

http://h18004.www1.hpe.com/products/QuickSpecs/12612_div/12612_div.html

HPE PCIe Workload Accelerator Options

Value Endurance (VE) PCIe Workload Accelerators

HPE 1.3TB HH/HL Value Endurance (VE) PCIe Workload Accelerator 763834-B21

BD477A

BD776AAE

BD776A

BD777A

BD778A

BD779A

E6U59ABE

E6U64ABE

BD778AAE

LIDE 16TD LILL/LIL Value Endurance (VE) DCIe Workland Accelerator

HPE 1.0TB HH/HL Light Endurance (LE) PCIe Workload Accelerator

Configuration Information - Factory Integrated Models

THE 1.01 B HIT/TIL Value Effaulatice (VE) Hale Workload Accelerator	/03030-DZ1
HPE 3.2TB HH/HL Value Endurance (VE) PCIe Workload Accelerator	763838-B21

Light Endurance (LE) PCIe Workload Accelerators

HPE 1.3TB HH/HL Light Endurance (LE) PCle Workload Accelerator	775668-B21
HPE 2.6TB HH/HL Light Endurance (LE) PCIe Workload Accelerator	775670-B21

HPE Trusted Platform Module Option

HPE Trusted Platform Module 2.0 Kit 745823-B21

NOTE: The TPM (Trusted Platform Module) is a microcontroller chip that can securely store artifacts used to authenticate the server platform. These artifacts can include passwords, certificates and encryption keys. Windows® BitLocker™ Drive Encryption (BitLocker) is a data protection feature available in Windows Server® 2008, BitLocker leverages the enhanced security capabilities of a Trusted Platform Module (TPM) version 1.2 and 2.0. The TPM works with BitLocker to help protect user data and to ensure that a server running Windows Server 2008 has not been tampered with while the system was offline. For more information about TPM, including a white paper, go to: http://www.hp.com/go/TPM. NOTE: ProLiant OS pre-installed units will come with the partition required for TPM deployment.

NOTE: The TPM key is unique to every TPM deployed server and must be retained. Misplacing or losing the key could result in data loss.

Optional Software

HPE Security

HPE SmartCache No Media 24x7 Technical Support 1-server LTU

D7S27A

HPE SmartCache No Media 24x7 Technical Support Flexible LTU HPE SmartCache No Media 24x7 Technical Support E-LTU

D7S27AAE

D7S26A

747074 D21

775666-B21

488069-B21

NOTE: Please see the QuickSpecs for Technical Specifications and additional

information:

http://h18000.www1.hp.com/products/QuickSpecs/14532_div/14532_div.html

(SmartCache)

HPE Power Cords

NOTE: HPE ProLiant servers ships with an IEC-IEC power cord used for rack mounting with Power Distribution Units (PDUs).

HPE C13 - C14 WW 250V 10A Gray 0.7m Jumper Cord	AOKO3A
HPE C13 - C14 WW 250V 10A Gray 1.37m Jumper Cord	AOKO4A
HPE C13 - SEV 1011 CH 250V 10Amp 1.83m Power Cord	AF565A
HPE C13 - DK-2.5A DK 250V 10Amp 1.83m Power Cord	AF566A
HPE C13 - CEE-VII EU 250V 10Amp 1.83m Power Cord	AF568A
HPE C13 - SI-32 IL 250V 10Amp 1.83m Power Cord	AF564A
HPE C13 - NBR-14136 BR 250V 10Amp 1.83m Power Cord	AF591A
HPE C13 - BS-1363A UK/HK/SG 250V 10Amp 1.83m Power Cord	AF570A
HPE C13 - CEI-23-50 IT/CL 250V 10Amp 1.83m Power Cord	AF571A
HPE C13 - C14 WW 250V 10Amp 2.0m Jumper Cord	AOKO2A

HPE C13 - IS-1293 IN 250V 10Amp HV 2.5m Power Cord	SG579A
HPE C13 - AS3112-3 AU 250V 10Amp 2.5m Power Cord	AF569A
HPE C13 - SABS-164 ZA 250V 10Amp 2.5m Power Cord	AF567A
HPE C13 - JIS C8303 JP 100V 12Amp 2.0m Power Cord	AF572A
HPE C13 - C14 WW 250V 10A Gray 3.0m Jumper Cord	AOKO6A
HPE C13 - Nema 6-15P US 250V 15A JP 3.6m Power Cord	AON33A
HPE C13 - GB-1002 CN 250V 10Amp 1.83m Power Cord	AF557A
HPE C13 - KSC- 8305 KR 250V 10Amp 1.83m Power Cord	AF560A
HPE C13 - CNS-690 TW 110V 13Amp 1.83m Power Cord	AF561A
HPE C13 - Nema 5-15P TH/PH 250V 10Amp 1.83m Power Cord	AF559A
HPE C13 - Nema 5-15P US/CA 110V 10Amp 1.83m Power Cord	AF556A
HPE C13 - IS-1293 IN 240V 6Amp LV 2.0m Power Cord	AF562A
HPE C13 - IRAM -2073 AR 250V 10A 2.5m Power Cord	AF558A
HPE C13 - C14 WW 250V 10Amp Flint Gray 2.0m Jumper Cord	AF573A
HPE Rack-mountable UPS	
UDE D1500 C7 Unintersyntible Dewey Cumply (UDS)	

HPE Uninterruptible Power Systems

HPE R1500 G3 Uninterruptible Power Supply (UPS)

HPE R1.5kVA G3 1U NA Uninterruptible Power System	AF469A
HPE R1.5kVA G3 1U JP/TW Uninterruptible Power System	AF470A
HPE R1.5kVA G3 1U INTL Uninterruptible Power System	AF471A

NOTE: Please see the QuickSpecs for additional information:

http://h18000.www1.hpe.com/products/QuickSpecs/14059_div/14059_div.html (Worldwide)

HPE R/T3000 G2 Uninterruptible Power System (UPS)

HPE R/T3000 G2 2U L530 Low Voltage NA/JP Uninterruptible Power System	AF466A
HPE R/T3000 G2 2U L620 High Voltage NA/JP Uninterruptible Power System	AF467A
HPE R/T3000 G2 2U Detachable Cord High Voltage INTL Uninterruptible Power	AF468A
System	

NOTE: Please see the QuickSpecs for additional information:

http://h18000.www1.hpe.com/products/QuickSpecs/14058_div/14058_div.html (Worldwide)

R5000 Uninterruptible Power System (UPS)

HPE R5000 3U IEC309-32A High Voltage INTL Uninterruptible Power System	AF461A
HPE R5000 3U L630 High Voltage NA/JP Uninterruptible Power System	AF460A

NOTE: Please see the QuickSpecs for additional information:

http://h18000.www1.hpe.com/products/QuickSpecs/14109_div/14109_div.html (Worldwide)

R7000 Uninterruptible Power System (UPS)

HPE R7000 4U 50A High Voltage NA/JP Uninterruptible Power System	AF462A
HPE R7000 4U IEC-32A High Voltage INTL Uninterruptible Power System	AF463A
NOTE: Please see the QuickSpecs for additional information:	

http://h18000.www1.hpe.com/products/QuickSpecs/14110_div/14110_div.html

(Worldwide)

NOTE: For additional information on Hewlett Packard Enterprise Uninterruptible

Power Systems please go to: http://www.hp.com/servers/rackups.

NOTE: For additional information on sizing your server, please reference:

http://www.upssizer.com.

NOTE: Please see the UPS and PDU cable matrix's on the HPE Power Protection and Management page. Under Power Cords, click on the "HPE Power Cord Matrix" link. That link will list cable descriptions, requirements, and specifications for UPS and PDU units. Please see the following link:

http://www.hp.com/products/powercords.

HPE Basic Power Distribution Units (bPDU)

HPE Basic Power Distribution Unit: 1U/0U Version	
HPE Basic 1.9kVA/L5-20P 16A/120V Outlets (12) 5-20R/Horizontal NA/JP PDU	H5M54A
HPE Basic 3.6kVA/60320 C20 Detachable 16A/230V Outlets (12) C13/Horizontal WW PDU	H5M56A
HPE Basic Power Distribution Unit: Half Height Version	

HPE Basic 2.8kVA/L5-30P 24A/120V Outlets (18) 5-20R/Vertical NA/JP PDU H5M55A HPE Basic 4.9kVA/60320 C20 Detachable 16A/230V Outlets (20) C13/Vertical WW H5M57A PDU

HPE Basic 4.9kVA/L6-30P 24A/208V Outlets (20) C13/Vertical NA/JP PDU	H5M58A
HPE Basic 7.3kVA/60309 5-wire 32A/230V Outlets (20) C13/Vertical INTL PDU	H5M68A
HPE Basic 3Ph 8.6kVA/L15-30P 24A/208V Outlets (18) C13/Vertical NA/JP PDU	H5M61A

HPE Basic Power Distribution Unit: Mid Height Version HPE Basic 4.9kVA/L6-30P 24A/208V Outlets (24) C13 (6) C19/Vertical NA/JP PDU LIPE Basic 77/LVA (40700 7 mire 73A/270V Outlets (24) C17 (4) C10 (40 mire LINE)

HPE Basic 7.3kVA/60309 3-wire 32A/230V Outlets (24) C13 (6) C19/Vertical INTL
PDU
HPE Basic 8.3kVA/CS8265C 40A/208V Outlets (30) C13 (6) C19/Vertical NA PDU

THE Basic 0.5KV/V C50205C 40/V200V Outlets (50) C15 (6) C17/ VCHICAL (V/T BO	
HPE Basic 11kVA/60309 63A 3-wire 48A/230V Outlets (30) C13 (6) C19/Vertical INTL	
PDU	

HPE Basic 9.2kVA/50A Terminal Block 40A/230V Outlets (30) C13 (6) C19/Vertical	
WW PDU	

HPE Basic 3Ph 5./kVA/ L21-20P 16A/120-208V Outlets (24) C13 (3) 5-20R/V	erfical
NA/JP PDU	

HPE Basic 3Ph 8.6kVA/L21-30P 24A/120-208V Outlets (24) C13 (3) C19 (3) 5-	
20R/Vertical NA/JP PDU	

HPE Basic 3Ph 8.6kVA/L15-30P 24A/208V	Outlets (24) C13 (6) C19/Vertical NA/JP
PDU	

HPE	Basic 3Ph TikVA/60309 5-wire	16A/23UV Outlets	(24) C13 (6) C19/Ver1	ical IIV I L
PDU				

HPE Basic Power Distribution Unit: Full Height Version

HPE Basic 3Ph 11kVA/60309 5-wire 16A/230V Outlets (36) C13 (6) C19/Vertical INTL
PDU

H5M73A

H5M59A H5M70A

H5M60A H5M71A

H5M75A

H5M63A

H5M64A

H5M62A

H5M72A

Page 37

Configuration Information - Factory Integrated Models

HPE Basic 3Ph 11kVA/60309 16A/240V Outlets (36) C13 (6) C19/Vertical NA PDU

H5M67A

HPE Basic Power Distribution Unit: 480/277 Volt Version

HPE 13.2kVA 480 Volt IEC309 30A 3-Phase Input (15 Outlet) NA Basic PDU

H3X07A

HPE 19.9kVA 480 Volt IEC309 30A 3-Phase Input (30 Outlet) NA Basic PDU

H3X08A

NOTE: Please see the QuickSpecs for Technical Specifications and additional information:

http://h18000.www1.hpe.com/products/QuickSpecs/14557_div/14557_div.html

(Worldwide)

NOTE: Additional HPE Power Distribution Units are available. For a complete list of all HPE PDUs and additional information please visit:

http://www.hp.com/go/rackandpower

HPE Remote Monitori
Power Distribution
Units (mPDU)

ng	HPE Remote Monitored Power Distribution Unit: 1U Version	
	HPE Metered 2.8kVA/L5-30P 24A/120V Outlets (12) 5-20R/Horizontal NA/JP PDU	D9N43A
	HPE Metered 3.6kVA/60320 C20 Detachable 16A/230V Outlets (12) C13/Horizontal WW PDU	D9N46A
	HPE Metered 4.9kVA/L6-30P 24A/208V Outlets (12) C13/Horizontal NA/JP PDU	D9N44A
	HPE Remote Monitored Power Distribution Unit: Half Height Version	
	HPE Metered 3.6kVA/60320 C20 Detachable 16A/230V Outlets (16) C13/Vertical WW PDU	D9N45A
	HPE Remote Monitored Power Distribution Unit: Mid Height Version	
	HPE Metered 4.9kVA/L6-30P 24A/208V Outlets (20) C13 (4) C19/Vertical NA/JP PDU	D9N47A
	HPE Metered 7.3kVA/60309 32A 3-wire/230V Outlets (20) C13 (4) C19/Vertical INTL PDU	D9N48A
	HPE Metered 3Ph 8.6kVA/L15-30P 24A/208V Outlets (18) C13 (3) C19/Vertical NA/JP PDU	D9N51A
	HPE Metered 3Ph 5.7kVA/L21-20P 16A/120-208V Outlets (13) C13 (3)5-20R/Vertical NA/JP PDU	D9N52A
	HPE Metered 3Ph 8.6kVA/L21-30P 24A/120-208V Outlets (18) C13 (3) C19 (3) 5-20R/Vertical NA/JP PDU	D9N53A
	HPE Metered 3Ph 11kVA/60309 5-wire 16A/230V Outlets (18) C13 (3) C19/Vertical INTL PDU	D9N55A
	HPE Remote Monitored Power Distribution Unit: Full Height Version	
	HPE Metered 8.3kVA/CS8265C 40A/208V Outlets (30) C13 (3) C19/Vertical NA PDU	D9N49A
	HPE Metered 7.3kVA/60309 32A 3-wire/230V Outlets (32) C13 (4) C19/Vertical INTL PDU	D9N50A
	HPE Metered 3Ph 11kVA/60309 5-wire 16A/230V Outlets (30) C13 (3) C19/Vertical INTL PDU	D9N57A
	HPE Metered 3Ph 14.4kVA/CS8365C 40A/208V Outlets (12) C13 (12) C19/Vertical NA/JP PDU	D9N58A
	HPE Metered 3Ph 16.6kVA/60309 32A-30A 5-wire 24A/230V Outlets (30) C13 (3) C19/Vertical NA/JP PDU	D9N61A
	HPE Metered 3Ph 17.3kVA/60309 60A 4-wire 48A/208V Outlets (24) C13 (3)	D9N54A

HPE Apollo 4500 System

D9N56A

D9N62A

D9N63A

E2D53A

Configuration Information - Factory Integrated Models

C19/\	ertical/	NA/JP	PDU
-------	----------	-------	-----

HPE Metered 3Ph 17.3kVA/60309 60A 4-wire 48A/208V Outlets (12) C13 (12) D9N59A C19/Vertical NA/JP PDU

HPE Metered 3Ph 22kVA/60309 5-wire 32A/230V Outlets (12) C13 (12) C19/Vertical D9N60A **INTL PDU**

HPE Metered 3Ph 22kVA/60309 5-wire 32A/230V Outlets (30) C13 (3) C19/Vertical

INTL PDU

HPE Metered 3Ph 16.6kVA/60309 32A-30A 5-wire 24A/230V Outlets (12) C13 (12) C19/Vertical NA/JP PDU

HPE Metered 3Ph 19.9kVA/L22-30P 24A/277V Outlets (30) RF-203P-HPE/Vertical NA PDU

HPE Environmental Sensor for Remote Monitored PDUs

HPE Environmental Sensor for Remote Monitored and Managed PDUs

NOTE: Please see the QuickSpecs for additional information:

http://h18000.www1.hpe.com/products/QuickSpecs/14669_div/14669_div.html (Worldwide)

Power Distribution Units (iPDU)

HPE Intelligent iPDU Core Units

HPE Intelligent Modular 4.9kVA/L6-30P 24A/208V Outlets (6) C19/Horizontal NA/JP PDU	AF520A
HPE Intelligent Modular 8.3kVA/CS8265C 40A/208V Outlets (6) C19/Horizontal NA/JP PDU	AF521A
HPE Intelligent Modular 3Ph 8.6kVA/L15-30P 24A/208V Outlets (6) C19/Horizontal NA/JP PDU	AF522A
HPE Intelligent Modular 3Ph 14.4kVA/CS8365C 40A/208V Outlets (6) C19/Horizontal NA/JP PDU	AF533A
HPE Intelligent Modular 3Ph 17.3kVA/60309 60A 4-wire 48A/208V (6) C19/Horizontal NA/JP PDU	AF523A
HPE 17.3kVA 24A 415V Three Phase L22-30 NA Core Intelligent Power Distribution Unit	AF902A
HPE Intelligent Modular 7.3kVA/60309 3-wire 32A/230V Outlets (6) C19/Horizontal INTL PDU	AF525A
HPE Intelligent Modular 3Ph 11kVA/60309 5-wire 16A/230V Outlets (6) C19/Horizontal INTL PDU	AF526A
HPE Intelligent Modular 3Ph 22kVA/60309 5-wire 32A/230V Outlets (6) C19/Horizontal INTL PDU	AF527A
HPE Intelligent Modular 3Ph 17.3kVA/IEC 60309 60A 4-wire 48A/208V (12) C19/Horizontal NA/JP PDU	AF535A
HPE Intelligent Modular 3Ph 17.3kVA/IEC 60309 30A 5-wire 24A/240V (12) C19/Horizontal NA/JP PDU	AF537A
HPE Intelligent Modular 3Ph 22kVA/60309 5-wire 32A/230V Outlets (12) C19/Horizontal INTL PDU	AF538A
iPDU Kits with Standard Extension Bars	

HPE Intelligent Modular 4.9kVA/L6-30P 24A/208V Outlets (20) C13 (6) C19/Horizontal NA/JP PDU AF531A HPE Intelligent Modular 3Ph 8.6kVA/L15-30P 24A/208V Outlets (20) C13 (6) C19/Horizontal NA/JP AF532A PDU

HPE Intelligent Modular 7.3kVA/60309 3-wire 32A/230V Outlets (6) C19/Horizontal INTL PDU Kit iPDU Extension Bars

HPE 5xC13 Intelligent PDU Extension Bar G2 Kit AF547A HPE 5xC13 Outlets Power and UID LEDs Pair Standard Extension Bar AF528A

NOTE: Please see the QuickSpecs for Technical Specifications and additional information:

AF534A

Page 39

Configuration Information - Factory Integrated Models

http://h18000.www1.hpe.com/products/QuickSpecs/13650_div/13650_div.html

(Worldwide)

NOTE: Additional HPE Power Distribution Units are available. For a complete list of all HPE PDUs and additional information please visit: http://www.hp.com/go/rackandpower.

HPE DiskHPE D6000 Dual I/O Module Disk EnclosureQQ695AStorageHPE D6020 Enclosure with Dual I/O ModulesK2Q28ASystemsNOTE: Please see

http://h20565.www2.hpe.com/hpsc/doc/public/display?sp4ts.oid=5306918&docId=emr_na-c03502134&docLocale=en_US for D6000 cabling information.

HPE Rack Series HPE Intelligent Rack Series

HPE 36U 600mm x 1200mm Enterprise Pallet Rack

HPE 36U 600mm x 1200mm Enterprise Shock Rack

HPE 42U 600mm x 1200mm Enterprise Pallet Rack

HPE 42U 600mm x 1200mm Enterprise Shock Rack

HPE 47U 600mm x 1200mm Enterprise Pallet Rack

HPE 47U 600mm x 1200mm Enterprise Pallet Rack

BW913A

HPE 47U 600mm x 1200mm Enterprise Shock Rack

BW914A

NOTE: Rack chosen is required to have a depth of 1200mm to provide space for cable management arm at the rear of the chassis and host PDU in the rear of the rack. **NOTE:** Please see the QuickSpecs for Technical Specifications such as height, width, depth, weight and color::

$\underline{http://h18000.www1.hpe.com/products/QuickSpecs/14223_div/14223_div.html}$

(Worldwide)

NOTE: For additional information regarding Rack Cabinets, please see the following URL:

http://www.hpe.com/go/rackandpower

HPE Rack Options

HPE TFT7600 G2 KVM Console Rackmount Keyboard US Monitor HPE TFT7600 G2 KVM Console Rackmount Keyboard UK Monitor AZ871A HPE TFT7600 G2 KVM Console Rackmount Keyboard DE Monitor AZ872A HPE TFT7600 G2 KVM Console Rackmount Keyboard FR Monitor AZ873A HPE TFT7600 G2 KVM Console Rackmount Keyboard IT Monitor AZ874A HPE TFT7600 G2 KVM Console Rackmount Keyboard ES Monitor AZ875A HPE TFT7600 G2 KVM Console Rackmount Keyboard DK Monitor AZ876A HPE TFT7600 G2 KVM Console Rackmount Keyboard DK Monitor AZ877A HPE TFT7600 G2 KVM Console Rackmount Keyboard NO Monitor AZ878A HPE TFT7600 G2 KVM Console Rackmount Keyboard SE/FI Monitor AZ878A HPE TFT7600 G2 KVM Console Rackmount Keyboard CH Monitor AZ878A HPE TFT7600 G2 KVM Console Rackmount Keyboard PT Monitor AZ880A HPE TFT7600 G2 KVM Console Rackmount Keyboard BE Monitor AZ881A HPE TFT7600 G2 KVM Console Rackmount Keyboard JP Monitor AZ882A HPE TFT7600 G2 KVM Console Rackmount Keyboard JP Monitor AZ883A	HPE TFT7600 G2 KVM Console and Monitor (TFT7600 G2)	
HPE TFT7600 G2 KVM Console Rackmount Keyboard DE Monitor AZ873A HPE TFT7600 G2 KVM Console Rackmount Keyboard FR Monitor AZ874A HPE TFT7600 G2 KVM Console Rackmount Keyboard IT Monitor AZ874A HPE TFT7600 G2 KVM Console Rackmount Keyboard ES Monitor AZ875A HPE TFT7600 G2 KVM Console Rackmount Keyboard DK Monitor AZ876A HPE TFT7600 G2 KVM Console Rackmount Keyboard NO Monitor AZ877A HPE TFT7600 G2 KVM Console Rackmount Keyboard SE/FI Monitor AZ878A HPE TFT7600 G2 KVM Console Rackmount Keyboard CH Monitor AZ879A HPE TFT7600 G2 KVM Console Rackmount Keyboard PT Monitor AZ880A HPE TFT7600 G2 KVM Console Rackmount Keyboard BE Monitor AZ881A HPE TFT7600 G2 KVM Console Rackmount Keyboard JP Monitor AZ881A	HPE TFT7600 G2 KVM Console Rackmount Keyboard US Monitor	AZ870A
HPE TFT7600 G2 KVM Console Rackmount Keyboard FR Monitor AZ873A HPE TFT7600 G2 KVM Console Rackmount Keyboard IT Monitor AZ874A HPE TFT7600 G2 KVM Console Rackmount Keyboard ES Monitor AZ875A HPE TFT7600 G2 KVM Console Rackmount Keyboard DK Monitor AZ876A HPE TFT7600 G2 KVM Console Rackmount Keyboard NO Monitor AZ877A HPE TFT7600 G2 KVM Console Rackmount Keyboard SE/FI Monitor AZ878A HPE TFT7600 G2 KVM Console Rackmount Keyboard CH Monitor AZ879A HPE TFT7600 G2 KVM Console Rackmount Keyboard PT Monitor AZ880A HPE TFT7600 G2 KVM Console Rackmount Keyboard BE Monitor AZ881A HPE TFT7600 G2 KVM Console Rackmount Keyboard JP Monitor AZ882A	HPE TFT7600 G2 KVM Console Rackmount Keyboard UK Monitor	AZ871A
HPE TFT7600 G2 KVM Console Rackmount Keyboard IT Monitor AZ875A HPE TFT7600 G2 KVM Console Rackmount Keyboard ES Monitor AZ875A HPE TFT7600 G2 KVM Console Rackmount Keyboard DK Monitor AZ876A HPE TFT7600 G2 KVM Console Rackmount Keyboard NO Monitor AZ877A HPE TFT7600 G2 KVM Console Rackmount Keyboard SE/FI Monitor AZ878A HPE TFT7600 G2 KVM Console Rackmount Keyboard CH Monitor AZ879A HPE TFT7600 G2 KVM Console Rackmount Keyboard PT Monitor AZ880A HPE TFT7600 G2 KVM Console Rackmount Keyboard BE Monitor AZ881A HPE TFT7600 G2 KVM Console Rackmount Keyboard JP Monitor AZ882A	HPE TFT7600 G2 KVM Console Rackmount Keyboard DE Monitor	AZ872A
HPE TFT7600 G2 KVM Console Rackmount Keyboard ES Monitor AZ875A HPE TFT7600 G2 KVM Console Rackmount Keyboard DK Monitor AZ876A HPE TFT7600 G2 KVM Console Rackmount Keyboard NO Monitor AZ877A HPE TFT7600 G2 KVM Console Rackmount Keyboard SE/FI Monitor AZ878A HPE TFT7600 G2 KVM Console Rackmount Keyboard CH Monitor AZ879A HPE TFT7600 G2 KVM Console Rackmount Keyboard PT Monitor AZ880A HPE TFT7600 G2 KVM Console Rackmount Keyboard BE Monitor AZ881A HPE TFT7600 G2 KVM Console Rackmount Keyboard JP Monitor AZ882A	HPE TFT7600 G2 KVM Console Rackmount Keyboard FR Monitor	AZ873A
HPE TFT7600 G2 KVM Console Rackmount Keyboard DK Monitor AZ876A HPE TFT7600 G2 KVM Console Rackmount Keyboard NO Monitor AZ877A HPE TFT7600 G2 KVM Console Rackmount Keyboard SE/FI Monitor AZ878A HPE TFT7600 G2 KVM Console Rackmount Keyboard CH Monitor AZ879A HPE TFT7600 G2 KVM Console Rackmount Keyboard PT Monitor AZ880A HPE TFT7600 G2 KVM Console Rackmount Keyboard BE Monitor AZ881A HPE TFT7600 G2 KVM Console Rackmount Keyboard JP Monitor AZ882A	HPE TFT7600 G2 KVM Console Rackmount Keyboard IT Monitor	AZ874A
HPE TFT7600 G2 KVM Console Rackmount Keyboard NO Monitor AZ877A HPE TFT7600 G2 KVM Console Rackmount Keyboard SE/FI Monitor AZ878A HPE TFT7600 G2 KVM Console Rackmount Keyboard CH Monitor AZ879A HPE TFT7600 G2 KVM Console Rackmount Keyboard PT Monitor AZ880A HPE TFT7600 G2 KVM Console Rackmount Keyboard BE Monitor AZ881A HPE TFT7600 G2 KVM Console Rackmount Keyboard JP Monitor AZ882A	HPE TFT7600 G2 KVM Console Rackmount Keyboard ES Monitor	AZ875A
HPE TFT7600 G2 KVM Console Rackmount Keyboard SE/FI Monitor HPE TFT7600 G2 KVM Console Rackmount Keyboard CH Monitor HPE TFT7600 G2 KVM Console Rackmount Keyboard PT Monitor AZ880A HPE TFT7600 G2 KVM Console Rackmount Keyboard BE Monitor AZ881A HPE TFT7600 G2 KVM Console Rackmount Keyboard JP Monitor AZ882A	HPE TFT7600 G2 KVM Console Rackmount Keyboard DK Monitor	AZ876A
HPE TFT7600 G2 KVM Console Rackmount Keyboard CH Monitor HPE TFT7600 G2 KVM Console Rackmount Keyboard PT Monitor AZ880A HPE TFT7600 G2 KVM Console Rackmount Keyboard BE Monitor AZ881A HPE TFT7600 G2 KVM Console Rackmount Keyboard JP Monitor AZ882A	HPE TFT7600 G2 KVM Console Rackmount Keyboard NO Monitor	AZ877A
HPE TFT7600 G2 KVM Console Rackmount Keyboard PT Monitor HPE TFT7600 G2 KVM Console Rackmount Keyboard BE Monitor HPE TFT7600 G2 KVM Console Rackmount Keyboard JP Monitor AZ881A AZ882A	HPE TFT7600 G2 KVM Console Rackmount Keyboard SE/FI Monitor	AZ878A
HPE TFT7600 G2 KVM Console Rackmount Keyboard BE Monitor AZ881A HPE TFT7600 G2 KVM Console Rackmount Keyboard JP Monitor AZ882A	HPE TFT7600 G2 KVM Console Rackmount Keyboard CH Monitor	AZ879A
HPE TFT7600 G2 KVM Console Rackmount Keyboard JP Monitor AZ882A	HPE TFT7600 G2 KVM Console Rackmount Keyboard PT Monitor	AZ880A
	HPE TFT7600 G2 KVM Console Rackmount Keyboard BE Monitor	AZ881A
HPE TFT7600 G2 KVM Console Rackmount Keyboard RU Monitor AZ883A	HPE TFT7600 G2 KVM Console Rackmount Keyboard JP Monitor	AZ882A
	HPE TFT7600 G2 KVM Console Rackmount Keyboard RU Monitor	AZ883A
HPE TFT7600 G2 KVM Console Rackmount Keyboard Intl Monitor AZ884A	HPE TFT7600 G2 KVM Console Rackmount Keyboard Intl Monitor	AZ884A
HPE TFT7600 G2 KVM Console Rackmount Keyboard US TAA Monitor AZ885A	HPE TFT7600 G2 KVM Console Rackmount Keyboard US TAA Monitor	AZ885A

AF616A

Configuration Information - Factory Integrated Models

NOTE: Please see the QuickSpecs for Technical Sp	pecifications and additional information:
---	---

http://h18000.www1.hpe.com/products/QuickSpecs/13731_div/13731_div.htr
--

HPE Server Console Switches

HPF Server Console 0x2x8 Port Analog Switch

THE SERVER CONSOLE ONE NOT A MILE OF STATE OF THE SERVER O	, 11 0 10, 1
HPE Server Console 0x2x16 Port Analog Switch	AF617A
HPE TAA 0x2x16xKVM Server Console G2 Switch	AF626A

NOTE: Please see the QuickSpecs for Technical Specifications and additional information:

http://h18000.www1.hp.com/products/QuickSpecs/11834_div/11834_div.html (Worldwide)

HPE Server Console Switch G2 with Virtual Media & CAC

HPE 0x2x16 KVM Server Console Switch G2 with Virtual Media CAC Software	AF618A
HPE 0x2x32 KVM Server Console Switch G2 with Virtual Media CAC Software	AF619A
KVM USB Cnsl Itfc Adapter 1PK ALL	336047-B21

NOTE: Please see the QuickSpecs for Technical Specifications and additional information:

http://h18000.www1.hpe.com/products/QuickSpecs/13475_div/13475_div.html (Worldwide)

HPE IP Console Switch G2 with Virtual Media & CAC

HPE 1x4 USB/PS2 KVM Console Switch	AF611A
HPE 1x1Ex8 KVM IP Console Switch G2 with Virtual Media CAC Software	AF620A
HPE 2x1Ex16 KVM IP Console Switch G2 with Virtual Media CAC Software	AF621A
HPE 4x1Ex32 KVM IP Console Switch G2 with Virtual Media CAC Software	AF622A

NOTE: Please see the QuickSpecs for Technical Specifications and additional information

Scality RING Capacity Expansion Professional Services per TB of Usable Capacity Expansion E-

http://h18000.www1.hpe.com/products/QuickSpecs/13474_div/13474_div.html (Worldwide)

HPE 32GB microSD Enterprise Mainstream Flash Media Kit 700139-B21

NOTE: For more information, customer/resellers can contact:

http://www.hpe.com/services/carepack

LTU

HPE RA for MS Exchange 13 Apollo 4000	P9B84A
Scality RING Single Site Perpetual License per TB (Min 200TB) E-LTU for Hewlett Packard Enterprise servers	P8Y89AAE
Scality RING Single Site Hardware Lifetime License per TB (Min 200TB) E-LTU for Hewlett Packard Enterprise servers	P8Y90AAE
Scality RING Geo Perpetual License per TB (Min 200TB) E-LTU for Hewlett Packard Enterprise	P8Y91AAE
servers	
Scality RING Geo Hardware Lifetime License per TB (Min 200TB) E-LTU for Hewlett Packard Enterprise servers	P8Y92AAE
Scality RING Connector for Email App (per TB) from 200TB up to 1000TB E-LTU	P8Y93AAE
Scality RING Engineer Professional Services (per Day) E-LTU	P8Y94AAE
Scality RING Installation Package (up to 3 Geographical Sites) E-LTU	P8Y95AAE

P8Y96AAE

Software Solutions

Configuration Information - Factory Integrated Models

Scality RING Paid POC 5-10 Days Scality Engineer on Site E-LTU	P8Y97AAE
Scality RING Advanced 3-day Operation Training with Scality Engineer E-LTU	P8Y98AAE
Scality RING Certification Course (base) per Person E-LTU	P8Y99AAE
Scality RING Dedicated Care Service - Yearly Fee E-LTU	P8Z00AAE
Scality RING 24/7 Maintenance and Support per TB (Min 200TB) per year E-LTU for Hewlett	P8Z01AAE
Packard Enterprise servers	
Intel® Enterprise Edition for Lustre Software Level 1-3 1yr Subscription and Support E-LTU	P9L65AAE
Intel® Enterprise Edition for Lustre Software Level 1-3 3yr Subscription and Support E-LTU	P9L67AAE
Intel® Enterprise Edition for Lustre Software Level 1-3 5yr Subscription and Support E-LTU	P9L68AAE
NOTE: SKUs P9L65AAE, P9L67AAE, and P9L68AAE are for WW, except China and India	
Intel® Enterprise Edition for Lustre SW Emerging Markets Level 1-3 1yr Subscription and Support E-LTU	P9L69AAE
Intel® Enterprise Edition for Lustre SW Emerging Markets Level 1-3 3yr Subscription and Support E-LTU	P9L70AAE
NOTE: SLUs P9L69AAE and P9L70AAE are for China and India only	
Hortonworks Data Platform (HDP) Enterprise Subscription 4 N/50TB Raw Strg 1yr 24x7 Supp E-LTU	F5Z52AAE
Cloudera Enterprise Basic Edition 1 Year Subscription per Node 24x7 Support Physical LTU	G7M27A
Cloudera Enterprise Basic Edition 1 Year Subscription per Node 24x7 Support E-LTU	G7M27AAE
Cloudera Enterprise Basic Edition 1 Year Subscription per Node 8x5 Support Physical LTU	G7M28A
Cloudera Enterprise Basic Edition 1 Year Subscription per Node 8x5 Support E-LTU	G7M28AAE
Cloudera Enterprise Data Hub Edition 1 Year Subscription per Node 24x7 Support Physical LTU	G7M29A
Cloudera Enterprise Data Hub Edition 1 Year Subscription per Node 24x7 Support E-LTU	G7M29AAE
Cloudera Enterprise Data Hub Edition 1 Year Subscription per Node 8x5 Support Physical LTU	G7M30A
Cloudera Enterprise Data Hub Edition 1 Year Subscription per Node 8x5 Support E-LTU	G7M30AAE
Cloudera Enterprise Data Hub Edition 1 Year Subscription per Node 24x7 Premium E-LTU	G7M31AAE
Hortonworks Data Platform (HDP) Enterprise Plus Subscription 4 N/50TB Raw Strg 1yr 24x7 Supp LTU	JP408A
Hortonworks Data Platform (HDP) Enterprise Plus Subscription 4 N/50TB Raw Strg 1yr 24x7 Supp E-LTU	JP408AAE
Cloudera Enterprise 1 year Subscription 24x7 Support Flex LTU	L4Z37A
Cloudera Enterprise 1 Year Subscription 24x7 Support Flex E-LTU	L4Z37AAE
HPE 3 year Foundation Care 24x7 Apollo 4530 Service	U8LY6E
HPE 3 year Foundation Care 24x7 wDMR Apollo 4530 Service	U8LY7E
HPE 3 year Foundation Care 24x7 wCDMR Apollo 4530 Service	U8LY8E
HPE 3 year Proactive Care 24x7 Apollo 4530 Service	U8LY9E
HPE 3 year Proactive Care 24x7 with DMR Apollo 4530 Service	U8LZ0E
HPE 3 year Proactive Care 24x7 with CDMR Apollo 4530 Service	U8LZ1E
HPE Install ProLiant SL6000 Service	UR285E

Configuration Information - Factory Integrated Models

HPE Installation and Startup SL6000 Service	UR286E
HPE 3 year Foundation Care 24x7 Apollo 4510 Service	U8MS0E
HPE 3 year Proactive Care Next business day Apollo 4510 Service	U8MR4E
HPE 3 year Foundation Care Next business day Apollo 4510 Service	U8MR1E
HPE 3 Year Foundation Care 24x7 Apollo 4520 Service	H0YX7E
HPE 3 Year Proactive Care Next Business Day Apollo 4520 Service	H0YX1E
HPE 3 Year Foundation Care Next Business Day Apollo 4520 Service	H0YW8E
HPE 3 year Foundation Care 24x7 Apollo 4530 Service	U8LY6E
HPE 3 year Proactive Care Next business day Apollo 4530 Service	U8LY0E
HPE 3 year Foundation Care Next business day Apollo 4530 Service	U8LX7E

Memory

HPE Apollo 4530, Apollo 4520, and Apollo 4510 Systems

NOTE: Memory configurations listed do not apply to "Factory Integrated Models". **NOTE:** Chart does not represent all possible memory configurations.

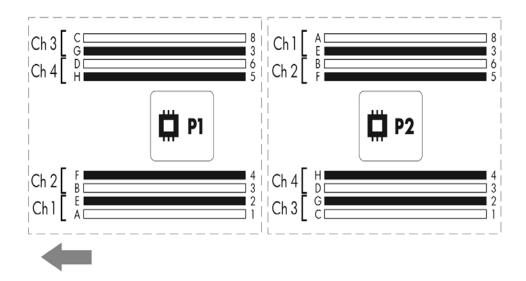
For detailed memory configuration rules and guidelines, please use the Online DDR4 Memory Configuration Tool:

http://www.hp.com/go/ddr4memory-configurator

Memory Subsystem Architecture

Each Intel® Xeon® E5-2600 family processor socket contains four memory channels that support two DIMMs each for a total of eight (8) DIMM per installed processor or a grand total of sixteen (16) DIMMs for the server. Up to 64GB capacity DIMMs are supported for 1024GB of memory (16 DIMM slots x 64GB per DIMM).

DIMM slot and configuration diagrams



Memory population guidelines

General Memory Population Rules and Guidelines:

- Light DIMM slots denote the first slot of a channel. For 1 DPC (DIMM per channel) populate light slots only.
- Install DIMMs only if the corresponding processor is installed.
- If only one processor is installed in a two processor system, only half of the DIMM slots are available.
- To maximize performance, it is recommended to balance the total memory capacity between all installed processors and to load the channels similarly whenever possible.
- Populate DIMMs from heaviest load (dual-rank) to lightest load (single-rank) within a channel. Heaviest load (DIMM with most ranks) within a channel goes furthest from the processor
- The maximum memory speed is a function of the memory type, memory configuration, and processor model.
- The maximum memory capacity is a function of the memory type and number of installed processors.
- HPE memory from previous generation servers is not qualified on the HPE Apollo 4530, Apollo 4520, Apollo 4510 Gen9
 Systems. Certain HPE SmartMemory features such as memory authentication and enhanced performance may not be
 supported.
- To realize the performance memory capabilities listed in this document, HPE SmartMemory is required. For additional information, please see the HPE SmartMemory QuickSpecs at:

http://h18000.www1.hpe.com/products/QuickSpecs/14225_div/14225_div.html(Worldwide)

Memory

DIMM Type	Registered DIMMS for E5-2600 v3 Series Processors (RDIMMs)						
DIMM Rank	Single Rank (1R)		Dual Rank (2R)	Dual Rank (2R)	Quad Rank (4R)		
DIMM Capacity	4GB	8GB	16GB	16GB	32GB		
DIMM Native Speed (MHz)	2133	2133	2133	2133	2133		
Voltage	LV	LV	LV	LV	LV		
		SLOTS THAT	CAN BE POPULATED)			
16 slots server nodes	16	16	16	16	16		
MAXIMUM CAPACITY (GB)*	64	128	256	256	512		
1 DIMM Per Channel	2133	2133	2133	2133	2133		
2 DIMM Per Channel	2133	2133	2133	2133	2133		
Memory Speed by Processor Model	E5-2600 v3 Proces	ssor Models	Supported Memory Speed				
	E5-2603		1600MHz				
	E5-2640v3, E5-263	30v3, E5-2620v3, E	5-2630Lv3	1866MHz			
	E5-2690v3, E5-267 E5-2695v3, E5-266		2133MHz				
DIMM Type		Registered DIM	IMs for E5-2600 v4 Seri	es Processors (RDIM	1Ms)		
DIMM Rank	Single I	Rank (1R)	Dual R	Quad Rank (4R)			
DIMM Capacity	8GB	16GB	32GB	32GB	64GB		
DIMM Native Speed (MHz)	2400	2400	2400	2400	2400		
Voltage	LV	LV	LV	LV	LV		
		SL	OTS THAT CAN BE PO	OPULATED			
16 slots server nodes	16	16	16	16	16		
MAXIMUM CAPACITY (GB)*	128	256	512	512	1024		
1 DIMM Per Channel	2400	2400	2400	2400	2400		
2 DIMM Per Channel	2133	2133	2133	2133	2133		
Memory Speed by	E5-2600 v4 Proce	ssor Models	Supported Memory Speed				
Processor Model	E5-2603		1866MHz				
	E5-2640v3, E5-263	30v3, E5-2620v3, E	2133MHz				
	E5-2690v3, E5-267 E5-2695v3, E5-266		2400MHz				

NOTE: Memory Speed is a function of the processor QBI bus speed.

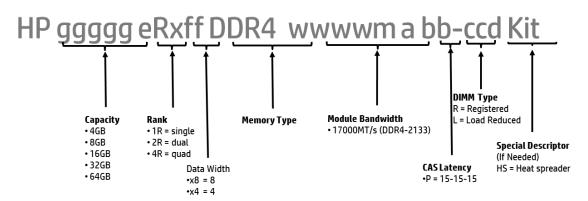
Memory

*Maximum capacity will vary based on individual server platform qualification schedule.

NOTE: Capacity references are rounded to the common Gigabyte Values:

- 4GB = 4096 MB
- 8GB = 8192 MB
- 16GB = 16384 MB
- 32GB = 32768 MB

DDR4 memory options part number decoder



Storage

Apollo 4510 Model Drive IO SAS Port Map for Bulk LFF Storage Area 1x68*:

- Backplane 1 corresponds to drives 1-30 through ports 1A/1B
- If HPE Apollo 4510 8HDD Rear Cage Kit is installed, backplane 1 also corresponds to HDD 65-68
- Backplane 2 corresponds to drives 31-60 through ports 2A/2B
- If HPE Apollo 4510 8HDD Rear Cage Kit is installed, backplane 2 also corresponds to HDD 61-64

NOTE: Drives 61-68 only apply if 8 HDD Option Cage is installed

		68	67	66	65	64	63	62	61		
25	26	27	28	29	30	55	56	57	58	59	60
19	20	21	22	23	24	49	50	51	52	53	54
13	14	15	16	17	18	43	44	45	46	47	48
7	8	9	10	11	12	37	38	39	40	41	42
1	2	3	4	5	6	31	32	33	34	35	36

Front of Chassis

NOTE: This is simple drive zoning

Maximum Storage Capacity - Apollo 4510 Model

Internal 3.2TB (2 x 1.6TB SFF SAS SSD)

(2 SFF Drive Cage)

 Internal
 544TB (68 x 8TB SAS/SATA LFF)

 (68 LFF Drive Cage) M.2
 680GB (2 x 340GB M.2 SSD)

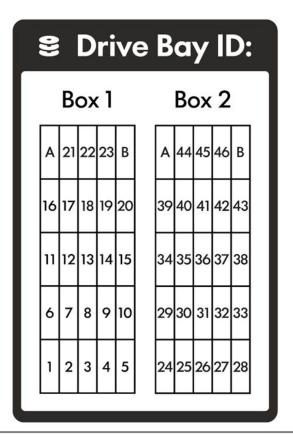
Total 547.9TB

NOTE: This configuration requires a rear cage kit to support 8 additional LFF drives.

Apollo 4520 Model Drive IO SAS Port Map for Bulk LFF Storage Area 2x23*:

- Box 1 corresponds to backplane 1, drives 1-23
- Box 2 corresponds to backplane 2, drives 24-46
- Bays A and B in boxes 1 and 2 are SAS Expander Modules, which allow H240 HBAs for each server to access all 46 drives.
- Apollo 4520 System requires software for failover

Storage



Technical Specifications

System Unit Chassis Dimensions (H x 6.88 x 17.45 x 35in (17.48 x 44.33 x 88.9cm)

> W x D) Add fan extension NOTE: Rack chosen is required to have 1200mm depth to provide space

kit for cable management arm at the rear of the chassis and host PDU in

(with bezel) the rear of the rack.)

Weight Minimum 60 lbs (27.22kg)

(approximate) (empty chassis with all pluggable modules removed, including fans)

> Maximum 220lb (99.8kg)

(all hard drives, power supply, and processor

installed)

Rated Line Voltage 100 to 120 VAC Input Requirements (per power supply)

200 to 240 VAC

Rated Input Current For 1400 W Power Supply:

> 8 A (at 200 VAC). 6.7 A (at 240 VAC) For 800 W Power Supply: 9.4 A (at 100 VAC), 4.5 A (at 240 VAC)

Rated Input Frequency 50 to 60

Power Supply Output (per Maximum Power

power supply)

For 1400 W Power Supply: 1400 W (at 200 to 240 VAC)

For 800W Power Supply: 800W (at 100-240VAC)

Power Specifications To review typical system power ratings use the HPE Power Advisor which

is available via the online tool located at URI:

http://www.hp.com/go/proliant-energy-efficient or

http://www.hp.com/go/hppoweradvisor

Power Supply Output (per Rated Steady-State Power

power supply)

50° to 95° F (10° to 35° C) at sea level with an System Inlet Temperature Operating

> altitude derating of 1.8°F per every 1000 ft (1.0°C per every 304.8 m) above sea level to a maximum of 10,000 ft (3048 m), no direct sustained sunlight. Maximum rate of change is 18°F/hr (10°C/hr). The upper limit may be limited by the type and number of options

installed.

System performance may be reduced if operating with a fan fault or above 86°F

(30°C).

-22° to 140° F (-30° to 60° C) Non-operating

Maximum rate of change is 36°F/hr (20°C/hr).

Technical Specifications

Relative Humidity Operating 10 to 90% relative humidity (Rh), 28°C

(non-condensing) (82.4°F) maximum wet bulb temperature, non-

condensing.

5 to 95% relative humidity (Rh), 38.7°C Non-operating

(101.7°F) maximum wet bulb temperature,

non-condensing.

Altitude Operating 10,000 ft (3048 m). This value may be limited

> by the type and number of options installed. Maximum allowable altitude change rate is

1500 ft/min (457 m/min).

30.000 ft (9144 m). Maximum allowable Non-operating

altitude change rate is 1500 ft/min (457

m/min).

Emissions Classification

(EMC)

Class A FCC Rating

Normative Standards CISPR 22; EN55022; EN55024; FCC CFR 47, Pt

> 15; ICES-003; CNS13438; K22;K24; EN 61000-3-2; EN 61000-3-3; EN 60950-1; IEC 60950-1

NOTE: Product conformance to cited product specifications is based on sample (type) testing, evaluation, or assessment. This product or family of products is eligible to bear the appropriate compliance logos and statements.

HPE Ethernet 1Gb 2-port Network Interface 361i Adapter

10Base-T/100Base-TX/1000Base-TX

Compatibility IEEE 802.3 10Base-T

> IEEE 802.3ab 1000Base-T IEEE 802.3u 100Base-TX IEEE 1588, IEEE 802.1AS

IEEE 802.3az - Energy Efficient Ethernet (EEE)

Data Transfer Method

Controller

PCI Express v 3.0, 8.0 GT/s, 5.0 GT/s and 2.5 GT/s bus speeds for a x1 link.

1350 Powerville

Network Transfer Rate 10Base-T (Half-Duplex) 10 Mb/s per port, 20 Mb/s Combined

10Base-T (Full-Duplex) 20 Mb/s per port, 40 Mb/S Combined 100Base-TX (Half-Duplex) 100 Mb/s per port, 200 Mb/s Combined 100Base-TX (Full-Duplex) 200 Mb/s per port, 400 Mb/s Combined

1000Base-TX (Half and

Full-Duplex)

1000Mb/s per port, 2000 Mb/s Combined

Connector **RJ-45** Cable Support

10Base-T Categories 3, 4 or 5 UTP; up to 328 ft (100 m)

10/100/1000Base-TX Category 5 UTP; up to 328 ft (100 m)

Environment-friendly

End-of-life Management

Products and Approach and Recycling

Hewlett Packard Enterprise offers end-of-life Hewlett Packard Enterprise product return, trade-in, and recycling programs in many geographic areas. For trade-in information, please go to: http://www.hp.com/go/green To recycle your product, please go to: http://www.hp.com/go/green or contact your nearest Hewlett Packard Enterprise sales office. Products

Technical Specifications

returned to Hewlett Packard Enterprise will be recycled, recovered or disposed of in a responsible manner.

The EU WEEE directive (2002/95/EC) requires manufacturers to provide treatment information for each product type for use by treatment facilities. This information (product disassembly instructions) is posted on the Hewlett Packard Enterprise web site at: http://www.hp.com/go/green
These instructions may be used by recyclers and other WEEE treatment facilities as well as Hewlett Packard Enterprise OEM customers who integrate and re-sell Hewlett Packard Enterprise equipment.

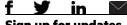
Summary of Changes

Date	Version History	Action	Description of Change
15-Aug-2016	From version 12 to 13	Updated	Updates throughout the QuickSpecs
8-Jul-2016	From version 11 to 12	Updated	Update the wording on the bundles from "4-pack" to "6-pack."
6-Jun-2016	From version 10 to 11	Updated	Update information of processors and overall changes
15-Apr-2016	From version 9 to 10	Changed	Correct some error on disk capacity
31-Mar-2016	From version 8 to 9	Changed	Change formatting and update the configuration, technical specification and other sections on the document, remove obsoletes
16-Feb-2016	From version 7 to 8	Updated	Update the SDD, SATA and processors information.
1-Dec-2015	From version 6 to 7	Updated	Update the memory section of the QuickSpecs
2-Oct-2015	From version 5 to 6	Updated	Update the technical Configuration Information - Factory Integrated Models
28-Aug-2015	From version 4 to 5	Updated	Update images from Apollo 4510 and 4530.
17-Aug-2015	From version 3 to 4	Updated	Updates throughout the QuickSpecs
17-Jun-2015	From version 2 to 3	Changed	Remove non supported items and add carepacks info.
12-June-2015	From version 1 to 2	Changed	Changes in Technical specifications
1-June-2015	Version 1	Created	Create QuickSpecs for HPE Apollo 4500 System

Summary of Changes







Sign up for updates

© Copyright 2016 Hewlett Packard Enterprise Development LP. The information contained herein is subject to change without notice. The only warranties for Hewlett Packard Enterprise products and services are set forth in the express warranty statements accompanying such products and services. Nothing herein should be construed as constituting an additional warranty. Hewlett Packard Enterprise shall not be liable for technical or editorial errors or omissions contained herein.

Microsoft and Windows NT are US registered trademarks of Microsoft Corporation. Unix is a registered trademark of The Open Group.

Intel, the Intel logo, Xeon and Xeon Inside are trademarks of Intel Corporation in the U.S. and other countries.

For hard drives, 1GB = 1 billion bytes. Actual formatted capacity is less.

c04616501 - 15257 - Worldwide - V13 - 15-Aug-2016

Hewlett Packard Enterprise