

THE HIGH GRADE O'BRIEN GOLD PROJECT

GOLD RUNS

IN OUR VEINS

Creating Value In A World Renowned Gold Mining Camp




CAUTIONARY STATEMENT REGARDING FORWARD-LOOKING INFORMATION

Except for historical information certain statements included in this presentation are forward-looking statements within the meaning of Canadian securities laws. Such statements may include words such as "Anticipates", "schedule", "projects", "plans", "targets", "programs", "continues", "estimates", "could", "should", "would" or "will". Forward-looking statements made in this presentation involve significant risks and uncertainties. These risks and uncertainties include the inherent risks involved in the exploration and development of mineral properties. the uncertainties involved in interpreting drilling results and other geological data. fluctuating metal prices. the possibility of project cost overruns or unanticipated costs and expenses. uncertainties relating to the availability and costs of financing needed in the future. and other factors. The Corporation disclaims any intention or obligation to update forward-looking statements if circumstances or management's estimates or opinions should change. The reader is cautioned not to place undue reliance on forward-looking statements.

All references to currency made in this presentation are in Canadian dollars unless otherwise stated.

Richard Nieminen, P.Geo., acts as a Qualified Person as defined in National Instrument 43-101 and has reviewed and approved the technical information in this presentation.





HISTORIC PRODUCTION 1.2M TONNES AT 15.25 G/T AU FOR 587,121 $\rm OZ^1$

1. NI 43-101 Technical report for the O'Brien project, Abitibi, Québec, InnovExplo, March 20, 2018

Investment Summary



O'Brien is one of the highest-grade undeveloped gold projects in Canada

- Indicated grade of 9.48 g/t is among the highest of undeveloped gold projects in Canada not owned by a producer.
- Similar geology & structural setting as the past producing O'Brien mine on the property, once the highest-grade gold mine in Quebec (historical production of 587 koz @ 15.25 g/t from 1926-1957)

Excellent location in the renowned Cadillac-Bousquet Mining Camp

- Prolific gold camp in the Abitibi (Quebec) which has produced ~25 Moz in 100 years.
- High profile neighbours including Agnico-Eagle (LaRonde), IAMGOLD (Westwood)
- Access to power, infrastructure, spare milling capacity, skilled labour and support services.

Significant exploration upside unlocked by the 2019 litho-structural model

- Model shows strong compatibility with the old O'Brien mine where 90% of production came from only 3 veins, down to 1,100 m.
- Used for the first time in ongoing drill program to better target high grade zones (possibly missed by previous drilling).
- Resources mostly within a 1.5 km strike (vs prospective 4.5 km) and 550 m depth (vs typical camp depths >1.1 km).

Experienced team and healthy balance sheet

- Team with the right combination of capital markets and technical experience.
- Cash position of \$8.2 M¹. Funded for up to 60,000 m of drilling by the end of 2020

Strong institutional and insider ownership

- 15% insider ownership Michael Gentile, Strategic Advisor and Mario Bouchard, CEO among the five largest shareholders.
- Institutional ownership at 30% and Rob McEwen (Founder & Former CEO, Goldcorp) owns 3.4%.

Company Overview



The O'Brien Gold Project

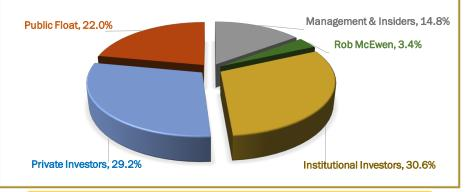
- High-grade, underground gold project
- Resource (July 2019): 289 koz @ 9.48 g/t (Indicated),

145 koz @ 7.31 g/t (Inferred)

- Bousquet-Cadillac Mining Camp (Abitibi, Quebec)
- Property includes past producing O'Brien Mine (historical production of 587 koz @ 15.25 g/t)
- New litho-structural model (Feb 2019)
- Funded to drill up to 60,000 m by end of 2020

Share Price (C\$) ³	\$0.19
52 Week Range (C\$)	\$0.10 - \$0.24
Market Capitalization (C\$ M) ^{1,3}	\$36.0
Shares Outstanding, Basic (\$ M) 1	189.6
Options Outstanding (\$ M)	9.0
Warrants Outstanding ($M)^1$	15.1
Shares Outstanding, FD (M) ¹	213.6
Cash position (C\$ M) ¹	\$7.8

Ownership Breakdown²



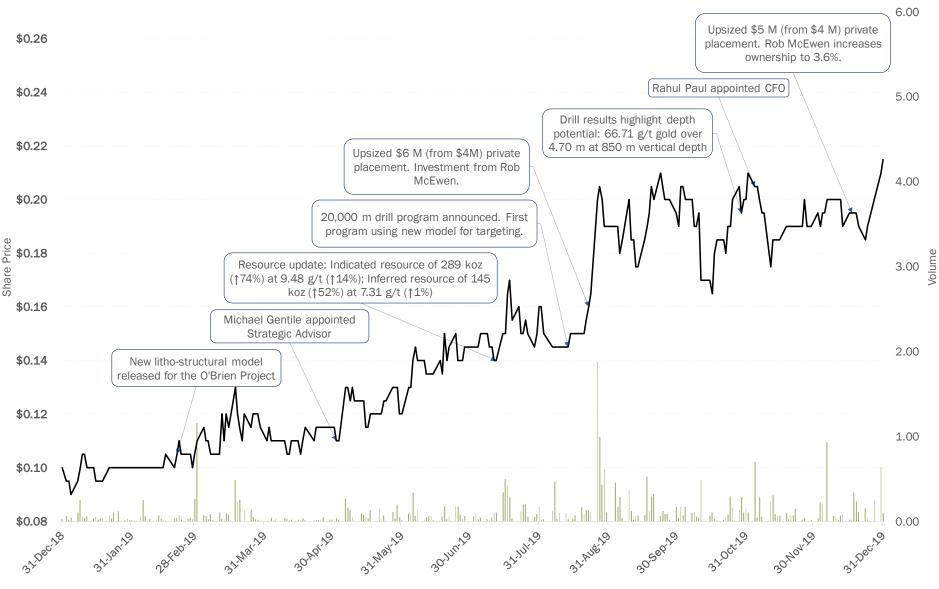
Top 10 holders (includes 4 insiders)

# Holder	Shares	%
1 1832 Asset Management	15.9	8.4%
2 OCIM Precious Metals	13.2	7.0%
3 Michael Gentile (Strategic Advisor)	9.6	5.1%
4 US Global	7.6	4.0%
5 Mario Bouchard (President & CEO)	7.1	3.7%
6 Jean Dion (Director)	6.6	3.5%
7 Rob McEwen	6.4	3.4%
8 Caisse de Dépôt	6.2	3.2%
9 SIDEX	3.6	1.9%
10 Denis Lachance (Chairman)	3.5	1.9%

1. Estimated at Feb 25, 2020; 2. "Private investors" comprise 30 investors; 3. Closing price on Feb 25, 2020

Building on a successful 2019





2019 Scorecard



☑ Improved capital markets profile							
	31-Dec-19	31-Dec-18	% Change (yoy)				
Share price (C\$):	\$0.21	\$0.10	115%				
Market cap (C\$M)	\$40.8	\$13.7	197%				
Trading liquidity (90-day avg volume), 000 Shares	184	55	^ 234%				
Trading liquidity (90-day avg volume), C\$000	\$39.6	\$5.5	^ 620%				
Institutional ownership:	31%	20%	+ 11%				
Strengthened balance sheet							
	31-Dec-19	31-Dec-18	% Change (yoy)				
Capital raised (C\$M):	\$11.0	\$1.9	1 477%				
Working capital, Year-end (C\$M):	Working capital, Year-end (C\$M): \$8.9 \$1.3 \$97%						
✓ Significant value unlocked at O'Brien							
 New litho-structural model released (February 2 	2019)						
✓ Larger, higher grade resource (July 2019)							
Indicated resources:	289 koz @ 9.48 g/t	167 koz @ 8.3 g/t	1 4% @ 14%				
Inferred resources:	145 koz @ 7.31 g/t	96 koz @ 7.21 g/t	1 % 52% 🖗				
 Drilling highlights depth potential: 66.7 g/t over 	r 4.7 m at 850 m verti	ical depth (October 20	19)				
 Advanced permitting process for underground explanation 	exploration program (c	close to completion)					
Strengthened management team							
✓ Addition of Michael Gentile, Strategic Advisor (May 2019)							
✓ Addition of Rahul Paul, Chief Financial Officer (November 2019)							

Note: Company information as at Dec 31, 2019 has been estimated proforma Dec 2019 financing. See company press release dated Dec 19, 2019

Experienced Leadership

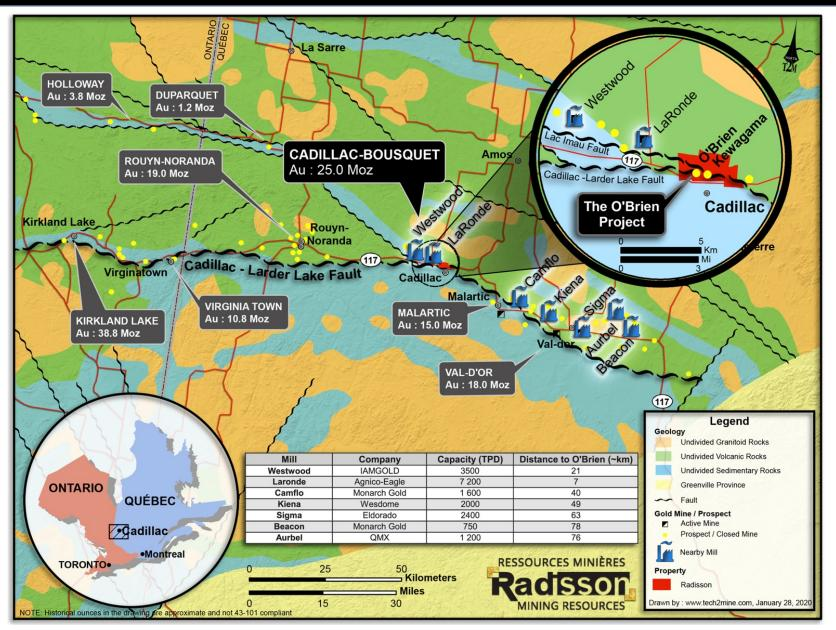


BOARD OF DIRECTORS

MANAGEMENT TEAM

DENIS LACHANCE Eng. Chairman	•35+ years mining experience Sr positions with Koniambo Nickel, Xstrata (Raglan), Noranda, TVX (Casa Berardi), Agnico Eagle (Goldex).	MARIO BOUCHARD President & CEO	 See "Board of Directors" 		
	• 25 years in the Brokerage industry				
MARIO BOUCHARD President & CEO	CIM Rouyn-Noranda branch director for 26 years President of Admirio Industriel inc.	RAHUL PAUL CFO	 12+ years capital markets experience Previously Director & Precious Metals Analyst at Canaccord Genuity 		
	•40+ years mining industry experience				
RÉJEAN GOURDE, Eng.	President & CEO of Reunion Gold	RICHARD NIEMINEN			
Director	Senior positions with Falconbridge and Cambior	P.Geo	 30 years of mining/exploration experience Twice member of teams that won the AEMQ Prospector of the 		
		Exploration Manager	Year Award		
JEAN DION	 Visionary and one of the most influential entrepreneurs in Rouyn- 				
Director	Noranda Founder of the Dion Group	SYLVAIN DOIRE	• 25 years of experience, 10 years at the		
		Environment and	Ministry of Environment, Quebec Former Environment Coordinator for		
	•25+ years of mining/geology	Sustainable	Agnico Eagle (Meadowbank and		
TONY BRISSON, P. Geo.	experience Senior positions with	Development Manager	Méliadine), Falco Resources		
Director	Goldcorp Inc. (Eleonore Mine), Cambior, Cogitore Resources				
		HUBERT P. BOUCHARD	• 7+ years accounting/finance/mining experience Treasurer & Director, CIM		
DENIS BOIS	• 40+ years of mining experience	Director, Corporate	Rouyn-Noranda branch Experience		
	URSTM Director (1989 to 2017) Director, Board of Fonds de solidarité	Development	with La Capitale Assurances Générales		
Director	FTQ A-T				
			 15 years capital markets experience PM with Formula Growth Founder of 		
LUC SIMONEAU	President & founder of Micro ML inc.	MICHAEL GENTILE, CFA	the successful FG Alpha Fund 20+		
Director	a computer and IT firm	Strategic Advisor	years as an active/successful mining		
			investor		

Established mining camp in a world renowned gold belt

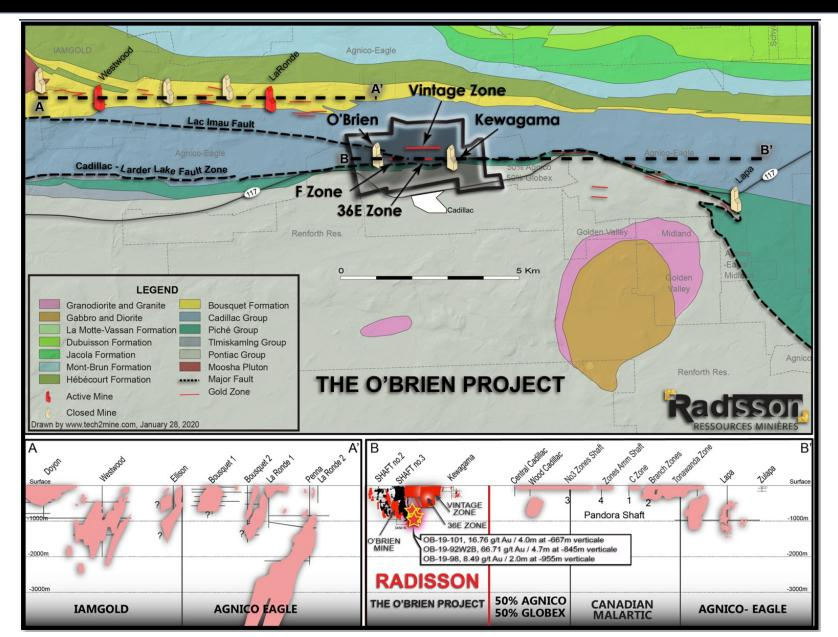


Radisson

MINING RESOURCES

Cadillac Mining Camp geological map

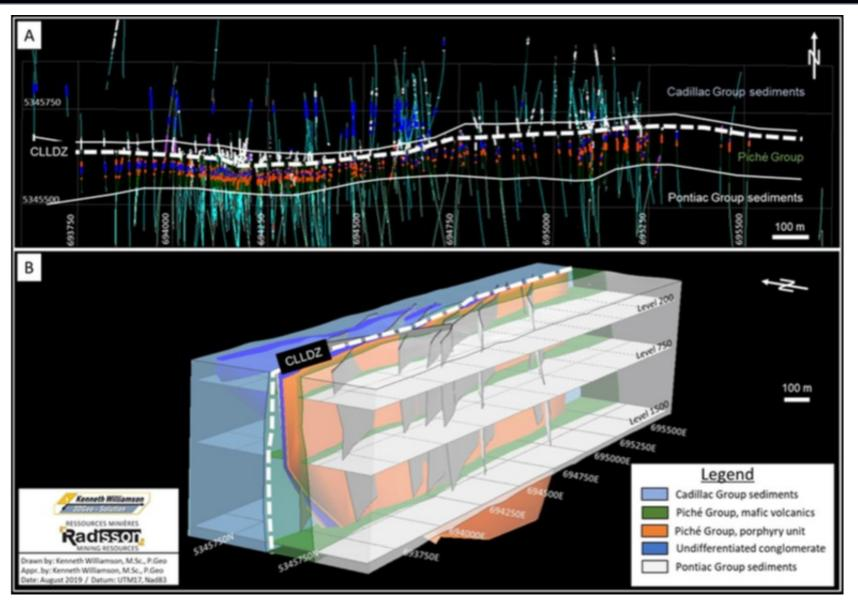




10

2019 Lithostructural Model





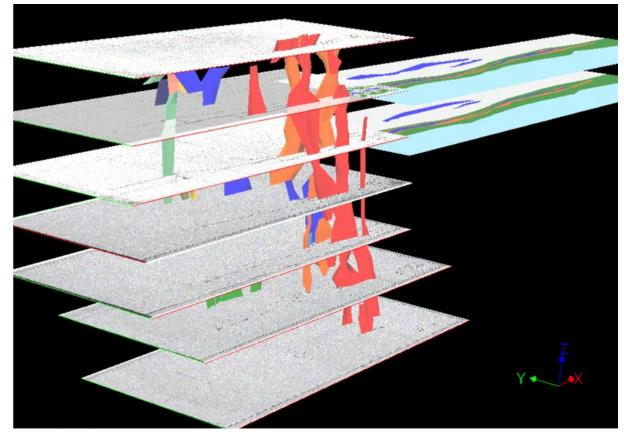
Source: NI 43-101 Technical report for the O'Brien project, Abitibi, Québec, 3D Geo-solution, July 15, 2019

2019 Litho-structural Model – Validated by data from the historic O'Brien Mine



Past producing O'Brien Mine: 3D Isometric view

- Mined 587 koz @ 15.25 g/t (1926 1957)
- Mined to a depth of ~1,100 m
- ~90% of production came from only 3 veins



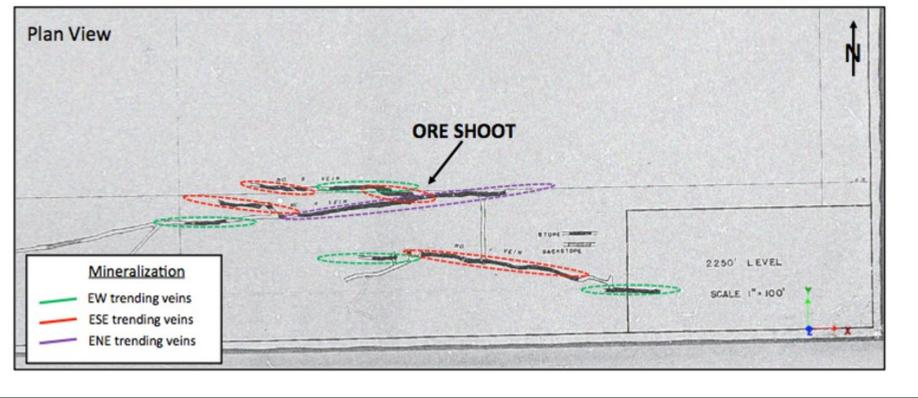
Source: NI 43-101 Technical report for the O'Brien project, Abitibi, Québec, 3D Geo-solution, July 15, 2019

2019 Litho-structural Model – Strong compatibility with structures mined at O'Brien



Historic O'Brien Mine – Level plan view

Old O'Brien level 2250 CLOSE-UP – Initial Interpretation



Level plans based on old production data show a strong compatibility between the new model and the geometry of structures previously mined at the O'Brien mine.

Source: NI 43-101 Technical report for the O'Brien project, Abitibi, Québec, 3D Geo-solution, July 15, 2019



Significant increase in O'Brien mineral resource estimate (July 2019)¹ driven by new litho-structural interpretation

		Indicated resources			Inferred resources		
	Cut-off (g/t Au)	Tonnage (t)	Grade (g⁄ t Au)	Ounces (oz)	Tonnage (t)	Grade (g/ t Au)	Ounces (oz)
July 2019 ¹	5.00	950	9.48	289	617	7.31	145
March 2018 ²	5.00	625	8.30	167	416	7.21	96
Variance		152%	<mark>↑</mark> 14%	↑74%	<mark>↑48</mark> %	↑1%	∱52%

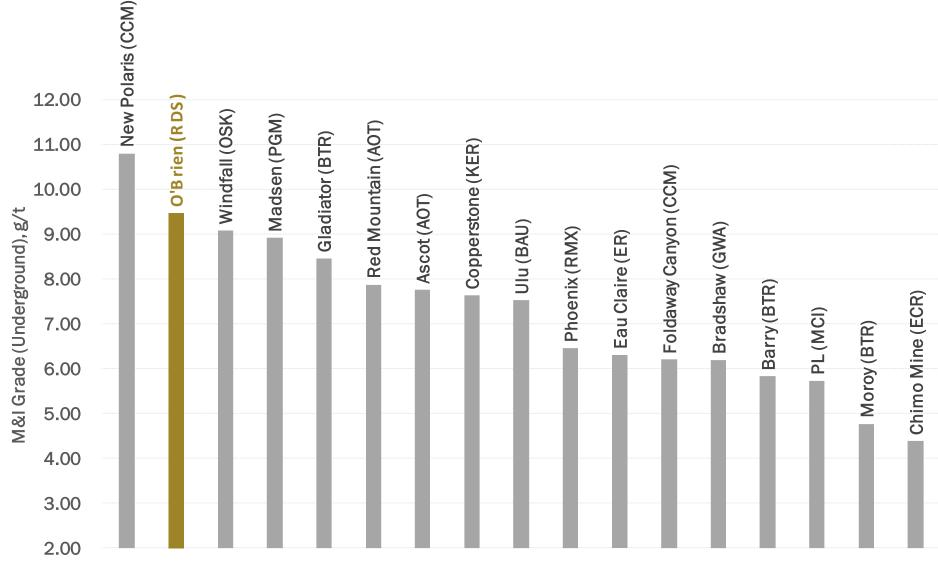
Mineral Resource Estimate (July 2019) Sensitivity to Cut-off Grade¹

	Indicated resources			Inferred resources		
Cut-off (g/t Au)	Tonnage (kt)	Grade (g/t Au)	Ounces (koz)	Tonnage (kt)	Grade (g/t Au)	Ounces (koz)
7.00	545	12.16	213	244	9.69	76
6.00	712	10.82	248	375	8.54	103
5.00	950	9.48	289	617	7.31	145
4.00	1,350	7.99	347	975	6.27	197
3.50	1,600	7.32	377	1,208	5.78	225
3.00	1,906	6.67	409	1,500	5.29	255

1. NI 43-101 Technical report for the O'Brien project, Abitibi, Québec, 3D Geo-solution, July 15, 2019

2. NI 43-101 Technical report for the O'Brien project, Abitibi, Québec, InnovExplo, March 20, 2018

O'Brien: Among the highest grade undeveloped gold projects (Canada/USA) not owned by a producer




Note: Data labels in the following format: Project name (Company ticker/symbol). Source: Public company disclosures tecisso

MINING RESOURCES

Preliminary metallurgical test work: Potential upside to grade?



- 11.13 g/t Au average grade obtained^{1,2}
 - 53.3% above sample grade
- 59.2% recovery by gravity concentration²
- Total recovery of up to 94%²



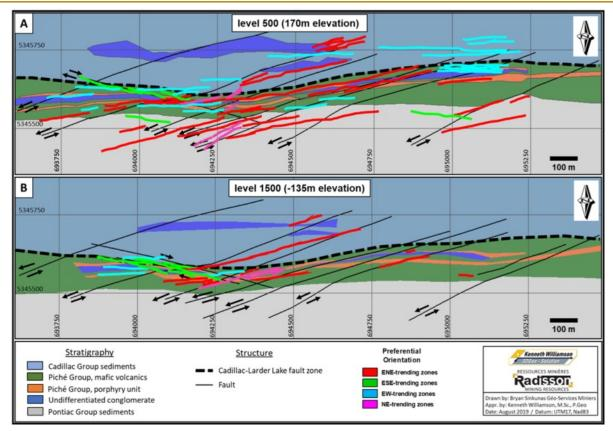
- 1. Sample tested totalled 61 kg and graded 7.26 g/t Au. It consisted of composite core lengths from the main structures of 36E area.
- 2. See press release of August 26, 2014

2019 litho-structural model: Highlights significant exploration upside



New model provides an opportunity to better target high-grade zones

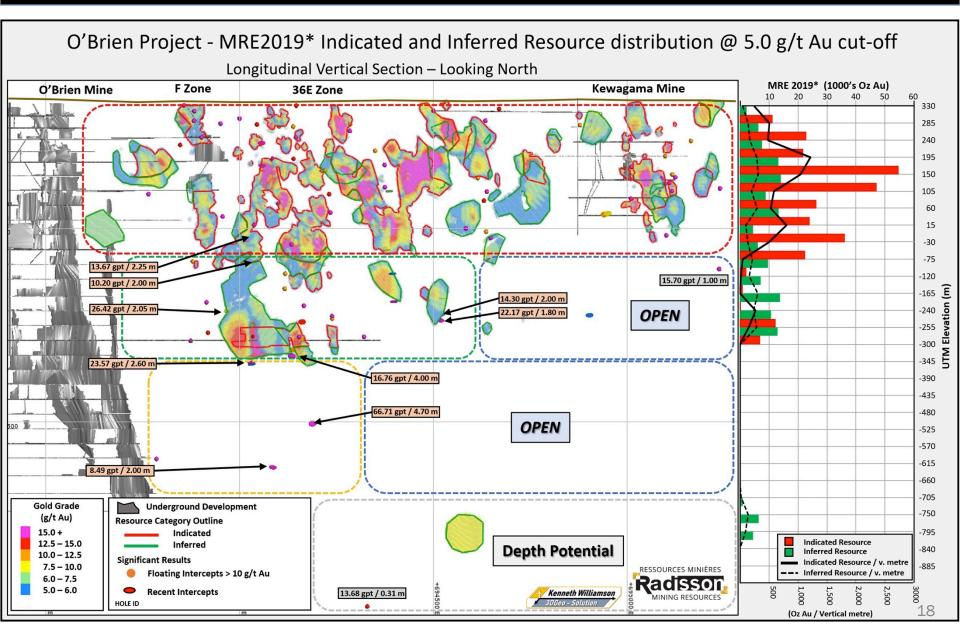
- ~63 veins have been modeled, the majority of which have yet to be fully drill tested
- Data suggests very good continuity of mineralization to depth, but there has been limited drilling below 550 m
- Opportunity to better target high-grade zones due to improved structural understanding



Source: NI 43-101 Technical report for the O'Brien project, Abitibi, Québec, 3D Geo-solution, July 15, 2019

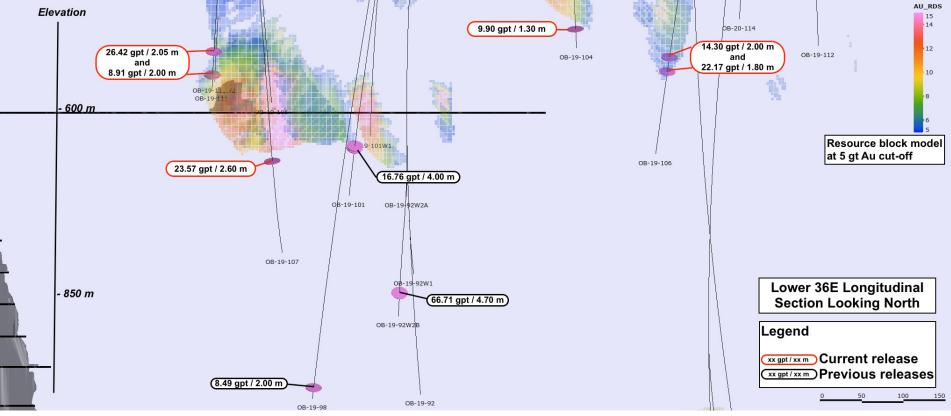
Well funded for the largest drill campaign in the history of the company (60,000 m)






Initial drilling suggests resource expansion potential at depth and within resource area

- Deep drilling (lower 36E zone, below 550 m) has demonstrated good continuity below current resources and within what appears to be a high-grade enrichment vector from 550 – 955 m vertical depth.
- In the upper 550 m, several intercepts have suggested the presence of high-grade structures in gaps within the current resource or in modeled lower grade areas.
- Model has been quite accurate in predicting high-grade zones over 90% success rate in the 36E Zone.
- Results so far represent <25% of up to 60,000 m to be drilled by the end of 2020.




Initial drilling – Visible gold showings in several holes







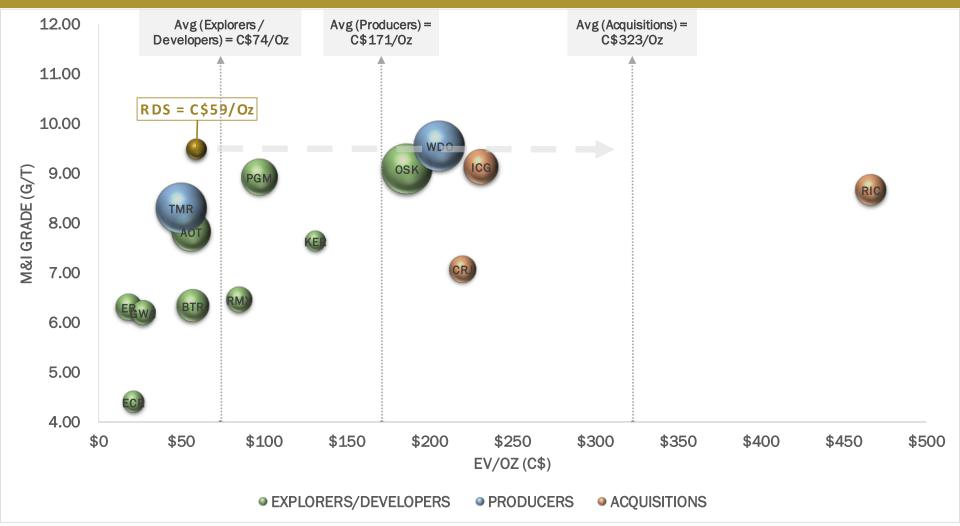




Compelling valuation considering great location, high grades and resource upside



High-grade gold assets are increasingly scarce and typically command higher multiples



Source: Microsoft, Company filings and Presentations, SEDAR

1. EV/Oz calculation for recent acquisitions based on acquisition price, resource estimate and balance sheet data published at the time of announcement of the acquisition.

2. Adj. Market Cap (Market Cap - Working Capital+ Long-term Debt) used as proxy for Enterprise Value

3. Priced as of Feb 25, 2020



RDS:TSXV

Contact Information

Hubert Parent-Bouchard Corporate Development +1.819.763.9969 hpbouchard@radissonmining.com

Radisson Mining Resources Inc. 700 Dallaire Ave, 2nd Floor Rouyn-Noranda. QC J9X 4V9 www.radissonmining.com

