ISSN 0352 - 3020

# FAGOPYRUM

Volume 35, June 2018



Scientific Journal on Buckwheat Research International Buckwheat Research Association Slovenian Academy of Sciences and Arts

### FAGOPYRUM volume 35, June 2018

An international journal on buckwheat research published by The Slovenian Academy of Sciences and Arts, Ljubljana, Slovenia, under the auspices of The International Buckwheat Research Association (IBRA).

#### **Managing Editorial Board**

Ivan Kreft (Editor-in-Chief) (Slovenia) Christian Zewen (Associate Editor) (Luxembourg) Blanka Vombergar (Associate Editor) (Slovenia) Mateja Germ (Associate Editor) (Slovenia) Kiyokazu Ikeda (Associate Editor) (Japan) Clayton Campbell (Language Editor) (Canada) **Editorial Board** 

#### Y. Asami, Ryukoko University, Ohtsu, Japan

T. Bjorkman, Cornell Univerity, Geneva, USA

- C. Campbell, Chairperson of the 7thISB, Canada
- N. K. Chrungoo, North Eastern University, Shillong, India
- N. N. Fesenko, All-Russia Research Institute of Legumes and Groat Crops, Orel, Russia
- M. Germ, University of Ljubljana, Ljubljana, Slovenia
- H. Hayashi, Tsukuba University, Tsukuba, Japan
- Y. Honda, National Agriculture and Food Research Organization, Tsukuba, Japan
- S. Ikeda, Kobe Gakuin University, Kobe, Japan
- N. Inoue, Shinshu University, Minami-Minowa, Japan
- D. Janovska, Crop Research Institute, Praha, Czech
- R. Lin, Shanxi Academy of Agricultural Science, Taiyuan, China
- R. L. Obendorf, Cornell University, Ithaca, USA
- O. Ohnishi, Kyoto University, Kyoto, Japan
- R. Ohsawa, Tsukuba University, Tsukuba, Japan
- C. H. Park, Kangwon National University, Chunchon, Korea
- J. C. Rana, ICAR-National Bureau of Plant Genetic Resources, New Delhi, India
- G. N. Suvorova, All-Russia Research Istitute on Legumes and Groat Crops, Orel, Russia
- G. Wieslander, Department of Medical Sciences, Uppsala University and University Hospital, Uppsala, Sweden
- S.-H. Woo, Chungbuk National University, Cheongju, Korea

Y. Yasui, Kyoto University, Kyoto, Japan

Editor Emeritus: Toshiko Matano, Ohmi Ohnishi, Kiyokazu Ikeda

**Subscription Information:** One volume per year: subscription price for printed issues 2018 is US \$80.00 for individuals and scientific institutions. Authors, reviewers and editors of the issue receive free printed copies. Electronic versions are untill further freely available for academic and non-commercial use at http://www.sazu.si/publikacije-sazu

**FAGOPYRUM** is open to everyone who is interested in buckwheat and will cover all aspects of buckwheat research: genetics, cytology, breeding, agronomy, nutrition, utilization, biochemistry, ethnobotany and others. FAGOPYRUM will accept manuscripts in English only, which meet the scientific requirements set by the Editorial Board and which have not been published or submitted for publication elsewhere. Announcements concerning the promotion of research on buckwheat (workshops, symposium and so on), bibliographies and other information related to buckwheat will also be published. Deadline for receiving manuscripts for volume 36: June 30, 2018.

Front page photo: Forming buckwheat dough into a chrysanthemum flower-form, see Asami et al., 19-27.

#### FAGOPYRUM Volume 35 (2018)

#### CONTENTS

#### **ORIGINAL PAPERS**

Analysing structural diversity of seed storage protein gene promoters:
Buckwheat a case study
Upasna CHETTRY, Lashaihun DOHTDONG
and N.K. CHRUNGOO
Analysis of traditional preparation methods of buckwheat noodles in Japan
Yuya ASAMI, Yoshinobu YAMASHITA, Takahiro OKA, Takanori Terao, Satoshi ITO,
Sayoko IKEDA, Ayumi NISHIHANA, Natsumi MITSUMATA and Kiyokazu
Sayoko IKEDA, Ayunni Misinnana, Maisunni Mitisomata anu Kiyokazu

#### INFORMATION

Information on 14<sup>th</sup> International Symposium on Buckwheat......37

# Analysing Structural diversity of Seed storage protein gene promoters: Buckwheat a case study

### Upasna Chettry, Lashaihun Dohtdong and N.K. Chrungoo Dept. of Botany, North Eastern Hill University Shillong-793002, Meghalaya, India.

E-mail: nchrungoo@gmail.com

DOI https://doi.org/10.3986/fag0004

Received November 20, 2017; accepted August 12, 2018

Keywords: buckwheat, cis-regulatory elements, phylogenetic profiling and nucleosome

#### ABSTRACT

Multiple sequence alignment of 5'UTR of SSP genes from accessions of Fagopyrum esculentum revealed the invariant nature of sequences with the transcription start site at P761 and TATA box located -30bp upstream the TSS. Other cis-elements identified in the sequences included the legumin box (-581, -524, -184, -135, -91), the -131 prolamin box, DOF element (-718, -649, -540, -432, -272, -225, -128) and CAAT box (-692, -530, -475, -411, -282, -168, -54). Other elements identified included those involved in abscisic acid signalling viz., ABI3 at P-470,-95,-68, RAV1 at P-694 and -543 and AGL15 at P-671. A comparative analysis of regulatory elements of SSP gene promoters of distantly related species the presence of five *cis*-regulatory elements viz. TATA BOX, E-BOX, RY- element, CAAT box and the Endosperm box, which interplay in seed specific SSP gene expression. Other modulators influencing seed specific gene expression detected in the sequences included the ABA-responsive elements ABI3, RAV1 and AGL15 which play an integral role in seed maturation. Identification of potential nucleosome binding sites in SSP gene promoters of Cicer arietinum, Brassica napus, B. campestris, Vicia faba, and Pisum sativum at positions 78, 635, 195, 112 and 152 respectively surmises the spatial fine tuning of SSP gene transcriptional regulation in these species. On the other hand, absence of nucleosome binding sites in the promoters of Fagopyrum esculentum, Zea mays, Avena sativa, Triticum aestivum and Oryza sativa may indicate relatively easier access of transcription factors to the proximal promoter, thereby providing higher level of gene expression.

#### INTRODUCTION

Seed storage proteins are a major class of proteins that not only serve as a source of nutrition to germinating seedlings but also as an important source of dietary proteins for human consumption. Genes encoding such proteins are under tight spatial and temporal transcriptional control. The basic building blocks for promoters of such genes are regions of cis-regulatory DNA, which in eukaryotes often comprises clusters of cisregulatory elements (CREs) that modulate gene expression through their interaction with transacting factors. Plant cis-regulatory motifs are often reported as consensus sequences which are commonly delineated by reporter gene expression assays (Guilfoyle, 1997). Neverthless, PLACE collection of experimentally database. а characterized plant *cis*-regulatory elements sequences, remains an invaluable resource for annotating motifs discovered in sequences that have not been characterized experimentally (Higo et al.,1998). Majority of contemporary computational approaches for the discovery of cisregulatory elements use the position weight matrix (PWM) motif model, based on the frequencies of nucleotides at each position in a collection of regulatory elements (GuhaThakurta, 2006). The exponential growth in development of bioinformatics tools to discover specific motifs in DNA or protein sequences and creation of genomic resources representing specialized databases of plant cis-acting elements have greatly facilitated in silico analysis of promoters. However, discovery of such elements is hindered by the variability within their sequences, which typically tolerate

nucleotide substitutions without loss of functionality. Further, in majority of the cases, and especially so in higher eukaryotes, TFs often regulate gene expression by binding to specific elements in the promoter regions of different genes independenty or in synergy with other regulatory proteins. Different *cis*-elements of a given promoter are also known to interact with different parts of *cis*regulatory module (CRM), where the relative positions of *cis*-elements and the distances between them are crucial.an overall regulatory complex (Arnone and Davidson, 1997).

Detailed analysis of expression of genes coding for seed storage proteins has revealed that the expression of SSP genes and accumulation of the proteins is limited to the endosperm/ embryos or cotyledons of the seeds (Perez-Grau and Goldberg, 1989; Fujino et al., 2001; Milisavljevic et al, 2004; Jain, 2004). Seed-specific expression has been shown to be conferred by the promoter regions of various storage protein genes (Devic et al, 1996; Lee et al, 2007; Moreno-Risueno et al, 2008). Signature cis-elements identified in the promoters of specific class of plant genes include the "legumin box" comprising of the core "RY motif " having the sequence 5'CATGCA3' (Baumlein et al., 1986, Dickinson et al, 1988, Forde et al, 1985) and the "vicilin box" having the core sequence 5'GCCACCTCAT3' in legumes (Vincente et al., 1997; Weschke et al., 1988) and the "prolamin box"(5'TGTAAAG3') or endosperm motif (E-motif) in cereals (Vicente et al., 1997; Shewry and Halford, 2003.). The promoter region of prolamin genes comprises of three CREs including the

GCN4-like (GLM) element (5'GRTGAGTCAT3'), the prolamin-box (5'TGTAAAGT3') and the AACA (5'AACAAACTCTATC3') element that respectively interact with bZIP, DOF and MYB family transcription factors (Fauteux and Strömvik, 2009). A comprehensive analysis of the napA gene promoter in rapeseed (Brassica napus L.) has revealed the presence of two regulatory complexes which include the B-box, that contains the distB element (5'GCCACTTGTC3') together with the proxB element (5'TCAAACACC3'), and the RY/G complex which contains two RY repeats (5'CATGCA3') and one G-box (5'CACGTG3') (Ezcurra et al., 1999; Chandrasekharan et al., 2003). G-box, CCAAAT box, E-box (5'CACCGT3') and RY elements have been demonstrated to have a strong role in mediating gene expression in embryos (Lindstrom et al., 1990). Motifs conferring seed-specific expression are known to lie in the proximal region of the promoter, often within 500

#### MATERIALS AND METHODS

Nucleotide sequences of the 5'UTR of legumin like seed storage proteins of ten accessions of common buckwheat viz. IC-107090, IC-107285, IC-107265, IC-108517, IC-79192, IC-16550, IC-188669, IC-324313, IC-18864 and IC-363973 were generated by nucleotide sequencing of the relevant amplicons. Nucleotide sequences of the promoter regions of seed storage protein genes of other distantly related species were retrieved from Genbank database of NCBI for comparative bp upstream of the transcriptional start (Wu et al., 2000; Fujimori S et al., 2005).

Although the availability of *cis*-acting regulatory element database and tools of bioinformatics help to predict the transcriptional properties of new entry sequences with considerable accuracy, understanding the structural features of DNA, such as GC skew, bendability, topography, free energy, curvature and nucleosome positioning gives a better understanding of the regulatory landscape of such genes (Florquin et al., 2005; Kanhere and Bansal 2005b). The present study decribes the profiling of the 5'UTR of legumin-like seed storage protein gene in ten accessions of common buckwheat vis. a vis. seed storage protein gene promoters from distantly related species. This uncovered the presence of specific conserved motifs in SSP gene promoters across plant species and moderate nuclosome biding potential in 5'UTR of buckwheat legumin genes.

analyses. The accession numbers of the sequences retrieved from Genbank data bases included EU595873 of *Fagopyrum esculentum*, AF420598 of *Brassica napus*, X67833.1 of *B. junceae*, Y13108 of *B. campestris*, Y13166 of *Cicer arietinum*, S60289.1 of *Vicia faba*, X02983.1 of *Pisum sativum*, X65064.1 of *Hordeum vulgare*, X65064.1 of *Oryza sativa*, EU189096.1 of *Triticum aestivum* and JQ241267 of *Zea mays*.

#### Sequence analysis

BLASTn analysis of the nucleotide sequences of the 5'UTR of legumin like seed storage proteins of ten accessions of common buckwheat was carried out using the BLAST tool of NCBI. The sequences were aligned using the multiple alignment too MULTALIN http://multalin.toulouse.inra.fr/multalin/). Distribution of *cis*-elements within the sequences

#### Nucleosome formation potential

Comparative analysis on the nucleosome formation potential of the representative sequences from each species was performed Nucleosome with Strong tool (http://strnnuc.haifa.ac.il:8080/ mapping/home.jsf).

identified out by PLACE was (http://www.dna.affrc.go.jp/PLACE/signalscan.htm and AtPAN (http://atpan.itps.ncku.edu.tw). I) Neural Promoter Prediction Network tool (http://www.fruitfly.org/seq tools/promoter.html) was used to identify the transcriptional start site in the target sequences.

Sequences with statistical value of scoring peaks between 50-65 were used to determine the potential position of nucleosome along the DNA sequence.

#### **Result and discussion**

#### Profiling of the 5'UTR of buckwheat legumin gene

BLAST analysis of nucleotide sequences from all the accessions revealed more than 98% homology with 5'UTR of sequence bearing accession no. EU595873, the gene coding for legumin like seed storage protein gene of common buckwheat. Alignment of the sequences using MULTALIN clearly showed a highly conserved nature of the sequences (Fig. 1). Promoter prediction tool (Neural Network Promoter Prediction) identified three probable promoter regions between P'392-442, 473-523 and 721-771 in the sequences. Out of the three predicted transcription start sites, the TSS at P'761 was located closest to the predicted ATG start codon at P'801. The TSS at P'761 also followed the YR rule ( $C^{-1}A^{+1}$ ), having the pyrimidine 'C' at -1 and the purine 'A' at +1 position (Yamamoto et al. 2007). Considering 'A' at position 761 (+1) as the predicted TSS and ATG at position 801 (+40) as the initiating codon, the TATA at position 731(-62) was identified as the TATA box of the promoter. Apart from TATA box, the sequences revealed several other cis-elements, that are involved in the regulation of eukaryotic gene expression in general and seed-specific expression in particular. The transcription start site predicted for the sequences of all the accessions followed the YR rule with the TATA box motif being localized at P'-30 relative to the TSS. Alignment of the context sequences around TATA, TSS and ATG-start codon of buckwheat seed storage protein gene with the corresponding regions of seed storage protein genes from other accessions clearly established the high degree of conservation in spacing between these elements. Sequence analysis identified 3 legumin boxes comprised of the core sequence 5'CATGCA3' at P'-470, -95, and -68, a single prolamin box, comprising of the sequence 5'TGTAAAG3' at P-131 and 7 DOF motifs with the core sequence 5'AAAG3' at P -718, -649, -540, -432, -272, -225, and -128 with respect to TSS. Legumin box is considered to be the key element in regulating seed specific expression of genes coding for legumin type proteins (Bäumlein et al., 1992; Ellerström et al., 1996; Reidt et al., 2000). Destruction of the legumin box by a 6 bp deletion in an otherwise intact 2.4 kb 5'-noncoding upstream sequence of Vicia faba legumin gene LeB4 was shown to drastically reduce LeB4 expression in seeds (Baumlein et al., 1992). Similar observations were made by Ezcurra et al. (1999) for RY elements in the promoter region of napin gene. Baumlein et al. (1992) has shown that the enhancer-like cis-elements in 5'UTR were fully functional only in conjunction with the core motif 5'CATGCATG3' of the legumin box, thereby indicating a possible role of legumin box in modulating enhancer activity in promoter of SSP genes. RY motif has been shown to interact with the conservative B3-domain of the transcriptional activators VP1 of maize (McCarty, 1995) and fus3 and abi3 proteins of Arabidopsis (Ezcurra et al., 1999; Reidt et al., 2000). Analysis of several other seed specific promoters has confirmed the importance of RY elements for quantitative expression of seed specific genes as well as the potential of this motif in repression of gene expression in non-seed tissues (Mönke et al., 2004; Singh, 1998)

While the "P-box" (5'TGTAAAG3') is a -300 enhancer element present in SSP genes of cereals and several other dicots (Vickers et al., 2006), we detected the "P- box" as a -131 element in the buckwheat legumin gene promoter. This element has also been reported to be involved in quantitative regulation of gene expression in seeds (Wu et al., 2000; Chandrasekharan et al., 2003). In many cases the "P-box" and "GCN4" motifs are coupled with each other with only a few nucleotides separating them. This module has been named as "bifactorial endosperm box". The CAAT box, noted as an enhancer element involved in quantitative regulation of gene expression, was located at positions -692,-530,-475,-411,-282,-168, and -54. Sequence analysis also revealed the presence of SEF1 binding motif, having the core motif 5'ATATTTATA3' at P'-307. Lessard et al. (1990) have demonstrated strong interaction between SEF1 and A-T rich sequences presnet far upstream in genes coding for  $\alpha'$  and  $\beta$  subunits of  $\beta$ -conglycinin. They suggested SEF1 recognizes its binding site with greater affinity than the other SEF factors and it may be involved in directing nucleosome phasing within the promoter region, analogous to mammalian high mobility group chromosomal proteins (HMG-1). Zhou et al. (2014) have reported that while deletion of SEF3 and SEF4 binding motifs from promoter of seed-specific allergen gene of Arachis hypogaea did not affect promoter activity, deletion of three E-boxes and one SEF1 motif caused a marked decrease in promoter activity. Their results suggest the possibility of a role for E-box and SEF1 binding motifs in regulating seed-specific expression of genes.

## Seed storage protein gene promoters exhibit signature motifs

Comparative analysis using AtPan sofware generated the co-occurrence of cis-motifs in the promoters of Cicer arietinum, Brassica.napus, Vicia faba. B.campestris, Pisum sativum, Fagopyrum esculentum, Zea mays, Avena sativa, Triticum aestivum and Oryza sativa (Table 1). The overall consensus generated from the SSP gene promoters investigated in the present study can be broadly divided into five conserved composite motifs (CREs). These included CRE1, which is 20 to 30 bases upstream of the TSS. This element has been reported universally from all promoters (Joshi, 1987). CRE2 included a G-box-like and a CAAT motif, nested into an E-box (5'CANNTG3'). CRE3 comprised of the RY element (5'CATGCA3') with core motif CATG. This motif is known to be highly conserved in seed specific promoters of both dicots and monocots (Dickinson et al., 1988). CRE4 comprised of the CAAT box which has been suggested to act as an an enhancer element involved in quantitative regulation of gene expression (Schirm et al, 1987; Wu et al., 2000). CRE5 included P-box or the endosperm box "5'TGTAAAG3' that interacts with the transcription factor DOF which plays a key role in activating the expression of prolamin genes in cereals. Forde et al. (1985) has suggested the presence of atleast

two types of controls operating on prolamin gene expression. While one was responsible for coordinating induction of genes during endosperm development, the other regulated subsequent rates of prolamin accumulation. It was suggested that these two controls have the ability to act differentially on subsets of prolamin genes. The two control systems were together named as the endosperm box which is a bipartite motif consisting of the prolamin box and the GCN4 like motif. The GCN4 motif has been reported to be a target of basic leucine zipper transcription factor that belongs to maize Opaque-2 (O2)-like protein family which is also known as *RISBZ* in rice. Yamamoto et al. (2006) have demonstrated that the prolamin binding factor transactivated several storage protein genes via an AAAG target sequence located within the promoters of such genes. They observed a synergism between RPBF and RISBZ1 in recognizing the GCN4 motif (TGA(G/C)TCA) for inducing expression of SSP genes. It was suggested that RPBF gene, which predominatly expressed in maturing endosperm and coordinately expressed with seed storage protein genes, was involved in quantative regulation of genes expressed in the endosperm in cooperation with RISBZ1.

# Nucleosome Mapping determines potential nucleosome binding site for SSP promoters

Variations in position of different cis-elements in the promoter sequences are expected to affect gene expression either through their interaction with transcription factors or through differences in nucleosome favouring and/or nucleosome excluding sequences (Tirosh et al., 2008). Besides the knowledge of cis-acting regulatory elements for prediction of transcriptional control of genes, information about structural features of DNA, such as GC skew, bendability, topography, free energy, curvature and nucleosome positioning would give a better understanding of the regulatory landscape. Therefore mapping of promoters for potential nucleosome binding sites would generate a deeper insight into long range interactions that may not be evident from sequence variations alone. Nucleosome positioning demarcates the promoter region and transcription start site. While promoters which confer ubiquitous gene expression are essentially free of nucleosomes, Levitsky et.al (2001) have suggested that promoters conferring tissue specific expression of genes display higher nucleosome formation potential. Nucleosome positioning map of each seed storage gene promoter, generated using Strong Nucleosome Mapping tool, revealed the highest scoring peak between 45-51. While a a scoring peak > 65 is considered to be statistally significant in determining potential position of the nucleosome along the DNA sequence, values between 50-60

indicate moderate affinity towards а accommodating a nucleosome. This is due to involvement of determinants such as CpG islands or epigenetic regulation in modulating nucleosome positioning. With a scoring peak of >50, the promoters of seed storage proteins of C. arietinum, B. napus, B. campestris, V. faba, and P. sativum showed potential nucleosome binding sites at positions P'78, 635, 195, 112 and 152 respectively. The sites were located at positions -100 to -300 with respect to the TSS. On the other hand, analysis of nucleotide sequences of 5'UTR of genes coding for seed storage proteins in Fagopyrum esculentum, Zea mays, Avena sativa, Triticum aestivum and Oryza sativa by Strong Nucleosome tool revealed a score of <45, thereby indicating absence of nucleosome binding sites in the promoters of SSP genes of these crops. Jiang and Pugh (2009) has suggested that in comparison to the transcribed region of DNA, the UTR was essentially free of nucleosome biding potential. Our results indicate that compared to the promoters of genes coding for SSPs in C. arietinum, B. napus, B. campestris, V. faba, and P. sativum, those of Fagopyrum esculentum, Zea mays, Avena sativa, Triticum aestivum and Oryza sativa have lower accessibility to nucleosome, therby ensuring easy access to transcription factors and a consequent higher level of gene expression.

#### **ACKNOWLEDGMENTS:**

Financial support received from Department of Biotechnology, Govt. of India, New Delhi for undertaking the work under DBT Biotech Hub project vide grant no. BT/04/NE/2009 to NKC and INSPIRE fellowship from Department of Science & Technology, Govt. of India to UC is gratefully acknowledged.

#### References

Arnone, M.I. and Davidson, E.H., 1997. The hardwiring of development: organization and function of genomic regulatory systems. Development, 124(10): 1851-1864.

Baud, S., Dubreucq, B., Miquel, M., Rochat, C. and Lepiniec, L., 2008. Storage reserve accumulation in Arabidopsis: metabolic and developmental control of seed filling. The *Arabidopsis* Book.: e0113.

Bäumlein, H., Wobus, U., Pustell, J. and Kafatos, F.C., 1986. The legumin gene family: structure of a B type gene of Vicia faba and a possible legumin gene specific regulatory element. Nucleic Acids Res. 14: 2707-2720.

Chandrasekharan, M.B., Bishop, K.J. and Hall, T.C., 2003. Module-specific regulation of the β-phaseolin promoter during embryogenesis. The Plant J. 33(5): 853-866.

Devic, M., Albert, S. and Delseny, M., 1996. Induction and expression of seed specific promoters in *Arabidopsis* embryo-defective mutants. Plant J. 9: 205-215.

Dickinson C.D., Evans R.P. and Nielsen N.C., 1988. RY repeats are conserved in the 5'-flanking regions of legume seed protein genes. Nucliec Acids Res. 16: 371.

Ellerström, M., Stålberg, K., Ezcurra, I. and Rask, L., 1996. Functional dissection of a napin gene promoter: identification of promoter elements required for embryo and endosperm-specific transcription. Plant Mol. Biol. 32(6): 1019-1027.

Ezcurra, I., Ellerström, M., Wycliffe, P., Stålberg, K. and Rask, L., 1999. Interaction between composite elements in the napA promoter: both the B-box ABA-responsive complex and the RY/G complex are necessary for seed-specific expression. Plant Mol. Biol. 40(4): 699-709.

Fauteux, F. and Strömvik, M.V., 2009. Seed storage protein gene promoters contain conserved DNA motifs in Brassicaceae, Fabaceae and Poaceae. BMC Plant Biol. 9(1): 126.

Florquin, K., Saeys, Y., Degroeve, S., Rouze, P. and Van de Peer, Y., 2005. Large-scale structural analysis of the core promoter in mammalian and plant genomes. Nucleic Acids Res 33: 4255–4264.

Forde, B.G., Heyworth, A., Pywell, J. and Kreis, M., 1985. Nucleotide sequence of a B1 hordein gene and the identification of possible upstream regulatory elements in endosperm storage protein genes from barley, wheat and maize. Nucl. Acids Res. 13: 7327-7337.

Fujino, K., Funatsuki, H., Inada, M., Shimono, Y. and Kikuta, Y., 2001. Expression, cloning, and immunological analysis of buckwheat (Fagopyrum esculentum Moench) seed storage proteins.

GuhaThakurta, D., 2006. Computational identification of transcriptional regulatory elements in DNA sequence. Nucleic Acids Res. 34(12): 3585-3598.

Guilfoyle, T.J., 1997. The structure of plant gene promoters. Genet Eng Springer US. 15-47

Gutierrez, L., Van Wuytswinkel, O., Castelain, M. and Bellini, C., 2007. Combined networks regulating seed maturation. Trends Plant Sci. 12(7): 294-300.

Higo, K., Ugawa, Y., Iwamoto, M., Higo, H., 1998. PLACE: a database of plant cis-acting regulatory DNA elements. Nucleic Acids Res. 26: 358-359.

Jain, M., Tyagi, A.K. and Khurana, J.P., 2006. Molecular characterization and differential expression of cytokinin-responsive type-A response regulators in rice (Oryza sativa). BMC Plant Biol, 6(1): 1.

Jiang, C. and Pugh, B.F., 2009. Nucleosome positioning and gene regulation: advances through genomics.. Nature Rev Genet. 10.3 161-172.

Joshi, C.P., 1987. An inspection of the domain between putative TATA box and translation start site in 79 plant genes. Nucleic Acids Res. 15(16): 6643-6653.

Kanhere, A. and Bansal, M., 2005b. Structural properties of promoters: similarities and differences between prokaryotes and eukaryotes. Nucleic Acids Res. 33: 3165–3175.

Lee, S.K., Hwang, S.K., Han, M., Eom, J.S., Kang, H.G., Han, Y., Choi, S.B., Cho, M.H., Bhoo, S.H., An, G. and Hahn, T.R., 2007. Identification of the ADP-glucose pyrophosphorylase isoforms essential for starch synthesis in the leaf and seed endosperm of rice (Oryza sativa L.). Plant Mol. Biol. 65(4): 531-546.

Lessard, P.A., Allen, R.D., Bernier, F., Crispino, J.D., Fujiwara, T. and Beachy, R.N., 1991. Multiple nuclear factors interact with upstream sequences of differentially regulated β-conglycinin genes. Plant Mol. Biol. 16(3): 397-413.

Levitsky, V.G., Podkolodnaya, O.A., Kolchanov, N.A. and Podkolodny, N.L., 2001. Nucleosome formation potential of eukaryotic DNA: calculation and promoters analysis. Bioinformatics. 17(11): 998-1010.

Lindstrom, J.T., Vodkin, L.O., Harding, R.W. and Goeken, R.M., 1990. Expression of soybean lectin gene deletions in tobacco. Dev Genet. 11(2): 160-167.

McCarty, D.R., 1995. Genetic control and integration of maturation and germination pathways in seed development. Annu. Rev. Plant Biol. 46(1): 71-93.

Milisavljević, M.D., Timotijević, G.S., Radović, S.R., Brklja. ić, J.M., Konstantinović, M.M. and Maksimović, V.R., 2004. Vicilin-like storage globulin from buckwheat (Fagopyrum esculentum Moench) seeds. J. Agric. Food Chem. 52(16): 5258-5262.

Mönke, G., Altschmied, L., Tewes, A., Reidt, W., Mock, H.P., Bäumlein, H. and Conrad, U., 2004. Seed-specific transcription factors ABI3 and FUS3: molecular interaction with DNA. Planta, 219(1): 158-166.

Moreno-Risueno, M.Á., Gonzalez, N., Díaz, I., Parcy, F., Carbonero, P. and Vicente-Carbajosa, J., 2008. FUSCA3 from barley unveils a common transcriptional regulation of seed-specific genes between cereals and Arabidopsis. Plant J. 53: 882-894

Perez-Grau, L. and Goldberg, R.B., 1989. Soybean seed protein genes are regulated spatially during embryogenesis. The Plant Cell, 1(11): 1095-1109.

Reidt, W., Wohlfarth, T., Ellerström, M., Czihal, A., Tewes, A., Ezcurra, I., Rask, L. and Bäumlein, H., 2000. Gene regulation during late embryogenesis: the RY motif of maturation-specific gene promoters is a direct target of the FUS3 gene product. The Plant J. 21(5):401-408.

Schirm, S., Jiricny, J. and Schaffner, W., 1987. The SV40 enhancer can be dissected into multiple segments, each with a different cell type specificity. Genes Dev. 1(1): 65-74.

Shewry, P.R. and Halford, N.G., 2002. Cereal seed storage proteins: structures, properties and role in grain utilization. J. Exp. Bot. 53(370): 947-958.

Singh, K. B., 1998. Transcriptional regulation in plants: the importance of combinatorial control. Plant Physiol. 118(4): 1111-1120 Tirosh, I. and Naama B., 2008. Two strategies for gene regulation by promoter nucleosomes. Genome Res. 18(7): 1084-1091.

Vicente-Carbajosa, J., Moose, S.P., Parsons, R.L. and Schmidt, R.J., 1997. A maize zinc-finger protein binds the prolamin box in zein gene promoters and interacts with the basic leucine zipper transcriptional activator Opaque2. Proc. Natl. Acad. Sci. 94(14): 7685-7690. Vickers, C.E., Xue, G. and Gresshoff, P.M., 2006. A novel cis-acting element, ESP, contributes to high-level endosperm-specific expression in an oat globulin promoter. *Plant molecular biology*, *62*(1), pp.195-214.

Weschke, W., Bassüner, R., Van Hai, N., Czihal, A., Baümlein, H. and Wobus, U., 1988. The structure of a Vicia faba vicilin gene. Biochem. Physiol. Pflanz. 183(2-3): 233-242.

Wu, C.Y., Washida, H., Onodera, Y., Harada, K. and Takaiwa, F., 2000. Quantitative nature of the prolamin-box, ACGT and AACA motifs in a rice glutelin gene promoter: minimal cis-element requirements for endosperm-specific gene expression. The Plant J., 23(3): 415-421.

Yamamoto, M.P., Onodera, Y., Touno, S.M. and Takaiwa, F., 2006. Synergism between RPBF Dof and RISBZ1 bZIP activators in the regulation of rice seed expression genes. Plant Physiol. 141(4):1694-1707.

Yamamoto, Y.Y., Ichida, H., Matsui, M., Obokata, J., Sakurai, T., Satou, M., Seki, M., Shinozaki, K. and Abe, T., 2007. Identification of plant promoter constituents by analysis of local distribution of short sequences. BMC Genomics, 8(1): 67

Zhou, Y., Yang, P., Zhang, F., Luo, X. and Xie, J., 2014. Analysis of promoter activity of the Peanut (Arachis hypogaea L.) seedspecific allergen gene Ara h 2.02 in transgenic Arabidopsis. Bothalia Journal, 44(12):80-97

14

1

130		AAAG	CAAT		AAAG
EU595873.3	GCATGGATGT ACCAGAGGGA AANTATCAC GCATGGATGT ACCAGAGGGA AANTATCAC			TCAGAAAAAC TATTTTAAGC TOTAATCA	
TC-107265	CONTRACTOR DOCTORING ADDRESS	CTTTTTANCTC GARABARABAR	TACADATANA CTTCCAADCA ATMACTA	TTAGABABABC TATTEBACC TOTAL	CARDAGETTRA CACABOATAS
IC-324313	GCATGGATGT ACCAGAGGGA AAATATCAC GCATGGATGT ACCAGAGGGA AAATATCAC GCATGGATGT ACCAGAGGGA AAATATCAC CCAGAGGGA AAATATCAC	A CTTTTAACTC GGAAAGAATC	TACASTGEAS CTTCCAARCA ATOSTGAGTG TACASTGEAS CTTCCAARCA ATOSTGAGTG	TCAGRARARC TATTTARGC TOTARTCAN TCAGRARARC TATTTARGC TOTARTCAN	C CARAGETTAG CACARGETAR
IC-18864 E	GCATGGATOT ACCAGAGGGA AAATATCAC	CTTTTAACTC CGAAAGAATC	TACAGTIGAG CITCCAARCA ATTGIGAGIG	TCAGARARAC TATTTARGC TOTARTCA	C CRARGETING CACARGETAN
10-108517	CCRERGER ARATATCRC	A CITTIARCIC GURARGARIC	TACAGTGGAG CTTCCARRCA ATOGTGAGTG	TCAGAAAAAC TATTTTAAGC TOTAATCA	NC CRARGETTRO CRCARGOTAR
IC-16550_E IC-363973_	TCAC	A CTTTTAACTC GGAAAGAATC	: Tacagtogag Citicaalca Atogtoadig : Tacagtogag Citicaalca Atogtoadig : La Atogtoagig	) TCRGARARAC TATTTERNC TOTARTCA ) TCRGARARAC TATTTERNC TOTARTCA	ac chargettag cacargotar Ac chargettag cacargotar
IC-79192_E		1000	CA ATOSTGAGTG	TCRGARARAC TATTTARGC TOTARTCAN	C CRARGETTAG CACAAGGERA
	131		ANNTO	AAAG CAAT CA	NNTG
260 EU595873.3	CTARTERARA REARANTES AGOTTOTOM		ANNAL AND C MALANNAS CLASS ACCOM	anterna dividence a franketa	
IC-107090_	CTARTTARAR ARABARTIGS AGGTTCTCM	TACTARCORO TRACTITAC	ATTTGATTAC ATGAGITTCT CATCAGGCCT	TTACAAAAAC AAACAACAAA CAATATCAI	A TOCCTIVEAC CTOPATAGAT
IC-324313	СТАВЛІЛАВА АВАВАЛІСЯ АСТІСІХ СТАВЛІВАВА АВАВАЛІСЯ АСТІСІХА СТАВЛІВАВА АВАВАЛІСЯ АСТІСІХА СТАВЛІВАВА АВАВАЛІСЯ АСТІСІХА СТАВЛІВАВА АВАВАЛІСЯ АСТІСІХА	TACTARCERS TRACTTERC	ATTTOATTAC ATGAGATTCT CATCAGACCT	TTACARARC ARGACERR CRATTER	A TOCCTOPAC CTOPATAGAT
IC-188669_ IC-18864_E	CTRATTARAR RARARATTOG ROSTCTCM CTRATTARAR RARARATTOG ROSTCTCM CTRATTARAR RARARATTOG ROSTCTCM	TACTAACGAG TAACTTTACC	ATTIGATIAC ATGAGITICT CATCAGGCCT ATTIGATIAC ATGAGITICT CATCAGGCCT	TTACAAAAAC AAAGAACAAA CAATATCA TTACAAAAAC AAAGAACAAA CAATATCA	AA TOCCTTOFAC CTOFATAGAT AA TOCCTTOFAC CTOFATAGAT
IC-107285_ IC-108517	CTAATTAAAA AAAAAATTGO AGGTTCTCAA CTAATTAAAA AAAAAATTGO AGGTTCTCAA	TACTARCERS TARCTITACC	ATTIGATIAC ATGAGITTCT CATCAGGCCT ATTIGATIAC ATGAGITTCT CATCAGGCCT	TTACANANACIANAGAACAAA CAATATCAA	NA TOCCTTOTAC CTOTATAGAT
IC-16550 E	CTRATTARA ARABATTON AGOTTCTCM	TACTARCERE TARCTITAC	ATTIGATES ANGAGETTCT CATCAGGCCT	TTACAAAAACIAAAGAACAAA CAATATCA	A TOCTIVIAC CTOTATAGAT
IC-79192_E	CTARTTARAR ARAAAATTOG REGITCTOM CTARTTARAR ARAAAATTOG REGITCTOM	TACTARCORD TRACTTIAC	ATTIGATEAC ATGAGETTCT CATCAGECCT	TTACANANAC ANAGAACAN CANTATCA	A TOCTTOTAC CTOTATAGAT
	261	CATGCA CAAT	AAAG	CAAT	
390					
IC-107090	CCTATCATGA CAACTCTAGC CCATATCAT CCTATCATGA CAACTCTAGC CCATATCAT	CATCORSTT TATCAATITA	ANTATOTCAG TANATCACAA AGCAGOCTAG	GCAGCAGGTC ARTIATCACA TTACTOGAL	C CTARATTISC ROCTTIGRAR
IC-107265_ IC-324313	CCTATCATGA CAACTCTAGC CCATATCAT	CATOCRIGIT TATCAATATA CATOCRIGIT TATCAATATA	ANTATOTCAG TANATCACAN AGCAGOCTAG ANTATOTCAG TANATCACAN AGCAGOCTAG	GCAGCAGGTE ARTIATCACA TTACTOGAL GCAGCAGGTE ARTIATCACA TTACTOGAL	C CTARATTICC ACCTITGARA C CTARATTICC ACCTITGARA
TC-188669	CCTATCATON CANCTCTAGC CCATATCAT	CATGCZGGTT TATCAATATA	ANTATOTCAG TANATCACES AGCAGOCTAG	GCAGCAGGTC ABTIATCACA TTACTGGA	C CTABATTICC ACCTTTORAS
IC-107285	CCTATCATGA CAACTCIAGC CCATATCAN CCTATCATGA CAACTCIAGC CCATATCAN	CATCORSTT TATCAATATA	ANTATOTCAG TANATCACIA ASCAGOCTAG	GCAGCAGGT ANTIATCACA TTACTOGA	C CTARATTIGC AGCTITGARA
IC-108517_ IC-16550_E	COTATCATGA CAACTCTAGC COATATCAT COTATCATGA CAACTCTAGC COATATCAT COTATCATGA CAACTCTAGC COATATCAT	CATOCHIGTT TATCAATATA CATOCHIGTT TATCAATATA	ARTATOTCAG TARATCACAR AGCAGGCTAG ARTATOTCAG TARATCACAR AGCAGGCTAG	GCAGCAGGTE AATTATCACA TTACTGGAA GCAGCAGGTE AATTATCACA TTACTGGAA	ac ctarattige recitterra Ac ctrrattige recitterra
IC-363973 IC-79192 E	COTATCATGA CARCTCIAGC CONTATCAT COTATCATGA CARCTCIAGC CONTATCAT	CATOCISOTT TATLAATITA CATOCISOTT TATLAATITA	ANTATOTCAG TARATCACAR AGCAGGCTAG ANTATOTCAG TARATCACAR AGCAGGCTAG	GCAGCAGGTC ARTIATCACA TTACTGGA GCAGCAGGTC ARTIATCACA TTACTGGA	C CTARATTICC ACCITICARA C CTARATTICC ACCITICARA
		Concession of the local division of the loca			
520	391			CAAT AAAG	
EU595873.3	TTCACTIAGA GROTATARAR TTTGGCGCTV	ATATACATAG CAGGTATTTA	ARCAGANTO TOGATOART CARCECCT	TGATACTTER ATTATAARAA AGTAGACG	AR COTREMONT TORGREGACC
EU595873.3	TTCACTINGA GROTATARAA TTTGGCGCTV TTCACTINGA GROTATARAA TTTGGCGCTV	ATATACATAG CAGGTATTTA	ARTCAGAGTG TOGGATGAAT CAACCCCCTT	TGATACTT A ATTATANAN AGTAGACG	A CCTAGATCAT TCAGAGGACC
RU595873.3 IC-107090 IC-107265 IC-324313 IC-188669	ТТСИСТТАСЯ СВОТАТАРАЯ ТТТОЗСОСТ ТТСИСТТАСЯ СВОТАТАРАЯ ТТТОЗСОСТ ТТСИСТТАСЯ СВОТАТАРАЯ ТТТОЗСОСТ ТТСИСТТАСЯ СВОТАТАРАЯ ТТТОЗСОСТ ТТСИСТТАСЯ СВОТАТАРАЯ ТТТОЗСОСТ	ататасатан санутатта ататасатан санутатта ататасатан санутатта ататасатан санутатта ататасатан санутатта	ВАТСАВАНТ ТОССАТОАТ СААССССТТ ААТСАСАНТ ТОССАТОАТ СААССССТТ ААТСАСНИТ ТОССАТОАТ СААССССТТ ААТСАСНИТ ТОССАТОАТ СААССССТТ	ТОВАТАСТТ ГА АТТАТАВАВА АОТАВАСО ТОВАТАСТТ ГА АТТАТАВАВА АОТАВАСО ТОВАТАСТТ ГА АТТАТАВАВА АОТАВАСО ТОВАТАСТТ ГА АТТАТАВАВА АОТАВАСО ТОВАТАСТТ ГА АТТАТАВАВА АОТАВАСО	AR COTAGATCAT TCAGAGGACC AR COTAGATCAT TCAGAGGACC AR COTAGATCAT TCAGAGGACC AR COTAGATCAT TCAGAGGACC
EU595873.3 IC-107090 IC-107265 IC-324313 IC-188669 IC-18864 E IC-107285	ТГСАСТТАВА ВЫЗТАТАЛАЛ ТТТОВСОСТ ТГСАСТТАВА ВЫЗТАЛАЛ ТТТОВСОСТ ТГСАСТТАВА ВЫЗТАЛАЛ ТТТОВСОСТ ТГСАСТАВА ВЫЗТАЛАЛ ТТТОВСОСТ ТГСАСТТАВА ВЫЗТАЛАЛ ТТТОВСОСТ ТГСАСТТАВА ВЫЗТАЛАЛ ТТТОВСОСТ ТГСАСТЕЛАВ ВЫЗТАЛАЛ ТТТОВСОСТ	ATATACATAG CAGGTATITA ATATACATAG CAGGTATITA ATATACATAG CAGGTATITA ATATACATAG CAGGTATITA ATATACATAG CAGGTATITA ATATACATAG CAGGTATITA	АЛТСАВАТО ТООЗАТОЛАТ СЛАСССССТ АЛТСАВАТО ТООЗАТОЛАТ СААСССССТ АЛТСАВАТО ТООЗАТОЛАТ СААСССССТ АЛТСАВАТО ТООЗАТОЛАТ СЛАСССССТ АЛТСАВАТО ТООЗАТОЛАТ СААСССССТ АЛТСАВАТО ТООЗАТОЛАТ СААСССССТ	ТОЛТАСТТ А ЛТАГАЛАЛА ЛОЗАВАСО ТОЛТАСТТСА ЛТАГАЛАЛА ЛОЗАВАСО ТОЛТАСТТСА ЛТАГАЛАЛА ЛОЗАВАСО ТОЛТАСТТСА ЛТАГАЛАЛА ЛОЗАВАСО ТОЛТАСТТСА ЛТАГАЛАЛА ЛОЗАВАСО ТОЛТАСТТСА ЛТАГАЛАЛА ЛОЗАВАСО ТОЛТАСТТСА ЛТАГАЛАЛА ЛОЗАВАСО	AR COTRERCTAT TORERESSON AR COTRERCENT TORERESSO AR COTRERCENT TORERESSO AR COTRERCENT TORERESSO AR COTRERCENT TORERESSO AR COTRERCENT TORERESCO
EU595873.3 IC-107090_ IC-107265_ IC-324313_ IC-188669_ IC-18864_E IC-107285_ IC-108517	TELACTERIA GROTATARA TITOCOCT TELACTERIA GROTATARA TITOCOCT TELACTERIA GROTATARA TITOCOCT TELACTERIA GROTATARA TITOCOCT TELACTERIA GROTATARA TITOCOCT TELACTERIA GROTATARA TITOCOCT TELACTERIA GROTATARA TITOCOCT	: АГАТАСАТАС СЛОСТАТТА : АГАТАСАТАС СЛОСТАТТА : АГАТАСАТАС СЛОСТАТТА : АГАТАСАТАС СЛОСТАТТА : АГАТАСАТАС СЛОСТАТТА : АГАТАСАТАС СЛОСТАТТА : АГАТАСАТАС СЛОСТАТТА	АЛГСАВАНТО ТОЗОВЛЕВАЛ СЛАСССССТ АЛГСАВАТО ТОЗОВЛЕВАЛ СЛАСССССТ АЛГСАВАТО ТОЗОВЛЕВАЛ СЛАСССССТ АЛГСАВАНТО ТОЗОВЛЕВАЛ СЛАСССССТ АЛГСАВАНТО ТОЗОВЛЕВАЛ СЛАСССССТ АЛГСАВАНТО ТОЗОВЛЕВАЛ СЛАСССССТ АЛГСАВАНТО ТОЗОВЛЕВАЛ СЛАСССССТ	ТОЛТАСТТІ А НТАТАЛАЙА МОТАОВСО ТОЛТАСТТІ А НТАТАЛАМА АОТАОЛСО ТОЛТАСТТІ А НТАТАЛАМА АОТАОЛСО ТОЛТАСТТІ А НТАТАЛАМА АОТАОЛСО ТОЛТАСТТІ А ПТАТАЛАМА АОТАОЛСО ТОЛТАСТТІ А ПТАТАЛАМА АОТАОЛСО ТОЛТАСТТІ А НТАТАЛАМА АОТАОЛСО ТОЛТАСТТІ А НТАТАЛАМА АОТАОЛСО ТОЛТАСТТІ А ПТАТАЛАМА АОТАОЛСО	An Cothortont Toronogeneo An Cothortont Toronogeneo An Cothortont Toronogeneo An Cothortont Toronogeneo An Cothortont Toronogeneo An Cothortont Toronogeneo An Cothortont Toronogeneo
EU595873.3 IC-107090_ IC-107265_ IC-324313_ IC-188669_ IC-18864_E IC-107285_ IC-108517	TELACTERIA GROTATARA TITOCOCT TELACTERIA GROTATARA TITOCOCT TELACTERIA GROTATARA TITOCOCT TELACTERIA GROTATARA TITOCOCT TELACTERIA GROTATARA TITOCOCT TELACTERIA GROTATARA TITOCOCT TELACTERIA GROTATARA TITOCOCT	: АГАТАСАТАС СЛОСТАТТА : АГАТАСАТАС СЛОСТАТТА : АГАТАСАТАС СЛОСТАТТА : АГАТАСАТАС СЛОСТАТТА : АГАТАСАТАС СЛОСТАТТА : АГАТАСАТАС СЛОСТАТТА : АГАТАСАТАС СЛОСТАТТА	АЛГСАВАНТО ТОЗОВЛЕВАЛ СЛАСССССТ АЛГСАВАТО ТОЗОВЛЕВАЛ СЛАСССССТ АЛГСАВАТО ТОЗОВЛЕВАЛ СЛАСССССТ АЛГСАВАНТО ТОЗОВЛЕВАЛ СЛАСССССТ АЛГСАВАНТО ТОЗОВЛЕВАЛ СЛАСССССТ АЛГСАВАНТО ТОЗОВЛЕВАЛ СЛАСССССТ АЛГСАВАНТО ТОЗОВЛЕВАЛ СЛАСССССТ	ТОЛТАСТТІ А НТАТАЛАЙА МОТАОВСО ТОЛТАСТТІ А НТАТАЛАМА АОТАОЛСО ТОЛТАСТТІ А НТАТАЛАМА АОТАОЛСО ТОЛТАСТТІ А НТАТАЛАМА АОТАОЛСО ТОЛТАСТТІ А ПТАТАЛАМА АОТАОЛСО ТОЛТАСТТІ А ПТАТАЛАМА АОТАОЛСО ТОЛТАСТТІ А НТАТАЛАМА АОТАОЛСО ТОЛТАСТТІ А НТАТАЛАМА АОТАОЛСО ТОЛТАСТТІ А ПТАТАЛАМА АОТАОЛСО	An Cothortort Torgrounco an Cothortort Torgrogroc an Cothortort Torgrogroc an Cothortort Torgrogroc an Cothortort Torgrogroc an Cothortort Torgrogroc an Cothortort Torgrogroc
EU595873.3 IC-107090_ IC-107265_ IC-324313_ IC-188669_ IC-18864_E IC-107285_ IC-108517	ТГСАСТТАВА ВЫЗТАТАЛАЛ ТТТОВСОСТ ТГСАСТТАВА ВЫЗТАЛАЛ ТТТОВСОСТ ТГСАСТТАВА ВЫЗТАЛАЛ ТТТОВСОСТ ТГСАСТАВА ВЫЗТАЛАЛ ТТТОВСОСТ ТГСАСТТАВА ВЫЗТАЛАЛ ТТТОВСОСТ ТГСАСТТАВА ВЫЗТАЛАЛ ТТТОВСОСТ ТГСАСТЕЛАВ ВЫЗТАЛАЛ ТТТОВСОСТ	: АГАТАСАТАС СЛОСТАТТА : АГАТАСАТАС СЛОСТАТТА : АГАТАСАТАС СЛОСТАТТА : АГАТАСАТАС СЛОСТАТТА : АГАТАСАТАС СЛОСТАТТА : АГАТАСАТАС СЛОСТАТТА : АГАТАСАТАС СЛОСТАТТА	АЛГСАВАНТО ТОЗОВЛЕВАЛ СЛАСССССТ АЛГСАВАТО ТОЗОВЛЕВАЛ СЛАСССССТ АЛГСАВАТО ТОЗОВЛЕВАЛ СЛАСССССТ АЛГСАВАНТО ТОЗОВЛЕВАЛ СЛАСССССТ АЛГСАВАНТО ТОЗОВЛЕВАЛ СЛАСССССТ АЛГСАВАНТО ТОЗОВЛЕВАЛ СЛАСССССТ АЛГСАВАНТО ТОЗОВЛЕВАЛ СЛАСССССТ	ТОЛТАСТТІ А НТАТАЛАЙА МОТАОВСО ТОЛТАСТТІ А НТАТАЛАМА АОТАОЛСО ТОЛТАСТТІ А НТАТАЛАМА АОТАОЛСО ТОЛТАСТТІ А НТАТАЛАМА АОТАОЛСО ТОЛТАСТТІ А ПТАТАЛАМА АОТАОЛСО ТОЛТАСТТІ А ПТАТАЛАМА АОТАОЛСО ТОЛТАСТТІ А НТАТАЛАМА АОТАОЛСО ТОЛТАСТТІ А НТАТАЛАМА АОТАОЛСО ТОЛТАСТТІ А ПТАТАЛАМА АОТАОЛСО	An Cothortont Toronogeneo An Cothortont Toronogeneo An Cothortont Toronogeneo An Cothortont Toronogeneo An Cothortont Toronogeneo An Cothortont Toronogeneo An Cothortont Toronogeneo
RU595873.3 IC-107090 IC-107265 IC-324313 IC-188649 IC-188649 IC-108817 IC-107285 IC-16550 IC-16550 IC-363973 IC-79192_R	TELACTERIA GROTATARA TITOCOCT TELACTERIA GROTATARA TITOCOCT TELACTERIA GROTATARA TITOCOCT TELACTERIA GROTATARA TITOCOCT TELACTERIA GROTATARA TITOCOCT TELACTERIA GROTATARA TITOCOCT TELACTERIA GROTATARA TITOCOCT	: АГАТАСАТАС СЛОСТАТТА : АГАТАСАТАС СЛОСТАТТА : АГАТАСАТАС СЛОСТАТТА : АГАТАСАТАС СЛОСТАТТА : АГАТАСАТАС СЛОСТАТТА : АГАТАСАТАС СЛОСТАТТА : АГАТАСАТАС СЛОСТАТТА	АЛГСАВАНТО ТОЗОВЛЕВАЛ СЛАСССССТ АЛГСАВАТО ТОЗОВЛЕВАЛ СЛАСССССТ АЛГСАВАТО ТОЗОВЛЕВАЛ СЛАСССССТ АЛГСАВАНТО ТОЗОВЛЕВАЛ СЛАСССССТ АЛГСАВАНТО ТОЗОВЛЕВАЛ СЛАСССССТ АЛГСАВАНТО ТОЗОВЛЕВАЛ СЛАСССССТ АЛГСАВАНТО ТОЗОВЛЕВАЛ СЛАСССССТ	ΤΟΛΤΑΓΤΤΑ. ΑΤΆ ΣΕΛΑΙΑ ΑΟΥΛΟΝΟΟ ΤΟΛΤΑΓΤΑ. ΑΤΆ ΣΕΛΑΙΑ ΑΟΥΛΟΝΟΟ	An Cothortont Toronogeneo An Cothortont Toronogeneo An Cothortont Toronogeneo An Cothortont Toronogeneo An Cothortont Toronogeneo An Cothortont Toronogeneo An Cothortont Toronogeneo
EU595873.3 IC-107090 IC-107245 IC-324313 IC-188649 IC-18864 IC-107285 IC-107285 IC-107285 IC-107285 IC-107285 IC-107285 IC-107285 IC-107285 IC-79192 E50	ΤΤΕΛΛΕΤΕΙΑΝ ΟΒΟΤΑΤΑΝΑ ΤΕΤΕΝΟΕΙΕΥ ΤΕΛΛΕΤΕΙΑΝ ΟΒΟΤΑΤΑΝΑ ΤΕΤΕΝΟΕΙΕΥ ΤΕΛΛΕΤΕΙΑΝ ΟΒΟΤΑΤΑΝΑ ΤΕΤΙΟΟΙΕΥ ΤΕΛΛΕΤΕΙΑΝ ΟΒΟΤΑΤΑΝΑ ΤΕΤΙΟΟΙΕΥ ΤΕΛΛΕΙΕΙΑΝ ΟΒΟΤΑΙΑΝΑ ΤΕΙΟΟΙΕΥ ΤΕΛΛΕΙΕΙΑΝ ΕΙΟΟΤΑΙΑΝΑ ΤΕΙΟΟΙΕΥ ΔΑΛΕΙ	антаналара слоятатата антаналара слоятатата атаралара слоятата	АНТСИЛИРТ РОЗВАТИАНТ САЛСОССТТ АНТСИЛИРТ ОЗОВАТИАНТ САЛСОССТТ АНТСИЛИРТ ОЗОВАТИАНТ САЛСОССТТ АНТСИЛИРТ ОЗОВАТИАНТ САЛСОССТТ АНТСИЛИРТ ОЗОВАТИАНТ САЛСОССТТ АНТСИЛИРТ ОЗОВАТИАНТ САЛСОССТТ АЛТСИЛИРТ ОЗОВАТИАНТ САЛСОССТТ АЛТСИЛИРТ ОЗОВАТИАНТ САЛСОССТТ АЛТСИЛИРТО ТООБАТИАНТ САЛСОССТТ САЛТСИЛИРТО ТООБАТИАНТ САЛСОССТТ САЛТСИ САЛТТС ССАЛТ	ΤΟΛΤΑΓΤΊΑ. ΑΤΆ ΣΕΛΑΙΑ ΑΥΘΑΛΟΚΟΝ ΤΟΛΤΑΓΤΊΑ ΑΤΆ ΣΕΛΑΙΑ ΑΥΘΑΛΟΚΟΝ ΤΟΛΤΑΓΤΊΑ ΑΤΆ ΣΕΛΑΙΑ ΑΥΘΑΛΟΚΟΝ ΤΟΛΤΑΓΤΊΑ ΑΤΆ ΤΑΤΑΙΑΙΑ ΑΥΘΑΛΟΚΟΝ ΤΟΛΤΑΓΤΊΑ ΑΤΆ ΣΤΑΙΑΙΑ ΑΥΘΑΛΟΚΟΝ ΤΟΛΤΑΓΤΊΑ ΑΤΆ ΣΤΑΙΑΙΑ ΑΥΘΑΛΟΚΟΝ ΤΟΛΤΑΓΤΊΑ ΑΤΆ ΣΤΑΙΑΙΑ ΑΥΘΑΛΟΚΟΝ ΤΟΛΤΑΓΤΊΑ ΑΤΆ ΣΤΑΙΑΙΑ ΑΥΘΑΛΟΚΟΝ ΟΚΑΙΑ	Ы ССТИМАТСЯ ТАСМАЯВИСС М ССТИМСКИТ ТСАМАЯВИСС М ССТИМИСТИТ ТСАМАЯВИССИ М ССТИМИСТИТ ТСАМАЯВИССИ М ССТИМИСТИТ ТСАМАЯВИССИ М ССТИМИСТИТ ТСАМАЯВИСИ
EUS95873.3 IC-107090_ IC-107245_ IC-3243_ IC-3243_ IC-3243_ IC-18864 IC-10857_ IC-10857_ IC-16550_ IC-16557_ IC-79192_E 650 EUS95873.3 IC-10790_ IC-107245_ IC-107245_	ТТСАКТРАВА СКУЛТАЛАЛ ТТТОСССКТ ТТСАКТРАВА СКУЛТАЛАЛ ТТТОСССКТ ТТСАКТРАВА СКУЛТАЛАЛ ТТОСССКТ ТТСАКТРАВА СКУЛТАЛАЛ ТТОСССКТ 521 АЛАС АМАГСИНСК СССТАЛАС СПСЕМАССК АМАГСИНСК ССССАЛАС СПСЕМАССК	аналалара слоятатата аналалара слоятата	АНТСИЛИТО ТООВАТИАНТ САЛСОССТТ АНТСИЛИТО ТООВАТИАНТ САЛСОССТТ АНТСИЛИТО ТООВАТИАНТ САЛСОССТТ АНТСИЛИТО ТООВАТИАНТ САЛСОССТТ АНТСИЛИТО ТООВАТИАНТ САЛСОССТТ АНТСИЛИТО ТООВАТИАНТ САЛСОССТТ АЛТСИЛИТО ТООВАТИАНТ САЛСОССТТ АЛТСИЛИТО ТООВАТИАНТ САЛСОССТТ САЛПТО САЛПТО САЛТ АНАСТИЛИТО САЛТТО САЛПТО САЛТТО АНАЛИТИСТ СОДАТСАЛА ГГАЛТИАН АНАЛИТИСТ СОДАТСАЛА ПЛАНТНАЯ	ТОВТАСТТА А ЛЕХАЛАДА АОДАОКСЫ ТОВТАСТТА А ЛЕХАЛАДА АОДАОКСЫ ТОВТАСТТА А ЛЕХАЛАДА АОДАОКСЫ ТОВТАСТТА И ПЕХАЛАДА АОДАОКСЫ ТОВТАСТТА А ЛЕХАЛАДА АОДАОКСЫ ТОВТАСТТА АЛЕХАЛАДА АОДАОКСЫ ТОВТАСТТА АЛЕХАЛАДА АОДАОКСЫ ТОВТАСТТА АЛЕХАЛАДА АОДАОКСЫ СПИСТАСАЛА ТОВССАСТА САСОЛГОМ	3. ОСТИМАТСЯ ТЕЛИМОВИСС ЗА ОСТИМАТСЯ ТЕЛИМОВИССЯ ЗА ОСТИМАТСЯ ТЕЛИМОВИСТЯ ЗА ОСТИМАТСЯ ТЕЛИМОВИСА ЗА ОСТИМАТСЯ ТО ПОВИТИМИ ОСТИМАТИЛИ ЗА ОСТИМАТСЯ ТО ОСТИМАТИЛИ ОСТИМАТИЛИ С ОСТИМАТСЯ ТО ОСТИМАТИЛИ ОСТИМАТИЛИ ЗА ОСТИМАТСЯ ТО ОСТИМАТИЛИ ОСТИМАТИЛИ С ОСТИМАТСЯ ТО ОСТИМАТИЛИ ОСТИМАТИЛИ С ОСТИМАТСЯ ТО ОСТИМАТИЛИ ОСТИМИТИЛИ ОСТИМАТИЛИ ОСТИМИТИЛИ ОСТИМИТИТИМИ ОСТИМИТИЛИ ОСТИМИТИТИМИ ОСТИМИТИЛИ ОСТИМИТИМИ ОСТИМИТИЛИ ОСТИМИТИЛИ ОСТИМИТИЛИ ОСТИМИТИЛИ ОСТИМИТИЛИ ОСТИМИТИМИ ОСТИМИТИЛИ ОСТИМИТИЛИ ОСТИМИТИЛИ ОСТИМИ ОСТИМИТИМИ ОСТИМИТИМИ ОСТИМИ ОСТИМИ ОСТИМИ
EU595873.3 IC-107090_ IC-107285_ IC-32431_ IC-188649_ IC-188649_ IC-108517_ IC-108517_ IC-10715_ EC-363973_ IC-79192_E 650 EU595873.3 IC-107265_ IC-324313	ГТСАЛТРАВА GAGTATAAAA TTTISGCGCT TTCALTPARA GAGTATAAAA TTTISGCGCT TTCALTPARA GAGTATAAAA TTTISGCGCT TTCALTPARA GAGTATAAAA TTTISGCGCT TTCALTPARA GAGTATAAAA TTISGCGCT TTCALTPARA GAGTATAAAA TTISGCGCT GAGTATAAAT	АЛКАЛАЛЫ САЮТАТТА АЛКАЛАЛЫ САЮТАТТА АЛКАЛАЛЫ САЮТАТТА АЛКАЛАЛЫ САЮТАТТА АЛКАЛАЛЫ САЮТАТТА АЛКАЛАЛЫ САЮТАТТА АЛКАЛАЛЫ САЮТАТТА АЛКАЛАЛЫ САЮТАТТА АЛКАЛАЛЫ СООТАТТА АЛКАЛАЛЫ СООТАТТА АЛКАЛАЛЫ СООТАТТА АЛКАЛАЛЫ СООТАТТА	Антсиллето тозователнат сладососотт антсиллето тозователна сладососотт самото согдателна изглатиана компото Салт	товластра, а яграталара доталовски товластра, аграталара доталовски товластра аграталара доталовски товластра играталара доталовски товластра играталара доталовски товластра играталара доталовски товластра играталара доталовски товластра и граталара доталовски спорталова товосската сосовалов ствотасная товосската сосовалов ствотасная товосската сосовалов	Ы ОСТИМАЮСИТ ТОЛИВЛИСС НА ОСТИМАССИТ ТОЛИВЛИСС НА ОСТИМАССИТ ТОЛИВЛИСС НА ОСТИМАССИТ ТОЛИВЛИСС НА ОСТИМАСТИТ ТОЛИВЛИСС НА ОСТИМАСТИТ ТОЛИВЛИСС НА ОСТИМАСТИТ ТОЛИВЛИСС НА ОСТИМАСТИТ ТОЛИВЛИСС НА ОСТИМАСТИТ ТОЛИВЛИСС НА ОСТИМАИТИТ НО ОСТИМАИТИТ НОТИМАИТИТ ТОЛИВЛИСС НА ОСТИМАИТИТ НО ОСТИМАИТИТ НОТИМАИТИТ ТОЛИВЛИСТ НА ОСТИМАИТИТ НО ОСТИМАИТИТ НОТИМАТИТ НО ОСТИМАИТИТ НОТИМАТИТ НО ОСТИМАИТИТ НО ОСТИМАТИТ НОТИМАИТИТ НО ОСТИМАТИТ НО ОСТИМАТИТИТ НО ОСТИМАТИТИТ НО ОСТИМАТИТИТИТИ НО ОСТИМАТИТИТИТИТИТИТИ НО ОСТИМАТИТИТ НО ОСТИМИ НО ОСТИМАТИТИТИТИТИТИТИ НО ОСТИМАТИТИТИТИТИТИТИТИ НО ОСТИМАТИТИТИТИТИТИТИТИТИТИТИТИТИТИТИТИТИТИ
TUDSS673.3 IC-107090 IC-1245 IC-245 IC-245 IC-148469 IC-10245 IC-10857 IC-10857 IC-10857 IC-10857 IC-10857 IC-10857 IC-108557 IC-1092 650 TUDS5573.3 IC-107265 IC-324313 IC-107265 IC-324313 IC-107265 IC-324313 IC-107265 IC-32654 IC-107265 IC-32654 IC-107265 IC-32654 IC-32654 IC-32654 IC-32654 IC-32654 IC-32654 IC-3265	ГТСЛАГТНАЯ GUTATAMA TITISGCGCT ГТСЛАГТНАЯ GUTATAMA TITISGCGCT ГТСЛАГТВАЯ GUTATAMA TITISGCGCT 1000000000000000000000000000000000000	АЛАГАЛАЛАВ САЮЗАТТТА АЛАГАЛАВА САЮЗАТТТА АЛАГАЛАВА САЮЗАТТТА АЛАГАЛАВА САЮЗАТТТА АЛАГАЛАВА АЛАГАЛАВА САЮЗАТТА АЛАГАЛАВА САЮЗАТТА АЛАГАЛАВА САЮЗАТТА АЛАГАЛАВА САЮЗАТТА АЛАГАЛАВА СООЗАТТА АЛАГАЛАВА СООЗАТТА АЛАГАЛАВА СООЗАТТА АЛАГАЛАВА СООЗАТТА АЛАГАЛАВА СООЗАТТА АЛАГАЛАВА СООЗАТТА	Антсиллет воздятиалт сласоссотт антсиллет ободятала сласоссотт антсиллет ободятала сласоссотт антсиллет ободятала сласоссотт антсиллето ободятала сласоссотт антсиллето ободятала сласоссотт антсиллето тоздатала сласоссотт антсиллето тоздатала сласоссотт антсиллето тоздатала сласоссотт антсиллето тоздатала табахтила антсиллето тоздатала табахтила далантист тоздатала табахтила	ТОЛТАСТТЕ А АТАТАЛАДА ДОТАЛАССИ ТОЛТАСТТЕ А АТАТАЛАДА ДОТАЛАССИ ТОЛТАСТТА АТАТАЛАДА ДОТАЛАССИ ТОЛТАСТТА АТАТАЛАДА ДОТАЛСО ТОЛТАСТТА ИТАТАЛАДА ДОТАЛСО СПАСТИСАМИ ТООССАСИТА САСОДЕМИ СПАСТИСАМИ ТООССАСИТА САСОДЕМИ СПАСТИСАМИ ТООССАСИТА САСОДЕМИ	Ы ОСТИМАЮСТ ТОЛИВЛИСТ НА ОСТИМАЮСТ ТОЛИВЛИСТ НА ОСТИМАЮСТ ТОЛИВЛИСТ НА ОСТИМАЮСТ ТОЛИВЛИСТ НА ОСТИМАЮСТА НА ОСТИМАЮСТА НА ОСТИМАЮСТА НА ОСТИМАЮСТА НА ОСТИМАЮСТА НА ОСТИМАЮСТА НА ОСТИМАЮСТА НА ОСТИМАЮСТА НА ОСТИМАЮТСЯ НА ОСТИМАИТСЯ НА ОСТИМАИТСЯ НО ОСТИМАИТСЯ
TUS5573.3 TUS-107090 TUS-107090 TUS-2453 TUS-2453 TUS-10864 TUS-108557 TUS-108557 TUS-108557 TUS-108557 TUS-10857 TUS-10857 TUS-10857 TUS-10857 TUS-10864 TUS-10864 TUS-107285 TUS-10	ТТСАКТЕЛАВ. GASTATAAAA TETUSGGGUT TTCACTERAB. GASTATAAAA TETUSGGGUT TTCACTERAB. GASTATAAAA TETUSGGUT TTCACTERAB. GASTATAAAA TETUSGGUT TTCACTERAB. GASTATAAAA TETUSGGUT TTCACTERAB. GASTATAAAA TETUSGGUT TTCACTERAB. GASTATAAAA TETUSGGUT TTCACTERAB. GASTATAAAA TETUSGUT TTCACTERAB. GASTATAAAA TETUSGUT TTCACTERAB. GASTATAAAA TETUSGUT TTCACTERAB. GASTATAAAA TETUSGUT TTCACTERAB. GASTATAAAA TETUSGUT S21 AAAG JAAATUCATUC GACCIDAAG CUCCIAACC AAATUCATUC GACCIDAAG CUCCIAACC AAATUCATUC GACCIDAAG CUCCIAACC AAATUCATUC GACCIDAAG CUCCIAACC AAATUCATUC GACCIDAAG CUCCIAACC AAATUCATUC GACCIDAAG CUCCIAACC AAATUCATUC GACCIDAAG	АЛАКАЛАЛАВ САЮЗАТТТА АЛАКАЛАВА САЮЗАТТТА АЛАКАЛАВА САЮЗАТТТА АЛАКАЛАВА САЮЗАТТТА АЛАКАЛАВА САЮЗАТТТА АЛАКАЛАВА САЮЗАТТТА АЛАКАЛАВА САЮЗАТТА АЛАКАЛАВА САЮЗАТТТА АЛАКАЛАВА САЮЗАТТТА АЛАКАЛАВА СООЗАТТТА АЛАКАЛАВА СООЗАТТТА	Антсилиет сооратодат сласоссот антсилиет сооратодат сласоссот антсилиет сооратодат сласоссот антсилието сооратодат сласоссот алтсилието сооратодат сласоссот аласодито сооратодат сласоссот аласодито сооратодат сласоссот соот с	ТОЛТАСТТЕ А АТАТАЛАДА ЗОТАЛАССИ ТОЛТАСТТЕ А АТАТАЛАДА ЗОТАЛАССИ ТОЛТАСТТА АТАТАЛАДА ЗОТАЛАССИ ТОЛТАСТТА АТАТАЛАДА ЗОТАЛАССИ ТОЛТАСТТА ИТАТАЛАДА ЗОТАЛАССИ ТОЛТАСТТА ИТАТАЛАДА ЗОТАЛССИ ТОЛТАСТТА АТАТАЛАДА ЗОТАЛССИ СПАСТИСАМИ ТООССАСИТА САСОДЕМИ СПАСТИСАМИ ТООССАСИТА САСОДЕМИ СПАСТИСАМИ ТООССАСИТА САСОДЕМИ СПАСТИСАМИ ТООССАСИТА САСОДЕМИ СПАСТИСАМИ ТООССАСИТА САСОДЕМИ СПАСТИСАМИ ТООССАСИТА САСОДЕМИ	Ы ОСТИМАЮСТ ТОЛИВЛИСТ НА ОСТИМАСТ ТОЛИВЛИСТ НА ОСТИМАСТ ТОЛИВЛИСТ НА ОСТИМАСТ ТОЛИВЛИСТ НА ОСТИМАСТИ ТОЛИВЛИСТ НА ОСТИМАСТИ ТОЛИВЛИСТ НА ОСТИМАСТИ ТОЛИВЛИСТ НА ОСТИМАСТИ ТОЛИВЛИСТ НА ОСТИМАСТИ ТОЛИВЛИСТ НА ОСТИМАСТИ ТОЛИВЛИСТ НА ОСТИМАСТИТ ТОЛИВЛИСТ НА ОСТИМАСТИТ ТОЛИВЛИСТ НА ОСТИМАСТИТ ТОЛИВЛИСТ НА ОСТИМАСТИТ ТОЛИВЛИСТ НА ОСТИМАСТИТ ТОЛИВЛИСТ НА ОСТИМАСТИТ АССЛИДСТВИИ ТО ТАЛАГСТИ АЛСЯНИКА ТО ТАЛАГСТИ АЛСЯНИКА ТО ТАЛАГСТИ АЛСЯНИКАЦИИ ТО ТАЛАЛОСТИ АЛСЯНИКИИ
RUS95873.3 IC-107090 IC-107265 IC-324313 IC-186469 IC-18645 IC-107285 IC-18645 IC-107285 IC-79192 K SS SS SS SS SS SS SS SS SS SS SS SS S	ΤΤΙΔΙΟΤΤΕΙΑΝ ΟΒΟΓΑΓΙΑΝΑ ΤΤΙΝΟΟΟΟΥ ΤΤΙΔΙΟΤΕΙΑΝ ΟΒΟΓΑΓΙΑΝΑ ΤΤΙΝΟΟΟΥ ΤΙΔΙΟΤΕΙΑΝ ΟΒΟΓΑΓΙΑΝΑ ΤΙΠΟΟΟΟΥ ΤΙΔΙΟΤΕΙΑΝ ΟΒΟΓΑΓΙΑΝΑ ΤΙΠΟΟΟΟΥ ΤΙΔΙΟΤΕΙΑΝ ΟΒΟΓΑΓΙΑΝΑ ΤΙΠΟΟΟΥ ΤΙΔΙΟΤΕΙΑΝ ΟΒΟΓΑΓΙΑΝΑ ΤΙΠΟΟΟΥ ΤΙΔΙΟΤΕΙΑΝ ΟΒΟΓΑΙΑΝΑ ΤΙΠΟΟΟΥ ΤΙΔΙΟΤΕΙΑΝΟΥ ΑΝΑΤΙΟΙΑΝΤΟΙ ΟΒΟΓΑΙΑΝΟΥ ΑΝΑΤΙΟΙΑΝΤΟΙ ΟΒΟΓΑΙΑΝΟΥ ΑΝΑΤΙΟΙΑΝΤΟΙ ΟΒΟΓΑΙΑΝΟΥ ΑΝΑΤΙΟΙΑΝΤΟΙ ΟΒΟΓΑΙΑΝΟΥ ΑΝΑΤΙΟΙΑΝΤΟΙ ΟΒΟΓΑΙΑΝΟΙ ΓΙΟΥΔΙΑΙΟΥ ΑΝΑΤΙΟΙΑΝΤΟΙ ΟΒΟΓΑΙΑΝΟΙ ΓΙΟΥΙΑΝΟΥ	аналалана слоятата аналалана слоятата	Антсилиет сооратодат салососотт антсилиет сооратодат салососотт салото слат салото слат анализист соратода атбахтрал анализист соратода атбахтрал	ТОВТАСТТА АТТАТАЛАДА АОТАОЛОСО ТОВТАСТТА АТТАТАЛАДА АОТАОЛОС ТОВТАСТТА АТТАТАЛАДА АОТАОЛОС ТОВТАСТТА АТТАТАЛАДА АОТАОЛОС ТОВТАСТТА АТТАТАЛАДА АОТАОЛОС СТАСТАЛАОТ ТОВССАСТА САСОНДАМ СТАСТИСЛИ ТОВССАСТА САСОНДАМ	A. ССТАНАКСАТ ТСАНАВЛАСС А. ССТАНАСТА ТСАНАВЛАСС А. ССТАНАВЛСЯ ТСАНАВЛАСС А. ССТАНАВЛСЯ ТСАНАВЛАСС А. ССТАНАВЛСЯ ТСАНАВЛАСС А. ССТАНАВЛСЯ ТСАНАВЛАСС ТСЛАНАСТС АЛСКАКСАВС ТСЛАНАВЛСТ АЛСКАКСАВС ТО ПАЛАЛОСТС АЛСКАКСАВС
RUS95873.3 IC-107090 IC-107265 IC-324313 IC-186469 IC-18645 IC-107285 IC-18645 IC-107285 IC-79192 K SS SS SS SS SS SS SS SS SS SS SS SS S	ТТСАСТЕЛАВ (ВОГЛАТАЛА ТТТОВССКТ ТТСАСТЕЛАВ (ВОГЛАТАЛА ТТТОВССКТ ВАЛИТИСКТС (ВССПАЛАС) СТССАЛАСС АМАТТСАТС (ВССПАЛАС) СТССАЛАСС АЛАТТСАТСА (ВССПАЛАС) СТССАЛАССА АЛАТТСАТСА (ВССПАЛАС) СТССАЛАССА АЛАТТСАТСА (ВССПАЛАС) СТССАЛАССА	аналалана слоятата аналалана слоятата	Антсилиет сооратодат салососотт антсилиет сооратодат салососотт салото слат салото слат анализист соратода атбахтрал анализист соратода атбахтрал	ТОВТАСТТА АТТАТАЛАДА АОТАОЛОСО ТОВТАСТТА АТТАТАЛАДА АОТАОЛОС ТОВТАСТТА АТТАТАЛАДА АОТАОЛОС ТОВТАСТТА АТТАТАЛАДА АОТАОЛОС ТОВТАСТТА АТТАТАЛАДА АОТАОЛОС СТАСТАЛАОТ ТОВССАСТА САСОНДАМ СТАСТИСЛИ ТОВССАСТА САСОНДАМ	ЦА ОСТИМАЮСТ ТОЛАВЛИСС АА ОСТИМАСТА ТОЛАВЛИСС АА ОСТИМАСТА ТОЛАВЛИСС СТОЛАВСТИ ТОЛАВЛИСС СТОЛАВСТИ ТОЛАВЛИСС СТОЛАВСТИ ТОЛАВЛИСС АА ОСТИМАСТА ТОЛАВЛИСС СТОЛАВСТСТ ХИЛИВСКА ТОЛАВЛОСТС АЛСКИСКАС ТОЛАВЛОСТС АЛСКИСКАС
RUS95873.3 IC-107090 IC-107265 IC-324313 IC-186469 IC-18645 IC-107285 IC-18645 IC-107285 IC-79192 K SS SS SS SS SS SS SS SS SS SS SS SS S	ΤΤΙΔΙΟΤΤΕΙΑΝ ΟΒΟΓΑΓΙΑΝΑ ΤΤΙΝΟΟΟΟΥ ΤΤΙΔΙΟΤΕΙΑΝ ΟΒΟΓΑΓΙΑΝΑ ΤΤΙΝΟΟΟΥ ΤΙΔΙΟΤΕΙΑΝ ΟΒΟΓΑΓΙΑΝΑ ΤΙΠΟΟΟΟΥ ΤΙΔΙΟΤΕΙΑΝ ΟΒΟΓΑΓΙΑΝΑ ΤΙΠΟΟΟΟΥ ΤΙΔΙΟΤΕΙΑΝ ΟΒΟΓΑΓΙΑΝΑ ΤΙΠΟΟΟΥ ΤΙΔΙΟΤΕΙΑΝ ΟΒΟΓΑΓΙΑΝΑ ΤΙΠΟΟΟΥ ΤΙΔΙΟΤΕΙΑΝ ΟΒΟΓΑΙΑΝΑ ΤΙΠΟΟΟΥ ΤΙΔΙΟΤΕΙΑΝΟΥ ΑΝΑΤΙΟΙΑΝΤΟΙ ΟΒΟΓΑΙΑΝΟΥ ΑΝΑΤΙΟΙΑΝΤΟΙ ΟΒΟΓΑΙΑΝΟΥ ΑΝΑΤΙΟΙΑΝΤΟΙ ΟΒΟΓΑΙΑΝΟΥ ΑΝΑΤΙΟΙΑΝΤΟΙ ΟΒΟΓΑΙΑΝΟΥ ΑΝΑΤΙΟΙΑΝΤΟΙ ΟΒΟΓΑΙΑΝΟΙ ΓΙΟΥΔΙΑΙΟΥ ΑΝΑΤΙΟΙΑΝΤΟΙ ΟΒΟΓΑΙΑΝΟΙ ΓΙΟΥΙΑΝΟΥ	аналалана слоятата аналалана слоятата	Антсилиет сооратодат салососот антсилиет сооратодат салососот соот сооратодат салососот соот сооратодат салососот антсисторатодат салососот антсистиратодат салососот антсистиратодат анастодат должитаст соратодат антодат должитаст соратодат антодат салососот соратодат с	ТОВТАСТТА АТТАТАЛАДА АОТАОЛОСО ТОВТАСТТА АТТАТАЛАДА АОТАОЛОС ТОВТАСТТА АТТАТАЛАДА АОТАОЛОС ТОВТАСТТА АТТАТАЛАДА АОТАОЛОС ТОВТАСТТА АТТАТАЛАДА АОТАОЛОС СТАСТАЛАОТ ТОВССАСТА САСОНДАМ СТАСТИСЛИ ТОВССАСТА САСОНДАМ	A. ССТАНАКСАТ ТСАНАВЛАСС А. ССТАНАСТА ТСАНАВЛАСС А. ССТАНАВЛСЯ ТСАНАВЛАСС А. ССТАНАВЛСЯ ТСАНАВЛАСС А. ССТАНАВЛСЯ ТСАНАВЛАСС А. ССТАНАВЛСЯ ТСАНАВЛАСС ТСЛАНАСТС АЛСКАКСАВС ТСЛАНАВЛСТ АЛСКАКСАВС ТО ПАЛАЛОСТС АЛСКАКСАВС
RUSSESS17.3. TC-107708- TC-107708- TC-107708- TC-10726- TC-10726- TC-10726- TC-324313- TC-10726- TC-32431- TC-10726- TC-35373- TC-10726- TC-1	ΤΤΕΛΛΕΤΡΙΑΝ GAUTATANAN ΤΤΤΙΝΟΟΟΕΤ ΤΤΕΛΛΕΤΡΙΑΝ GAUTATANAN ΤΤΤΙΝΟΟΕΤ ΤΕΛΛΕΓΡΙΑΝ GAUTATANAN ΤΤΙΝΟΟΕΤ ΤΕΛΛΕΓΡΙΑΝ GAUTATANAN ΤΕΠΟΟΟΕΤ ΤΕΛΛΕΓΡΙΑΝ GAUTATANAN ΤΕΠΟΟΕΤ ΤΕΛΛΕΓΡΙΑΝ GAUTATANAN ΤΕΠΟΟΕΤ ΤΟΛΕΙΝΤΙΝΟ GAUTATANAN ΤΕΠΟΟΕΤ ΤΕΛΛΕΓΡΙΑΝ GAUTATANAN ΤΕΠΟΟΕΤ ΤΕΛΛΕΓΡΙΑΝ GAUTATANAN ΤΕΠΟΟΕΤ ΤΕΛΛΕΓΡΙΑΝ GAUTATANAN ΤΕΠΟΟΕΤ ΤΕΛΛΕΓΡΙΑΝ GAUTATANAN ΤΕΠΟΟΕΤ ΤΕΛΛΕΓΡΙΑΝ GAUTATANAN ΤΕΠΟΟΕΤ ΤΟΛΑΓΙΑΤΑΝΑΝ ΓΙΑΝΤΙΝΟΙΟΙ ΤΟΛΑΓΙΑΝΟΙ ΤΑΝΟΙ ΓΙΑΝΤΙΝΟΙ ΤΟΛΟΙ ΤΟΛΟΙ ΤΟΛΟΙ ΤΑΝΟΙ ΓΙΑΝΤΙΝΟΙ ΤΟΛΟΙ ΤΟΛΟΙ ΤΑΝΟΙ ΓΙΑΝΤΙΝΟΙ ΤΟΛΟΙ ΤΑΝΟΙ ΤΑΝΟΙ ΓΙΑΝΤΙΝΟΙ ΤΑΝΟΙ ΓΙΑΝΤΙΝΟΙ ΤΑΝΟΙ ΓΙΑΝΤΙΝΟΙ ΓΙΑΝΤΙ ΓΙΑΝΤΙ ΓΙΑΝΤΙΝΟΙ ΓΙΑΝΤΙΝΟΙ ΓΙΑΝΤΙΝΟΙ ΓΙΑΝΤΙΝΟΙ ΓΙΑΝΤΙΝΟ	ΑΤΑΤΑΛΑΤΑΘΟ CAOSTATTA ΑΤΑΤΑΛΑΤΑΘΟ CAOSTATTA ΑΠΑΓΑΤΑΘΟ CAOSTATTA	антелляного гозоватиант саласоссото мателляного тозоватиант саласоссото мателляного тозоватиант саласоссото мателляного тозоватиант саласоссото мателляного тозоватиант саласоссото мателляного тозоватиант саласоссото мателляного тозоватиант саласоссото алателляного тозоватиант саласоссото мателляного тозоватиант саласоссото алателляного тозоватиант саласоссото мателляного тозоватиант саласоссото мателляного тозоватиант саласоссото мателляного тозоватиант саласоссото мателляного тозоватиана саласоссото мателляного тозоватиана саласоссото даласованого тозоватиана тозато даланого тозоватиана тозато салато салато созато салато созато салато созато салато со созато со со со со со со со со со со со со со с	ТОВТАСТТА АТТАТАЛАДА АОТАОЛОСО ТОВТАСТТА АТТАТАЛАДА АОТАОЛОС ТОВТАСТТА АТТАТАЛАДА АОТАОЛОС ТОВТАСТТА АТТАТАЛАДА АОТАОЛОС ТОВТАСТТА АТТАТАЛАДА АОТАОЛОС СТАСТАЛАОТ ТОВССАСТА САСОНДАМ СТАСТИСЛИ ТОВССАСТА САСОНДАМ	ЦА ОСТИМАЮСТ ТОЛАВЛИСС АА ОСТИМАСТА ТОЛАВЛИСС АА ОСТИМАСТА ТОЛАВЛИСС СТОЛАВСТИ ТОЛАВЛИСС СТОЛАВСТИ ТОЛАВЛИСС СТОЛАВСТИ ТОЛАВЛИСС АА ОСТИМАСТА ТОЛАВЛИСС СТОЛАВСТСТ ХИЛИВСКА ТОЛАВЛОСТС АЛСКИСКАС ТОЛАВЛОСТС АЛСКИСКАС
INDESENT.3. INC107000. INC-107005. INC-107005. INC-107005. INC-108000 INC-107005. INC-10705. INC-10705. INC-10705. INC-10705. INC-10705.	ΤΤΙ ΑΤΤΡΑΝ GOTATANA TTINGCOT ΤΤΙ ΑΤΓΡΑΝ GOTATANA TTINGCOT ΠΑΛΤΟΛΟΤΙΝΑ GOTATANA TTINGCOT ΤΤΙ ΑΤΓΡΑΝ GOTATANA TTINGCOT ΤΤΙ ΑΤΓΡΑΝ GOTATANA TTINGCOT ΠΑΛΤΟΛΟΤΙΝΑ GOTATANA TTINGCOT ΠΑΛΤΟΛΟΤΙΝΟ GOTATANA TTINGCOT ΠΑΛΤΟΛΟΤΙΝΟ GOTATANA TINGCOT ΠΑΛΤΟΛΟΤΟΛΟΤΟ ΤΟ ΠΟΛΟΤΟ ΤΟ ΤΟ ΠΟΛΟΤΟ ΤΟ ΠΟΛΟΤΟΛΟΤΟ ΤΟ	АТАКАЛАТАЮ САЮЗАТТТА АТАКАЛАТАЮ ОЗГАЛУТАЮ АЛАСТАКСЮ ОЗГАЛУТАЮ	АНТСИЛИЧТ ГОЗОВАТИАНТ САЛСОССОТТ АЛТСИЛИЧТ ОТОВАТИАНТ САЛСОССОТТ АЛТСИЛИЧТ ОТОВАТИАНТ САЛСОССОТТ АЛТСИЛИЧТ ОТОВАТИАНТ САЛСОССОТТ АЛТСИЛИЧТ ОТОВАТИАНТ САЛСОССОТТ АЛТСИЛИЧТ ОТОВАТИАНТ САЛСОССОТТ АЛТСИЛИЧТ ОТОВАТИАНТ САЛСОССОТТ САЛТТС САЛТТС САЛСОССТВА АЛТСИЛИЧТ ТОВАТИАНТ САЛСОССОТТ АЛТСИЛИЧТ ОТОВАТИАНТ САЛСОССОТТ АЛТСИЛИЧТ ОТОВАТИАНТ САЛСОССОТТ САЛТТС САЛТ САЛТТС САЛТ САЛТТС САЛТ АЛАСИМИСТ ТОВАТИАНТ САЛСОССТВ АЛАСИМИСТ ОТОВАТИАНТ САЛСОССОТТ АЛАСИМИСТ СОВАТИАНТ САЛСОССТВ АЛАСИМИСТ СОВАТИАНТ САЛСОССТВ САЛТТС САЛТ САЛТТС САЛТ АЛАСИМИСТ ОТОВАТИАНТ АЛАГИСТИАН АЛАСИМИСТ СОВАТИАНТ САЛСОСТВ АЛАСИМИСТ СОВАТИАНТ АЛАГИТИАН АЛАКИТАСТ СОВАТИАНТ АЛАГИТИАН АЛАКИТАСТ СОВАТИАНТ АЛАГИТИАН АЛАКИТАСТ СОВАТИАНТ АЛАГИТИАН АЛАКИТАСТ СОВАТИАНТ АЛАГИТИАН АЛАКИТАСТ СОВАТИАНТ АЛАГИТИАН АЛАКИТАСТ СОВАТИАНТ АЛАГИТИАНТ АЛАКИТАСТ СОВАТИАНТ АЛАГИТИАН АЛАКИТАСТ СОВАТИАНА АГСАЛТАНТ АЛАКИТАСТ СОВАТИАНА АГСАЛТАНА АЛАКИТАСТ СОВАТИАНА АГСАЛТАНТАНТ АЛАКИТАСТ СОВАТИАНА АГСАЛТАНА АЛАКИТАСТ СОВАТИАНА АГСАЛТАНА АЛАКИТАСТ СОВАТИАНА АГСАЛТАНА АЛАКИТАСТ СОВАТИАНА АГСАЛТАНА АЛАКИТАСТ СОВАТИАНА АГСАЛТАНТАНА АЛАКИТАСТ СОВАТИАНА АГСАЛТАНА АЛАКИТАСТ СОВАТИАНА АГСАЛТАНА АЛАКИТАСТ СОВАТИАНА АГСАЛТАНА АЛАКИТАСТ СОВАТИАНА С	ТОВТАСТТА АТТАТАЛАДА АОТАОЛОСО ТОВТАСТТА АТТАТАЛАДА АОТАОЛОС ТОВТАСТТА АТТАТАЛАДА АОТАОЛОС ТОВТАСТТА АТТАТАЛАДА АОТАОЛОС ТОВТАСТТА АТТАТАЛАДА АОТАОЛОС СТАСТАЛАОТ ТОВССАСТА САСОНДАМ СТАСТИСЛИ ТОВССАСТА САСОНДАМ	ЦА ОСТИМАЮСТ ТОЛАВЛИСС АА ОСТИМАСТА ТОЛАВЛИСС АА ОСТИМАСТА ТОЛАВЛИСС СТОЛАВСТИ ТОЛАВЛИСС СТОЛАВСТИ ТОЛАВЛИСС СТОЛАВСТИ ТОЛАВЛИСС АА ОСТИМАСТА ТОЛАВЛИСС СТОЛАВСТСТ ХИЛИВСКА ТОЛАВЛОСТС АЛСКИСКАС ТОЛАВЛОСТС АЛСКИСКАС
RUSSES97.3.3 TC-127090. TC-127081. TC-127081. TC-12081. TC-140846 TC-140846 TC-140846 TC-140846 TC-140846 TC-140846 TC-140846 TC-140846 TC-140847 TC-14	ТТСАСТЕРАЯ СВОТАТАЛАЯ ТТОВОССТ ТТСАСТЕРАЯ СВОТАТАЛАЯ ТТОВОССТ ТОСАСТЕРАЯ СВОТАТАЛАЯ ТТОВОССТ ТТСАСТЕРАЯ СВОТАТАЛАЯ ТТОВОССТ ТТСАСТЕРАЯ СВОТАТАЛАЯ ТТОВОССТ ТОСАСТАРАЯ АЛАТЕСНИТС СВОССЛАЛАСС СТОСЛАЛССО АЛАТЕСНИТС СВОССЛАЛАСС СТОСЛАЛССО ТОСАСТОСА ТОСАСТОРА ПОСОДАТТО ТСА ТСАСТАЛАС СВОТАЛАСТ СОСЛАЛССО ТОСАСТОРА ПОСОДАТО ТСА ТАСАС АРОСЛАВАТОВ ТОВОССТ ПОСОДАТОВ ТСА ТАСАС АРОСЛАВАТОВ ТОВОССТВИИСО ПОСОДАТОВ ТСА ТАСАС АРОСЛАВАТОВ ТОВОССТВИИСО ПОСОДАТОВ ТСА ТАСАС АРОСЛАВАТОВ ТОВОССТВИИСО ВОТОВЛАСТОВАТОВ ТОВОССТВИИСО ВОТОВЛАСТОВАТОВ ТОВОССТВИИСО ВОТОВЛАВАТОВ ТОВОССТВИИСО ВОТОВЛАВАТОВ ТОВОССТВИИСО ВОТОВЛАВАТОВ ТОВОССТВИИСО ВОТОВЛАВАТОВ ТОВОСТВИИТОВ ТОВОСТВИИТО ТСА ТСАВА СОТОВЛАВАТОВ ТОВОСТВИИТОВ ТОВОСТВИИ В ТОВОСТВИИТОВ ТОВОСТВИ	АТАКАЛАТАК САЮЗАТТТА АТАКАЛАТАК СООЗАТТТА АТАКАЛАТАК СООЗАТТТА АТАКАЛАТАК СООЗАТТТА АТАКАЛАТАК СООЗАТТТА АТАКАЛАТАК СООЗАТТТА АТАКАЛАТАК СООЗАТТТА АТАКАЛАТАК СООЗАТТТА АТАКАЛАТАК СООЗАТТТА АТАКАЛАТАК СООЗАТТТА АТАКАЛАТАК СООЗАТТТА АЛАСТАКСО СОЗАТТТА АЛАСТАКСО СОЗАТТТА АЛАСТАКСО СОЗАТТТА АЛАСТАКСО СОЗАТТТА АЛАСТАКСО СОЗАТТТА АЛАСТАКСО СОЗАТТТА АЛАСТАКСО СОЗАТТТА АЛАСТАКСО СОЗАТТТА АЛАСТАКСО СОЗАТТТА	АНТСИЛИЧТ ГОЗОВАТИАНТ САЛСОССОТТ АЛТСИЛИЧТ ОТОВАТИАНТ САЛСОССОТТ АЛТСИЛИЧТ ОТОВАТИАНТ САЛСОССОТТ АЛТСИЛИЧТ ОТОВАТИАНТ САЛСОССОТТ АЛТСИЛИЧТ ОТОВАТИАНТ САЛСОССОТТ АЛТСИЛИЧТ ОТОВАТИАНТ САЛСОССОТТ АЛТСИЛИЧТ ОТОВАТИАНТ САЛСОССОТТ САЛТТС САЛТТС САЛСОССТВА АЛТСИЛИЧТ ТОВАТИАНТ САЛСОССОТТ АЛТСИЛИЧТ ОТОВАТИАНТ САЛСОССОТТ АЛТСИЛИЧТ ОТОВАТИАНТ САЛСОССОТТ САЛТТС САЛТ САЛТТС САЛТ САЛТТС САЛТ АЛАСИМИСТ ТОВАТИАНТ САЛСОССТВ АЛАСИМИСТ ОТОВАТИАНТ САЛСОССОТТ АЛАСИМИСТ СОВАТИАНТ САЛСОССТВ АЛАСИМИСТ СОВАТИАНТ САЛСОССТВ САЛТТС САЛТ САЛТТС САЛТ АЛАСИМИСТ ОТОВАТИАНТ АЛАГИСТИАН АЛАСИМИСТ СОВАТИАНТ САЛСОСТВ АЛАСИМИСТ СОВАТИАНТ АЛАГИТИАН АЛАКИТАСТ СОВАТИАНТ АЛАГИТИАН АЛАКИТАСТ СОВАТИАНТ АЛАГИТИАН АЛАКИТАСТ СОВАТИАНТ АЛАГИТИАН АЛАКИТАСТ СОВАТИАНТ АЛАГИТИАН АЛАКИТАСТ СОВАТИАНТ АЛАГИТИАН АЛАКИТАСТ СОВАТИАНТ АЛАГИТИАНТ АЛАКИТАСТ СОВАТИАНТ АЛАГИТИАН АЛАКИТАСТ СОВАТИАНА АГСАЛТАНТ АЛАКИТАСТ СОВАТИАНА АГСАЛТАНА АЛАКИТАСТ СОВАТИАНА АГСАЛТАНТАНТ АЛАКИТАСТ СОВАТИАНА АГСАЛТАНА АЛАКИТАСТ СОВАТИАНА АГСАЛТАНА АЛАКИТАСТ СОВАТИАНА АГСАЛТАНА АЛАКИТАСТ СОВАТИАНА АГСАЛТАНА АЛАКИТАСТ СОВАТИАНА АГСАЛТАНТАНА АЛАКИТАСТ СОВАТИАНА АГСАЛТАНА АЛАКИТАСТ СОВАТИАНА АГСАЛТАНА АЛАКИТАСТ СОВАТИАНА АГСАЛТАНА АЛАКИТАСТ СОВАТИАНА С	ТОВТАСТТА АТТАТАЛАДА АОТАОЛОСО ТОВТАСТТА АТТАТАЛАДА АОТАОЛОС ТОВТАСТТА АТТАТАЛАДА АОТАОЛОС ТОВТАСТТА АТТАТАЛАДА АОТАОЛОС ТОВТАСТТА АТТАТАЛАДА АОТАОЛОС СТАСТАЛАОТ ТОВССАСТА САСОНДАМ СТАСТИСЛИ ТОВССАСТА САСОНДАМ	ЦА ОСТИМАЮСТ ТОЛАВЛИСС АА ОСТИМАСТА ТОЛАВЛИСС АА ОСТИМАСТА ТОЛАВЛИСС СТОЛАВСТИ ТОЛАВЛИСС СТОЛАВСТИ ТОЛАВЛИСС СТОЛАВСТИ ТОЛАВЛИСС АА ОСТИМАСТА ТОЛАВЛИСС СТОЛАВСТСТ ХИЛИВСКА ТОЛАВЛОСТС АЛСКИСКАС ТОЛАВЛОСТС АЛСКИСКАС
RUSSES97.3.3 TC-127090. TC-127081. TC-127081. TC-12081. TC-140846 TC-140846 TC-140846 TC-140846 TC-140846 TC-140846 TC-140846 TC-140846 TC-140847 TC-14	ТТСАСТЕРАЯ СВОТАТАЛАЯ ТТОВОССТ ТТСАСТЕРАЯ СВОТАТАЛАЯ ТТОВОССТ ТОСАСТЕРАЯ СВОТАТАЛАЯ ТТОВОССТ ТТСАСТЕРАЯ СВОТАТАЛАЯ ТТОВОССТ ТТСАСТЕРАЯ СВОТАТАЛАЯ ТТОВОССТ ТОСАСТАРАЯ АЛАТЕСНИТС СВОССЛАРАСС СТОСЛАРСС АЛАТЕСНИТС СВОССЛАРАСС СТОСЛАРССО ТОСАСТАРИСТ СВОССЛАРАСС СТОСЛАРССО ТОСАСТАРИСТ СВОССЛАРАСС СТОСЛАРССО ТОСАСТАРИЯ СВОТАТАЛАЯ ТОВОССТИРАНОС СТОСЛАРССО ТОСАСТАРИЯ СВОССЛАРАСС СТОСЛАРССО ТОСАСТАРИЯ СВОТАЛАРИИ ТОСОСЛАРИИ СВОТСЛАРССО ТОСАСТАРИЯ СВОССЛАРАСС СТОСЛАРССО ТОСАСТАРИЯ СВОССЛАРАСС СТОСЛАРССО ТОСАСТАРИЯ СВОТАЛАРИИ ТОСОСЛАРИИ СВОТСЛАРИССА ПОЛОТОРИИ СВОТАЛАРИИ СВОТСЛАРИИ СВОТСЛАРИССА ТОСАСТАРИИ СВОССЛАРИИ СТОСЛАРИССА ПОЛОТОРИИ СВОТСЛАРИИ СВОТСЛАРИИ СВОТСЛАРИССА ПОЛОТОРИИ СВОТСЛАРИИ СВОТСЛАРИИ СВОТСЛАРИССА ПОЛОТОРИ СВОТСЛАРИИ СВОТСЛАРИИ СВОТСЛАРИИ ПОЛОТОРИИ СВОТСЛАРИИ СВОТСЛАРИИ СВОТСЛАРИИСА ПОЛОТОРИИ СВОТСЛАРИИ СВОТСЛАРИИ СВОТСЛАРИИ СВОТСЛАРИИ ПОЛОТОРИИ СВОТСЛАРИИ СВОТСЛАРИИ СВОТСЛАРИИ СВОТСЛАРИИ СВОТСЛАРИИ ПОЛОТОРИИ СВОТСЛАРИИ СВОТСЛАРИИ СВОТСЛАРИИ СВОТСЛАРИИ В ОТЛИЧНИИ	АТАКАЛАТАК САЮЗАТТТА АТАКАЛАТАК СООЗАТТТА АТАКАЛАТАК СООЗАТТТА АТАКАЛАТАК СООЗАТТТА АТАКАЛАТАК СООЗАТТТА АТАКАЛАТАК СООЗАТТТА АТАКАЛАТАК СООЗАТТТА АТАКАЛАТАК СООЗАТТТА АТАКАЛАТАК СООЗАТТТА АТАКАЛАТАК СООЗАТТТА АТАКАЛАТАК СООЗАТТТА АЛАСТАКСО СОЗАТТТА АЛАСТАКСО СОЗАТТТА АЛАСТАКСО СОЗАТТТА АЛАСТАКСО СОЗАТТТА АЛАСТАКСО СОЗАТТТА АЛАСТАКСО СОЗАТТТА АЛАСТАКСО СОЗАТТТА АЛАСТАКСО СОЗАТТТА АЛАСТАКСО СОЗАТТТА	АНТСИЛИЧТ ГОЗОВАТИАНТ САЛСОССОТТ АЛТСИЛИЧТ ОТОВАТИАНТ САЛСОССОТТ АЛТСИЛИЧТ ОТОВАТИАНТ САЛСОССОТТ АЛТСИЛИЧТ ОТОВАТИАНТ САЛСОССОТТ АЛТСИЛИЧТ ОТОВАТИАНТ САЛСОССОТТ АЛТСИЛИЧТ ОТОВАТИАНТ САЛСОССОТТ АЛТСИЛИЧТ ОТОВАТИАНТ САЛСОССОТТ САЛТТС САЛТТС САЛСОССТВА АЛТСИЛИЧТ ТОВАТИАНТ САЛСОССОТТ АЛТСИЛИЧТ ОТОВАТИАНТ САЛСОССОТТ АЛТСИЛИЧТ ОТОВАТИАНТ САЛСОССОТТ САЛТТС САЛТ САЛТТС САЛТ САЛТТС САЛТ АЛАСИМИСТ ТОВАТИАНТ САЛСОССТВ АЛАСИМИСТ ОТОВАТИАНТ САЛСОССОТТ АЛАСИМИСТ СОВАТИАНТ САЛСОССТВ АЛАСИМИСТ СОВАТИАНТ САЛСОССТВ САЛТТС САЛТ САЛТТС САЛТ АЛАСИМИСТ ОТОВАТИАНТ АЛАГИСТИАН АЛАСИМИСТ СОВАТИАНТ САЛСОСТВ АЛАСИМИСТ СОВАТИАНТ АЛАГИТИАН АЛАКИТАСТ СОВАТИАНТ АЛАГИТИАН АЛАКИТАСТ СОВАТИАНТ АЛАГИТИАН АЛАКИТАСТ СОВАТИАНТ АЛАГИТИАН АЛАКИТАСТ СОВАТИАНТ АЛАГИТИАН АЛАКИТАСТ СОВАТИАНТ АЛАГИТИАН АЛАКИТАСТ СОВАТИАНТ АЛАГИТИАНТ АЛАКИТАСТ СОВАТИАНТ АЛАГИТИАН АЛАКИТАСТ СОВАТИАНА АГСАЛТАНТ АЛАКИТАСТ СОВАТИАНА АГСАЛТАНА АЛАКИТАСТ СОВАТИАНА АГСАЛТАНТАНТ АЛАКИТАСТ СОВАТИАНА АГСАЛТАНА АЛАКИТАСТ СОВАТИАНА АГСАЛТАНА АЛАКИТАСТ СОВАТИАНА АГСАЛТАНА АЛАКИТАСТ СОВАТИАНА АГСАЛТАНА АЛАКИТАСТ СОВАТИАНА АГСАЛТАНТАНА АЛАКИТАСТ СОВАТИАНА АГСАЛТАНА АЛАКИТАСТ СОВАТИАНА АГСАЛТАНА АЛАКИТАСТ СОВАТИАНА АГСАЛТАНА АЛАКИТАСТ СОВАТИАНА С	ТОВТАСТТА АТТАТАЛАДА АОТАОЛОСО ТОВТАСТТА АТТАТАЛАДА АОТАОЛОС ТОВТАСТТА АТТАТАЛАДА АОТАОЛОС ТОВТАСТТА АТТАТАЛАДА АОТАОЛОС ТОВТАСТТА АТТАТАЛАДА АОТАОЛОС СТАСТАЛАОТ ТОВССАСТА САСОНДАМ СТАСТИСЛИ ТОВССАСТА САСОНДАМ	ЦА ОСТИМАЮСТ ТОЛАВЛИСС АА ОСТИМАСТА ТОЛАВЛИСС АА ОСТИМАСТА ТОЛАВЛИСС СТОЛАВСТИ ТОЛАВЛИСС СТОЛАВСТИ ТОЛАВЛИСС СТОЛАВСТИ ТОЛАВЛИСС АА ОСТИМАСТА ТОЛАВЛИСС СТОЛАВСТСТ ХИЛИВСКА ТОЛАВЛОСТС АЛСКИСКАС ТОЛАВЛОСТС АЛСКИСКАС
RUSSES97.3. TC-107708. TC-107708. TC-107708. TC-107245. TC-140409. TC-324313. TC-324313. TC-324313. TC-32530. T	TECHNETERAS GAUDERTANAS TETESOCIEST TECHNETERAS GAUDERTANAS TECH	аналасаная слоятатата аналасаная слоятатата анасаная слоятатата аналасаная слоятатата анасаная с слоятатата анасаная с слоятата а соссаваета с слоятая а соссаваета с слоятая а соссаваета с слоятая	АЛТСАВЛЯТО ТОЗОВАТИАЛТ САЛСОССТР АЛТСАВЛЯТО ТОЗОВАТИАЛТ САЛСОССТР САМТО САМТО САМТО САМТО САМТО САЛТО САЛТА ВЛАОНТАСТ СОДАТСАВА ПЕЛАТОАЛ АЛАСКАНОТО ГОЗОВАТИАЛТ САЛСОССТР АЛТСАВЛЯТО ТОЗОВАТИАЛТ САЛСОССТР ВЛАОНТАСТ СОДАТСАВА ПЕЛАТОАЛ АЛАСКИТСТВОИТСЯВА СТАЛТОАЛ АЛАСКИСТСТ СОДАТСАВА ПЕЛАТОАЛ АЛАКИТСКИ СОДАТСАВА ПЕЛАТОАЛ ССИСТ ПОДАТСАВА ПЕЛАТИАЛ СОДАТСАВАТИСТ ПОДАТСАВА ПЕЛАТИАЛ ССИСТ ПОДАТСАВА ПЕЛАТИТАВАТИАЛ ССИСТ ПОДАТСАВА ПЕЛАТИАЛ ССИСТ ПОДАТСАВА ПЕЛАТИАТАВАТИАЛ ССИСТ ПОДАТСАВА ПЕЛАТИАЛ ССИСТ ПОДАТСАВА ПЕЛАТИАЛ ССИСТ ПОДАТСАВА ПЕЛАТИАЛ ССИСТ ПОДАТСАВА ПЕЛАТИАЛ ССИСТ ПОДАТСАВА ПЕЛАТИАЛ ССИСТ ПОДАТСАВА ПЕЛАТИАТАВАТИАЛ ССИСТ ПОДАТСАВА ПЕЛАТИАЛ СОСТ ССИСТ ПОДАТСАВА ПЕЛАТИАЛ СОСТ ССИСТ ПОДАТСАВА ПЕЛАТИАЛ ССИСТ ПОДАТСАВА ПЕЛАТИАЛ СОСТ ССИСТ ПОДАТСАВА ПЕЛАТОАЛ СОСТ ССИСТ ПОДАТСАВА ПЕЛАТОАЛ СОСТ ССИСТ ПОДАТСАВА ПЕЛАТОАЛ СОСТ ССИСТ ССИСТ ПОДАТСАВА ПЕЛАТОАЛ СОСТ СОСТ ССИСТ ССИСТ ССИСТ ПОДАТСАВА ПЕЛАТОАЛ СОСТ	ТОВТАСТТА АТТАТАЛАДА АОТАОЛОСО ТОВТАСТТА АТТАТАЛАДА АОТАОЛОС ТОВТАСТТА АТТАТАЛАДА АОТАОЛОС ТОВТАСТТА АТТАТАЛАДА АОТАОЛОС ТОВТАСТТА АТТАТАЛАДА АОТАОЛОС СТАСТАЛАОТ ТОВССАСТА САСОНДАМ СТАСТИСЛИ ТОВССАСТА САСОНДАМ	ЦА ОСТИМАЮСТ ТОЛАВЛИСС АА ОСТИМАСТА ТОЛАВЛИСС АА ОСТИМАСТА ТОЛАВЛИСС СТОЛАВСТИ ТОЛАВЛИСС СТОЛАВСТИ ТОЛАВЛИСС СТОЛАВСТИ ТОЛАВЛИСС АА ОСТИМАСТА ТОЛАВЛИСС СТОЛАВСТСТ ХИЛИВСКА ТОЛАВЛОСТС АЛСКИСКАС ТОЛАВЛОСТС АЛСКИСКАС
RUSSES973.3 TC-107706 TC-107706 TC-107706 TC-107265 TC-107265 TC-107265 TC-107265 TC-107265 TC-107265 TC-107265 TC-107276 TC-107265	ТСПАСТЕНАЯ СВОТАТАЛАЯ ТТИЗОССКИ ТССАСТЕНАЯ СВОТАТАЛАЯ ТТИЗОССКИ ТССАСТЕНАЯ СВОТАТАЛАЯ ТОВОТСКИ АМИТИСИТСЯ СВОТАТАЛАЯ ТТИЗОССКИ ТССАСТЕНАЯ ТССАСТЕНАЯ СВОТАТАЛАЯ ТТИЗОССКИ ТССАСТЕНАЯ ТССАСТЕНАЯ ПОЛОТИТИКИ СВОСТИНАСИ ТССАСТЕНАЯ ТССАСТЕНАЯ ТССАСТЕНАЯ ТССАСТЕНАЯ СВОТАТАЛАЯ ТТИЗОССКИ ТССАСТЕНАЯ ТССАСТЕНАЯ ПОЛОТИТИ СВОССИМАНО ТССАСТЕНАЯ ПОЛОТИТИ СВОССИМАНО ТССАСТЕНАЯ ПОЛОТИТИ ТССАСТЕНАНСИ ПОЛОТИИТИ ТССАСТЕНАНСИ ПОЛОТИТИ ТССАСТЕНАНИИ ПОЛОТИТИ ТССАСТЕНАНИИ ПОЛОТИТИ ТССАСТЕНАНИИ ПОЛОТИТИ ТССАСТЕНАНИИ ПОЛОТИТИ ТССАСТЕНАНИИ ПОЛОТИТИ ТОВОТСКИ ПОЛОТИТИ ТОВОТСКИ ПОЛОТИТИ ТССАСТЕНАНИИ ПОЛОТИТИ ТОВОТСКИ ПОЛОТИТИ ТОВОТСКИ ПОЛОТИТИИ ПОЛОТИТИ ТОВОТСКИ ПОЛОТИТИ ТОВОТСКИ ПОЛОТИТИ ТОВОТСКИ	аналасаная слоятатата аналасаная слоятатата анасаная слоятатата аналасаная слоятатата анасаная с слоятата а составата с слоятата а составата с слоятата	АЛТСАВЛЯТО ТОЗОВАТИАЛТ САЛСОССТР АЛТСАВЛЯТО ТОЗОВАТИАЛТ САЛСОССТР САМТО САМТО САМТО САМТО САМТО САЛТО САЛТА ВЛАОНТАСТ СОДАТСАВА ПЕЛАТОАЛ АЛАСКАНОТО ГОЗОВАТИАЛТ САЛСОССТР АЛТСАВЛЯТО ТОЗОВАТИАЛТ САЛСОССТР ВЛАОНТАСТ СОДАТСАВА ПЕЛАТОАЛ АЛАСКИТСТВОИТСЯВА СТАЛТОАЛ АЛАСКИСТСТ СОДАТСАВА ПЕЛАТОАЛ АЛАКИТСКИ СОДАТСАВА ПЕЛАТОАЛ ССИСТ ПОДАТСАВА ПЕЛАТИАЛ СОДАТСАВАТИСТ ПОДАТСАВА ПЕЛАТИАЛ ССИСТ ПОДАТСАВА ПЕЛАТИТАВАТИАЛ ССИСТ ПОДАТСАВА ПЕЛАТИАЛ ССИСТ ПОДАТСАВА ПЕЛАТИАТАВАТИАЛ ССИСТ ПОДАТСАВА ПЕЛАТИАЛ ССИСТ ПОДАТСАВА ПЕЛАТИАЛ ССИСТ ПОДАТСАВА ПЕЛАТИАЛ ССИСТ ПОДАТСАВА ПЕЛАТИАЛ ССИСТ ПОДАТСАВА ПЕЛАТИАЛ ССИСТ ПОДАТСАВА ПЕЛАТИАТАВАТИАЛ ССИСТ ПОДАТСАВА ПЕЛАТИАЛ СОСТ ССИСТ ПОДАТСАВА ПЕЛАТИАЛ СОСТ ССИСТ ПОДАТСАВА ПЕЛАТИАЛ ССИСТ ПОДАТСАВА ПЕЛАТИАЛ СОСТ ССИСТ ПОДАТСАВА ПЕЛАТОАЛ СОСТ ССИСТ ПОДАТСАВА ПЕЛАТОАЛ СОСТ ССИСТ ПОДАТСАВА ПЕЛАТОАЛ СОСТ ССИСТ ССИСТ ПОДАТСАВА ПЕЛАТОАЛ СОСТ СОСТ ССИСТ ССИСТ ССИСТ ПОДАТСАВА ПЕЛАТОАЛ СОСТ	ТОВТАСТТА АТТАТАЛАДА АОТАОЛОСО ТОВТАСТТА АТТАТАЛАДА АОТАОЛОС ТОВТАСТТА АТТАТАЛАДА АОТАОЛОС ТОВТАСТТА АТТАТАЛАДА АОТАОЛОС ТОВТАСТТА АТТАТАЛАДА АОТАОЛОС СТАСТАЛАОТ ТОВССАСТА САСОНДАМ СТАСТИСЛИ ТОВССАСТА САСОНДАМ	ЦА ОСТИМАЮСТ ТОЛАВЛИСС АА ОСТИМАСТА ТОЛАВЛИСС АА ОСТИМАСТА ТОЛАВЛИСС СТОЛАВСТИ ТОЛАВЛИСС СТОЛАВСТИ ТОЛАВЛИСС СТОЛАВСТИ ТОЛАВЛИСС АА ОСТИМАСТА ТОЛАВЛИСС СТОЛАВСТСТ ХИЛИВСКА ТОЛАВЛОСТС АЛСКИСКАС ТОЛАВЛОСТС АЛСКИСКАС
RUSSES973.3 TC-107706 TC-107706 TC-107706 TC-107265 TC-107265 TC-107265 TC-107265 TC-107265 TC-107265 TC-107265 TC-107276 TC-107265	TECHNETERAS GAUDERTANAS TETESOCIEST TECHNETERAS GAUDERTANAS TECH	аналасаная слоятатата аналасаная слоятатата анасаная слоятатата аналасаная слоятатата анасаная с слоятата а составата с слоятата а составата с слоятата	АЛТСАВЛЯТО ТОЗОВАТИАЛТ САЛСОССТР АЛТСАВЛЯТО ТОЗОВАТИАЛТ САЛСОССТР САМТО САМТО САМТО САМТО САМТО САЛТО САЛТА ВЛАОНТАСТ СОДАТСАВА ПЕЛАТОАЛ АЛАСКАНОТО ГОЗОВАТИАЛТ САЛСОССТР АЛТСАВЛЯТО ТОЗОВАТИАЛТ САЛСОССТР ВЛАОНТАСТ СОДАТСАВА ПЕЛАТОАЛ АЛАСКИТСТВОИТСЯВА СТАЛТОАЛ АЛАСКИСТСТ СОДАТСАВА ПЕЛАТОАЛ АЛАКИТСКИ СОДАТСАВА ПЕЛАТОАЛ ССИСТ ПОДАТСАВА ПЕЛАТИАЛ СОДАТСАВАТИСТ ПОДАТСАВА ПЕЛАТИАЛ ССИСТ ПОДАТСАВА ПЕЛАТИТАВАТИАЛ ССИСТ ПОДАТСАВА ПЕЛАТИАЛ ССИСТ ПОДАТСАВА ПЕЛАТИАТАВАТИАЛ ССИСТ ПОДАТСАВА ПЕЛАТИАЛ ССИСТ ПОДАТСАВА ПЕЛАТИАЛ ССИСТ ПОДАТСАВА ПЕЛАТИАЛ ССИСТ ПОДАТСАВА ПЕЛАТИАЛ ССИСТ ПОДАТСАВА ПЕЛАТИАЛ ССИСТ ПОДАТСАВА ПЕЛАТИАТАВАТИАЛ ССИСТ ПОДАТСАВА ПЕЛАТИАЛ СОСТ ССИСТ ПОДАТСАВА ПЕЛАТИАЛ СОСТ ССИСТ ПОДАТСАВА ПЕЛАТИАЛ ССИСТ ПОДАТСАВА ПЕЛАТИАЛ СОСТ ССИСТ ПОДАТСАВА ПЕЛАТОАЛ СОСТ ССИСТ ПОДАТСАВА ПЕЛАТОАЛ СОСТ ССИСТ ПОДАТСАВА ПЕЛАТОАЛ СОСТ ССИСТ ССИСТ ПОДАТСАВА ПЕЛАТОАЛ СОСТ СОСТ ССИСТ ССИСТ ССИСТ ПОДАТСАВА ПЕЛАТОАЛ СОСТ	ТОВТАСТТА АТТАТАЛАДА АОТАОЛОСО ТОВТАСТТА АТТАТАЛАДА АОТАОЛОС ТОВТАСТТА АТТАТАЛАДА АОТАОЛОС ТОВТАСТТА АТТАТАЛАДА АОТАОЛОС ТОВТАСТТА АТТАТАЛАДА АОТАОЛОС СТАСТАЛАОТ ТОВССАСТА САСОНДАМ СТАСТИСЛИ ТОВССАСТА САСОНДАМ	ЦА ОСТИМАЮСТ ТОЛАВЛИСС АА ОСТИМАСТА ТОЛАВЛИСС АА ОСТИМАСТА ТОЛАВЛИСС СТОЛАВСТИ ТОЛАВЛИСС СТОЛАВСТИ ТОЛАВЛИСС СТОЛАВСТИ ТОЛАВЛИСС АА ОСТИМАСТА ТОЛАВЛИСС СТОЛАВСТСТ ХИЛИВСКА ТОЛАВЛОСТС АЛСКИСКАСТ ТОЛАВЛОСТС АЛСКИСКАСТСКАСТ ТОЛАВЛОСТСК АЛСКИСКАСТ ТОЛАВЛОСТСК АЛСКИСКАСТСК ТОЛАВЛОСТСК АЛСКИСКАСТСК АЛСКИСКАСТСКАСТ ТОЛАВЛОСТСК АЛСКИСКАСТСКАСТСК ТОЛАВЛОСТСК АЛСКИСКАСТСК ТОЛАВЛОСТСК АЛСКИСКАСТСК АЛСКИСКАСТСКАСТСКАСТСКАСТСКАСТСКАСТСКАСТСК

Fig 1: Multiple sequence alignment of 5'UTR of seed storage protein gene from ten accessions of Fagopyrum esculentum (Moench)

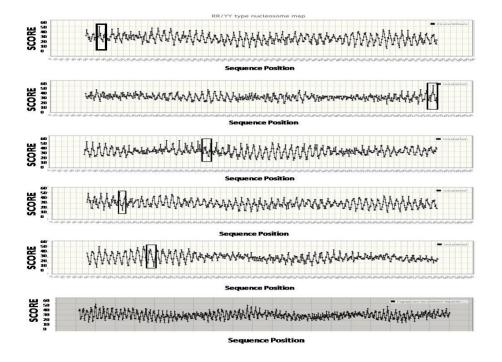


Fig. 2: Nucleosome positioning map highlighting the scoring peak at the probable nucleosome binding site in nucleotide sequences of 5'UTR of legumin genes of (A) *C.arietinum* [acc. no. Y13166]; (B) *B.napus* [acc. no. X67833.1], (C) *B.campestris* [acc. no. Y13108], (D) *V. faba* [acc. no. X02983.1], and (E) *P. sativum* [acc. no. X02983.1]. A representative image of non existence of nucleosome binding site in *Fagopyrum esculentum*, *Zea mays* [acc. no. JQ241267], *Avena sativa* [acc. no. EU595873], *Triticum aestivum* [acc. no. (EU189096.1] *and Oryza sativa* [acc. no. (X65064.1] is given in (F). The nuclosome binding site for the respective accessions is boxed.

# Table1 :Tabular representation of the significant regulatory elements present in SSP promoter across different species.

SITE	MO TIF	Oryza sativa	Zea mays	Hordeum vulgare	<sup>1</sup> Triticum aestivum	Piscum sati vum	Vicia Faba	Cicer arrient um	Brassica napus	Brassica campestris	Brassica juncaea	Fagopyrum esculentum	SIGNIFICANCE
PBF	TGTAAAG	-34,- 156,- 161,- 224,- 320,- 345,- 454,- 466,- 476	-66,-136,- 158,- 173,- 315,- 540,-571	-45,- 53,- 65,- 164,- 273,- 374	-50,-58,- 69,-145,- 169,- 271,- 332,-336	-124,-236,- 260,-294,- 308,-430,- 480	157,- 259,- 285,- 438,- 452,- 576,- 911,- 927,- 993,- 1135,- 1143,- 1159	-155,-289,- 369,-429,- 786,-903,- 1052,- 1203,- 1224,- 1539,- 2050,- 2117,-2192	-1064,-225	161,- 259,- 327,- 611,- 659,- 726,- 827,- 1056,- 1139,- 1319,- 1386	-225,- 1068	-131	Core site required for binding of Dof proteins in maize
E-BOX	CANNTG	391,- 409	-804,- 503,- 263,-517	-355,- 379	-182	-407,-824,- 1156,- 1124,- 1251,-1285	-58,- 126,- 567,- 849,-901	-517,-635,- 747,1060,- 1344,-2226	-912,-887,- 594,-523	-107,- 360,- 560,631,- 920,- 1143,- 1299,- 1336	-58,- 80,- 138,- 598,- 651,- 841,- 917	-581,-524,- 184,-135,- 91	E-box of napA storage-protein gene of Brassica napus
CAATBOXI	CAAT	-10,- 247,- 402,- 411	-196,- 329,- 415,- 425,- 504,- 547,- 870,- 880,-940	-72,- 109,- 147	-77,-152	-62,-83,- 493,-649,- 715,-798,- 904,-979,- 1109	-370,- 549,- 676,- 757,- 938,- 1104,- 1130	-198,-473,- 541,-951,- 1010,- 1100,- 1613,- 2023,-2122	-926,-829,- 715,-345,-86	-46,- 371,- 902,- 913,- 1095,- 1258,- 1409	-86,- 347,- 405,- 720,- 827,- 897,- 924	-692,-530,- 457,-411,- 282,- 168,54	"CAAT promoter consensus sequence" found in legA gene of pea;
DOF	AAAG	-34,- 156,- 161,- 224,- 320,- 345,- 454,- 456,- 476	-66,- 135,- 158,- 174,- 258,- 315,- 540,-572	-45,- 53,- 65,- 164,- 273,- 374	169,- 271,- 332,-336	-124,-236,- 260,-294,- 308,-430,- 480	157,- 259,- 285,- 438,- 452,- 576,- 911,- 927,- 993,- 1135,- 1143,- 1159	-155,-289,- 369,-429,- 786,-903,- 1052,- 1203,- 1224,- 1539,- 2050,- 2117,-2192	-225,-1064	161,- 259,- 327,- 611,- 659,- 726,- 827,- 1056,- 1139,- 1319,- 1386	-225,- 1068	-131	Core site required for binding of Dof proteins in maize
TATABO X	TTATT	-23	-23	-20	-24	23	-25	-23	-24	-21	-24	-30	TATA box elements are critical for accurate initiation
OPAQUE-2	TGAGTCA	-210											GNC4 motif is the recognition site forOpaque- 2 (O2)-like proteins
RISBZI	TGAGTCA	-210											Required for the exp GNC4 motif ression of
SEF1						-1136	-803					-307	SEF1binding motif; sequence found-upstream region;ofsoybe an βconglicinin gene

#### 14th international Symposium on Buckwheat in India 2019, first communication

The organizers are announcing to have the 14th international Symposium on Buckwheat from Sept. 3- 6, 2019 at Shillong, followed by a conducted excursion on 7th & 8th Sept. We shall be having the IBRA General Assembly on evening of Sept. 2, 2019. The general assembly to decide on the venue for 15th International symposium on buckwheat shall be held on evening of Sept 6,2019.

Expected sessions:

Session I:	Germplasm resources, evolution and phylogeny
Session II:	Genetics and breeding
Session III:	Physiology and cultivation practices
Session IV:	Biotechnology and value addition
Session V:	Bioactive molecules in buckwheat
Session VI:	Processing technology and buckwheat as a functional food
Session VII:	Buckwheat in medicine

Each session would have at least one key note speaker and 3 invited talks followed by paper presentations.

**Symposium organizers** are finalizing the website for 14th international Symposium on Buckwheat. The site shall have information on the theme, composition of the International scientific advisory committee, national organizing committee, technical sessions, link for registration and submission of abstracts, Names of Key note speakers, Symposium tour, post symposium brain storming session, details about local weather, links to hotels, and how to reach Shillong.

We would expect the delegates to arrive at Guwahati airport (GAU) on September 1 or morning of Sept. 2. The organizers shall be making arrangements for travel of participants from Guwahati to Shillong by chartered cars/mini vans. It takes 2 hours to reach Shillong from Guwahati by road. The delegates can book their return journey from Guwahati to Delhi by the afternoon /evening flights of Sept. 8. The return tickets from Delhi can be booked for Sept. 10. Those who would not be participating in the brainstorming meeting in Delhi may book their return travel from Delhi on September 9.

For participants from Europe the tickets could be booked from their respective places to Delhi (DEL) via either Vienna or Istanbul or Frankfurt and then from Delhi to Guwahati. We are appointing a travel desk for facilitating the bookings of delegates. Delhi has direct air connections with most European cities. Even Beijing or Guangzhou, Narita (Japan) or Incheon (Korea) has direct flights to Delhi.

The arrangements for stay would be facilitated in different resorts/hotels in Shillong. The travel desk would be facilitating this too. This would be announced on the Symposium website. The email <u>14thisb@gmail.com</u> is fully functional.

E-mail address of organizers: Prof. Nikhil Chrungoo <14thisb@gmail.com>

www.14isb.in

**Research paper** 

### Analysis of traditional preparation methods of buckwheat noodles in Japan

# Yuya ASAMI<sup>1</sup>, Yoshinobu YAMASHITA<sup>2</sup>, Takahiro OKA<sup>2</sup>, Takanori TERAO<sup>3</sup>, Satoshi ITO<sup>2</sup>, Sayoko IKEDA<sup>2</sup>, Ayumi NISHIHANA<sup>2</sup>, Natsumi MITSUMATA<sup>2</sup> and Kiyokazu IKEDA<sup>\*2</sup>

 Department of Food Science and Human Nutrition, Faculty of Agriculture, Ryukoku University, Otsu 520-2194, Japan
Faculty of Nutrition, Kobe Gakuin University, Nishi-ku, Kobe 651-2180, Japan
Terao Milling Company, Himeji, Hyogo, Japan

\* Corresponding author: Prof. Kiyokazu Ikeda Faculty of Nutrition, Kobe Gakuin University, Nishi-ku Kobe 651-2180, Japan Fax +81 78 974 5689

DOI https://doi.org/10.3986/fag0003

Received September 30, 2017; accepted October 1, 2017 Keywords: common buckwheat, mechanical characteristics, noodles, traditional buckwheat noodle method

#### ABSTRACT

The present study was undertaken to clarify two subjects, i.e., one subject is to clarify the mechanical characteristics on the *kukuri* (kneading) and *kiku-neri* (forming into a chrysanthemum flower-like shape) processes on the preparation of buckwheat noodles; and another problem, to compare mechanical characteristics with buckwheat flours with different particle size. The present study shows some factors which lie behind traditional methods preparing buckwheat noodles, i.e., some factors behind the *kukuri* and *kiku-neri* processes. Furthermore, this present study shows that the particle size of buckwheat flour may be an important factor affecting the mechanical characteristics of buckwheat noodles.

#### INTRODUCTION

Buckwheat (*Fagopyrum esculentum* Moench) is an important crop in many countries of the world (Ikeda, 2002; Kreft et al., 2003). Buckwheat flour is processed into various products such as noodles, pasta etc. There is a large variety of buckwheat products globally. In view of their processing, increasing attention has been paid to clarifying scientific basis for the palatability and acceptability of various buckwheat products.

Noodles made from buckwheat flour-water dough are popular in some regions including Japan (Ikeda, 2002). In Japan, buckwheat noodles are а popular, traditional food. Traditional methods preparing buckwheat noodles have been cultivated in the Japan for about four hundred years or over (Zen-men-kyo, 2014; Asami et al., 2016). The traditional methods preparing buckwheat noodles generally consist of six successive processes. The first process is mixing buckwheat flour by hand in a wooden bowl with water in the presence of some additives such as wheat flour to make dough. This process is called mizumawashi which means mixing buckwheat flour with water. The second process is kneading buckwheat dough and foaming it

Mechanical characteristics on human mastication may be important on various foods, especially buckwheat noodles. On into a circle form. This process is called kukuri which means kneading and forming. The third process, is binding the dough into a chrysanthemum flower-like shape (Fig. 1). This process is called kiku-neri: Kiku means chrysanthemum flower; and neri, binding. It is generally thought that both the kukuri and kiku-neri processes may be the most important ones in the preparation of buckwheat noodles. In addition, the fourth process is extending the ball-shaped dough into a thin, rectangular shape using a long wooden-bar. This process is called nobashi which means expanding. The fifth process is softly-folding the thin, rectangleshaped dough. This process is called tatami which means folding. The last process is cutting the folded dough using a big knife to prepare long resultant buckwheat noodles. This process is called houchou which means cutting with the knife. In general, buckwheat noodles with high palatability are prepared by the traditional method in Japan. Many Japanese people enjoy palatable buckwheat noodles. It that scientifically-excellent appears techniques may lie behind each process of such traditional methods. In viewpoint of food science, there are various questions concerning traditional methods for buckwheat noodles.

the other hand, there are various kinds of buckwheat flour with different particle size of the flour. Such different buckwheat flours

20

are widely utilized for the preparation of various buckwheat noodles in Japan. It is also interesting to clarify what mechanical sense on human mastication may be arisen with each of various, different buckwheat flours, respectively. We have recently undertaken a series of studies to clarify the scientific basis responsible for traditional processing techniques for buckwheat noodles with special regards to mechanical analyses (Ikeda et al., 1997; Ikeda et al., 1999; Asami et al., 2008; Asami et al., 2009; Asami et al., 2010; Asami et al., 2012; and Asami et al., 2016). However, there are still many, unanswered questions for traditional, excellent techniques in the preparation of buckwheat noodles.

#### MATERIALS AND METHODS Materials

Buckwheat flour (*Fagopyrum esculentum* Moench, var. Kitawase-soba), which was harvested in Hokkaido (in 2016), was used in this research. Different buckwheat flours with different particle sizes and wheat medium flour were kindly provided prepared by Terao Milling Co. (Hyogo, Japan) and stored at -80°C until use.

#### Preparation of buckwheat noodles

Buckwheat noodles were hand-made by Y. Yamashita and T. Oka, who are the present authors, and buckwheat noodlepreparation experts. Y. Yamashita has the fifth grade, the highest grade, of preparing buckwheat noodles, which was awarded by Especially, the scientific reason for the ukuri and kinu-neri processes is the subject of much interest. In addition, comparison study on analysis of noodle preparing methods using various buckwheat flour with different particle sizes is also an interesting subject. The present study was undertaken to clarify two subjects, i.e., one subject is to clarify mechanical characteristics of the kukuri (kneading) and kiku-neri (forming buckwheat noodles into a chrysanthemum flower-like shape) processes on the preparation of buckwheat noodles; and another problem, to compare mechanical characteristics with various, different buckwheat flours.

the Japan Buckwheat Noodles Association T. Oka has the fourth (Zen-men-kyo). grade awarded by the Zen-men-kyo. Buckwheat noodles were prepared by Y. Yamashita and T. Oka according to the traditional method described previously (Zen-men-kyo, 2014). Two experiments, I and II, were conducted in the present study. Experiment I was performed to analyze the mechanical role of kiku-neri process of preparing buckwheat noodles, i.e., mechanical characteristics of buckwheat noodles prepared under three different conditions in the kiku-neri process were compared. Experiment II was performed to compare mechanical characteristics of three buckwheat noodles prepared with three different types of flour particle size.

#### **Mechanical measurements**

Before mechanical measurements, prepared buckwheat noodles were cooked in boiling water for 40 sec and were subsequently cooled for 40 sec at 4°C. Immediately after cooling, mechanical measurements of the noodles were performed. Breaking characteristics of buckwheat noodles were evaluated using a Rheoner RE2-3305C (Yamaden Co. Ltd., Japan). Measurements of breaking analysis were performed with a load cell of 2000N and a measurement speed of 0.50 mm/sec. A wedge-style plunger (No.49: W 13mm, D 30mm, H 25mm) was used in measurements with the Rheoner RE-3305.

#### Measurements of water absorption

Measurements of maximum water absorption capacity (MaxWAC) of buckwheat flours in experiment II were assayed using the method of Hashimoto (1991). Mechanical measurements of the buckwheat noodles were repeated twenty times for each sample.

#### Measurements of particle size

Measurements of the particle size of buckwheat flours in experiment II were performed by Shimadzu Techno-Research, Inc., Japan. Measurements of the particle size were performed using a SALD-2300 (Shimadzu, Japan). The easurements were performed with a cyclonic type dry measuring unit DS5, a dispersion pressure of 0.4MPa, a table lifting speed of 4mm/sec, a refractive index using 1.50-0.01i.

#### **Statistical analysis**

Statistical analysis was conducted using a personal computer with the program Excel (Microsoft Co., USA) and Ekuseru-Toukei 2015 (Social Survey Research Information Co., Japan).

#### **RESULTS AND DISCUSSION**

Experiment I: Analyze the role of dough-kneading and dough-forming in to a chrysanthemum-flower shape




Fig. 1 Forming buckwheat dough into a chrysanthemum flour-form. This figure is cited from Asami *et al.*, (2016) the reference in the present paper. (A, left) shows *kukuri* (kneading) process; (B, right), *kiku-neri* (forming into a chrysanthemum-flower shape) process.




Fig. 2 Mechanical comparison of buckwheat noodles prepared by three different buckwheat noodles prepared by three different preparing methods in view both of kneading (*kukuri* process) and of forming a chrysanthemum flower-like dough (*kiku-neri* process). (A), breaking stress and (B), breaking energy. I, noodles prepared both with kneading and with forming into a chrysanthemum flower-like dough; II, noodles prepared with kneading but without forming into a chrysanthemum flower-like dough; and III, noodle prepared both without kneading and without forming into a chrysanthemum flower-like dough. Vertical bars show standard deviations. Values that within the same row that are not followed by the same letter are significantly different at p<0.05.</li>

Figure 2 shows mechanical comparison of buckwheat noodles prepared by three different buckwheat noodles prepared by three different preparing methods in view both of kneading, abbreviated as *kukuri* process, and of forming a chrysanthemum flower-like shape (abbr. as *kiku-neri* process).




Fig. 3 Mechanical characteristics of three buckwheat noodles prepared with buckwheat flours with three different flour particle size. (A), Breaking stress and (B), Breaking energy. Noodles I was prepared with fine flour; noodles II, middle size flour; and noodles III, large flour. Vertical bars in the figure show standard deviations. Values that within the same row that are not followed by the same letter are significantly different at P<0.05

Buckwheat noodles I were prepared both with kukuri process and with kiku-neri process; noodles II, prepared with kukuri process but without kiku-neri process; and noodles III, prepared without kukuri process and without kiku-neri process. The mechanical values of noodles III (III in Fig. 2 A and B) was significantly lower than those of noodles I and II (I and II in Fig. 2 A and B). This finding suggests that kukuri process, i.e., kneading process may be important in mechanical characteristics in preparation of buckwheat noodles. On the other hand, there was no significant difference in the mechanical values between noodles I and II shown in I and II

in Fig. 1 (A) and (B) (P>0.05) . Noodles I were prepared both with kukuri process and kiku-neri process, whereas noodles II were prepared with kukuri process but without kiku-neri process. This finding shown in Fig. 2 (A) and (B) suggests that kiku-neri process may exhibit little or substantially no effect on mechanical characteristics of buckwheat noodles. On the other hand, some cracks in buckwheat dough were often found in buckwheat dough prepared without kiku-neri process, whereas no cracks were found in buckwheat dough prepared with kiku-neri process (data not shown). Finally, the present study concludes that kiku-neri

process, i.e., forming buckwheat dough into a chrysanthemum-like form maybe smoothly promotes subsequent procedures after *kiku-neri* process. Although there may be a possibility that the

Experiment II: Comparison of three buckwheat noodle samples prepared from three different particle size flours Figure 3 shows mechanical characteristics of three buckwheat noodles prepared with buckwheat flours with three different flour particle size. Noodles I were prepared with fine flour; noodles II, middle size flour; and noodles III, large flour (Table 3). Table 1 shows the content of water (%) added to buckwheat flour prepared, shown in Fig. 3. Table 2 shows percentage of water absorption to buckwheat noodles presented in Fig. 3. Table 3 shows average diameter of buckwheat flour particles used in Fig. 3. The mechanical values of noodles III (III in Fig. 3A and B) was significantly lower than those of noodles I and II (I and II in Fig. 3 A and B). Relationships were analyzed on various mechanical characteristics (Fig. 3 I to III) of buckwheat flour (Tables 1 to 3). There was a significant positive correlation average diameter between the of buckwheat flour particles (Table 3) and maximum water absorption capacity *kikuneri* process may remove air from buckwheat dough which may bring about some oxidation reaction in buckwheat dough. Further research is needed.

(MaxWAC) (Table 2) of buckwheat flour (r= 0.999, p<0.01). This is finding that buckwheat flour with larger particle size can exhibit higher MaxWAC than buckwheat flour with smaller particle size. On the other hand, there is a significant positive correlation between WAC of buckwheat flour (Table 2) and the particle size (Table 3) (r= 0.998, P<0.05). This finding well agrees with the above finding. observed Furthermore, а relationship of the obtained mechanical characteristics (Fig. 3) to the water addition rate at noodle preparing (Table 1) was analyzed. Interestingly, the MinWC (Table 1) correlated negatively to breaking stress with r= -0.998 (P<0.05), to breaking energy with r= -0.998 (p<0.05). These findings show that the particle size of buckwheat flour may be an important factor affecting the mechanical characteristics of buckwheat noodles.

Table 1 Percent of water added to buckwheat doughs prepared in Fig. 3.				
Buckwheat flour	Percent of added Water addition rate (%)			
I	40.76			
П	42.00			

Ш

Table 2 Percent of water	absorption to buckwheat
flour used in Fig. 3	

50.00

Buckwheat	Water absorption rate
flour	(%)*
Ι	$139.2 \pm 2.8$
Π	$143.2 \pm 1.4$
Ш	$192.9 \pm 9.4$

Table	a 3 Avera	ge diameter	of buckwheat
flour	used in 1	Fig. 3	

Buckwheat flour	Average diameter of flour (µm)
Ι	$108.9\pm0.4$
П	$160.6\pm0.4$
Ш	$687.3 \pm 0.1$

Finally, the present study shows some factors which lie behind traditional methods preparing buckwheat noodles, i.e., some factors behind the *kukuri* (kneading) process and *kiku-neri* (forming into a chrysanthemum flower-like shape) process. Furthermore, the present study shows that the particle size of buckwheat flour may be an important factor affecting the mechanical characteristics of buckwheat noodles.

The exact mechanisms involved in traditional preparation methods for buckwheat noodles will be an interesting subject in the future.

#### ACKNOWLEDGMENT

This work was supported by the Research Institute for Food and Agriculture of Ryukoku University, Japan.

#### REFERENCES

- Asami, Y., Mochida, N., Lin, R., Campbell, C., Kuroko, Y. and Ikeda, K. 2008. Relationship of endogenous protein components to the mechanical characteristics of buckwheat doughs. Fagopyrum 25: 49-56.
- Asami, Y., T. Konishi, N. Mochida, S. Ikeda and K. Ikeda. 2008. Comparison of mechanical characteristics between buckwheat noodles prepared by two different traditional techniques. Fagopyrum 25: 45-48.
- Asami, Y., K. Fujimura, K. Ishii, T. Konishi, N. Mochida, S. Ikeda and K. Ikeda, 2009. Mechanical characteristics of buckwheat noodles made by traditional preparing methods. Fagopyrum 26: 77-83.

- Asami, Y., T. Konishi, N. Mochida, S. Ikeda, Y. Yamashita and K. Ikeda, 2010. Effect of buckwheat hull on the mechanical characteristics of common buckwheat dough. Fagopyrum 27: 51-54.
- Asami, Y., T. Konishi, S. Ikeda and K. Ikeda, 2012. Mechanical characteristics of resultant noodles prepared by delayed cutting of buckwheat dough. Fagopyrum 29: 17-20.
- Asami, Y., Yamashita, Y., Oka, T., Ito, S., Nishihana, A., Ikeda, S., Usui, J. and Ikeda, K. 2016. Mechanical analysis of traditional preparation methods of buckwheat noodles. Fagopyrum 33: 15-20.
- Asami, Y., Yamashita, Y., Oka, T., Ito, S., Nishihana, A., Ikeda, S., Usui, J. and Ikeda, K. 2016. Mechanical analysis of traditional preparation methods of buckwheat noodles. Fagopyrum 33: 15-20.
- Hashimoto, S. 1991. Pentosan and water absorption of wheat flour. Bulletin of Nakamura Gakuin Junior College 23: 139-141.
- Ikeda, K., Kishida, M., Kreft, I. and Yasumoto, K. 1997. Endogenous factors responsible for the textural characteristics of buckwheat products. J. Nutr. Sci. Vitaminol. 43: 101-111.
- Ikeda, K., Fujiwara, J., Asami, Y., Arai, R., Bonafaccia, G., Kreft, I. and Yasumoto, K. 1999. Relationship of protein to the textural characteristics of buckwheat products: analysis with various buckwheat flour fractions. Fagopyrum 16: 79-83.
- Ikeda, K. 2002. Buckwheat: composition, chemistry and processing. In: S.L. Taylor (ed.), Advances in Food and Nutrition Research, Academic Press, Nebraska, USA, pp.395-434.Naganuma, S. 2003. Effects of granular size of rice powder on physicochemical and cooking properties. Memoirs of the Faculty of Education and Human Studies Akita University (Natural Science) 58: 29-35.

Kreft, I., K.J. Chang, Y.S. Choi and C.H. Park (eds.), 2003. Ethnobotany of Buckwheat, Jinsol Publishing Co., Seoul.

Zen-men-kyo. 2014. Kaitei Soba-Uti Kyouhon (Revision, Textbook of buckwheat noodle making). Shibata Shoten Co., Ltd, Tokyo. **Research** paper

# Formation of buckwheat genepool collection in Ukraine and directions of its usage

### Oleh TRYHUB<sup>\*1</sup>, Vitaliy BURDYGA<sup>2</sup>, Yuriy KHARCHENKO<sup>1</sup>, Ruslan HAVRYLYANCHYK<sup>2</sup>

1 Ustymivska Experimental Station of Plant Production, Ustymivka, Poltavska reg., Ukraine

2 Research Institute of Cereals them. Olena Alekseeva, Podolsky State Agricultural and Technical University, Kamenetz Podolsky, Ukraine

\* Corresponding author: PhD. Oleh Tryhub Oleh

Ustymivska Experimental Station of Plant Production of Plant Production Institute nd. V.Ya.

Yuryev of NAAS of Ukraine, Ustymivka, Poltavska reg., Ukraine

Tel. +38 066 7261363, E-mail: Trygub\_oleg@ukr.net

DOI https://doi.org/10.3986/fag0005

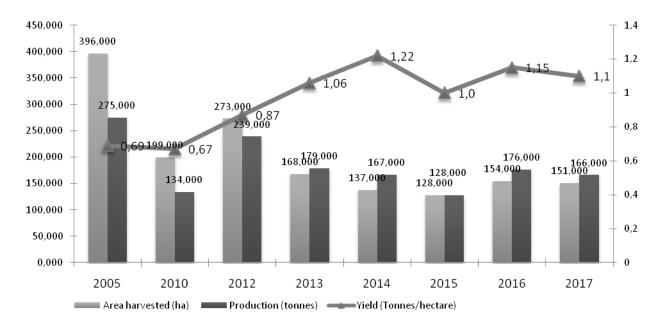
Received June 12, 2018; accepted July 6, 2018 Keywords: buckwheat, genepool, collection, accesses, agronomic traits

#### ABSTRACT

The national collection of buckwheat in Ukraine consists of more than 2,000 samples. The material is studied, reproduced and preserved in special storage facilities with controlled environmental conditions and temperature, humidity of grain in the hermetic containers. The research work, conducted over the genepool, has allowed separating the source of valuable for selection treats: high yield and productivity, large grain, low-growing plant, high seedling vigor, resistance towards abscission and impact of abiotic and biotic environmental factors. As a result of the fulfilling research program "Plant genetic resources" following actions are conducted annually: allocation of 10-15 sources of selection and agronomic traits of plant productivity, grain quality, adaptability of the material, etc .; software research and breeding facilities standards, sources and donors of valuable traits for breeding and other research - about 100 collection samples; transmission of 1-2 educational collections (30-50 samples) to educational institutions.

#### INTRODUCTION

Ukraine is one of the TOP 5 producers of buckwheat in the world. Anually 150,000 sq. hectares are used to grow buckwheat, and its yield is about 1.2-1.5 tons per hectare (Fig.1) (Maslak, 2017). Only one species - buckwheat common Fagopyrum esculentum Moench -. is grown industrially. Environmental and climatic conditions on most territory of Ukraine are very favorable for buckwheat cultivation (summer temperatures, humidity during spring and summer periods). In order to gain the highest yield possible, the main factor is the cultivation of varieties with highest production capabilities (Alekseeva et al., 2005). 26 varieties of buckwheat have been added into the State register of plant varieties suitable for dissemination in Ukraine in 2018, and only 2 of them were originating from abroad (Russian Federation) (State register, 2018).



The potential yield level of modern Ukrainian varieties ranges within 3.5 – 4.2 tons per hectare. Currently this level is implemented for 30-40% of the potential in field conditions. This situation is mainly caused by the sensitivity of buckwheat plants to environmental conditions and non-compliance with cultivation technologies etc. (Alekseeva et al., 2005). Current production volume covers 90-95 % of the national needs for buckwheat grain. Yet it

is very obvious that under the appropriate

conditions Ukraine can become an exporter of this product. Quality of Ukrainian buckwheat grain and functional buckwheat products fully complies with all world standards.

In 2017 International association of research institutions, producers, processors and functional buckwheat products was founded in Ukraine. The main purpose of this Institution is the coordination of the activities of its participants and assistance in resolving questions related to research activities, grain production, growing, processing and producing groats and other functional buckwheat products. The Association's task is to unite the producers of buckwheat products, strengthen the cooperation between producers and selection institutions, develop modern technologies, including the organic ones. The Association founders are the leading state and private research institutions, processors with significant production volumes.

It is necessary to resolve a number of factors to increase the production volumes, such as:

Yield level stabilization;

- Reduction of dependencies on environmental factors (temperature fluctuations during inflorescence period and yield formation);

- Decrease of plant sensitivity towards soil humidity level.

Selection allows resolving these issues by using ecologically diverse initial material. This material can be obtained from plant genetic resources collections.

#### Description of National buckwheat collection of Ukraine

The National buckwheat collection of Ukraine is located in 2 institutions (Tryhub, 2015):

Research Institute cereals them. Olena
Alekseeva Podolsky State Agricultural and
Technical University;

- Ustymivska experimental station of Plant Production of Plant Production Institute nd. a. V. Ya. Yuryev of NAAS.

The total volume of the collections located in these institutions is over 2000 authentic samples.

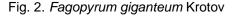
Scientific-Research Institute of Groat Crops nd. a. O. Alekseeva is located in western Forest-steppe area of Ukraine. The genepool of the institute has all categories of plant genetic resources belonging to 13 species of Fagopyrum: local populations, hybrid populations, selection varieties of common and intensive types, wild species, botanic forms, polyploids, genetic markers and mutants. The collection formation took place in 1950-1971. The first samples were from western region of Ukraine. Over 500 samples in total were collected (Alekseeva, 1967). These samples had diverse morphological treats and different technological quality and biochemical content of grain. Starting from 1960 the experimental mutagenesis usage has started for selection purposes. A large number of original forms have been created: with significant branching capabilities, dwarfs, short-stem, green flower, with salad and anthocyan coloring of plant, different forms of inflorescences, large size of grain etc. Thanks to the significant input of academic Olena Alekseeva and her successors the basic collection of the institute has increased to over 1600 samples collected from all over the territory of former Soviet Union and 14 other countries (Alekseeva et al., 2005b). 115 collection samples are *Fagopyrum tataricum* Gaertn. (Nikitchuk, 2001). The collection of this institute is the short-term storage collection. A few years ago the institute has reinstated its active research work and started gathering and reinstating the collection; studying the industrial and biologic traits of both common and tartary buckwheat, cultivation technologies and selection of new varieties (Alekseeva et al., 2002).

Ustymivska Experimental Station of Plant Production is located in the central part of Ukrainian Forest-steppe territory with extremely favorable environmental conditions for buckwheat cultivation, soil quality and human expertise availability. The work with the collection in the Experimental Station started in 1954. The prolific weather conditions, huge diversity of genetic material of this region, significant planting acreage and stable grain vield volumes were the main factors of collection formation here (Tryhub, 2016). The collection formation supervisors were scientists from All-Union institute of plant production (Leningrad) - Krotov A. and Avezdzhanov R.

Nowadays the collection of Experimental Station consists of 1629 samples, 991 of which originate from Ukraine. The collection contains 6 samples of *Fagopyrum tataricum* Gaertn. and one - *Fagopyrum giganteum* Krotov. 23 samples are tetraploid. The collection has a wide diversity of varieties and species that allow in full and in a short time to assess the gene pool of buckwheat on a range of agronomic traits of adaptability to abiotic and biotic factors. Collection has a broad representation of global diversity and contains materials from 23 countries of the world. This includes 20 regions of Ukraine, 28 - the Russian Federation and 5 - the Republic of Belarus. The collection contains buckwheat samples gathered during the expeditions performed by Vavilov N. during the mid-20th of the XX century.

As a result of years long research in the Ustymivska Experimental Station Krotov A. and Dranenko E., created a new species - *Fagopyrum giganteum* Krotov.





The introduction of new material, its studying, reproduction and preservation is conducted during the work with the collection.

As a result of the fulfilling research program "Plant genetic resources" following actions are conducted annually:

 the introduction of new valuable varieties into the gene bank of Ukraine in the amount of 5-10 samples;

 the gene pool study based on economically valuable indicators (cold-, droughtand heat resistance, diseases- and pests-resistance and the productivity of its elements, the quality of the crop, etc.) - more than 100 samples;

 – allocation of 10-15 sources of selection and agronomic traits of plant productivity, grain quality, adaptability of the material, etc.;

 cultivation and transfer to storage in the storage doublet repository of Research Station (about 200 samples - to collection and 100 samples - to storage in a National repository of Ukraine);

software research and breeding facilities standards, sources and donors of valuable traits for breeding and other research - about 100 collection samples;

transmission of 1-2 educational collections (30-50 samples) to educational institutions;

 the formation and transmission of the attributive and special collections for the registration to the National Center GRPU;

-unique samples of collection of the gene pool are sent to the registration;

supplying with the information on the gene pool of plant breeding and research

institutions of Ukraine and other countries (publication of 2-3 articles).

The storage of seed collection is conducted in the special repository that was provided in the mid-1990th as part of the cooperation with IPGRI. The controlled temperature ( $+2-+4^{\circ}C$ ) and humidity of environment (not more than 30%) are kept in the storage. Seed is stored for preservation with humidity of 6-7%.

All collections samples are entered into passport database, information about most of them is available in the Internet.

In the National Center PGRU seven buckwheat gene pool collections are registered by the station: base collection; educational collection of buckwheat gene pool; four indicative collections of buckwheat gene pool by yield and largest grain, productivity and drought resistance and heat resistance, adaptation to mechanized cultivation and productivity of the material and core collection.

In addition to the mandatory set of traits to determine the yield characteristics of the collection material, research has been done to determine:

 plant resistance to shattering and breakage of the stem (as lodging resistance characteristics) using special devices;

 drought resistance in growing material under controlled conditions (special containers and other), as well as the study of physiological parameters (water shortages, water-holding capacity, changes in germination of seeds after heating, etc.); heat resistance by using special methods;

 flower size in different samples and species; protein and starch contents in the grain, etc.

In addition, the most early-maturing samples (60-70 days) were cultivated, with stem fasciation, determinant type of growth, two or three carpal and long lateral inflorescences, two leaves at the node near the inflorescence, with lateral inflorescences in the form of branches, with narrow leaflets, high attachment of the lower inflorescence (more than 30 cm), with a small number of nodes on the main stem (6 pcs.); pest-resistant; low intensity of transpiration and water shortages, high water-holding capacity. The method of isolation with the help of tetraploid buckwheat is used for reproduction of diploid samples. The distance between diploid samples is 8 - 10 m.

Annually in order to fulfill the requests made by different institutions and on the own initiative, consumers are being given more than 100 unique samples. Over the past 10 years, we sent more than 500 samples after examination and evaluation to the main selection institutions.

Based on the latest tendencies of buckwheat usage directions expansion we have started researching in the new vectors: selection of the forms which could be used as green manure fertilizer, studying antioxidant traits of common buckwheat from different ecologic and geographic origin.

#### REFERENCES

Alekseeva, E., 1967. Ecological groups of local buckwheat varieties of the western regions of the UkrSSR // Selection and seed-growing. Vol. 7, pp. 13-25. (in Russian)

Alekseeva, E., Kascheeva, E., Bochkareva, L., 2002. Formation of the collection of the world genepool of buckwheat in Ukraine // Collection of proceedings of the International Conference on the 30th anniversary of RISC. – Kamenetz Podolsky, Abetka, pp.164-168. (in Russian)

Alekseeva, E., Elagin, I., Taranenko, L., Bochkareva, L., Malina, M., Rarok, V., Yacishin, O., 2005. Culture of buckwheat. Vol. 1. Historical of culture, botanical and biological feature. Kamenetz Podolsky, Moshak, Ukraine, pp. 66-75. (in Russian) Maslak, O. 2017. Ukrainian market of buckwheat. Agribusiness today, 22 July 2017. http://agro-business.com.ua/agro/ ekonomichnyi-hektar/item/2640-ukrainskyi-rynok-hrechky.html (in Ukraine)

Nikitchuk, A., 2001. Features of samples of the collection of the world genepool of buckwheat Fagopyrum tataricum // Collection of proceedings of the PSATU. Vol. 9. Kamianets-Podilskyi, Ukraine, pp. 137-140. (in Ukraine)

State register of plant varieties suitable for dissemination in Ukraine in 2018. P. 168-169. http://sops.gov.ua/uploads/page/ 5af16f8a85705.pdf (in Ukraine)

Trygub, O., Burdyga, V., 2015. Formation of the collection of the world genepool of buckwheat in Ukraine and directions its use. The manual of Ukrainian grain growers, pp. 118-123. (in Ukraine)

Tryhub, O., 2016. Formation and maintenance of a collection of genetic resources of plants of the genus Buckwheat (Fagopyrum Mill.). Variety study and protection of rights to plant varieties, Vinnycja, Korzun, №1 (30), pp. 45–49. (in Ukraine)

### **INSTRUCTIONS TO AUTHORS**

FAGOPYRUM accepts scientific papers, and information and bibliographies on buckwheat.

#### **SCIENTIFIC PAPERS**

Manuscript should be written in standard English and submitted to the Editorial office as a .doc document. Figures (photographs) should be in jpg or other original file, not imbeded in word .doc document. Submission for the 2019 issue shall be sent latest on February 28, 2019 to the email <u>ivan.kreft@guest.arnes.si</u>. After accepting the paper, the editorial office will ask the authors to provide the original figures if the first submission will not be adequate. Your manuscript should be sent to the Editor-in-Chief (Prof. Ivan Kreft).

Ivan Kreft Nutrition Institute, Tržaška cesta 40. SI-1000, Ljubljana E-mail: <u>ivan.kreft@guest.arnes.si</u> Phone: +386-1-200-78-54

Manuscript should be typed double- spaced on DIN A4 format (21x29cm or 8.5x11 inch) with sufficiently wide margins (2.5-3cm). All pages, including the tables, legends and references, should be numbered consecutively. The manuscript should be arranged in the following order.

1. Title page (page 1)

- Title (the title should be as short as possible, but should contain adequate information to indicate the contents)

- Author's full name(s)
- Affilation(s)/Adress(es), including e-mail addresses of all authors.
- 2. Key words/Running head (not to exceed 50 letters including spaces) (page 2)
- Key words (maximum of 8, in alphabetical order, suitable for indexing)
- 3. Abstract (brief and informative, not to exceed 250 words).
- 4. Main text
  - Introduction, Materials and Methods, Results, Discussion
  - The relative importance of headings and subheadings should be clear.
- 5. The approximate location of figures and tables could be indicated in the margin or in the text. - The use of footnotes is to be avoided.
- 6. After the main text

- Acknowledgements (also grants, support etc., if any) should follow the text and precede the references.

7. References

Review papers are wellcome, main text has to be organised according to authors' suggestion.

- The literature references should be arranged alphabetically, typed double spaced and in the text referred to as: author and year of publication, e.g., Budagovskaya (1998), (Inoue et al. 1998). Citation of personal communications and unpublished data should be avoided, unless absolutely necesarry. Such citations should be in text, appear only as (R. Brown, personal communication), and not in the reference list. To abbreviate titles of periodicals, refer to recent issues of FAGOPYRUM.

#### Follow the style shown below: Periodicals

Budagoskaya, N., 1998. Changes in the state of photoautotrophic and heterotrophic organs of buckwheat plants at iron deficiency and low pH. FAGOPYRUM 15: 1-7.

Inoue, N., M. Hagiwara, H. Y. Kim and T. Matano, 1998. A preliminary study for modeling seed production in common buckwheat. FAGOPRYUM 15: 35-41

#### Books (edited by someone other than author of article)

Hattermer, H. and H. G. Gregorius, 1990. Is gene conservation under gloval climate meaningful? In: Jackson, M. T., B. V. Ford-Lloyd and M. L. Parry (Eds.), Climatic Change and Plant Genetic Resources, pp. 158-166, Bellhaven Press, London.

#### Books (identical author and editor)

Campbell, C.G., 1997. Buckwheat. IPGRI, Rome.

8. Tables

- Each table should be mentioned in the text.

- Each table should be typed on a separate page.

-Tables should be numbered by Arabic numerals.

-Horizontal rules should be indicated; vertical rules should not be used.

-Tables may be re-edited by the editor to permit more compact typesetting.

9. Figures

-Each figure should be mentioned in the text.

-Each figure should be numered by Arabic numerals.

-Line drawings should be in a form suitable for reproduction without modification.

Extremely small type should be avoided as figures are often reduced in size.

-Photographs should be supplied as black-and-white, high. Contrast, original jpg or other, in a separate file. The name of file shall start with the family name of the first author, following for example: Fig. 1.

Authors will be contacted by the Editor-in-Chief when the initial review process is completed. Correspondence with authors will be by e-mail. When preparing final versions of revised manuscript, the revised manuscripts including figures should be prepared and forwarded to the Editor-in-Chief. A manuscript describing research on human subjects should contain a statement on the manner in which the research complied with the code of ethics of the World Medical Association (Declaration of Helsinki). The author(s) should also submit a letter of approval with the research. The protocol of research on animals should also be approved by an appropriate commitee in line with the Guide for the Care and Use of Laboratory Animals.

#### **INFORMATION and BIBLIOGRAPHY**

Information (including short preliminary reports) and bibliographical contributions should be shorter than two printed pages, and will be published without being refereed.