

MULTI-MOUNT EDGELIT LED CEILING LUMINAIRE 3 CCT SELECTABLE Surface Or Suspended

Minimalist and versatile, our Multi-Mount EDGELIT LED Ceiling luminaire blends modern simplicity with well thought-out features. This luminaire is an ideal lighting solution for both commercial and decorative residential applications.



6 damp dimmable



Color Selectable

With an integrated 3 color temperature selection (3 000/3 500/4 000 K), our Multi-Mount EDGELIT LED Ceiling Luminaire is a versatile solution that allows to choose the color temperature that is right for the designated application.

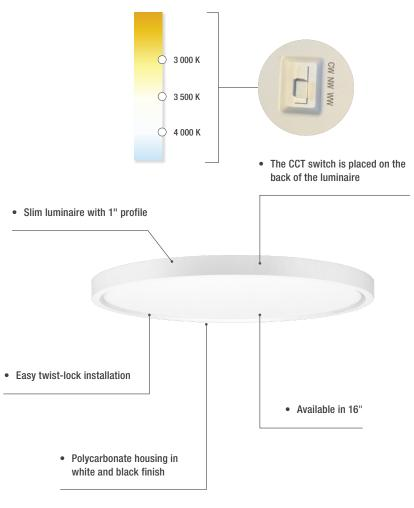
Versatile lighting solution

Honoring its name, this luminaire stands out by the mounting versatility it provides - install it flush mounted or suspended when used with the adjustable stem kit, available as accessory.

Accentuate any space

Available in black or white finish, this luminaire has a minimalist look that is perfect for any commercial or residential decorative applications such as kitchens, offices, living rooms and more!

More than a simple EDGELIT!



Mounting versatility

Enjoy this versatile luminaire mounted in 3 distinct ways – whether it be flush mounted (standard) or, semi-flush and pendant mounted (when used with the stem kit), the Multi-Mount EDGELIT series has the flexibility to complement any application.



STANPRO


2233 rue de l'Aviation, Dorval, QC H9P 2X6 📞 514.342.1199, 1.800.361.6965 • 🖶 514.807.3011 • www.standardpro.com

Compatible stem suspension kit available!

Available in black or white finish, our compatible stem kit offers 5 connectible stems for an adjustable suspended installation going from 6" (15 cm) length up to 53" 1/8 (135 cm).

Stem kit content





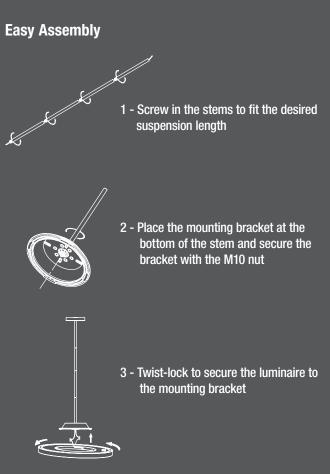
Canopy - 1 unit

Mounting bracket - 1 unit



Stem lengths: 6" (15 cm) - 1 unit 12" (30 cm) - 4 units

Hardware bag - 1 unit



Summary Specification Table

Order code	Model number	Watts	Volts	Color temp.	Lumen output	Efficacy	CRI	Life L70	Beam angle	Shape	Finish	Dimming	Power factor	Master case qty
		(W)	(VAC)	(K) ¹	(Im) ^{2, 3}	(Im/W)		(hrs) ⁴	(°)			(Yes/No)		4-7
3 CCT 16"	Selectable													
69183	CLEG16-R30W-A-3CWH	30	120	3 000/3 500/4 000	2 1 2 0	71	80+	50 000	120	Round	White	Yes	≥0.90	10
69184	CLEG16-R30W-A-3CBK	30	120	3 000/3 500/4 000	2 120	71	80+	50 000	120	Round	Black	Yes	≥0.90	10

¹ Typical color temperature range: +/- 5 %.

² Lumen values are derived from Energy Star reported data. Initial lumens range: +/- 10 %.

³ Life hours are derived from IESNA LM-80-08 testing report and projected per IESNA TM-21-11 extrapolations.

Compatible accessories

Order code	Model number	Туре	Finish Length		Compatible with	Master case qty	Figure
				(in)			
69185	4.4FT STEM SUSP. KIT FOR CLEG16 WHITE	Stem suspension kit - adjustable length	White	6 - 53 1/8	69183	10	А
69186	4.4FT STEM SUSP. KIT FOR CLEG16 BLACK	Stem suspension kit - adjustable length	Black	6 - 53 1/8	69184	10	В

¹ Includes mounting bracket, canopy, stem and wires assembly and, hardware bag.



