# SONY®



# SNC-DM160/SNC-DM110 SNC-DS60/SNC-DS10

**Network Mini-dome Cameras** 



**ExwavePRO** 



### SNC-DM160/SNC-DM110/SNC-DS60/SNC-DS10

Stunning video and audio brought to you by the IPELA series of visual communication products that encompass the three-pronged concept of "Reality," "Intelligence," and "Usability." IPELA is the identity symbolizing the Sony vision for the workplace of the future, connecting people, places, and information with reality that has never before been achieved. IPELA product lets you share, understand, and experience as if you are actually there, when in fact, you are miles away. It allows you to quickly grasp a situation to make better business decisions.



Real audiovisual communication over networks - this is business communication of the future, this is business communication brought to you today, this is IPELA.

# New Network Mini-dome Cameras With ExwavePRO Technology and Resolution up to 1.3 Megapixels – for Clear, Detailed, and Amazingly Bright Surveillance Monitoring Images

Sony introduces a new generation of network mini-dome cameras: the SNC-DM Series Megapixel Network Cameras and the SNC-DS Series Network Cameras. Incorporating advanced progressive scan CCDs with ExwavePRO technology, they provide extremely clear and detailed images for surveillance monitoring applications. And, unlike conventional network cameras that incorporate progressive scan CCDs with primary color filters, these cameras use complementary color filters to provide amazingly bright and high-resolution images even in dimly lit environments, which is a key requirement for surveillance monitoring.

The first line of Sony megapixel mini-dome cameras, the SNC-DM Series, has been especially designed for use in security applications. Combining advanced ExwavePRO technology and a unique light funnel function, which provides high sensitivity, they produce extremely bright images even when monitoring moving objects in dark environments.

The SNC-DS Series is another powerful new addition to the Sony network mini-dome camera lineup. Just like the SNC-DM Series, these progressive scan cameras incorporate ExwavePRO technology for excellent sensitivity.

Common to both mini-dome series are sophisticated features such as Intelligent Motion Detection, Constant Bit Rate Algorithm, and flexible Gamma Curve Settings. These features provide not only high-quality images, but also intelligent and efficient operational flexibility to meet user needs in various monitoring applications.

Designed with security in mind by focusing on camera sensitivity, Sony's new mini-dome series outperforms conventional progressive scan cameras, making it the right choice for your surveillance monitoring applications.

### FEATURES AT A GLANCE

	SNC-DM160	SNC-DM110	SNC-DS60	SNC-DS10
Imagers	1/3-type progressive scan CCD with ExwavePRO technology		1/4-type progressive scan CCD with ExwavePRO technology	
Picture Elements	Approx. 1,320,000 pixels		Approx. 350,000 pixels	
Ruggedized Design (IP66 compliant)	0	_	0	_
Day/Night Function	0	_	0	_
Light Funnel Function	0	0	_	_
Intelligent Motion Detection	0	0	0	0
Wall- or Ceiling-Mountable	0	0	0	0
Powerful Zoom, Auto-Iris Vari Focal Lens	O (3.6x)	O (3.4x)	O (3.6x)	O (3.6x)
Sony Patented Ball Joint Lens Mount	0	0	0	0

# High-quality Images

### Progressive Scan CCD With ExwavePRO Technology

The SNC-DM Series and SNC-DS Series of cameras incorporate advanced progressive scan CCDs with ExwavePRO technology. They inherit the technical advantages of Sony ExwaveHAD™ technology, while incorporating progressive scanning and complementary color filters to provide extremely high sensitivity levels and clear, crisp images in both daytime and nighttime environments. Complementary color filters are well suited in cameras used for security applications because the luminance signal-to-noise ratio is higher than when using primary color filters. These cameras, with ExwavePRO technology, provide bright images in low light conditions even when the camera has a resolution greater than 1,000,000 pixels. The minimum illumination of the SNC-DM Series is 0.8 lx in color at F1.3, and the SNC-DS Series is 0.3 lx in color at F1.3. (Fig. 1)

### Megapixel — High Resolution

### SNC-DM160 SNC-DM110

The SNC-DM Series of cameras have a resolution of 1.3 megapixels, which can reproduce clear and detailed images even at wide viewing angles. These cameras are ideal for use at building entrances and parking lots, where detailed images, such as those of people's faces and car license plates, are required. (Fig. 2)

### ♣ Light Funnel Function for High Sensitivity\*1

### SNC-DM160 SNC-DM110

Unlike systems that use slow shutter speeds to provide bright images, the 'Light Funnel' mechanism is such that image data for every two pixels are combined vertically and horizontally providing extremely bright images even when monitoring moving objects at dusk. This function can be activated automatically in response to surrounding light conditions or on a pre-specified time schedule. (Fig. 3)

\*1 When the light funnel function is activated, the image resolution is 640 x 480 (VGA).

### JPEG Picture Quality Settings With Constant Bitrate Algorithm

Users can preset the JPEG picture quality for these cameras from a choice of ten levels. In addition, because the cameras incorporate a constant bitrate algorithm, they can limit the data bitrate while still maintaining high-quality images. This is useful for calculating the required storage capacity and bandwidth during installation.

### Variable Gamma Settings

Users can choose from six preset gamma curves. By selecting a gamma curve that is appropriate for a given scene, captured images can be reproduced clearly and sharply.



ExwavePRO Image



Conventional Camera Image

Fig. 1 (actual images)
Image Comparison Between the SNC-DS10 (ExwavePRO) and a Conventional Camera (Progressive scan CCD w/a primary color filter) in 0.7 lx lighting conditions




Fig. 2 (actual images)

Image Comparison Between the SNC-DM110 (1.3 Megapixel resolution) and a Conventional Camera (VGA Resolution)





Fig. 3 (actual images)
Light Funnel Function in 0.3 lx lighting conditions

 $^{\star}$  When the light funnel function is activated, the image resolution is 640 x 480 (VGA).

# Flexible and Easy Installation

### Wall- or Ceiling-mountable

For installation flexibility, these cameras can be mounted easily on either a wall or ceiling using the supplied bracket.





Ceiling Surface Mount

Ceiling Flush Mount (w/an optional YT-ICB45 Ceiling Mount Bracket)

### Easy Viewing Angle Adjustment

An analog composite output (RCA jack) is provided on the front of these cameras so a monitor can be connected. This allows installers to monitor images during installation for quick and accurate adjustment of the viewing angle.

### Powerful Vari-focal Zoom Lens/Wide Viewing Angle

These cameras come equipped with a powerful vari-focal zoom lens. The SNC-DM160, SNC-DS60, and SNC-DS10 incorporate a 3.6x zoom lens and the SNC-DM110 incorporates a 3.4x zoom lens. In addition, the SNC-DM160 and SNC-DM110 have an extremely wide viewing angle of over 100°.

### Quick Focus Adjustment

The iris on these cameras can be fully opened at the touch of a button for quick focus settings. In addition, a focus bar is displayed on the monitor, enabling accurate and easy adjustments.



(Image simulated)

### Ball-Joint Lens Mount Technology

With the Sony patented Ball-Joint Lens Mount mechanism incorporated into the vari-focal lens of these cameras, the lens can be rotated freely in any direction. Unlike conventional cameras, it takes only one action to adjust the pan and tilt angles, allowing for quick and easy adjustment of the camera's viewing angle.



Sony Patented Ball-Joint Lens Mount

### Compact, Ruggedized Design

SNC-DM160 SNC-DS60

The vandal-resistant SNC-DM160 and SNC-DS60 cameras are housed in a heavy-duty, aluminum die-cast enclosure with an impact-resistant polycarbonate dome. They comply with the IP66\*2 standard for protection against water and dust. In addition, with a built-in heater, these cameras can be used in severe temperatures as low as -22 °F (-30 °C). Also, because of their compact size of only 6 5/8 x 4 3/4 inches (166 (ø) x 119 (H) mm), they can be easily installed in places where space is limited.

\*2 Ingress Protection (IP) standard is a system for numerically classifying the degree of protection provided by enclosures of electrical equipment against solid objects and liquids. IP66 means there is no ingress of dust and the equipment is protected against powerful water iets.

# Operational Flexibility

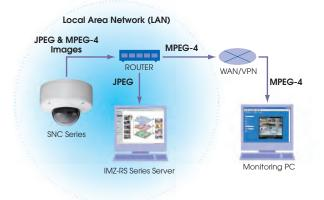
### Selectable JPEG and MPEG-4 Compression **Formats**

These cameras support two compression formats: JPEG and MPEG-4. The industry-standard JPEG compression format is the best choice for high-quality still images. And the MPEG-4 format provides clear moving images efficiently over networks when bandwidth is limited.

### Dual-encoding Capability

With a dual-encoding capability, these cameras can generate both JPEG and MPEG-4 images simultaneously at 30 fps when the image size is set to VGA\*3. This capability is useful for transferring MPEG-4 images over a WAN or an Internet VPN where network bandwidth is limited, while also storing high-resolution JPEG images on a LAN-based server.

\*3 The frame rate varies depending on the file size.



**Dual Image Encoding** 

### Day/Night Function

SNC-DM160 SNC-DS60

The SNC-DM160 and SNC-DS60 cameras can switch from day mode (color) to night mode (B/W) by replacing their infrared-cut filter with a clear filter. Based on user presets, the camera can toggle between day mode and night mode using an external sensor or automatically in response to surrounding light conditions. The camera can simultaneously switch to night mode and provide a trigger for near-IR illuminators via its external control port, allowing it to operate even in zero lx\*4 conditions.

 $^{\star 4}$  Zero Ix means the absence of visible light to the naked eye. Near-IR illuminators are required to operate at zero Ix.

### Bi-directional Audio

Users can connect an external microphone or an audio amp to these cameras using the mic/line input (switchable). In addition, the cameras are also equipped with an active speaker output, enabling users to sound an alert or make an announcement from the camera unit via a remote location. This significantly expands the possibilities of monitoring applications.

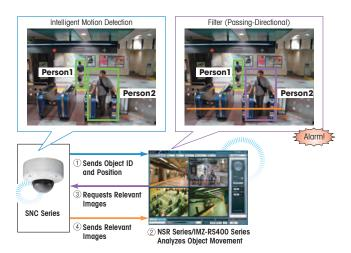
### ♣ Voice Alert

The Voice Alert function allows users to upload up to three pre-recorded audio files to the camera. These can then be played out via a locally connected speaker upon an alarm trigger.

# High Level of Security

### The DEPA Platform - Intelligent Video Analytics

The SNC-DM Series and SNC-DS Series cameras offer intelligent video analytics, based on the Sony DEPA platform. DEPA is a combined function of the intelligence built in to the camera and rules/filters that determine which images should be recorded or when an alarm should be triggered. Using the network camera Intelligent Motion Detection (IMD) function, 'tagged' objects and their associated metadata, including object position, are sent either to the NSR Series recorder or the IMZ-RS400 Series software. These products then use the metadata, together with filters, to analyze object movement and to perform a predefined action, such as image recording or alarm triggering. This method of distributed processing minimizes server workload, network bandwidth, and storage requirements.



Distributed Enhanced Processing Architecture (DEPA) (Image simulated)

### Intelligent Motion Detection

The built-in IMD function can trigger a variety of actions, such as the storage and transfer of images or the activation of an external device through its output relays. False alarms caused by noise and repeated motion patterns are minimized thanks to an advanced Sony algorithm. Plus, when used in conjunction with DEPA-enabled recorders or software, a multitude of filter functions are available. These allow you to initiate alarms based on more specific movements, such as passing a virtual borderline.

### Sensor IN/Alarm OUT Ports

Equipped with a sensor input, these cameras can receive triggers from an external sensor. Also, two alarm relay outputs can be used to trigger external devices to perform a variety of actions.

### ♣ IEEE802.1X Compliant

These cameras support IEEE802.1X port-based network access control. This means they can be integrated to a network environment that uses the IEEE802.1X client-authorization protocol for security purposes.

### Other Convenient Features

### Solid PTZ/Cropping Functions

### SNC-DM160 SNC-DM110

To minimize data size when network bandwidth is limited, Solid PTZ and Cropping are useful features. The Solid PTZ function allows users to select a specified area within the camera's field of view at a lower resolution such as VGA. By doing so, users can electronically pan, tilt, and zoom within the image. (See Fig. 4) In addition, the Solid PTZ function can be used in conjunction with motion detection, allowing users to monitor only areas where there is movement and to automatically track moving objects within the camera's field of view. The cropping function allows users to freely crop portions of the full-resolution megapixel image to accentuate a monitoring area or to remove areas that do not need to be monitored. (See Fig. 5)

# Retrorat Comes MC DM10 Francis SMC DM10 Provide Sade Transis SMC DM10 Provide Sade Transis SMC DM10 Provide Sade Transis SMC DM10 Transis SMC DM10

Fig. 4 Solid PTZ Function GUI (Image simulated)

Camera's Field of View

### Date/Time Superimposition

The date and time of images recorded by these cameras can be superimposed on the video while it is being monitored and recorded. This makes it easy to identify the exact date and time of an event during playback. Also, because the information becomes part of the video image, it is a useful feature when providing video evidence to authorities. In addition, up to 20 characters on a single line can be used to display further information such as the monitoring location and the camera name.

### Privacy Zone Masking

These cameras can mask up to seven unwanted or prohibited areas within an image for privacy protection.

### Analog Composite Video Output

An analog composite video signal can be output via the BNC connector. This feature is ideal for storing images to a local recorder.

### 24 V AC, 12 V DC, or PoE Operation

These cameras offer a choice of three types of power: 24 V AC, 12 V DC, or PoE (Power-over-Ethernet, IEEE 802.3af). They automatically adapt to whichever power source is used, making installation fast and effective.

### Network Features

- Simultaneous Access for up to 10 Users
- Multicasting Capability

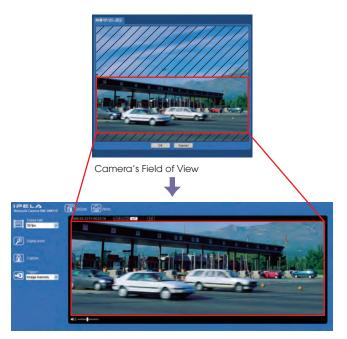
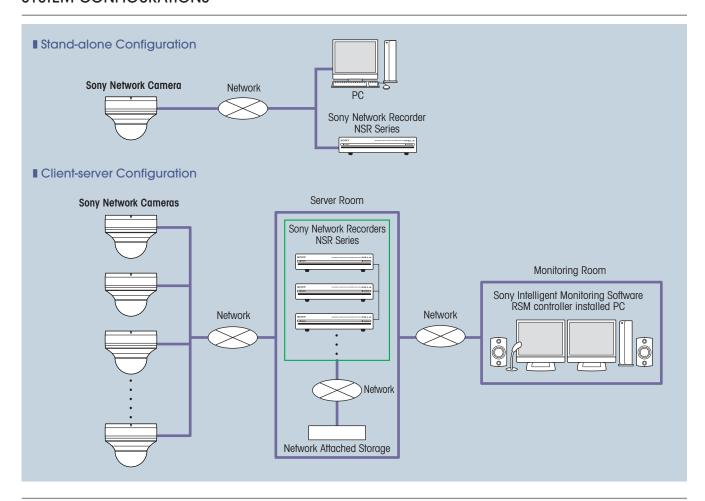


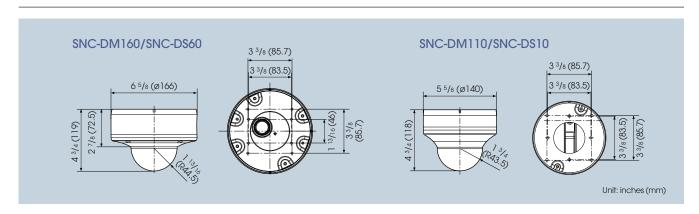
Fig. 5
Cropping Function GUI

(Image simulated)

### SYSTEM CONFIGURATIONS



### **DIMENSIONS**



### **OPTIONAL ACCESSORIES**



YT-ICB45 In-Ceiling Mount Bracket

### **SPECIFICATIONS**

	SNC-DM160	SNC-DM110	SNC-DS60	SNC-DS10		
Camera						
Image device	1/3-type Progressive Scan CCD with ExwavePRO Technology		1/4-type Progressive Scan CCD with ExwavePRO Technology			
Number of total pixels	Approx.	1,320,000	Approx. 350,000			
Number of effective pixels (H x V)	Approx. 1,250,0	000 (1296 x 966)	Approx. 330,000 (659 x 494)			
Electronic shutter		1 to 1/	10.000 s			
Automatic gain control (AGC)		On/Off (0 d	IB to +36 dB)			
Exposure control	Auto, Backlight compensation, Gamma settings					
White balance modes	ATW, ATW Pro					
Lens type	Vari-focal lens					
Zoom ratio	3.6x optical zoom 3.4x optical zoom 3.6x optical zoom					
2001114110	(2x digital zoom) (2x digital zoom) (2x digital zoom)					
Horizontal viewing angle	100.8 to 27°	100.3 to 29°	73 to 20°			
Focal length	f=2.8 to 10.0 mm	f=2.8 to 9.5 mm	f=2.8 to 10.0 mm			
F-number	F1.3 (wide), F3.0 (tele)	F1.3 (wide), F2.9 (tele)	F1.3 (wide	), F3.0 (tele)		
Minimum object distance	()		mm	,, , , , , , , , , , , , , , , , , , , ,		
Image						
Image size (H x V)						
JPEG	1280 v 060 060 v 720 768 v 57/	1280 x 960, 960 x 720, 768 x 576, 640 x 480, 384 x 288, 320 x 240				
MPEG-4	1200 X 700, 700 X 720, 700 X 070					
Maximum frame rate	640 x 480, 384 x 288, 320 x 240 30 fps (640 x 480), 15 fps (1280 x 960, 768 x 576) 30 fps (640 x 480, 768 x 576)					
Audio	30 lps (040 x 400), 13 lp	05 (1260 X 900, 708 X 370)	30 Ips (040 x	460, 706 x 370)		
	0.711/0.70/ (40.20.04.1/14/12)					
Audio compression	G.711/G.726 (40, 32, 24, 16 Kb/s)					
Network	TOD UPD A TODAY OF TO					
Protocols	TCP UDP, HTTP, ARP, ICMP, FTP, SMTP, DHCP, DNS, NTP, RTP/RTCP, RTSP, SNMP					
Number of clients	10					
Authentication	IEEE802.1X					
Interface						
Ethernet	10Base-T/100Base-TX (RJ-45)					
Analog video output	BNC x1, 1.0 Vp-p, 75 Ω, RCA x 1					
I/O port	Sensor in x 1, Alarm out x 2					
External microphone input/Line input						
Audio line output	Mini-jack (monaural), max output level: 1 Vrms					
Analog video output						
Horizontal resolution	600 TV lines 400 TV lines					
S/N ratio			an 50 dB			
Minimum illumination	Color: 0.8 lx (50IRE, F1.3, AGC 30dB) B/W: 0.15 lx (50IRE, F1.3, AGC 30dB)	Color: 0.8 lx (50IRE, F1.3, AGC 30dB)	Color: 0.3 lx (50IRE, F1.3, AGC 36dB) B/W: 0.05 lx (50IRE, F1.3, AGC 36dB)	Color: 0.3 lx (501RE, F1.3, AGC 36dB)		
General						
Weight	approx. 3 lb 1 oz (1.4 kg)	approx. 1 lb 11 oz (780 g)	approx. 3 lb 1 oz (1.4 kg)	approx. 1 lb 11 oz (780 g)		
Dimensions (ø x H)	approx. 6 <sup>5</sup> /8 x 4 <sup>3</sup> /4 inches	approx. 5 <sup>5</sup> /8 x 4 <sup>3</sup> /4 inches	approx. 6 <sup>5</sup> /8 x 4 <sup>3</sup> /4 inches	approx. 5 <sup>5</sup> /8 x 4 <sup>3</sup> /4 inches		
	(166 x 119 mm)	(140 x 118 mm)	(166 x 119 mm)	(140 x 118 mm)		
Power requirements		PoE (IEEE-802.3af	)/AC 24 V/DC 12 V			
Power consumption	15 W max.	8 W max.	15 W max.	7.5 W max.		
Operating temperature	-22 to 122 °F (-30 to 50 °C)	32 to 122 °F (0 to 50 °C)	-22 to 122 °F (-30 to 50 °C)	32 to 122 °F (0 to 50°C)		
Storage temperature	-4 to 140 °F (-20 to 60 °C)					
System requirements						
Operating system	Microsoft® Windows VISTA® or Microsoft Windows XP					
Processor	Intel Pentium IV, 3 GHz or higher, Intel Core2 Duo, 2 GHz or higher Intel Pentium IV, 2.4 GHz or higher, Intel Core2 Duo, 1.8 GHz or higher					
Memory	RAM: 1 GB or more					
Web browser	Microsoft Internet Explorer Ver. 7.0/6.0					
Supplied accessories	<u> </u>					
	CD-ROM (User's guide, IP setup program, Audio Upload Tool, Privacy Masking Tool, Video Player, Custom Homepooge Installer), Installation manual, Bracket, Template, Toox wrench, M4 screws (d), Wire rope, M4 shoulder screw, Audio cable, I/O cable, LAN cable, BNC cable, Power input cable	CD-ROM (User's guide, IP setup program, Audio Upload Tool, Privacy Masking Tool, Video Player, Custom Homepoge Installer), Installation manual, Bracket, Template, M4 screws (2), Wire rope, M4 shoulder screw, Audio cable, I/O cable, LAN cable, BNC cable, Power input cable	CD-ROM (User's guide, IP setup program, Audio Upload Tool, Privacy Masking Tool, Video Player, Custom Homepoge Installer), Installation manual, Bracket, Template, Tonx wrench, M4 screws (4), Wire rope, M4 shoulder screw, Audio cable, I/O cable, LAN cable, BNC cable, Power input cable	CD-ROM (User's guide, IP setup program, Audio Upload Tool, Privacy Masking Tool, Video Player, Custom Homepoge Installel Installation manual, Bracket, Template, M4 screws (2), Wire rope, M4 shoulder screw, Audio cable, I/O cabl LAN cable, BNC cable, Power input cable		

This product includes software developed by the OpenSSL Project for use in the OpenSSL Toolkit. (http://www.openssl.org/) This product includes cryptographic software written by Eric Young. (eay@cryptsoft.com)

© 2010 Sony Electronics Inc. All rights reserved.

Reproduction in whole or in part without written permission is prohibited.

Features and specifications are subject to change without notice.

Sony, 'make.believe' and their respective logos, IPELA, ExwaveHAD and DEPA are trademarks of Sony.