Examining Eritrichium sp. in Alaska

Caitlin Green, Monte Garroutte, Steffi Ickert-Bond, Dept. of Biology & Wildlife, University of Alaska,

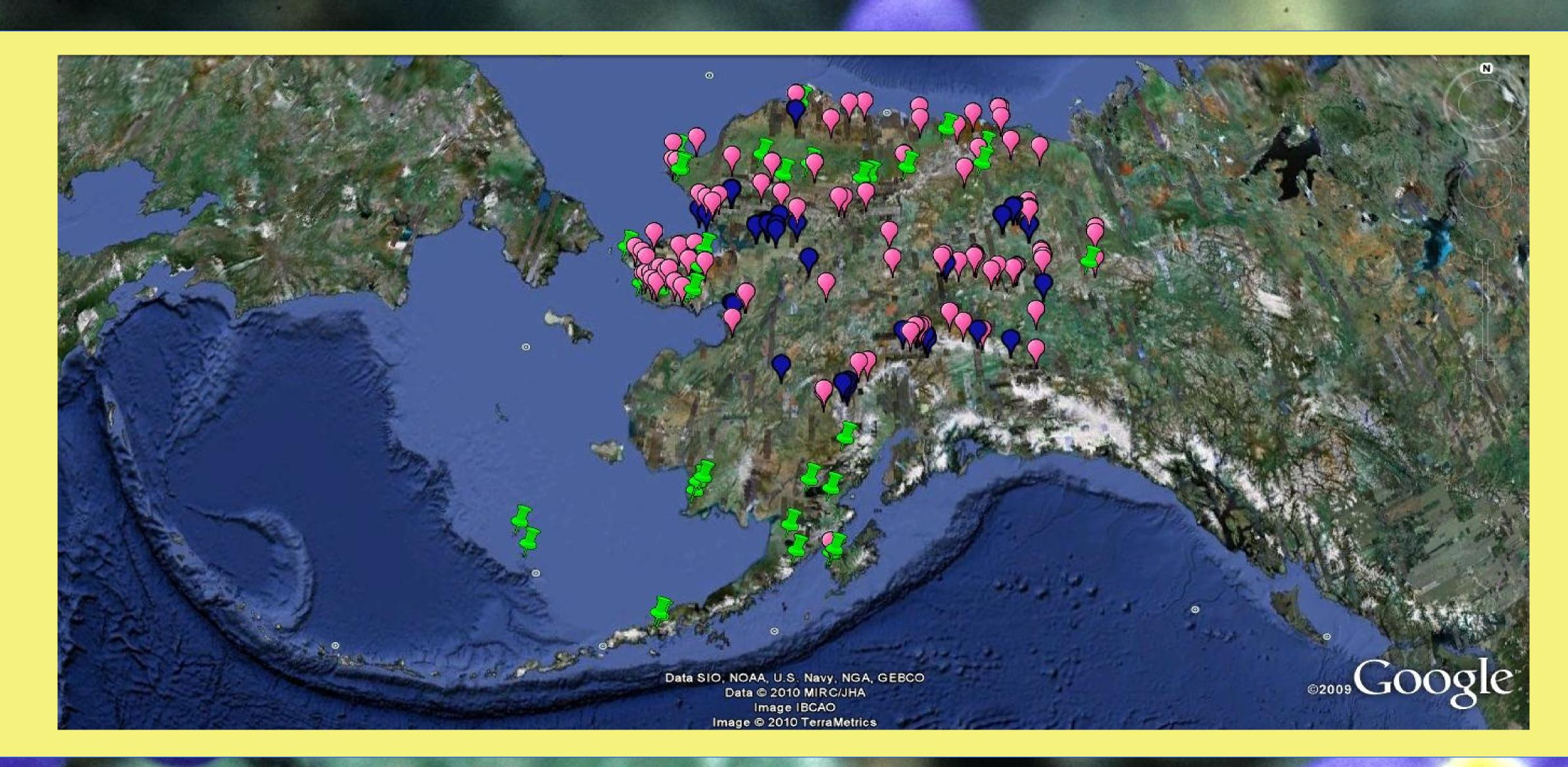
Eainbanks

Introduction

There are many different theories about how many species of Eritrichium there actually are in Alaska, and how they got there. There are currently three recognized species of *Eritrichium* in Alaska. E. splendens, E. aretioides, and E. chamissonis. E. aretioides and E. chamissonis are extremely similar. E. splendens is the physically larger in several ways. All three overlap geographically at some point there is considerably more work to be done to better differenciate the species.

Purpose

Our project focuses on trying to identify all the species of Eritrichium in the state of Alaska, for the Flora of North America project. This project is attempting to identify all the species of plants in North America. Our focus was on the TRNSG and RPS16 genes.



Distribution map of Eritrichium in Alaska
Eritrichium chamissonis in green Eritrichium aretioides in pink Eritrichium splendens in blue

Methods

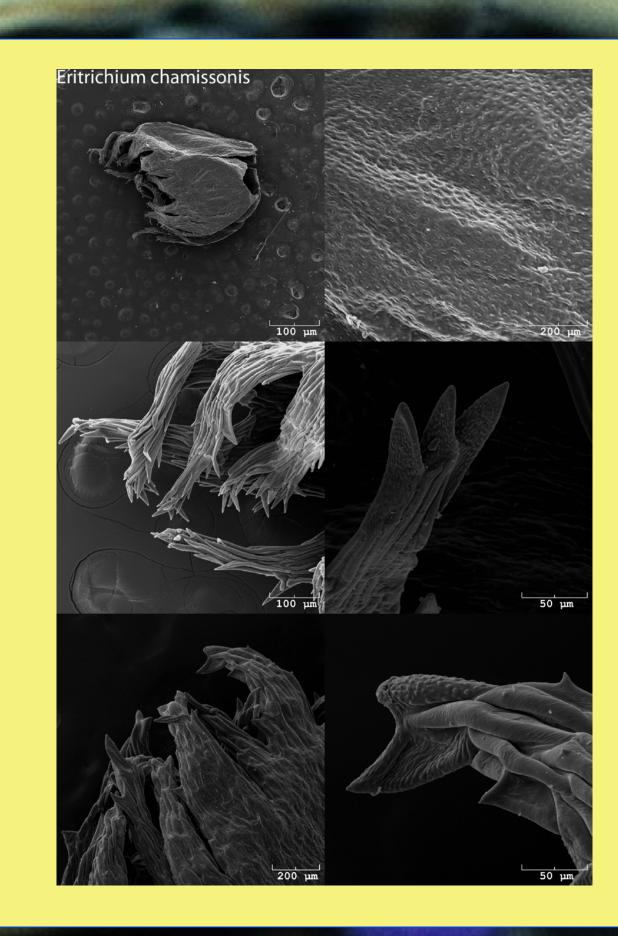
We used PCRs and ran our gels to collect data to compare the species, using red Taq, and Agarose gel. The end results will be transferred to a lab in Washington to be sequenced. The samples were acquired from the interior of the state, Kodiak, and the northern Yukon territories. In order to assign quantitative traits to the nutlet photos, we measured several physical characteristics. Teeth length in ratio to nutlet size ratio. Teeth number and lateral protrusion number; were among the traits scored.

Results

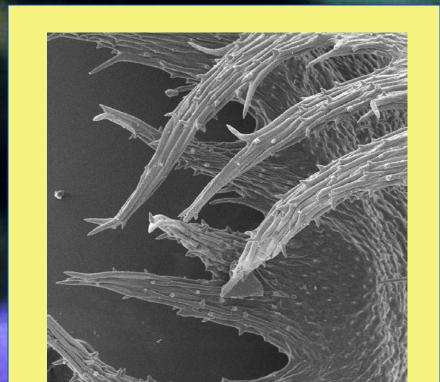
The data we collected is still not complete, there is still more to be done. Our project works with a much larger project for all of North America.




The "hair" of the plant



Photos taken by Monte Garroutte, background photo taken by Tom Schmitt





Acknowledgments

I want to thank Monte Garroutte working with us, and including me in his project; and Andrea Price, and Keiko Herrick for the immense amount of help through this entire process. I would like to thank Steffi Ickert-Bond for allowing me to work in her lab. I would like to give a big thank you to INBRE, Alaska BioPREP, and UAF for this amazing opportunity. I would also like to give a special thank you to my wonderful family and to Teagun Coreson, for all the support. Most importantly, I would like to thank God, for whom which makes all things possible.

The project described was supported by Award Numbers P20RR016466 and R25RR024282 from the National Center for Research Resources, a part of the National Institutes of Health. The content is solely the responsibility of the authors and does not necessarily represent the official views of the National Center for Research Resources or the National Institutes of Health.





